ETSI TS 100 934 V8.3.0 (2003-09)

Technical Specification

Digital cellular telecommunications system (Phase 2+); Voice Broadcast service (VBS); Stage 2 (3GPP TS 03.69 version 8.3.0 Release 1999)



Reference RTS/TSGN-010369v830

> Keywords GSM

ETSI

650 Route des Lucioles F-06921 Sophia Antipolis Cedex - FRANCE

Tel.: +33 4 92 94 42 00 Fax: +33 4 93 65 47 16

Siret N° 348 623 562 00017 - NAF 742 C Association à but non lucratif enregistrée à la Sous-Préfecture de Grasse (06) N° 7803/88

Important notice

Individual copies of the present document can be downloaded from: http://www.etsi.org

The present document may be made available in more than one electronic version or in print. In any case of existing or perceived difference in contents between such versions, the reference version is the Portable Document Format (PDF). In case of dispute, the reference shall be the printing on ETSI printers of the PDF version kept on a specific network drive within ETSI Secretariat.

Users of the present document should be aware that the document may be subject to revision or change of status. Information on the current status of this and other ETSI documents is available at http://portal.etsi.org/tb/status/status.asp

> If you find errors in the present document, send your comment to: editor@etsi.org

Copyright Notification

No part may be reproduced except as authorized by written permission. The copyright and the foregoing restriction extend to reproduction in all media.

> © European Telecommunications Standards Institute 2003. All rights reserved.

DECTTM, **PLUGTESTS**TM and **UMTS**TM are Trade Marks of ETSI registered for the benefit of its Members. **TIPHON**TM and the **TIPHON logo** are Trade Marks currently being registered by ETSI for the benefit of its Members. **3GPP**TM is a Trade Mark of ETSI registered for the benefit of its Members and of the 3GPP Organizational Partners.

Intellectual Property Rights

IPRs essential or potentially essential to the present document may have been declared to ETSI. The information pertaining to these essential IPRs, if any, is publicly available for **ETSI members and non-members**, and can be found in ETSI SR 000 314: "Intellectual Property Rights (IPRs); Essential, or potentially Essential, IPRs notified to ETSI in respect of ETSI standards", which is available from the ETSI Secretariat. Latest updates are available on the ETSI Web server (http://webapp.etsi.org/IPR/home.asp).

Pursuant to the ETSI IPR Policy, no investigation, including IPR searches, has been carried out by ETSI. No guarantee can be given as to the existence of other IPRs not referenced in ETSI SR 000 314 (or the updates on the ETSI Web server) which are, or may be, or may become, essential to the present document.

Foreword

This Technical Specification (TS) has been produced by ETSI 3rd Generation Partnership Project (3GPP).

The present document may refer to technical specifications or reports using their 3GPP identities, UMTS identities or GSM identities. These should be interpreted as being references to the corresponding ETSI deliverables.

The cross reference between GSM, UMTS, 3GPP and ETSI identities can be found under <u>http://webapp.etsi.org/key/queryform.asp</u>.

Contents

	ectual Property Rights	2
Forew	vord	2
Forew	vord	5
1	Scope	6
2	References	6
3	Definitions and abbreviations	
3.1	Definitions	7
3.2	Abbreviations	
4	Main concepts	
4.1 4.2	Group definition Broadcast process	
4.2.1	Broadcast call initiation	
4.2.1.1		
4.2.1.2	F F F	
4.2.2	On-going broadcast calls	
4.2.2.1		
4.2.2.2	2 Exceptional procedures Leaving of a broadcast call without termination	
4.2.4	Broadcast call termination	
4.2.5	Acknowledgements	
4.2.6	Transactions between the mobile station and the network	10
5	General architecture	10
5.1	Group Call Register (GCR)	
5.2	Voice broadcast call responsibility	
6	Compatibility issues	12
7	Transmission	12
7.1	Transmission architecture	
7.2	Radio channels	
7.3	Data confidentiality	13
8	Information storage	
8.1	Information stored in the GCR	13
8.1 8.1.1	Information stored in the GCR Information used for routing of service subscriber originated voice broadcast calls	13 13
8.1 8.1.1 8.1.2	Information stored in the GCR Information used for routing of service subscriber originated voice broadcast calls Broadcast call attributes	
8.1 8.1.1	Information stored in the GCR Information used for routing of service subscriber originated voice broadcast calls Broadcast call attributes Group call area	
8.1 8.1.1 8.1.2 8.1.2.1	Information stored in the GCR Information used for routing of service subscriber originated voice broadcast calls Broadcast call attributes Group call area Dispatcher identities	
8.1 8.1.1 8.1.2 8.1.2.1 8.1.2.2 8.1.2.3 8.2	Information stored in the GCR Information used for routing of service subscriber originated voice broadcast calls Broadcast call attributes Group call area Dispatcher identities Priorities Information managed per subscriber	
8.1 8.1.1 8.1.2 8.1.2.1 8.1.2.2 8.1.2.3 8.2 8.2 8.2.1	Information stored in the GCR Information used for routing of service subscriber originated voice broadcast calls Broadcast call attributes Group call area Dispatcher identities Priorities Information managed per subscriber Stored in the HLR	
8.1 8.1.1 8.1.2 8.1.2.1 8.1.2.2 8.1.2.3 8.2 8.2.1 8.2.1 8.2.2	Information stored in the GCR Information used for routing of service subscriber originated voice broadcast calls Broadcast call attributes Group call area Dispatcher identities Priorities Information managed per subscriber Stored in the HLR Stored in the VLR	13 13 14 14 14 14 15 15 15 15 15
8.1 8.1.1 8.1.2 8.1.2.1 8.1.2.2 8.1.2.3 8.2 8.2.1 8.2.2 8.2.3	Information stored in the GCR Information used for routing of service subscriber originated voice broadcast calls Broadcast call attributes Group call area Dispatcher identities Priorities Information managed per subscriber Stored in the HLR Stored in the VLR Stored in the SIM	13 13 14 14 14 14 15 15 15 15 15 15 15
8.1 8.1.1 8.1.2 8.1.2.1 8.1.2.2 8.1.2.3 8.2 8.2.1 8.2.2 8.2.3 8.3	Information stored in the GCR Information used for routing of service subscriber originated voice broadcast calls Broadcast call attributes Group call area Dispatcher identities Priorities Information managed per subscriber Stored in the HLR Stored in the HLR Stored in the VLR Stored in the SIM Information used for routing of dispatcher originated broadcast calls	13 13 14 14 14 14 15 15 15 15 15 15 15
8.1 8.1.1 8.1.2 8.1.2.1 8.1.2.2 8.1.2.3 8.2 8.2.1 8.2.2 8.2.3 8.3 9	Information stored in the GCR Information used for routing of service subscriber originated voice broadcast calls Broadcast call attributes Group call area Dispatcher identities Priorities Information managed per subscriber Stored in the HLR Stored in the HLR Stored in the VLR Stored in the SIM Information used for routing of dispatcher originated broadcast calls	
8.1 8.1.1 8.1.2 8.1.2.1 8.1.2.2 8.1.2.3 8.2 8.2.1 8.2.2 8.2.3 8.3 9 9.1	Information stored in the GCR Information used for routing of service subscriber originated voice broadcast calls Broadcast call attributes Group call area Dispatcher identities Priorities Information managed per subscriber Stored in the HLR Stored in the HLR Stored in the VLR Stored in the SIM Information used for routing of dispatcher originated broadcast calls Identities Elementary identities for broadcast calls	13 13 14 14 14 14 15 15 15 15 15 15 15 15 15 15 15 15 15
8.1 8.1.1 8.1.2 8.1.2.1 8.1.2.2 8.1.2.3 8.2 8.2.1 8.2.2 8.2.3 8.3 9 9.1 9.2	Information stored in the GCR Information used for routing of service subscriber originated voice broadcast calls Broadcast call attributes Group call area Dispatcher identities Priorities Information managed per subscriber Stored in the HLR Stored in the HLR Stored in the VLR Stored in the SIM Information used for routing of dispatcher originated broadcast calls Identities Elementary identities for broadcast calls Use of identities in the network	$\begin{array}{cccccccccccccccccccccccccccccccccccc$
8.1 8.1.1 8.1.2 8.1.2.1 8.1.2.2 8.1.2.3 8.2 8.2.1 8.2.2 8.2.3 8.3 9 9.1	Information stored in the GCR Information used for routing of service subscriber originated voice broadcast calls Broadcast call attributes Group call area Dispatcher identities Priorities Information managed per subscriber Stored in the HLR Stored in the HLR Stored in the VLR Stored in the SIM Information used for routing of dispatcher originated broadcast calls Identities Elementary identities for broadcast calls	$\begin{array}{cccccccccccccccccccccccccccccccccccc$
8.1 8.1.1 8.1.2 8.1.2.1 8.1.2.2 8.1.2.3 8.2 8.2.1 8.2.2 8.2.3 8.3 9 9.1 9.2 10 11	Information stored in the GCR Information used for routing of service subscriber originated voice broadcast calls Broadcast call attributes Group call area Dispatcher identities Priorities Information managed per subscriber Stored in the HLR Stored in the HLR Stored in the VLR Stored in the SIM Information used for routing of dispatcher originated broadcast calls Identities Elementary identities for broadcast calls Use of identities in the network Operation and maintenance aspects	13 13 14 14 14 14 15 15 15 15 15 15 15 15 15 15 15 15 15
8.1 8.1.1 8.1.2.1 8.1.2.2 8.1.2.3 8.2 8.2.1 8.2.2 8.2.3 8.3 9 9.1 9.2 10 11 11.1	Information stored in the GCR Information used for routing of service subscriber originated voice broadcast calls Broadcast call attributes Group call area Dispatcher identities Priorities Information managed per subscriber Stored in the HLR Stored in the VLR Stored in the VLR Stored in the SIM Information used for routing of dispatcher originated broadcast calls ldentities Elementary identities for broadcast calls Use of identities in the network Operation and maintenance aspects Function and information flows Broadcast function management	$\begin{array}{cccccccccccccccccccccccccccccccccccc$
8.1 8.1.1 8.1.2 8.1.2.1 8.1.2.2 8.1.2.3 8.2 8.2.1 8.2.2 8.2.3 8.3 9 9.1 9.2 10 11	Information stored in the GCR Information used for routing of service subscriber originated voice broadcast calls Broadcast call attributes Group call area Dispatcher identities Priorities Information managed per subscriber Stored in the HLR Stored in the HLR Stored in the VLR Stored in the SIM Information used for routing of dispatcher originated broadcast calls Identities Elementary identities for broadcast calls Use of identities in the network Operation and maintenance aspects	$\begin{array}{cccccccccccccccccccccccccccccccccccc$

11.3.1.1 Service subscriber call establishment. 18 11.3.1.1.2 Establishment of the transmission means 19 11.3.1.3 Release of the dedicated transmission means of mobile stations responding to a notification 19 11.3.1.1 Dispatcher call establishment. 19 11.3.1.2 Dispatcher call establishment. 20 11.3.1.4 Destination subscribers 21 11.3.1 Call release. 22 11.3.2 Call release. 22 11.3.3 Leaving of a dispatcher. 22 11.3.4 Destination subscriber. 22 11.3.5 Cell change 22 11.3.5 Cell change 22 11.3.5 Cell change 22 11.3.5 Cell thing subscriber 22 11.3.5 Calling subscriber 22 11.3.5 Calling subscriber 22 11.3.5 Calling subscriber 22 11.3.5 Calling subscriber 23 11.3.6 New calls 23 11.3.7 Uplink transmission management 23 11.3.8	11.3.1	Call establishment	18
11.3.1.1.2 Establishment of the transmission means of mobile stations responding to a notification	11.3.1.	Service subscriber call establishment	18
11.3.1.1.3 Release of the dedicated transmission means of mobile stations responding to a notification	11.3.1.	1.1 Initial stage	18
11.3.1.2 Dispatcher call establishment.	11.3.1.	1.2 Establishment of the transmission means	19
11.3.1.3Notification procedures.2011.3.1.4Destination subscribers.2111.3.1.5Called dispatchers.2111.3.2Call release.2211.3.4Leaving of a dispatcher.2211.3.5Cell change.2211.3.5Cell change.2211.3.5.1Listening subscriber.2211.3.5.2Calling subscriber.2211.3.5.3Dispatcher.2211.3.5.4Calling subscriber.2211.3.5Cell change.2211.3.5.3Dispatcher.2211.3.6New calls.2311.3.7Uplink transmission management.2311.3.8Overview of signalling.2311.3.8Overview of signalling.2311.4Functional requirement of Anchor-MSC.3311.5Functional requirement of CCR.4011.7Functional requirement of CCR.4011.7Functional requirement of VLR.4412Content of messages.4612.1Allocate Group Call Number ack.4612.1.1Allocate Group Call Number ack.4612.1.2Messages on the B interface (MSC-VLR).4712.2Prepare Group Call Number ack.4712.3Messages on the E interface (MSC-VLR).4712.4Release Group Call Number ack.4712.5Prepare Group Call Number ack.4712.6Prepare Group Call Number ack.4712.7<	11.3.1.	Release of the dedicated transmission means of mobile stations responding to a notification	19
11.3.1.3Notification procedures.2011.3.1.4Destination subscribers.2111.3.1.5Called dispatchers.2111.3.2Call release.2211.3.4Leaving of a dispatcher.2211.3.5Cell change.2211.3.5Cell change.2211.3.5.1Listening subscriber.2211.3.5.2Calling subscriber.2211.3.5.3Dispatcher.2211.3.5.4Calling subscriber.2211.3.5Cell change.2211.3.5.3Dispatcher.2211.3.6New calls.2311.3.7Uplink transmission management.2311.3.8Overview of signalling.2311.3.8Overview of signalling.2311.4Functional requirement of Anchor-MSC.3311.5Functional requirement of CCR.4011.7Functional requirement of CCR.4011.7Functional requirement of VLR.4412Content of messages.4612.1Allocate Group Call Number ack.4612.1.1Allocate Group Call Number ack.4612.1.2Messages on the B interface (MSC-VLR).4712.2Prepare Group Call Number ack.4712.3Messages on the E interface (MSC-VLR).4712.4Release Group Call Number ack.4712.5Prepare Group Call Number ack.4712.6Prepare Group Call Number ack.4712.7<	11.3.1.2	2 Dispatcher call establishment	19
11.3.1.5 Called dispatchers 21 11.3.2 Call release 22 11.3.3 Leaving of a dispatcher 22 11.3.4 Leaving and returning to a voice broadcast call of a service subscriber 22 11.3.5 Cell change 22 11.3.5.1 Listening subscriber 22 11.3.5.2 Calling subscriber 22 11.3.5.3 Dispatcher 22 11.3.6 New calls 23 11.3.6 New calls 23 11.3.7 Uplink transmission management 23 11.3.8 Overview of signalling 23 11.3.8 Overview of signalling 23 11.4 Functional requirement of Anchor-MSC 37 11.6 Functional requirement of GCR 40 11.7 Functional requirement of VLR 44 12 Content of messages 46 12.1 Messages on the B interface (MSC-VLR) 46 12.1.1 Allocate Group Call Number 46 12.1.2 Allocate Group Call Number 46 12.1.4 Release Group Call N	11.3.1.3	3 Notification procedures	20
11.3.2 Call release 22 11.3.3 Leaving of a dispatcher 22 11.3.4 Leaving and returning to a voice broadcast call of a service subscriber 22 11.3.5 Cell change 22 11.3.5.1 Listening subscriber 22 11.3.5.2 Calling subscriber 22 11.3.5.3 Dispatcher 22 11.3.6 New calls 23 11.3.7 Uplink transmission management 23 11.3.8 Overview of signalling 23 11.3.4 Functional requirement of Achor-MSC 33 11.5 Functional requirement of GCR 40 11.7 Functional requirement of GCR 40 11.7 Functional requirement of VLR 46 12.1 Messages on the B interface (MSC-VLR) 46 12.1 Allocate Group Call Number ack 46 12.1.1 Allocate Group Call Number negative response 46 12.1.2 Allocate Group Call Number negative response 46 12.1.4 Release Group Call Number negative response 47 12.2.1 Prepare Group Call negativ	11.3.1.4	Destination subscribers	21
11.3.3Leaving of a dispatcher.2211.3.4Leaving and returning to a voice broadcast call of a service subscriber2211.3.5Cell change2211.3.5.1Listening subscriber2211.3.5.2Calling subscriber2211.3.5.3Dispatcher2211.3.6New calls2311.3.7Uplink transmission management2311.3.8Overview of signalling.2311.4Functional requirement of Anchor-MSC3311.5Functional requirement of Relay-MSC3711.6Functional requirement of QCR4011.7Functional requirement of VLR4412Content of messages4612.1Allocate Group Call Number4612.1.2Allocate Group Call Number ack4612.1.3Allocate Group Call Number negative response4712.2Prepare Group Call Number negative response4712.2.1Prepare Group Call Number negative response4712.2.2Prepare Group Call Registive response4712.2.3Prepare Group Call Registive response4712.3GCR Interrogation negative response4712.3GCR Interrogation negative response4812.3.4GCR Interrogation negative response4812.3.4GCR Interrogation negative response4813.3GCR Interrogation negative response4814.4GCR Interrogation negative response4815.3.4Call releas	11.3.1.5	5 Called dispatchers	21
11.3.4 Leaving and returning to a voice broadcast call of a service subscriber 22 11.3.5. Cell change 22 11.3.5.1 Listening subscriber 22 11.3.5.2 Calling subscriber 22 11.3.5.3 Dispatcher 22 11.3.5 Ventile subscriber 22 11.3.5 Dispatcher 22 11.3.6 New calls 23 11.3.7 Uplink transmission management 23 11.3.8 Overview of signalling 23 11.3.8 Overview of signalling 23 11.4 Functional requirement of Anchor-MSC 33 11.5 Functional requirement of GCR 40 11.6 Functional requirement of GCR 40 11.7 Functional requirement of VLR 44 12 Content of messages 46 12.1 Allocate Group Call Number 46 12.1.1 Allocate Group Call Number negative response 46 12.1.2 Allocate Group Call Number 47 12.2 Prepare Group Call Number 47 12.2.1 <t< td=""><td>11.3.2</td><td>Call release</td><td>22</td></t<>	11.3.2	Call release	22
11.3.5 Cell change 22 11.3.5.1 Listening subscriber 22 11.3.5.2 Calling subscriber 22 11.3.5.3 Dispatcher 22 11.3.6 New calls 23 11.3.7 Uplink transmission management 23 11.3.8 Overview of signalling 23 11.3.8 Overview of signalling 23 11.4 Functional requirement of Anchor-MSC 33 11.5 Functional requirement of Relay-MSC 37 11.6 Functional requirement of VLR 44 12 Content of messages 46 12.1 Messages on the B interface (MSC-VLR) 46 12.1 Allocate Group Call Number negative response 46 12.1.1 Allocate Group Call Number negative response 46 12.1.2 Allocate Group Call Number negative response 46 12.1.3 Allocate Group Call Number negative response 46 12.1.4 Release Group Call Number 47 12.2 Prepare Group Call ack 47 12.2.1 Prepare Group Call ack 47	11.3.3	Leaving of a dispatcher	22
11.3.5.1 Listening subscriber 22 11.3.5.2 Calling subscriber 22 11.3.5.3 Dispatcher 22 11.3.6 New calls 23 11.3.7 Uplink transmission management 23 11.3.8 Overview of signalling 23 11.4 Functional requirement of Anchor-MSC 33 11.5 Functional requirement of Relay-MSC 37 11.6 Functional requirement of GCR 40 11.7 Functional requirement of VLR 44 12 Content of messages 46 12.1 Allocate Group Call Number 46 12.1.1 Allocate Group Call Number ack 46 12.1.2 Allocate Group Call Number ack 46 12.1.3 Allocate Group Call Number 47 12.2 Prepare Group Call Number 47 12.2.1 Prepare Group Call Number 47 12.2.1 Prepare Group Call Red Signal 47 12.2.1 Prepare Group Call Red Signal 47 12.2.2 Prepare Group Call Red Signal 47 12.2.3 <	11.3.4	Leaving and returning to a voice broadcast call of a service subscriber	22
11.3.5.2 Calling subscriber 22 11.3.5.3 Dispatcher 22 11.3.6 New calls 23 11.3.7 Uplink transmission management. 23 11.3.8 Overview of signalling. 23 11.4 Functional requirement of Anchor-MSC. 33 11.5 Functional requirement of Relay-MSC 37 11.6 Functional requirement of GCR 40 11.7 Functional requirement of VLR 44 12 Content of messages 46 12.1 Allocate Group Call Number 46 12.1.1 Allocate Group Call Number ack 46 12.1.2 Allocate Group Call Number megative response 46 12.1.4 Release Group Call Number 47 12.2 Messages on the E interface (MSC-MSC) 47 12.2.1 Prepare Group Call Number 47 12.2.1 Prepare Group Call ack 47 12.2.1 Prepare Group Call ack 47 12.2.3 Prepare Group Call ack 47 12.3.4 GCR Interrogation ack 48 12.3.1	11.3.5	Cell change	22
11.3.5.3 Dispatcher 22 11.3.6 New calls 23 11.3.7 Uplink transmission management 23 11.3.8 Overview of signalling. 23 11.4 Functional requirement of Anchor-MSC 33 11.5 Functional requirement of Relay-MSC 37 11.6 Functional requirement of VLR 40 11.7 Functional requirement of VLR 44 12 Content of messages 46 12.1 Messages on the B interface (MSC-VLR) 46 12.1.1 Allocate Group Call Number 46 12.1.2 Allocate Group Call Number negative response 46 12.1.3 Allocate Group Call Number negative response 46 12.1.4 Release Group Call Number 47 12.2 Prepare Group Call Number 47 12.2.1 Prepare Group Call Number 47 12.2.2 Prepare Group Call ack 47 12.2.1 Prepare Group Call ack 47 12.2.2 Prepare Group Call ack 47 12.2.3 Prepare Group Call negative response 47	11.3.5.	Listening subscriber	22
11.3.6New calls2311.3.7Uplink transmission management2311.3.8Overview of signalling2311.4Functional requirement of Anchor-MSC3311.5Functional requirement of Relay-MSC3711.6Functional requirement of GCR4011.7Functional requirement of VLR4412Content of messages4612.1Messages on the B interface (MSC-VLR)4612.1Allocate Group Call Number4612.1.2Allocate Group Call Number ack4612.1.3Allocate Group Call Number4612.1.4Release Group Call Number4712.2Messages on the E interface (MSC-MSC)4712.2Prepare Group Call Number4712.3Prepare Group Call negative response4712.4Send Group Call negative response4712.2.3Prepare Group Call negative response4712.2.4Send Group Call negative response4712.2.5Prepare Group Call negative response4712.3Messages on the I interface (MSC-GCR)4812.3.1GCR Interrogation ack4812.3.2GCR Interrogation negative response4812.3.4Call released49Annex A (informative):Change history50	11.3.5.2	2 Calling subscriber	22
11.3.7Uplink transmission management2311.3.8Overview of signalling2311.4Functional requirement of Anchor-MSC3311.5Functional requirement of Relay-MSC3711.6Functional requirement of GCR4011.7Functional requirement of VLR4412Content of messages4612.1Messages on the B interface (MSC-VLR)4612.1.1Allocate Group Call Number4612.1.2Allocate Group Call Number ack4612.1.3Allocate Group Call Number negative response4612.1.4Release Group Call Number4712.2Messages on the E interface (MSC-MSC)4712.2.1Prepare Group Call Number4712.2.2Prepare Group Call negative response4712.2.3Prepare Group Call negative response4712.2.4Send Group Call Lend Signal4712.3Messages on the I interface (MSC-GCR)4812.3.1GCR Interrogation ack4812.3.2GCR Interrogation negative response4812.3.3GCR Interrogation negative response4812.3.4Call released49Annex A (informative):Change history50	11.3.5.3	3 Dispatcher	22
11.3.8Overview of signalling	11.3.6	New calls	23
11.4Functional requirement of Anchor-MSC3311.5Functional requirement of Relay-MSC3711.6Functional requirement of GCR4011.7Functional requirement of VLR4412Content of messages4612.1Messages on the B interface (MSC-VLR)4612.1Allocate Group Call Number4612.1.2Allocate Group Call Number ack4612.1.3Allocate Group Call Number negative response4612.1.4Release Group Call Number4712.2Messages on the E interface (MSC-MSC)4712.2.1Prepare Group Call4712.2.2Prepare Group Call ack4712.2.3Prepare Group Call negative response4712.3Messages on the I interface (MSC-GCR)4812.3.1GCR Interrogation ack4812.3.2GCR Interrogation negative response4812.3.4Call released49Annex A (informative):Change history50	11.3.7	Uplink transmission management	23
11.5Functional requirement of Relay-MSC3711.6Functional requirement of GCR4011.7Functional requirement of VLR4412Content of messages4612.1Messages on the B interface (MSC-VLR)4612.1Allocate Group Call Number4612.1.1Allocate Group Call Number ack4612.1.2Allocate Group Call Number negative response4612.1.3Allocate Group Call Number negative response4612.1.4Release Group Call Number4712.2Prepare Group Call Number4712.2.1Prepare Group Call ack4712.2.2Prepare Group Call negative response4712.2.3Prepare Group Call negative response4712.3Messages on the I interface (MSC-GCR)4812.3.1GCR Interrogation ack4812.3.2GCR Interrogation negative response4812.3.4Call released49Annex A (informative):Change history50	11.3.8	Overview of signalling	23
11.6Functional requirement of GCR4011.7Functional requirement of VLR4412Content of messages4612.1Messages on the B interface (MSC-VLR)4612.1.1Allocate Group Call Number4612.1.2Allocate Group Call Number ack4612.1.3Allocate Group Call Number negative response4612.1.4Release Group Call Number4712.2Messages on the E interface (MSC-MSC)4712.1Prepare Group Call ack4712.2.1Prepare Group Call ack4712.2.2Prepare Group Call negative response4712.3Prepare Group Call End Signal4712.3GCR Interrogation4812.3.1GCR Interrogation negative response4812.3.2GCR Interrogation negative response4812.3.3GCR Interrogation negative response4812.3.4Call released49Annex A (informative):Change history50	11.4	Functional requirement of Anchor-MSC	33
11.7Functional requirement of VLR4412Content of messages4612.1Messages on the B interface (MSC-VLR)4612.1.1Allocate Group Call Number4612.1.2Allocate Group Call Number ack4612.1.3Allocate Group Call Number negative response4612.1.4Release Group Call Number4712.2Messages on the E interface (MSC-MSC)4712.2.1Prepare Group Call ack4712.2.2Prepare Group Call negative response4712.3Prepare Group Call negative response4712.3Messages on the I interface (MSC-GCR)4812.3.1GCR Interrogation4812.3.2GCR Interrogation negative response4812.3.3GCR Interrogation negative response4812.3.4Call released49Annex A (informative):Change history50	11.5	Functional requirement of Relay-MSC	37
12Content of messages4612.1Messages on the B interface (MSC-VLR)4612.1.1Allocate Group Call Number4612.1.2Allocate Group Call Number negative response4612.1.3Allocate Group Call Number negative response4612.1.4Release Group Call Number4712.2Messages on the E interface (MSC-MSC)4712.2.1Prepare Group Call ack4712.2.2Prepare Group Call negative response4712.2.3Prepare Group Call negative response4712.2.4Send Group Call End Signal4712.3Messages on the I interface (MSC-GCR)4812.3.1GCR Interrogation4812.3.2GCR Interrogation negative response4812.3.3GCR interrogation negative response4812.3.4Call released49Annex A (informative):Change history50	11.6	Functional requirement of GCR	40
12.1Messages on the B interface (MSC-VLR)4612.1.1Allocate Group Call Number4612.1.2Allocate Group Call Number ack4612.1.3Allocate Group Call Number negative response4612.1.4Release Group Call Number4712.2Messages on the E interface (MSC-MSC)4712.2.1Prepare Group Call ack4712.2.2Prepare Group Call negative response4712.2.3Prepare Group Call negative response4712.2.4Send Group Call End Signal4712.3Messages on the I interface (MSC-GCR)4812.3.1GCR Interrogation4812.3.2GCR Interrogation ack4812.3.3GCR interrogation negative response4812.3.4Call released49Annex A (informative):Change history50	11.7	Functional requirement of VLR	44
12.1Messages on the B interface (MSC-VLR)4612.1.1Allocate Group Call Number4612.1.2Allocate Group Call Number ack4612.1.3Allocate Group Call Number negative response4612.1.4Release Group Call Number4712.2Messages on the E interface (MSC-MSC)4712.2.1Prepare Group Call ack4712.2.2Prepare Group Call negative response4712.2.3Prepare Group Call negative response4712.2.4Send Group Call End Signal4712.3Messages on the I interface (MSC-GCR)4812.3.1GCR Interrogation4812.3.2GCR Interrogation ack4812.3.3GCR interrogation negative response4812.3.4Call released49Annex A (informative):Change history50	12	Content of messages	46
12.1.1Allocate Group Call Number4612.1.2Allocate Group Call Number ack4612.1.3Allocate Group Call Number negative response4612.1.4Release Group Call Number4712.2Messages on the E interface (MSC-MSC)4712.2.1Prepare Group Call4712.2.2Prepare Group Call ack4712.2.3Prepare Group Call negative response4712.2.4Send Group Call negative response4712.3Messages on the I interface (MSC-GCR)4812.3.1GCR Interrogation4812.3.2GCR Interrogation ack4812.3.3GCR Interrogation negative response4812.3.4Call released49Annex A (informative):Change history50			
12.1.2Allocate Group Call Number ack4612.1.3Allocate Group Call Number negative response4612.1.4Release Group Call Number4712.2Messages on the E interface (MSC-MSC)4712.2.1Prepare Group Call4712.2.2Prepare Group Call ack4712.2.3Prepare Group Call negative response4712.2.4Send Group Call End Signal4712.3Messages on the I interface (MSC-GCR)4812.3.1GCR Interrogation4812.3.2GCR Interrogation negative response4812.3.3GCR interrogation negative response4812.3.4Call released49Annex A (informative):Change history50	12.1.1		
12.1.3Allocate Group Call Number negative response.4612.1.4Release Group Call Number	12.1.2		
12.2Messages on the E interface (MSC-MSC)4712.2.1Prepare Group Call4712.2.2Prepare Group Call ack4712.2.3Prepare Group Call negative response4712.2.4Send Group Call End Signal4712.3Messages on the I interface (MSC-GCR)4812.3.1GCR Interrogation4812.3.2GCR Interrogation negative response4812.3.3GCR interrogation negative response4812.3.4Call released49Annex A (informative):Change history50	12.1.3		
12.2.1Prepare Group Call4712.2.2Prepare Group Call ack4712.2.3Prepare Group Call negative response4712.2.4Send Group Call End Signal4712.3Messages on the I interface (MSC-GCR)4812.3.1GCR Interrogation4812.3.2GCR Interrogation negative response4812.3.3GCR interrogation negative response4812.3.4Call released49Annex A (informative):Change history50	12.1.4	Release Group Call Number	47
12.2.1Prepare Group Call4712.2.2Prepare Group Call ack4712.2.3Prepare Group Call negative response4712.2.4Send Group Call End Signal4712.3Messages on the I interface (MSC-GCR)4812.3.1GCR Interrogation4812.3.2GCR Interrogation negative response4812.3.3GCR interrogation negative response4812.3.4Call released49Annex A (informative):Change history50	12.2	Messages on the E interface (MSC-MSC)	47
12.2.2Prepare Group Call ack	12.2.1		
12.2.4Send Group Call End Signal4712.3Messages on the I interface (MSC-GCR)4812.3.1GCR Interrogation4812.3.2GCR Interrogation ack4812.3.3GCR interrogation negative response4812.3.4Call released49Annex A (informative):Change history50	12.2.2		
12.3Messages on the I interface (MSC-GCR)	12.2.3	Prepare Group Call negative response	47
12.3.1GCR Interrogation4812.3.2GCR Interrogation ack4812.3.3GCR interrogation negative response4812.3.4Call released49Annex A (informative):Change history50	12.2.4	Send Group Call End Signal	47
12.3.2GCR Interrogation ack4812.3.3GCR interrogation negative response4812.3.4Call released49Annex A (informative):Change history50	12.3		
12.3.3 GCR interrogation negative response	12.3.1	GCR Interrogation	48
12.3.4 Call released	12.3.2	GCR Interrogation ack	48
Annex A (informative): Change history50	12.3.3		
	12.3.4	Call released	49
	Annex	A (informative): Change history	50
			51

Foreword

This Technical Specification has been produced by the 3rd Generation Partnership Project (3GPP).

The contents of the present document are subject to continuing work within the TSG and may change following formal TSG approval. Should the TSG modify the contents of the present document, it will be re-released by the TSG with an identifying change of release date and an increase in version number as follows:

Version x.y.z

where:

- x the first digit:
 - 1 presented to TSG for information;
 - 2 presented to TSG for approval;
 - 3 or greater indicates TSG approved document under change control.
- y the second digit is incremented for all changes of substance, i.e. technical enhancements, corrections, updates, etc.
- z the third digit is incremented when editorial only changes have been incorporated in the document.

1 Scope

The present document specifies the stage 2 description of the Voice Broadcast Service (VBS) which allows the distribution of speech (or other signals which can be transmitted via the speech codec), generated by a service subscriber, into a predefined geographical area to all or a group of service subscribers located in this area.

2 References

The following documents contain provisions which, through reference in this text, constitute provisions of the present document.

- References are either specific (identified by date of publication, edition number, version number, etc.) or non-specific.
- For a specific reference, subsequent revisions do not apply.
- For a non-specific reference, the latest version applies.
- A non-specific reference to an ETS shall also be taken to refer to later versions published as an EN with the same number.
- For this Release 1999 document, references to GSM documents are for Release 1999 versions (version 8.x.y).
- [1] Void.
- [1a] 3GPP TR 21.905: "Vocabulary for 3GPP Specifications".
- [2] 3GPP TS 02.09: "Security aspects".
- [3] 3GPP TS 02.69: "Voice Broadcast Service (VBS) Stage 1".
- [4] 3GPP TS 03.20: "Security related network functions".
- [5] 3GPP TS 03.22: "Functions related to Mobile Station (MS) in idle mode".
- [6] 3GPP TS 23.067: "enhanced Multi-Level Precedence and Pre-emption service (eMLPP); Stage 2".
- [7] 3GPP TS 24.008: "Mobile radio interface Layer 3 specification; Core network protocols; Stage 3".
- [8] 3GPP TS 05.08: "Radio subsystem link control".
- [9] 3GPP TS 08.08: "Mobile-services Switching Centre Base Station System (MSC BSS) interface Layer 3 specification".
- [10] CCITT Recommendation E.164: "Numbering plan for the ISDN era".
- [11] 3GPP TS 04.69 (ETS 100 949): "Broadcast Call Control (BCC) Protocol ".
- [12] 3GPP TS 29.002: "Mobile Application Part (MAP) specification".
- [13] 3GPP TS 04.18: "Mobile radio interface layer 3 specification; Radio Resource Control Protocol".

3 Definitions and abbreviations

3.1 Definitions

Definitions used in the present document are also defined in 3GPP TS 02.69.

voice broadcast channel: Downlink to be allocated in each cell of the group call area for a particular voice broadcast call. All mobile stations of the destination subscriber being service subscribers in one cell shall listen to the common downlink.

group members: Service subscribers entitled to belong to a particular group classified by a certain group identification (group ID).

voice broadcast call member: Any group member or dispatcher participating in an on going voice broadcast call.

broadcast call attributes: Group call area, dispatcher identities.

Group Call Register (GCR): A functionality in the network containing the broadcast call attributes.

group call anchor MSC: The MSC responsible for managing and maintaining a particular voice broadcast call. The group call anchor MSC is determined as the one controlling the cells of the group call area (see also group call relay MSC). For voice broadcast services where the group call area exceeds an MSC area, the group call anchor MSC is predefined in the network.

group call relay MSC: MSC controlling cells of a group call area which are not under control of the group call anchor MSC for those voice broadcast services where the group call area exceeds one MSC area.

notification: Notifications are given on common channels or dedicated channels in order to inform group members which are either in idle mode or in dedicated mode or participating in a voice group call or broadcast call on the existence of voice broadcast calls.

Notification channel (NCH): Common control channel on which the notifications are sent by the network (equivalent to a paging channel).

3.2 Abbreviations

Abbreviations used in the present document are also listed in 3GPP TS 21.905.

For the purposes of the present document, the following abbreviations apply:

eMLPP	enhanced Multi-Level Precedence and Pre-emption
GCR	Group Call Register
NCH	Notification Channel
VBS	Voice Broadcast Service
VGCS	Voice Group Call Service

4 Main concepts

4.1 Group definition

Service subscribers can become group members on a PLMN wide basis to one or more groups pre-defined in the network by a corresponding group identification (group ID). The membership enables them to receive voice broadcast calls associated with that group ID. In addition, certain group members are entitled by their subscription to initiate voice broadcast calls. Certain dispatchers connected to external networks also require the capability to initiate or receive voice broadcast calls.

In addition to subscriber details in the HLR, it is necessary for the mobile station to be aware of its group membership by storing details on the SIM. This is required because it shall respond to notification messages which include only the group ID (i.e. no IMSI or TMSI details).

Having become a group member, each service subscriber can set to active state or deactive state the group ID or any one out of his several group IDs on the SIM. In active state the subscriber can initiate voice broadcast calls to that group ID. When in deactive state the subscriber can not make voice broadcast calls to the group and the mobile station ignores any notification for that group ID.

4.2 Broadcast process

4.2.1 Broadcast call initiation

4.2.1.1 Normal operation with successful outcome

A group call area can be restricted to a single MSC area or can exceed one MSC area (implementation option).

A voice broadcast call shall be initiated by a calling subscriber by a related MMI action for the service selection and the group ID dialled.

The MSC in which the voice broadcast call is initiated obtains (by requesting the Group Call Register (GCR, see clause 5) the group call attributes.

This GCR interrogation after call initiation also determines whether the MSC shall act as anchor- or as relay MSC. If the MSC is not the anchor-MSC then the call will be "forwarded" from the relay to the respective anchor-MSC (information also delivered by GCR) and further "call-establishment" is done by the anchor-MSC as described in the following.

When a calling subscriber initiates a voice broadcast call, one voice broadcast channel shall be established in each cell of the group call area and notifications for that call shall be sent in each of these cells. As an alternative, voice broadcast channels may only be established in cells in reaction to responses received from mobile stations on the notifications. At the same time standard connections to dispatchers in the mobile network or in an external network shall be established.

The calling subscriber shall have an dedicated standard uplink/downlink. All mobile stations of the listening service subscribers in one cell shall only listen to the same common downlink (voice broadcast channel).

Only one voice broadcast channel shall be established in each cell for any given voice broadcast call, although there may be a number of simultaneous voice broadcast calls within the same cell.

Service subscribers shall be notified on the voice broadcast call in each cell. These voice broadcast call notification messages shall be broadcast on the notification channel (NCH).

The notification messages use the group ID rather than individual TMSIs/IMSIs. Additionally, a group call area identity (group call area ID) shall be included in order to enable a resolution in the case of overlapping group call areas. A service subscriber's mobile station needs to be able to recognize notification messages for those group IDs subscribed to and presently activated.

The network may also send messages on appropriate voice broadcast channel FACCHs, in order to notify voice broadcast call members who may participate in other voice broadcast calls. In addition, also paging information messages for standard calls may be sent in order to inform voice broadcast call members on actually paged point-to-point calls.

Further the network may provide notification on the voice group call to service subscribers who have subscribed to the paged group ID and which are in dedicated mode.

The process of broadcasting messages on NCHs is to be carried out throughout the call in order to provide the "late entry" facility whereby group members entering the area can join the call.

On receiving notification of a voice broadcast call a voice broadcast call member's mobile station shall adjust to the nominated channel to receive the broadcast call if this channel was received in the notification message and receive the information on the downlink. Whilst receiving, the mobile station shall not transmit on the uplink SACCH. This group receive mode is different to the normal idle mode or dedicated mode. If no channel description was provided in the notification. The network may then provide the mobile station with a channel description for the voice broadcast call.

As a further mobile station option, the mobile station may read its paging subchannel in the current cell while in group receive mode or in group transmit mode in order to receive paging messages for mobile terminated calls.

4.2.1.2 Exceptional procedures

Completion of links into congested cells where pre-emption did not occur is required.

If the cell in which the calling service subscriber is located is reset, the voice broadcast call shall be released.

On receiving details of a voice broadcast call the user may choose to move to the notified call or the mobile station may automatically move to the notified call if the new call is of higher priority than the existing call and automatic acceptance applies for this priority level.

4.2.2 On-going broadcast calls

4.2.2.1 Normal operation with successful outcome

Within each voice broadcast call only the voice of the calling subscriber shall be transmitted on the voice broadcast downlink channel.

Mobile stations in group receive mode use the group receive mode procedure (see 3GPP TS 03.22) to "camp-on" in a new cell to be able to listen to the voice broadcast channel. The mobile station may find the voice broadcast channel details of a new cell on the related NCH.

A network may decide not to establish voice broadcast channels in all cells. Instead, notifications containing no channel description may be provided. If a mobile station moves to such a cell, it must respond to the notification in order to receive the voice broadcast call. The network may then establish a voice broadcast channel and inform the mobile station on the channel position.

NOTE: Concerning security aspects, whilst authentication and membership checking of mobile call originators can be carried out, it is not possible to authenticate service subscribers in group receive mode if they have not before established a dedicated connection to responded to a notification. No equivalent of a group "TMSI" is provided to protect the "identity" of established voice broadcast calls.

4.2.2.2 Exceptional procedures

If a mobile station in group receive mode indicates a failure due to radio link time-out, the mobile station shall behave as specified in 3GPP TS 05.08 and go back to idle mode, possibly in another cell, as determined by the cell re-selection algorithm. If a notification is received for the same cell, the mobile station shall try to reconnect.

4.2.3 Leaving of a broadcast call without termination

A destination subscriber being service subscriber can leave the voice broadcast call at any point by "deselecting" it via an MMI function. Having deselected the call the mobile station returns to idle mode and "ignores" any further notification messages related to that call.

NOTE: If a service subscriber does not wish to participate in calls to a particular group ID for long periods of time, the group ID shall be switched to deactive state by the subscriber.

The service subscriber shall have the capability to reselect the voice broadcast call. The mobile station shall not ignore notification messages to that call any more.

The dispatcher shall be able to leave a voice broadcast call without terminating it.

4.2.4 Broadcast call termination

A voice broadcast call can be terminated by the calling subscriber or an entitled dispatcher.

The call must not be maintained if the calling subscriber leaves the group call area (e.g. if he moves into an MSC area where a group call area is no part of).

4.2.5 Acknowledgements

The acknowledgement is an application option.

For voice broadcast calls which are identified by an acknowledgement flag mobile stations which have acknowledgement facilities have to return an acknowledgement message with a predefined content in a predefined manner.

The acknowledgement shall be sent using an appropriate data service, to a predefined address or with a predefined short code stored on the SIM card. The network may apply geographical routing to a predefined acknowledgement service centre.

4.2.6 Transactions between the mobile station and the network

Mobile stations which are in broadcast receive mode shall not perform any transactions with the network while adjusted to the voice broadcast channel. They shall leave the group receive mode and act in a standard way to perform any transaction if necessary and return to the voice broadcast call afterwards.

5 General architecture

5.1 Group Call Register (GCR)

The general architecture of GSM is maintained. In addition, a network function is required which is used for registration of the broadcast call attributes, the Group Call Register (GCR).

The GCR function is mainly a database function, holding information about voice broadcast calls.

NOTE 1: The GCR implementation is not specified. It may be realized e.g. as a new network node, in a PABX directly attached to an MSC, inside an MSC or as an HLR. The interface between the GCR function and other functions is not specified in the GSM technical specifications. As a consequence, the functional split between MSC and GCR as developed in the present document is only indicative, and other functional splits can be implemented.

The GCR data for a specific voice broadcast call is set at the creation of the broadcast call attributes, and can be subsequently modified. No support for these functions is specified in the GSM technical specifications.

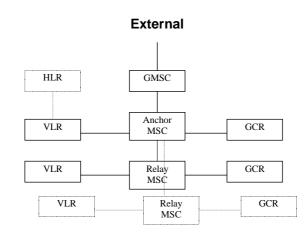


Figure 1: Functional architecture with a Group Call Register

The signalling between the entities shown in figure 1, for the two cases of service subscriber and dispatcher originated calls, shall be as defined in the following.

Service subscriber originated: The MSC containing the cell within which this voice broadcast call is initiated shall perform subscription checking against VLR records. It shall then consult its GCR to determine the broadcast call attributes related to its MSC area and whether it is the group call anchor MSC for that voice broadcast call. If it is not, the GCR shall provide with the broadcast call reference and the routing information identifying the group call anchor MSC to the originating MSC. The originating MSC shall then route the voice broadcast call to the anchor MSC. If the originating MSC is the group call anchor MSC, along with the broadcast call attributes, the GCR shall provide information on all group call relay MSCs to be involved.

The group call anchor MSC shall set up links to all group call relay MSCs. Each MSC involved in a voice broadcast call obtains its proper broadcast call attributes from the GCR related to the MSC.

Dispatcher originated: In the case of dispatchers calling from an external network, the call request, in the form of an ISDN number, shall be received at a GMSC. The number shall be analysed and the call shall be directly routed to the group call anchor MSC by the GMSC based on the called identity without requesting an HLR. The group call anchor MSC shall interrogate the GCR and obtain the broadcast call attributes. If an identical voice broadcast call is currently in progress, the dispatcher shall be connected to this call and no new call shall be initiated. When interrogating the GCR, the identity of the dispatcher is compared with the list of dispatchers which are allowed to initiate the call. If the dispatcher is not in the list, or an identity is not provided, the network shall reject the call.

NOTE 2: Optionally dispatchers may also be user of the GSM network in which the VBS service is provided or may directly be connected to a PABX containing the GCR. Dispatcher which are registered for a certain voice broadcast call and which have also a subscription for VBS with the same group ID as the voice broadcast call for which they are dispatcher shall deactivate this group ID when they are located in the corresponding group call area in order to avoid conflicts between paging for the dispatcher and notifications for the group ID.

5.2 Voice broadcast call responsibility

The MSC responsible for the voice broadcast call is the one nominated within the GCR or the one to which the call is routed from the GMSC in the case of a dispatcher originated call. This MSC is termed the group call anchor MSC.

If the group call area extends beyond one MSC area then any MSCs controlling cells in the area outside of the group call anchor MSC are referred to as group call relay MSCs.

6 Compatibility issues

VBS can not be used with standard Phase 1 or Phase 2 mobile stations. A dedicated mobile station with VBS capability is required.

A mobile station with VBS capability shall also provide the complete functionality in order to allow the use of Phase 2 services.

Standard Phase 1 and Phase 2 mobile stations in a network shall not be impacted by the presence of VBS services in that network due to VBS signalling, also if the mobile station is operated with a SIM of a VBS service subscriber.

7 Transmission

7.1 Transmission architecture

A distribution function, is required to distribute the voice broadcast call to the nominated cells and dispatchers, respectively. The distribution function is to be located within the group call anchor MSC. The group call anchor MSC is responsible for setting up all connections, both to the nominated cells (voice broadcast channels) in the group call anchor MSC and in any related group call relay MSC, and to the dispatchers. There shall be one common link for all cells within the group call relay MSC which is involved in the voice broadcast call, i.e. there shall be a secondary distribution function in the group call relay MSCs.

NOTE: As GSM Phase 2+ evolves, distribution functions may be realized in the BSC which allow a more efficient use of the network resources.

7.2 Radio channels

In each cell of the group call area one voice broadcast channel may be established consisting of a downlink received by all service subscriber's mobile stations.

The calling subscriber's mobile station shall use a dedicated standard uplink/downlink which is connected as input to the distribution function.

A listening subscriber's mobile station which responds to a notification because no description of the voice broadcast channel was provided in the notification may be assigned a dedicated standard link which is connected to the distribution function up to the instant where the network decides that the mobile station shall join the voice broadcast channel and the dedicated connection is released.

Voice broadcast channels shall be standard full rate or half rate speech channels. A specific voice broadcast call can have cells in the group call area where the voice broadcast channels are either only half rate speech or only full rate speech or there are cells with half rate speech and cells with full rate speech. Those implementations are optional for the network operator.

Full standard duplex channels shall be provided to all dispatchers listed in the GCR as for normal calls and connected to the distribution function although their speech shall not be added to the speech of the calling subscriber in the distribution function if they are destination subscribers. The links may be provided either via GSM, or via an external network.

Simplex downlink radio channels are to be provided to all destination service subscribers, with one common downlink per cell.

A separate standard duplex channel is to be provided to the calling service subscriber.

7.3 Data confidentiality

Data confidentiality on the radio link can be provided as a network option.

If data confidentiality is provided, the downlink of the voice broadcast channels in each cell of the group call area shall be ciphered using the same group key.

The group key is related to the group ID. For each group ID, there is a number of group keys stored on the SIM which are identified by a group key number. The group key number identifying the group key to be used for a particular voice broadcast call is provided with the notification to the mobile stations. Mobile stations which have a responded to a notification shall be informed of the group key number before they join the voice broadcast channel.

The distribution of the group keys to the related SIMs shall be done off-line.

NOTE: The distribution of group keys shall be done by the service provider when editing the SIM. Distribution of group keys via the radio interface may be possible with future features as the SIM-toolkit. Those distribution schemes are for further study.

Details on data confidentiality for voice broadcast calls are provided in 3GPP TS 02.09 and 3GPP TS 03.20.

8 Information storage

8.1 Information stored in the GCR

8.1.1 Information used for routing of service subscriber originated voice broadcast calls

The GCR shall hold for a related MSC area for each group ID and cell from which voice broadcast calls can be established by service subscribers the broadcast call reference to be used for a voice broadcast call to be established and an indication whether the originating MSC is the group call anchor MSC.

If the originating MSC is the group call anchor MSC, the GCR shall provide the broadcast call attributes related to that broadcast call reference as defined in subclause 8.1.2 to the originating MSC and the originating MSC shall establish the voice broadcast call.

If the originating MSC is not the anchor MSC, the GCR shall provide the broadcast call reference plus the routing information identifying the anchor MSC to the originating MSC and the originating MSC shall route the voice broadcast call to the anchor MSC.

NOTE: In case the GCR function is distributed over different physical entities, each may hold only the information needed to treat requests coming from the MSCs connected to the physical GCR entity.

8.1.2 Broadcast call attributes

Each MSC involved in a voice broadcast call requests its proper broadcast call attributes from its related GCR. For any broadcast call reference the GCR shall provide the corresponding broadcast call attributes to the requesting MSC. These lists shall be programmed by the service provider at registration of the network specific service configuration.

The contents of each list related to requests of the group call anchor MSC is as follows:

- a list of cells inside the MSC area of the group call anchor MSC into which the call is to be sent (part of the group call area), see subclause 8.1.2.1;
- a list of group call relay MSCs into which the call is to be sent;
- information on the cipher algorithm and the group key to be used for this voice broadcast call;
- information on the codecs allowed for this voice broadcast call;
- a list of identities of dispatchers to which a dedicated link is to be established, see subclause 8.1.2.2;
- a list of identities of dispatchers which are allowed to initiate the voice broadcast call, see subclause 8.1.2.2;
- a list of identities of dispatchers which are allowed to terminate the voice broadcast call, see subclause 8.1.2.2;
- the default priority level related to that voice broadcast call if eMLPP applies, see subclause 8.1.2.3;
- a status flag indicating if a voice broadcast call with the related group call reference is on-going, see subclause 11.3.1.1.1.

The contents of each list related to requests of a group call relay MSC is as follows:

- A list of cells inside the MSC area of the requesting MSC into which the call is to be sent (part of the group call area), see subclause 8.1.2.1;
- Identity of the group call anchor MSC;
- a status flag indicating if a voice broadcast call with the related group call reference is on-going, see subclause 11.3.1.1.1.

8.1.2.1 Group call area

The group call area is defined as a list of cells inside the network. The cells shall be defined by their cell identification consisting of the Location Area Code and the Cell Identity as defined in 3GPP TS 08.08 and are therefore uniquely identified in the network.

In the case the group call area extends over several MSCs, only the cells belonging to the requesting MSC are included in the broadcast call attributes.

8.1.2.2 Dispatcher identities

Dispatcher identities shall be ISDN numbers or MSISDN numbers with the structure according to CCITT Recommendation E.164. They shall correspond both to the number to be used to establish a call toward the dispatcher and the number provided as calling line identification when the call is originated by a dispatcher.

The list of dispatcher identities to which a dedicated link is to be established shall be passed to the MSC so that the distribution function can be set up.

The list of dispatcher identities which are allowed to initiate voice broadcast calls is used by the anchor MSC for verification for a voice broadcast call establishment by a dispatcher.

The list of dispatcher identities which are allowed to terminate voice broadcast calls is used by the anchor MSC for verification for a voice broadcast call release by a dispatcher.

8.1.2.3 Priorities

If the eMLPP supplementary service is applied to a voice broadcast call, the priority level shall be stored in the GCR. For further details see 3GPP TS 23.067.

8.2 Information managed per subscriber

8.2.1 Stored in the HLR

The following additional information shall be stored in the HLR:

- the subscription option for voice broadcast calls which can be made in the HPLMN only or also in case of roaming;
- a list of all the group IDs for which a service subscriber has a subscription;
- an indication whether the subscriber is entitled to establish a voice broadcast call to one or more group IDs of his subscription.

The group IDs are defined in subclause 9.1.

A service subscriber shall not be provided with more than 50 group IDs.

8.2.2 Stored in the VLR

The list of all the group IDs a service subscriber is entitled to use and the entitlement to establish a voice broadcast call to a group ID shall be brought forward to a VLR at the same time as other subscriber information is copied, and VLR entries shall be modified when corresponding HLR records are changed.

8.2.3 Stored in the SIM

The information detailed in subclause 8.2.1 also needs to be stored on the SIM. The service subscriber shall be able to deactivate or reactivate a group ID by MMI interaction so that the mobile station does ignore notification messages to this group ID.

For each group ID where data confidentiality may be applied, the SIM needs to store the cipher algorithm to be used and the possible group keys.

8.3 Information used for routing of dispatcher originated broadcast calls

Routing of dispatcher originated calls shall be performed on the MSISDN number received at a GMSC in the Initial_Address_Message.

- Because the group call reference is included in the called MSISDN number as defined in subclause 9.2d the routing information can be derived by the routing function of the GMSC. The GMSC afterwards directly routes the call request to the group call anchor MSC without requesting an HLR.

9 Identities

9.1 Elementary identities for broadcast calls

a) Group ID

The group ID is a sequence of decimal digits with a maximum value depending on the composition of the broadcast call reference defined under c). The length of Group ID shall be in a range of 1 to 6 digits.

The mobile station derives the group ID from the broadcast call reference by identifying the longest group ID amongst those stored in the SIM and matching the least significant digits of the broadcast call reference. If no group ID is stored in the SIM that matches the least significant digits of the broadcast call reference, the mobile station is not able to derive the group ID from the broadcast call reference.

NOTE 1: The network should use Group IDs matching an initial part of other group IDs with greatest care, if at all.

EXAMPLE: A mobile station storing the group IDs 678, 2 678 and 42 678 (and only those) in the SIM will derive group ID 2 678 from group call reference 13 452 678.

For definition of Group ID on the radio interface, A interface and Abis interface, see 3GPP TS 04.69 [11].

For definition of Group ID coding on MAP protocol interfaces, see 3GPP TS 29.002 [12].

b) Group call area ID

The group call area ID is a sequence of decimal digits uniquely assigned to a group call area in one network and with a maximum value depending on the composition of the broadcast call reference defined under c).

c) Broadcast call reference

Each voice group call in one network is uniquely identified by its broadcast call reference. The broadcast call reference is a concatenated sequence of the group ID (as the least significant part) and the group call area ID (as the most significant part). The broadcast call reference shall have a maximum length of 8 digits. The composition of the group call area ID and the group ID can be specific for each network operator.

Group call area ID	Group ID
--------------------	----------

For definition of Broadcast Call Reference (with leading zeros inserted as necessary) on the radio interface and A interface and Abis interface, see 3GPP TS 24.008 [7], 3GPP TS 04.18 [13] and 3GPP TS 04.69 [11].

For definition of Broadcast Call Reference coding (also known as ASCI Call Reference, Voice Group Call Reference or Voice Broadcast Call Reference) on MAP protocol interfaces, see 3GPP TS 29.002 [12].

9.2 Use of identities in the network

For each voice broadcast call the identifications as defined in the following shall be used within the network for the related purpose mentioned.

For voice broadcast services which are to operate in more than one PLMN, group identities have to be co-ordinated between the network operators involved.

a) Identities used for GCR requests for service subscriber originated voice broadcast calls

In case of a service subscriber originated call, the identity of the call used by the MSC in which the call is originated to interrogate the GCR shall consist of the originating serving cell identity as defined in 3GPP TS 08.08 and the group ID as defined in subclause 9.1.

Originating cell ID	Group ID
---------------------	----------

A service subscriber initiating a voice broadcast call has to call the wanted group ID. The MSC in which the call is originated shall accumulate from the BSS the called group ID and the originating cell ID.

If the group call area exceeds one MSC area, the identity used to interrogate the GCR by an MSC in which the call was not originated shall consist of the broadcast call reference as defined in subclause 9.1.

b) Identities used for GCR requests for dispatcher originated voice broadcast calls

In case of dispatcher originated call the identity used by the MSC to interrogate the GCR shall consist of the broadcast call references defined in subclause 9.1.

c) Identities used for notifications

Identities used for notification messages shall consist of the broadcast call reference as defined in subclause 9.

d) Identities used by dispatchers for voice broadcast call establishment

For dispatcher originated calls an MSISDN is dialled. The Country Code (CC) and National Destination Code (NDC) are used as normal for routing purposes. The numbering scheme is according to CCITT Recommendation E.164. The Subscriber Number (SN) is used to indicate:

- the request of a broadcast call by use of a prefix. The length of the prefix shall be 1 to 2 digits [tbc];
- the wanted broadcast call reference as defined in subclause 9.1.

CC NDC Prefix Broadcast call reference				
	CC	NDC	Prefix	Broadcast call reference

e) Identities used for VLR requests for service subscriber originated broadcast calls

The group ID shall be used on the B-Interface for VLR requests.

f) Anchor MSC address for routing of service subscriber originated calls from Relay MSC to anchor MSC

For service subscriber located in Relay MSCs originated calls an anchor MSC address is used as called party address to route the call to the anchor MSC. The anchor MSC address structure is the same as for dispatcher originated calls (see subclause d)) The Country Code (CC) and National Destination Code (NDC) are used as normal for routing purposes. The numbering scheme is according to CCITT Recommendation E.164. The Subscriber Number (SN) is used to indicate:

- the request of a group call by use of a prefix. The length of the prefix shall be 1 to 2 digits; the actual value of the prefix may be different than the one dialled by dispatchers.
- the wanted group call reference as defined in subclause 9.1.

CC NDC Prefix Group call reference

10 Operation and maintenance aspects

NOTE: A list and short description of the operation and maintenance aspects will be given. This includes the options and parameters which can be set by the operator.

- handling of timers;
- registration aspects etc.

11 Function and information flows

11.1 Broadcast function management

The broadcast call attributes, as given in subclause 8.1 shall be entered and modified by the service provider. A list providing information on necessary Operation and Maintenance actions is given in clause 10.

11.2 Group membership management

Once the membership is established, the individual membership of the group can be placed in an active or deactive state on the SIM by the user. If a subscriber has a group ID in an active state, the subscriber is able to establish voice broadcast calls corresponding to that group ID if he is entitled for it. In a deactive state the mobile station prevents the service subscriber from establishing calls using the group ID and the corresponding notifications need to be "ignored" by the mobile station.

The active state and deactive state entries may be password protected as an implementation option.

Group IDs are listed in the subscription data within the network and on the SIM. The SIM must be returned to the network operator or service provider for updating if the subscription is to be changed.

NOTE: Updating of subscription data over the radio interface is not considered. However, this shall not preclude future applications if corresponding mechanisms may be implemented.

Users can interrogate their mobile stations to determine to which groups they are members and which subscriptions are currently in an active state.

11.3 Call management

11.3.1 Call establishment

A voice broadcast call can be established by either a service subscriber or by a dispatcher.

11.3.1.1 Service subscriber call establishment

11.3.1.1.1 Initial stage

In the initial stages (between the MS and the MSC), service subscriber originated voice broadcast call establishment shall proceed as for a standard call. The initial signalling from the originator informs the network that a voice broadcast call is required and details the group ID. No information relative to the group call area is given by the caller.

The network shall perform a number of checks in order to determine how to handle the call:

- Check of the ability of the subscriber to establish the call;
- Check whether the call can be initiated from the cell;
- Check of the existence of an on-going call of the same broadcast call reference.

The MSC shall check the VLR records for the ability of the subscriber to start the call. If the service subscriber has no subscription for the voice broadcast service with the indicated group ID, the call shall be released. In addition, the VLR shall return barring and identity presentation restriction checks to the MSC.

The MSC shall then request information from the GCR by giving the group ID and the originating cell ID as defined in subclause 9.2. The GCR first derives the group call area ID from the group ID and the originating cell ID. If no group call area ID is related to the group ID and originating cell ID, the call shall be released. If a group call area ID is related to the group ID and originating cell ID, the GCR shall transfer the corresponding broadcast call attributes to the MSC. From that moment until the MSC indicates the contrary, the call shall be considered as on-going by the GCR.

If the MSC is not the group call anchor MSC for the voice broadcast call as indicated in the GCR, then the voice broadcast call request shall be passed to the group call anchor MSC.

It is possible that two service subscribers or a service subscriber and a dispatcher or two dispatchers may attempt to establish a call using the same group ID and corresponding to the same group call area ID. If the two voice broadcast calls are established with the same group ID but for different group call areas, then separate voice broadcast calls shall be established. If the group call areas overlap, it is up to receiving mobile station to determine which call to participate in. If more than one call is made to identical group ID and group call area, the network shall reject all but one of the call attempts.

If the GCR receives a new interrogation related to a broadcast call reference where the call is indicated as on-going in the GCR, the GCR shall provide the on-going status together with the broadcast call reference back to the MSC. The MSC shall then release the call with cause user busy in case of a service subscriber originated call request. The mobile station of the service subscriber shall then look for notifications of the respective group ID on the NCH and join the voice broadcast call. In case of a dispatcher originated voice broadcast call request, the MSC shall join the dispatcher to the distribution function of the voice broadcast call.

A service subscriber which is entitled by his subscription to establish voice broadcast calls while roaming shall only be able to use supra-PLMN group IDs as defined in subclause 9.1 in case of roaming. In case of roaming, the mobile station shall only react on notifications for supra-PLMN group IDs.

Because of the possibility of overlapping group call areas, each call requires an unique reference, assigned by the group call anchor MSC at the point of call initiation. The broadcast call reference shall be composed of the group ID and a group call area ID (see clause 9).

Authentication of the calling subscriber can be performed by the network as for normal calls.

11.3.1.1.2 Establishment of the transmission means

A voice broadcast call channel shall be established in all the cells throughout the identified group call area using physical channels selected by the BSCs as appropriate. The downlink channels shall be established without any return signalling from mobile stations. Whilst the downlink channel is being established, the MSC shall form a distribution function containing the appropriate channels on all BTSs in the group call area. The MSC is responsible for adding dispatchers to the distribution function.

Alternatively, the network may establish voice broadcast channels in a cell on demand, i.e. if mobile stations respond to the notifications as defined in subclause 4.2.2.1.

In parallel, a dedicated suitable channel is allocated to the caller if not already the case. Once this is done, and at least one downlink channel is established, the MSC shall signal to the calling subscriber that this has occurred so that the he knows when to start speaking.

The mobile station shall indicate connection to the subscriber. If channels could not be established in particular cells because of congestion, channels are allocated to these cells as soon as possible.

11.3.1.1.3 Release of the dedicated transmission means of mobile stations responding to a notification

Mobile stations which respond to a notification for which no description of the voice broadcast channel was given in the notification message may be given a dedicated connection up to the time where the network requests the mobile station to join the voice broadcast channel by use of a channel release procedure.

11.3.1.2 Dispatcher call establishment

In the case of dispatchers originated calls the call request, in the form of an MSISDN number, shall be received at a GMSC. Such a call can be treated by the GMSC as a normal mobile terminated call. In this case, the GMSC shall interrogate an HLR, determined on the basis of the MSISDN number. The HLR in turn may either interrogate the appropriate MSC/VLR to obtain an MSRN, or may supply an MSRN predefined in the HLR and related to the respective broadcast call reference in the MSC/VLR. If the HLR interrogates the MSC/VLR for the MSRN, the HLR shall provide this MSC/VLR with the related IMSI including the broadcast call reference as defined in clause 9.

Alternatively, the call request can be forwarded directly to the related group call anchor MSC on basis of the GMSC's internal routing table. In this case, the broadcast call reference shall already be included in the requested MSISDN number as defined in clause 9.

When interrogated by the group call anchor MSC, the GCR shall check if the calling line identity is within the list of dispatcher identities allowed to establish the voice broadcast call. If not the case, the call shall be rejected.

After reception of the call request, the group call anchor MSC checks whether an on-going call of the same broadcast call reference exists, in which case the group call anchor MSC shall add the dispatcher to the call.

At the point at which notification messages are sent to mobile stations, a tone is relayed to the dispatcher to inform him that he can commence his message.

11.3.1.3 Notification procedures

Different notification procedures shall be applied in relation to the mode of the mobile station as presented in table 1 and defined in the following clauses.

call type:	broadcast call	point-to-point call
MS states:		
Idle mode	(section a)	(standard paging)
group receive mode	(section b)	(section c)
dedicated mode	(section b)	(standard Call Waiting)

Table 1: Overview on different information messages for new or on-going calls

a) Notification for mobile stations in idle mode

Once the voice broadcast channel has been established in a cell or the network is waiting to receive notification responses to establish a voice broadcast channel, notifications shall be broadcast on the NCH in that cell.

The position of the NCH shall be derived from the system information of the BCCH.

The notification messages shall include the broadcast call reference and possibly the description of the voice broadcast channel, the call priority if eMLPP is applied, and the group cipher key number.

A notification message can contain no, one or more notifications.

The notification process needs to continue throughout the duration of the broadcast call, in order to permit the "late entry" of other mobile stations. Mobile stations moving into the group call area which are in idle mode shall be directed to the voice broadcast channel by the notification messages, possibly by means of the notification response procedure.

The scheduling of the notification messages in a cell shall be managed by the BSS. Information can be added in the messages to limit the required reception of NCH messages. The following constraints shall be met:

- The three first initial notifications (i.e. the first for a given broadcast call) shall have priority over subsequent notifications (i.e. the messages for an on-going broadcast call) and must be sent as soon as possible;
- NOTE: In addition initial notification messages for calls with or above an operator defined priority level can be sent on all possible paging or access grant channels to reduce the delay for those mobile stations which are not using DRX.
- Afterwards, an on-going broadcast call in the cell shall be periodically notified on the NCH.

Since the information for the establishment of a voice broadcast call is sent onto the NCH rather than on the PCH as for normal point-to-point calls, the mobile station must listen to the PCH as well as to the NCH. A "reduced NCH monitoring" mechanism can be used to save power in the mobile station when listening to the NCH.

A mobile station able to receive voice broadcast calls either, depending on the implementation:

- can use the "reduced NCH monitoring" mechanism. When entering a cell, the mobile station shall listen to the NCH to get the notifications of the voice broadcast calls on-going in the cell. Afterwards, the mobile station needs to listen to the NCH only if it is informed on the availability of a notification for a new voice broadcast call. This shall be based on the NCH status information provided, as indicated in 3GPP TS 24.008. In situations where conflicts due to other idle mode tasks occur, the mobile station shall fulfil those idle mode tasks with priority in multiframes which do not correspond to the own paging subgroup;
- do not apply the "reduced NCH monitoring" mechanism and read all possible paging or access grant channels.

b) Notification for mobile stations in group receive, group transmit or dedicated mode

In addition to sending initial notification messages on the NCH for the voice broadcast call, the BSS can provide initial notification into on-going voice broadcast, group calls, and point to point calls informing mobile stations partaking in these calls of new voice broadcast calls that are being set-up in the cell.

NOTE: The additional notification into on-going voice broadcast, group calls and point to point calls should be provided by the BSS if the priority level of the new call is equal or higher than the O&M defined priority level.

In order to do this the BSS sends initial notification messages on FACCH to all on-going voice broadcast, group calls, and point to point calls in the cell. The initial notification message on FACCH shall contain the broadcast call reference, the priority level if eMLPP applies and possibly the TCH description which allows the mobile station to connect directly to the new call without reading the NCH.

An indication of change of notifications in the current cell may be provided on SACCH by the BSS.

As a mobile station option, the mobile station may read the NCH of the current cell while in group receive, group transmit or dedicated mode in order to be notified on other voice broadcast calls.

NOTE: Mobile stations may require an additional receiver to read the NCH in order to ensure a higher probability of receiving notifications for all present voice broadcast calls without degradation of the received speech quality.

c) Paging into on-going voice broadcast calls

Paging into on-going voice broadcast calls shall be provided as an implementation option.

In addition to establishing the links for the voice broadcast call, the network can provide paging information into ongoing voice broadcast calls informing mobile stations partaking in a voice broadcast call of new incoming point-topoint calls.

The mobile station shall be ready to receive a paging message on the FACCH containing the mobile subscriber identity and the priority level if eMLPP applies.

The mechanism for the MSC to select the broadcast calls to be paged as well as the mechanism for the MSC to inform the concerned BSS of paged broadcast calls is still for further study.

In the event of a reorganisation of the PCH the BSS shall inform the mobile stations via the FACCH that paging reorganisation has occurred. A mobile station receiving this indication shall decode the BCCH in order to obtain the new paging configuration.

As a mobile station option, the mobile station may read its paging subchannel in the current cell in group receive mode or group transmit mode in order to receive paging messages.

NOTE: Mobile stations may require an additional receiver to read its PCH subchannel in order to ensure a higher probability of receiving all relevant paging messages without degradation of the received speech quality. The additional receiver may be the same as used for reception of the NCH described under b) above.

11.3.1.4 Destination subscribers

Mobile stations of destination subscribers which are in idle mode shall listen to notification messages on the NCH and move to the voice broadcast channel or respond to the notification.

Mobile stations which are busy shall either pre-empt the current call (if eMLPP is applied and the new call is of a sufficient priority, or shall provide the service subscriber with an indication similar to call waiting, when applicable.

11.3.1.5 Called dispatchers

Dispatchers are connected into the voice broadcast call as a standard point-to-point call.

11.3.2 Call release

The voice broadcast call can be terminated by the calling subscriber clearing it down, or by any dispatcher nominated in the GCR allowed to terminate the call.

If this occurs a call release message shall be sent on the FACCH of all cells in the group call area and then all resources are freed.

11.3.3 Leaving of a dispatcher

A dispatcher can disconnect from the call at any time without terminating the call. In order to terminate the call a dispatcher who is entitled to do this must use explicit signalling (e.g. DTMF).

NOTE: This signalling is currently not specified in the GSM technical specifications and left for operator specific solutions.

11.3.4 Leaving and returning to a voice broadcast call of a service subscriber

A destination service subscriber shall automatically disconnect from the call when leaving the group call area.

If the calling subscriber leaves the group call area or enters a BSC area not belonging to the service area, the call shall be terminated by the network, once the network has detected that the calling subscriber has left the Group Call Area.

A destination subscriber' mobile station shall leave the voice broadcast call by no longer listening to the voice broadcast channel downlink and returning to idle mode. A broadcast call is returned to by listening to the periodic notification messages for that call, and reacting on them appropriately.

11.3.5 Cell change

11.3.5.1 Listening subscriber

In all cases change of cell shall be initiated and performed by the service subscriber's mobile station. In order for the service subscribers changing from one cell to another within the group call area a cell list for the neighbouring cells belonging to this broadcast call area is periodically broadcast on the downlink SACCH of the voice broadcast call. In this case, mobile stations entering a new cell shall perform cell change according to the algorithm C2, see 3GPP TS 05.08 and 3GPP TS 03.22.

Mobile stations which want to enter a cell shall listen to the BCCH and to the NCH to determine which channel they shall retune to so that they can continue with the voice broadcast call if available in that cell.

NOTE: Mobile stations may require an additional receiver to read the BCCH and NCH of the neighbour cells in order to ensure a higher probability of receiving the relevant messages without degradation of the received speech quality. The additional receiver may be the same as used in subclause 11.3.1.3.

Mobile stations entering a new location area shall perform location updating as normal.

11.3.5.2 Calling subscriber

Standard mobile station assisted handover shall be used for the cell change of the calling subscriber as defined on 3GPP TS 05.08.

11.3.5.3 Dispatcher

Dispatchers which are mobile subscribers shall change the cell by standard handover procedures.

11.3.6 New calls

Any service subscriber originated new voice broadcast calls which have identical group ID and group call area to ongoing voice broadcast calls shall be rejected by the network with cause busy. The mobile station shall then read the notifications for the corresponding group ID on the NCH.

For any dispatcher originated new voice broadcast calls which are identical to on-going voice broadcast calls as described above the network shall include the dispatcher in the on-going call.

Otherwise, new calls are treated as detailed in subclause 11.3.8. In the case of congestion, voice broadcast calls are treated according to their priority with each BSC treating each downlink depending on the situation in each cell to which the call is sent. Therefore, it is possible that a voice broadcast call might be established only in a subset of the required cells.

In the case where there are no distribution function free, and pre-emption is not performed, then the call request shall be rejected.

In the case of group members involved in voice broadcast or point-to-point calls who have been informed of a new voice broadcast call, the mobile station shall make a decision as to which to monitor as if both the on-going call and new call were point-to-point calls, and follow the procedure defined in 3GPP TS 23.067.

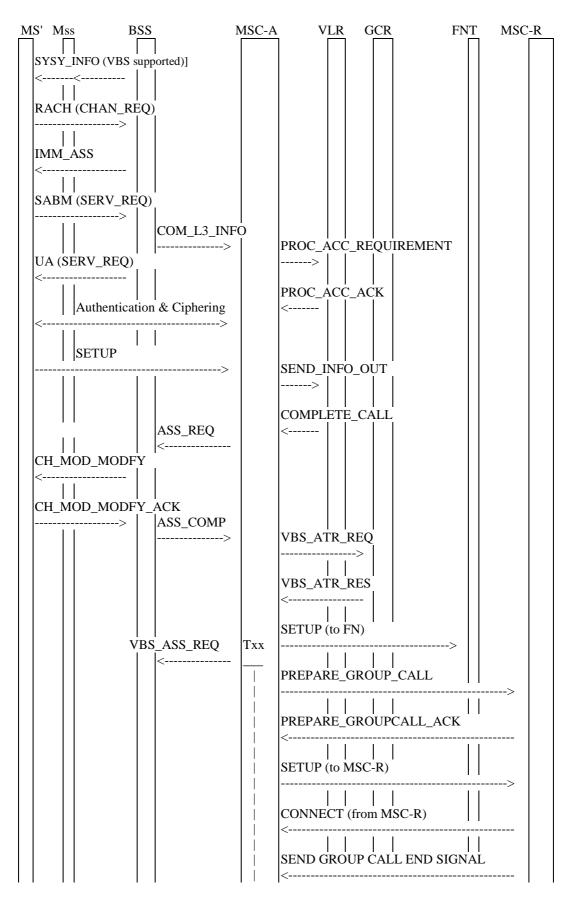
11.3.7 Uplink transmission management

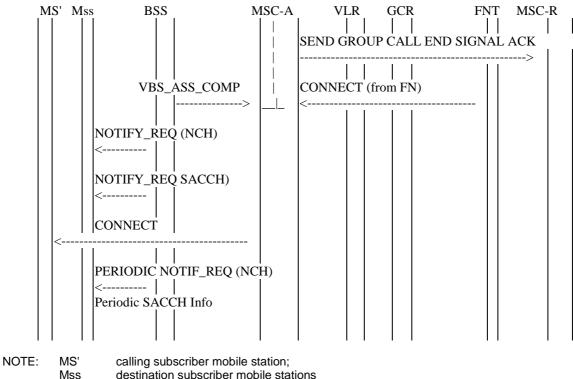
The uplink related to the voice broadcast channel downlink is not used. No UPLINK_BUSY information is required.

11.3.8 Overview of signalling

In this overview, the messages required to implement the specified concept are identified, and brief details are given of each message.

A diagrammatic representation of the voice broadcast call message structure proposed and actions required is given in figures 2 to 4a.





destination subscriber mobile stations

FNT fixed network user terminal

MSC-A anchor MSC:

MSC-R relay MSC

Figure 2: Signalling information required for establishing voice broadcast calls by a service subscriber roaming in the anchor MSC area

SYS_INFO (VBS supported): Message used to indicate if the VBS establishment is supported in the cell and if voice broadcast channels and the corresponding paging/notification is supported in the cell.

Initial RACH CHAN_REQ: Standard message.

IMM ASS: Standard message send on the PCH.

SERV_REQ (broadcast call): Modified form of the current call request message L3-MM CM SERVICE REQUEST sent on the allocated channel. Teleservice voice broadcast call is indicated.

UA (SERV_REQ): This message is used to acknowledge the layer 2 link and provide contention resolution of the service request.

COM_L3_INFO: The MSC is provided with initial information about the voice broadcast call.

NOTE 1: Messages flows for authentication and ciphering are not represented although performed as normal.

PROC_ACC_REQ: The MAP_PROCESS_ACCESS_REQUEST message is sent to the VLR to check the requested VBS teleservice against the subscription data.

PROC_ACC_ACK: The MAP_PROCESS_ACCESS_REQUEST ack message acknowledges the requested service.

Authentication & Ciphering: Authentication and Ciphering may be performed. Acknowledgement of the service request can also be performed by sending the CM SERVICE ACCEPT.

SETUP: The MSC is provided with details about the voice broadcast call.

NOTE 2: Alternatively, an IMMEDIATE_SETUP may have been send as the initial message including all details of the voice broadcast call. In this case no SETUP message must be sent.

SEND_INFO_OUT: The requested group ID is transferred to the VLR in the MAP_SEND_INFO_FOR_OUTGOING_CALL message.

COMPLETE_CALL: The VLR returns the MAP_COMPLETE_CALL confirming the use of the requested group ID.

ASSIGNMENT_REQUEST: Standard message.

CHAN_MOD_MODFY: Standard message to modify the channel mode in case of very early assignment.

CHAN_MOD_MODFY_ACK: Standard message to acknowledge the modification of the channel mode.

ASSIGNMENT_COMPLETE: Standard message.

- NOTE 3: Alternatively, early assignment or OACSU procedures might be applied with the corresponding assignment messages not presented in figure 2.
- VBS_ATR_REQ: The broadcast attributes are requested from the GCR.

VBS_ATR_RES: The requested information is returned from the GCR.

VBS_ASSIGNMENT_REQ: This message is sent from the MSC to all affected BSCs, [one dedicated message for every requested channel in a cell] including the broadcast call reference, the channel type and possibly the call priority and details on the ciphering.

NOTE 4: As an operator option the voice broadcast channels, the links to them and optionally also the links to dispatchers can already be established and permanently reserved in order to speed up the call set-up for emergency voice broadcast calls.

PREPARE_GROUP_CALL: The broadcast attributes are sent to every relay MSC and a Group Call number for call set-up to is requested.

PREPARE_GROUP_CALL_ACK: The Group Call number for call set-up is returned to the anchor MSC.

SETUP to MSC-R: The ISUP connection is set-up to the relay MSC.

CONNECT from MSC-R: Set-up of the ISUP connection to the relay MSC is confirmed.

SEND_GROUP_CALL_END_SIGNAL: Indicates to the anchor MSC that conversation can start.

SEND_GROUP_CALL_END_SIGNAL_ACK: The MAP dialogue to the relay MSC is closed.

VBS_ASSIGNMENT_COMPLETE: Acknowledgement message from the affected BSC in answer to the assignment request. If the assignment is not successful, a VBS_ASSIGNMENT_FAILURE message shall be sent instead.

SETUP to fixed network users: Based on the information determined about the users of external networks to be involved in the call, the MSC shall initiate calls to these users in the normal manner, depending on their mode of connection into the MSC, and shall connect them to the distribution function. Alternatively normal calls to GSM subscribers may be established for dispatchers being GSM subscribers which is not presented in the diagram.

Txx: Timer implemented in the MSC which is started with the incoming VBS SETUP message and stops with the outgoing paging message. If the timer expires before the MSC receives all of the expected CHAN_REQ_ACK from the BSCs and the CONNECT messages from the external networks, the VBS shall be established by the MSC to all available parts of the group call area.

NOTIF_REQ (NCH): Messages for notification which contain the broadcast call reference, the priority of the call if eMLPP is applied, and possibly the channel description of the voice broadcast channel to which the mobile stations shall listen and the number of the group key used for ciphering.

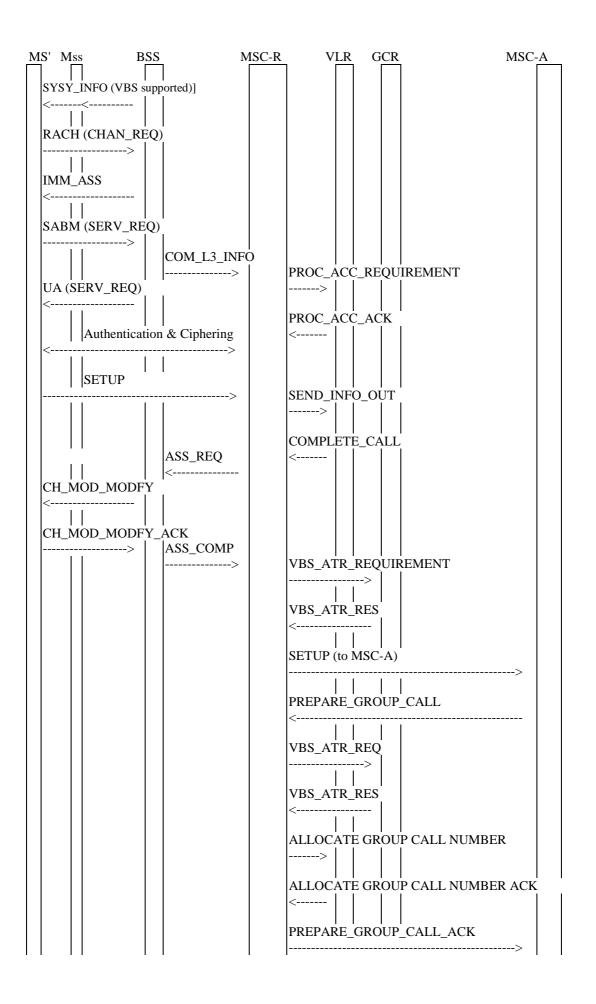
NOTIF_REQ (FACCH): Message for notification sent on the FACCH to the mobile stations currently involved in other calls. The notification on the FACCH can include the broadcast call reference, and the priority level and may also include the channel description and the group ciphering key numbers.

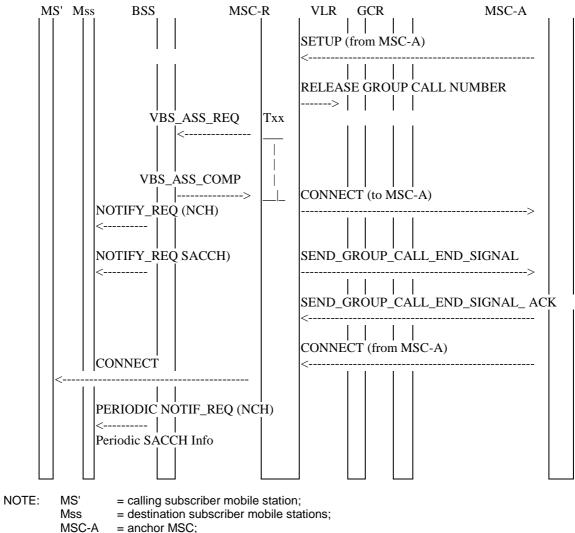
Periodic NOTIF_REQ (NCH): The notifications are sent periodically so that mobile stations moving into the area can join the voice broadcast call.

Periodic SACCH Info: Periodic messages sent on SACCH. This message may include:

- information of changes of notifications;
- information used for cell reselection;

CONNECT: Information to the mobile station of the calling subscriber that the VBS is established with the related broadcast call reference as the connected number.





MSC-R = relay MSC

Figure 3: Signalling information required for establishing voice group calls by a service subscriber roaming in the relay-MSC area

SYS_INFO (VBS supported): Message used to indicate if the VBS establishment is supported in the cell and if voice broadcast call channels and the corresponding notification is supported in the cell.

Initial RACH CHAN_REQ: Standard message.

IMM_ASS: Standard message send on the PCH.

SERV_REQ (voice broadcast call): Modified form of the current call request message L3-MM CM SERVICE REQUEST sent on the allocated channel. Teleservice Voice broadcast call is indicated.

UA (SERV_REQ): This message is used to acknowledge the layer 2 link and provide contention resolution of the service request.

COM_L3_INFO: The MSC is provided with initial information about the voice broadcast call.

NOTE 1: Messages flows for authentication and ciphering are not represented although performed as normal.

PROC_ACC_REQ: The MAP_PROCESS_ACC_REQ message is sent to the VLR to check the requested VBS teleservice against the subscription data.

PROC_ACC_ACK: The MAP_PROCESS_ACC_ACK message acknowledges the requested service.

Authentication & Ciphering: Authentication and Ciphering may be performed. Acknowledgement of the service request can also be performed by sending the CM SERVICE ACCEPT.

SETUP: The MSC is provided with details about the voice broadcast call.

NOTE 2: Alternatively, an IMMEDIATE_SETUP may have been send as the initial message including all details of the voice broadcast call. In this case no SETUP message must be sent.

SEND_INFO_OUT: The requested group ID is transferred to the VLR in the MAP_SEND_INFO_FOR_OUTGOING_CALL message.

COMPLETE_CALL: The VLR returns the MAP_COMPLETE_CALL message confirming the use of the requested group ID.

ASSIGNMENT_REQUEST: Standard message.

CHAN_MOD_MODFY: Standard message to modify the channel mode in case of very early assignment.

CHAN_MOD_MODFY_ACK: Standard message to acknowledge the modification of the channel mode.

ASSIGNMENT_COMPLETE: Standard message.

NOTE 3: Alternatively, early assignment or OACSU procedures might be applied with the corresponding assignment messages not presented in this figure.

VBS_ATR_REQ: The broadcast call attributes are requested from the GCR.

VBS_ATR_RES: The requested information (MSC-A address) is returned from the GCR.

SETUP to MSC-A: Based on information received from the GCR the relay MSC shall set-up a dedicated connection for the initiating service subscriber to the anchor MSC.

PREPARE_GROUP_CALL: The broadcast call attributes (parts) are received from the anchor MSC.

VBS_ATR_REQ: The broadcast call attributes are requested from the GCR.

VBS_ATR_RES: The requested information (cell list) is returned from the GCR.

ALLOCATE GROUP CALL NUMBER: The Group Call number is requested from the VLR.

ALLOCATE GROUP CALL NUMBER ACK: The Group Call number is returned from the VLR.

PREPARE_GROUP_CALL_ACK: The Group Call number is sent to MSC-A.

SETUP from MSC-A: The ISUP connection is set-up between MSC-A and MSC-R.

RELEASE GROUP CALL NUMBER: The VLR is requested to release the Group Call number.

VBS_ASSIGNMENT_REQ: This message is sent from the MSC to all affected BSCs, [one dedicated message for every requested channel in a cell,] including the broadcast call reference, the channel type and possibly the call priority and details on the ciphering.

NOTE 4: As an operator option the voice broadcast call channels, the links to them and optionally also the links to dispatchers can already be established and permanently reserved in order to speed up the call set-up for emergency voice broadcast calls.

VBS_ASSIGNMENT COMPLETE: Acknowledgement message from the affected BSC in answer to the assignment requests. If the assignment is not successful, a VBS_ASSIGNMENT_FAILURE message shall be sent instead.

CONNECT to MSC-A: Set-up of the ISUP connection from the anchor MSC is confirmed.

SEND_GROUP_CALL_END_SIGNAL: Indicates to the anchor MSC that conversation can start.

SEND_GROUP_CALL_END_SIGNAL_ACK: The MAP dialogue is terminated.

Txx: Timer implemented in the relay MSC which is started with the incoming SETUP message from the anchor MSC and stops with the outgoing paging message. If the timer expires before the MSC receives all of the expected

CHAN_REQ_ACK from the BSCs, the VBS shall be established by the relay MSC to all available parts of the broadcast call area and the anchor MSC shall be informed that conversation can start.

NOTIF_REQ (**NCH**): Messages for notification which contain the broadcast call reference, the priority of the call if eMLPP is applied, and possibly the channel description of the voice broadcast call channel to which the mobile stations shall listen and the number of the group key used for ciphering.

NOTIF_REQ (SACCH): Message for notification sent on the SACCH or FACCH to the mobile stations currently involved in other calls. The notification on the SACCH shall include only the broadcast call reference, and the priority level. The notification on the FACCH may include also the channel description and the group ciphering key numbers.

Periodic NOTIF_REQ (NCH): The notifications are sent periodically so that mobile stations moving into the area can join the voice broadcast call.

Periodic SACCH Info: Periodic messages sent on the downlink of the SACCH. This message may include:

- information of changes of notifications;
- information used for cell reselection;

CONNECT (from MSC-A): Call set-up of the dedicated connection for the calling service subscriber is confirmed.

CONNECT: Information to the mobile station of the calling subscriber that the VBS is established with the related broadcast call reference as the connected number.

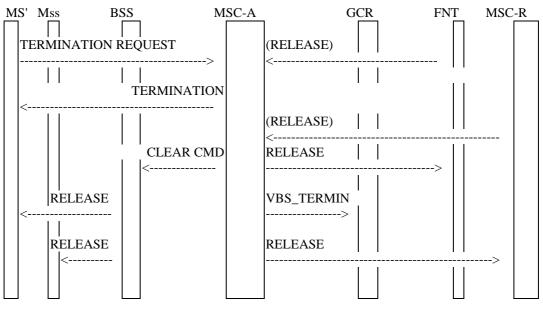


Figure 4: Signalling required to disconnect the voice broadcast call

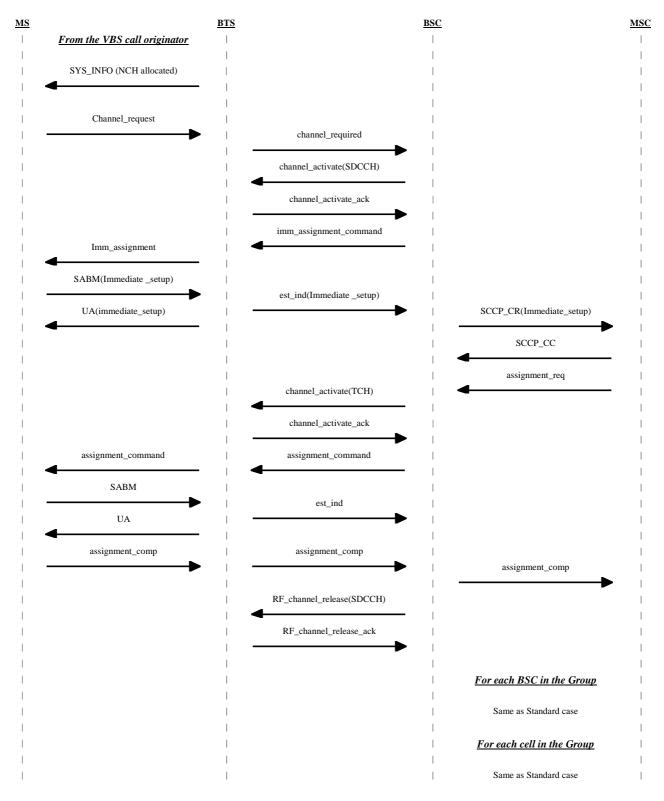
TERMINATION REQUEST: The calling subscriber's mobile station can send a TERMINATION REQUEST message to clear down the entire voice broadcast call. Alternatively an authorized dispatcher can terminate the voice broadcast call in which case a RELEASE message is received from the external network. Alternatively the calling subscriber currently served by the relay-MSC can terminate the call in which case a RELEASE message is received from the relay MSC on the dedicated connection.

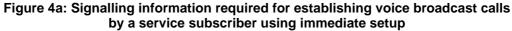
CLEAR CMD: This message is sent from the MSC to all related BSC to disconnect calls from the distribution function and stop all periodic notifications for the voice broadcast call to be released.

VBS_TERMIN: The MSC informs the GCR that the voice broadcast call with the related broadcast call reference is terminated.

RELEASE: RELEASE messages are sent to the calling subscriber and on all downlink FACCH to the service subscribers. The RELEASE messages shall be repeated for a predefined period in order to provide a high probability that the listening mobile stations receive the message.

In addition, RELEASE messages are sent to all related dispatchers and relay MSCs.





SYS_INFO (NCH allocated): Message used to indicate if the NCH is allocated on the CCCH in the cell.

Initial RACH CHAN_REQ: Standard message.

IMM_ASSIGNMENT: Standard message send on the PAGCH.

IMMEDIATE_SETUP : This message including all details of the broadcast call is sent by the MS to the network in order to set-up a broadcast call immediately, i.e. without previous establishment of an MM connection.

UA (IMMEDIATE_SETUP): This message is used to acknowledge the layer 2 link and provide contention resolution of the immediate setup.

NOTE 1: Authentication and/ or activation of Ciphering may be performed before or after sending a CONNECT message. If ciphering has not been activated before sending a CONNECT message, a CM_SERVICE ACCEPT may be sent before the CONNECT message by the MSC, however sending of the CM_SERVICE_ACCEPT is not mandatory.

11.4 Functional requirement of Anchor-MSC

The VBS handling process in the anchor MSC is shown in figure 5

Successful call set-up

When the VBS handling process in the anchor MSC receives a VBS call set-up request from either a dispatcher or a service subscriber currently located in the anchor MSC's area or a service subscriber currently located in a relay MSC's area, it interrogates its associated GCR to retrieve the broadcast call attributes, and waits for a response.

If the GCR returns a positive response containing the broadcast call attributes, the anchor MSC sets up the downlinks to the cells inside the MSC area of the group call anchor MSC into which the call is to be sent, sets up the connections to the dispatchers to which a dedicated link is to be established, sets up the connections to the relay MSCs into which the call is to be sent and waits for call release.

Procedure Setup Connections to Relay MSCs

The procedure is shown in figure 6.

The procedure sends PREPARE_GROUP_CALL messages to all relay MSCs and waits for the responses.

If a positive response containing an Group Call number is received from a relay MSC, the anchor MSC constructs an IAM using the Group Call number as called party address, sends it to the relay MSC and waits for the SEND_GROUP_CALL_END_SIGNAL message.

If the SEND_GROUP_CALL_END_SIGNAL message is received, the procedure returns an acknowledgement to the relay MSC and checks whether responses from other relay MSCs are outstanding. Relay MSCs that do not send positive responses on the PREPARE_GROUP_CALL message are no longer considered to belong to the list of relay MSCs for this VBS call.

Negative response received from the GCR

If the GCR returns a negative response to the anchor MSC indicating that the call is already on-going, the anchor MSC checks whether the call was initiated by a dispatcher. If so, the dispatcher is connected to the on-going call and the process returns to the idle state. If the call was initiated by a service subscriber, a Release message indicating 'user busy' is returned in order to force the mobile station of the service subscriber to look for notifications of the respective group ID on the NCH and join the broadcast call.

If the negative response from the GCR indicates any other reason than 'on-going call' the VBS call set-up request is rejected by sending a release message back to the initiator and the process returns to the idle state.

Call release

When receiving a release message either from a dispatcher who is allowed to terminate the voice broadcast call or from the service subscriber who has initiated the VBS call in the anchor MSC area or in a relay MSC area, the connections to the relay MSCs are released, all connections to dispatchers are released, all downlinks to cells inside the anchor MSC area are released, the GCR is informed that the call is no longer on-going and the process returns to the idle state.

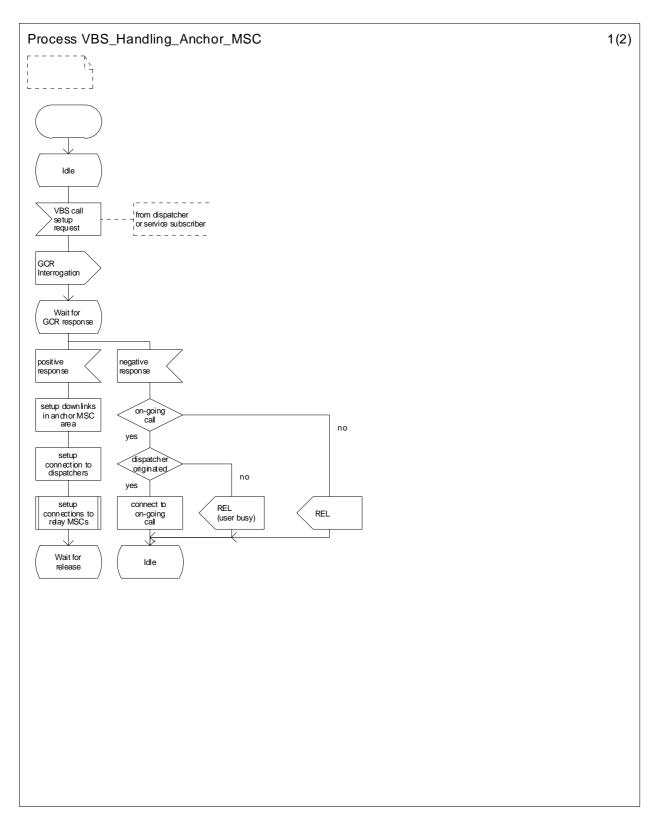


Figure 5: VBS handling process in the anchor MSC (sheet 1 of 2)

ETSI




Figure 5: VBS handling process in the anchor MSC (sheet 2 of 2)

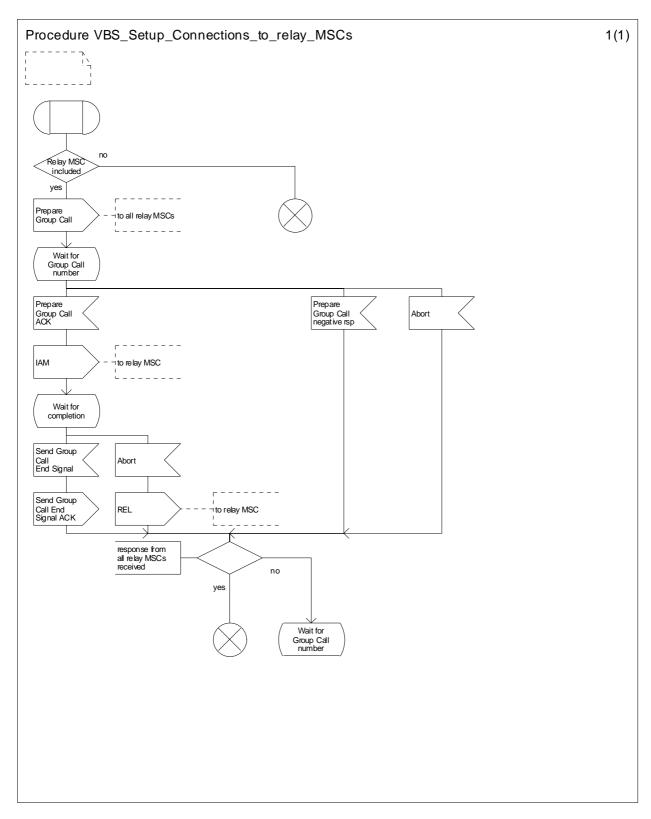


Figure 6: Set-up connection to relay MSCs (sheet 1 of 1)

11.5 Functional requirement of Relay-MSC

The VBS handling process in the relay MSC is shown in figure 7

Successful call set-up initiated by a service subscriber

When the VBS handling process in the relay MSC receives a VBS call set-up request from a service subscriber currently located in a relay MSC's area, it interrogates its associated GCR to retrieve the anchor MSC address and waits for a response.

If the GCR returns a positive response containing the anchor MSC address, the relay MSC sets up a dedicated connection for the initiating service subscriber to the anchor MSC by constructing an IAM with CLI set to the NDC plus prefix for VBS plus broadcast call reference, sending it to the anchor MSC, and waits for call release.

Negative response received from the GCR

If the GCR returns a negative response to the relay MSC indicating that the call is already on-going, the relay MSC sends a Release message indicating 'user busy' to the service subscriber in order to force the mobile station of the service subscriber to look for notifications of the respective group ID on the NCH and join the broadcast call.

If the negative response from the GCR indicates any other reason than 'on-going call' the VBS call set-up request is rejected by sending a release message back to the initiator and the process returns to the idle state.

Successful call set-up initiated by the anchor MSC

When the VBS handling process in the relay MSC receives a PREPARE_GROUP_CALL message from the anchor MSC, it interrogates its associated GCR to retrieve the list of cells inside the relay MSC area into which the call is to be sent.

If the GCR returns a positive response, the relay MSC requests an Group Call number from its VLR.

If the VLR returns a Group Call number, a PREPARE_GROUP_CALL acknowledgement containing the Group Call number is returned to the anchor MSC and the relay MSC waits for the incoming call.

If the incoming call identified by the Group Call number is received, the relay MSC releases the Group Call number, sets up the downlinks to the cells inside the relay MSC area into which the call is to be sent, sends a SEND_GROUP_CALL_END_SIGNAL message to the anchor MSC and waits for the call to be released.

Negative response received from the GCR

If the GCR returns a negative response to the relay MSC, the relay MSC returns a PREPARE_GROUP_CALL negative response to the anchor MSC and returns to the idle state.

No Group Call number received from VLR

If the VLR could not allocate an Group Call number, the relay MSC returns a PREPARE_GROUP_CALL negative response to the anchor MSC, informs the GCR that the call is no longer on-going and returns to the idle state.

Call release

When receiving a release message from the anchor MSC for the dedicated connection which was set-up to for the initiating service subscriber located in the relay MSC area, the relay MSC releases the connection to the service subscriber and the process returns to the idle state.

When the initiating service subscriber releases the call, the relay MSC sends a release message for the dedicated connection to the anchor MSC and the process returns to the idle state.

When receiving a release message from the anchor MSC for the connection which was set up using the Group Call number, the relay MSC releases all downlinks to cells inside the relay MSC area, informs the GCR that the call is no longer on-going and the process returns to the idle state.

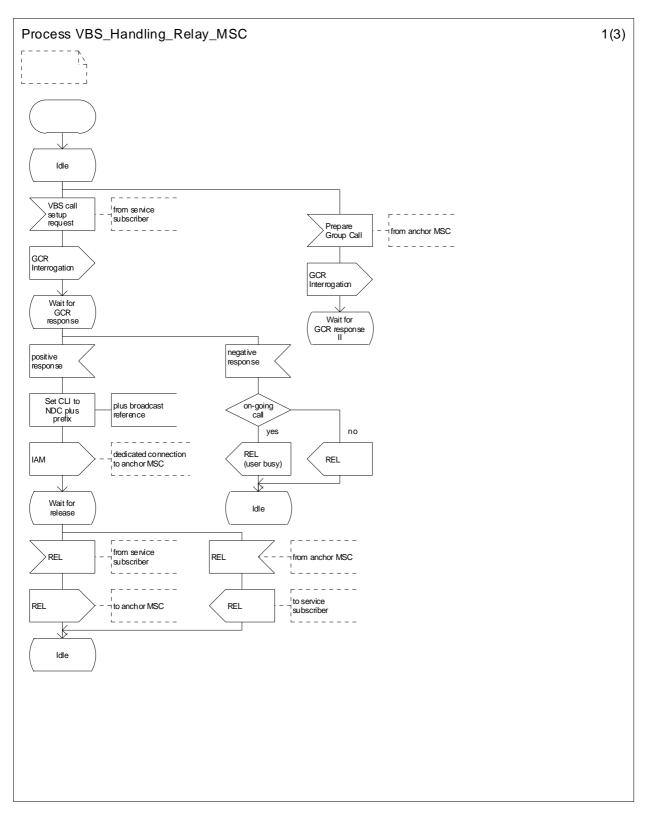


Figure 7: VBS handling process in the relay MSC (sheet 1 of 3)

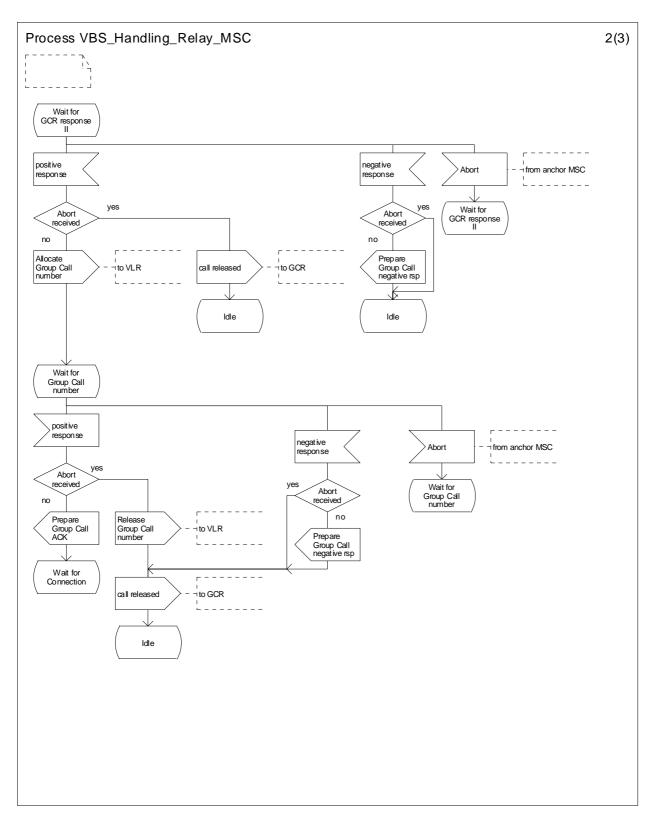


Figure 7: VBS handling process in the relay MSC (sheet 2 of 3)

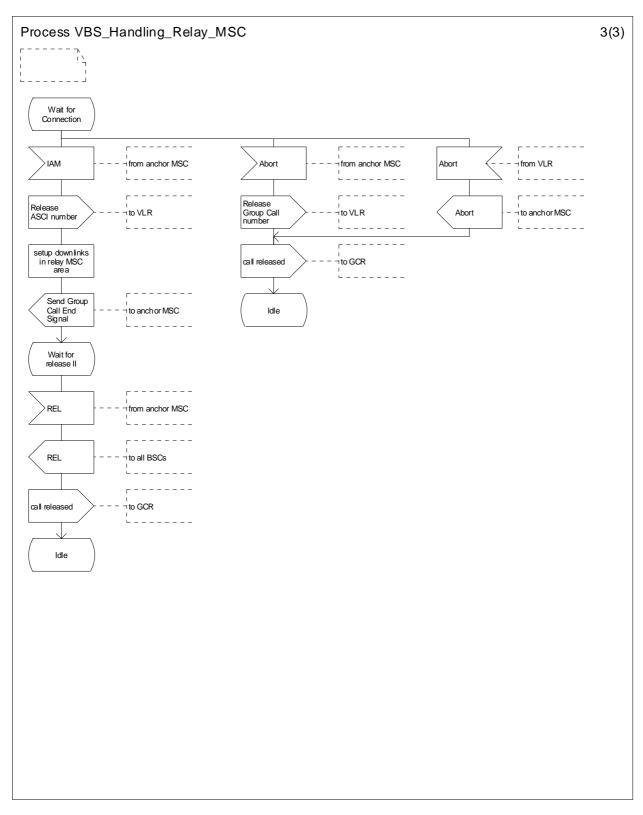


Figure 7: VBS handling process in the relay MSC (sheet 3 of 3)

11.6 Functional requirement of GCR

The process in the GCR is shown in figure 8

Service subscriber initiated call

If the GCR receives an interrogation request for a call initiated by a service subscriber who is located in the MSC area of the associated MSC, the GCR calculates the broadcast call reference from the Group ID and the originating cell ID.

If the broadcast call reference was successfully calculated, the GCR checks whether a VBS call with that broadcast call reference is already on-going.

If the call is not marked as on-going, the GCR checks whether an anchor MSC address is stored in its broadcast call reference record. If this is the case, a positive response including the anchor MSC address is returned to the MSC and the process returns to the idle state. If no anchor MSC address is stored (i.e. the associated MSC is anchor MSC with respect to this broadcast call reference) the GCR marks its broadcast call reference record with 'on-going call' and returns a positive response including the broadcast call attributes to the MSC and the process returns to the idle state.

If the broadcast call reference could not be successfully calculated from the Group ID and the originating cell ID, the GCR returns a negative response indicating 'failure' to the MSC and the process returns to the idle state.

If the call was marked as on-going, the GCR returns a negative response indicating 'on-going call' to the MSC and the process returns to the idle state.

Dispatcher initiated call

If the GCR receives an interrogation request for a call initiated by a dispatcher or by a service subscriber who is not located in the MSC area of the associated MSC, the GCR checks the CLI of the initiator against the list of identities of dispatchers which are allowed to initiate the voice broadcast call and against the prefix for VBS plus broadcast call reference in order to determine whether the initiator is allowed to set-up the call. If the check is successful the GCR checks whether a VBS call with the same broadcast call reference is already on-going.

If the call is not marked as on-going, the GCR marks its broadcast call reference record with 'on-going call' and returns a positive response including the broadcast call attributes to the MSC and the process returns to the idle state.

If the CLI check was not successful, the GCR returns a negative response indicating 'failure' to the MSC and the process returns to the idle state.

If the call was marked as on-going, the GCR returns a negative response indicating 'on-going call' to the MSC and the process returns to the idle state.

Anchor MSC triggered call

If the GCR (associated to a relay MSC) receives an interrogation request for a call triggered by the anchor MSC, the GCR marks its broadcast call reference record with 'on-going call', returns a positive response including the list of cells inside the MSC area of the requesting MSC in which the call is to be sent to the MSC and the process returns to the idle state.

Call release

If the GCR receives a call released indication from the MSC, the 'on-going call' indicator in the broadcast call reference record is reset and the process returns to the idle state.

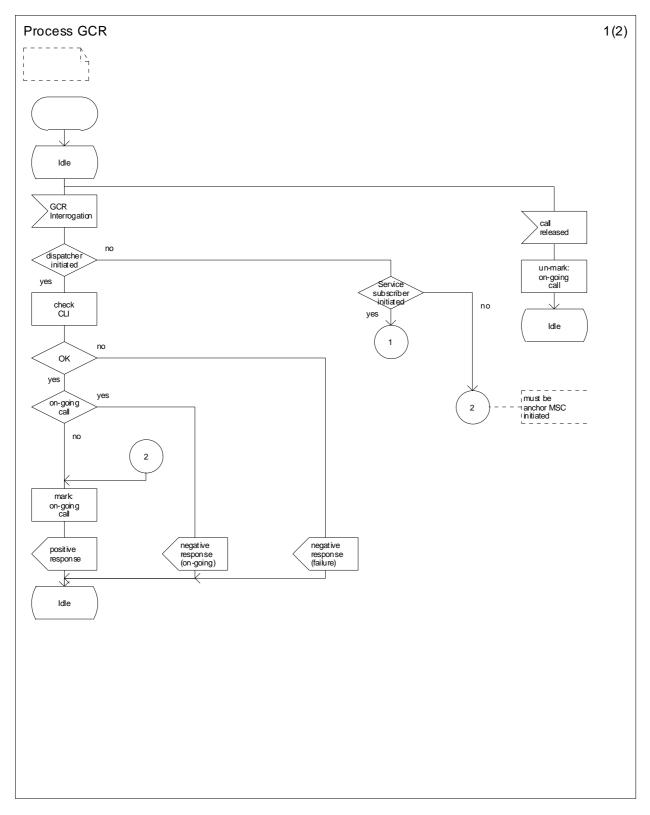


Figure 8: Process in the GCR (sheet 1 of 2)

ETSI

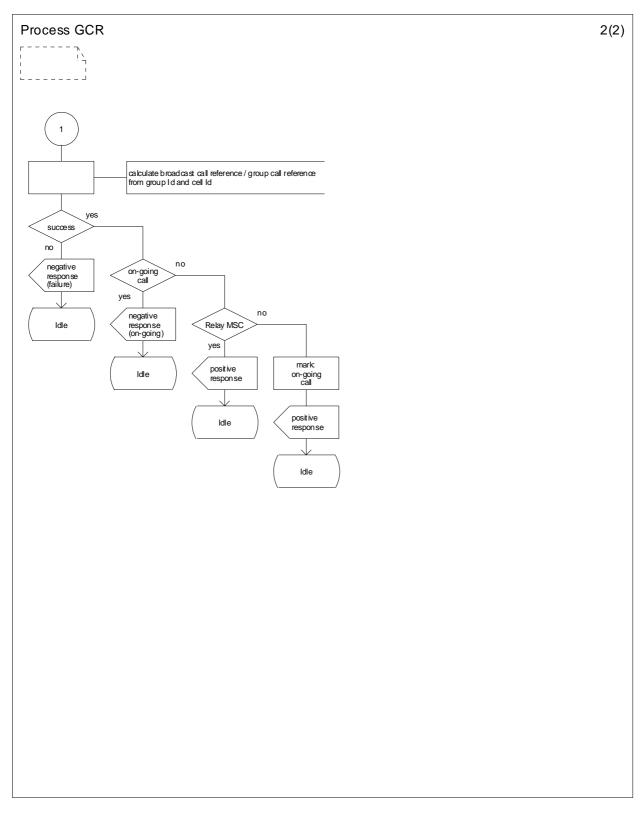


Figure 8: Process in the GCR (sheet 2 of 2)

11.7 Functional requirement of VLR

The Group Call number allocation process in the VLR is shown in figure 9

Successful procedure

When receiving a request from the relay MSC to allocate a Group Call number, the VLR checks if a Group Call number is available. If so it selects a Group Call number, marks the number as allocated, returns a positive response including the Group Call number to the MSC, starts a supervision timer and waits for removal of the Group Call number. If the VLR receives a request to release the Group Call number, the VLR marks the Group Call number as free and the process returns to the idle state.

No Group Call number available

If no Group Call number is available, the VLR returns a negative response indicating 'no Group Call number available' to the MSC and the process returns to the idle state.

Supervision timer expires

If the supervision timer expires, the VLR indicates to the relay MSC that the dialogue has to be aborted.

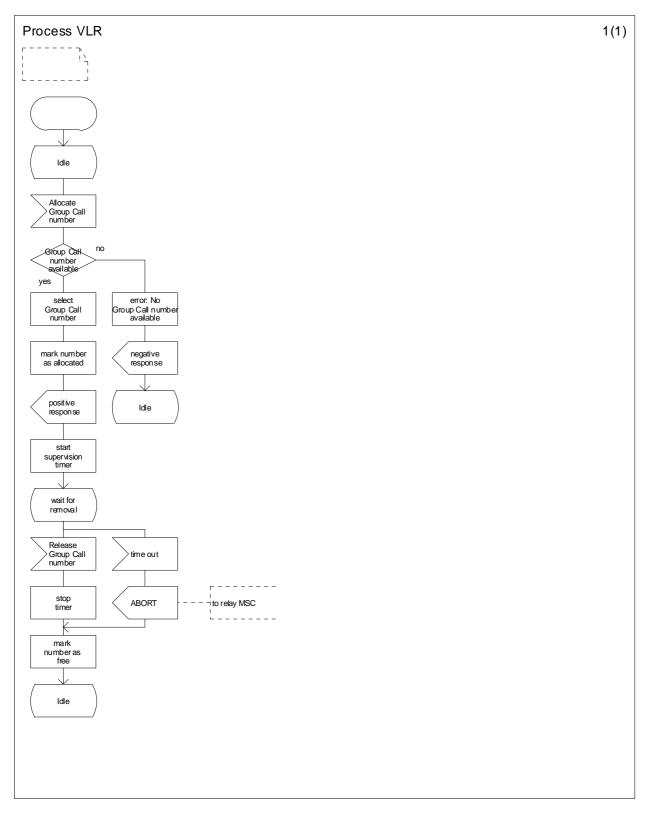


Figure 9: Group Call number allocation process in the VLR

12 Content of messages

This clause specifies the content of the following messages:

On the B interface (MSC-VLR):

- Allocate Group Call Number;
- Allocate Group Call Number ack;
- Allocate Group Call Number negative response;
- Release Group Call Number;

On the E interface (MSC-MSC):

- Prepare Group Call;
- Prepare Group Call ack;
- Prepare Group Call negative response;
- Send Group Call End Signal;

On the I interface (MSC-GCR):

- GCR Interrogation;
- GCR Interrogation ack;
- GCR Interrogation negative response;
- Call Released.

In the tables which follow, information elements are shown as mandatory (M), conditional (C) or optional (O). A mandatory information element shall always be present. A conditional information element shall be present if certain conditions are fulfilled; if those conditions are not fulfilled it shall be absent. An optional element may be present or absent, at the discretion of the application at the sending entity.

12.1 Messages on the B interface (MSC-VLR)

12.1.1 Allocate Group Call Number

No information element is required.

12.1.2 Allocate Group Call Number ack

The following information element is required:

Information element name	Required	Description
Group Call number	М	E.164 number required to route the call from the anchor MSC to the
		relay MSC

12.1.3 Allocate Group Call Number negative response

The negative response information element can takes the following value:

- No Group Call number available

12.1.4 Release Group Call Number

The following information element is required:

Information element name	Required	Description
Group Call number	М	E.164 number required to route the call from the anchor MSC to the relay MSC

12.2 Messages on the E interface (MSC-MSC)

12.2.1 Prepare Group Call

The following information elements are required:

Information element name	Required	Description
Teleservice	М	The teleservice Voice Broadcast Call indicates that a VBS call has
		to be prepared.
Broadcast call reference	М	see clause 9
Ciphering Algorithm, Group Key and Number	М	information on the cipher algorithm and group key to be used.
Priority	С	The default priority level must be present if eMLPP applies.
Codec Info	М	Information on the codecs allowed for the VBS call

12.2.2 Prepare Group Call ack

The following information element is required:

Information element name	Required	Description
Group Call number	М	E.164 number required to route the call from the anchor MSC to the
		relay MSC

12.2.3 Prepare Group Call negative response

The negative response information element can takes the following value:

- No Group Call number available

12.2.4 Send Group Call End Signal

No information element is required.

12.3 Messages on the I interface (MSC-GCR)

12.3.1 GCR Interrogation

The following information elements are required:

Information element name	Required	Description			
Broadcast call reference	С	see clause 9. Must be present if the VBS call was initiated by a dispatcher or by a service subscriber in the relay MSC area and the receiving GCR is associated to the anchor MSC.			
Group ID	С	see clause 9. Must be present if the VBS call was initiated by a service subscriber in the own MSC area.			
Originating Cell ID	С	see clause 9. Must be present if the VBS call was initiated by a service subscriber in the own MSC area.			
CLI C		Calling Line Identity of the initiating dispatcher, or VBS prefix plus broadcast call reference in case of service subscriber originated VBS call in the relay MSC. Must be present if the VBS call was no initiated by a service subscriber located in the own MSC area.			
Relay MSC indicator	М	A flag indicating whether the GCR interrogation was triggered from a Prepare Group Call message received from the anchor MSC.			

12.3.2 GCR Interrogation ack

The following information elements are required:

Information element name	Required	Description
Cell List	С	A list of cells inside the MSC area into which the call is to be sent. Must be present if a) no anchor MSC address is present in the broadcast call reference record, or b) the relay MSC indicator was set in the GCR Interrogation message.
Anchor MSC Address	С	E.164 number required to route the call from the relay MSC to the anchor MSC. Must be present if the anchor MSC Address is present in the broadcast call reference record.
Relay MSC List	С	A list of relay MSCs into which the call is to be sent. Must be present if a relay MSC list is present in the broadcast call reference record
Group Key and Number	С	Information on the cipher algorithm and the group key to be used. Must be present if Group Key and Number is present in the broadcast call reference record
Codec Info	С	Information on the codecs allowed for the voice broadcast call. Must be present if Codec Info is present in the broadcast call reference record.
Establish to Dispatcher List	С	A list of identities of dispatchers to which a dedicated link is to be established. Must be present if included in the broadcast call reference record. Note that the CLI possibly received with the GCR interrogation message must not be included.
Release from Dispatcher List	С	A list of identities of dispatchers which are allowed to terminate the voice broadcast call. Must be present if included in the broadcast call reference record.
Priority	С	The default priority level related to the voice broadcast call if eMLPP applies. Must be present if included in the broadcast call reference record.

12.3.3 GCR interrogation negative response

The negative response information element can takes the following value:

- on-going call
- failure

12.3.4 Call released

The following information element is required:

Information element name	Required	Description
Broadcast call reference	Μ	see clause 9.

Annex A (informative): Change history

		Status
		of
		Technical Specification GSM 03.69: stage 2 VBS
Date	Version	Remarks
		No Phase 1 version
January 1995	4.0.0	TS approved by SMG#13
October 1995	5.0.0	Change requests approved by SMG#16:
		CR 03.69-001 (category D)
		CR 03.69-002 (category C)
		CR 03.69-003 (category C)
		CR 03.69-003 (category C)
		CR 03.69-004 (category C)
April 1996	5.1.0	Change request approved by SMG#18:
-		CR 03.69-A005 (category C)
December 1996	5.1.1	GTS converted to ETS 300
February 1997	5.2.0	Change request approved by SMG#21:
		CR 03.69-A006 r1 (category C)
May 1997	5.1.2	ETS 300 934 first edition (version 5.2.0 already exists because of CR approved by
-		SMG#21 in February 1997)
August 1997	5.2.1	ETS 300 934 second edition
November 1997	5.3.0	Change request approved by SMG#23
-		CR 03.69-A009 (category F)
December 1997	5.4.0	Change request approved by SMG#24:
		CR 03.69-A010 ((category B) (ASCI Phase 2 Release 97)
March 1998	6.0.0	TS converted to version 6.0.0 because of Release 97 issue
July 1998	6.1.0	Change request approved by SMG#26
		CR 03.69-A012 (cat A: correction of Release 96) (ASCI Phase 1)
-		Specification published as TS 100 939
August 1999	7.0.0	Specification version upgrade to Release 1998 version 7.0.0
February 2000	8.0.0	Specification version upgrade to Release 1999 version 8.0.0
April 2000	8.1.0	CR approved at TSGN#7 and SMG email approved before SMG#32
		CR A015 Data Flow for Fast Call setup
June 2000	8.2.0	CR approved at SMG#32 and CN#8, CR A017 Clarification of anchor MSC address format

TSG Meet- ing	TSG Doc number	TSG WG doc number	Spec	CR	Rv	Ph	Cat	Vers Old	Vers New	Subject	Workitem	Notes
NP- 21		N1- 031214	03.69	A027	1	R99	A	8.2.0		Correction to definition of Group-ID, Group call area ID and Group Call Reference	ASCI	

History

	Document history						
V8.0.0	March 2000	Publication					
V8.1.0	May 2000	Publication					
V8.2.0	August 2000	Publication					
V8.3.0	September 2003	Publication					