ETSI TS 123 078 V3.13.0 (2002-06)

Technical Specification

Digital cellular telecommunications system (Phase 2+); Universal Mobile Telecommunications System (UMTS); Customised Applications for Mobile network Enhanced Logic (CAMEL); Stage 2 (3GPP TS 23.078 version 3.13.0 Release 1999)



Reference RTS/TSGN-0223078v3d0

> Keywords GSM. UMTS

ETSI

650 Route des Lucioles F-06921 Sophia Antipolis Cedex - FRANCE

Tel.: +33 4 92 94 42 00 Fax: +33 4 93 65 47 16

Siret N° 348 623 562 00017 - NAF 742 C Association à but non lucratif enregistrée à la Sous-Préfecture de Grasse (06) N° 7803/88

Important notice

Individual copies of the present document can be downloaded from: http://www.etsi.org

The present document may be made available in more than one electronic version or in print. In any case of existing or perceived difference in contents between such versions, the reference version is the Portable Document Format (PDF). In case of dispute, the reference shall be the printing on ETSI printers of the PDF version kept on a specific network drive within ETSI Secretariat.

Users of the present document should be aware that the document may be subject to revision or change of status. Information on the current status of this and other ETSI documents is available at http://portal.etsi.org/tb/status/status.asp

> If you find errors in the present document, send your comment to: editor@etsi.fr

Copyright Notification

No part may be reproduced except as authorized by written permission. The copyright and the foregoing restriction extend to reproduction in all media.

> © European Telecommunications Standards Institute 2002. All rights reserved.

DECTTM, **PLUGTESTS**TM and **UMTS**TM are Trade Marks of ETSI registered for the benefit of its Members. **TIPHON**TM and the **TIPHON logo** are Trade Marks currently being registered by ETSI for the benefit of its Members. **3GPP**TM is a Trade Mark of ETSI registered for the benefit of its Members and of the 3GPP Organizational Partners.

Intellectual Property Rights

IPRs essential or potentially essential to the present document may have been declared to ETSI. The information pertaining to these essential IPRs, if any, is publicly available for **ETSI members and non-members**, and can be found in ETSI SR 000 314: "Intellectual Property Rights (IPRs); Essential, or potentially Essential, IPRs notified to ETSI in respect of ETSI standards", which is available from the ETSI Secretariat. Latest updates are available on the ETSI Web server (http://webapp.etsi.org/IPR/home.asp).

Pursuant to the ETSI IPR Policy, no investigation, including IPR searches, has been carried out by ETSI. No guarantee can be given as to the existence of other IPRs not referenced in ETSI SR 000 314 (or the updates on the ETSI Web server) which are, or may be, or may become, essential to the present document.

Foreword

This Technical Specification (TS) has been produced by ETSI 3rd Generation Partnership Project (3GPP).

The present document may refer to technical specifications or reports using their 3GPP identities, UMTS identities or GSM identities. These should be interpreted as being references to the corresponding ETSI deliverables.

The cross reference between GSM, UMTS, 3GPP and ETSI identities can be found under www.etsi.org/key .

Contents

Intelle	ectual Property Rights	2
Forew	vord	2
Forew	vord	16
1	Scope	17
2	References	18
3	Definitions and abbreviations	20
3.1	Definitions	
3.2	Abbreviations	22
4	Circuit switched Call Control	23
4.1	Architecture	
4.1.1	Functional Entities used for CAMEL	
4.1.2	Interfaces defined for CAMEL	24
4.1.2.1	HLR - VLR interface	24
4.1.2.2		
4.1.2.3		
4.1.2.4	0	
4.1.2.5	U	
4.1.2.6	8	
4.1.2.7	8 8	
4.1.2.8 4.2		
4.2.1	Detection Points (DPs)	
4.2.1	Definition and description Arming/disarming mechanism	
4.2.1.1		
4.2.1.2		
4.2.1.2		
4.2.1.2	•	
4.2.1.2		
4.2.1.2		
4.2.1.2		
4.2.1.2		
4.2.1.2		
4.2.1.3	Relationship	
4.2.2	DP processing rules	
4.3	Description of CAMEL Subscriber Data	
4.3.1	Originating CAMEL Subscription Information (O-CSI)	
4.3.1.1		
4.3.1.2	e	
4.3.1.3		
4.3.1.4	6	
4.3.1.5		
4.3.1.6		
4.3.1.8		
4.3.1.6	Dialled Service CAMEL Subscription Information (D-CSI)	
4.3.2.1		
4.3.2.2		
4.3.2.3	6	
4.3.2.4		
4.3.2.5	6	
4.3.2.6		
4.3.2.7		
4.3.3	Network Service CAMEL Subscription Information (N-CSI)	

4.3.4	Terminating CAMEL Subscription Information (in the GMSC) (T-CSI)	
4.3.4.1	TDP List	
4.3.4.2	gsmSCF address	
4.3.4.3	Service Key	
4.3.4.4	Default Call Handling	
4.3.4.5	DP criteria	
4.3.4.6	CAMEL Capability Handling	
4.3.4.7	CSI state	
4.3.4.8	Notification flag	
4.3.5	VMSC Terminating CAMEL Subscription Information (VT-CSI)	
4.3.5.1	TDP List	
4.3.5.2	gsmSCF address	
4.3.5.3	Service Key	
4.3.5.4	Default Call Handling	
4.3.5.5	DP criteria	
4.3.5.6	CAMEL Capability Handling	
4.3.5.7	CSI state	
4.3.5.8	Notification flag	
4.3.6	Other CAMEL data	
4.3.6.1	Location information/Subscriber state Interrogation	
4.3.6.2	Translation Information Flag CAMEL Subscription Information (TIF-CSI)	
4.3.6.2.1	Translation Information Flag	
4.3.6.2.2	Notification flag	
4.3.6.3	gsmSCF address list for CSI	
	escription of CAMEL BCSMs	
4.4.1	General Handling	
4.4.2	Originating Basic Call State Model (O-BCSM)	
4.4.2.1	Description of O-BCSM	
4.4.2.1.1	Description of the call model (PICs)	
4.4.2.1.1.1	O_Null & Authorise_Origination_Attempt_Collect_Info	
4.4.2.1.1.2	Analyse_Information	
4.4.2.1.1.3	Routing & Alerting	
4.4.2.1.1.4	O_Active	
4.4.2.1.1.5	O_Exception	
4.4.3	Terminating Basic Call State Model (T-BCSM)	
4.4.3.1	Description of T-BCSM	
4.4.3.1.1	Description of the call model (PICs)	
4.4.3.1.1.1	T_Null	
4.4.3.1.1.2	Terminating Call Handling	
4.4.3.1.1.3	T_Active	
4.4.3.1.1.4	T_Exception	
4.4.4	Rules for Implicit Disarming of Event Detection Points'	
4.4.5	BCSM Modelling of Call Scenarios	
4.4.5.1	Mobile Originated Call	
4.4.5.2	Mobile Terminated Call at the GMSC / VMSC	
4.4.5.3	Call Forwarding at the GMSC / VMSC	
	pecedures for CAMEL	
4.5.1	Overall SDL architecture	
4.5.2	Handling of mobile originated calls	
4.5.2.1	Handling of mobile originated calls in the originating MSC	
4.5.2.1.1	Actions of the MSC on receipt of Int_Error	
4.5.2.1.2	Actions of the MSC on receipt of Int_Continue	
4.5.2.1.3	Actions of the MSC on receipt of Int_Continue_With_Argument	
4.5.2.1.4	Actions of the MSC on receipt of Int_Connect	
4.5.2.1.5	Actions of the MSC on receipt of Int_Release_Call	
4.5.2.1.6	Action of the MSC in procedure CAMEL_OCH_MSC_ANSWER	
4.5.2.1.7	Action of the MSC in procedure CAMEL_OCH_ETC	
4.5.2.1.8 4.5.2.2	Action of the MSC in procedure CAMEL_Store_Destination_Address	
	Handling of mobile originating calls in the originating VLR	
4.5.3	Retrieval of routeing information	
4.5.3.1 4.5.3.1.1	Retrieval of routeing information in the GMSC Action of the GMSC on receipt of Int_Release_Call	
т.Ј.Ј.1.1	Action of the Omise on receipt of Int_Release_Call	

4.5.3.1.2	Action of the GMSC on receipt of Int_Error	94
4.5.3.1.3	Action of the GMSC on receipt of Int_Continue	94
4.5.3.1.4	Action of the GMSC on receipt of Int_Continue_With_Argument	
4.5.3.1.5	Action of the GMSC on receipt of Int_Connect	
4.5.3.1.6	Action of the GMSC on receipt of Send_Routeing_Info Negative Response (at state	
	Wait_For_Routeing_Info_2)	95
4.5.3.1.7	Action of the GMSC on receipt of Send_Routeing_Info ack with MSRN (at state	
	Wait_For_Routeing_Info_2)	95
4.5.3.1.8	Action of the GMSC on receipt of Send_Routeing_Info ack with FTN (at state	
1.5.5.1.0	Wait_For_Routeing_Info_2)	95
4.5.3.1.9	Action of the GMSC on receipt of Send_Routeing_Info ack with O-CSI and/or D-CSI and	
4.5.5.1.9	FTN (at state Wait_For_Routeing_Info_2)	06
4 5 2 1 10		
4.5.3.1.10		
4.5.3.1.11		
4.5.3.2	Retrieval of routeing information in the HLR	
4.5.3.3	Handling of provide roaming number request in the VLR	
4.5.4	Handling of mobile terminating calls	136
4.5.4.1	Handling of mobile terminating calls in the terminating VMSC	
4.5.4.1.1	Action of the VMSC in procedure CAMEL_MT_VMSC_Notify_CF	
4.5.4.2	Handling of mobile terminating calls in the VLR	147
4.5.5	Handling of forwarded calls	149
4.5.5.1	Procedure CAMEL_CF_MSC_INIT: handling of Int_Continue_With_Argument	149
4.5.5.2	Procedure CAMEL_CF_MSC_INIT: handling of Int_Connect	
4.5.5.3	Action of the MSC in procedure CAMEL_CF_MSC_ANSWER	
4.5.5.4	Action of the MSC in procedure CAMEL_CF_ETC	
4.5.6	Handling of mobile calls in the gsmSSF	
4.5.6.1	Information flow for call duration control	
4.5.6.2	Behaviour of the gsmSSF in the process gsmSSF	
4.5.6.2.1	Actions of the gsmSSF on receipt of CAP_Request_Report_BCSM_Event (at the state	1/4
4.3.0.2.1		174
15600	Waiting_For_Instructions)	
4.5.6.2.2	Actions of the gsmSSF on receipt of CAP_Continue (at the state Waiting_For_Instructions)	1/4
		174
4.5.6.2.3	Actions of the gsmSSF on receipt of CAP_Release_Call (at the state Monitoring)	
4.5.6.2.3 4.5.6.2.4	Actions of the gsmSSF on receipt of Int_DP_T_Busy or Int_DP_T_No_Answer including the	ne
4.5.6.2.4	Actions of the gsmSSF on receipt of Int_DP_T_Busy or Int_DP_T_No_Answer including the parameter CF (at the state Monitoring)	ne 174
4.5.6.2.4 4.5.6.3	Actions of the gsmSSF on receipt of Int_DP_T_Busy or Int_DP_T_No_Answer including the parameter CF (at the state Monitoring)	ne 174 174
4.5.6.2.4 4.5.6.3 4.5.6.4	Actions of the gsmSSF on receipt of Int_DP_T_Busy or Int_DP_T_No_Answer including the parameter CF (at the state Monitoring)	ne 174 174 176
4.5.6.2.4 4.5.6.3	Actions of the gsmSSF on receipt of Int_DP_T_Busy or Int_DP_T_No_Answer including th parameter CF (at the state Monitoring) Procedure Handle_SCI Process gsmSSF and procedures Process gsmSSF_SSME_FSM and procedures	ne 174 174 176 222
4.5.6.2.4 4.5.6.3 4.5.6.4	Actions of the gsmSSF on receipt of Int_DP_T_Busy or Int_DP_T_No_Answer including the parameter CF (at the state Monitoring)	ne 174 174 176 222
4.5.6.2.4 4.5.6.3 4.5.6.4 4.5.6.5	Actions of the gsmSSF on receipt of Int_DP_T_Busy or Int_DP_T_No_Answer including th parameter CF (at the state Monitoring) Procedure Handle_SCI Process gsmSSF and procedures Process gsmSSF_SSME_FSM and procedures	ne 174 174 176 222 226
4.5.6.2.4 4.5.6.3 4.5.6.4 4.5.6.5 4.5.7	Actions of the gsmSSF on receipt of Int_DP_T_Busy or Int_DP_T_No_Answer including th parameter CF (at the state Monitoring) Procedure Handle_SCI Process gsmSSF and procedures Process gsmSSF_SSME_FSM and procedures Assisting case.	ne 174 174 176 222 226 236
4.5.6.2.4 4.5.6.3 4.5.6.4 4.5.6.5 4.5.7 4.5.8	Actions of the gsmSSF on receipt of Int_DP_T_Busy or Int_DP_T_No_Answer including th parameter CF (at the state Monitoring) Procedure Handle_SCI Process gsmSSF and procedures Process gsmSSF_SSME_FSM and procedures Assisting case Procedure CAMEL_Provide_Subscriber_Info	ne 174 174 222 226 236 236
4.5.6.2.4 4.5.6.3 4.5.6.4 4.5.6.5 4.5.7 4.5.8 4.5.8.1 4.5.8.2	Actions of the gsmSSF on receipt of Int_DP_T_Busy or Int_DP_T_No_Answer including th parameter CF (at the state Monitoring) Procedure Handle_SCI. Process gsmSSF and procedures Process gsmSSF_SSME_FSM and procedures. Assisting case. Procedure CAMEL_Provide_Subscriber_Info MS reachable. MS not reachable	ne 174 174 222 226 236 236 236
4.5.6.2.4 4.5.6.3 4.5.6.4 4.5.6.5 4.5.7 4.5.8 4.5.8.1 4.5.8.2 4.5.8.2.1	Actions of the gsmSSF on receipt of Int_DP_T_Busy or Int_DP_T_No_Answer including th parameter CF (at the state Monitoring) Procedure Handle_SCI Process gsmSSF and procedures Process gsmSSF_SSME_FSM and procedures Assisting case Procedure CAMEL_Provide_Subscriber_Info MS reachable MS not reachable Location Information requested	ne 174 174 222 226 236 236 236 236
4.5.6.2.4 4.5.6.3 4.5.6.4 4.5.6.5 4.5.7 4.5.8 4.5.8.1 4.5.8.2 4.5.8.2.1 4.5.8.2.1	Actions of the gsmSSF on receipt of Int_DP_T_Busy or Int_DP_T_No_Answer including th parameter CF (at the state Monitoring) Procedure Handle_SCI Process gsmSSF and procedures Process gsmSSF_SSME_FSM and procedures. Assisting case Procedure CAMEL_Provide_Subscriber_Info MS reachable MS not reachable Location Information requested Subscriber State requested	ne 174 174 222 226 236 236 236 236 236
4.5.6.2.4 4.5.6.3 4.5.6.4 4.5.6.5 4.5.7 4.5.8 4.5.8.1 4.5.8.2 4.5.8.2.1 4.5.8.2.2 4.5.8.3	Actions of the gsmSSF on receipt of Int_DP_T_Busy or Int_DP_T_No_Answer including th parameter CF (at the state Monitoring) Procedure Handle_SCI Process gsmSSF and procedures Process gsmSSF_SSME_FSM and procedures. Assisting case Procedure CAMEL_Provide_Subscriber_Info MS reachable MS not reachable Location Information requested Subscriber State requested Actions at state Wait_For_Information	ne 174 176 222 226 236 236 236 236 236 236 236
4.5.6.2.4 4.5.6.3 4.5.6.4 4.5.6.5 4.5.7 4.5.8 4.5.8.1 4.5.8.2 4.5.8.2.1 4.5.8.2.2 4.5.8.3 4.5.8.3.1	Actions of the gsmSSF on receipt of Int_DP_T_Busy or Int_DP_T_No_Answer including th parameter CF (at the state Monitoring) Procedure Handle_SCI Process gsmSSF and procedures Process gsmSSF_SSME_FSM and procedures Assisting case Procedure CAMEL_Provide_Subscriber_Info MS reachable MS not reachable Location Information requested Subscriber State requested Actions at state Wait_For_Information Provide_Subscriber_Info ack	ne 174 176 222 226 236 236 236 236 236 236 236 236
4.5.6.2.4 4.5.6.3 4.5.6.4 4.5.6.5 4.5.7 4.5.8 4.5.8.1 4.5.8.2 4.5.8.2.1 4.5.8.2.2 4.5.8.3 4.5.8.3.1 4.5.8.3.2	Actions of the gsmSSF on receipt of Int_DP_T_Busy or Int_DP_T_No_Answer including th parameter CF (at the state Monitoring) Procedure Handle_SCI Process gsmSSF and procedures Process gsmSSF_SSME_FSM and procedures. Assisting case Procedure CAMEL_Provide_Subscriber_Info MS reachable MS not reachable Location Information requested Subscriber State requested. Actions at state Wait_For_Information Provide_Subscriber_Info ack Provide_Subscriber_Info Negative Response	ne 174 176 222 226 236 236 236 236 236 236 236 236 236 236
4.5.6.2.4 4.5.6.3 4.5.6.4 4.5.6.5 4.5.7 4.5.8 4.5.8.1 4.5.8.2 4.5.8.2.1 4.5.8.2.2 4.5.8.3 4.5.8.3.1 4.5.8.3.2 4.5.9	Actions of the gsmSSF on receipt of Int_DP_T_Busy or Int_DP_T_No_Answer including th parameter CF (at the state Monitoring) Procedure Handle_SCI Process gsmSSF and procedures Process gsmSSF_SSME_FSM and procedures Assisting case Procedure CAMEL_Provide_Subscriber_Info MS reachable MS not reachable Location Information requested Subscriber State requested Actions at state Wait_For_Information Provide_Subscriber_Info ack Provide_Subscriber_Info Negative Response CAMEL specific handling of location updating and data restoration	ne 174 176 222 226 236 236 236 236 236 236 236 236 236 238
$\begin{array}{c} 4.5.6.2.4\\ 4.5.6.3\\ 4.5.6.4\\ 4.5.6.5\\ 4.5.7\\ 4.5.8\\ 4.5.8.1\\ 4.5.8.2\\ 4.5.8.2.1\\ 4.5.8.2.2\\ 4.5.8.3.1\\ 4.5.8.3.1\\ 4.5.8.3.2\\ 4.5.9\\ 4.5.10\end{array}$	Actions of the gsmSSF on receipt of Int_DP_T_Busy or Int_DP_T_No_Answer including th parameter CF (at the state Monitoring) Procedure Handle_SCI Process gsmSSF and procedures Process gsmSSF_SSME_FSM and procedures Assisting case. Procedure CAMEL_Provide_Subscriber_Info MS reachable MS not reachable Location Information requested Subscriber State requested Actions at state Wait_For_Information Provide_Subscriber_Info ack Provide_Subscriber_Info Negative Response CAMEL specific handling of location updating and data restoration	ne 174 176 222 226 236 236 236 236 236 236 236 236 238 238 238
$\begin{array}{c} 4.5.6.2.4\\ 4.5.6.3\\ 4.5.6.4\\ 4.5.6.5\\ 4.5.7\\ 4.5.8\\ 4.5.8.1\\ 4.5.8.2\\ 4.5.8.2.1\\ 4.5.8.2.2\\ 4.5.8.3\\ 4.5.8.3.1\\ 4.5.8.3.2\\ 4.5.9\\ 4.5.10\\ 4.5.11\end{array}$	Actions of the gsmSSF on receipt of Int_DP_T_Busy or Int_DP_T_No_Answer including th parameter CF (at the state Monitoring) Procedure Handle_SCI Process gsmSSF and procedures Process gsmSSF_SSME_FSM and procedures Assisting case. Procedure CAMEL_Provide_Subscriber_Info MS reachable. MS not reachable Location Information requested. Subscriber State requested. Actions at state Wait_For_Information Provide_Subscriber_Info ack Provide_Subscriber_Info Negative Response CAMEL specific handling of location updating and data restoration.	ne 174 176 222 226 236 236 236 236 236 236 236 238 238 238 238
$\begin{array}{r} 4.5.6.2.4\\ 4.5.6.3\\ 4.5.6.4\\ 4.5.6.5\\ 4.5.7\\ 4.5.8\\ 4.5.8.1\\ 4.5.8.2\\ 4.5.8.2.1\\ 4.5.8.2.2\\ 4.5.8.3\\ 4.5.8.3.1\\ 4.5.8.3.2\\ 4.5.9\\ 4.5.10\\ 4.5.11\\ 4.6\end{array}$	Actions of the gsmSSF on receipt of Int_DP_T_Busy or Int_DP_T_No_Answer including th parameter CF (at the state Monitoring) Procedure Handle_SCI Process gsmSSF and procedures Process gsmSSF_SSME_FSM and procedures Assisting case. Procedure CAMEL_Provide_Subscriber_Info MS reachable MS not reachable Location Information requested Subscriber State requested Actions at state Wait_For_Information Provide_Subscriber_Info ack Provide_Subscriber_Info Negative Response CAMEL specific handling of location updating and data restoration Cross phase compatibility. Handling of North American Carrier Information Description of information flows	ne 174 176 222 226 236 236 236 236 236 236 236 238 238 238 238 238 238
$\begin{array}{r} 4.5.6.2.4\\ 4.5.6.3\\ 4.5.6.4\\ 4.5.6.5\\ 4.5.7\\ 4.5.8\\ 4.5.8.1\\ 4.5.8.2.1\\ 4.5.8.2.1\\ 4.5.8.2.2\\ 4.5.8.3\\ 4.5.8.3.1\\ 4.5.8.3.2\\ 4.5.9\\ 4.5.10\\ 4.5.11\\ 4.6\\ 4.6.1\end{array}$	Actions of the gsmSSF on receipt of Int_DP_T_Busy or Int_DP_T_No_Answer including th parameter CF (at the state Monitoring)	ne 174 174 222 226 236 236 236 236 236 236 236 238 238 238 238 238 238 239
$\begin{array}{r} 4.5.6.2.4\\ 4.5.6.3\\ 4.5.6.4\\ 4.5.6.5\\ 4.5.7\\ 4.5.8\\ 4.5.8.1\\ 4.5.8.2.1\\ 4.5.8.2.2\\ 4.5.8.2.1\\ 4.5.8.3.1\\ 4.5.8.3.2\\ 4.5.8.3.1\\ 4.5.8.3.2\\ 4.5.9\\ 4.5.10\\ 4.5.11\\ 4.6\\ 4.6.1\\ 4.6.1.1\end{array}$	Actions of the gsmSSF on receipt of Int_DP_T_Busy or Int_DP_T_No_Answer including th parameter CF (at the state Monitoring)	ne 174 176 222 226 236 236 236 236 236 236 236 238 238 238 238 238 238 238 238 239 239
$\begin{array}{r} 4.5.6.2.4\\ 4.5.6.3\\ 4.5.6.4\\ 4.5.6.5\\ 4.5.7\\ 4.5.8\\ 4.5.8.2\\ 4.5.8.2.1\\ 4.5.8.2.2\\ 4.5.8.2.2\\ 4.5.8.3.1\\ 4.5.8.3.2\\ 4.5.8.3.1\\ 4.5.8.3.2\\ 4.5.9\\ 4.5.10\\ 4.5.11\\ 4.6\\ 4.6.1\\ 4.6.1.1\\ 4.6.1.11\end{array}$	Actions of the gsmSSF on receipt of Int_DP_T_Busy or Int_DP_T_No_Answer including the parameter CF (at the state Monitoring)	ne 174 176 222 226 236 236 236 236 236 236 236 236 238 238 238 238 238 238 238 239 239 239 239
$\begin{array}{r} 4.5.6.2.4\\ 4.5.6.3\\ 4.5.6.4\\ 4.5.6.5\\ 4.5.7\\ 4.5.8\\ 4.5.8.2\\ 4.5.8.2.1\\ 4.5.8.2.2\\ 4.5.8.2.2\\ 4.5.8.3.1\\ 4.5.8.3.1\\ 4.5.8.3.2\\ 4.5.9\\ 4.5.10\\ 4.5.11\\ 4.6\\ 4.6.1\\ 4.6.1.1\\ 4.6.1.11\\ 4.6.1.1.2\end{array}$	Actions of the gsmSSF on receipt of Int_DP_T_Busy or Int_DP_T_No_Answer including th parameter CF (at the state Monitoring)	ne 174 176 222 226 236 236 236 236 236 236 236 236 238 238 238 238 238 238 238 239 239 239 239
$\begin{array}{r} 4.5.6.2.4\\ 4.5.6.3\\ 4.5.6.4\\ 4.5.6.5\\ 4.5.7\\ 4.5.8\\ 4.5.8.2\\ 4.5.8.2.1\\ 4.5.8.2.2\\ 4.5.8.2.2\\ 4.5.8.3.1\\ 4.5.8.3.2\\ 4.5.8.3.1\\ 4.5.8.3.2\\ 4.5.9\\ 4.5.10\\ 4.5.11\\ 4.6\\ 4.6.1\\ 4.6.1.1\\ 4.6.1.11\end{array}$	Actions of the gsmSSF on receipt of Int_DP_T_Busy or Int_DP_T_No_Answer including the parameter CF (at the state Monitoring)	ne 174 176 222 226 236 236 236 236 236 236 236 236 238 238 238 238 238 238 238 239 239 239 239
$\begin{array}{r} 4.5.6.2.4\\ 4.5.6.3\\ 4.5.6.4\\ 4.5.6.5\\ 4.5.7\\ 4.5.8\\ 4.5.8.2\\ 4.5.8.2.1\\ 4.5.8.2.2\\ 4.5.8.2.2\\ 4.5.8.3.1\\ 4.5.8.3.1\\ 4.5.8.3.2\\ 4.5.9\\ 4.5.10\\ 4.5.11\\ 4.6\\ 4.6.1\\ 4.6.1.1\\ 4.6.1.11\\ 4.6.1.1.2\end{array}$	Actions of the gsmSSF on receipt of Int_DP_T_Busy or Int_DP_T_No_Answer including th parameter CF (at the state Monitoring)	ne 174 176 222 226 236 236 236 236 236 236 236 236 236 238 238 238 238 238 238 239 239 239 239 239
$\begin{array}{r} 4.5.6.2.4\\ 4.5.6.3\\ 4.5.6.4\\ 4.5.6.5\\ 4.5.7\\ 4.5.8\\ 4.5.8.1\\ 4.5.8.2\\ 4.5.8.2.1\\ 4.5.8.2.2\\ 4.5.8.3.1\\ 4.5.8.3.1\\ 4.5.8.3.2\\ 4.5.9\\ 4.5.10\\ 4.5.11\\ 4.6\\ 4.6.1\\ 4.6.1.1\\ 4.6.1.1.1\\ 4.6.1.1.2\\ 4.6.1.2\end{array}$	Actions of the gsmSSF on receipt of Int_DP_T_Busy or Int_DP_T_No_Answer including th parameter CF (at the state Monitoring) Procedure Handle_SCI. Process gsmSSF and procedures Process gsmSSF_SSME_FSM and procedures. Assisting case. Procedure CAMEL_Provide_Subscriber_Info MS reachable. MS not reachable Location Information requested. Subscriber State requested. Actions at state Wait_For_Information Provide_Subscriber_Info ack Provide_Subscriber_Info Negative Response CAMEL specific handling of location updating and data restoration Cross phase compatibility. Handling of North American Carrier Information Description of information flows Activity Test ack Description Information Elements Apply Charging Report.	ne 174 176 222 226 236 236 236 236 236 236 236 236 236 238 238 238 238 238 238 239 239 239 239 239 239
$\begin{array}{r} 4.5.6.2.4\\ 4.5.6.3\\ 4.5.6.4\\ 4.5.6.5\\ 4.5.7\\ 4.5.8\\ 4.5.8.1\\ 4.5.8.2\\ 4.5.8.2.1\\ 4.5.8.2.2\\ 4.5.8.3.1\\ 4.5.8.3.1\\ 4.5.8.3.2\\ 4.5.9\\ 4.5.10\\ 4.5.11\\ 4.6\\ 4.6.1\\ 4.6.1.1\\ 4.6.1.1.1\\ 4.6.1.1.2\\ 4.6.1.2\\ 4.6.1.2.1\end{array}$	Actions of the gsmSSF on receipt of Int_DP_T_Busy or Int_DP_T_No_Answer including th parameter CF (at the state Monitoring) Procedure Handle_SCI Process gsmSSF and procedures Process gsmSSF_SSME_FSM and procedures Assisting case Procedure CAMEL_Provide_Subscriber_Info MS reachable MS not reachable Location Information requested Subscriber State requested Actions at state Wait_For_Information Provide_Subscriber_Info ack Provide_Subscriber_Info Negative Response CAMEL specific handling of location updating and data restoration Cross phase compatibility Handling of North American Carrier Information pescription of information flows gsmSSF to gsmSCF information flows Activity Test ack Description Apply Charging Report Description	ne 174 176 222 226 236 236 236 236 236 236 236 236 236 238 238 238 238 238 238 239 239 239 239 239 239 239 239 239 239
$\begin{array}{r} 4.5.6.2.4\\ 4.5.6.3\\ 4.5.6.4\\ 4.5.6.5\\ 4.5.7\\ 4.5.8\\ 4.5.8.1\\ 4.5.8.2\\ 4.5.8.2.1\\ 4.5.8.2.2\\ 4.5.8.3.1\\ 4.5.8.3.2\\ 4.5.9\\ 4.5.10\\ 4.5.11\\ 4.6\\ 4.6.1\\ 4.6.1.1\\ 4.6.1.1.1\\ 4.6.1.1.2\\ 4.6.1.2\\ 4.6.1.2.1\\ 4.6.1.2.1\\ 4.6.1.2.1\end{array}$	Actions of the gsmSSF on receipt of Int_DP_T_Busy or Int_DP_T_No_Answer including the parameter CF (at the state Monitoring)	ne 174 176 222 226 236 236 236 236 236 236 236 236 236 238 238 238 238 238 238 238 239
4.5.6.2.4 4.5.6.3 4.5.6.4 4.5.6.5 4.5.7 4.5.8 4.5.8.1 4.5.8.2 4.5.8.2.1 4.5.8.2.2 4.5.8.3.1 4.5.8.3.2 4.5.8.3.1 4.5.8.3.2 4.5.9 4.5.10 4.5.11 4.6 4.6.1.1 4.6.11 4.6.11 4.6.12 4.6.1.2.1 4.6.1.2.1 4.6.1.2.2 4.6.1.3	Actions of the gsmSSF on receipt of Int_DP_T_Busy or Int_DP_T_No_Answer including the parameter CF (at the state Monitoring)	ne 174 176 222 226 236 236 236 236 236 236 236 236 236 238 238 238 238 238 238 238 239
$\begin{array}{r} 4.5.6.2.4\\ 4.5.6.3\\ 4.5.6.4\\ 4.5.6.5\\ 4.5.7\\ 4.5.8\\ 4.5.8.1\\ 4.5.8.2\\ 4.5.8.2.1\\ 4.5.8.2.2\\ 4.5.8.3\\ 4.5.8.3.1\\ 4.5.8.3.2\\ 4.5.9\\ 4.5.10\\ 4.5.11\\ 4.6\\ 4.6.1\\ 4.6.1.1\\ 4.6.1.11\\ 4.6.1.12\\ 4.6.1.2\\ 4.6.1.2\\ 4.6.1.2\\ 4.6.1.2\\ 4.6.1.3\\ 4.6.1.3.1\end{array}$	Actions of the gsmSSF on receipt of Int_DP_T_Busy or Int_DP_T_No_Answer including th parameter CF (at the state Monitoring) Procedure Handle_SCI Process gsmSSF and procedures Process gsmSSF_SSME_FSM and procedures. Assisting case Procedure CAMEL_Provide_Subscriber_Info MS reachable MS not reachable Location Information requested. Subscriber State requested. Actions at state Wait_For_Information Provide_Subscriber_Info ack Provide_Subscriber_Info ack Provide_Subscriber_Info Negative Response CAMEL specific handling of location updating and data restoration. Cross phase compatibility Handling of North American Carrier Information. Description of information flows gsmSSF to gsmSCF information flows. Activity Test ack Description Information Elements. Apply Charging Report Description Information Elements. Call Information Report Description Information Elements.	ne 174 174 176 222 226 236 236 236 236 236 236 236 236 236 238 238 238 238 238 238 238 239
$\begin{array}{r} 4.5.6.2.4\\ 4.5.6.3\\ 4.5.6.4\\ 4.5.6.5\\ 4.5.7\\ 4.5.8\\ 4.5.8.2\\ 4.5.8.2.1\\ 4.5.8.2.2\\ 4.5.8.2.1\\ 4.5.8.2.2\\ 4.5.8.3.1\\ 4.5.8.3.2\\ 4.5.9\\ 4.5.10\\ 4.5.11\\ 4.6\\ 4.6.1\\ 4.6.1.1\\ 4.6.1.11\\ 4.6.1.12\\ 4.6.1.2\\ 4.6.1.2\\ 4.6.1.2\\ 4.6.1.2\\ 4.6.1.3\\ 4.6.1.3.1\\ 4.6.1.3.2\end{array}$	Actions of the gsmSSF on receipt of Int_DP_T_Busy or Int_DP_T_No_Answer including th parameter CF (at the state Monitoring) Procedure Handle_SCI. Process gsmSSF and procedures Process gsmSSF_SSME_FSM and procedures Assisting case. Procedure CAMEL_Provide_Subscriber_Info MS reachable. Location Information requested Subscriber State requested Actions at state Wait_For_Information Provide_Subscriber_Info ack Provide_Subscriber_Info Negative Response CAMEL specific handling of location updating and data restoration Cross phase compatibility Handling of North American Carrier Information Description of information flows assmSSF to gsmSCF information flows Activity Test ack Description Information Elements Apply Charging Report Description Information Report Description Information Report Description Call Information Report	ne 174 174 176 222 226 236 236 236 236 236 236 236 236 236 238 238 238 238 238 238 238 239

		2.10
4.6.1.4.2 4.6.1.5	Information Elements	
4.6.1.5	Initial DP Description	
4.6.1.5.2	Information Elements	
4.6.2	gsmSCF to gsmSSF information flows	
4.6.2.1	Activity Test.	
4.6.2.1.1	Description	
4.6.2.1.2	Information Elements	
4.6.2.2	Apply Charging	
4.6.2.2.1	Description	
4.6.2.2.2	Information Elements	
4.6.2.3	Call Gap	247
4.6.2.3.1	Description	
4.6.2.3.2	Information Elements	
4.6.2.4	Call Information Request	
4.6.2.4.1	Description	
4.6.2.4.2	Information Elements	
4.6.2.5	Cancel	
4.6.2.5.1 4.6.2.5.2	Description Information Elements	
4.6.2.5.2	Connect	
4.6.2.6.1	Description	
4.6.2.6.2	Information Elements	
4.6.2.7	Connect To Resource	
4.6.2.7.1	Description	
4.6.2.7.2	Information Elements	
4.6.2.8	Continue	
4.6.2.8.1	Description	
4.6.2.8.2	Information Elements	252
4.6.2.9	Continue With Argument	252
4.6.2.9.1	Description	252
4.6.2.9.2	Information Elements	
4.6.2.10	Disconnect Forward Connection	
4.6.2.10.1	Description	
4.6.2.10.2	Information Elements	
4.6.2.11	Establish Temporary Connection	
4.6.2.11.1	Description	
4.6.2.11.2	Information Elements	
4.6.2.12 4.6.2.12.1	Furnish Charging Information Description	
4.6.2.12.1	Information Elements	
4.6.2.13	Release Call	
4.6.2.13.1	Description	
4.6.2.13.2	Information Elements	
4.6.2.14	Request Report BCSM Event	
4.6.2.14.1	Description	
4.6.2.14.2	Information Elements	
4.6.2.15	Reset Timer	
4.6.2.15.1	Description	
4.6.2.15.2	Information Elements	257
4.6.2.16	Send Charging Information	
4.6.2.16.1	Description	
4.6.2.16.2	Information Elements	
4.6.3	Optional (Service logic dependent) gsmSCF to gsmSRF information flows	
4.6.3.1	Activity Test	
4.6.3.1.1	Description	
4.6.3.1.2	Information Elements	
4.6.3.2 4.6.3.2.1	Cancel	
4.6.3.2.1	Description Information Elements	
4.6.3.3	Play Announcement	
4.6.3.3.1	Description	
1.0.3.3.1		

4.6.3.3.2	Information Elements	
4.6.3.4	Prompt And Collect User Information (received information)	
4.6.3.4.1	Description	
4.6.3.4.2	Information Elements	
4.6.4	gsmSRF to gsmSCF information flows	
4.6.4.1	Activity Test ack	
4.6.4.1.1	Description	
4.6.4.1.2	Information Elements	
4.6.4.2	Assist Request Instructions	
4.6.4.2.1	Description	
4.6.4.2.2	Information Elements	
4.6.4.3	Prompt And Collect User Information ack (received information)	
4.6.4.3.1	Description	
4.6.4.3.2	Information Elements	
4.6.4.4	Specialized Resource Report	
4.6.4.4.1	Description	
4.6.4.4.2	Information Elements	
4.6.5	gsmSCF to Assisting SSF information flows	
4.6.5.1	Activity Test	
4.6.5.1.1	Description	
4.6.5.1.2	Information Elements	
4.6.5.2	Cancel	
4.6.5.2.1 4.6.5.3	Description	
4.6.5.3.1	Connect To Resource	
4.6.5.4	Description	
4.6.5.4.1	Play Announcement	
4.6.5.5	Description Prompt And Collect User Information	
4.6.5.5.1	Description	
4.6.5.6	Reset Timer	
4.6.5.6.1	Description	
4.6.6	Assisting SSF to gsmSCF information flows	
4.6.6.1	Activity Test ack	
4.6.6.1.1	Description	
4.6.6.1.2	Information Elements	
4.6.6.2	Assist Request Instructions	
4.6.6.2.1	Description	
4.6.6.3	Prompt And Collect User Information ack (received information)	
4.6.6.3.1	Description	
4.6.6.4	Specialized Resource Report	
4.6.6.4.1	Description	
4.6.7	HLR to VLR information flows	
4.6.7.1	Delete Subscriber Data	
4.6.7.1.1	Description	
4.6.7.1.2	Information Elements	
4.6.7.2	Insert Subscriber Data	
4.6.7.2.1	Description	
4.6.7.2.2	Information Elements	
4.6.7.3	Provide Subscriber Info	
4.6.7.3.1	Description	
4.6.7.4	Provide Roaming Number	
4.6.7.4.1	Description	
4.6.7.4.2	Information Elements	
4.6.8	VLR to HLR information flows	
4.6.8.1	Insert Subscriber Data ack	
4.6.8.1.1	Description	
4.6.8.1.2 4.6.8.2	Information Elements Provide Subscriber Info ack	
4.6.8.2.1 4.6.8.3	Description	
4.6.8.3.1	Update Location Description	
4.6.8.3.2	Information Elements	

4.6.8.4	Restore Data	267
4.6.8.4.1	Description	
4.6.8.4.2	Information Elements	
4.6.9	HLR to GMSC information flows	
4.6.9.1	Send Routeing Info ack	
4.6.9.1.1	Description	
4.6.9.1.2	Information Elements	
4.6.10	GMSC to HLR information flows	
4.6.10.1	Send Routeing Info	
4.6.10.1.1	Description	
4.6.10.1.2	Information Elements	
4.6.11 4.6.11.1	VMSC to GMSC information flows	
4.6.11.1	Resume Call Handling Description	
4.6.11.1.2	Information Elements	
4.6.12	MSC to VLR information flows	
4.6.12.1	Send Info For Incoming Call.	
4.6.12.1.1	Description	
4.6.12.1.2	Information Elements	
4.6.12.2	Send Info For MT Reconnected Call	
4.6.12.2.1	Description	
4.6.12.2.2	Information Elements	
4.6.12.3	Send Info For Outgoing Call	
4.6.12.3.1	Description	
4.6.12.3.2	Information Elements	
4.6.12.4	Send Info For Reconnected Call	
4.6.12.4.1	Description	
4.6.12.4.2	Information Elements	
4.6.13 4.6.13.1	VLR to MSC information flows	
4.6.13.1	Complete Call Description	
4.6.13.1.2	Information Elements	
4.6.13.2	Continue CAMEL Handling	
4.6.13.2.1	Description	
4.6.13.2.2	Information Elements	
4.6.13.3	Process Call Waiting	
4.6.13.3.1	Description	
4.6.13.3.2	Information Elements	
4.6.13.4	Send Info For Incoming Call ack	
4.6.13.4.1	Description	
4.6.13.4.1	Information Elements	
4.6.13.5	Send Info For Incoming Call negative response	
4.6.13.5.1	Description	
4.6.13.5.2	Information Elements	
4.6.13.6	Send Info For MT Reconnected Call ack	
4.6.13.6.1 4.6.13.6.2	Description Information Elements	
4.6.13.0.2	Send Info For MT Reconnected Call negative response	
4.6.13.7.1	Description	
4.6.13.7.2	Information Elements	
4.6.13.8	Send Info For Reconnected Call ack	
4.6.13.8.1	Description	
4.6.13.8.2	Information Elements	
4.6.13.9	Send Info For Reconnected Call negative response	
4.6.13.9.1	Description	
4.6.13.9.2	Information Elements	
	Interaction with supplementary services	
4.7.1	Line identification	
4.7.2	Call forwarding services	
4.7.2.1	Registration of Call Forwarding	
4.7.2.2	Invocation of Call Forwarding	
4.7.2.3	Invocation of Call Deflection	

4.7.3 4.7.4	Call Barring services Closed User Group	
5 U	JSSD to/from gsmSCF	
5.1	Architecture	
5.1.1	Functional Entities used for CAMEL	
5.1.2	Interfaces defined for CAMEL	
5.1.2.1	gsmSCF - HLR interface	
5.2	Description of CAMEL Subscriber Data.	
5.2.1	USSD CAMEL Subscription Information (U-CSI)	
5.2.1.1	Service Code	
5.2.1.2	gsmSCF address	
5.3	Content of the USSD General CAMEL Service Information (UG-CSI)	
5.3.1	Service Code	
5.3.2	gsmSCF address	
5.4	Procedures	
5.4.1	MS Initiated USSD	
5.4.2	gsmSCF Initiated USSD	
5.5	Description of information flows	
5.5.1	gsmSCF to HLR information flows	
5.5.1.1	Unstructured SS Request	
5.5.1.1		
5.5.1.1.	-	
5.5.1.2		
5.5.1.2	Unstructured SS Notify	
0.0.11.2.		
5.5.1.2.2		
5.5.1.3	Process Unstructured SS Data ack	
5.5.1.3.	–P	
5.5.1.3.2		
5.5.1.4	Process Unstructured SS Request ack	
5.5.1.4.	L	
5.5.1.4.2		
5.5.2	HLR to gsmSCF information flows	
5.5.2.1	Unstructured SS Request ack	
5.5.2.1.	L	
5.5.2.1.2		
5.5.2.2	Unstructured SS Notify ack	
5.5.2.2.	L	
5.5.2.2.2		
5.5.2.3	Process Unstructured SS Data	
5.5.2.3.	F · · · · · · · · · · · · · · · · · · ·	
5.5.2.3.2		
5.5.2.4	Process Unstructured SS Request	
5.5.2.4.	1	
5.5.2.4.2		
5.5.2.5	Begin Subscriber Activity	
5.5.2.5.	1	
5.5.2.5.2	2 Information Elements	
6 (GPRS interworking	284
6.1	Architecture	
6.1.1	Functional Entities used for CAMEL	
6.1.2	Interfaces defined for CAMEL	
6.1.2.1	SGSN - gprsSSF interface	
6.1.2.1	gprsSSF - gsmSCF interface	
6.1.2.3	HLR – SGSN interface	
6.2 6.2.1	Definition and description	
	Definition and description Relationship, DP processing rules and GPRS dialogue	
6.2.2		
6.3	Description of CAMEL Subscription Information (CDPS, CSI)	
6.3.1	GPRS CAMEL Subscription Information (GPRS-CSI)	
6.3.1.1	gsmSCF Address	

6.3.1.2	Service Key	
6.3.1.3	Default GPRS Handling	
6.3.1.4	TDP List	
6.3.1.5	CAMEL Capability Handling	
6.3.1.6	CSI state	
6.3.1.7	Notification flag	
6.3.1.8	gsmSCF address list for CSI	
6.4	Description of CAMEL State Models	
6.4.1	General Handling	
6.4.2	GPRS Attach/Detach State Model	
6.4.2.1	Description of the Attach/Detach model (PIAs)	
6.4.2.1.1	Detached	
6.4.2.1.2	Attached	
6.4.3	GPRS PDP Context State Model	
6.4.3.1	Description of the PDP Context model (PIAs)	
6.4.3.1.1	Idle	
6.4.3.1.2	PDP Context Setup	
6.4.3.1.3	PDP Context Established	
6.4.3.1.4	Change of Position Context	
6.4.4	GPRS CAMEL Scenarios	
6.4.4.1	GPRS CAMEL Scenario 1	
6.4.4.2	GPRS CAMEL Scenario 2	
6.4.5	SGSN Routeing Area Update	
6.4.5.1	Intra-SGSN Routeing Area Update	
6.4.5.2	Inter-SGSN Routeing Area Update	
6.4.6	Rules for Implicit Disarming of Detection Points	
6.5	Procedures for CAMEL GPRS	
6.5.1	Overall SDL Architecture	
6.5.2	Handling GPRS in the SGSN	
6.5.2.1	•	
6.5.2.2	Actions of the SGSN on receipt of Int_Error Actions of the SGSN on receipt of Int_Continue	
6.5.2.3		
	Handling of GPRS Attach/Detach	
6.5.2.4 6.5.2.5	Handling of GPRS Routeing Area Update	
	Handling of PDP Context establishment and deactivation	
6.5.3	Handling GPRS in the gprsSSF	
6.5.3.1	Process GPRS_SSF Process GPRS_Dialogue_Handler	
6.5.3.2		
6.5.3.3	Procedure Handle_AC_GPRS	
6.5.3.4	Procedure Handle_ACR_GPRS	
6.5.3.5	Procedure Complete_FCI_Record_GPRS	
6.5.3.6	Procedure Handle_SCI_GPRS	
6.5.3.6.1	Handling of SCI_GPRS for the Session	
6.5.3.6.2	Handling of SCI_GPRS for a PDP Context	
6.5.3.7	Procedure Handle_PDP_Acknowledgement	
6.5.3.8	GPRS duration and volume control	
6.5.3.8.1	Examples of information flows for GPRS session and PDP context control	
6.5.3.8.2	TC guard timer	
6.5.3.8.2.		
6.5.3.8.2.2	\mathcal{O}	
6.5.3.9	SDL diagrams for process GPRS_SSF and procedures	
6.6	Description of information flows	
6.6.1	gprsSSF to gsmSCF Information Flows	
6.6.1.1	Activity Test GPRS Ack	
6.6.1.1.1	Description	
6.6.1.1.2	Information Elements	
6.6.1.2	Apply Charging Report GPRS	
6.6.1.2.1	Description	
6.6.1.2.2	Information Elements	
6.6.1.3	Entity Released GPRS	
6.6.1.3.1	Description	
6.6.1.3.2	Information Elements	
6.6.1.4	Event Report GPRS	

66141		252
6.6.1.4.1 6.6.1.4.2	Description	
6.6.1.5	Information Elements Initial DP GPRS	
6.6.1.5.1	Description	
6.6.1.5.2	Information Elements	
6.6.2	gsmSCF to gprsSSF Information Flows	
6.6.2.1	Activity Test GPRS	
6.6.2.1.1	Description	
6.6.2.1.2	Information Elements	
6.6.2.2	Apply Charging GPRS	
6.6.2.2.1	Description	
6.6.2.2.2	Information Elements	
6.6.2.3	Apply Charging Report GPRS Ack	357
6.6.2.3.1	Description	
6.6.2.3.2	Information Elements	
6.6.2.4	Cancel GPRS	
6.6.2.4.1	Description	
6.6.2.4.2	Information Elements	
6.6.2.5	Connect GPRS	
6.6.2.5.1	Description	
6.6.2.5.2 6.6.2.6	Information Elements Continue GPRS	
6.6.2.6.1	Description	
6.6.2.6.2	Information Elements	
6.6.2.7	Entity Released GPRS Ack	
6.6.2.7.1	Description	
6.6.2.7.2	Information Elements	
6.6.2.8	Event Report GPRS Ack	
6.6.2.8.1	Description	
6.6.2.8.2	Information Elements	
6.6.2.9	Furnish Charging Information GPRS	
6.6.2.9.1	Description	
6.6.2.9.2	Information Elements	
6.6.2.10	Release GPRS	
6.6.2.10.1	Description	
6.6.2.10.2	Information Elements	
6.6.2.11	Request Report GPRS Event	
6.6.2.11.1	Description	
6.6.2.11.2	Information Elements	
6.6.2.12	Reset Timer GPRS	
6.6.2.12.1	Description	
6.6.2.12.2 6.6.2.13	Information Elements	
6.6.2.13	Send Charging Information GPRS Description	
6.6.2.13.1	Information Elements	
6.6.3	HLR to SGSN Information Flows	
6.6.3.1	Delete Subscriber Data	
6.6.3.1.1	Description	
6.6.3.1.2	Information Elements	
6.6.3.2	Insert Subscriber Data	
6.6.3.2.1	Description	
6.6.3.2.2	Information Elements	
6.6.4	SGSN to HLR Information Flows	
6.6.4.1	Insert Subscriber Data ack	
6.6.4.2	Update GPRS Location	
6.6.4.2.1	Description	
6.6.4.2.2	Information Elements	
7 Shor	t Message Service	364
	rchitecture	
7.1.1	Functional Entities used for CAMEL	
7.1.2	Interfaces defined for CAMEL	

7121		266
7.1.2.1 7.1.2.2	HLR – VLR interface	
7.1.2.2	HLR – SGSN interface gsmSSF - gsmSCF interface	
7.1.2.3	gsmSSF - gsmSCF interface	
7.1.2.5	MSC - gsmSSF interface	
7.1.2.6	SGSN - gprsSSF interface	
7.1.2.7	MSC - VLR interface	
7.1.2.8	MSC - SMSC interface	
7.1.2.9	SGSN - SMSC interface	
7.2	Detection Points (DPs)	
7.3	Description of CAMEL Subscriber Data	
7.3.1	Short Message Service CAMEL Subscription Information (SMS-CSI)	
7.3.1.1	gsmSCF address	
7.3.1.2	Service Key	
7.3.1.3	Default SMS Handling	
7.3.1.4	TDP List	
7.3.1.5	CAMEL Capability Handling	
7.3.1.6	CSI state	
7.3.1.7 7.3.1.8	Notification flag	
7.3.1.8	gsmSCF address list for CSI Description of SMS State Model	
7.4	General Handling	
7.4.1	Mobile Originating SMS State Model	
7.4.2.1	Description of MO SMS state model	
7.4.2.1.1	Description of the MO SMS state model (PIAs)	
7.4.2.1.1	· · · · · · · · · · · · · · · · · · ·	
7.4.2.1.1		
7.4.2.1.1		
7.5	Procedures for CAMEL SMS	
7.5.1	Overall SDL architecture	
7.5.2	Handling of mobile originating SMS	
7.5.2.1	Handling of mobile originating SMS in the originating MSC/SGSN	
7.5.2.1.1	Actions of the VMSC/SGSN on receipt of Int_Error	
7.5.2.1.2	Actions of the MSC/SGSN on receipt of Int_Continue_SMS	
7.5.2.1.3	Actions of the MSC/SGSN on receipt of Int_Connect_SMS	
7.5.2.1.4	Actions of the MSC/SGSN on receipt of Int_Release_SMS	
7.5.2.1.5	Allocation of SMS Reference Number	
7.5.2.2	Handling of A_MM_Release and A_LLC_Release	
7.5.2.3	Handling of time-out from SMSC	
7.5.3	Handling of mobile originating SMS in the gsmSSF/gprsSSF	
7.6	Description of information flows	
7.6.1	gsmSSF/gprsSSF to gsmSCF information flows	
7.6.1.1	Event Report SMS	
7.6.1.1.1	Description	
7.6.1.1.2	Information Elements	
7.6.1.2	Initial DP SMS	
7.6.1.2.1	Description	
7.6.1.2.2 7.6.2	Information Elements gsmSCF to gsmSSF/gprsSSF information flows	
7.6.2.1	Connect SMS	
7.6.2.1	Description	
7.6.2.1.1	Information Elements	
7.6.2.1.2	Continue SMS	
7.6.2.2.1	Description	
7.6.2.2.2	Information Elements	
7.6.2.3	Furnish Charging Information SMS	
7.6.2.3.1	Description	
7.6.2.3.2	Information Elements	
7.6.2.4	Release SMS	
7.6.2.4.1	Description	
7.6.2.4.2	Information Elements	
7.6.2.5	Request Report SMS Event	

7.6.2.5.1	Description	
7.6.2.5.2	Information Elements	
7.6.2.6	Reset Timer SMS	
7.6.2.6.1	Description	
7.6.2.6.2	Information Elements	
7.6.3	HLR to VLR/SGSN information flows	
7.6.3.1	Delete Subscriber Data	
7.6.3.1.1	Description	
7.6.3.1.2	Information Elements	
7.6.3.2	Insert Subscriber Data	
7.6.3.2.1	Description	
7.6.3.2.2	Information Elements	
7.6.4	VLR/SGSN to HLR information flows	
7.6.4.1	Insert Subscriber Data ack	
7.6.4.2	Update Location	
7.6.4.3	Update GPRS Location	
7.6.5	VLR to MSC Information Flows	
7.6.5.1	Send Info For MO SMS Ack	
7.6.5.1.1	Description	
8 SS	Notifications	204
o 55 8.1	Architecture	
8.1.1	Functional Entities used for CAMEL	
8.1.2	Interfaces defined for SS Notifications	
8.1.2.1	MSC - gsmSCF interface	
8.1.2.2	HLR - gsmSCF interface	
8.1.2.3	VLR - MSC interface	
8.1.2.4	HLR-VLR interface	
8.2	Description of CAMEL Subscriber Data.	
8.2.1	Supplementary Service Invocation Notification CAMEL Subscription Information (SS-CSI)	
8.2.1.1	Notification criteria	
8.2.1.2	gsmSCF address	
8.2.1.3	CSI state	
8.2.1.4	Notification flag	
8.2.1.5	gsmSCF address list for CSI	
8.3	Procedures for CAMEL.	
8.3.1	Handling of Supplementary Service Invocation Notification	
8.4	Description of information flows	
8.4.1	MSC to gsmSCF information flows	
8.4.1.1	SS Invocation Notification	
8.4.1.1.1	Description	
8.4.1.1.2	Information Elements	
8.4.2	HLR to VLR information flows	
8.4.2.1	Delete Subscriber Data	
8.4.2.1.1	Description	
8.4.2.1.2	Information Elements	
8.4.2.2	Insert Subscriber Data	
8.4.2.2.1	Description	
8.4.2.2.2	Information Elements	
8.4.3	HLR to gsmSCF information flows	
8.4.3.1	SS Invocation Notification	
8.4.3.1.2	Information Elements	
8.4.4	VLR to MSC information flows	
8.4.4.1	Invoke SS result	
8.4.4.1.1	Description	
8.4.4.1.2	Information Elements	
8.4.4.2	Send Info For Incoming Call ack	
8.4.4.2.1	Description	
8.4.4.2.2	Information Elements	
9 M 9.1	obility Management Architecture	
2.1		

9.1.1	Functional Entities used for CAMEL	
9.1.2	Interfaces defined for CAMEL	
9.1.2.2	VLR - gsmSCF interface	
9.2	Description of CAMEL Subscriber Data	
9.2.1	Mobility Management CAMEL Subscription Information (M-CSI)	
9.2.1.1	Mobility Management Triggers	
9.2.1.2	gsmSCF address	400
9.2.1.3	Service Key	400
9.2.1.4	CSI state	
9.2.1.5	Notification flag	
9.2.1.6	gsmSCF address list for CSI	
9.3	Procedures for Mobility management	
9.3.1	Procedure descriptions	
9.3.1.1	Procedure Set_Notification_Type	
9.3.1.2	Procedure Notify_gsmSCF	
9.4	Description of information flows	
9.4.1	VLR to gsmSCF information flows	
9.4.1.1	Mobility Management event Notification	
9.4.1.1.1	Description	
9.4.1.1.2	Information Elements	
9.4.2	HLR to VLR information flows	
9.4.2.1	Delete Subscriber Data	
9.4.2.1.1	Description	
9.4.2.1.2	Information Elements	
9.4.2.2	Insert Subscriber Data	
9.4.2.2.1	Description	
9.4.2.2.2	Information Elements	
10 Co	ntrol and interrogation of subscription data	409
10.1	Architecture	
10.1.1	Functional Entities used for CAMEL	
10.1.2	Interfaces defined for CAMEL	
10.1.2.1	gsmSCF - HLR	
10.2	Procedures for CAMEL.	
10.2.1	Any Time Subscription Interrogation	
10.2.2	Any Time Modification	
10.2.3	Notify Subscriber Data Change	
10.3	Description of information flows	
10.3.1	gsmSCF to HLR information flows	
10.3.1.1	Any Time Subscription Interrogation Request	
10.3.1.1.1	Description	
10.3.1.1.2	Information Elements	
10.3.1.2	Any Time Modification Request	
10.3.1.2.1	Description	
10.3.1.2.2	Information Elements	
10.3.1.3	Notify Subscriber Data Change response	
10.3.1.3.1	Description	
10.3.1.3.2	Information Elements	
10.3.2	HLR to gsmSCF information flows	
10.3.2.1	Any Time Subscription Interrogation ack	
10.3.2.1.1	Description	
10.3.2.1.2		
10.3.2.2	Any Time Modification ack	
10.3.2.2.1	Description	
10.3.2.2.2	Information Elements	
10.3.2.3	Notify Subscriber Data Change	
10.3.2.3.1	Description	
10.3.2.3.2	Information Elements	
11 Su	bscriber Location and State retrieval	
11.1	Architecture	
11.1.1	Functional Entities used for CAMEL	

11.1.2	Interfaces defined for CAMEL	
11.1.2.1	gsmSCF - GMLC interface	
11.1.2.2	GMLC - gsmSCF interface	
11.1.2.3	gsmSCF - HLR	
11.1.2.4	HLR - gsmSCF	
11.2	Procedures for CAMEL	
11.2.1	Location Services	
11.2.2	Any Time Interrogation	
11.3	Description of information flows	
11.3.1	gsmSCF to GMLC information flows	
11.3.1.1	Any Time Interrogation Request	
11.3.1.1.1	Description	
11.3.1.1.2	Information Elements	
11.3.2	GMLC to gsmSCF information flows	
11.3.2.1	Any Time Interrogation ack	
11.3.2.1.1	Description	
11.3.2.1.2	Information Elements	
11.3.3	gsmSCF to HLR information flows	
11.3.3.1	Any Time Interrogation Request	
11.3.3.1.1	Description	
11.3.3.1.2	Information Elements	
11.3.4	HLR to gsmSCF information flows	
11.3.4.1	Any Time Interrogation ack	
11.3.4.1.1	Description	
11.3.4.1.2	Information Elements	
Annex A	(informative): Change history	439
History		

Foreword

This Technical Specification (TS) has been produced by the 3rd Generation Partnership Project (3GPP).

The present document specifies the stage 2 description for the third phase (see 3GPP TS 22.078 [2]) of the Customized Applications for Mobile network Enhanced Logic (CAMEL) feature within the 3GPP system.

The contents of present document are subject to continuing work within the TSG and may change following formal TSG approval. Should the TSG modify the contents of the present document, it will then be re-released by the TSG with an identifying change of release date and an increase in version number as follows:

Version x.y.z

where:

- x the first digit:
 - 1 presented to TSG for information;
 - 2 presented to TSG for approval;
 - 3 or greater indicates TSG approved document under change control.
- y the second digit is incremented for all changes of substance, i.e. technical enhancements, corrections, updates, etc.
- z the third digit is incremented when editorial only changes have been incorporated in the document.

1 Scope

The present document specifies the stage 2 description for the third phase (see 3GPP TS 22.078 [2]) of the Customized Applications for Mobile network Enhanced Logic (CAMEL) feature which provides the mechanisms to support services of operators which are not covered by standardized GSM services even when roaming outside the HPLMN.

The CAMEL feature is a network feature and not a supplementary service. It is a tool to help the network operator to provide the subscribers with the operator specific services even when roaming outside the HPLMN.

In the present document, the GSM Service Control Function (gsmSCF) is treated as being part of the HPLMN. The regulatory environment in some countries may require the possibility that the gsmSCF and the HPLMN are controlled by different operators, and the gsmSCF and the HPLMN are therefore distinct entities.

In the third phase the CAMEL feature supports:

- mobile originated and forwarded calls;
- mobile terminating calls;
- any time interrogation;
- active location information retrieval;
- suppression of announcements;
- announcements, in band user interaction;
- charging features;
- supplementary service invocation notifications;
- USSD interaction with the gsmSCF;
- North American carrier selection;
- Mobility Management event notifications;
- change of Calling Line Identification Presentation Indicator for an MO call to restricted;
- SoLSA;
- Subscribed dialled services;
- Serving network dialled services;
- MO SMS;
- GPRS data transmission;
- Mobility management;
- Notification to CSE of change of subscriber data;
- Any Time Modification;
- Any Time Interrogation of subscription Information;
- T-BCSM in the VMSC and terminating AoC;
- Interworking with Location Services;
- Multiple Subscriber Profile;
- Active Location Retrieval;
- Call Gapping.

Note that CAMEL is not applicable to Emergency Setup (TS 12), i.e. in case an Emergency call has been requested the gsmSSF shall not be invoked.

The mechanism described in the present document addresses especially the need for information exchange between the VPLMN or IPLMN and the HPLMN for support of operator specific services. Any user procedures for the control of operator specific services are outside the scope of the present document. Subscribers who have subscribed to operator specific services and therefore need the functional support of the CAMEL feature shall be marked in the HPLMN and VPLMN. In case a subscriber is marked to need CAMEL support, the appropriate procedures which provide the necessary information to the VPLMN or the HPLMN are invoked. It is possible for the HPLMN to instruct the VPLMN or IPLMN to interact with a gsmSCF which is controlled by the HPLMN.

The specification of operator specific services is outside the scope of the present document.

2 References

The following documents contain provisions which, through reference in this text, constitute provisions of the present document.

- References are either specific (identified by date of publication, edition number, version number, etc.) or non-specific.
- For a specific reference, subsequent revisions do not apply.
- For a non-specific reference, the latest version applies. In the case of a reference to a 3GPP document (including a GSM document), a non-specific reference implicitly refers to the latest version of that document *in the same Release as the present document*.
- 3GPP TR 21.905: "3rd Generation Partnership Project; Technical Specification Group Services [1] and System Aspects; Vocabulary for 3GPP Specifications". [2] 3GPP TS 22.078: "3rd Generation Partnership Project; Technical Specification Group Services and System Aspects; Customised Applications for Mobile network Enhanced Logic (CAMEL); Service description, Stage 1". 3GPP TS 23.018: "3rd Generation Partnership Project; Technical Specification Group Core [3] Network; Basic call handling; Technical realization". [4] 3GPP TS 29.002: "3rd Generation Partnership Project; Technical Specification Group Core Network; Mobile Application Part (MAP) specification". 3GPP TS 29.078: "3rd Generation Partnership Project; Technical Specification Group Core [5] Network; Customised Applications for Mobile network Enhanced Logic (CAMEL) Phase 3; CAMEL Application Part (CAP) specification". ITU-T Recommendation Q.1214 (1995): "Distributed functional plane for intelligent network [6] CS-1". [7] ETSI EN 301 070-1 (V1.2.2): "Integrated Services Digital Network (ISDN) ; Signalling System No.7 ; ISDN User Part (ISUP) version 3 interactions with the Intelligent Network Application Part (INAP); Part 1: Protocol specification [ITU-T Recommendation Q.1600 (1997), modified]". 3GPP TS 23.090: "3rd Generation Partnership Project; Technical Specification Group Core [8] Network; Unstructured Supplementary Service Data (USSD) - Stage 2". 3GPP TS 23.085: "3rd Generation Partnership Project; Technical Specification Group Core [9] Network; Closed User Group (CUG) supplementary service - Stage 2". [10] ANSI T1.113 (1995): "Signalling System No. 7, ISDN User Part". [11] 3GPP TS 23.060: "3rd Generation Partnership Project; Technical Specification Group Services and System Aspects; General Packet Radio Service (GPRS); Service description; Stage 2".

- [12] ITU-T Recommendation Q.1290 (1998): "Glossary of terms used in the definition of intelligent networks".
- [13] ITU-T Recommendation Q.850 (1998): "Usage of cause and location in the Digital Subscriber Signalling System No. 1 and the Signalling System No. 7 ISDN User Part".
- [14] ETSI EN 300 403-1: "Integrated Services Digital Network (ISDN); Digital Subscriber Signalling System No. one (DSS1) protocol; Signalling network layer for circuit-mode basic call control; Part 1: Protocol specification [ITU-T Recommendation Q.931 (1993), modified]".
- [15] ITU-T Recommendation Q.762 (1999): "Signalling System No. 7 ISDN user part general functions of messages and signals".
- [16] ITU-T Recommendation Q.763 (1999): "Signalling System No. 7 ISDN user part formats and codes".
- [17] 3GPP TS 22.071: "3rd Generation Partnership Project; Technical Specification Group Services and System Aspects; Location Services (LCS); Service description, Stage 1".
- [18] 3GPP TS 25.305: "3rd Generation Partnership Project; Technical Specification Group Radio Access Network; Stage 2 Functional Specification of UE Positioning in UTRAN".
- [19] 3GPP TS 27.001: "3rd Generation Partnership Project; Technical Specification Group Core Network; General on Terminal Adaptation Functions (TAF) for Mobile Stations (MS)".
- [20] ETSI EN 300 356-1 (V3.2.2): "Integrated Services Digital Network (ISDN); Signalling System No.7; ISDN User Part (ISUP) version 3 for the international interface; Part 1: Basic services [ITU-T Recommendations Q.761 to Q.764 (1997), modified]".
- [21] 3GPP TS 23.040: "3rd Generation Partnership Project; Technical Specification Group Terminals; Technical realization of the Short Message Service (SMS)".
- [22] 3GPP TS 22.030: "3rd Generation Partnership Project; Technical Specification Group Services and System Aspects; Man-Machine Interface (MMI) of the User Equipment (UE)".
- [23] 3GPP TS 23.073: "3rd Generation Partnership Project; Technical Specification Group Core Network; Support of Localised Service Area (SoLSA); Stage 2".
- [24] 3GPP TS 22.002: "3rd Generation Partnership Project; Technical Specification Group Services and System Aspects; Circuit Bearer Services (BS) supported by a Public Land Mobile Network (PLMN) (Release 1999)".
- [25] 3GPP TS 22.004: "3rd Generation Partnership Project; Technical Specification Group Services and System Aspects; General on supplementary services (Release 1999)".
- [26] 3GPP TS 23.011: "3rd Generation Partnership Project; Technical Specification Group Core Network; Technical realization of Supplementary Services (Release 1999)".
- [27] 3GPP TS 23.082: "3rd Generation Partnership Project; Technical Specification Group Core Network; Call Forwarding (CF) supplementary services; Stage 2 (Release 1999)".
- [28] 3GPP TS 23.084: "3rd Generation Partnership Project; Technical Specification Group Core Network; Multi Party (MPTY) supplementary service; Stage 2".
- [29] 3GPP TS 23.091: "3rd Generation Partnership Project; Technical Specification Group Core Network; Explicit Call Transfer (ECT) supplementary service; Stage 2".
- [30] ITU-T Recommendation Q.1224 (1997): "Distributed functional plane for intelligent network capability Set 2".
- [31] 3GPP TS 22.024: "3rd Generation Partnership Project; Technical Specification Group Services and System Aspects; Description of Charge Advice Information (CAI)".
- [32] 3GPP TS 23.012: "3rd Generation Partnership Project; Technical Specification Group Core Network; Location management procedures".

- [33] 3GPP TS 24.008: "3rd Generation Partnership Project; Technical Specification Group Core Network; Mobile radio interface layer 3 specification; Core Network Protocols; Stage 3".
- [34] 3GPP TS 23.032: "3rd Generation Partnership Project; Technical Specification Group Services and System Aspects; Universal Geographical Area Description (GAD)".
- [35] 3GPP TS 23.072: "3rd Generation Partnership Project; Technical Specification Group Core Network; Call Deflection (CD) Supplementary Service; Stage 2".
- [36] 3GPP TS 23.079: "3rd Generation Partnership Project; Technical Specification Group Core Network; Support of Optimal Routeing (SOR); Technical realization; Stage 2".
- [37] 3GPP TS 23.003: "3rd Generation Partnership Project; Technical Specification Group Core Network; Numbering, addressing and identification".
- [38] 3GPP TS 23.093: "3rd Generation Partnership Project; Technical Specification Group Core Network; Technical realization of Completion of Calls to Busy Subscriber (CCBS) - Stage 2".
- [39] 3GPP TS 23.088: "3rd Generation Partnership Project; Technical Specification Group Core Network; Call Barring (CB) Supplementary Services; Stage 2".
- [40] GSM TR 03.47: "Example protocol stacks for interconnecting; Service Centre(s) (SC) and Mobileservices Switching Centre(s) (MSC)".

3 Definitions and abbreviations

3.1 Definitions

For the purposes of the present document, the following terms and definitions apply:

Basic Call State Model (BCSM): BCSM provides a high-level model of GMSC- or MSC/VLR-activities required to establish and maintain communication paths for users. As such, it identifies a set of basic call activities in a GMSC or MSC/VLR and shows how these activities are joined together to process a basic call

Call Control Function (CCF): CCF is the Call Control Function in the network that provides call/service processing and control (see ITU-T Recommendation Q.1224)

Detection Points (DP): points in processing at which notifications (to the service logic) can occur and transfer of control (to the gsmSCF) is possible are called Detection Points (DPs)

Dialled Service CAMEL Subscription Information (D-CSI): D-CSI identifies the subscriber as having originating CAMEL dialled services

Forwarding MSC: MSC which is either an MSC invoking a GSM standardized call forwarding or call deflection service; or an MSC invoking a Camel based call forwarding service

Gateway MLC (GMLC): functional entity that allows external LCS Clients to request real-time information about a Mobile Station. The information that can be requested from the GMLC is:

- location of Mobile Station.

See 3GPP TS 22.071 [17] and 3GPP TS 23.071 [18] for information on the GMLC.

Geodetic Information: information defining the location of a mobile station, coded according to ITU-T Recommendation Q.763. The derivation of this information from other information defining the location of a mobile station is a network operator option. If an entity derives the geodetic information it shall also provide the equivalent geographical information

Geographical Information: information defining the location of a mobile station, coded according to 3GPP TS 23.032

GPRS CAMEL Subscription Information (GPRS-CSI): GPRS-CSI identifies the subscriber as having GPRS CAMEL services

GPRS Dialogue: dialogue between the gprsSSF and the gsmSCF. A single gprsDialogue may consist of one or more TCAP dialogues. Only one TCAP dialogue shall exists at one point in time for one gprsDialogue

GPRS Service Switching Function (gprsSSF): functional entity that interfaces the SGSN to the gsmSCF. The concept of the gprsSSF is derived from the IN SSF, but uses different triggering mechanisms because of the nature of the mobile network

GPRS Session: GPRS session starts when the GPRS subscriber attaches to the GPRS data network. It ends when the GPRS subscriber detaches from the GPRS data network

GSM Service Control Function (gsmSCF): functional entity that contains the CAMEL service logic to implement OSS. It interfaces with the gsmSSF, the gsmSRF, the GMLC and the HLR

GSM Service Switching Function (gsmSSF): functional entity that interfaces the MSC/GMSC to the gsmSCF. The concept of the gsmSSF is derived from the IN SSF, but uses different triggering mechanisms because of the nature of the mobile network

GSM Specialised Resource Function (gsmSRF): functional entity which provides various specialized resources. It interfaces with the gsmSCF and with the MSC. This entity is defined in ITU-T Recommendation Q.1224 [30] with variations defined in the specification

Location Information: indicates the location of the Mobile Station. The provision of location information is independent of the MS status. As part of the location information, an indication of the age of this information may be delivered

Mobile Station State: similar to Subscriber State, but associated only with a Mobile Station, not with a subscriber

Mobility Management event CAMEL Subscription Information (M-CSI): M-CSI identifies the subscriber as having Mobility Management event notification CAMEL services

NA (North American): prefix attached to certain information items used by North American PLMNs in connection with routing a call to a preferred or dialled long distance carrier

Network CAMEL Service Information (N-CSI): N-CSI identifies services offered on a per-network basis by the serving PLMN operator for all subscribers

Originating Basic Call State Model (O-BCSM): originating half of the BCSM. The O-BCSM corresponds to that portion of the BCSM associated with the originating party

Originating CAMEL Subscription Information (O-CSI): O-CSI identifies the subscriber as having originating CAMEL services

Point In Association (PIA): PIAs identify MSC/VLR/ SGSN activities associated with one or more basic association/connection states of interest to OSS service logic instances

Point In Call (PIC): PICs identify MSC/VLR (GMSC) activities associated with one or more basic call/connection states of interest to OSS service logic instances

Service Key: Service Key identifies to the gsmSCF the service logic. The Service Key is administered by the HPLMN, and is passed transparently by the VPLMN/IPLMN to the gsmSCF. The Service Key is a part of the T/O/VT/D/GPRS/SMS/M-CSI

Serving MLC: functional entity that performs location information retrieval

Short Message Service CAMEL Subscription Information (SMS-CSI): SMS-CSI identifies the subscriber as having MO SMS CAMEL services

Short Message Service Centre (SMSC): also abbreviation SC is used for SMSC

Subscriber State: see 3GPP TS 22.078 [2].

Supplementary Service Notification CAMEL Subscription Information (SS-CSI): SS-CSI identifies the subscriber as having supplementary service invocation notification CAMEL services

Terminating Basic Call State Model (T-BCSM): terminating half of the BCSM. The T-BCSM corresponds to that portion of the BCSM associated with the terminating party

Terminating CAMEL Subscription Information (in the GMSC) (T-CSI): T-CSI identifies the subscriber as having terminating CAMEL services in the GMSC

VMSC Terminating CAMEL Subscription Information (VT-CSI): VT-CSI identifies the subscriber as having terminating CAMEL services in the VMSC

Translation Information Flag (TIF-CSI): TIF-CSI is a flag in the CAMEL subscriber data which indicates that when the subscriber registers a forwarded-to number, that the HLR shall not attempt to perform any translation, number format checks, prohibited FTN checks, call barring checks

USSD CAMEL Subscription Information (U-CSI): U-CSI identifies a set of subscriber specific mappings from a USSD service code to a gsmSCF address

USSD General CAMEL Service Information (UG-CSI): UG-CSI globally identifies a set of mappings from a USSD service code to a gsmSCF address. The global mapping applies to all HPLMN subscribers. If, for a particular service code, both U-CSI and UG-CSI are applicable then the U-CSI shall take precedence

3.2 Abbreviations

For the purposes of the present document, the abbreviations listed in 3GPP TR 21.905 [1] and the following apply:

BCSM	Basic Call State Model
CAMEL	Customized Applications for Mobile network Enhanced Logic
DP	Detection Point
DTN	Deflected To Number
D-CSI	Dialled Services CAMEL Subscription Information
EDP	Event Detection Point
FTN	Forwarded To Number
GMLC	Gateway MLC
GMSC	Gateway MSC
GPRS	General Packet Radio Service
gprsSSF	GPRS Service Switching Function
GPRS-CSI	GPRS CAMEL Subscription Information
gsmSCF	GSM Service Control Function
gsmSRF	GSM Specialised Resource Function
gsmSSF	GSM Service Switching Function
HLR	Home Location Register
HPLMN	Home PLMN
IE	Information Element
IF	Information Flow
IP	Intelligent Peripheral
IPLMN	Interrogating PLMN
LCS	Location Services
LSA	Localised Service Area
M-CSI	Mobility Management event Notification CAMEL Subscription Information
MF	Mobile Forwarding
MLC	Mobile Location Centre
MO	Mobile Originating
MSC	Mobile service Switching Centre
MT	Mobile Terminating in GMSC
N-CSI	Network CAMEL Service Information
NA	North American
NNI	Network Node Interface
O-BCSM	Originating Basic Call State Model
O-CSI	Originating CAMEL Subscription Information
ODB	Operator Determined Barring
OSS	Operator Specific Service
PDP	Packet Data Protocol
PIC	Point In Call
PLMN	Public Land Mobile Network
SGSN	Serving GPRS Support Node
SLPI	Service Logic Program Instance

SMF	Service Management Function
SMLC	Serving MLC
SMS-CSI	Short Message Service CAMEL Subscription Information
SS-CSI	Supplementary Service Notification CAMEL Subscription Information
T-BCSM	Terminating Basic Call State Model
T-CSI	Terminating CAMEL Subscription Information (in the GMSC)
TDP	Trigger Detection Point
TPDU	Transfer Protocol Data Unit
TIF-CSI	Translation Information Flag
U-CSI	USSD CAMEL Subscription Information
UG-CSI	USSD General CAMEL Service Information
UNI	User Network Interface
VLR	Visitor Location Register
VPLMN	Visited PLMN
VT	Mobile Terminating in VMSC
VT-CSI	VMSC Terminating CAMEL Subscription Information

4 Circuit switched Call Control

4.1 Architecture

4.1.1 Functional Entities used for CAMEL

This clause describes the functional architecture needed to support CAMEL. Also the additions needed to the basic GSM functionality are described. Figure 4.1 shows the functional entities involved in calls requiring CAMEL support. The architecture is applicable to the third phase of CAMEL.

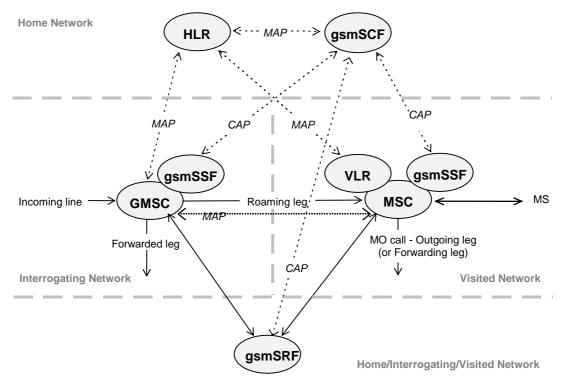


Figure 4.1: Functional architecture for support of CAMEL

HLR: For subscribers requiring CAMEL support, the HLR stores the information relevant to the current subscription regarding O-CSI, D-CSI, T-CSI, VT-CSI and TIF-CSI. The O-CSI is sent to the VLR at Location Update, on data restoration or if the O-CSI is updated by administrative action. The D-CSI is sent to the VLR at Location Update, on data restoration or if the D-CSI is updated by administrative action. The VT-CSI is sent to the VLR at Location Update, on data restoration or if the VT-CSI is updated by administrative action. The VT-CSI is sent to the VLR at Location Update, on data restoration or if the VT-CSI is updated by administrative action. The TIF-CSI is sent to the VLR at Location Update, on data restoration or if the TIF-CSI is updated by administrative action. The O/D/T-CSI is sent to the GMSC when the HLR responds to a request for routeing information.

GMSC: When processing the calls for subscribers requiring CAMEL support, the GMSC receives an O/D/T-CSI from the HLR, indicating the GMSC to request instructions from the gsmSSF. The GMSC monitors on request the call states (events) and informs the gsmSSF of these states during processing, enabling the gsmSSF to control the execution of the call in the GMSC.

MSC: When processing the calls for subscribers requiring CAMEL support, the MSC receives an O-CSI and / or D-CSI and / or TIF-CSI and / or VT-CSI from the VLR indicating the MSC to request instructions from the gsmSSF. The MSC monitors on request the call states (events) and informs the gsmSSF of these states during processing, enabling the gsmSSF to control the execution of the call in the MSC.

VLR: The VLR stores the O-CSI, D-CSI, VT-CSI and TIF-CSI as a part of the subscriber data for subscribers roaming in the VLR area.

gsmSSF: see clause 3.1.

gsmSCF: see clause 3.1.

gsmSRF: see clause 3.1.

4.1.2 Interfaces defined for CAMEL

This clause describes the different interfaces applicable to CAMEL. It specifies on a high level the functions specific to CAMEL.

4.1.2.1 HLR - VLR interface

This interface is used to send the CAMEL related subscriber data to the visited PLMN and for provision of MSRN. The interface is also used to retrieve subscriber status and location information of the mobile subscriber or to indicate suppression of announcement for a CAMEL service.

4.1.2.2 GMSC - HLR interface

This interface is used at terminating calls to exchange routeing information, subscriber status, location information, subscription information and suppression of announcements. The O/T-CSI that is passed to the IPLMN is sent over this interface.

4.1.2.3 GMSC - gsmSSF interface

This is an internal interface. The interface is described in the specification to make it easier to understand the handling of DPs (arming/disarming of DPs, DP processing etc.).

4.1.2.4 gsmSSF - gsmSCF interface

This interface is used by the gsmSCF to control a call in a certain gsmSSF and to request the gsmSSF to establish a connection with a gsmSRF. Relationships on this interface are opened as a result of the gsmSSF sending a request for instructions to the gsmSCF.

4.1.2.5 MSC - gsmSSF interface

This is an internal interface. The interface is described in the specification to make it easier to understand the handling of DPs (arming/disarming of DPs, DP processing etc.).

4.1.2.6 gsmSCF - HLR interface

This interface is used by the gsmSCF to request information from the HLR. As a network operator option the HLR may refuse to provide the information requested by the gsmSCF.

4.1.2.7 gsmSCF - gsmSRF interface

This interface is used by the gsmSCF to instruct the gsmSRF to play tones/announcements to the users.

4.1.2.8 GMSC - MSC interface

This interface is used to transfer control of a call from a VMSC back to a GMSC for optimal routeing.

4.2 Detection Points (DPs)

4.2.1 Definition and description

Certain basic call events may be visible to the GSM Service Control Function (gsmSCF). The DPs are the points in call at which these events are detected. The DPs for Mobile Originated Calls and Mobile Terminated Calls are described in clauses 4.4.2 and 4.4.3.

A DP can be armed in order to notify the gsmSCF that the DP was encountered, and potentially to allow the gsmSCF to influence subsequent handling of the call. If the DP is not armed, the processing entity continues the processing without gsmSCF involvement.

Three different types of DPs are identified:

- Trigger Detection Point - Request (TDP-R).

This detection point is statically armed and initiates a CAMEL control relationship when encountered and there is no existing relationship due to the same CSI. Processing is suspended when the DP is encountered.

- Event Detection Point - Request (EDP-R).

This detection point is dynamically armed within the context of a CAMEL control relationship. Processing is suspended when encountering the DP and the gsmSSF waits for instructions from the gsmSCF.

- Event Detection Point - Notification (EDP-N).

This detection point is dynamically armed within the context of a CAMEL control relationship. Processing is not suspended when encountering the DP.

The DPs are characterized in the following clauses.

4.2.1.1 Arming/disarming mechanism

The mechanism by which the DP is armed. A DP may be statically armed or dynamically armed.

The following arming rules apply:

- DP for mobile terminating call handling is statically armed in GMSC as result of T-CSI delivery from HLR. DP for mobile terminating call handling is statically armed in VMSC as result of VT-CSI delivery from VLR. DP for forwarding leg handling is statically armed in GMSC as result of O-CSI and/or D-CSI delivery from HLR. DP for mobile originating call or forwarded leg handling is statically armed in VMSC as result of O-CSI and/or D-CSI and/or D-CSI and/or D-CSI delivery from VLR.
- A DP is dynamically armed by the gsmSCF within the context of a CAMEL control relationship (between the gsmSSF and the gsmSCF).
- A Request Report BCSM Event information flow for a detection point for a leg overwrites any previous Request Report BCSM Event information flow for that detection point for that leg.

The following disarming rules apply:

- A statically armed DP is disarmed when a O-CSI, D-CSI, T-CSI or VT-CSI is withdrawn in the HLR. Only TDP-Rs can be disarmed using this mechanism.
- If an armed EDP is met, then it is disarmed.
- If an EDP is met that causes the release of the related leg, then all EDPs related to that leg are disarmed.
- If a call is released, then all EDPs related to that call are disarmed.
- If an EDP is met, then other EDPS are disarmed, in accordance with the implicit disarming rule table (see clause 4.4.4).
- If an EDP is armed, it can be explicitly disarmed by the gsmSCF by means of the RequestReportBCSMEvent information flow.

4.2.1.2 Criteria

Criteria are the conditions that must be met in order for the gsmSSF to request instructions from the gsmSCF.

4.2.1.2.1 Criteria at DP Collected_Info

The criteria for an mobile originating call are checked in the originating MSC.

The criteria for an mobile forwarded call are checked in the forwarding MSC.

For early forwarded calls in the GMSC, the HLR may decide not to include the DP Collected_Info trigger criteria in the subscriber data sent to the GMSC if the trigger criteria for the call are not met.

For optimally routed late forwarded calls, the MSC may decide not to include the DP Collected Info trigger criteria in the RCH message sent to the GMSC, if the trigger criteria for the call are not met.

The following criteria are applicable for DP Collected_Info:

- Destination number triggering criterion: The HLR may store a list of up to 10 destination numbers and/or up to 3 number lengths. There is no restriction on the nature of address. There is no restriction on the numbering plan indicator. This criterion may be defined to be either "enabling" or "inhibiting".
- Basic service triggering criterion: The HLR may store a list of up to 5 basic service codes, each of which may represent an individual basic service or a basic service group. Compound basic service group codes, as defined in 3GPP TS 29.002 [4], are not allowed for conditional triggering. This list is a triggering list.
- Forwarding triggering criterion: The HLR may store an indicator that triggering shall occur only for a call which has been subject to GSM or CAMEL call forwarding. This criterion may be defined to be either "enabling" or "inhibiting".

For MO calls, triggering at DP Collected_Info shall be strictly based on the number received over the access network. No service selection information, such as * and # digits, or carrier selection information, dialled by the subscriber, shall be removed from the number before conditional triggering check takes place.

For MF calls at the VMSC, triggering at DP Collected_Info shall be strictly based on the number received over the access network (the Deflected-to-Number in case of Call Deflection), the Forwarded-to-Number retained in the VLR or the Destination Routing Address received in the Connect operation from SCF during a Terminating CAMEL Service at the VMSC.

No service selection information or carrier selection information shall be removed from the number before conditional triggering check takes place.

For MF calls at the GMSC, triggering at DP Collected_Info shall be strictly based on the Forwarded-to-Number received from HLR, on the Destination Routing Address received in the Connect operation from SCF during a Terminating CAMEL Service or on the Forwarded-to-Number received in the RCH message.

No service selection information or carrier selection information shall be removed from the number before conditional triggering check takes place.

One or more DP criteria may be applicable. All applicable triggering criteria must be satisfied before the dialogue is established with the gsmSCF.

If the destination number triggering criterion is enabling, then the gsmSSF may establish a dialogue with the gsmSCF if:

- the destination number matches one of the destination number strings defined in the list; or
- the length of the destination number matches one of the destination number lengths defined in the list.

In this test the destination number matches one of the destination number strings in the list if:

- the nature of address of destination number is the same as the nature of address of the destination number string (The numbering plan indicator is not compared);
- the destination number is at least as long as the destination number string in the list; and
- all the digits in the destination number string in the list match the leading digits of the destination number.

If the destination number triggering criterion is inhibiting, then the gsmSSF may establish a dialogue with the gsmSCF if:

- the destination number does not match any of the destination number strings defined in the list; and
- the length of the destination number does not match any of the destination number lengths defined in the list.

In this test the destination number matches one of the destination number strings in the list if:

- the nature of address of destination number is the same as the nature of address of the destination number string (The numbering plan indicator is not compared);
- the destination number is at least as long as the destination number string in the list; and
- all the digits in the destination number string in the list match the leading digits of the destination number.

The basic service triggering criterion is met if the basic service for the call matches a stored individual basic service code or is a member of the group defined by a stored basic service group code. For the purpose of this paragraph a general bearer service is a member of the corresponding bearer service group.

If the forwarding triggering criterion is enabling, then the gsmSSF may establish a dialogue with the gsmSCF only if the call has been subject to CAMEL or GSM call forwarding. If the forwarding triggering criterion is inhibiting, then the gsmSSF may establish a dialogue with the gsmSCF only if the call has not been subject to CAMEL or GSM call forwarding.

4.2.1.2.2 Criteria at DP Analysed_Information

4.2.1.2.2.1 General

The criteria for a mobile originating call are checked in the originating MSC. The criteria for a mobile forwarded call are checked in the forwarding MSC.

For early forwarded calls in the GMSC, the HLR shall always include the trigger criteria in the subscriber data sent to the GMSC. Reason is that the HLR can not check the criteria applicable at DP Analysed Info, since the number that the criteria check shall be based on, may be modified by a Mobile Terminating or Mobile Forwarding Service Logic for this call.

For optimally routed late forwarded calls, the MSC shall always include the trigger criteria in the RCH message sent to the GMSC. Reason is that the MSC can not check the criteria applicable at DP Analysed Info, since the number that the criteria check shall be based on, may be modified by a Mobile Terminating or Mobile Forwarding Service Logic for this call.

The following criteria are applicable for DP Analysed_Information:

- Destination number triggering criterion: The HLR may store a list of up to 10 destination numbers. There is no restriction on the nature of address. There is no restriction on the numbering plan indicator.

For MO calls, triggering at DP Analysed_Info shall be based on the called party number received over the access network or the Destination Routing Address in the Connect operation from the gsmSCF during a Mobile Originating CAMEL Service.

For MF calls at the VMSC, triggering at DP Analysed_Info shall be based on the number received over the access network (the Deflected-to-Number in case of Call Deflection), the Forwarded-to-Number retained in the VLR, or the Destination Routing Address in the Connect operation from the gsmSCF during a Mobile Terminated or Mobile Forwarded CAMEL Service.

For MF calls at the GMSC, triggering at DP Analysed_Info shall be based on the Forwarded-to-Number received from HLR, on the Destination Routing Address received in the Connect operation from gsmSCF during a Mobile Terminated or Mobile Forwarded CAMEL Service, or on the Forwarded-to-Number received in the RCH message.

4.2.1.2.2.2 Removal of information significant to the serving entity

In order to decide whether triggering shall take place, the trigger criteria need to be compared with the address information. Before the comparison takes place the following information shall be removed from the destination address information:

- Operator specific service selection information that is recognised and treated locally in the serving entity. This shall not lead to a change of the type of number indicator of the address information.
- Carrier selection information. If the removal of carrier selection information also removes international or national (trunk) prefixes (depending on regulatory requirements), then the type of number indicator of the address information shall be changed to "international number" or "national (significant) number" respectively. Otherwise the type of number indicator shall remain unchanged.

The address information in a subsequent Initial DP message at DP Analysed_Info shall not contain the removed information, however in the further call handling the serving entity shall invoke the requested services (e.g. carrier selection).

4.2.1.2.2.3 Number comparison

The following procedure shall be performed for the comparison of the destination number triggering criterion and the address information in the given order.

- 1. The numbering plan indicators of both numbers are ignored.
- 2. The type of number/nature of address indicators of both numbers are compared. If there is a match of the type of number indicator, then the check shall be performed by comparing the digits as defined in step 6. If there is no match of the type of number the comparison procedure shall continue as follows.
- 3. If there are other type of number/nature of address indicators present than "unknown", "national (significant) number" or "international number" then the destination number does not match the destination number triggering criterion. Otherwise the comparison procedure shall continue as follows.
- 4. If there is a number with type of number/nature of address "unknown" this number shall be translated based on the numbering plan of the serving entity in either of the following ways:
 - if the leading digits refer to an international prefix, those digits shall be removed and the type of number/nature of address shall be set to "international number".
 - if the leading digits refer to a national (trunk) prefix, those digits shall be removed and the type of number/nature of address shall be set to "national (significant) number".

If the leading digits refer neither to an international prefix nor to a national (trunk) prefix, then the destination number does not match the destination number triggering criterion.

If there is a match of the type of number/nature of address indicator after this number modification, then the check shall be performed by comparing the digits as defined in step 6, otherwise the comparison procedure shall continue as follows.

- 5. If there is a number with type of number/nature of address "national (significant) number" this number shall be translated based on the numbering plan of the serving entity to international format by adding the country code of the serving entity to the number string. After this modification both numbers shall be in international format and shall be checked by comparing the digits as defined in step 6.
- 6 If the number digits of the address information are compared with the number digits of the destination number triggering criterion, then there is a match if:
 - the destination number is at least as long as the destination number string of the destination number triggering criterion; and
 - all the digits in the destination number string of the destination number triggering criterion match the leading digits of the destination number.

The check described in this clause shall be repeated for every number contained in the destination number triggering criterion of the D-CSI until a match is recognised and DP Analysed_Info is triggered, or until all the destination numbers have been checked without a match being recognised. In the latter case DP Analysed_Info is not triggered.

The procedures for the destination number triggering criterion check for the N-CSI are network specific.

The modifications of the address information described in this clause shall be only be done for comparison purposes, i.e. they shall not affect the format of the destination address information sent in the Initial DP message.

4.2.1.2.3 Criteria at DP Route_Select_Failure

The HLR may store a list of up to 5 cause values.

The criteria for a mobile originating call are checked in the originating MSC. The criteria for a mobile forwarded call are checked in the forwarding MSC.

For early forwarded calls in the GMSC, the HLR shall always include the trigger criteria in the subscriber data sent to the GMSC. Reason is that the cause code received from ISUP is used in the trigger criteria check. The cause code is not known at the time of sending the O-CSI to the GMSC.

For optimally routed late forwarded calls, the MSC shall always include the trigger criteria in the RCH message sent to the GMSC. Reason is that the cause code received from ISUP is used in the trigger criteria check. The cause code is not known at the time of sending the O-CSI to the GMSC.

The following criteria are applicable for DP Route_Select_Failure:

- Release cause code.

The trigger criteria are met if the cause code received from ISUP is equal to at least one of the cause codes in the trigger criteria list.

If a O-BCSM was already invoked and there is a relationship with the gsmSCF at that moment, then no additional relationship shall be initiated.

4.2.1.2.4 Criteria at DP Terminating_Attempt_Authorised

The HLR may store a list of up to 5 basic service codes, each of which may represent an individual basic service or a basic service group. Compound basic service group codes, as defined in 3GPP TS 29.002 [4], are not allowed for conditional triggering. This list is a triggering list.

The criteria for DP Terminating_Attempt_Authorised are checked in the HLR for the GMSC or in the VLR for the MSC. The HLR shall include the information for this TDP in the CAMEL subscription information sent to the GMSC only if the criteria are met. The VLR shall include the information for this TDP in the CAMEL subscription information sent to the MSC only if the criteria are met.

The basic service criterion is met if the basic service for the call matches a stored individual basic service code or is a member of the group defined by a stored basic service group code. For the purpose of this paragraph a general bearer service is a member of the corresponding bearer service group.

4.2.1.2.5 Criteria at DP T_Busy and T_No_Answer

The HLR may store a list of up to 5 cause values.

The criteria for a mobile terminating call are checked in the GMSC or in MSC.

For mobile terminating calls in the GMSC, the HLR shall include the trigger criteria in the subscriber data sent to the GMSC. Reason is that the cause code received from ISUP is used in the trigger criteria check. The cause code is not known at the time of sending the T-CSI to the GMSC.

If SRI-Ack includes the Not Reachable FTN, then HLR may decide not to include the trigger criteria, if the HLR has identified that T-CSI includes DP T_Busy with cause code Not Reachable.

If SRI-Ack includes the Not Reachable FTN and also T-CSI, including DP T_Busy with cause code, then the not reachable condition shall be mapped to an ISUP release code, which shall be used for triggering check.

For Mobile terminating calls in the VMSC, the trigger criteria are received in the VT-CSI from the HLR in Insert Subscriber Data IF. The triggering is based on the ISUP release cause code (call set up result).

The following criteria are applicable for DP T_Busy and T_No_Answer:

- Release cause code.

The trigger criteria are met if the cause code received from ISUP or MAP is equal to at least one of the cause codes in the trigger criteria list.

If trigger criteria are satisfied, either in GMSC or VMSC, then the corresponding Service Logic shall be invoked. If a T-BCSM was already invoked and there is a relationship with the gsmSCF at that moment, then no additional relationship shall be initiated.

When a RCH message is received in the GMSC and the subscriber has T-CSI then the forwarding reason in the RCH message shall be used to perform trigger criteria check for DP T_Busy or DP T_No_Answer. If a match is found, then the corresponding Service Logic shall be invoked.

If a T-BCSM was already invoked and there is a relationship with the gsmSCF at that moment, then no additional relationship shall be initiated.

Table 4.1: Mapping of Send Info For Incoming Call (SIFIC) response, Send Routeing Info Ack (SRI-Ack) or Resume Call Handling (RCH) to ISUP release causes for triggering criteria check

SIFIC response / SRI-Ack / RCH "forwarding reason"	ISUP release cause number	ISUP release cause name	
MS not reachable	20	Subscriber absent	
MS Busy	17	User busy	
Call deflection (note)	21	Call rejected	
No reply	19	No answer from user (user alerted)	
SIFIC response indicates	Call Deflection is used only in the RCH operation, and in the Visited MSC. The same code point in the SIFIC response indicates CFU. However, the CFU invocation in the GMSC triggers in the Terminating_Attempt_Authorised DP; thus the reason code mapping is not needed in the CFU case.		

4.2.1.3 Relationship

Given that an armed DP was encountered, the gsmSSF provides an information flow via the already established relationship with the gsmSCF.

A relationship between the gsmSSF and the gsmSCF for the purpose of operator specific service processing is considered to be a CAMEL relationship. There are two types of CAMEL relationships:

- A CAMEL control relationship if the gsmSCF is able to influence the call processing via the relationship.
- A CAMEL monitor relationship if the gsmSCF is not able to influence the call processing via the relationship.

4.2.2 DP processing rules

The gsmSSF shall apply the following set of rules during DP processing to ensure a single point of control:

- EDPs are disarmed by the gsmSSF as they are encountered and reported to the gsmSCF, when the occurrence of another EDP causes the implicit disarming of the EDP or when the leg clears.
- A control relationship persists as long as there is 1 or more EDP-R armed for this portion of the call or if the gsmSSF is in any state except Monitoring or Idle.
- A control relationship changes to a monitor relationship if the control relationship does not persist and:
 - 1 or more EDP-N armed; or
 - 1 or more Call information Report outstanding; or
 - an Apply Charging Report outstanding.
- A control relationship terminates if it does not persist and does not change to a monitor relationship. A monitor relationship terminates if there are neither EDP-Ns armed nor reports outstanding or if the call clears.

4.3 Description of CAMEL Subscriber Data

4.3.1 Originating CAMEL Subscription Information (O-CSI)

This clause defines the contents of the Originating CAMEL Subscription Information.

4.3.1.1 TDP List

The TDP List indicates on which detection point triggering shall take place.

The following trigger detection points are possible: DP Collected_Info and DP Route_Select_Failure.

4.3.1.2 gsmSCF address

Address to be used to access the gsmSCF for a particular subscriber. The address shall be an E.164 number to be used for routeing. Different gsmSCF addresses may be associated to different TDPs.

4.3.1.3 Service Key

The Service Key identifies to the gsmSCF the service logic. Different Service Keys may be associated to different TDPs.

4.3.1.4 Default Call Handling

The Default Call Handling indicates whether the call shall be released or continued as requested in case of error in the gsmSSF to gsmSCF dialogue or in case the call is submitted to call gapping in the gsmSSF. A default call handling shall be associated to each Service Key.

4.3.1.5 DP criteria

The DP criteria indicate whether the gsmSSF shall request the gsmSCF for instructions.

4.3.1.6 CAMEL Capability Handling

CAMEL Capability Handling indicates the phase of CAMEL which is asked by the gsmSCF for the service.

The HLR shall not include in a CSI which it sends to a VLR or GMSC any data for a CAMEL phase later than that which the CAMEL capability handling indicates. E.g. if the CAMEL Capability Handling indicates CAMEL phase 1 then the HLR shall not send triggering criteria to the VLR. Different CSIs may contain different values of CAMEL Capability Handling.

NOTE: If CAMEL is not supported or if a lower phase of CAMEL is supported in the VLR, the HLR can decide on a subscriber basis to apply ODB, perform normal call handling or perform operator specific handling (eventually support of a lower version of CSI).

4.3.1.7 CSI state

The CSI state indicates whether the O-CSI is active or not.

4.3.1.8 Notification flag

The notification flag indicates whether the change of the O-CSI shall trigger Notification on Change of Subscriber Data.

4.3.2 Dialled Service CAMEL Subscription Information (D-CSI)

This clause defines the contents of the Dialled Service CAMEL Subscription Information.

4.3.2.1 DP criteria

The DP criteria indicate whether the gsmSSF shall request the gsmSCF for instructions.

4.3.2.2 gsmSCF address

Address to be used to access the gsmSCF for a particular subscriber. The address shall be an E.164 number to be used for routeing.

For the D-CSI a gsmSCF address shall be associated to each DP criterion.

4.3.2.3 Service Key

The Service Key identifies to the gsmSCF the service logic.

For the D-CSI a Service Key shall be associated to each DP criteria.

4.3.2.4 Default Call Handling

The Default Call Handling indicates whether the call shall be released or continued as requested in case of error in the gsmSSF to gsmSCF dialogue or in case the call is submitted to call gapping in the gsmSSF. A default call handling shall be associated to each DP criteria.

4.3.2.5 CAMEL Capability Handling

CAMEL Capability Handling indicates the phase of CAMEL which is asked by the gsmSCF for the service. It shall indicate CAMEL phase 3.

NOTE: If CAMEL is not supported or if a lower phase of CAMEL is supported in the VLR, the HLR can decide on a subscriber basis to apply ODB, perform normal call handling or perform operator specific handling (eventually support of a lower version of CSI).

4.3.2.6 CSI state

The CSI state indicates whether the D-CSI is active or not.

4.3.2.7 Notification flag

The notification flag indicates whether changes of the D-CSI shall trigger the Notification on Change of Subscriber Data.

4.3.3 Network Service CAMEL Subscription Information (N-CSI)

The N-CSI identifies services offered on a per-network basis by the serving PLMN operator for all subscribers. This CSI shall be stored in MSC.

4.3.4 Terminating CAMEL Subscription Information (in the GMSC) (T-CSI)

This clause defines the contents of the Terminating CAMEL Subscription Information.

4.3.4.1 TDP List

The TDP List indicates on which detection point triggering shall take place.

The following trigger detection points are possible: DP Terminating_Attempt_Authorised, DP T_Busy, and DP T_No_Answer.

4.3.4.2 gsmSCF address

Address to be used to access the gsmSCF for a particular subscriber. The address shall be an E.164 number to be used for routeing. Different gsmSCF addresses may be associated to different TDPs.

4.3.4.3 Service Key

The Service Key identifies to the gsmSCF the service logic. Different Service Keys may be associated to different TDPs.

4.3.4.4 Default Call Handling

The Default Call Handling indicates whether the call shall be released or continued as requested in case of error in the gsmSSF to gsmSCF dialogue or in case the call is submitted to call gapping in the gsmSSF. A default call handling shall be associated to each Service Key.

4.3.4.5 DP criteria

The DP criteria indicate whether the gsmSSF shall request the gsmSCF for instructions.

4.3.4.6 CAMEL Capability Handling

CAMEL Capability Handling indicates the phase of CAMEL which is asked by the gsmSCF for the service.

The HLR shall not include in a CSI which it sends to a GMSC any data for a CAMEL phase later than that which the CAMEL capability handling indicates. Different CSIs may contain different values of CAMEL Capability Handling.

NOTE: If CAMEL is not supported or if a lower phase of CAMEL is supported in the GMSC, the HLR can decide on a subscriber basis to apply ODB, perform normal call handling or perform operator specific handling (e.g. support of a lower version of CSI).

4.3.4.7 CSI state

The CSI state indicates whether the T-CSI is active or not.

4.3.4.8 Notification flag

The notification flag indicates whether the change of the T-CSI shall trigger Notification on Change of Subscriber Data or not.

4.3.5 VMSC Terminating CAMEL Subscription Information (VT-CSI)

This clause defines the contents of the Terminating CAMEL Subscription Information for the VMSC.

4.3.5.1 TDP List

The TDP List indicates on which detection point triggering shall take place.

The following trigger detection points are possible: DP Terminating_Attempt_Authorised, DP T_Busy, and DP T_No_Answer.

4.3.5.2 gsmSCF address

Address to be used to access the gsmSCF for a particular subscriber. The address shall be an E.164 number to be used for routeing. Different gsmSCF addresses may be associated to different TDPs.

4.3.5.3 Service Key

The Service Key identifies to the gsmSCF the service logic. Different Service Keys may be associated to different TDPs.

4.3.5.4 Default Call Handling

The Default Call Handling indicates whether the call shall be released or continued as requested in case of error in the gsmSSF to gsmSCF dialogue or in case the call is submitted to call gapping in the gsmSSF. A default call handling shall be associated to each Service Key.

4.3.5.5 DP criteria

The DP criteria indicate whether the gsmSSF shall request the gsmSCF for instructions.

4.3.5.6 CAMEL Capability Handling

CAMEL Capability Handling indicates the phase of CAMEL which is asked by the gsmSCF for the service.

The HLR shall not include in a CSI which it sends to a VLR any data for a CAMEL phase later than that which the CAMEL capability handling indicates.

NOTE: If CAMEL is not supported or if a lower phase of CAMEL is supported in the VLR, the HLR can decide on a subscriber basis to apply ODB, perform normal call handling or perform operator specific handling (eventually support of a lower version of CSI).

4.3.5.7 CSI state

The CSI state indicates whether the VT-CSI is active or not.

4.3.5.8 Notification flag

The notification flag indicates whether the change of the VT-CSI shall trigger Notification on Change of Subscriber Data or not.

4.3.6 Other CAMEL data

4.3.6.1 Location information/Subscriber state Interrogation

This data indicates whether additional subscriber information shall be sent to the GMSC as part of the terminating call handling.

- An indication that the HLR shall send the location information of the called subscriber.
- An indication that the HLR shall send the subscriber state of the called subscriber.

4.3.6.2 Translation Information Flag CAMEL Subscription Information (TIF-CSI)

4.3.6.2.1 Translation Information Flag

The TIF-CSI in the CAMEL Subscriber data indicates:

- when the subscriber registers a forwarded-to number, that the HLR shall not attempt to perform any translation, number format checks, prohibited FTN checks or call barring checks. (see 3GPP TS 23.082 [27]).
- when the subscriber invokes the Call Deflection supplementary service, that the VLR shall not attempt to perform any translation, number format checks, prohibited DTN checks, call barring checks. (see 3GPP TS 23.072 [35]).

4.3.6.2.2 Notification flag

The notification flag indicates whether the change of the TIF-CSI is notified to the gsmSCF or not.

4.3.6.3 gsmSCF address list for CSI

The gsmSCF address list for CSI indicates a list of gsmSCF addresses to which Notification on Change of Subscriber Data is to be sent. This list is common to all CSI.

4.4 Description of CAMEL BCSMs

4.4.1 General Handling

The BCSM is used to describe the actions in an MSC/GMSC/VMSC during originating, forwarded or terminating calls.

The BCSM identifies the points in basic call processing when Operator Specific Service (OSS) logic instances (accessed through the gsmSCF) are permitted to interact with basic call control capabilities.

Figure 4.2 shows the components that have been identified to describe a BCSM.

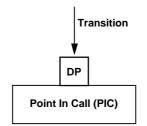


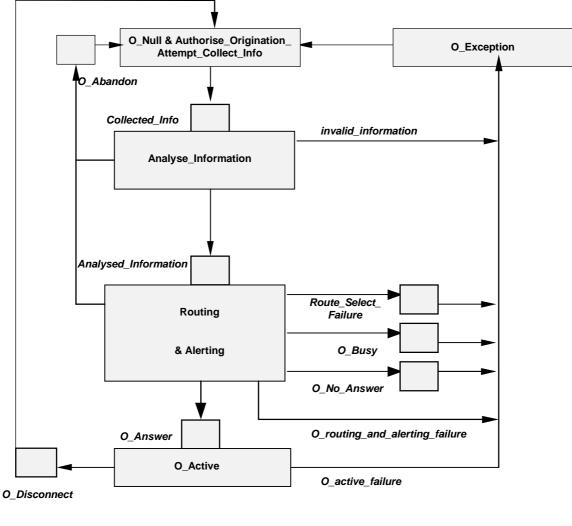
Figure 4.2: BCSM Components

4.4.2 Originating Basic Call State Model (O-BCSM)

4.4.2.1 Description of O-BCSM

The O-BCSM is used to describe the actions in an MSC during originating (MSC) or forwarded (MSC or GMSC) calls.

When encountering a DP the O-BCSM processing is suspended at the DP and the MSC/GMSC indicates this to the gsmSSF which determines what action, if any, shall be taken in case the DP is armed.



Basic Call transition

NOTE: The O_Busy DP includes also the "not reachable" case.

Figure 4.3: Originating BCSM for CAMEL

The following table defines the different DPs which apply to mobile originating and forwarded calls.

CAMEL Detection Point:	DP Type	Description:				
DP Collected_Info	TDP-R	Indication that the O-CSI is analysed.				
DP Analysed_Information	TDP-R (note 2)	Availability of routeing address and nature of address.				
DP Route_Select_Failure	TDP-R (note 3), EDP-N, EDP-R	Indication that the call establishment failed.				
DP O_Busy	EDP-N, EDP-R	Indication that:				
		 a busy indication is received from the terminating party; 				
		 a not reachable event is determined upon a cause IE in the ISUP release message. 				
DP O_No_Answer	EDP-N, EDP-R	 Indication that: an application timer associated with the O_No_Answer DP expires; a no answer event is determined upon a cause IE in the ISUP release message. 				
DP O_Answer	EDP-N, EDP-R	Indication that the call is accepted and answered by the terminating party.				
DP O_Disconnect	EDP-N, EDP-R	A disconnect indication is received from the originating party or from the terminating party.				
DP O_Abandon	EDP-N, EDP-R	Indication that a disconnect indication is received from the originating party during the call establishment procedure.				
NOTE 1: The DPs are defined in ITU-T Recommendation Q.1224 [30].						
NOTE 2: For TDP-R Analysed_Information new relationship to gsmSCF is opened.						
NOTE 3: DP Route_Select_Failure shall be reported as TDP-R when there is no relationship to gsmSCF. If a relationship to gsmSCF is already open, it shall be reported as EDP-R or EDP-N if armed so.						

Table 4.2: Description of O-BCSM DPs in the MSC

4.4.2.1.1 Description of the call model (PICs)

This clause describes the call model for originating and forwarded calls. For each PIC a description can be found of the entry events, functions and exit events.

It should be noted that although the names used for PICs match those used in ITU-T Recommendation Q.1224 [30] the specific descriptions differ.

4.4.2.1.1.1 O_Null & Authorise_Origination_Attempt_Collect_Info

Entry events:

- Disconnection and clearing of a previous call (DP O_Disconnect) or default handling of exceptions by gsmSSF/(G)MSC completed.
- Abandon event is reported from Analyse_Information or Routing and Alerting PIC.
- Exception event is reported.

Actions:

- Interface is idled.
- Originating call: SETUP message containing the dialled number is received from MS.
- Originating call: The supplementary service "barring of all outgoing calls" is checked and invoked if necessary.
- Originating call: The ODB category "barring of all outgoing calls" is checked and ODB is invoked if necessary.
- NOTE: the ODB category "barring of all outgoing calls when roaming" causes the HLR to send the category "barring of all outgoing call" if the VLR is not in the HPLMN.
- Originating call: CUG checks done in the originating MSC/VLR are performed.

- Information being analysed e.g., O-CSI is analysed.

Exit events:

- Originating CSI is analysed.
- An exception condition is encountered. For this PIC, if the call encounters one of these exceptions during the PIC processing, the exception event is not visible because there is no corresponding DP. Example exception condition: Calling party abandons call.

4.4.2.1.1.2 Analyse_Information

Entry events:

- Originating CSI is analysed. (DP Collected Info).
- New routeing information is received when Busy event (DP O_Busy), Route Select Failure event (DP Route_Select_Failure), Not Reachable event (DP O_Busy) or No Answer event (DP O_No_Answer) is reported from Routing and Alerting PIC.
- New routeing information is received when Disconnect event is reported from O_Active PIC.

Actions:

- Compare the called party number with the dialled services information.

Exit events:

- Availability of routeing address and nature of address. (DP Analysed_Information).
- An exception condition is encountered (e.g. wrong number)- this leads to the O_Exception PIC.
- Calling party abandons the call- this leads to the O_Abandon DP.

4.4.2.1.1.3 Routing & Alerting

Entry events:

- Availability of routeing address and nature of address. (DP Analysed_Information).

Actions:

- Information is being analysed and/or translated according to dialling plan to determine routeing address.
- Routeing address being interpreted.
- Originating call: Outgoing barring services and ODB categories not already applied are checked and invoked if necessary.
- Call is being processed by the terminating half BCSM. Continued processing of call setup (e.g., ringing) is taking place. Waiting for indication from terminating half BCSM that the call has been answered by terminating party.

Exit events:

- Indication from the terminating half BCSM that the call is accepted and answered by terminating party (DP O_Answer).
- An exception condition is encountered this leads to the O_Exception PIC.
- Calling party abandons the call- this leads to the O_Abandon DP.
- A busy indication is received from the terminating party this leads to the O_Busy DP.
- A not reachable indication is received from the terminating party this leads to the O_Busy DP.
- Attempt to select the route for the call fails this leads to the Route_Select_Failure DP.

- If the no reply timer expires and DP O_No_Answer is armed - this leads to the O_No_Answer DP.

4.4.2.1.1.4 O_Active

Entry events:

- Indication from the terminating half BCSM that the call is accepted and answered by the terminating party (DP O_Answer).

Actions:

- Connection established between originating party and terminating party. Call supervision is provided.
- Call release is awaited.

Exit events:

- A disconnection indication is received from the originating party, or received from the terminating party via the terminating half BCSM. (DP O_Disconnect).
- An exception condition is encountered.

4.4.2.1.1.5 O_Exception

Entry events:

- An exception condition is encountered. In addition to specific examples listed above, exception events include any type of failure, which means that the normal exit events for a PIC can not be met.

Actions:

- Default handling of the exception condition is being provided. This includes general actions necessary to ensure that no resources remain inappropriately allocated such as:
 - If any relationship exists between the gsmSSF and the gsmSCF, the gsmSSF shall send an error information flow closing the relationships and indicating that any outstanding call handling instructions will not run to completion.
 - The (G)MSC/gsmSSF should make use of vendor-specific procedures to ensure release of resources within the (G)MSC/gsmSSF, so that line, trunk and other resources are made available for new calls.

Exit events:

- Default handling of the exception condition by gsmSSF/(G)MSC completed.

4.4.3 Terminating Basic Call State Model (T-BCSM)

4.4.3.1 Description of T-BCSM

The T-BCSM is used to describe the actions in a GMSC and in a VMSC during terminating calls.

When encountering a DP the T-BCSM processing is suspended at the DP and the GMSC / VMSC indicates this to the gsmSSF which determines what action, if any, shall be taken in case the DP is armed.

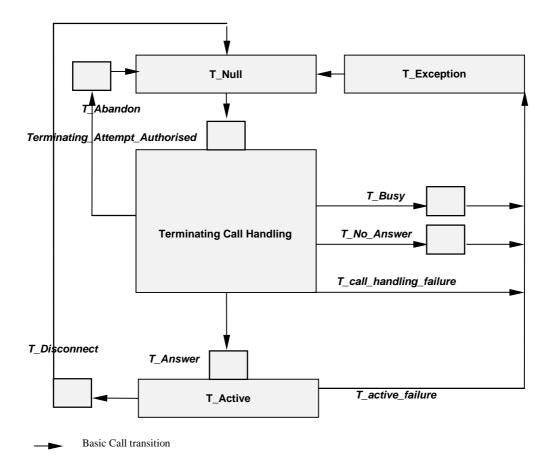


Figure 4.4: T-BCSM in the GMSC / VMSC

In the following table the different DPs (in the T-BCSM) are described.

CAMEL Detection Point:	DP Type	Description:				
DP Terminating_Attempt_ Authorised	TDP-R	Indication that the T-CSI / VT_CSI is analysed.				
DP T_Busy	TDP-R (note 2), EDP-N, EDP-R	 Indication that: a busy indication is received from the destination exchange; Busy event is determined in the visited MSC; Not reachable or call establishment failure event is determined from the HLR response or upon a cause IE in the ISUP release message. 				
DP T_No_Answer	TDP-R (note 2), EDP-N, EDP-R	Indication that an application timer associated with the T_No_Answer DP expires.				
DP T_Answer	EDP-N, EDP-R	Call is accepted and answered by terminating party.				
DP T_Disconnect	EDP-N, EDP-R					
DP T_Abandon EDP-N, EDP-R		A disconnect indication is received from the originating party during the call establishment procedure.				
 NOTE 1: The DPs are defined in ITU-T Recommendation Q.1224 [30]. NOTE 2: DP T_No_Answer and DP T_Busy shall be reported as TDP-R when there is no relationship to gsmSCF. If a relationship to gsmSCF is already open, it shall be reported as EDP-R or EDP-N if armed so. 						

4.4.3.1.1 Description of the call model (PICs)

This clause describes the call model for terminating calls in the GMSC and in the VMSC. For each PIC a description can be found of the entry events, functions, information available and exit events.

It should be noted that although the names used for PICs match those used in ITU-T Recommendation Q.1224 [30] the specific descriptions differ.

4.4.3.1.1.1 T_Null

Entry events:

- Disconnection and clearing of a previous call (DP T_Disconnect) or default handling of exceptions by gsmSSF / GMSC / VMSC completed.
- Abandon event is reported from Terminating Call Handling PIC.
- Exception event is reported.

Actions:

- Interface is idled.
- ISUP_IAM is received, the appropriate information is analysed.
- Send_Routeing_Info information flow is sent to HLR in case of GMSC.
- Send_Info_For_Incoming_Call information flow is sent to VLR in case of VMSC.
- In case of GMSC:
 - The supplementary services "barring of all incoming calls" and "barring of incoming calls when roaming" are checked and invoked if necessary.
 - The ODB categories "barring of all incoming calls" and "barring of incoming calls when roaming" are checked and ODB is invoked if necessary.
 - The supplementary service "CUG" is checked and invoked if necessary.
- T-CSI/VT-CSI is received and analysed.

Exit events:

- Response is received from HLR / VLR and terminating CSI (if available) is analysed.
- An exception condition is encountered. For this PIC, if the call encounters one of these exceptions during the PIC processing, the exception event is not visible because there is no corresponding DP.

Example exception condition is:

- Calling party abandons call.

4.4.3.1.1.2 Terminating Call Handling

Entry events:

- Response is received from HLR / VLR and terminating CSI (if available) is analysed. (DP Terminating_Attempt_Authorised).
- New routeing information is received when Busy event (DP T_Busy) or No Answer event (DP T_No_Answer) is reported from Terminating Call Handling PIC.
- New routeing information is received when Disconnect event is reported from T_Active PIC.
- New routeing information is received when the terminating party not reachable is reported from Terminating Call Handling PIC.

NOTE: The HLR may use MAP signalling to indicate to the GMSC before the call is extended to the destination VMSC that the terminating party is not reachable, or the destination VMSC may use telephony signalling to indicate to the GMSC after the call has been extended to the destination VMSC that the terminating party is not reachable.

Actions:

- The response from HLR / VLR is analysed.
- Routeing address and call type being interpreted. The next route or terminating access is being selected.
- The terminating party is being alerted. Waiting for the call to be answered by terminating party.
- The GSM supplementary service call forwarding is invoked if necessary.

Exit events:

- Call is accepted and answered by terminating party.
- An exception condition is encountered this leads to the T_Exception PIC. Example exception conditions: the call setup to the MSC/GMSC was not successful.
- Calling party abandons the call this leads to the T_Abandon DP.
- The terminating access is busy in the VMSC or a busy indication is received from the destination exchange in the GMSC this leads to the T_Busy DP.
- Not reachable event detected or failure of attempt to select the route for the terminating leg in GMSC or the MS cannot be reached in the VMSC this leads to the T_Busy DP.
- If no reply timer expires and DP T_No_Answer is armed this leads to the T_No_Answer DP.

4.4.3.1.1.3 T_Active

Entry events:

- Indication that the call is accepted and answered by the terminating party. (DP T_Answer).

Actions:

- Connection established between originating party and terminating party. Call supervision is being provided.
- Call release is awaited.

Exit events:

- A disconnection indication is received from the terminating party, or received from the originating party via the originating half BCSM. (DP T_Disconnect).
- An exception condition is encountered. In addition to specific examples listed above, exception events include any type of failure that means that the normal exit events for a PIC can not be met.

4.4.3.1.1.4 T_Exception

Entry events:

- An exception condition is encountered. In addition to specific examples listed above, exception events include any type of failure, which means that the normal exit events for PIC cannot be met.

Actions:

- Default handling of the exception condition is being provided. This includes general actions necessary to ensure that no resources remain inappropriately allocated such as:
 - If any relationship exists between the gsmSSF and the gsmSCF, the gsmSSF shall send an error information flow closing the relationships and indicating that any outstanding call handling instructions will not run to completion.
 - The GMSC / VMSC / gsmSSF should make use of vendor-specific procedures to ensure release of resources within the GMSC / VMSC / gsmSSF, so that line, trunk and other resources are made available for new calls.

Exit events:

- Default handling of the exception condition by gsmSSF/GMSC completed.

4.4.4 Rules for Implicit Disarming of Event Detection Points'

The following tables give the rules for implicit disarming of event detection points.

Implicit EDP disarming rules are specified in the tables below for Originating BCSM and respectively Terminating BCSM. Each table specifies which EDPs shall be disarmed (i.e. MonitorMode set to Transparent) if/when each EDP is encountered, irrespective of the EDP's MonitorMode (Transparent, NotifyAndContinue, or Request).

When EDP's armed with MonitorMode "Request" (EDP-R's) are encountered, any implicit EDP disarming shall take place before reporting the EDP and transiting the gsmSSF to the WFI state (if not already suspended in the WFI state).

If the BCSM has encountered DP O/T_Answer then an originator release must be detected as a DP O/T_Disconnect.

NOTE: The rules are designed for use in a Single Point of Control configuration and may require further enhancements if they were to be used in a Multiple Points of Control configuration. Enhancements to these rules in order to cover all aspects of MPC will have to be catered for in the next CAMEL Phase.

The table entry "X" means that if one DP occurs (independently of arming and reporting to the gsmSCF) the marked one is implicitly disarmed.

It shall be possible to rearm explicitly an implicitly disarmed DP, e.g. for follow on call.

Encountered DP	Implicit disarmed DPs						
	DP4	DP 5	DP 6	DP 7	DP 9	DP 9	DP 10
					Leg1	Leg2	
DP4 Route_Select_Failure	Х	Х	Х	Х		Х	
DP5 O_Busy	Х	Х	Х	Х		Х	
DP6 O_No_Answer	Х	Х	Х	Х		Х	
DP7 O_Answer	Х	Х	Х	Х			Х
DP9 O_Disconnect Leg1					Х		Х
DP9 O_Disconnect Leg2	Х	Х	Х	Х		Х	
DP10 O_Abandon					Х		Х

Table 4.4: Implicit disarmed DPs in the O-BCSM

Table 4.5: I	Implicit	disarmed	DPs in	the T-BCSM
--------------	----------	----------	--------	------------

Encountered DP	Implicit disarmed DPs					
	DP 13	DP 14	DP 15	DP 17	DP 17	DP 18
				Leg1	Leg2	
DP13 T_Busy	Х	Х	Х		Х	
DP14 T_No_Answer	Х	Х	Х		Х	
DP15 T_Answer	Х	Х	Х			Х
DP17 T_Disconnect Leg1				Х		Х
DP17 T_Disconnect Leg2	Х	Х	Х		Х	
DP18 T_Abandon				Х		Х

4.4.5 BCSM Modelling of Call Scenarios

This clause describes how the BCSMs defined above are used to model GSM call scenarios. For each scenario the used and unused BCSMs involved in the call are shown.

In some cases these models may have an allocation to physical nodes different from that shown. However, the physical separation of the logic functions shown shall not impact the modelling. This clause describes the call scenarios without optimal routeing. If optimal routeing is invoked the physical configurations may be different from those shown, but the modelling is not changed.

CAMEL may be applied simultaneously and independently for each GSM subscriber involved in a call. This is not shown in these scenarios.

Subscribers other than those being served by CAMEL may be either PSTN subscribers, other GSM subscribers or any other addressable subscriber.

4.4.5.1 Mobile Originated Call

For the call from A to B, an instance of the O-BCSM will be created in the MSC (labelled "O(A-B)"). If the A-party has an active O-CSI or D-CSI, or the MSC has an active N-CSI, and the trigger criteria, if present, are fulfilled, then a CAMEL control relationship with gsmSCF(1) shall be established.

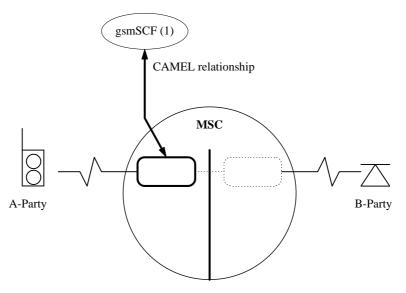


Figure 4.5: BCSM Scenario for Mobile Originated Call

4.4.5.2 Mobile Terminated Call at the GMSC / VMSC

For the call from A to B, an instance of the T-BCSM will be created in the GMSC (labelled "T(A-B)") and an instance of the T-BCSM will be created in the VMSC (labelled "T(A-B)").

If the B-party has an active T-CSI in the GMSC and the trigger criteria, if present, are fulfilled, then a CAMEL control relationship between the GMSC and the gsmSCF(1) shall be established. If the B-party has an active VT-CSI in the VMSC and the trigger criteria, if present, are fulfilled, then a CAMEL control relationship between the VMSC and the gsmSCF(2) shall be established.

The relationships with gsmSCF (1) and gsmSCF(2) may exist simultaneously. The two gsmSCF endpoints of the relationships are treated independently.

The nodes gsmSCF (1) and gsmSCF (2) may be the same or different entities.

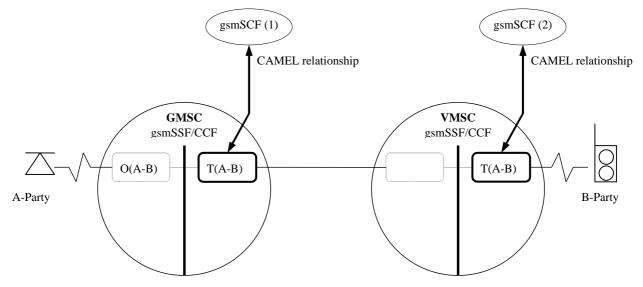


Figure 4.6: BCSM Scenario for Mobile Terminated Calls at the GMSC / VMSC

4.4.5.3 Call Forwarding at the GMSC / VMSC

If the B-party has an active T-CSI in the GMSC or VT-CSI in the VMSC and the trigger criteria, if present, are fulfilled, then a CAMEL control relationship between the GMSC or VMSC and the gsmSCF(1) shall be established.

Following processing at the GMSC / VMSC the call will be extended to the VMSC serving the B-party. This VMSC may be physically integrated with the GMSC.

A new call leg to a "C" party shall be created if:

- a GSM call forwarding or call deflection supplementary service forwards the call to C. An instance of the O-BCSM O(B-C) will be created for the forwarding leg. If the B-party has an active O-CSI or D-CSI in the GMSC or VMSC, or the GMSC or VMSC has an active N-CSI, and the trigger criteria, if present, are fulfilled, then a CAMEL control relationship between the GMSC or VMSC and the gsmSCF(2) shall be established; or
- a CAMEL service in a control relationship with T(A-B) performs a CAMEL-based call forwarding by using a Connect information flow. An instance of the O-BCSM O(B-C) will be created for the forwarding leg. If the B-party has an active O-CSI or D-CSI in the GMSC or VMSC, or the GMSC or VMSC has an active N-CSI, and the trigger criteria, if present, are fulfilled, then a CAMEL control relationship between the GMSC or VMSC and the gsmSCF(2) shall be established. The O-CSI shall be used for the forwarding leg only if the last Connect operation includes the "O-CSI applicable" flag.

The relationship with gsmSCF (1) and the relationship with gsmSCF(2) may exist simultaneously. The two relationships are treated independently at the GMSC. The instance of the BCSM T(A-B) and the instance of the BCSM O(B-C) are linked by an internal interface which is assumed to behave in a similar way to an ISUP interface.

The nodes gsmSCF (1) and gsmSCF (2) may be the same or different physical entities.

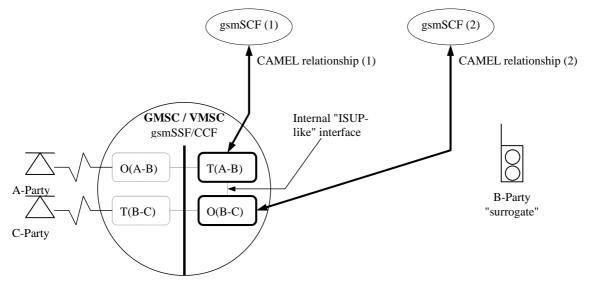


Figure 4.7: BCSM Scenario for Call Forwarding at the GMSC / VMSC

4.5 Procedures for CAMEL

The SDLs in the present document illustrate how CAMEL modifies the normal call handling. They do not attempt to show all the details of call handling in nodes that support CAMEL. Relevant parts of 3GPP TS 23.018 [3] apply in addition to these SDLs. For example, some inputs leading to unsuccessful call attempts are not shown on these diagrams - corresponding clauses in 3GPP TS 23.018 [3] apply.

Note that in some SDL processes and procedures the Release message may be sent on both an access interface and an inter-switch interface. If the message is sent on a UNI, its effect is the same as a Release transaction message.

The text in this clause is a supplement to the definition in the SDL diagrams; it does not duplicate the information in the SDL diagrams.

4.5.1 Overall SDL architecture

The following diagram shows the overall architecture for the SDL diagrams.

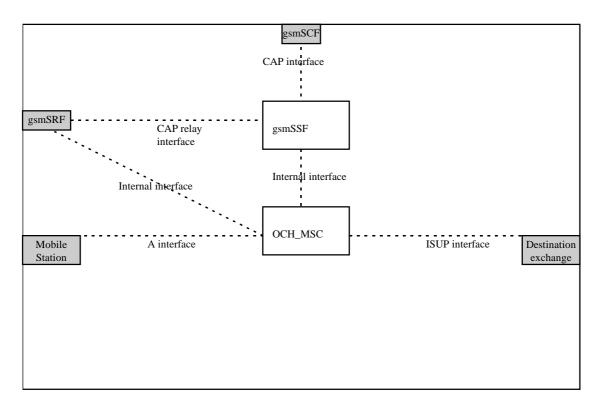


Figure 4.8a: Outgoing case (gsmSSF relay)

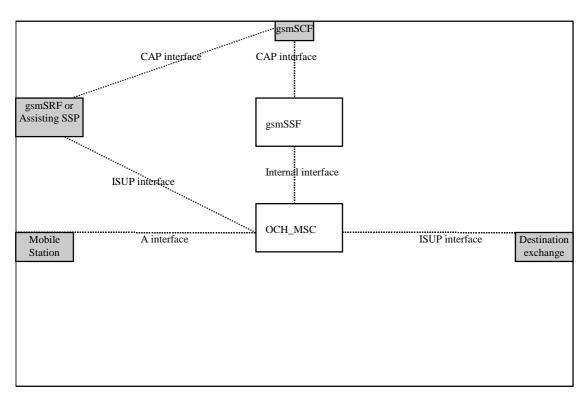


Figure 4.8b: Outgoing case (direct path gsmSCF to gsmSRF or assist with relay)

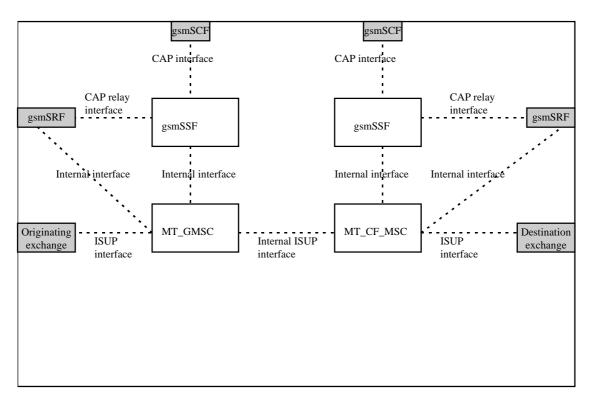
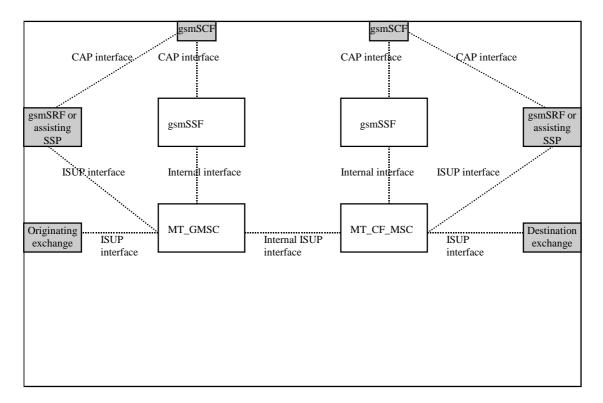
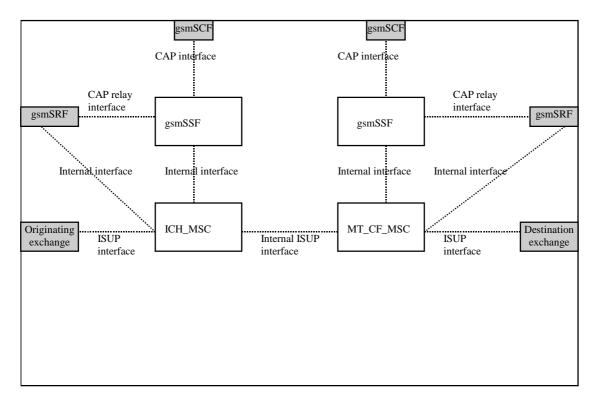


Figure 4.8c: Terminating GMSC case (gsmSSF relay)







NOTE: The ICH_MSC may also be connected via an A interface to the terminating Mobile Station.

Figure 4.8e: Terminating VMSC case (gsmSSF relay)

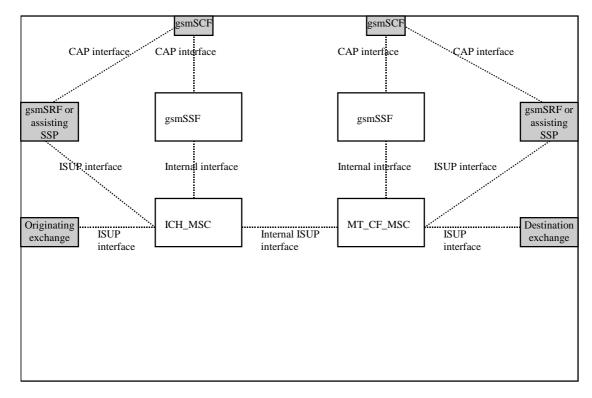




Figure 4.8f: Terminating VMSC case (direct path gsmSCF to gsmSRF or assist with relay)

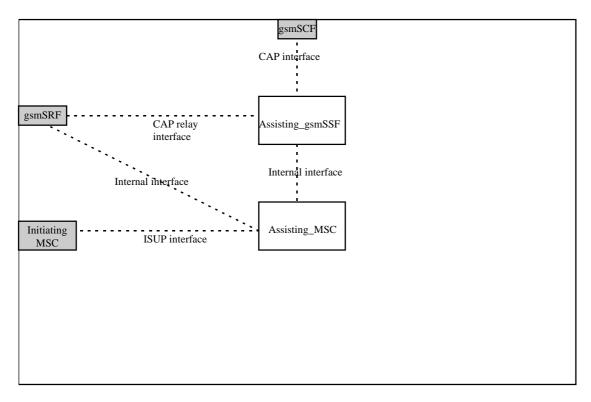


Figure 4.8g: Assisting case

4.5.2 Handling of mobile originated calls

4.5.2.1 Handling of mobile originated calls in the originating MSC

The functional behaviour of the originating VMSC is specified in 3GPP TS 23.018 [3]. The procedures specific to CAMEL are specified in this clause:

- Procedure CAMEL_OCH_MSC_INIT;
- Procedure CAMEL_OCH_MSC_ANSWER;
- Procedure CAMEL_OCH_MSC1;
- Procedure CAMEL_OCH_MSC2;
- Procedure CAMEL_OCH_MSC_DISC1;
- Procedure CAMEL_OCH_MSC_DISC2;
- Procedure CAMEL_OCH_MSC_DISC3;
- Procedure CAMEL_OCH_MSC_DISC4;
- Procedure CAMEL_OCH_ETC;
- Procedure CAMEL_OCH_CTR;
- Procedure CAMEL_Start_TNRy;
- Procedure CAMEL_Stop_TNRy;
- Procedure CAMEL_Store_Destination_Address;
- Procedure CAMEL_Modify_CUG_Info;
- Procedure CAMEL_N_CSI_CHECK_MSC.

NOTE: Procedure CAMEL_OCH_MSC_DISC3 applies to CAMEL Phase 1 only.

The procedure Send_Access_Connect_If_Required is specified in 3GPP TS 23.018 [3].

The following paragraphs give details on the behaviour of the MSC in the procedure CAMEL_OCH_MSC_INIT, CAMEL_OCH_ETC, CAMEL_OCH_ANSWER and CAMEL_Store_Destination_Address.

4.5.2.1.1 Actions of the MSC on receipt of Int_Error

The MSC checks the default Call Handling parameter in the relevant CSI.

If the default call handling is release call, a Release is sent to the MS and an Abort to the VLR. The MSC then releases all call resources and the procedure CAMEL_OCH_MSC_INIT ends.

If the default call handling is continue call, the MSC continues processing without CAMEL support. It sends Send_Info_For_Ougoing_Call to the VLR and waits in state Wait_For_MO_Call_Result.

4.5.2.1.2 Actions of the MSC on receipt of Int_Continue

The MSC continues processing without any modification of call parameters. At DP_Analysed_Information it sends Send_Info_For_Ougoing_Call to the VLR and waits in state Wait_For_MO_Call_Result.

4.5.2.1.3 Actions of the MSC on receipt of Int_Continue_With_Argument

The MSC continues processing with modified call parameters. The MSC shall replace the call parameters by the information received in the Int_Continue_With_Argument message. Call parameters which are not included in the Int_Continue_With_Argument message are unchanged.

Signalling limitations or regulatory requirements may require the Calling Party Category, Generic Number, Original Called Party Number and Redirecting Party ID to be ignored or modified.

4.5.2.1.4 Actions of the MSC on receipt of Int_Connect

The MSC continues processing with modified call parameters. The MSC shall transparently modify the call parameters with the received information. The MSC then sends a PROGRESS message to the MS. Call parameters which are not included in the Int_Connect message are unchanged.

Signalling limitations or regulatory requirements may require the Calling Party Category, Generic Number, Original Called Party Number and Redirecting Party ID to be ignored or modified.

The network signalling system shall indicate that this is an internal network number.

At DP_Collected_Information the MSC sets the O-CSI suppression parameter. If D-CSI and N-CSI are not present, the MSC sends a Send Info For Outgoing Call to the VLR and waits in state Wait_For_MO_Call_Result.

At DP_Analysed_Information it sets the D-CSI suppression parameter, sends a Send Info For Outgoing Call to the VLR and waits in state Wait_For_MO_Call_Result.

4.5.2.1.5 Actions of the MSC on receipt of Int_Release_Call

A Release is sent to the MS, an abort to the VLR and a Release is sent to the destination exchange. The release cause received in the Int_Release_Call is used. The MSC then releases all call resources and the procedure CAMEL_OCH_MSC_INIT ends.

4.5.2.1.6 Action of the MSC in procedure CAMEL_OCH_MSC_ANSWER

If the MSC received a destination address from the GMSC in the ISUP Answer or Connect message, the MSC relays the destination address to the gsmSSF in the Int_DP_O_Answer message.

- NOTE 1: The sending of e-parameters by the gsmSCF after receiving the DP_O_Answer indication may be to late.
- NOTE 2: If the MO call is not subject to Basic OR, then the destination address is generated by the MSC. If the MO call is subject to Basic OR, the MSC will receive a destination address from the GMSC in the ISUP answer or connect message.

4.5.2.1.7 Action of the MSC in procedure CAMEL_OCH_ETC

In procedure CAMEL_OCH_ETC (sheet 2) the MSC will remain in the Wait_For_Assisting_Answer state until it receives an ISUP Answer Message (ANM) or timeout occurs. This is to ensure that a call record is always generated for every successful establishment of a temporary connection to a gsmSRF, especially in the case where the connection is between PLMNs.

NOTE: This means that it may not be possible to access an SRF which does not generate an ISUP Answer Message (ANM).

If a Progress message is sent towards the MS the progress indicator shall indicate "In Band Information".

4.5.2.1.8 Action of the MSC in procedure CAMEL_Store_Destination_Address

The Int_Store_DA message carries the value of the global variable Destination address and the parameters OR and Forwarding received in the procedure call.

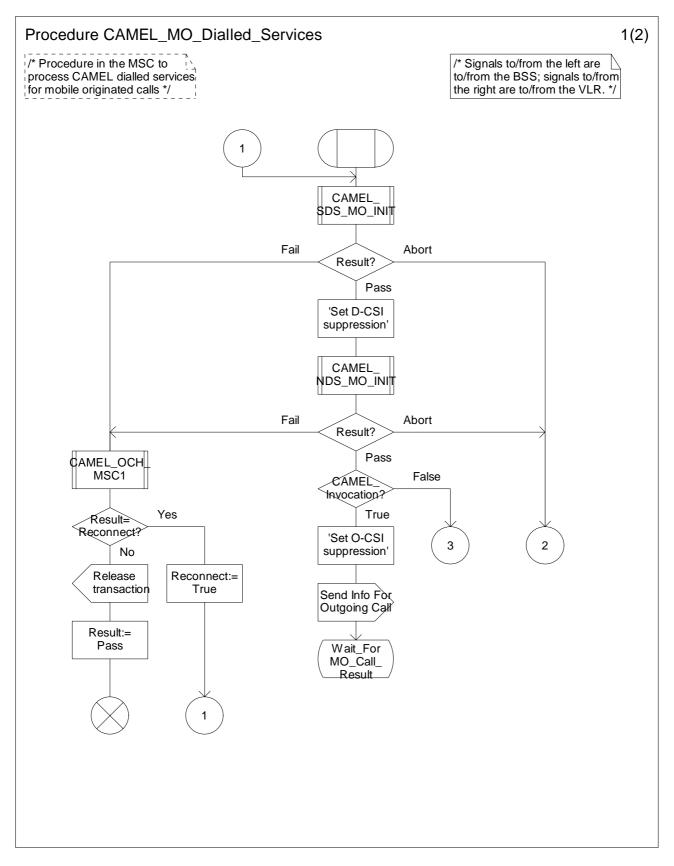


Figure 4.9a: Procedure CAMEL_MO_Dialled_Services (sheet 1)

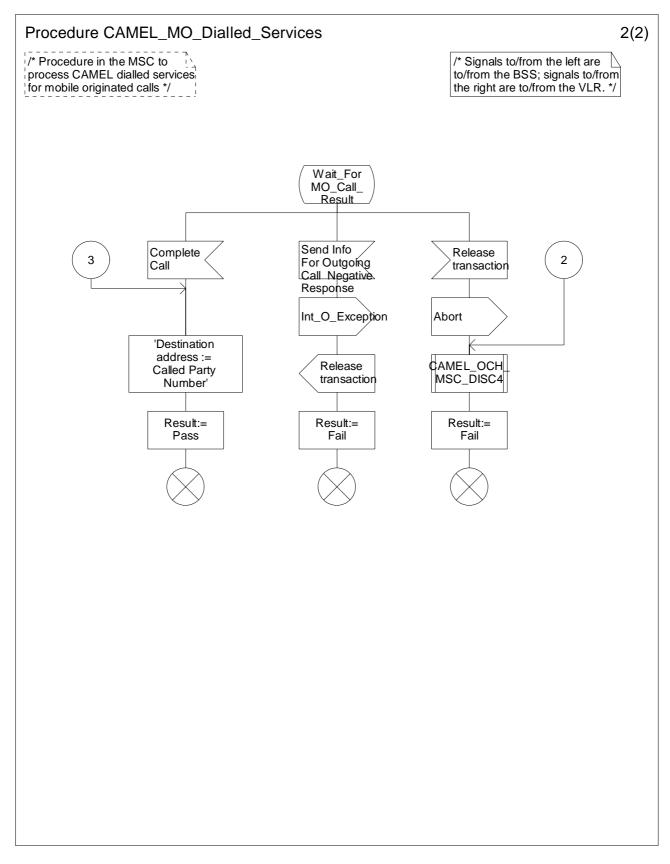


Figure 4.9b: Procedure CAMEL_MO_Dialled_Services (sheet 2)

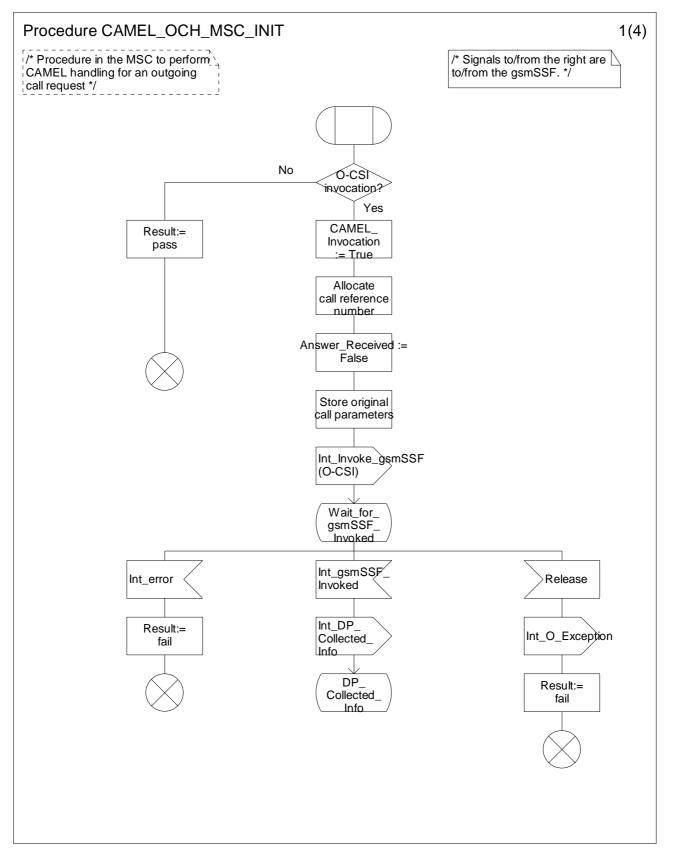


Figure 4.10a: Procedure CAMEL_OCH_MSC_INIT (sheet 1)

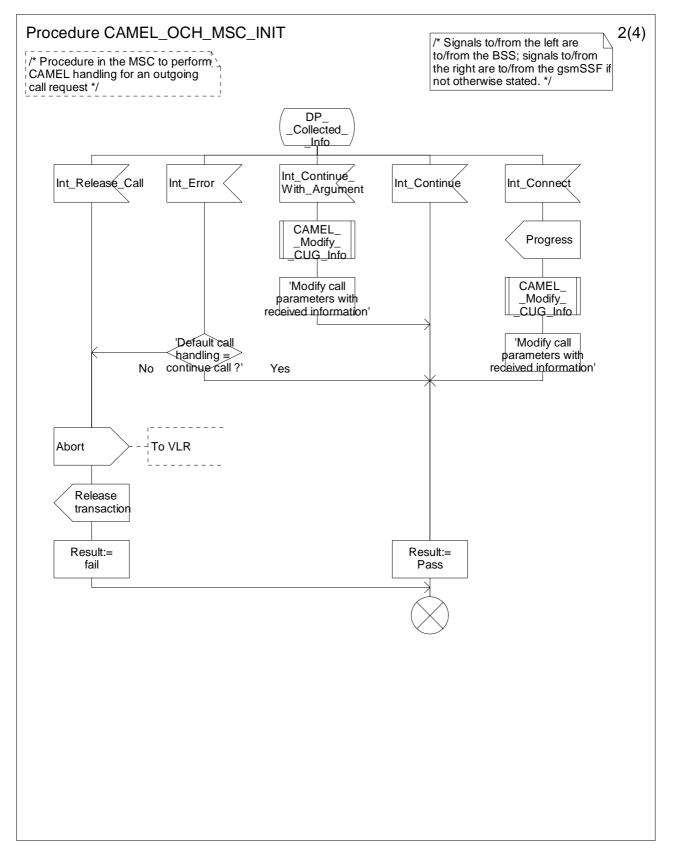


Figure 4.10b: Procedure CAMEL_OCH_MSC_INIT (sheet 2)

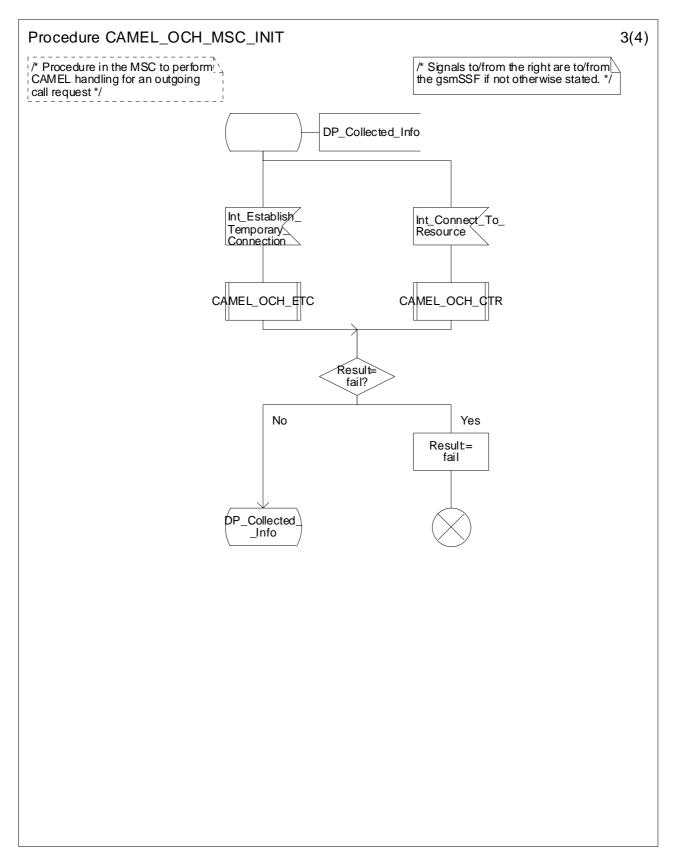


Figure 4.10c: Procedure CAMEL_OCH_MSC_INIT (sheet 3)

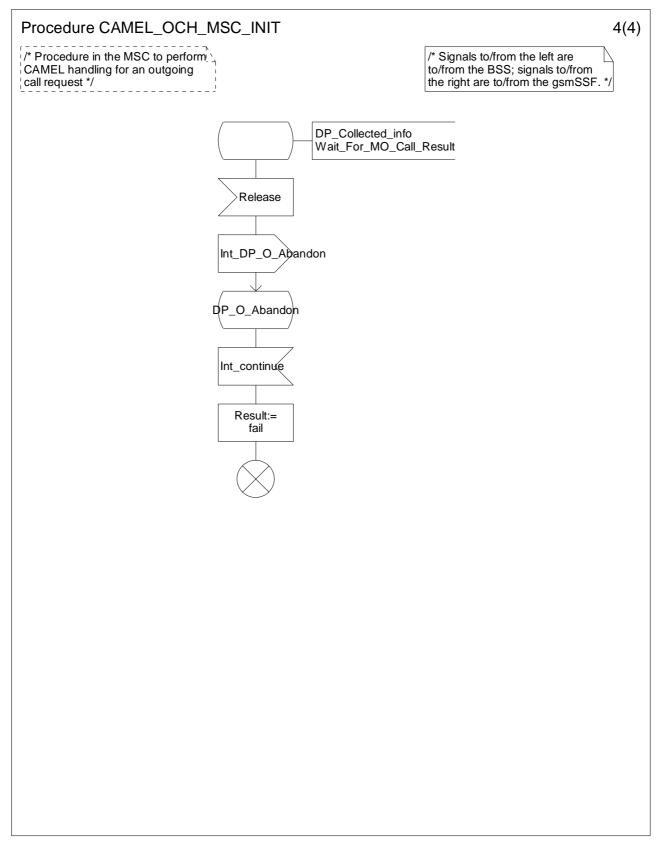


Figure 4.10d: Procedure CAMEL_OCH_MSC_INIT (sheet 4)

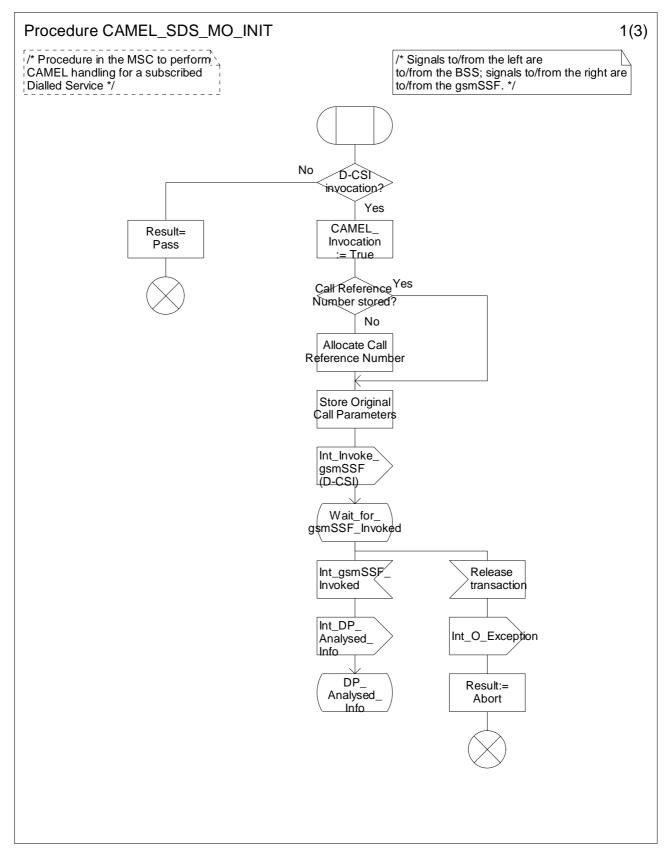


Figure 4.11a: Procedure CAMEL_SDS_MO_Init (sheet 1)

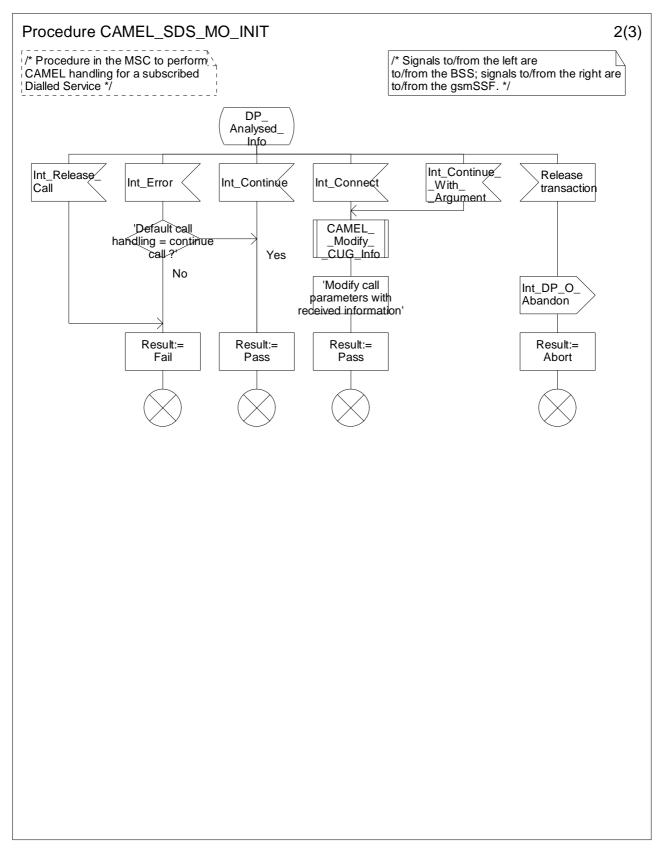


Figure 4.11b: Procedure CAMEL_SDS_MO_INIT (sheet 2)

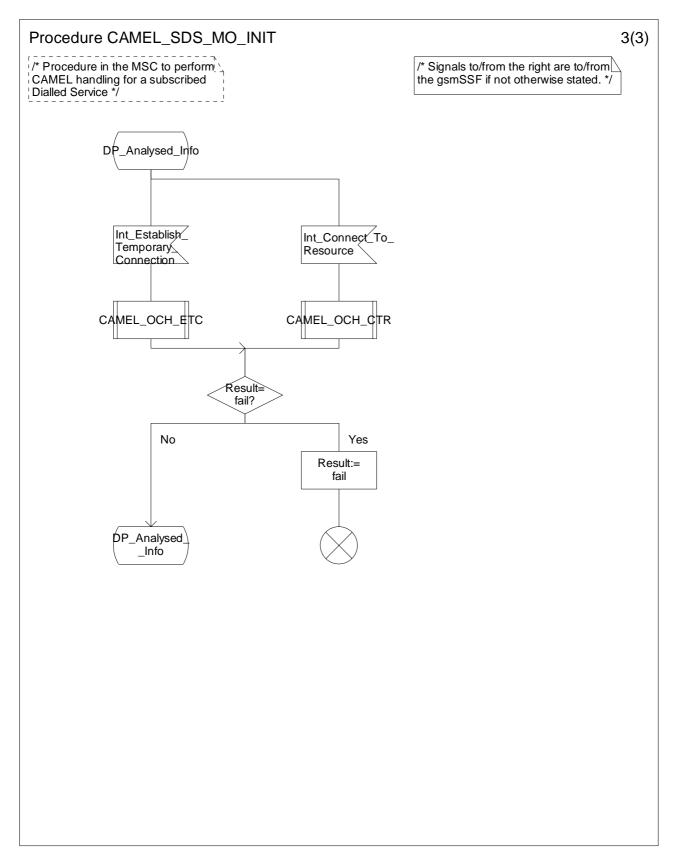


Figure 4.11c: Procedure CAMEL_SDS_MO_INIT (sheet 3)

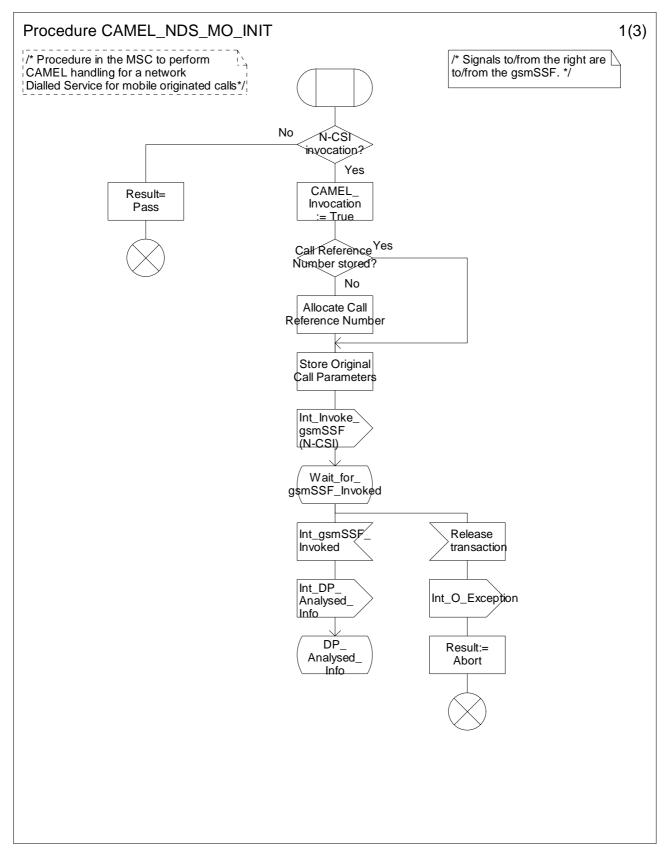


Figure 4.12a: Procedure CAMEL_NDS_MO_INIT (sheet 1)

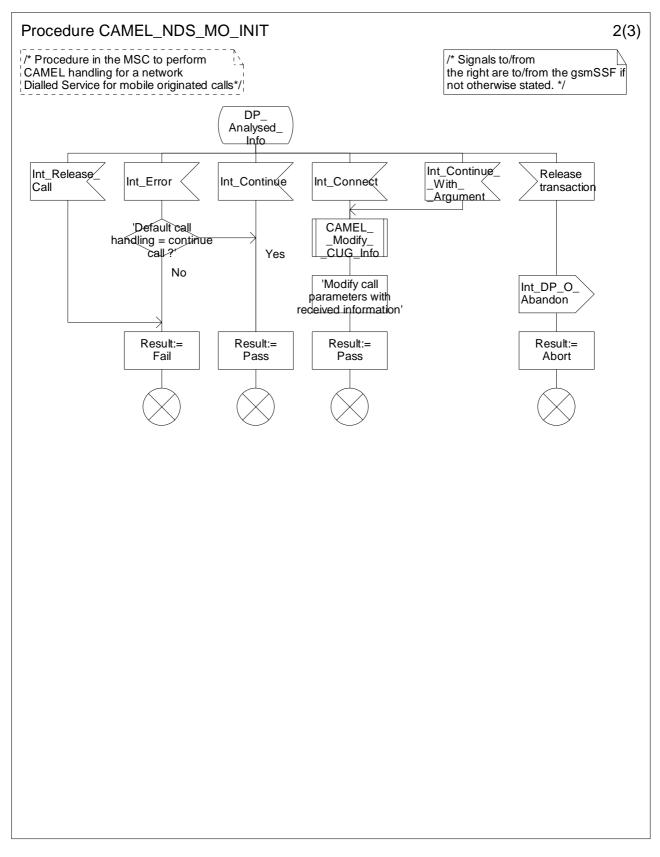


Figure 4.12b: Procedure CAMEL_NDS_MO_INIT (sheet 2)

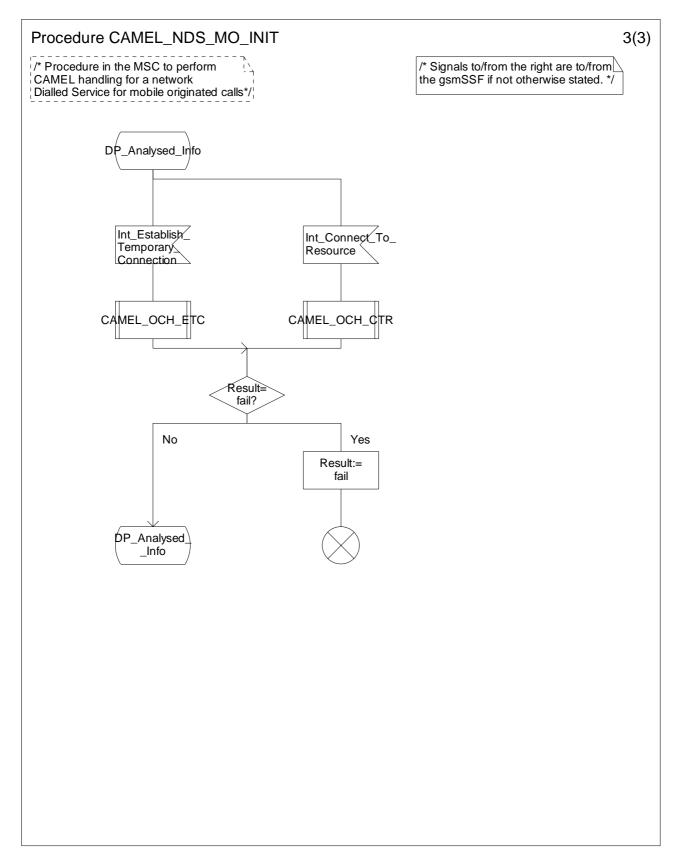


Figure 4.12c: Procedure CAMEL_NDS_MO_INIT (sheet 3)

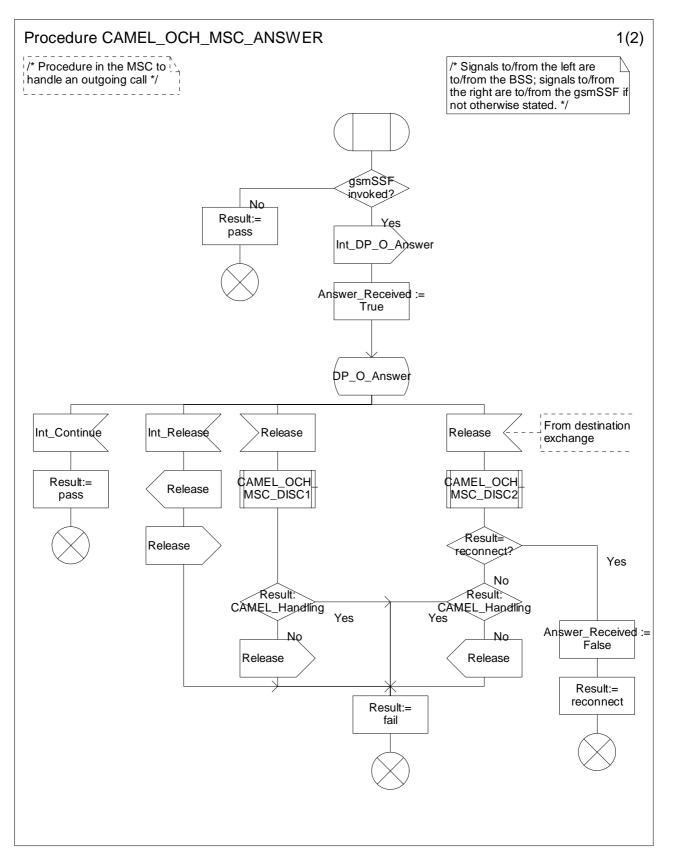


Figure 4.13a: Procedure CAMEL_OCH_MSC_ANSWER (sheet 1)

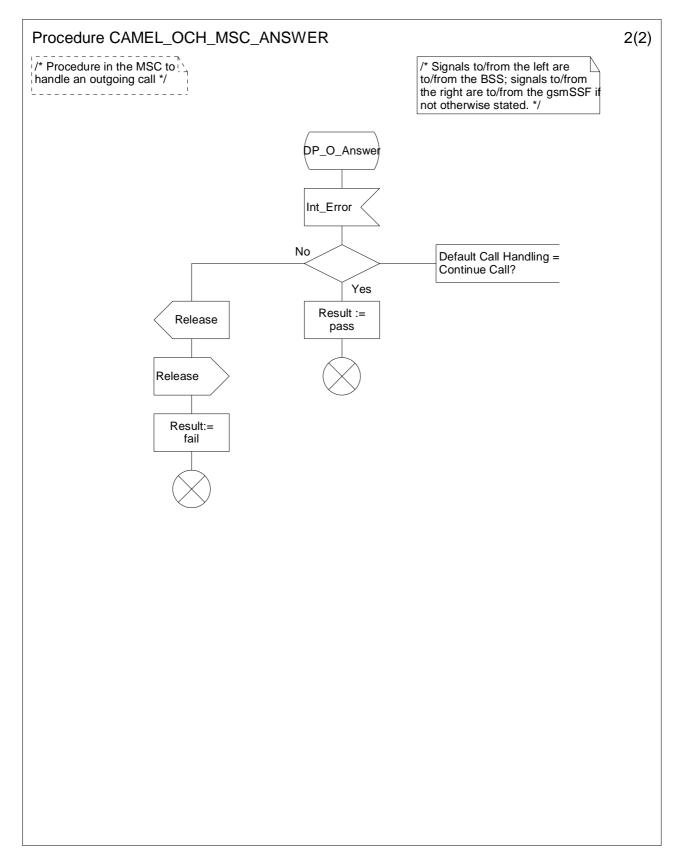


Figure 4.13b: Procedure CAMEL_OCH_ANSWER (sheet 2)

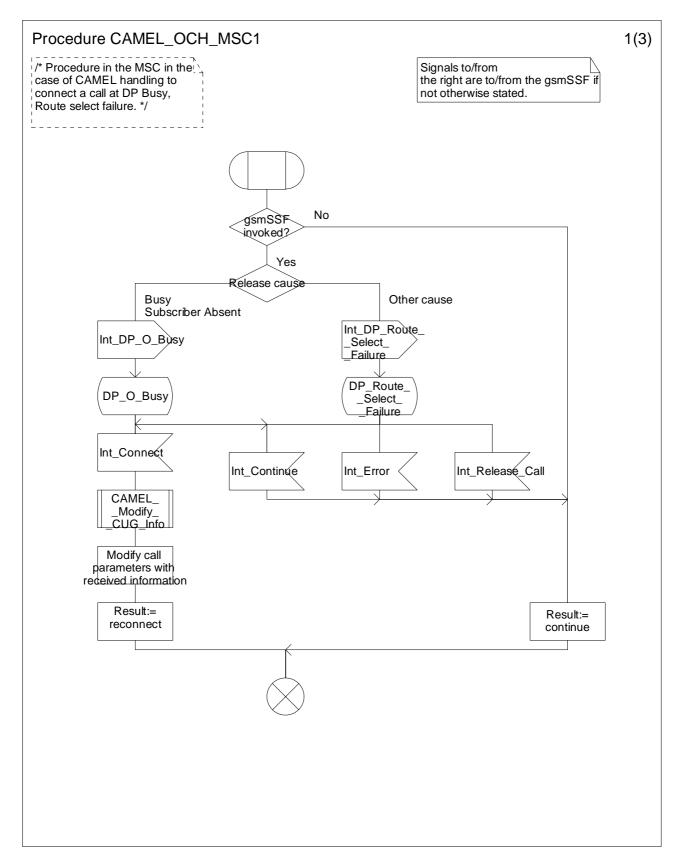


Figure 4.14a: Procedure CAMEL_OCH_MSC1 (sheet 1)

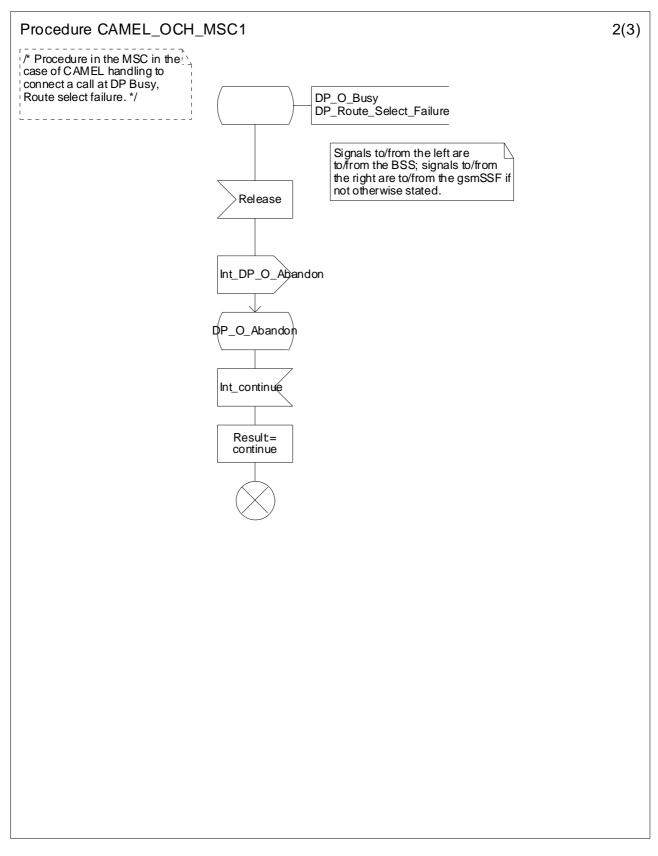


Figure 4.14b: Procedure CAMEL_OCH_MSC1 (sheet 2)

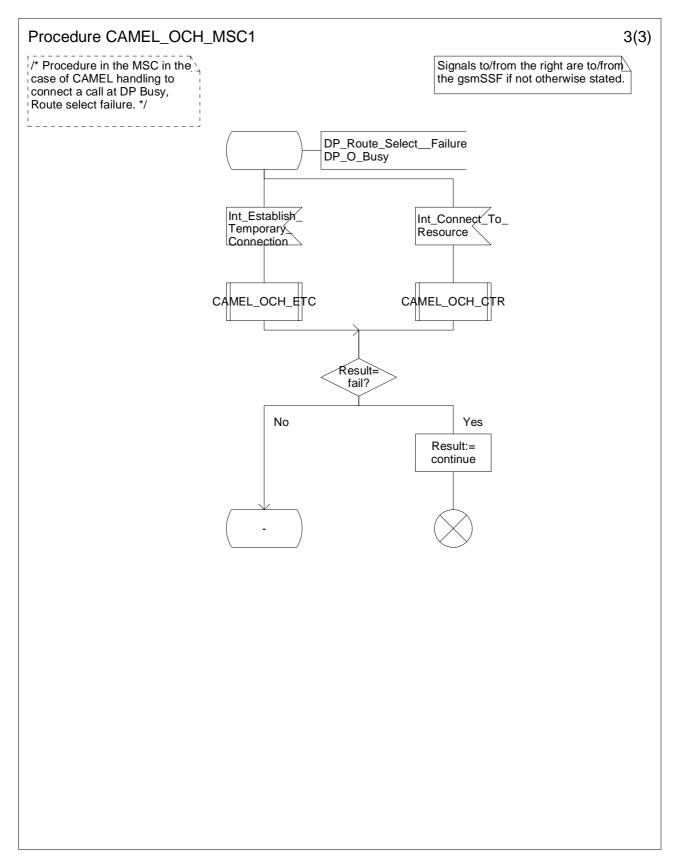


Figure 4.14c: Procedure CAMEL_OCH_MSC1 (sheet 3)

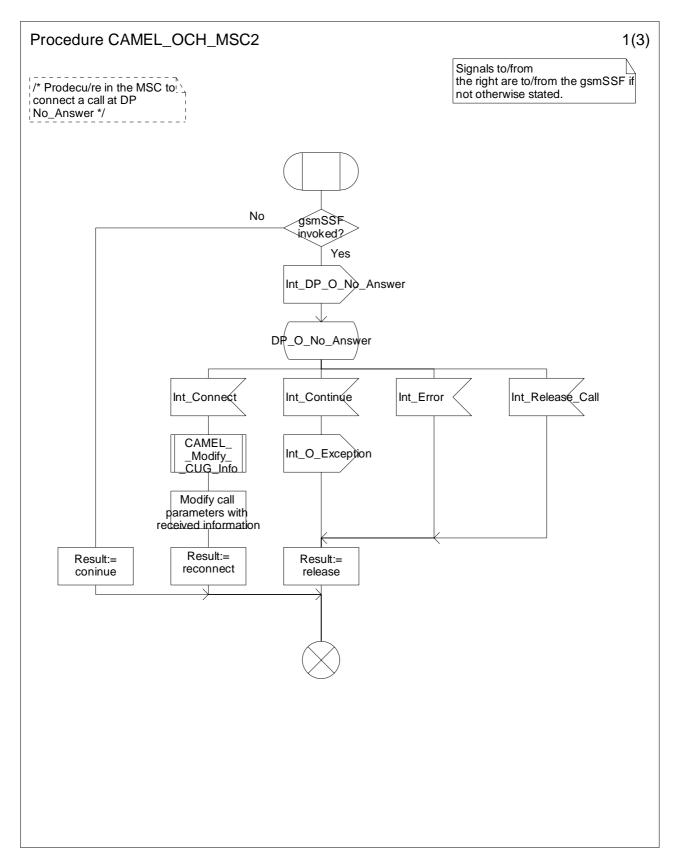


Figure 4.15a: Procedure CAMEL_OCH_MSC2 (sheet 1)

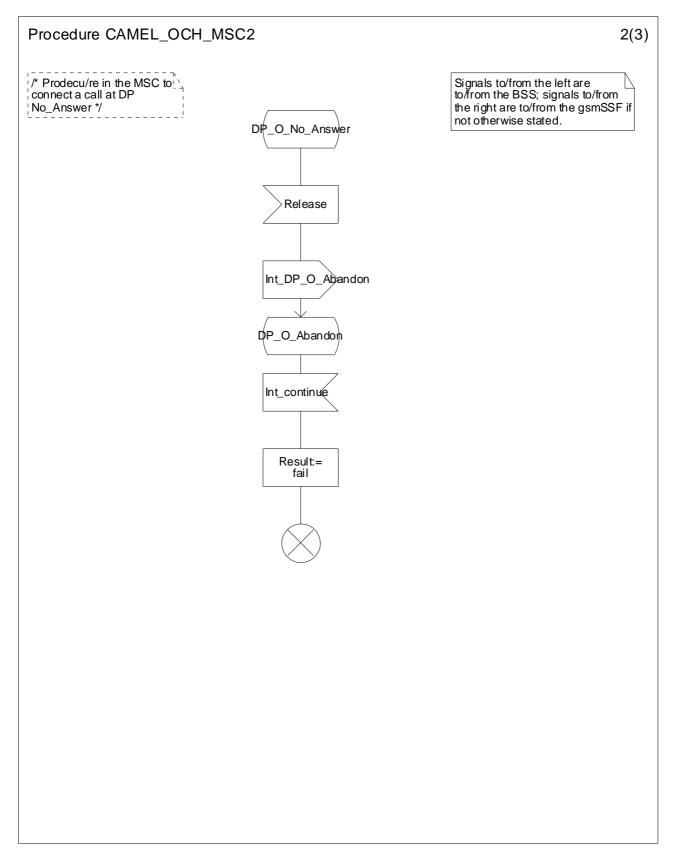


Figure 4.15b: Procedure CAMEL_OCH_MSC2 (sheet 2)

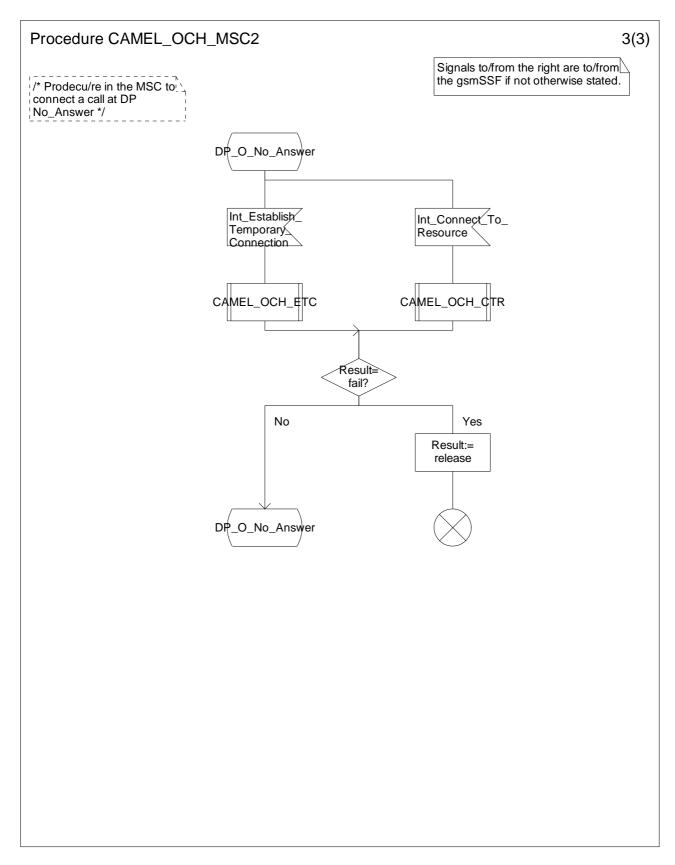


Figure 4.15c: Procedure CAMEL_OCH_MSC2 (sheet 3)

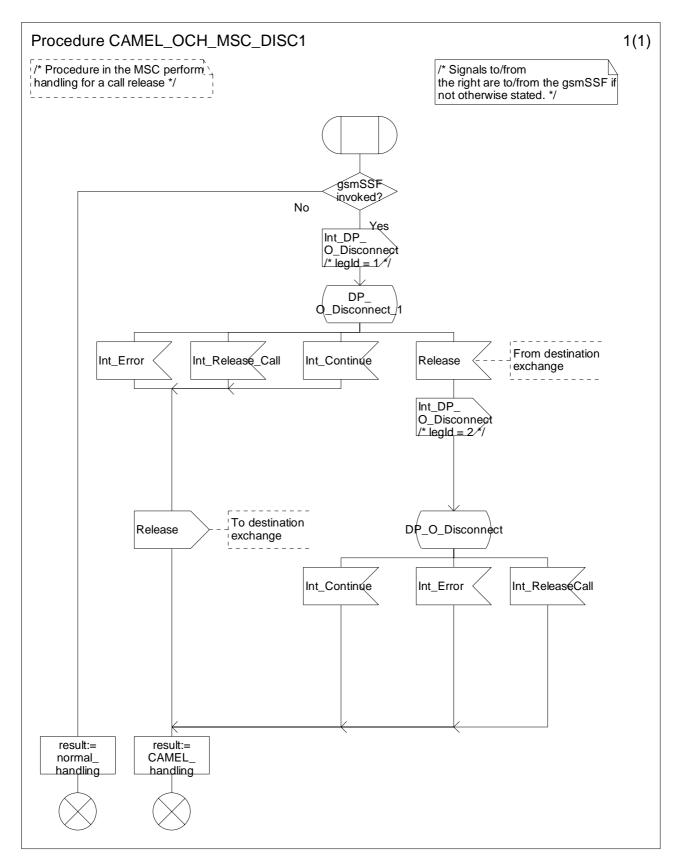


Figure 4.16: Procedure CAMEL_OCH_MSC_DISC1 (sheet 1)

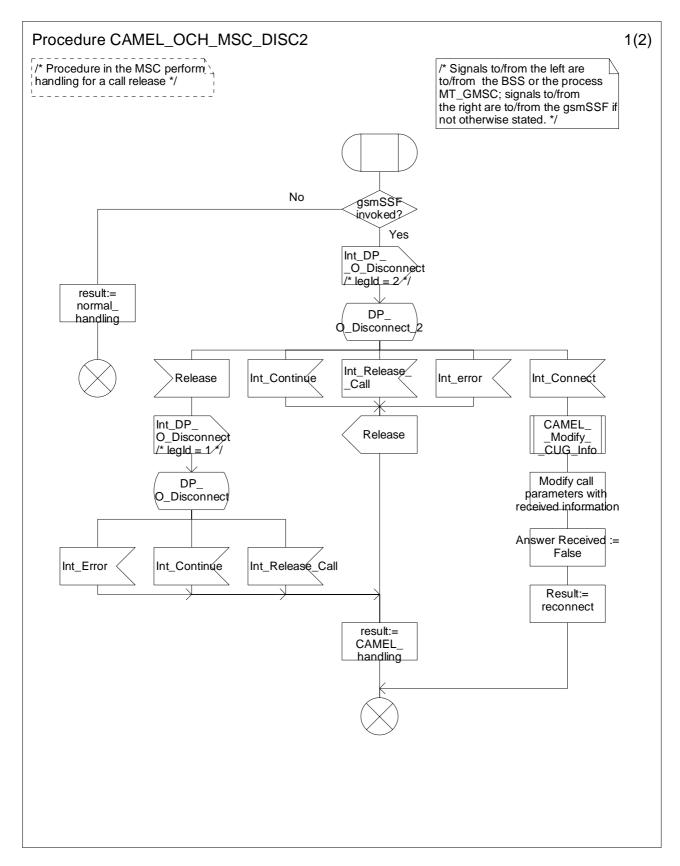


Figure 4.17a: Procedure CAMEL_OCH_MSC_DISC2 (sheet 1)

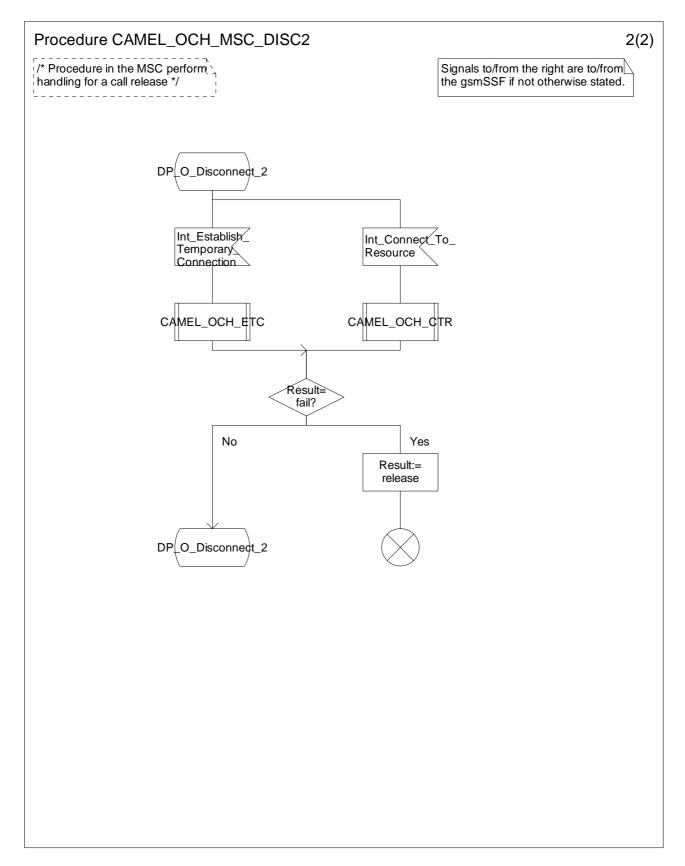


Figure 4.17b: Procedure CAMEL_OCH_MSC_DISC2 (sheet 2)

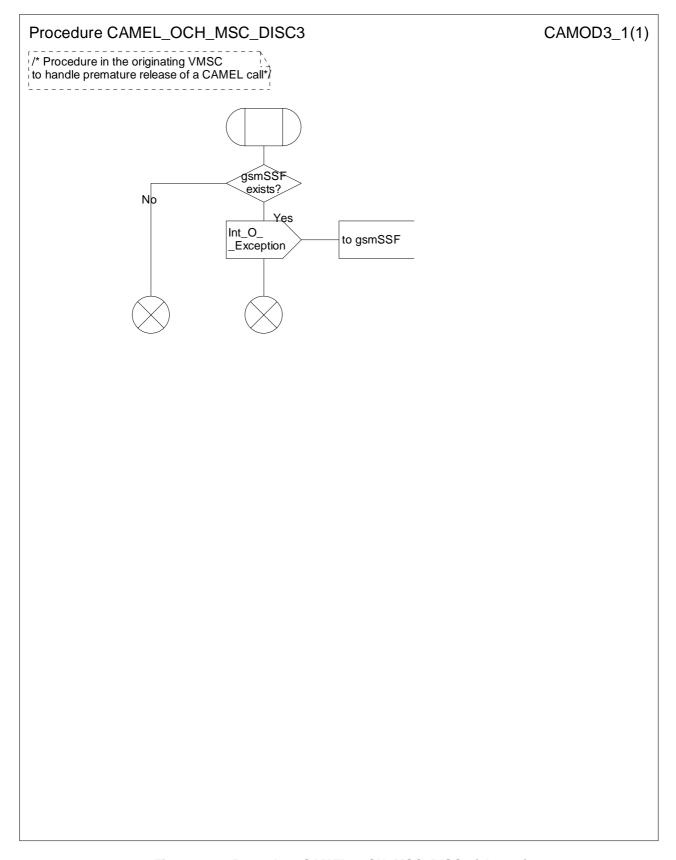


Figure 4.18: Procedure CAMEL_OCH_MSC_DISC3 (sheet 1)

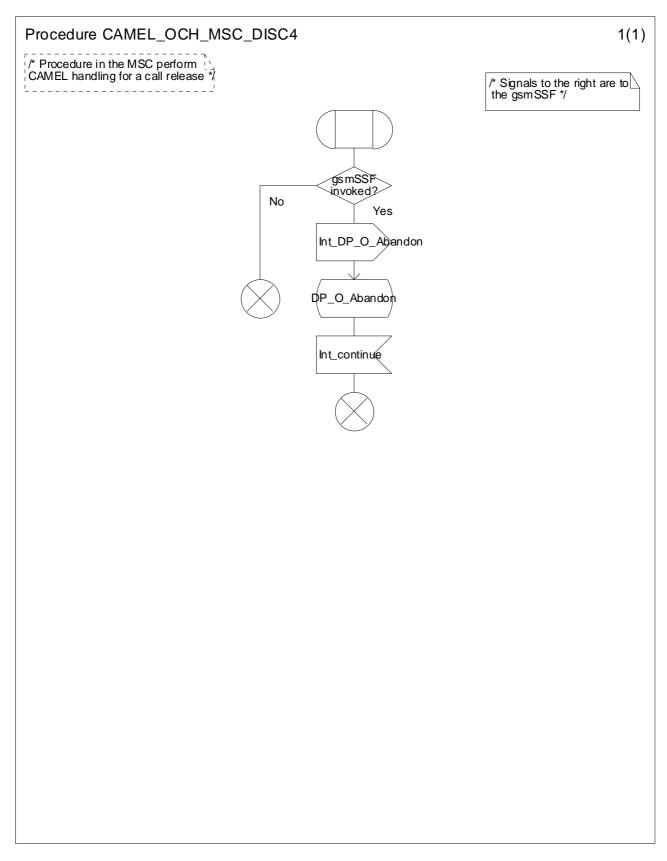


Figure 4.19: Procedure CAMEL_OCH_MSC_DISC4 (sheet 1)

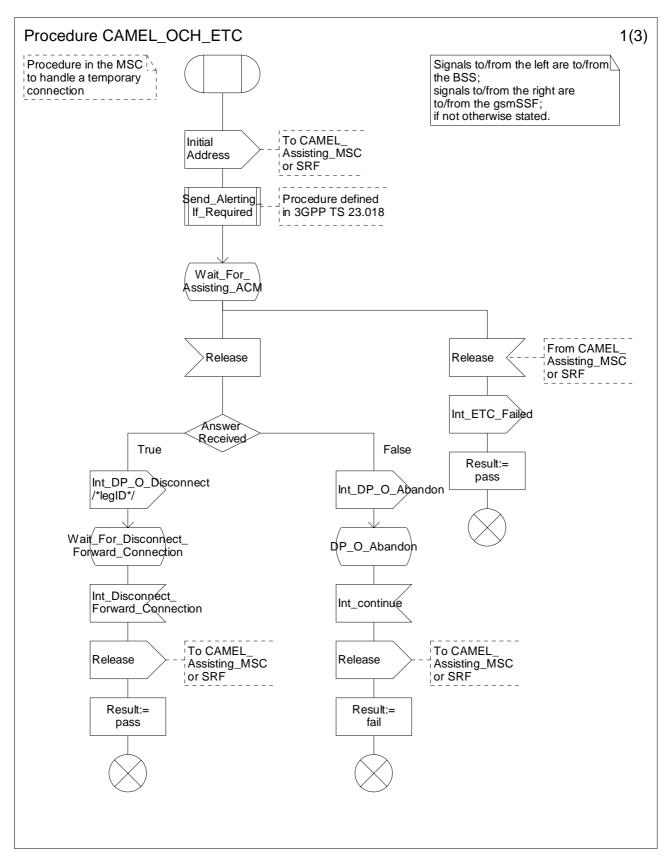


Figure 4.20a: Procedure CAMEL_OCH_ETC (sheet 1)

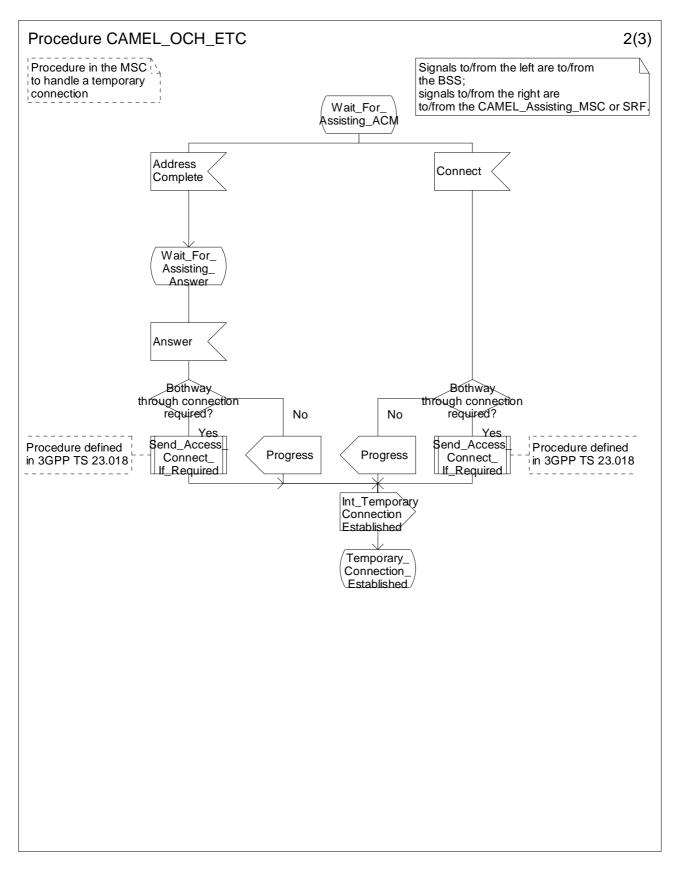


Figure 4.20b: Procedure CAMEL_OCH_ETC (sheet 2)

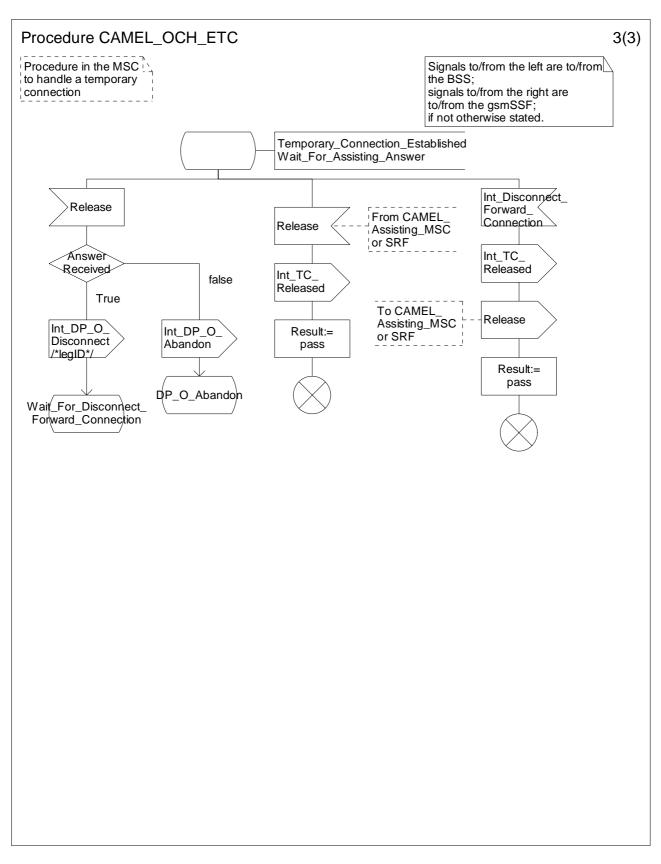


Figure 4.20c: Procedure CAMEL_OCH_ETC (sheet 3)

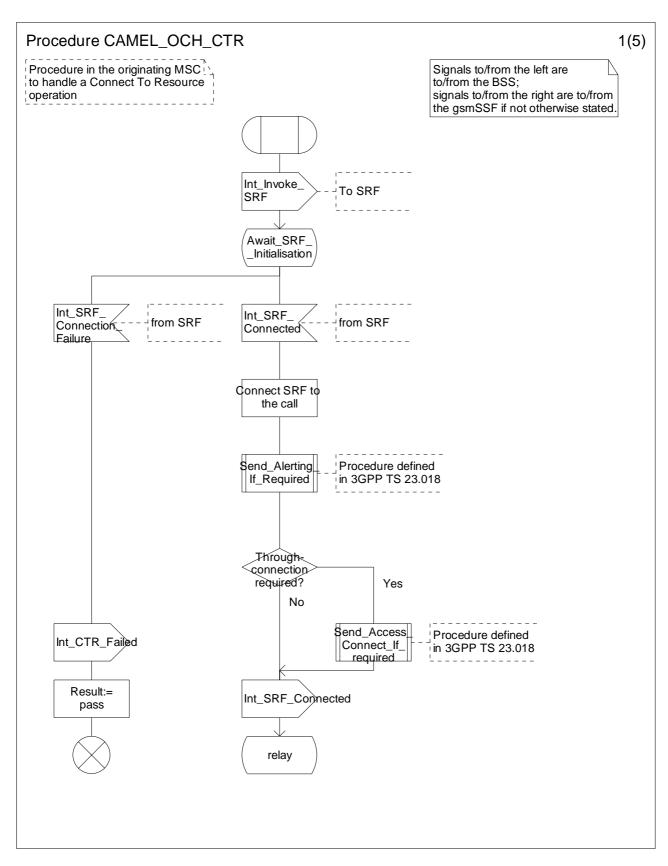


Figure 4.21a: Procedure CAMEL_OCH_CTR (sheet 1)

ETSI

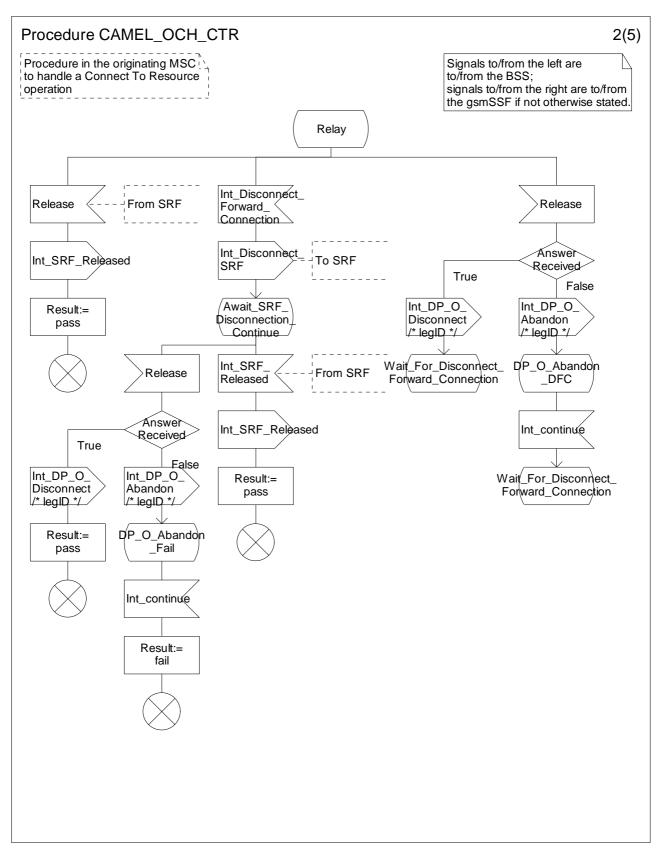


Figure 4.21b: Procedure CAMEL_OCH_CTR (sheet 2)

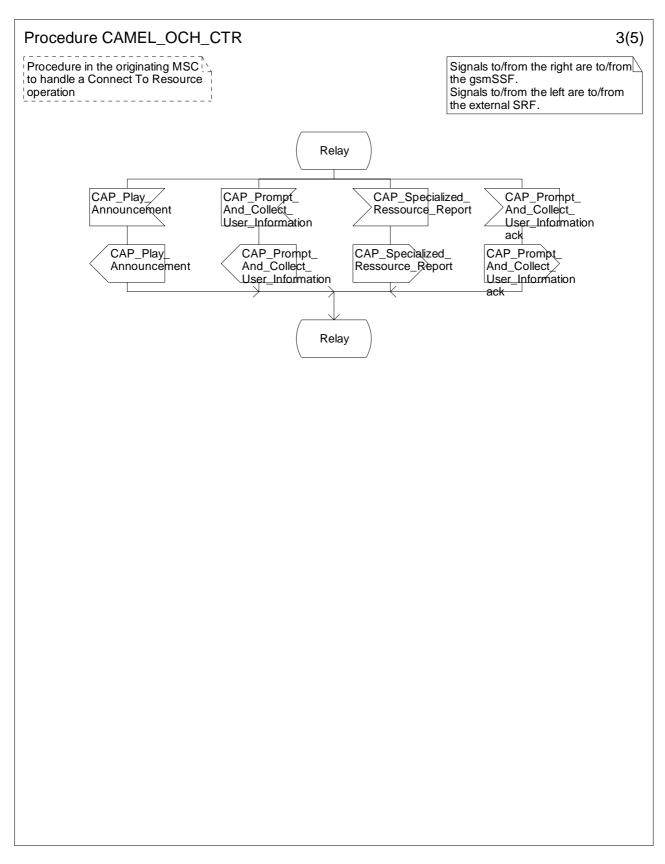


Figure 4.21c: Procedure CAMEL_OCH_CTR (sheet 3)

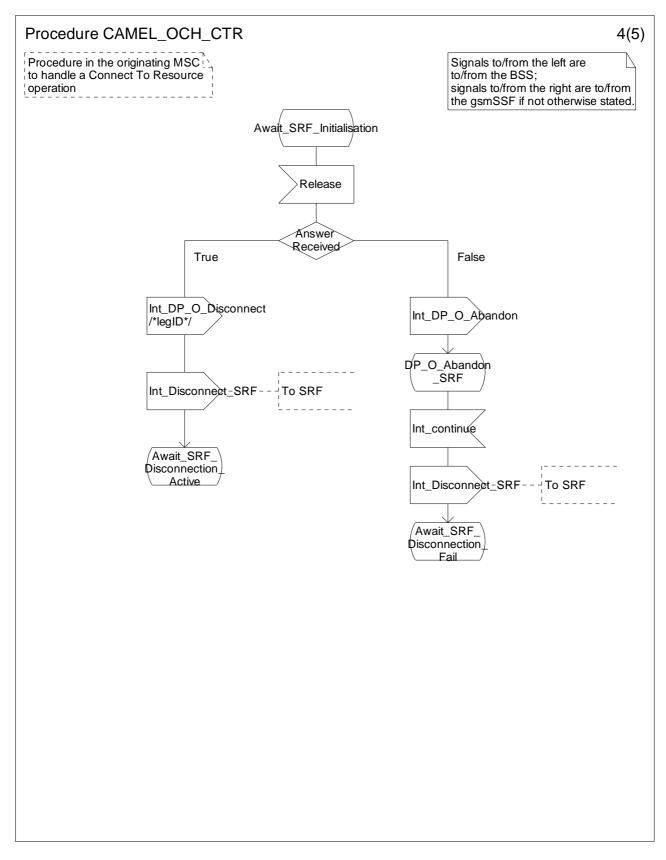


Figure 4.21d: Procedure CAMEL_OCH_CTR (sheet 4)

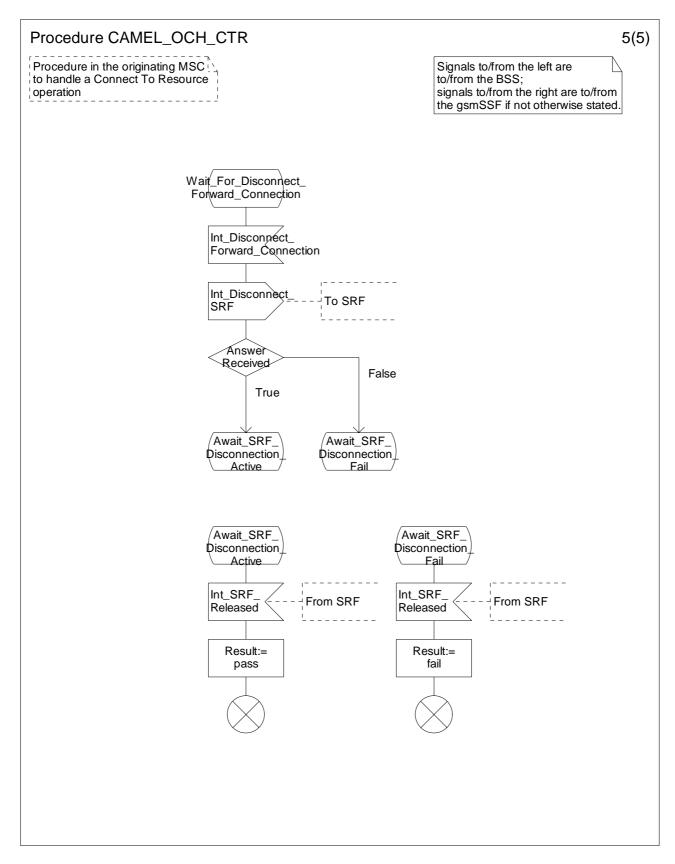


Figure 4.21e: Procedure CAMEL_OCH_CTR (sheet 5)

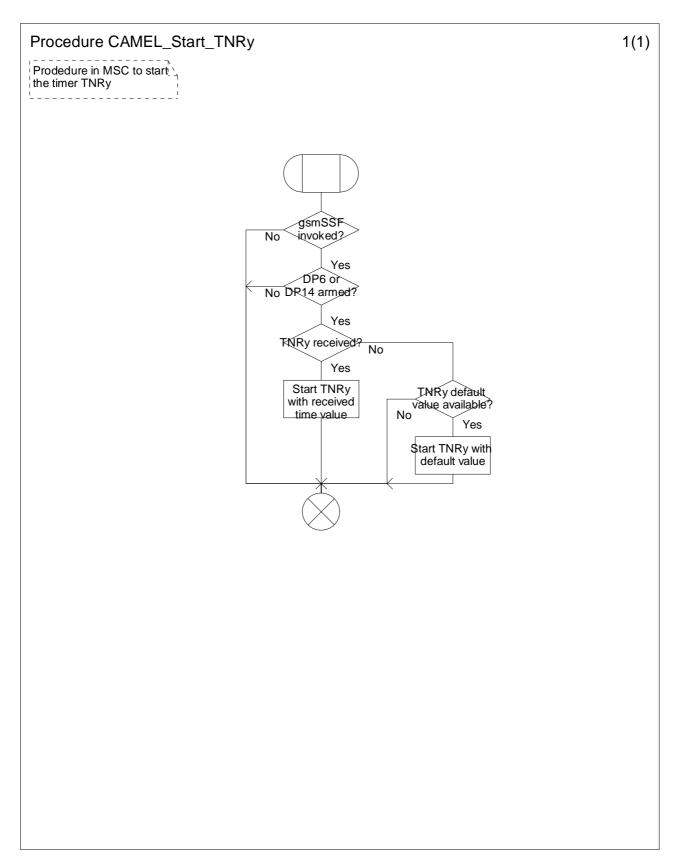


Figure 4.22: Procedure CAMEL_Start_TNRy (sheet 1)

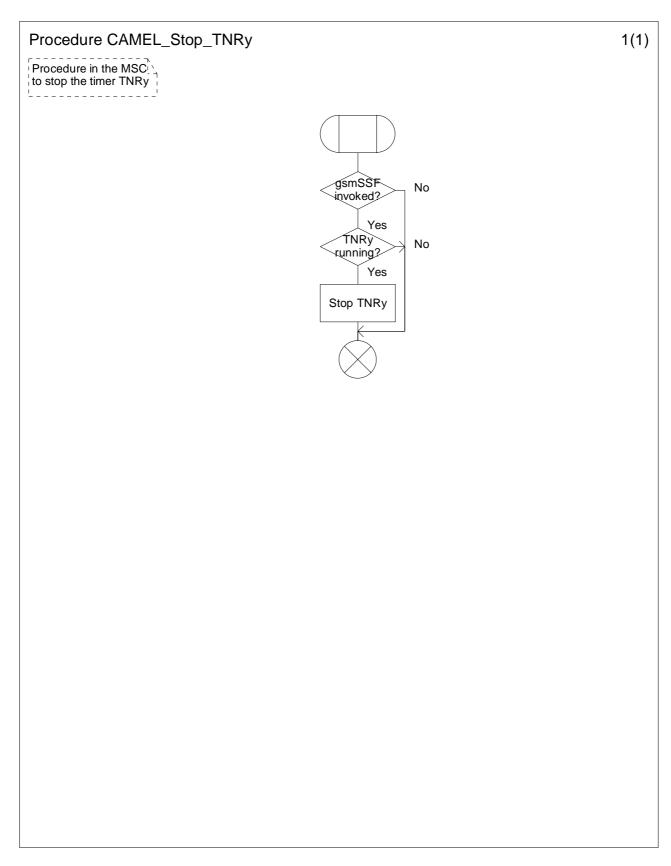


Figure 4.23: Procedure CAMEL_Stop_TNRy (sheet 1)

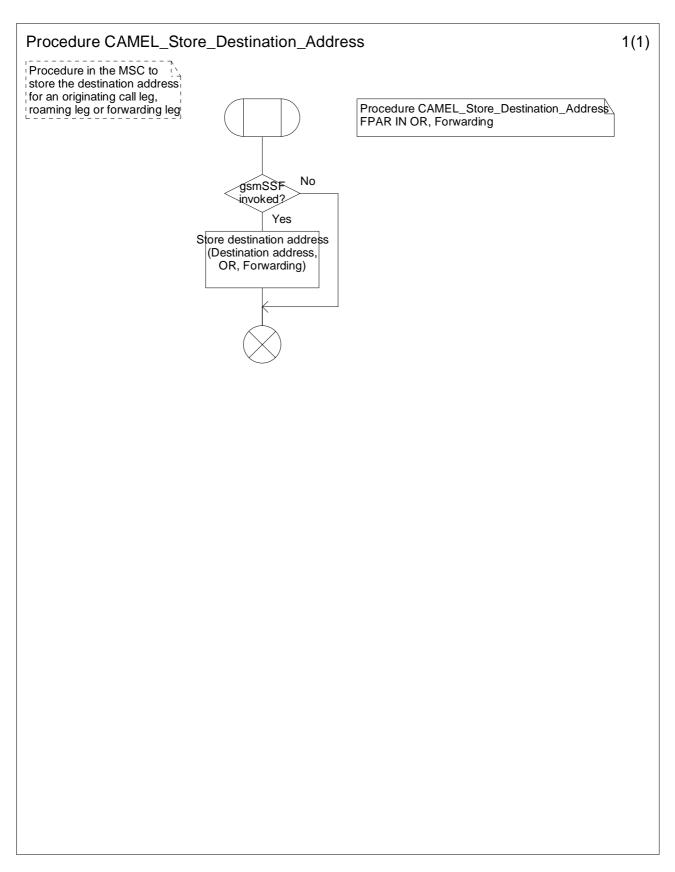


Figure 4.24: Procedure CAMEL_Store_Destination_Address (sheet 1)

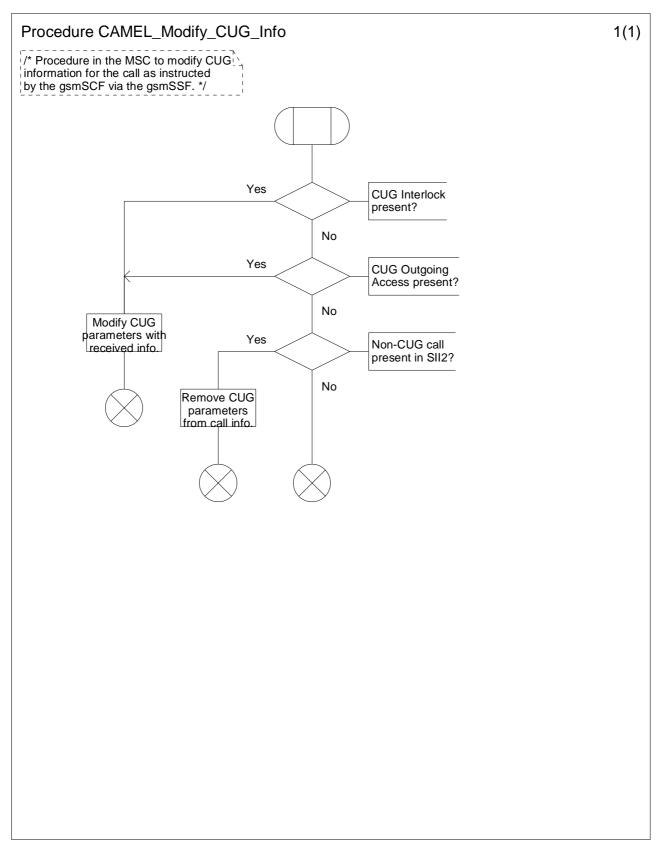


Figure 4.25: Procedure CAMEL_Modify_CUG_Info (sheet 1)

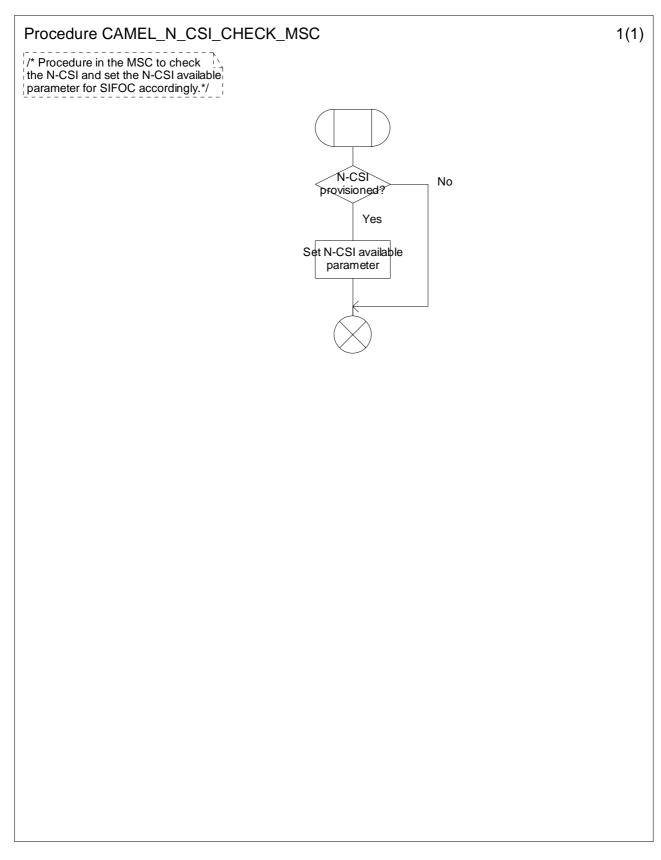


Figure 4.26: Procedure CAMEL_N_CSI_CHECK_MSC (sheet 1)

4.5.2.2 Handling of mobile originating calls in the originating VLR

The functional behaviour of the originating VLR is specified in 3GPP TS 23.018 [3]. The procedure specific to CAMEL are specified in this clause:

- Procedure CAMEL_OCH_VLR.
- Process CAMEL_Reconnected_Call_VLR.

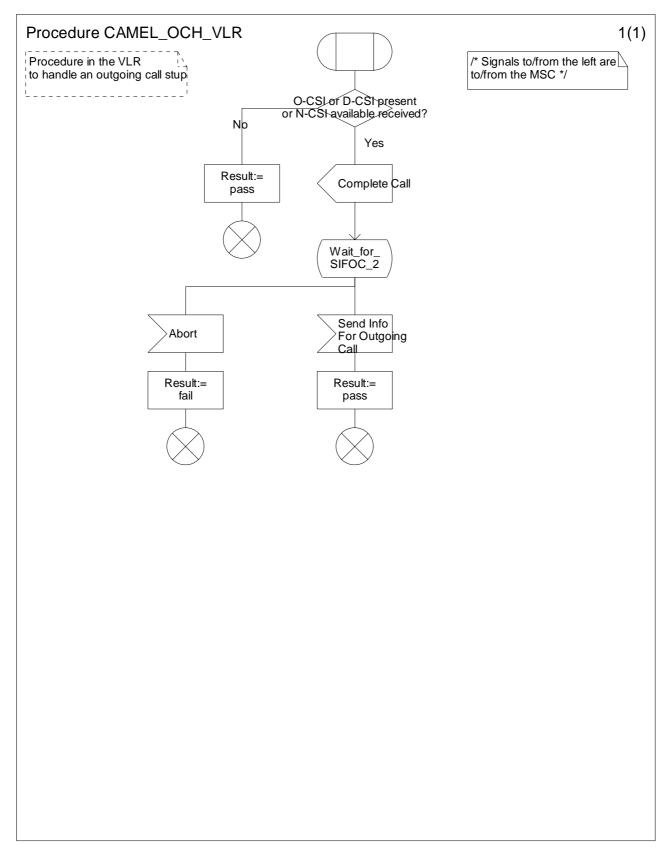


Figure 4.27: Procedure CAMEL_OCH_VLR (sheet 1)

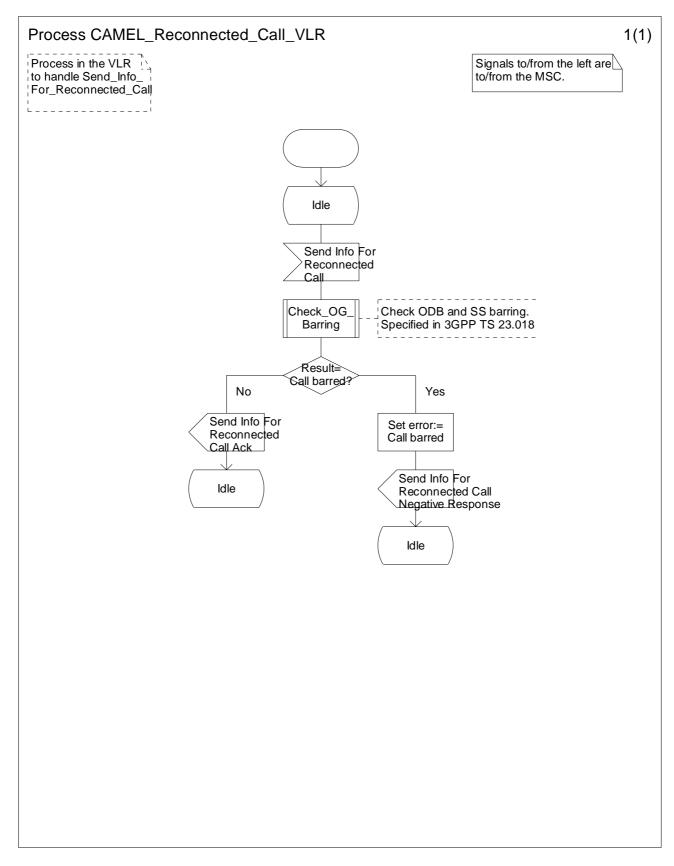


Figure 4.28: Process CAMEL_Reconnected_Call_VLR (sheet 1)

4.5.3 Retrieval of routeing information

4.5.3.1 Retrieval of routeing information in the GMSC

The functional behaviour of the GMSC is specified in 3GPP TS 23.018 [3]. The procedures specific to CAMEL are specified in this clause:

- Procedure CAMEL_Set_ORA_Parameters;
- Procedure CAMEL_MT_GMSC_INIT;
- Procedure CAMEL_MT_GMSC_ANSWER;
- Procedure CAMEL_MT_GMSC_DISC1;
- Procedure CAMEL_MT_GMSC_DISC2;
- Procedure CAMEL_MT_GMSC_DISC3;
- Procedure CAMEL_MT_GMSC_DISC4;
- Procedure CAMEL_MT_GMSC_DISC5;
- Procedure CAMEL_MT_GMSC_DISC6;
- Procedure CAMEL_MT_CTR;
- Procedure CAMEL_MT_ETC;
- Procedure CAMEL_Start_TNRy;
- Procedure CAMEL_Stop_TNRy;
- Procedure CAMEL_MT_GMSC_Notify_CF.
- NOTE: Procedure CAMEL_MT_GMSC_DISC3 applies to CAMEL Phase 1 only.

The procedure Send_ACM_If_Required is specified in 3GPP TS 23.018 [3].

The following paragraphs give details on the behaviour of the GMSC in the procedure CAMEL_MT_GMSC_INIT.

4.5.3.1.1 Action of the GMSC on receipt of Int_Release_Call

An ISUP_Release is sent to the originating exchange and resources are released.

4.5.3.1.2 Action of the GMSC on receipt of Int_Error

The GMSC checks in T-CSI the default Call Handling parameter.

If the default call handling is release call, an ISUP_Release is sent to the originating exchange. The MSC then releases all call resources and the procedure CAMEL_MT_GMSC_INIT returns result=fail.

If the default call handling is continue call, the MSC continue call handling without CAMEL support.

4.5.3.1.3 Action of the GMSC on receipt of Int_Continue

If a FTN has been stored the information received from HLR is used to overwrite corresponding call parameters. Note that the MSISDN is replaced by the FTN as the Called party number. The redirection counter is incremented.

If no FTN has been stored, a Send Routeing Info message including a T-CSI suppression parameter is sent to the HLR. The Send Routing Info includes an indication which CAMEL Phases are supported by the GMSC/gsmSSF.

4.5.3.1.4 Action of the GMSC on receipt of Int_Continue_With_Argument

If an FTN has been stored, the information received from HLR is used to overwrite corresponding call parameters. The MSISDN is replaced by the FTN as the Called party number. The redirection counter is incremented.

If no FTN has been stored, a Send Routeing Info message including a T-CSI suppression parameter is sent to the HLR. The Send Routing Info includes an indication which CAMEL phases are supported by the GMSC/gsmSSF.

The MSC shall replace the call parameters by the information received in the Int_Continue_With_Argument message. Call parameters which are not included in the Int_Continue_With_Argument message are unchanged.

Signalling limitations or regulatory requirements may require the Calling Party Category, Generic Number, Original Called Party Number and Redirecting Party ID to be ignored or modified.

4.5.3.1.5 Action of the GMSC on receipt of Int_Connect

If the Destination Number received from the gsmSCF (via the gsmSSF) is the same as the ISUP Called party number, i.e. the MSISDN, the following parameters, if received, are used to overwrite the corresponding ISUP parameters (for mapping see 3GPP TS 29.078 [5]): Calling Party Category and Generic Number. If received, the Announcement Suppression Indicator is stored. The further processing is described in clause 4.5.3.1.3 with the addition that the Announcement Suppression indicator, if stored, is sent to the HLR in the Send_Routeing_Info message.

If:

- the Destination Number received from the gsmSCF (via the gsmSSF) is not the same as the stored ISUP Called party number, i.e. the MSISDN; and
- a CUG active indication was received from the HLR; and
- CUG information was received in the ISUP_IAM for the incoming call;

then an exception event is reported to the process gsmSSF, an ISUP_Release is sent to the originating exchange and all resources are released.

Otherwise the following parameters, if received, are used to overwrite the corresponding ISUP parameters (for mapping see 3GPP TS 29.078 [5]): Destination Number, Calling Party Category, Generic Number, Original Called Party ID, Redirecting Party ID and Redirection Information. Call parameters that are not included in the Int_Connect message are unchanged.

As a network operator option loop prevention mechanisms may cause the redirection information to be ignored or modified (e.g., if the Redirection counter has been decreased).

Signalling limitations or regulatory requirements may require the Calling Party Category, Generic Number, Original Called Party Number and Redirecting Party ID to be ignored or modified.

The network signalling system shall indicate that this is an internal network number.

4.5.3.1.6 Action of the GMSC on receipt of Send_Routeing_Info Negative Response (at state Wait_For_Routeing_Info_2)

An exception event is reported to the process gsmSSF. If the Announcement Suppression indicator has been received from the gsmSCF (via the gsmSSF) any announcements or tones shall be suppressed.

4.5.3.1.7 Action of the GMSC on receipt of Send_Routeing_Info ack with MSRN (at state Wait_For_Routeing_Info_2)

An ISUP_IAM with the MSRN as Called party number is constructed.

4.5.3.1.8 Action of the GMSC on receipt of Send_Routeing_Info ack with FTN (at state Wait_For_Routeing_Info_2)

The information received from HLR is used to overwrite corresponding call parameters (for details see 3GPP TS 23.018 [3]). The redirection counter is incremented.

4.5.3.1.9 Action of the GMSC on receipt of Send_Routeing_Info ack with O-CSI and/or D-CSI and FTN (at state Wait_For_Routeing_Info_2)

The information received from the HLR is used to overwrite corresponding call parameters. The redirection counter is incremented. The Called Party Number is set to FTN. The O-CSI and/or D-CSI is stored.

4.5.3.1.10 Action of the GMSC in procedure CAMEL_MT_ETC

In procedure CAMEL_MT_ETC (sheet 2) the GMSC will remain in the Wait_For_Assiting_Answer state until it receives an ISUP Answer Message (ANM) or timeout occurs. This is to ensure that a call record is always generated for every successful establishment of a temporary connection to a gsmSRF, especially in the case where the connection is between PLMNs.

NOTE: This means that it may not be possible to access an SRF which does not generate an ISUP Answer Message (ANM).

If a Progress message is sent towards the MS the progress indicator shall indicate "In Band Information".

4.5.3.1.11 Action of the GMSC in procedure CAMEL_MT_GMSC_Notify_CF

The Forwarding reason is taken from the Send Routeing Info ack (for early call forwarding) or the Resume Call Handling (for Optimal Routeing of Late Call Forwarding).

The Int_DP_T_No_Answer and Int_DP_T_Busy messages include a parameter to indicate that the call has encountered conditional call forwarding. The gsmSSF will transfer this parameter to the CAP_Event_Report_BCSM message which it sends to the gsmSCF.

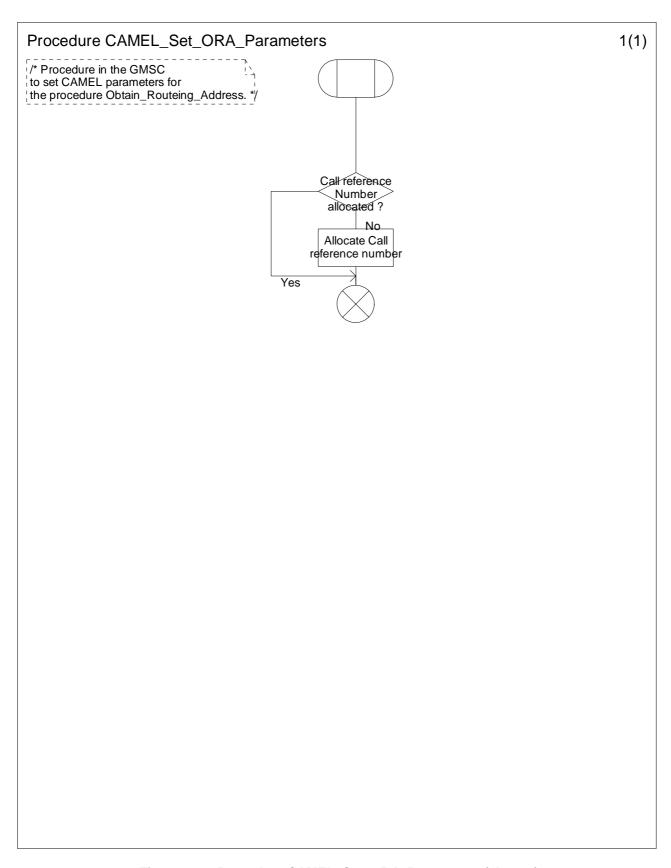


Figure 4.29: Procedure CAMEL_Set_ORA_Parameters (sheet 1)

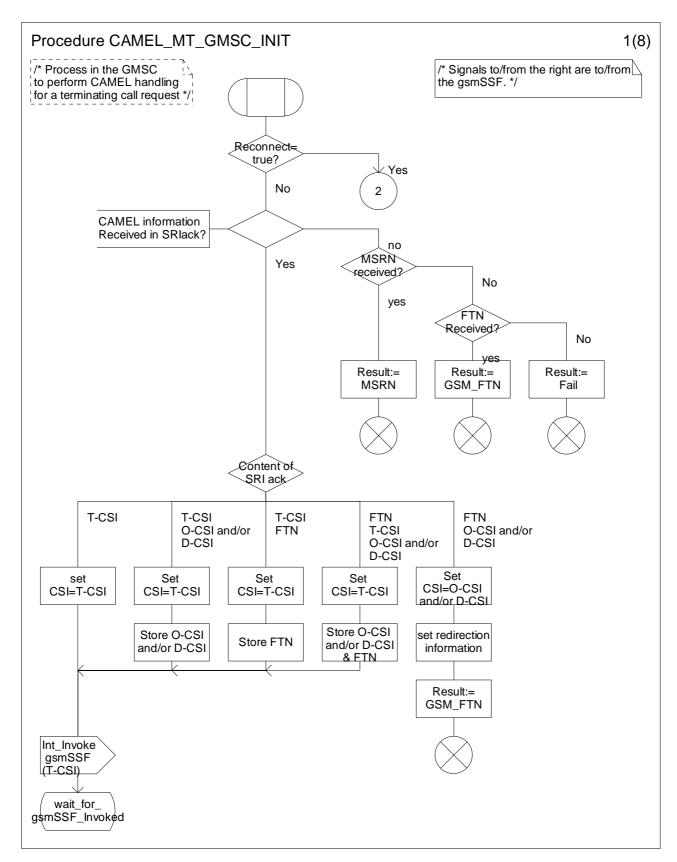


Figure 4.30a: Procedure CAMEL_MT_GMSC_INIT (sheet 1)




Figure 4.30b: Procedure CAMEL_MT_GMSC_INIT (sheet 2)

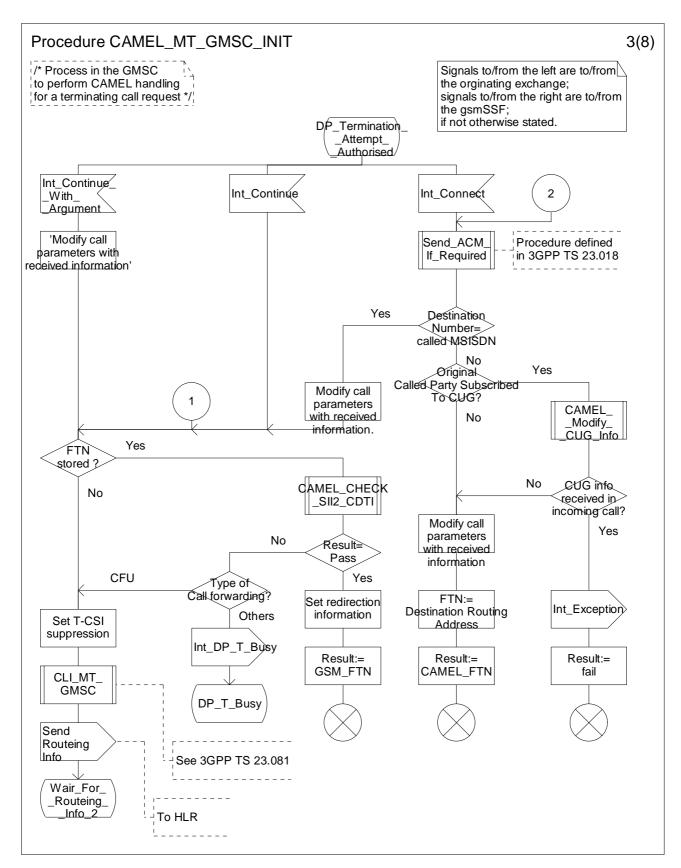


Figure 4.30c: Procedure CAMEL_MT_GMSC_INIT (sheet 3)

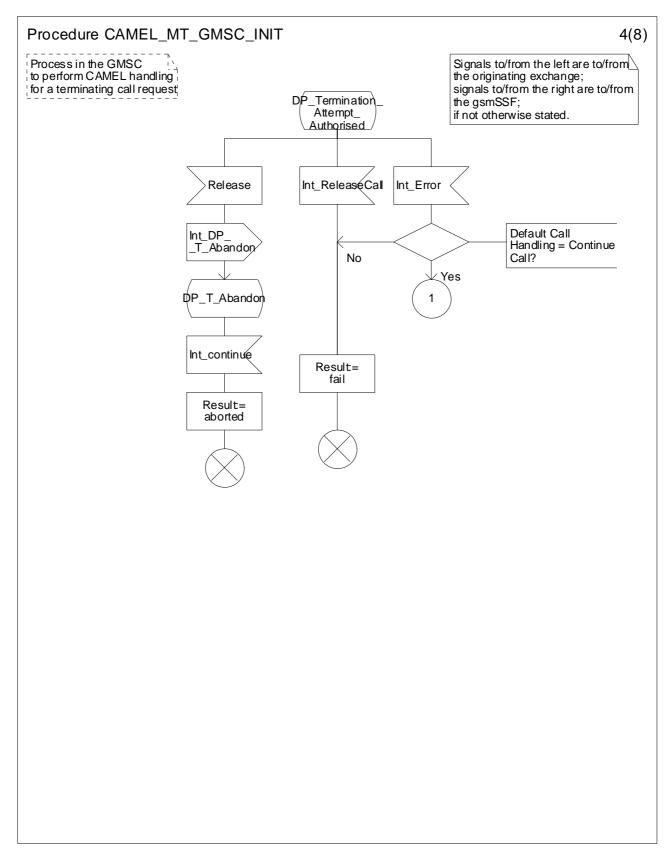


Figure 4.30d: Procedure CAMEL_MT_GMSC_INIT (sheet 4)

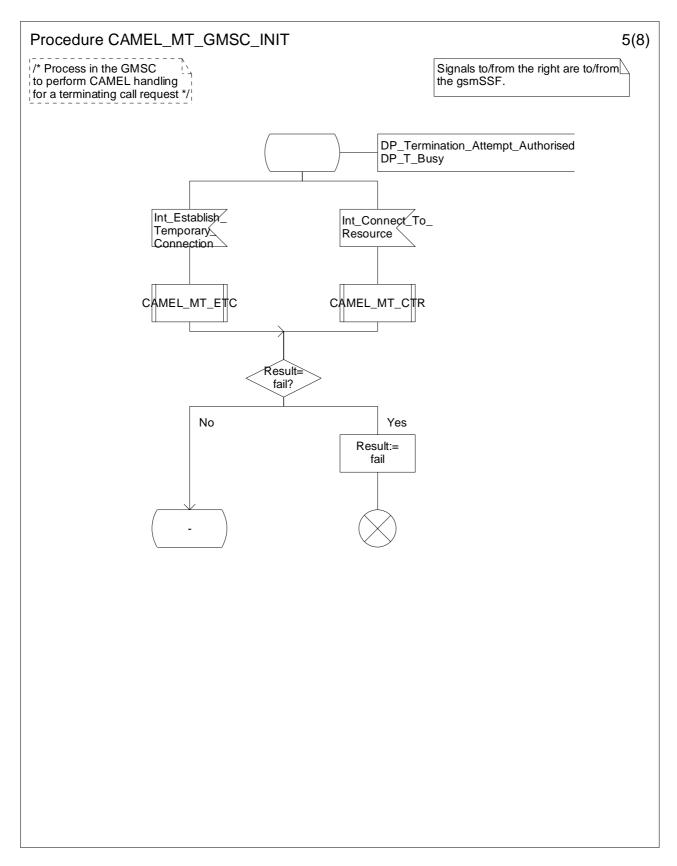


Figure 4.30e: Procedure CAMEL_MT_GMSC_INIT (sheet 5)

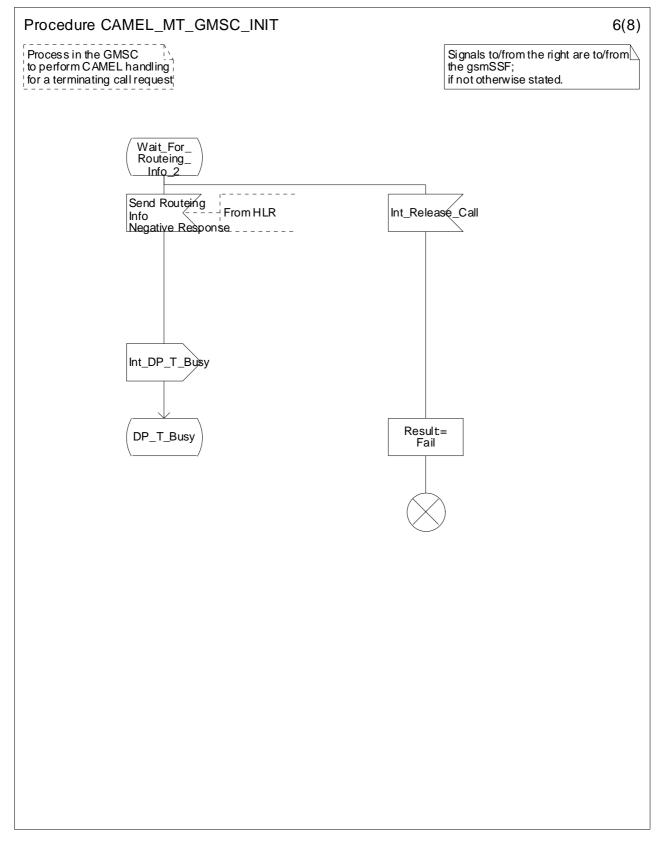


Figure 4.30f: Procedure CAMEL_MT_GMSC_INIT (sheet 6)

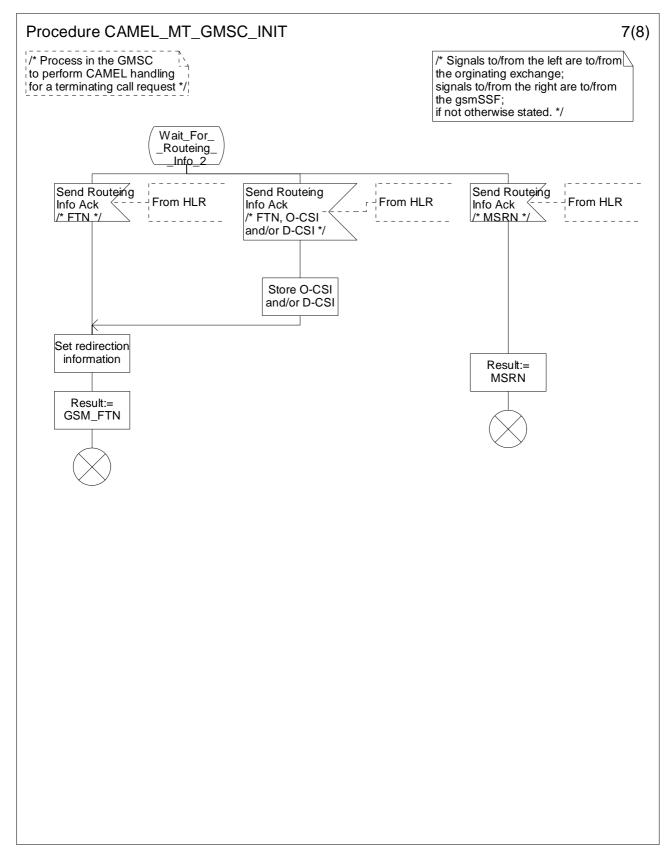


Figure 4.30g: Procedure CAMEL_MT_GMSC_INIT (sheet 7)

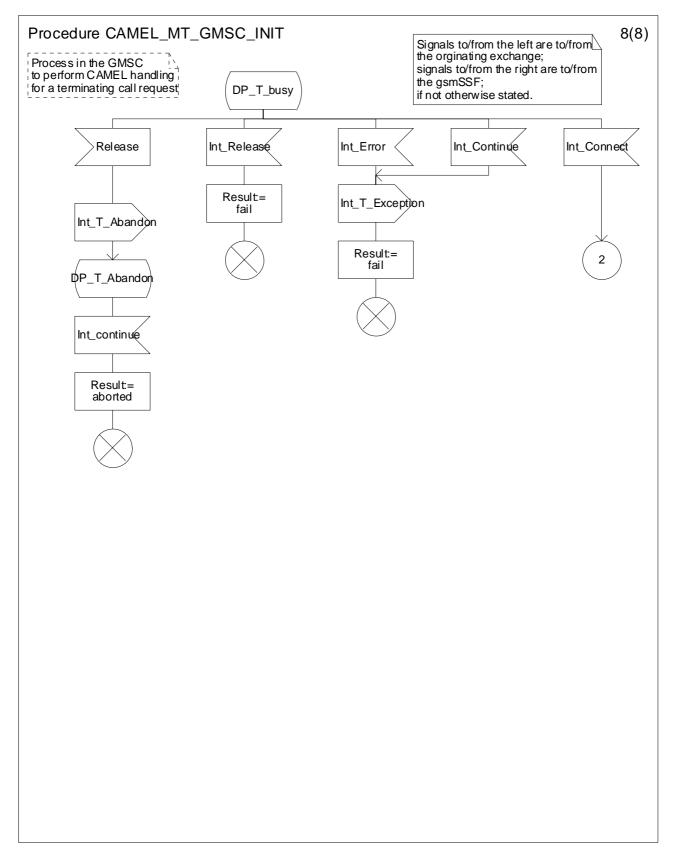


Figure 4.30h: Procedure CAMEL_MT_GMSC_INIT (sheet 8)

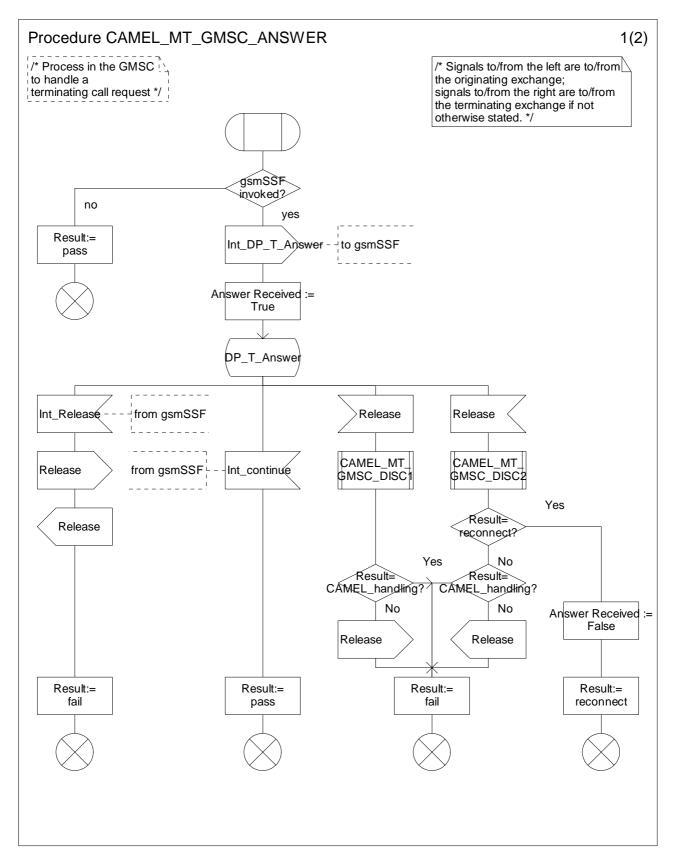


Figure 4.31a: Procedure CAMEL_MT_GMSC_ANSWER (sheet 1)

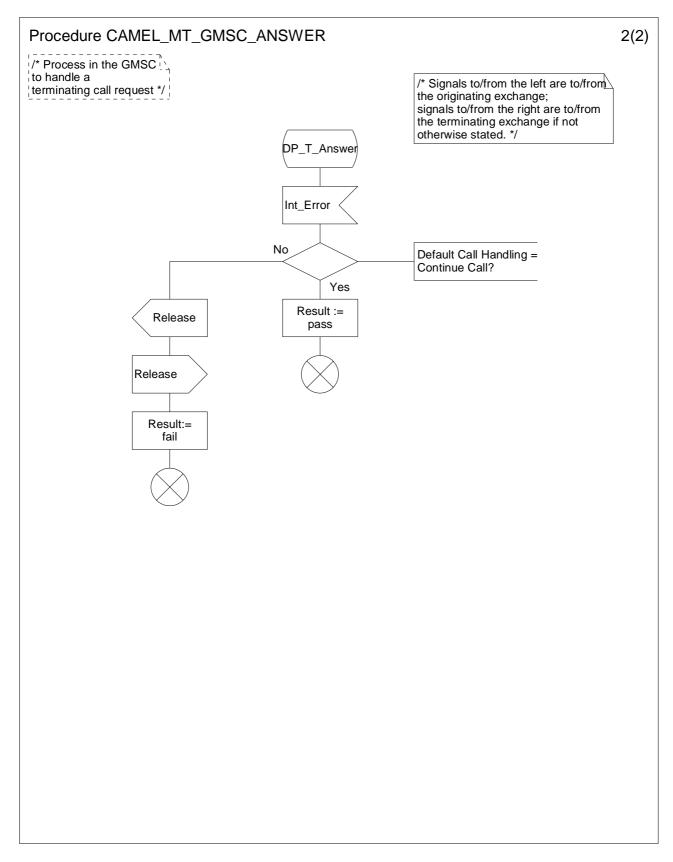


Figure 4.31b: Process CAMEL_MT_GMSC_ANSWER (sheet 2)

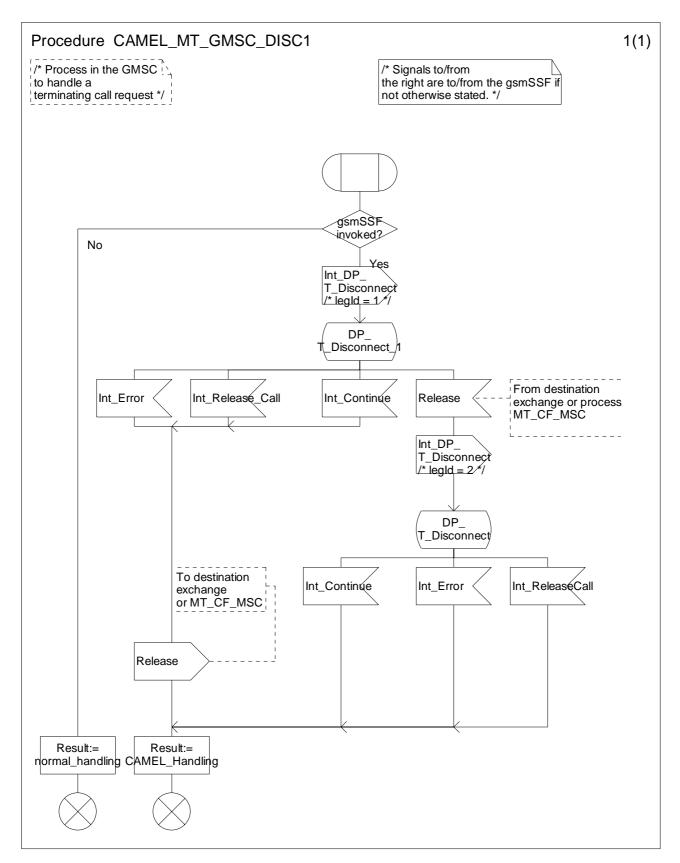


Figure 4.32: Procedure CAMEL_MT_GMSC_DISC1 (sheet 1)

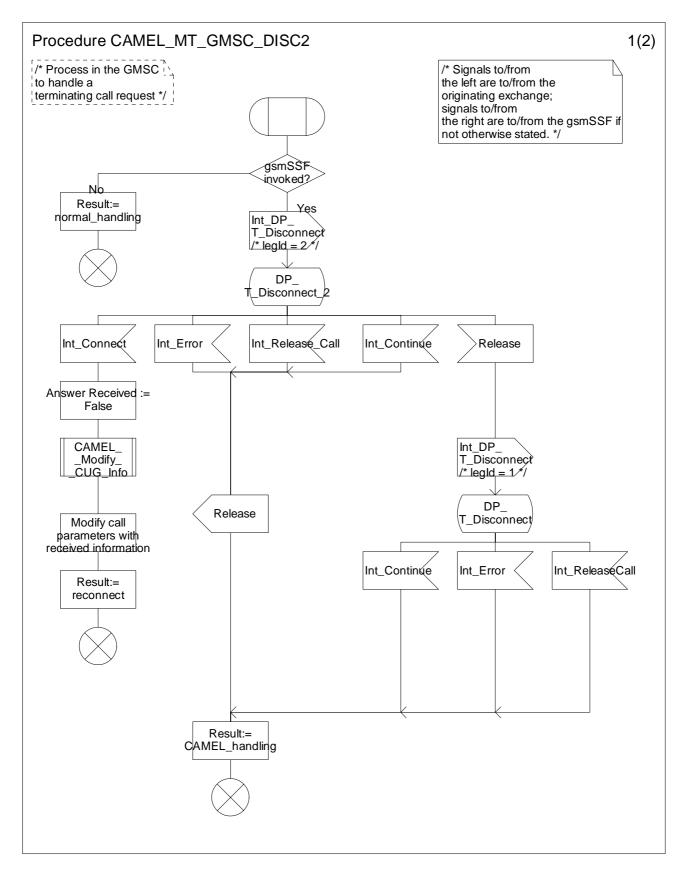


Figure 4.33a: Procedure CAMEL_MT_GMSC_DISC2 (sheet 1)

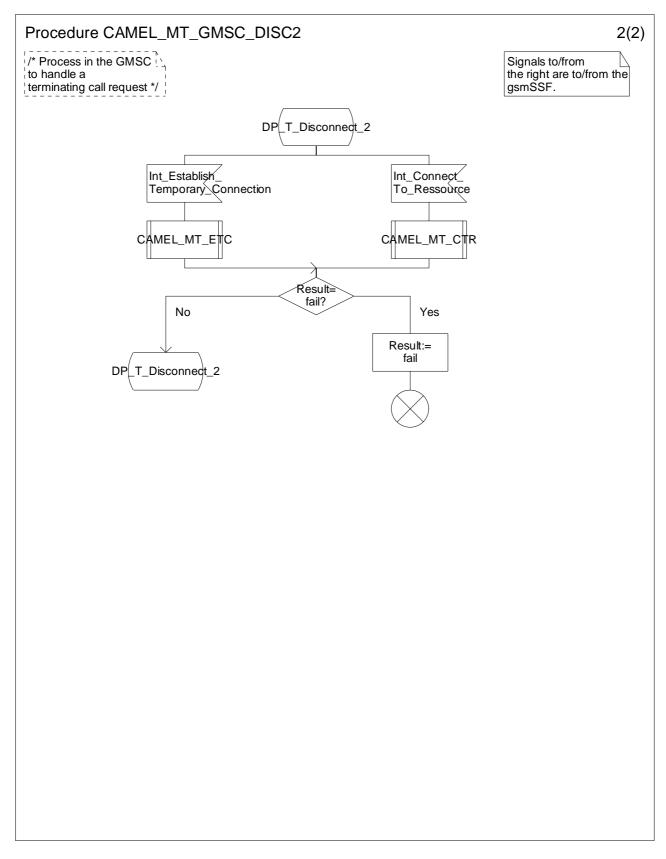


Figure 4.33b: Procedure CAMEL_MT_GMSC_DISC2 (sheet 2)

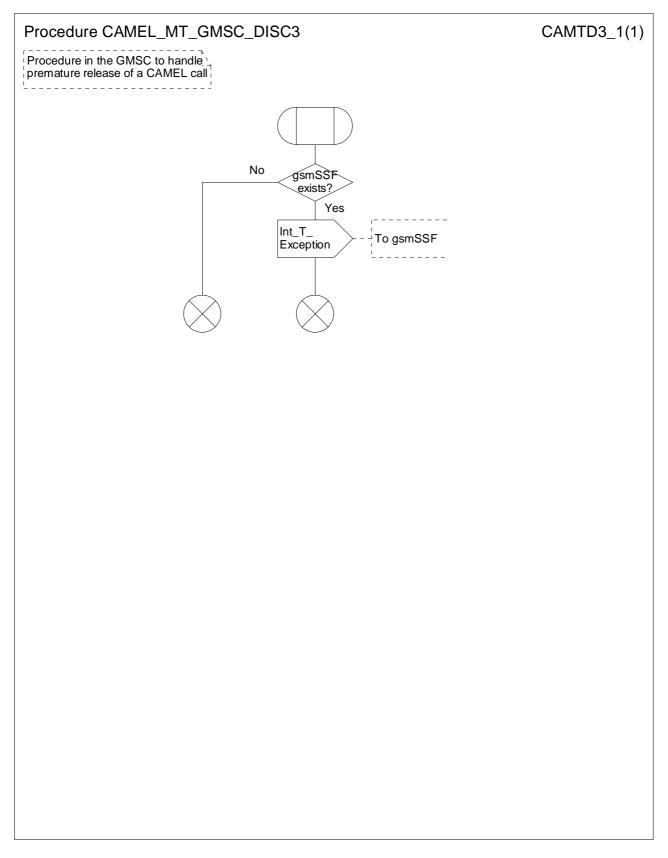


Figure 4.34: Procedure CAMEL_MT_GMSC_DISC3 (sheet 1)

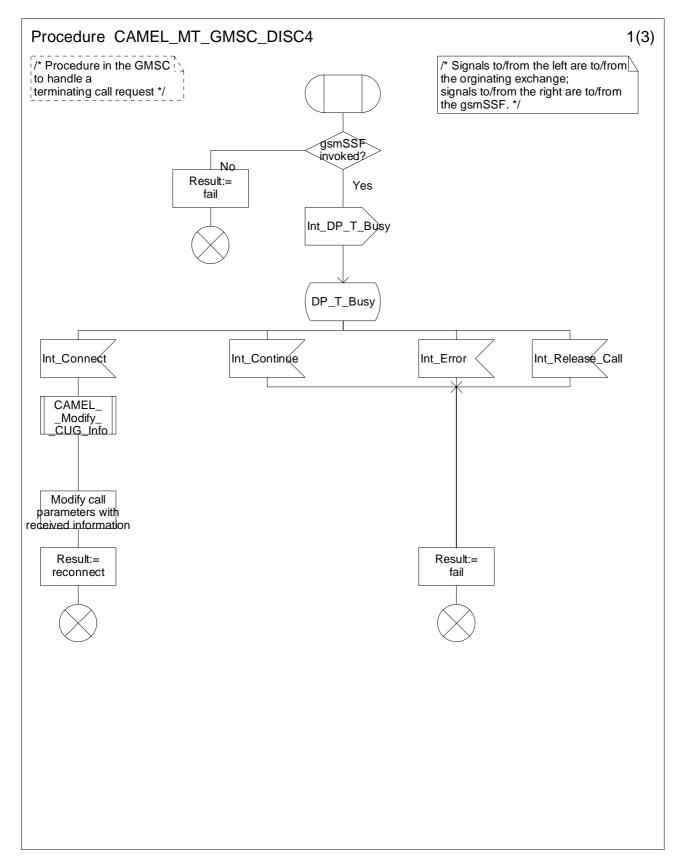


Figure 4.35a: Procedure CAMEL_MT_GMSC_DISC4 (sheet 1)

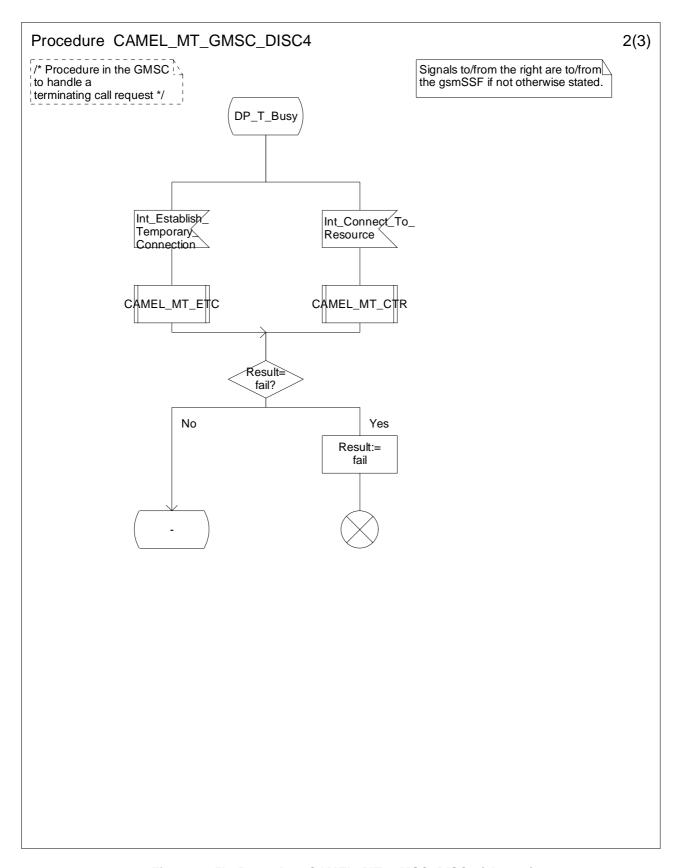


Figure 4.35b: Procedure CAMEL_MT_GMSC_DISC4 (sheet 2)

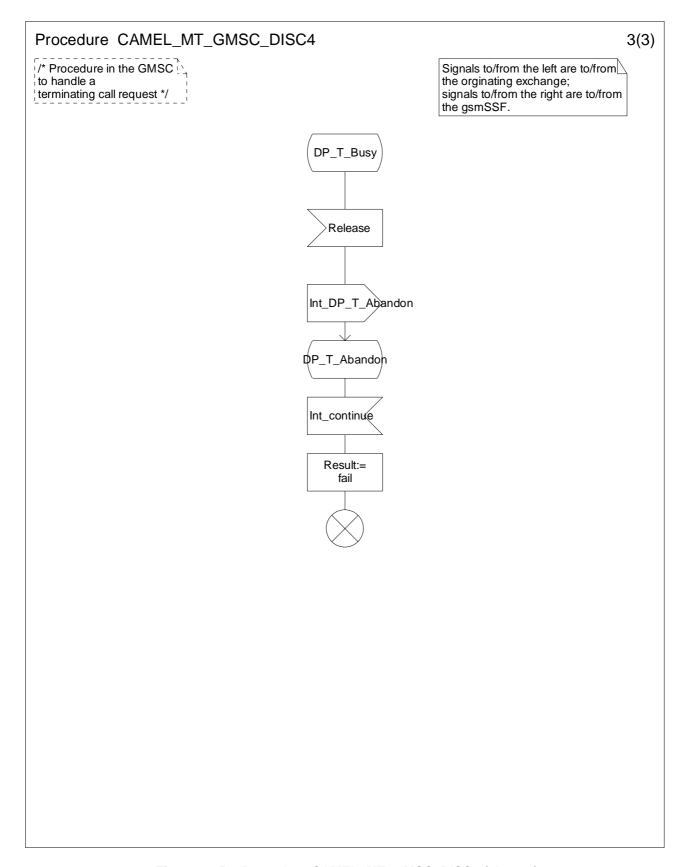


Figure 4.35c: Procedure CAMEL_MT_GMSC_DISC4 (sheet 3)

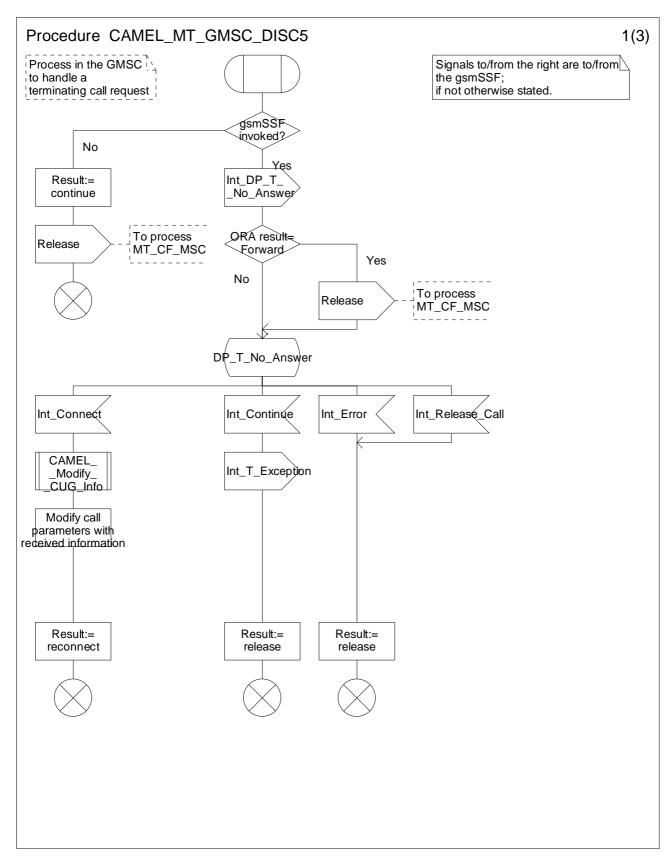


Figure 4.36a: Procedure CAMEL_MT_GMSC_DISC5 (sheet 1)

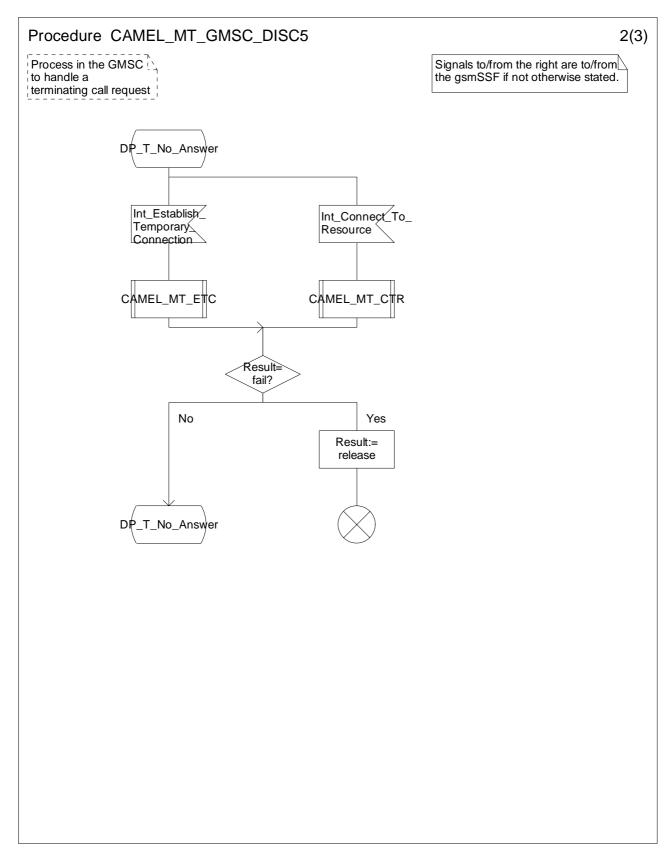


Figure 4.36b: Procedure CAMEL_MT_GMSC_DISC5 (sheet 2)

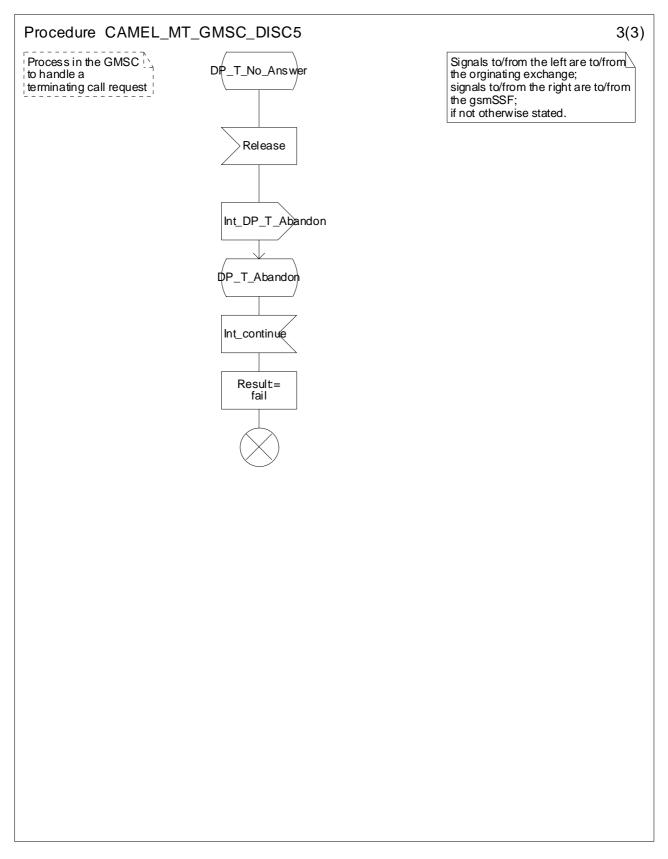


Figure 4.36c: Procedure CAMEL_MT_GMSC_DISC5 (sheet 3)

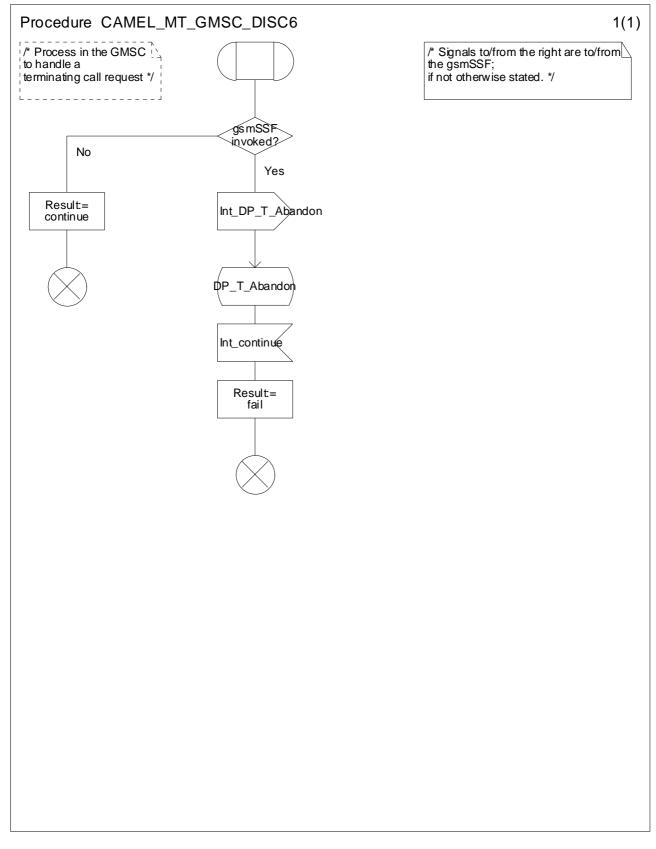


Figure 4.37: Procedure CAMEL_MT_GMSC_DISC6 (sheet 1)

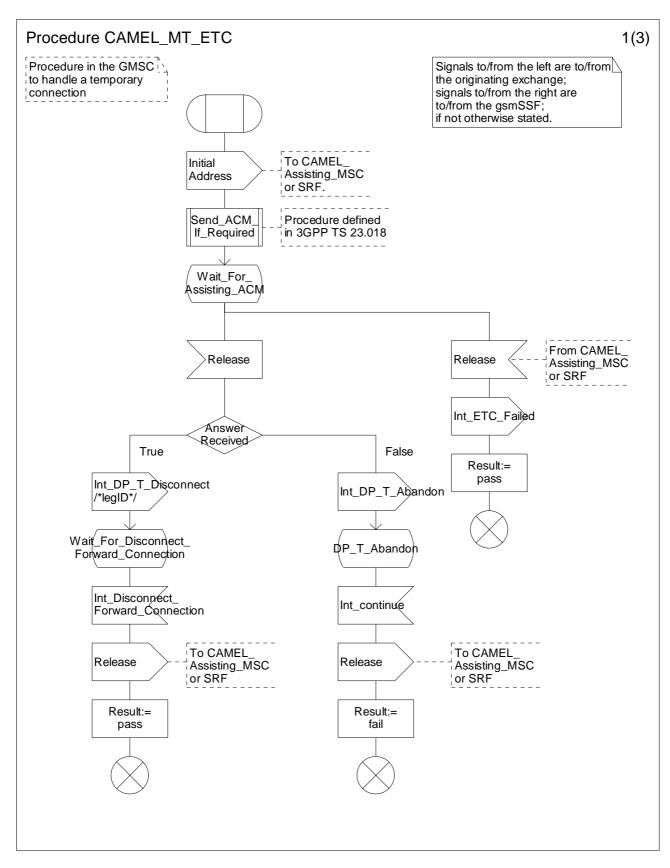


Figure 4.38a: Procedure CAMEL_MT_ETC (sheet 1)

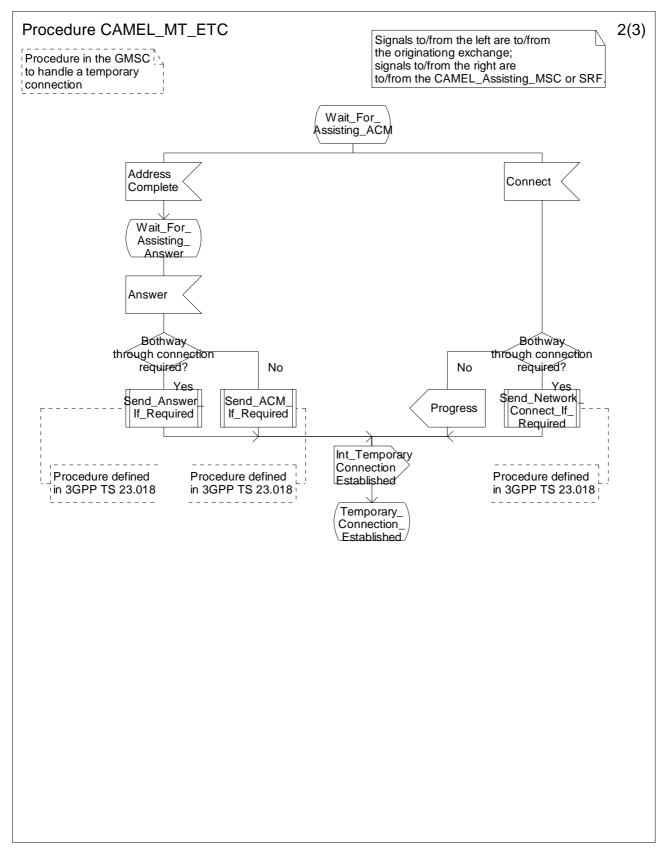


Figure 4.38b: Procedure CAMEL_MT_ETC (sheet 2)

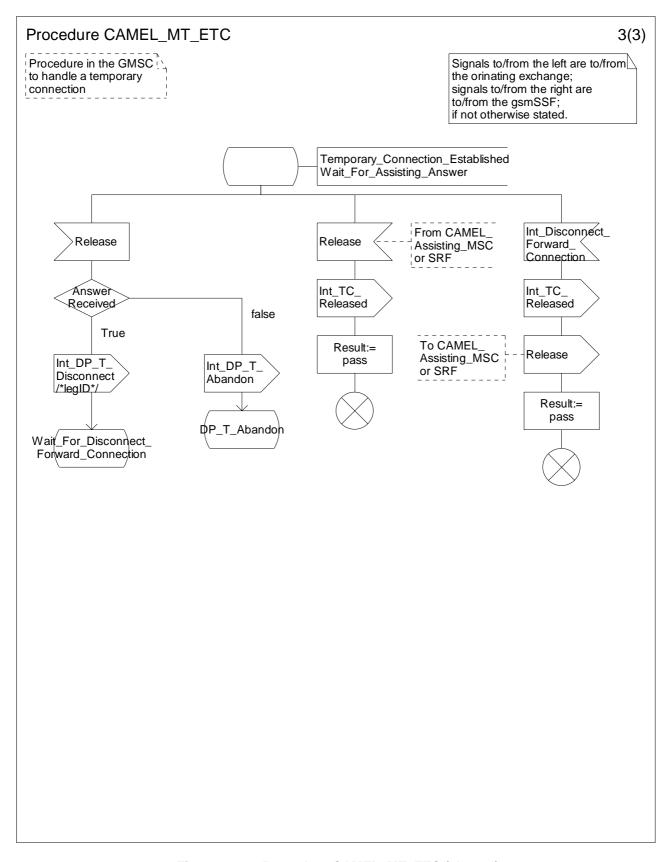


Figure 4.38c: Procedure CAMEL_MT_ETC (sheet 3)

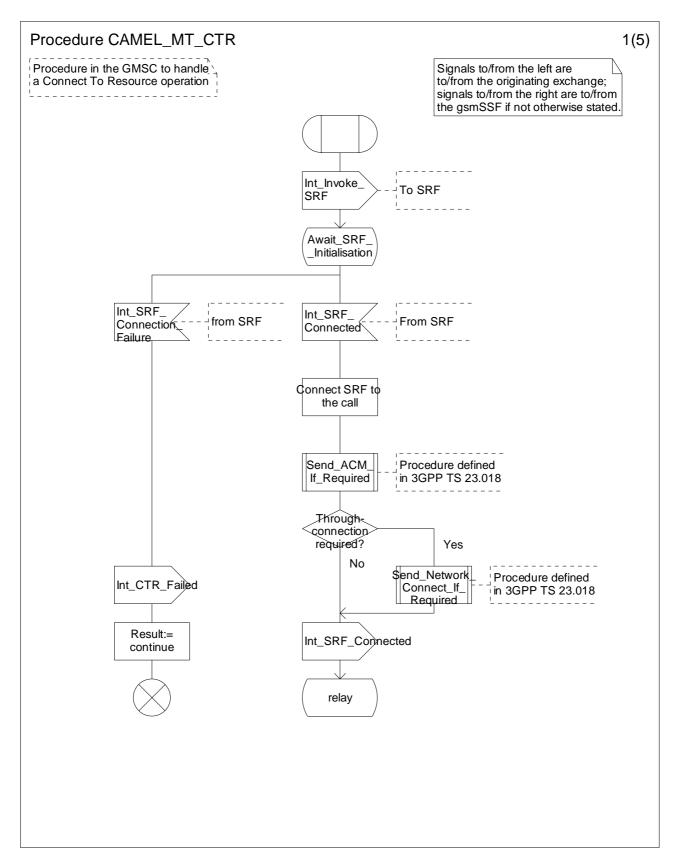


Figure 4.39a: Procedure CAMEL_MT_CTR (sheet 1)

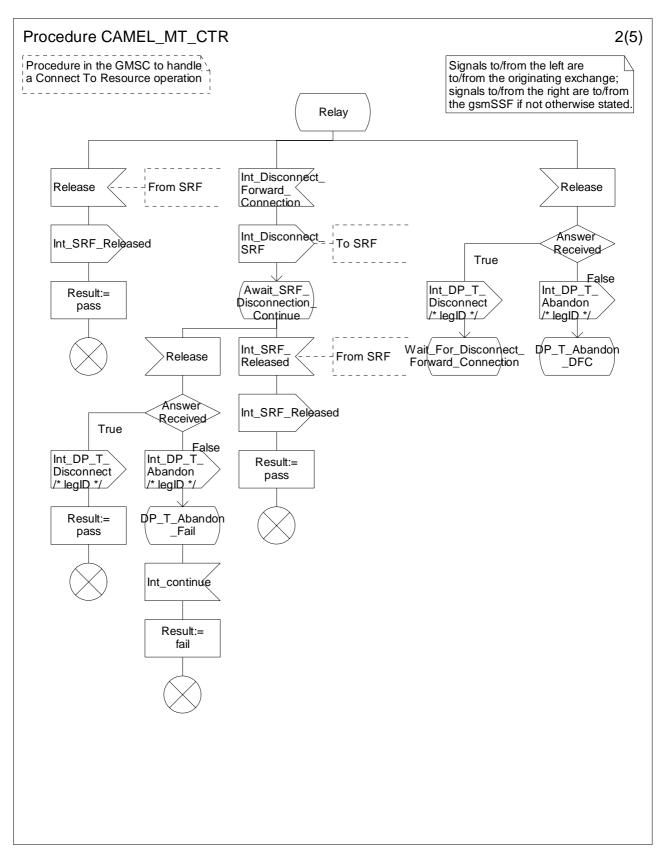


Figure 4.39b: Procedure CAMEL_MT_CTR (sheet 2)

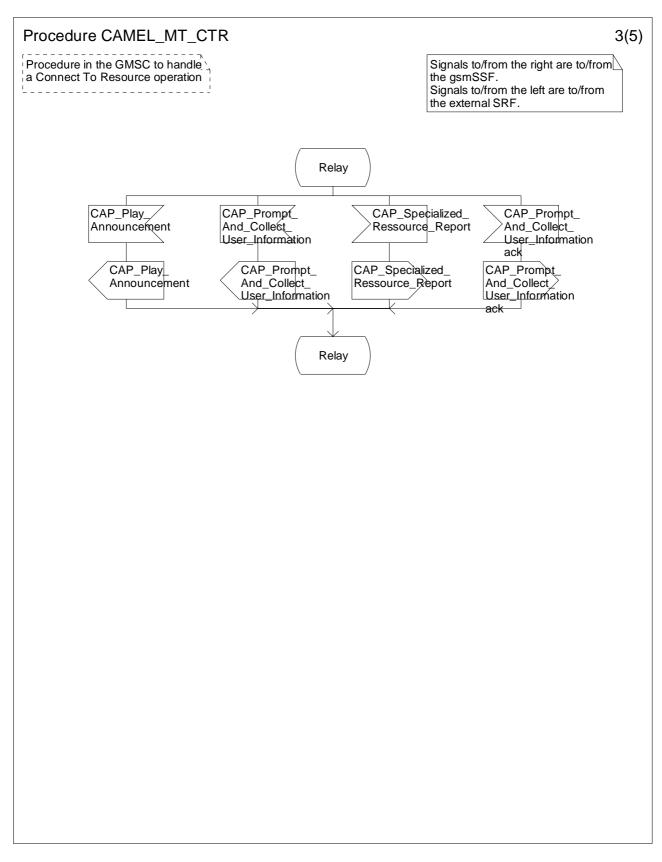


Figure 4.39c: Procedure CAMEL_MT_CTR (sheet 3)

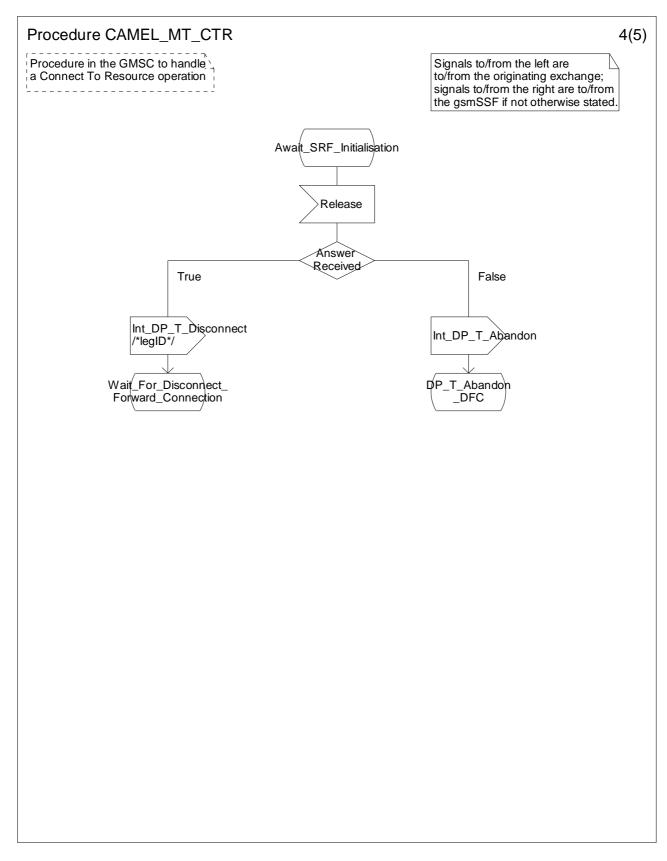


Figure 4.39d: Procedure CAMEL_MT_CTR (sheet 4)

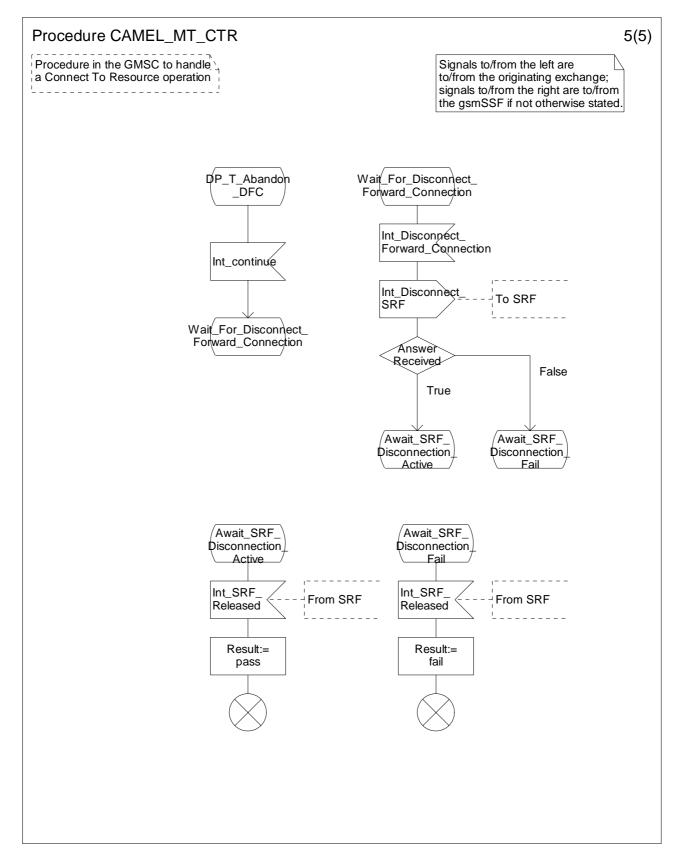


Figure 4.39e: Procedure CAMEL_MT_CTR (sheet 5)

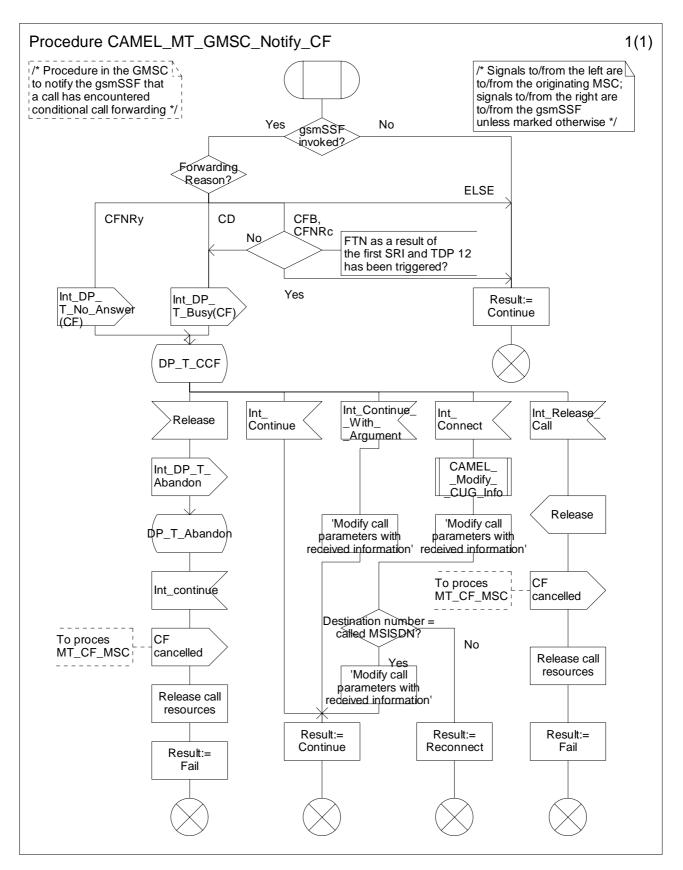


Figure 4.40: Procedure CAMEL_MT_GMSC_Notify_CF (sheet 0)

4.5.3.2 Retrieval of routeing information in the HLR

The functional behaviour of the HLR is specified in 3GPP TS 23.018 [3]. The procedures specific to CAMEL are specified in this clause:

- CAMEL_HLR_INIT;
- CAMEL_CSI_Check_HLR;
- CAMEL_O_CSI_CHECK_HLR;
- CAMEL_D_CSI_CHECK_HLR;
- CAMEL_T_CSI_CHECK_HLR;
- CAMEL_CHECK_SII2_CDTI.

The procedure CAMEL_Provide_Subscriber_Info is specified in clause 4.5.8.

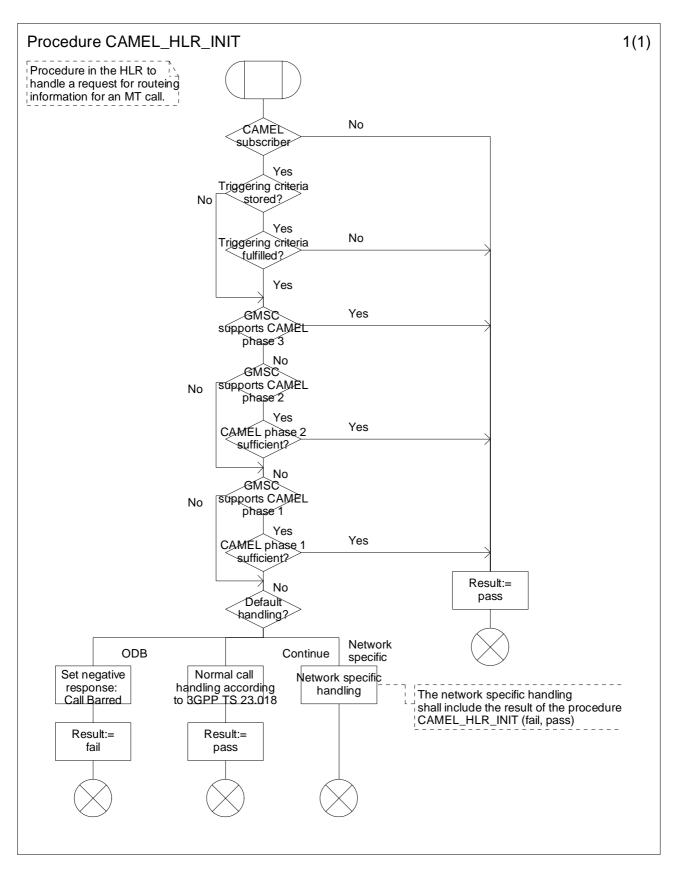


Figure 4.41: Procedure CAMEL_HLR_INIT (sheet 1)

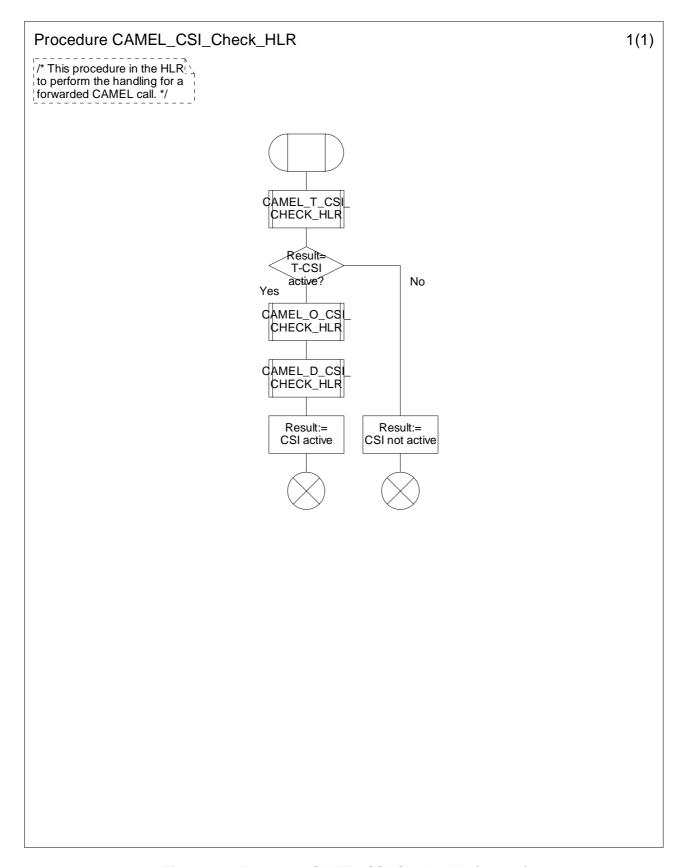


Figure 4.42: Procedure CAMEL_CSI_Check_HLR (sheet 1)

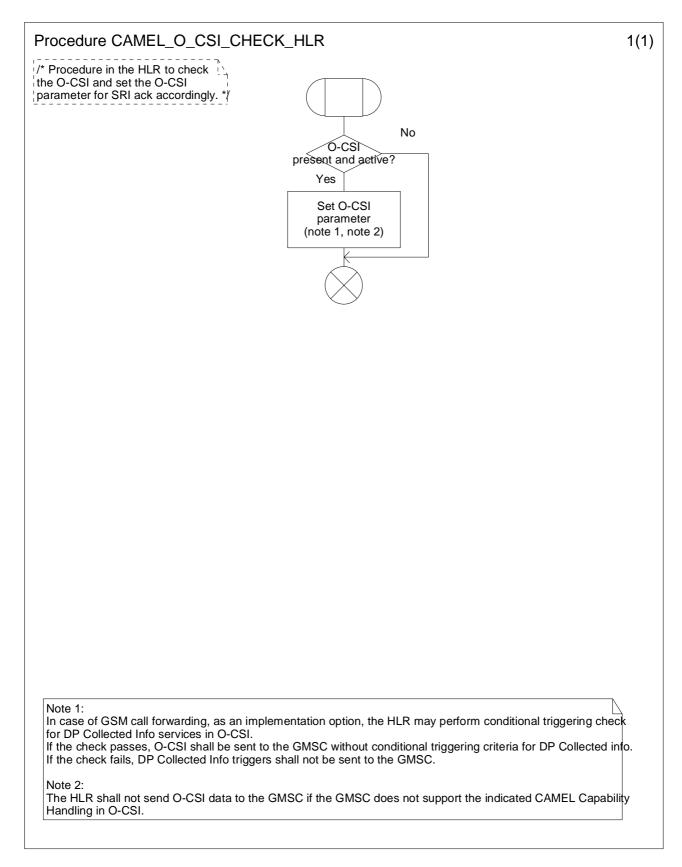


Figure 4.43: Procedure CAMEL_O_CSI_CHECK_HLR (sheet 1)

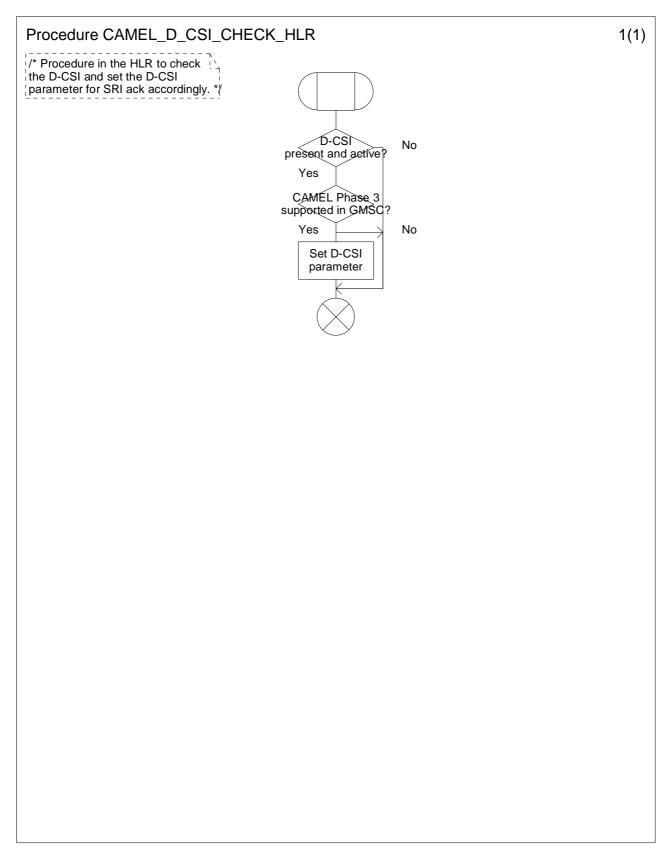


Figure 4.44: Procedure CAMEL_D_CSI_CHECK_HLR (sheet 1)

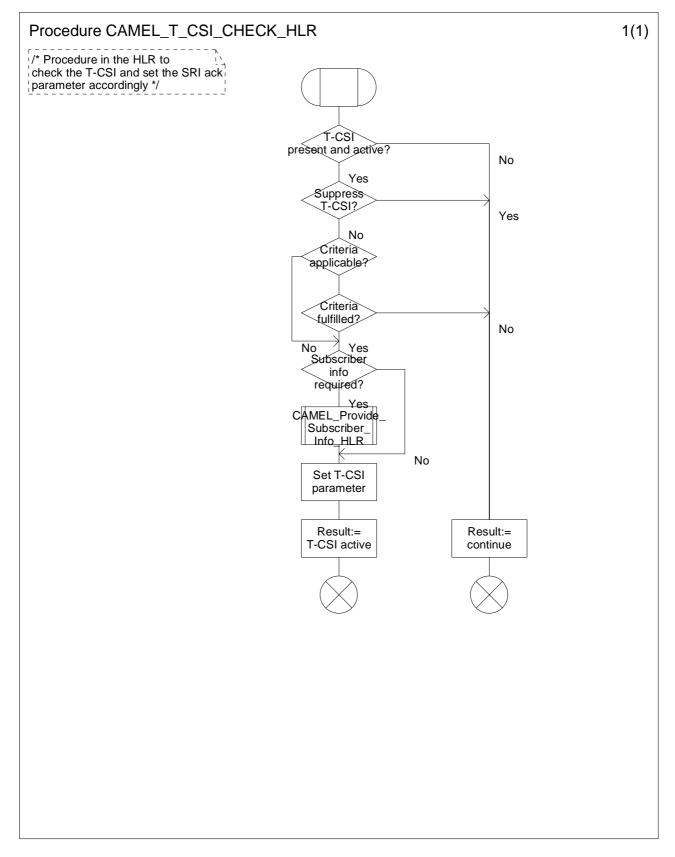


Figure 4.45: Procedure CAMEL_T_CSI_CHECK_HLR (sheet 1)

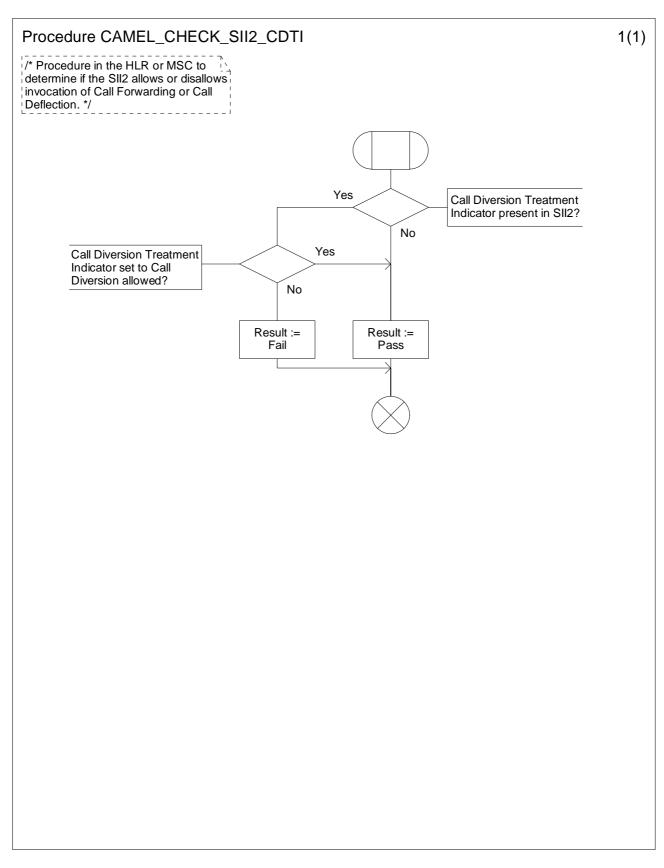


Figure 4.46: Procedure CAMEL_CHECK_SII2_CDTI (sheet 1)

4.5.3.3 Handling of provide roaming number request in the VLR

The functional behaviour of the VLR is specified in 3GPP TS 23.018 [3]. The procedure specific to CAMEL is specified in this clause:

- CAMEL_SET_SOA.

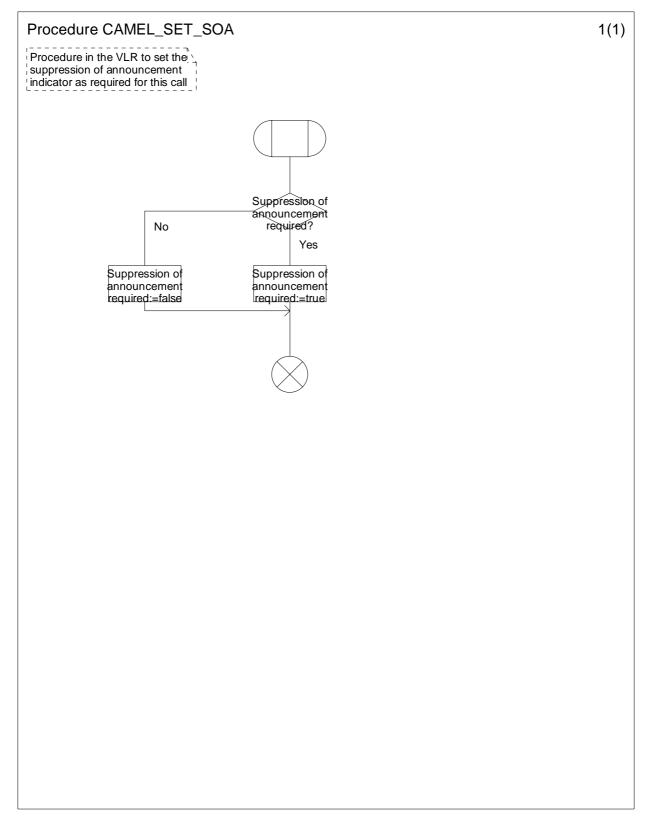


Figure 4.47: Procedure CAMEL_SET_SOA (sheet 1)

4.5.4 Handling of mobile terminating calls

4.5.4.1 Handling of mobile terminating calls in the terminating VMSC

The functional behaviour of the terminating VMSC is specified in 3GPP TS 23.018 [3].

The behaviour specific to CAMEL is:

- the inclusion of the O-CSI and/or D-CSI parameter in the Perform Call Forwarding message sent to the process MT_CF_MSC if it was received in the Send Info For Incoming Call ack;
- the requirement to suppress the connection of announcements or tones if the VLR includes the suppression of announcements parameter in the Send Info For Incoming Call negative response.

The procedures specific to CAMEL are specified in this clause:

- Procedure CAMEL_ICH_VLR.
- Procedure CAMEL_O_CSI_Check_VLR.
- Procedure CAMEL_D_CSI_Check_VLR
- Procedure CAMEL_VT_CSI_Check_VLR.
- Procedure CAMEL_ICH_MSC_INIT.
- Procedure CAMEL_MT_VMSC_Notify_CF.

4.5.4.1.1 Action of the VMSC in procedure CAMEL_MT_VMSC_Notify_CF

The Forwarding reason is taken from the Complete Call message from the VLR.

The Int_DP_T_No_Answer and Int_DP_T_Busy messages include a parameter to indicate that the call has encountered conditional call forwarding. The gsmSSF will transfer this parameter to the CAP_Event_Report_BCSM message which it sends to the gsmSCF.

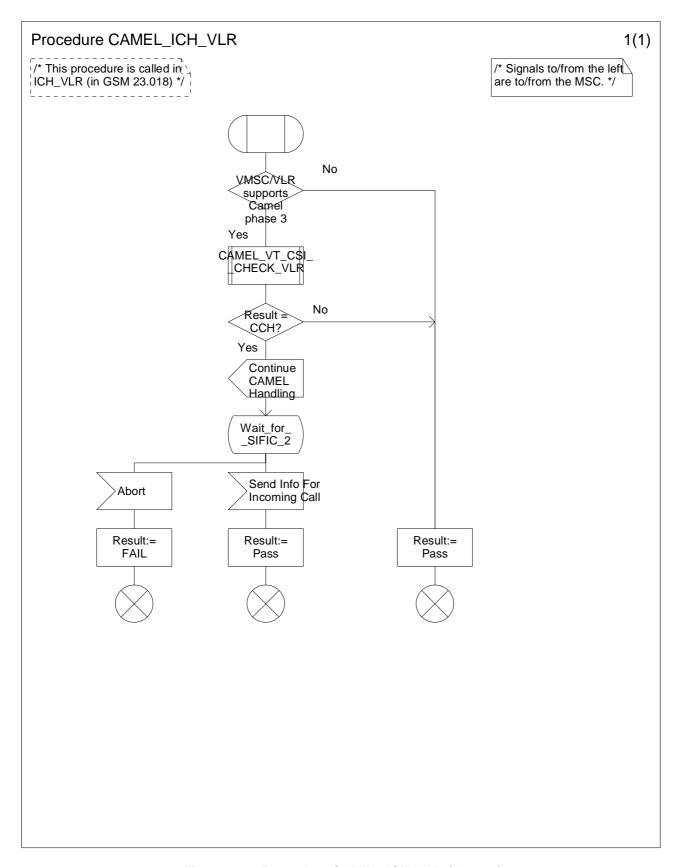


Figure 4.48: Procedure CAMEL_ICH_VLR (sheet 1)

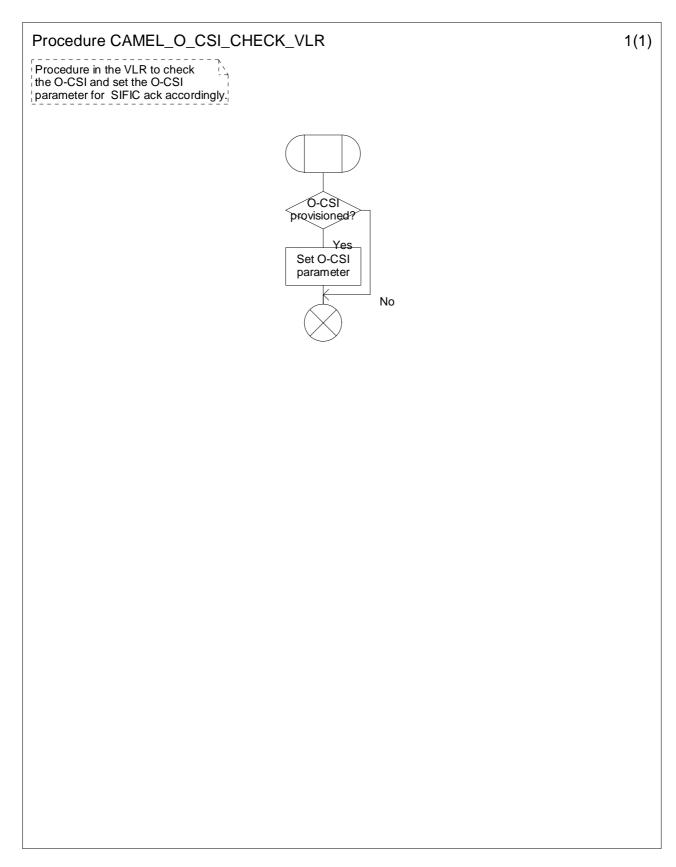


Figure 4.49: Procedure CAMEL_O_CSI_Check_VLR (sheet 1)

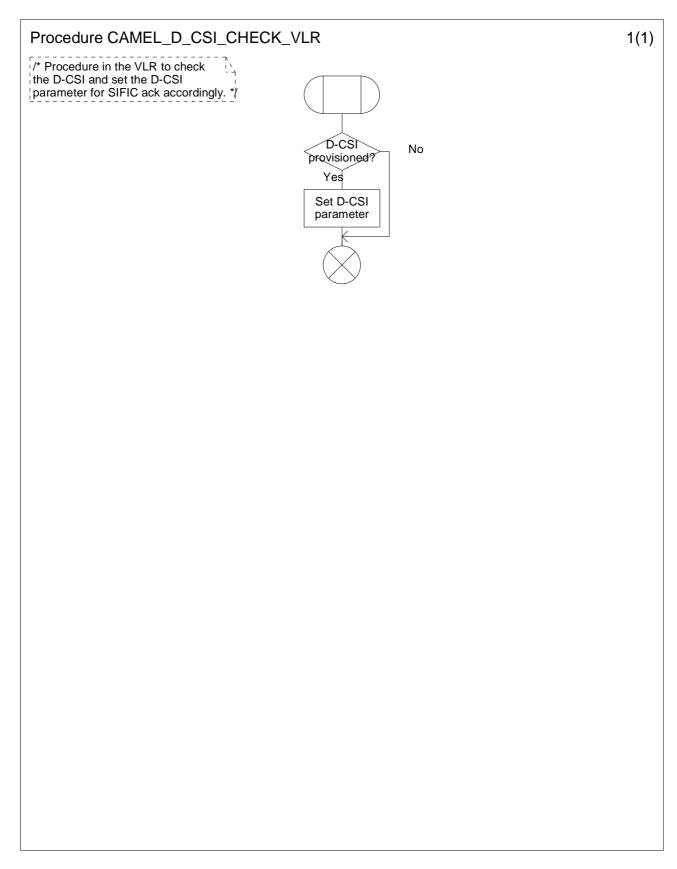


Figure 4.50: Procedure CAMEL_D_CSI_Check_VLR (sheet 1)

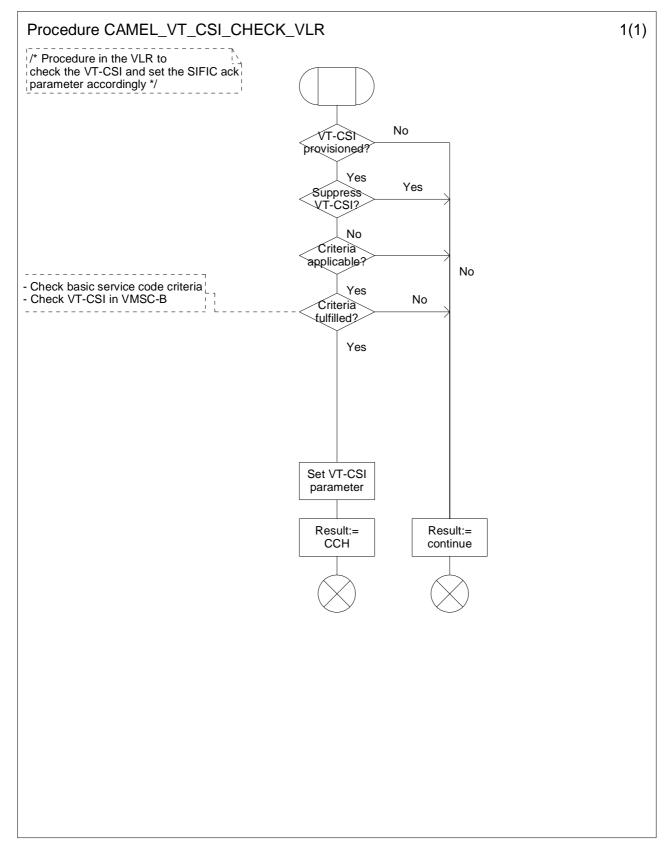


Figure 4.51: Procedure CAMEL_VT_CSI_Check_VLR (sheet 1)




Figure 4.52a: Procedure CAMEL_ICH_MSC_INIT (sheet 1)




Figure 4.52b: Procedure CAMEL_ICH_MSC_INIT (sheet 2)

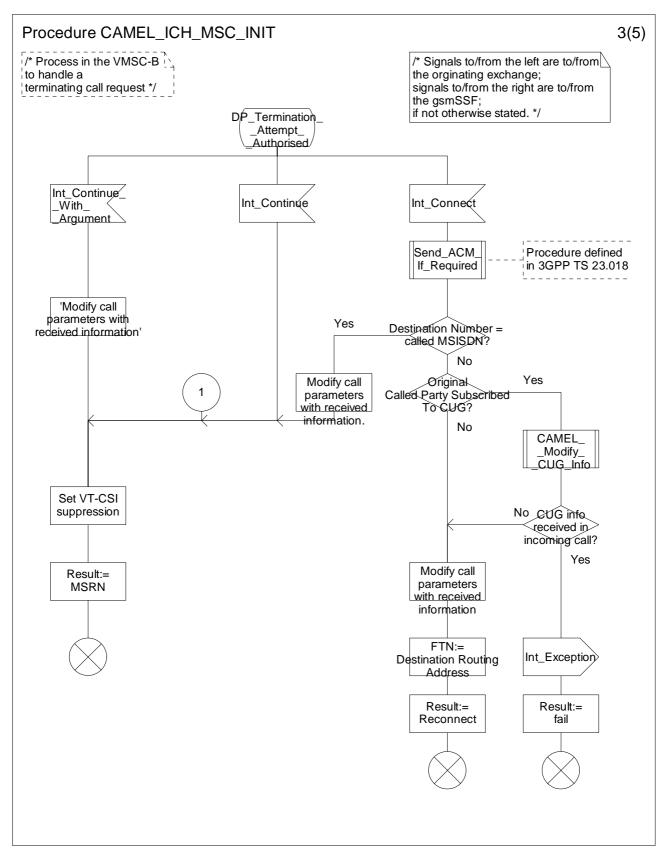


Figure 4.52c: Procedure CAMEL_ICH_MSC_INIT (sheet 3)

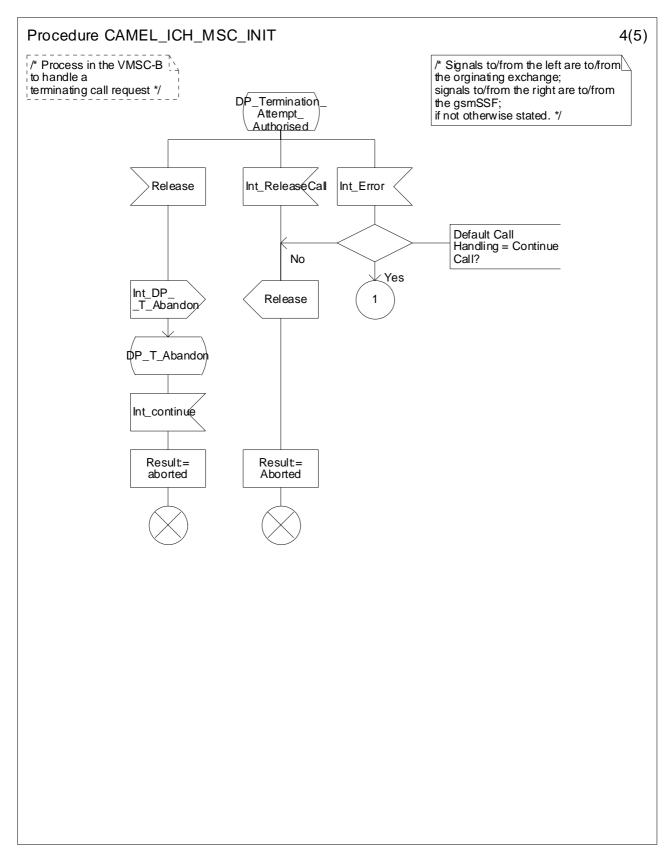


Figure 4.52d: Procedure CAMEL_ICH_MSC_INIT (sheet 4)

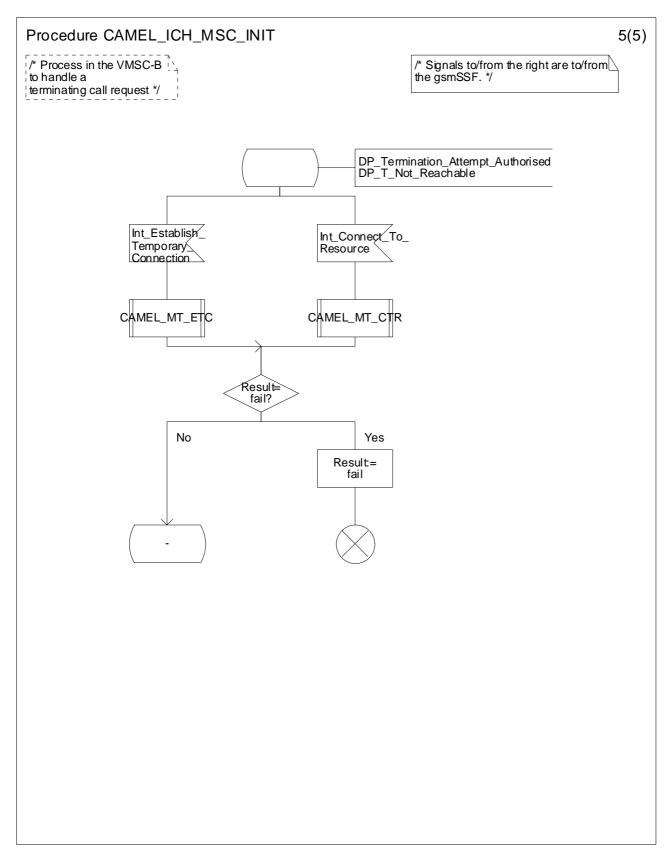


Figure 4.52e: Procedure CAMEL_ICH_MSC_INIT (sheet 5)

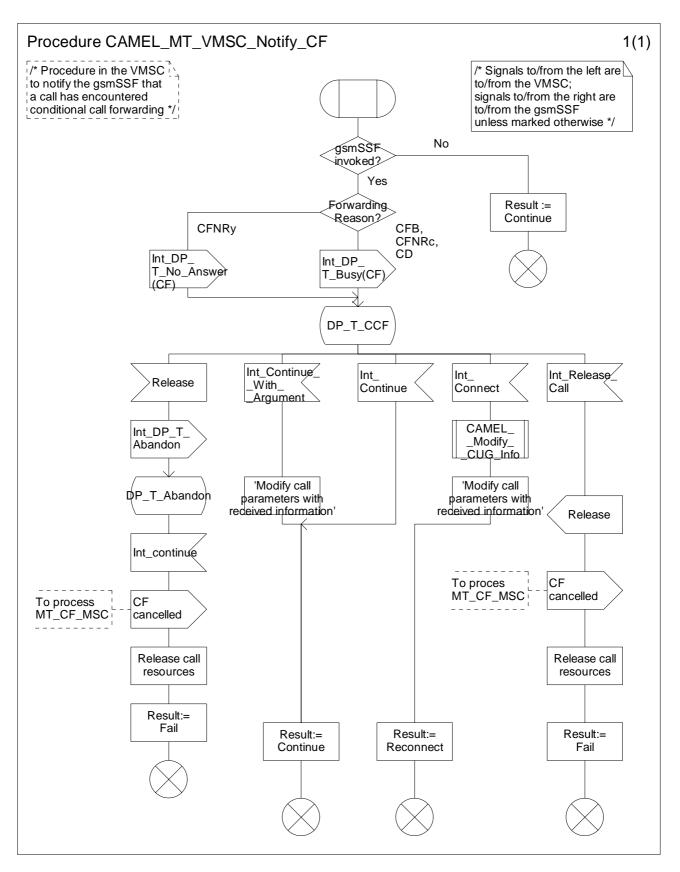


Figure 4.53: Procedure CAMEL_MT_VMSC_Notify_CF (sheet 0)

4.5.4.2 Handling of mobile terminating calls in the VLR

The functional behaviour of the terminating VLR is specified in 3GPP TS 23.018 [3]. The process specific to CAMEL is specified in this clause:

- Process Reconnected_MT_Call_VLR.

The behaviour specific to CAMEL is:

- the inclusion of the O-CSI and/or D-CSI parameter in the Send Info For Incoming Call ack if the call is to be forwarded and O-CSI and/or D-CSI is included in the subscriber data for that subscriber in the VLR;
- the inclusion of the suppression of announcements parameter in the Send Info For Incoming Call negative response if it was received in the Provide Roaming Number.

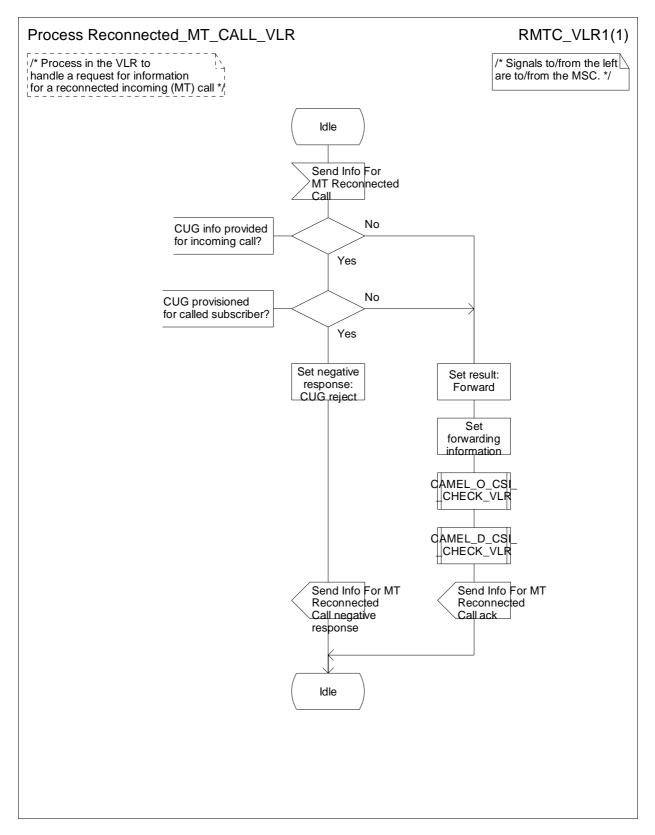


Figure 4.54: Process Reconnected_MT_Call_VLR (sheet 1)

4.5.5 Handling of forwarded calls

The handling of forwarded calls in the GMSC or the terminating VMSC is specified in 3GPP TS 23.018 [3]. The procedures specific to CAMEL are specified in this clause.

- Procedure CAMEL_Check_ORLCF_VMSC.
- Procedure CAMEL_CF_MSC_INIT.
- Procedure CAMEL_CF_MSC_ANSWER.
- Procedure CAMEL_CF_ETC.
- Procedure CAMEL_CF_CTR.

A mobile terminated call can be forwarded either in the GMSC (indicated by provision of Forwarded-To-Number from HLR or gsmSCF) or in the MSC (indicated by provisioning of Forwarded-To-Number from VLR).

4.5.5.1 Procedure CAMEL_CF_MSC_INIT: handling of Int_Continue_With_Argument

The received parameters are used to overwrite the corresponding ISUP parameters (for mapping see 3GPP TS 29.078 [5]). Call parameters which are not included in the Int_Continue_With_Argument message are unchanged.

Signalling limitations or regulatory requirements may require the Calling Party Category, Generic Number, Original Called Party Number and Redirecting Party ID to be ignored or modified.

4.5.5.2 Procedure CAMEL_CF_MSC_INIT: handling of Int_Connect

The received parameters are used to overwrite the corresponding ISUP parameters (for mapping see 3GPP TS 29.078 [5]. Call parameters which are not included in the Int_Connect message are unchanged.

An a network operator option, loop prevention mechanisms may cause the redirection information to be ignored or modified (e.g., if the Redirection counter has been decreased).

Signalling limitations or regulatory requirements may require the Calling Party Category, Generic Number, Original Called Party Number and Redirecting Party ID to be ignored or modified.

The network signalling system shall indicate that this is an internal network number.

4.5.5.3 Action of the MSC in procedure CAMEL_CF_MSC_ANSWER

If the MSC received a destination address from the GMSC in the ISUP Answer or Connect message, the MSC relays the destination address to the gsmSSF in the Int_DP_O_Answer message.

4.5.5.4 Action of the MSC in procedure CAMEL_CF_ETC

In procedure CAMEL_CF_ETC (sheet 2) the GMSC or terminating VMSC will remain in the Wait_For_Assisting_Answer state until it receives an ISUP Answer Message (ANM) or timeout occurs. This is to ensure that a call record is always generated for every successful establishment of a temporary connection to a gsmSRF, especially in the case where the connection is between PLMNs.

NOTE: This means that it may not be possible to access an SRF which does not generate an ISUP Answer Message (ANM).

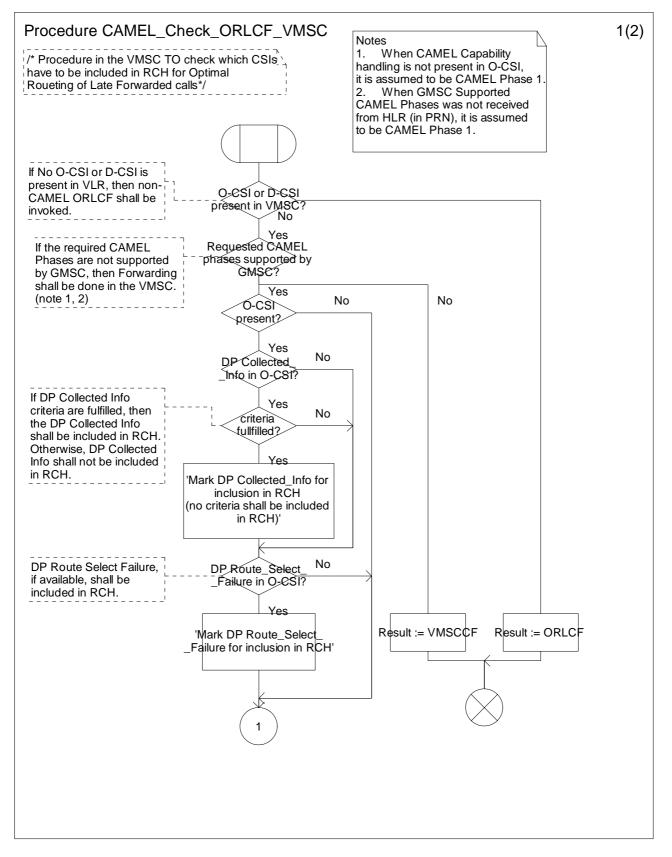


Figure 4.55a: Procedure CAMEL_Check_ORLCF_VMSC (sheet 1)




Figure 4.55b: Procedure CAMEL_Check_ORLCF_VMSC (sheet 2)

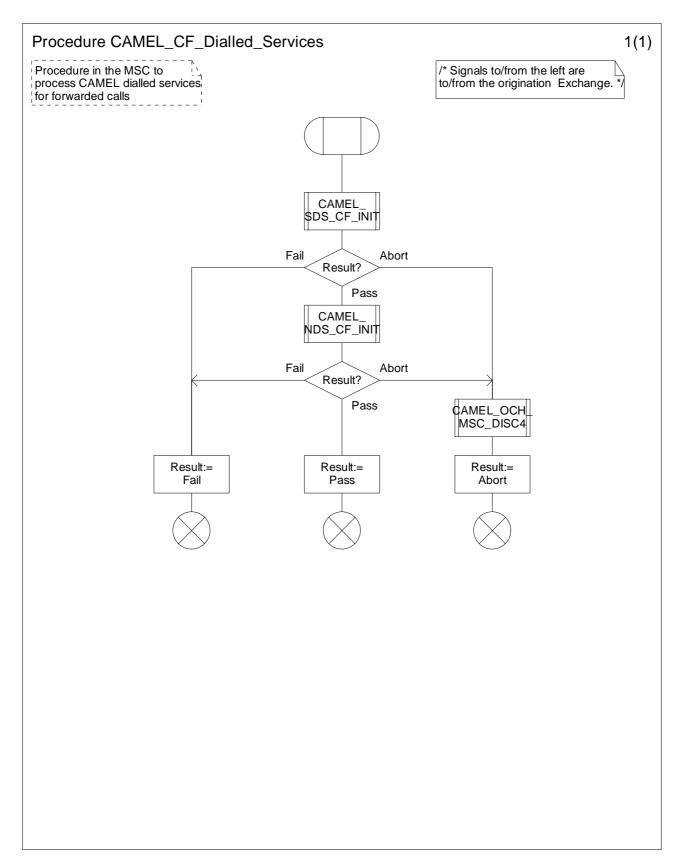


Figure 4.56: Procedure CAMEL_CF_Dialled_Services (sheet 1)

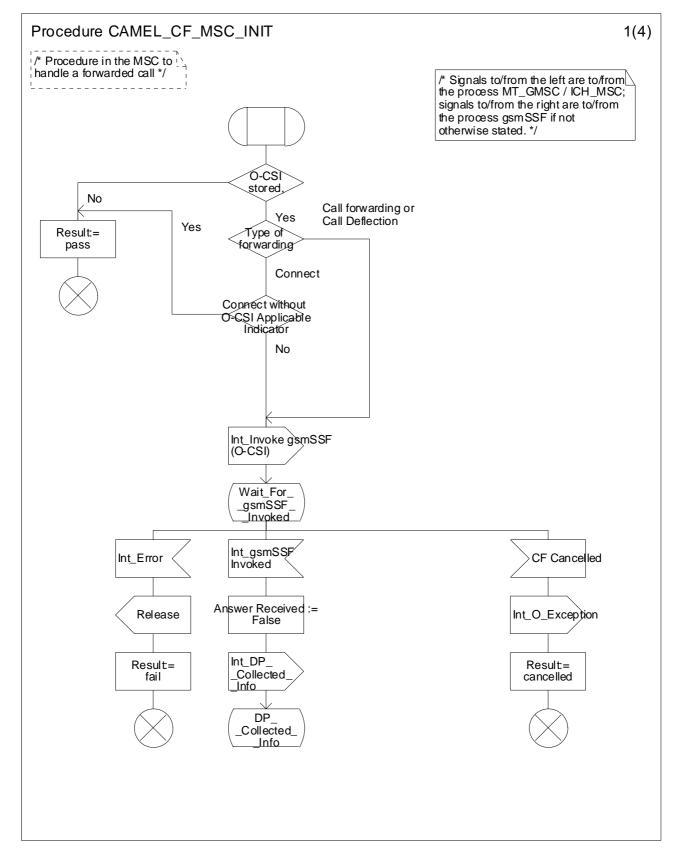


Figure 4.57a: Procedure CAMEL_CF_MSC_INIT (sheet 1)

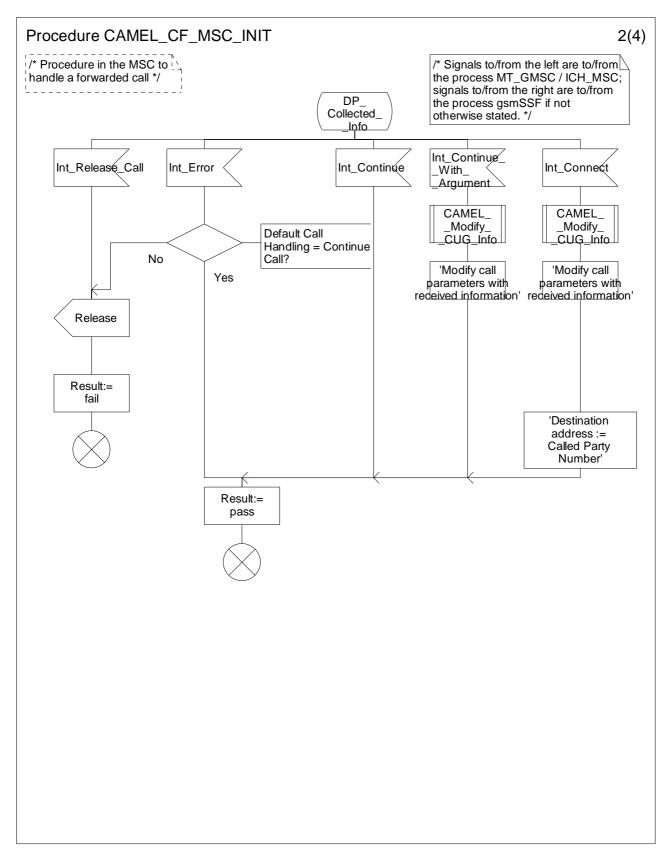


Figure 4.57b: Procedure CAMEL_CF_MSC_INIT (sheet 2)

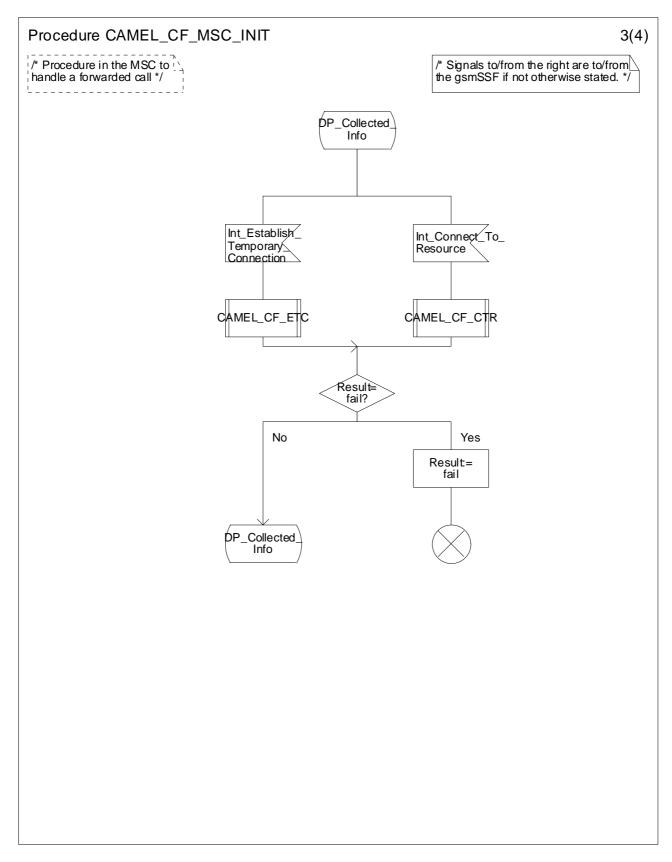


Figure 4.57c: Procedure CAMEL_CF_MSC_INIT (sheet 3)

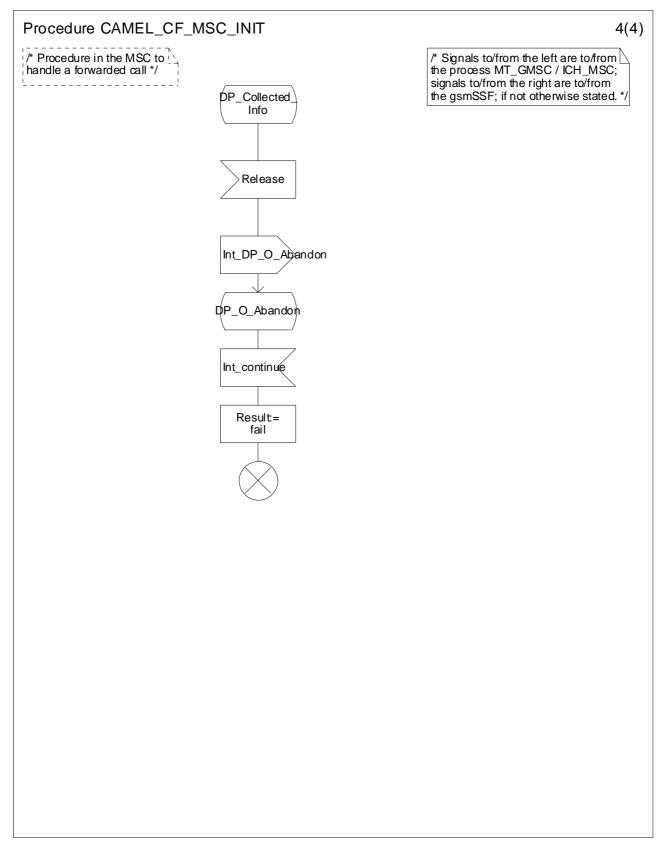


Figure 4.57d: Procedure CAMEL_CF_MSC_INIT (sheet 4)

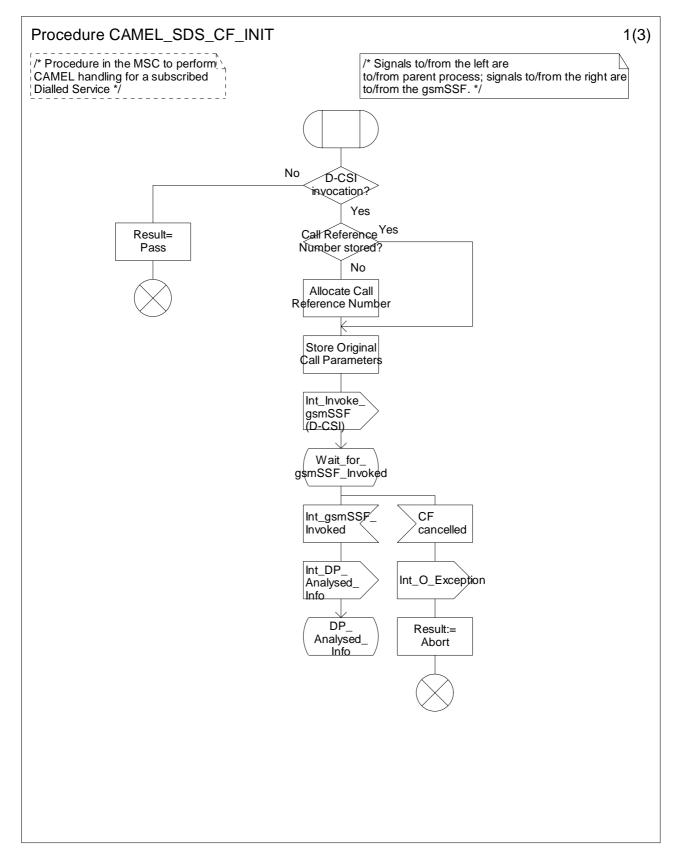


Figure 4.58a: Procedure CAMEL_SDS_CF_INIT (sheet 1)

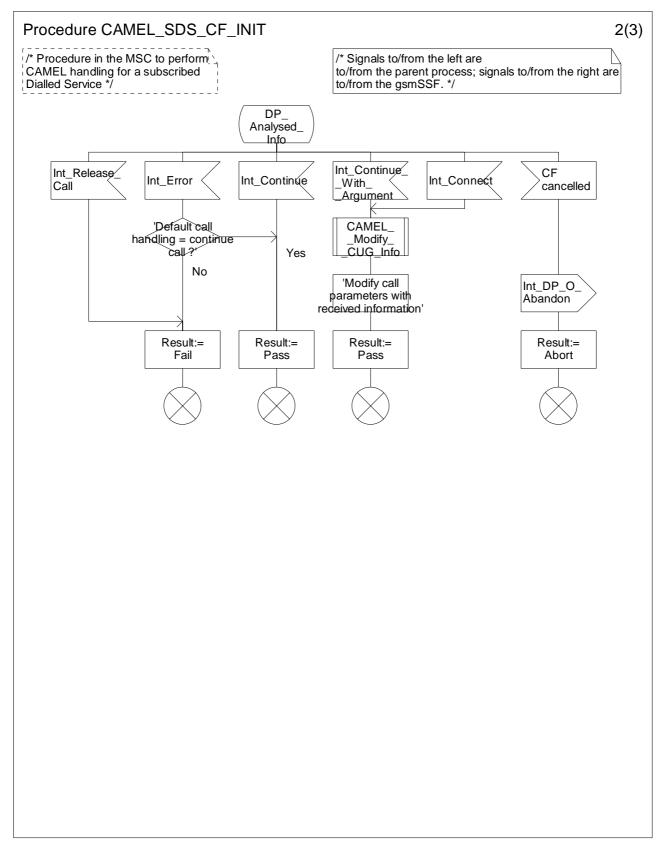


Figure 4.58b: Procedure CAMEL_SDS_CF_INIT (sheet 2)

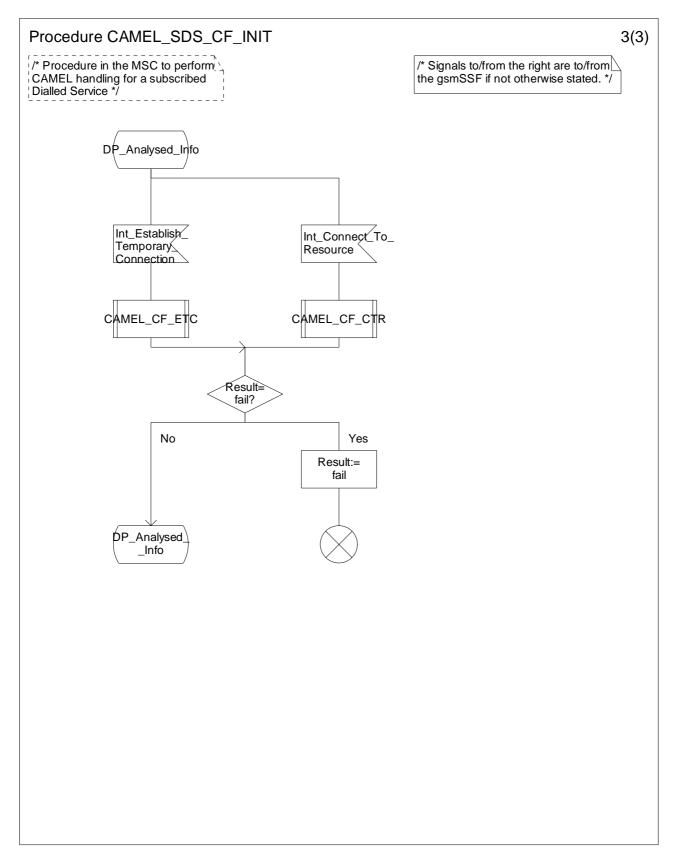


Figure 4.58c: Procedure CAMEL_SDS_CF_INIT (sheet 3)

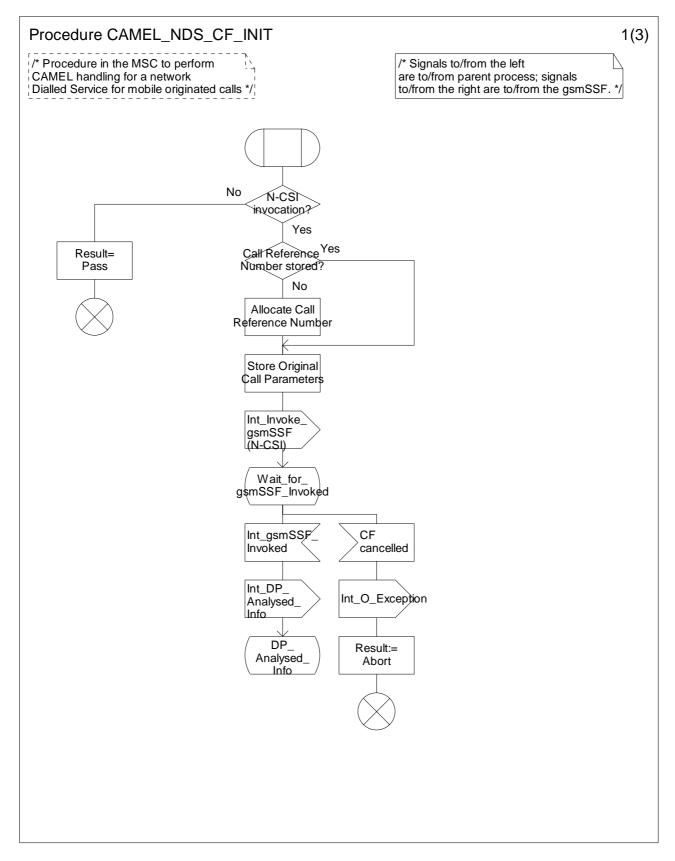


Figure 4.59a: Procedure CAMEL_NDS_CF_INIT (sheet 1)

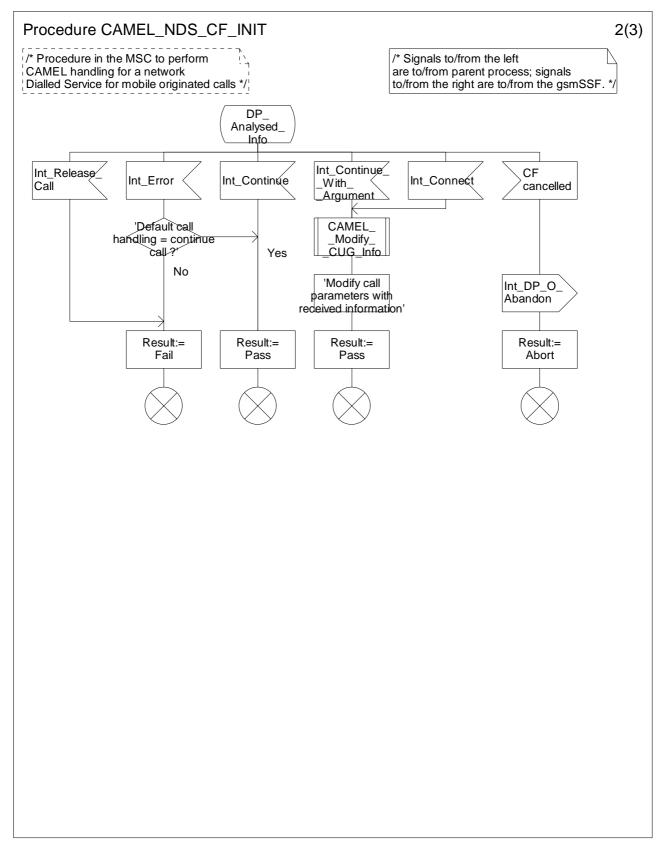


Figure 4.59b: Procedure CAMEL_NDS_CF_INIT (sheet 2)

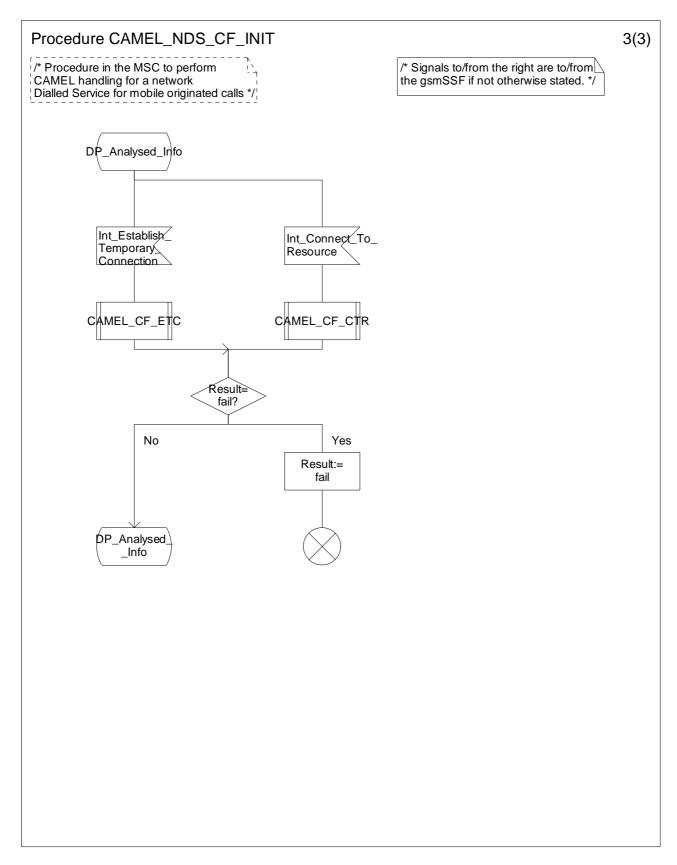


Figure 4.59c: Procedure CAMEL_NDS_CF_INIT (sheet 3)

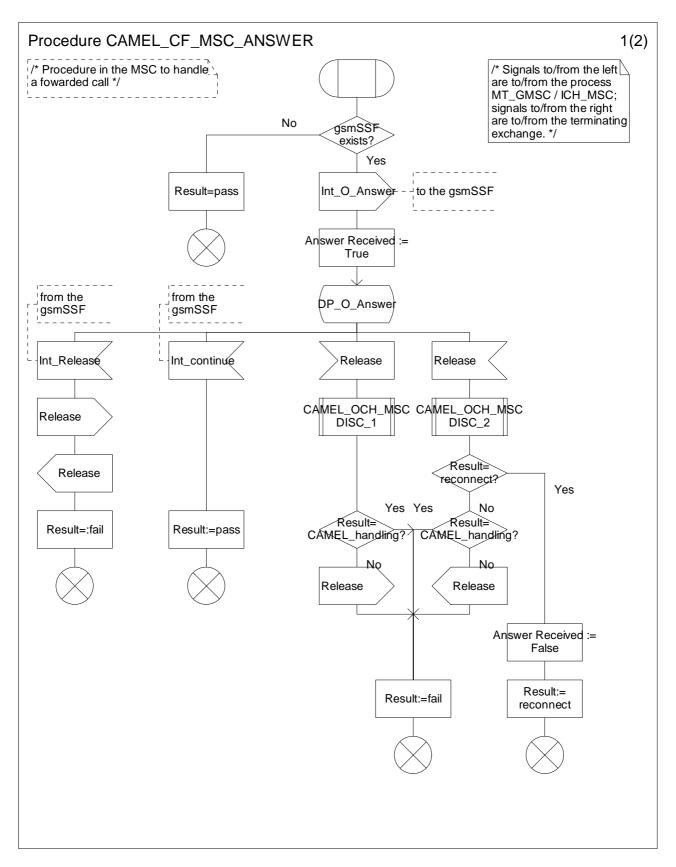


Figure 4.60a: Procedure CAMEL_CF_MSC_ANSWER (sheet 1)

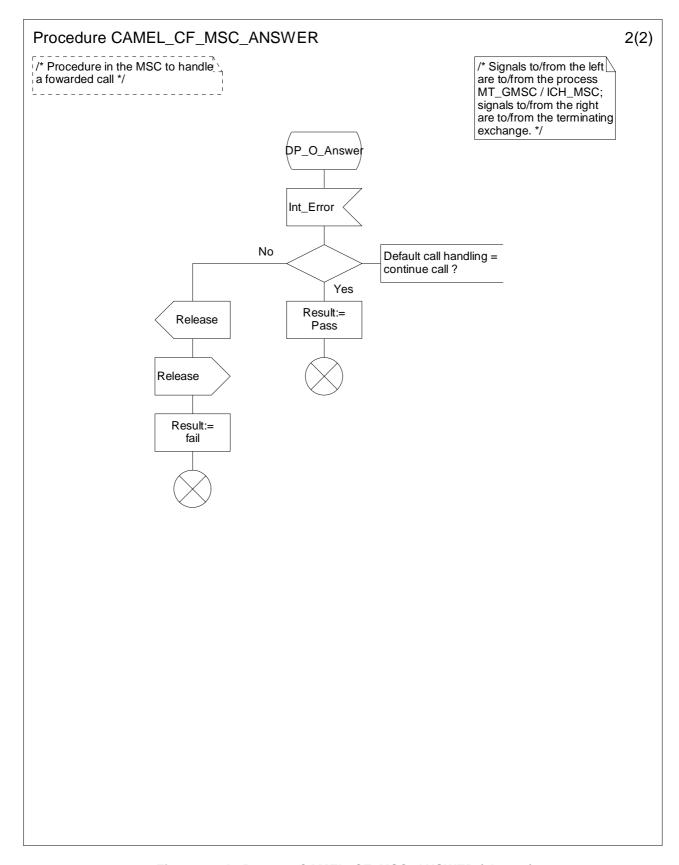


Figure 4.60b: Process CAMEL_CF_MSC_ANSWER (sheet 2)

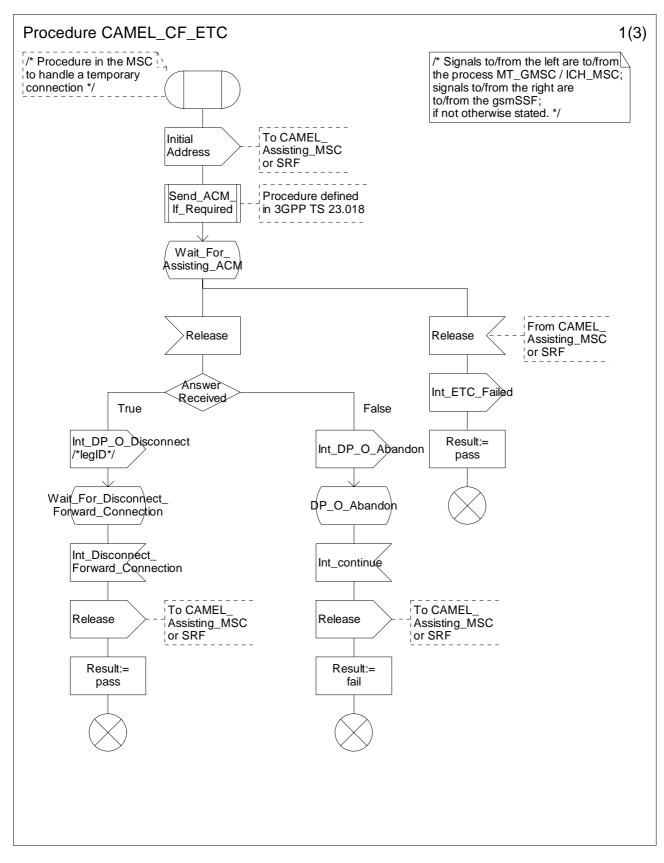


Figure 4.61a: Process CAMEL_CF_ETC (sheet 1)

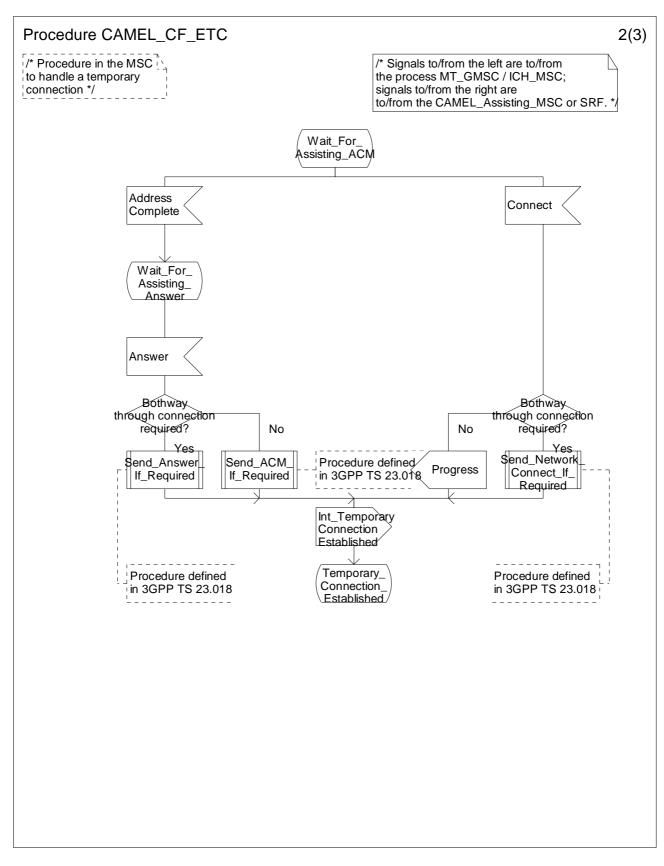


Figure 4.61b: Procedure CAMEL_CF_ETC (sheet 2)

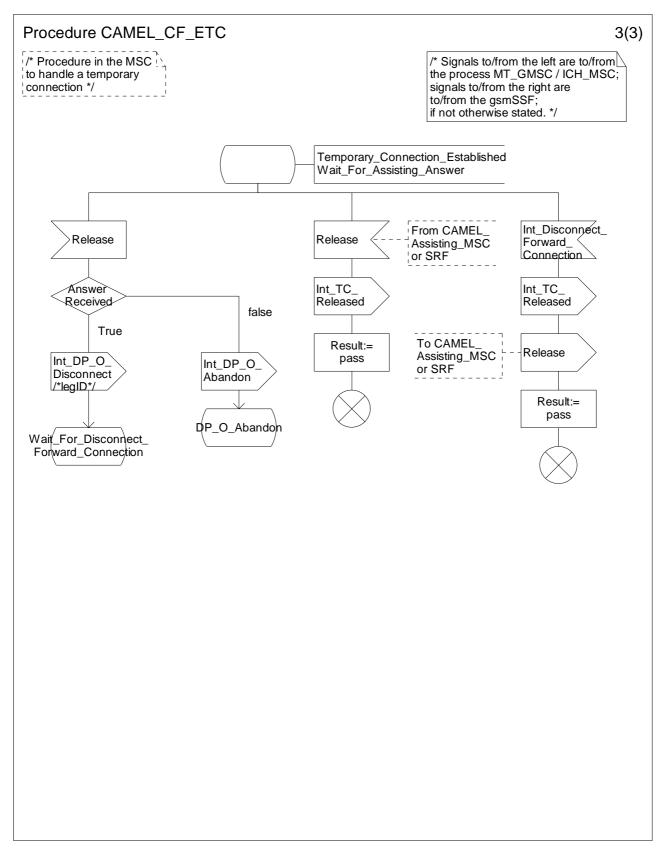


Figure 4.61c: Procedure CAMEL_CF_ETC (sheet 3)

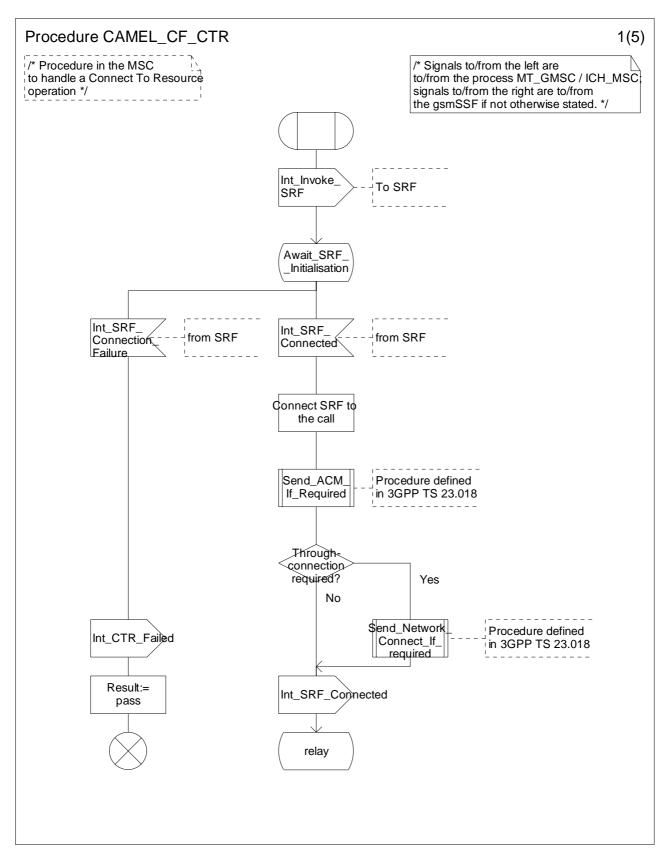


Figure 4.62a: Process CAMEL_CF_CTR (sheet 1)

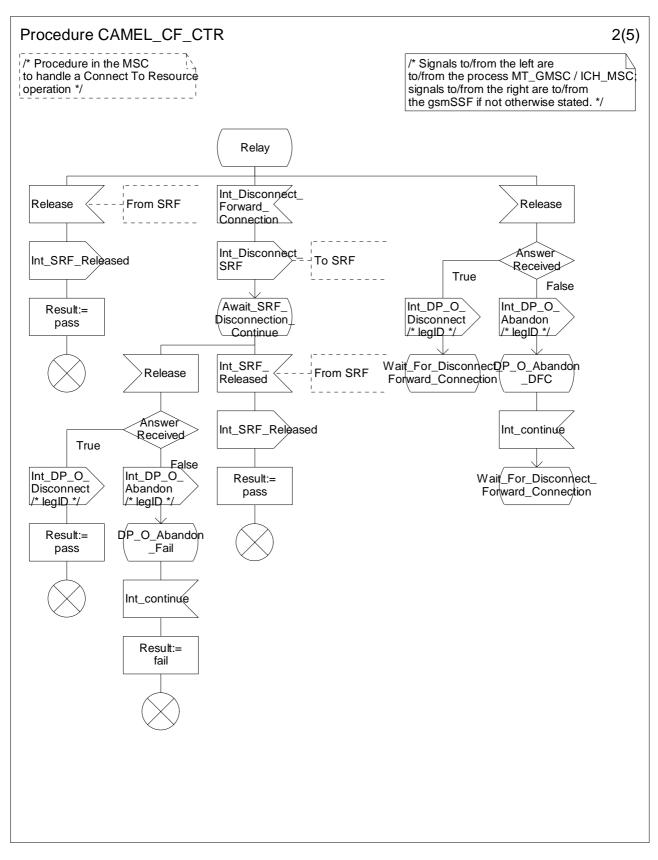


Figure 4.62b: Procedure CAMEL_CF_CTR (sheet 2)

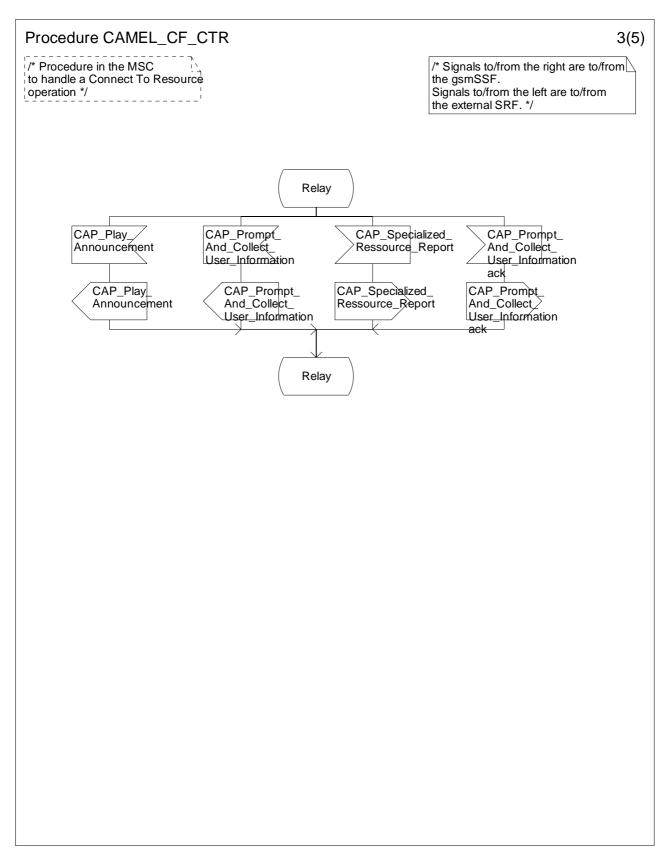


Figure 4.62c: Procedure CAMEL_CF_CTR (sheet 3)

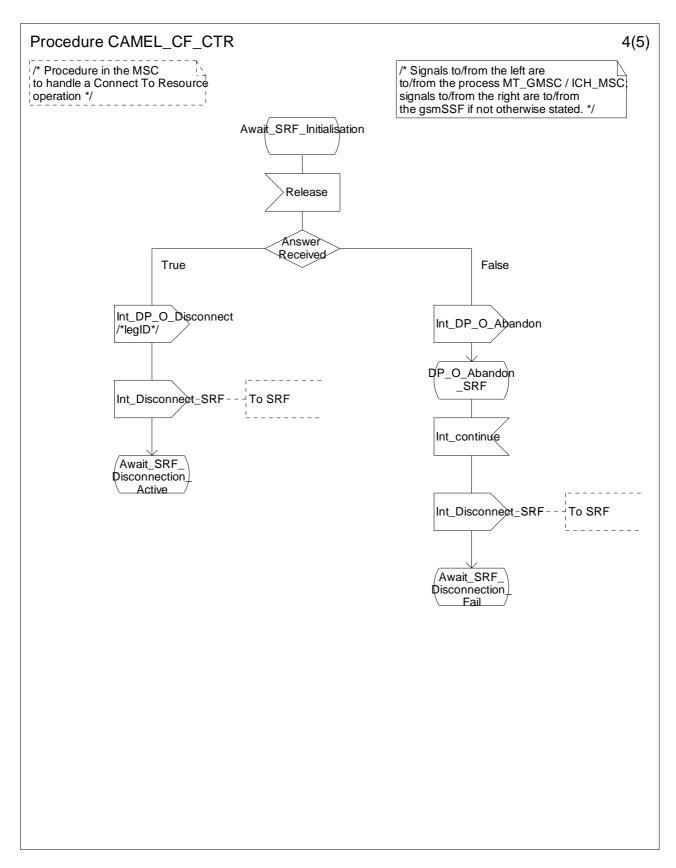


Figure 4.62d: Procedure CAMEL_CF_CTR (sheet 4)

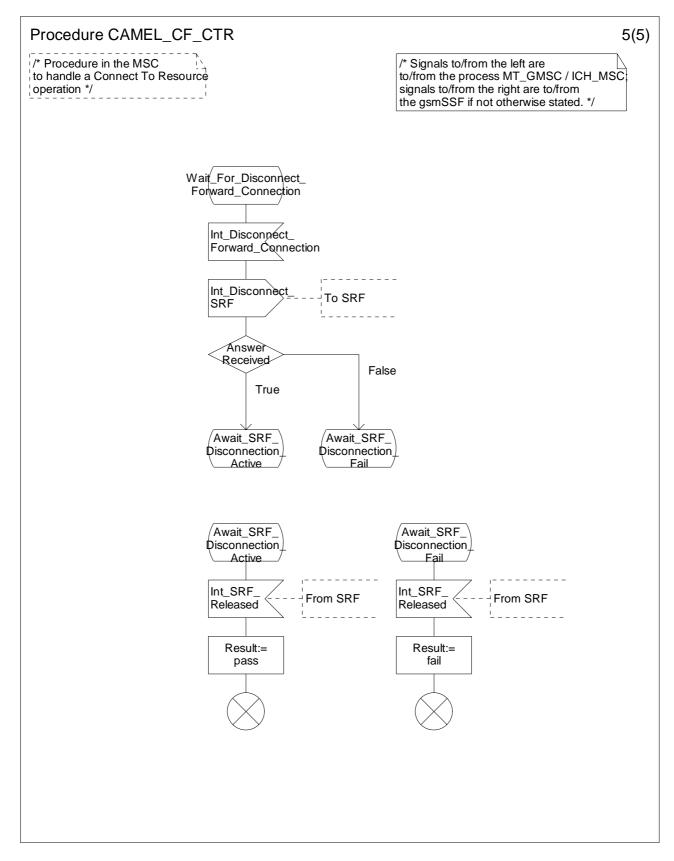


Figure 4.62e: Procedure CAMEL_CF_CTR (sheet 5)

4.5.6 Handling of mobile calls in the gsmSSF

Handling of mobile calls in the gsmSSF may involve the following process and procedures:

- gsmSSF;
- Check_Criteria;
- Connect_To_Resource;
- Handle_AC;
- Handle_ACR;
- Handle_CIR;
- Handle_CIR_leg;
- Complete_FCI_record;
- Complete_all_FCI_records;
- Handle_SCI;
- Handle_O_Answer;
- Handle_T_Answer.

The detailed error handling for the process gsmSSF and the associated procedures is specified in 3GPP TS 29.078 ([5]).

4.5.6.1 Information flow for call duration control

The following diagram shows the handling of the different timers that are used in the process gsmSSF and in the procedures Handle_AC, Handle_ACR, Handle_CIR. Timers Tssf, Tcp, Tsw, Tw and DELTA are defined in the process gsmSSF.

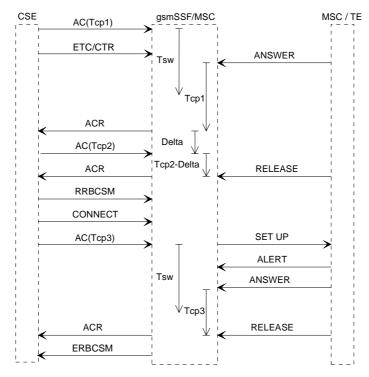


Figure 4.63: Information flow for call control duration

4.5.6.2 Behaviour of the gsmSSF in the process gsmSSF

The following paragraphs give details on the behaviour of the gsmSSF in the process gsmSSF.

4.5.6.2.1 Actions of the gsmSSF on receipt of CAP_Request_Report_BCSM_Event (at the state Waiting_For_Instructions)

The gsmSSF arms the requested EDP, if the arming rules are fulfilled and returns to state Waiting_For_Instructions.

The gsmSCF may request the monitoring for any one or more Answer, Busy, No Answer, Abandon, Route Select Failure and Disconnect Event of a party in the call.

4.5.6.2.2 Actions of the gsmSSF on receipt of CAP_Continue (at the state Waiting_For_Instructions)

An Int_Continue is sent to request the GMSC/MSC to continue call set-up as originally requested.

4.5.6.2.3 Actions of the gsmSSF on receipt of CAP_Release_Call (at the state Monitoring)

When a control relationship exists between the gsmSCF and gsmSSF (at least one EDP-R is armed), the gsmSCF may spontaneously instruct the gsmSSF to release the call at any time using the Release Call IF. The Release Call IF shall not be sent from the gsmSCF if only monitor relationship exists between the gsmSSF and the gsmSCF.

4.5.6.2.4 Actions of the gsmSSF on receipt of Int_DP_T_Busy or Int_DP_T_No_Answer including the parameter CF (at the state Monitoring)

If the handling of Int_DP_T_Busy or Int_DP_T_No_Answer including the parameter CF leads to the gsmSSF sending a CAP_Event_Report_BCSM to the gsmSCF, the gsmSSF shall include the parameter Call Forwarded as the Event Specific Information BCSM.

4.5.6.3 Procedure Handle_SCI

The following terminology has been used for e-parameters:

- Applicable and in use. The set of e-parameters is currently applicable and the set has been sent to the MS.
- Applicable but waiting. The set of e-parameters is currently applicable but the set has not yet been sent to the MS.
- Applicable but not in use. The set of e-parameters is currently applicable but it is not sent to the MS, e.g. because the Advice of Charge supplementary service is not subscribed.
- Stored. The set of e-parameters is not yet applicable. The stored set of e-parameters becomes applicable when a tariff switch occurs.
- 1) Precondition: before an answer event is detected and no Tsw running at DP Collected_Info or Terminating_Attempt_Authorised:
 - if 1 set of e-parameters received --> send to the MSC;
 - if 2 sets e-parameters received --> error;
 - if 1 set of e-parameters and Tariff Switch received --> error;
 - if 2 sets of e-parameters and Tariff Switch received --> send 1st to the MSC/start Tsw/store 2nd.
- 2) Precondition: before an answer event is detected and Tsw running and no e-parameters at DP Collected_Info or Terminating_Attempt_Authorised:
 - if 1 set of e-parameters received --> error, no e-parameters stored;
 - if 2 sets e-parameters received --> send 1st to the MSC/store 2nd;

- if 1 set of e-parameters and Tariff Switch received --> error;
- if 2 sets of e-parameters and Tariff Switch received --> error.
- 3) Precondition: before an answer event is detected and Tsw running and e-parameters stored at DP Collected_Info or Terminating_Attempt_Authorised:
 - if 1 set of e-parameters received --> error;
 - if 2 sets e-parameters received --> error;
 - if 1 set of e-parameters and Tariff Switch received --> error;
 - if 2 sets of e-parameters and Tariff Switch received --> error.
- 4) Precondition: after an answer event is detected and no Tsw running:
 - if 1 set of e-parameters received --> send to the MSC;
 - if 2 sets e-parameters received --> error;
 - if 1 set of e-parameters and Tariff Switch received --> start Tsw/store set;
 - if 2 sets of e-parameters and Tariff Switch received --> error.
- 5) Precondition: after an answer event is detected and Tsw running and no e-parameters:
 - if 1 set of e-parameters received --> store e-parameters;
 - if 2 sets e-parameters received --> error;
 - if 1 set of e-parameters and Tariff Switch received --> error;
 - if 2 sets of e-parameters and Tariff Switch received --> error.
- 6) Precondition: after an answer event is detected and Tsw running and e-parameters stored:
 - if 1 set of e-parameters received --> error;
 - if 2 sets e-parameters received --> error;
 - if 1 set of e-parameters and Tariff Switch received --> error;
 - if 2 sets of e-parameters and Tariff Switch received --> error.
- 7) Precondition: call processing is suspended at DP Analysed_Information:
 - if 1 set of e-parameters received --> send to the MSC;
 - if 2 sets e-parameters received --> error;
 - if 1 set of e-parameters and Tariff Switch received --> error;
 - if 2 sets of e-parameters and Tariff Switch received --> send 1st to the MSC/start Tsw/store 2nd.
- NOTE 1: The MSC shall store the received e-parameters to be sent subsequently to the MS. The MSC shall send these e parameters to the MS in a Connect message or in a Facility message.
- NOTE 2: Dialled service gsmSCF can only give e-parameter(s)/Tsw when it is not given previously by Subscriber Service gsmSCF. After Dialled service gsmSCF gives e-parameter(s)/Tsw, Subscriber Service gsmSCF shall not give further on-line charging instructions (i.e. Send Charging Information and Apply Charging).

For D-CSI, this is ensured by service subscription restriction by a home network operator. For N-CSI, this is ensured by a roaming agreement between home network operator and visited network operator or is only applicable within a home network.

NOTE 3: When a CSE relationship is closed then the *stored* e-parameters given by that dialogue are discarded. Any Tariff Switch timer (Tsw) is also stopped when the CSE relationship is closed. If the CSE has given any e-parameters which are not *stored* but which are applicable (regardless of whether they are *applicable and in use, applicable but waiting,* or *applicable but not in use*) when the CSE relationship is closed, those e-parameters are also valid after the CSE relationship is closed. If any subsequent CAP dialogues give e-parameters those new e-parameters shall overwrite the applicable e-parameters given by the preceding CAP dialogues.

4.5.6.4 Process gsmSSF and procedures

The call gap operation can only be received for an opened transaction between the gsmSSF and the gsmSCF.

cess gsmSSF	1(33)
vocation of gsmSSF in MO, VT or CF call case. */	
/* Timers used in the gsmSSF process:	
 Tssf: Application timer in the ssf. Tcp: Timer for call period. This timer measures the duration of a call period. Tsw: Timer for tariff switch. At the expiration of this timer, a new tariff switch shall be started. Tw: Warning timer. At the expiration of this timer, a warning tone shall be played to the calling party. DELTA: time, measured in the gsmSSF, elapsed between the time an ApplyChargingReport operation is send to the gsmSCF and an ApplyCharging operation is received from the gsmSCF. Tccd: Control of call duration timer. This timer supervises if after sending of ACR a new AC is received. 	
Tccd has a value range of 1 to 20 seconds. Ranges for the default values for Tssf. - non user interaction Tssf timer value: 1 second to 20 seconds - user interaction Tssf timer value: 1 minute to 30 minutes */	
/* TASK definition: The sending of an Application_Begin signal opens a new relationship to the gsmSCF. The sending of an Application_End or Abort signal terminates the relationship to the gsmS	SCF.
*/	
/* Decision box definitions (1)	4
'armed TDPs for this CSI?' It is questioned whether or not the ongoing call can encounter further TDPs which are indicated in the current CSI.	
'Call to be released?' It is questioned whether or not the ongoing call will be released imediately after gsmSSF has responded; that is the ongoing call will not send any signals furtheron to the gsmSSF NOTE: In this case the gsmSSF shall also go to idle.	
*/	
Ν	
/* Decision box definitions (2) Thefollowing decisions are used by procedures in CCF.	
'gsmSSF invoked?' Is the gsmSSF process in any state other than Idle?	
*/	

Figure 4.64a: Process gsmSSF (sheet 1)

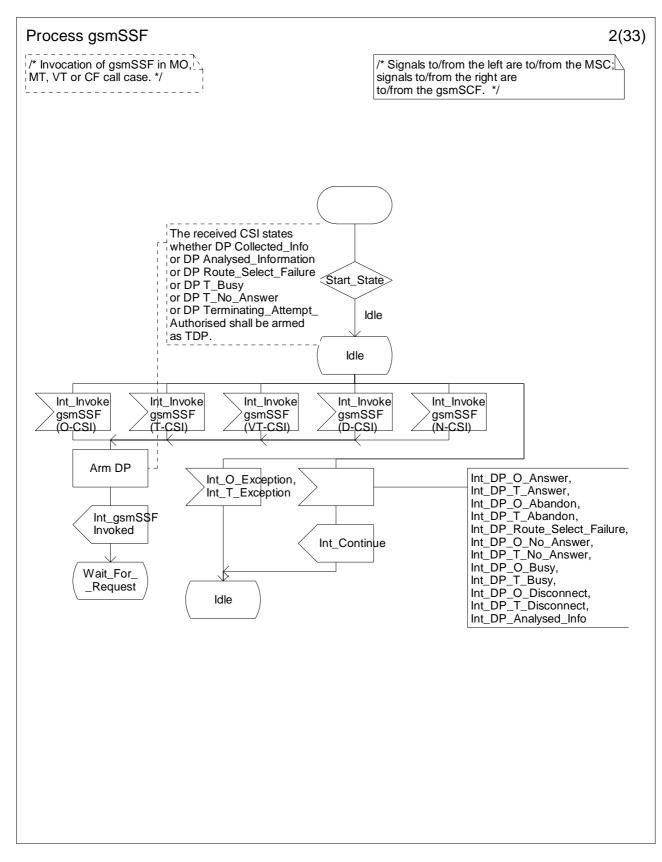


Figure 4.64b: Process gsmSSF (sheet 2)

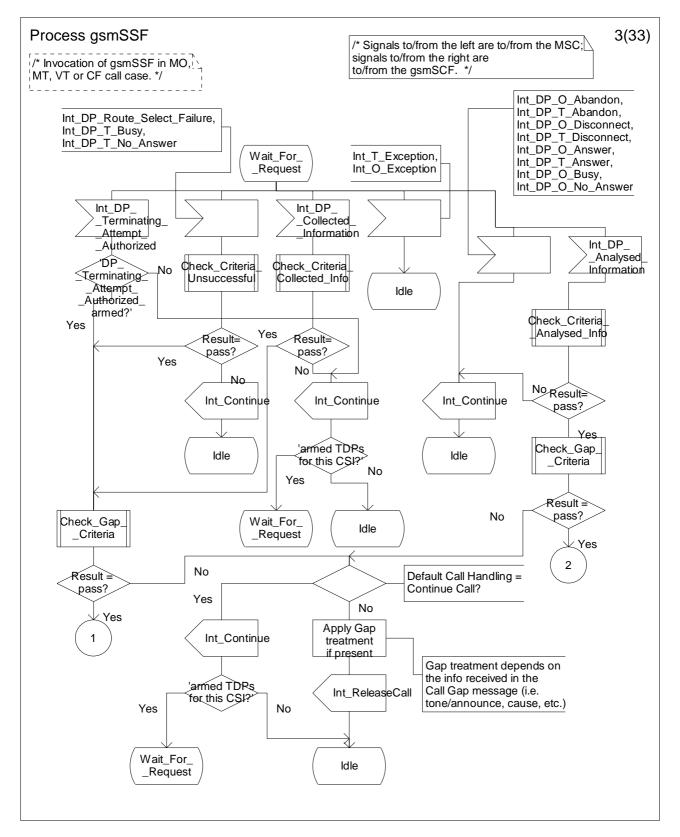


Figure 4.64c: Process gsmSSF (sheet 3)

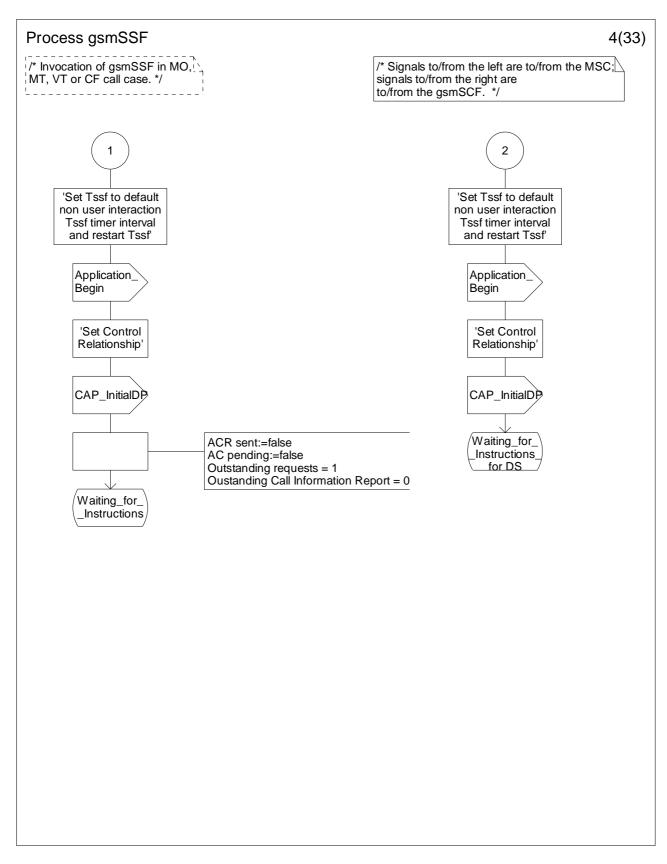


Figure 4.64d: Process gsmSSF (sheet 4)

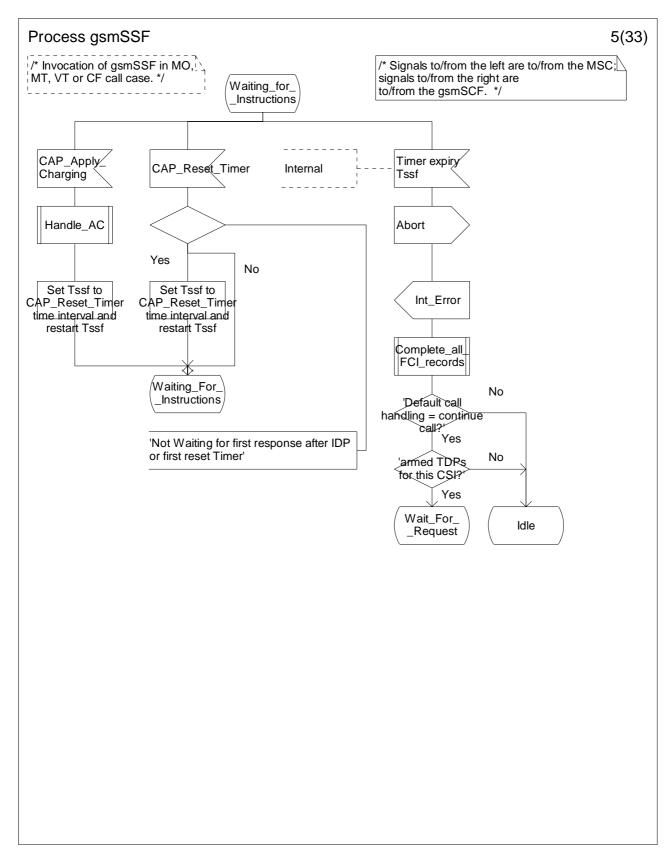


Figure 4.64e: Process gsmSSF (sheet 5)

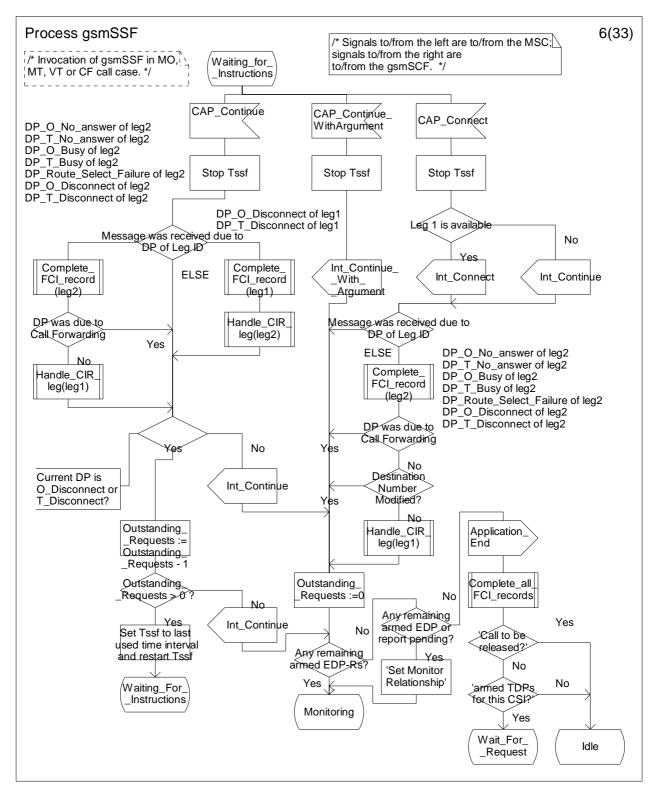


Figure 4.64f: Process gsmSSF (sheet 6)

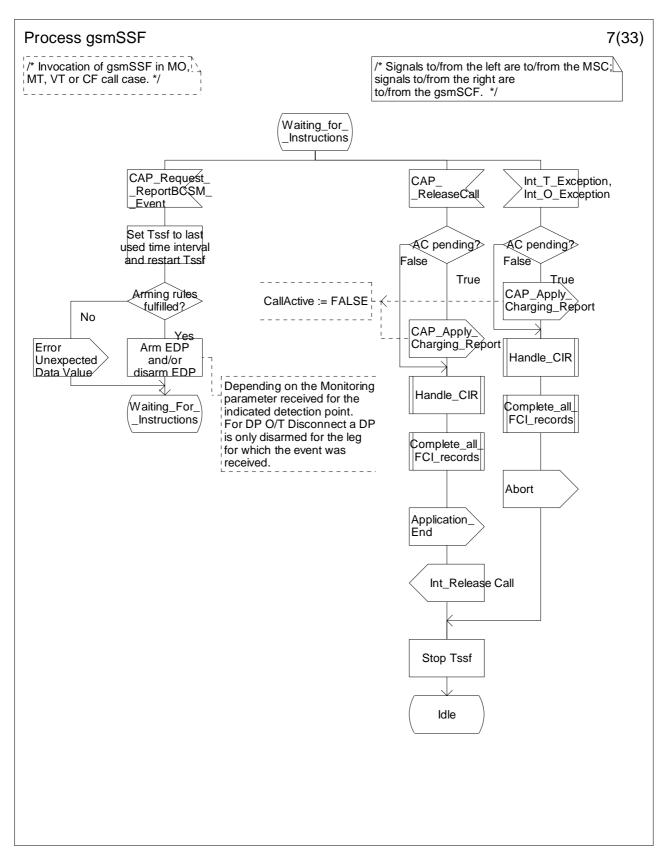


Figure 4.64g: Process gsmSSF (sheet 7)

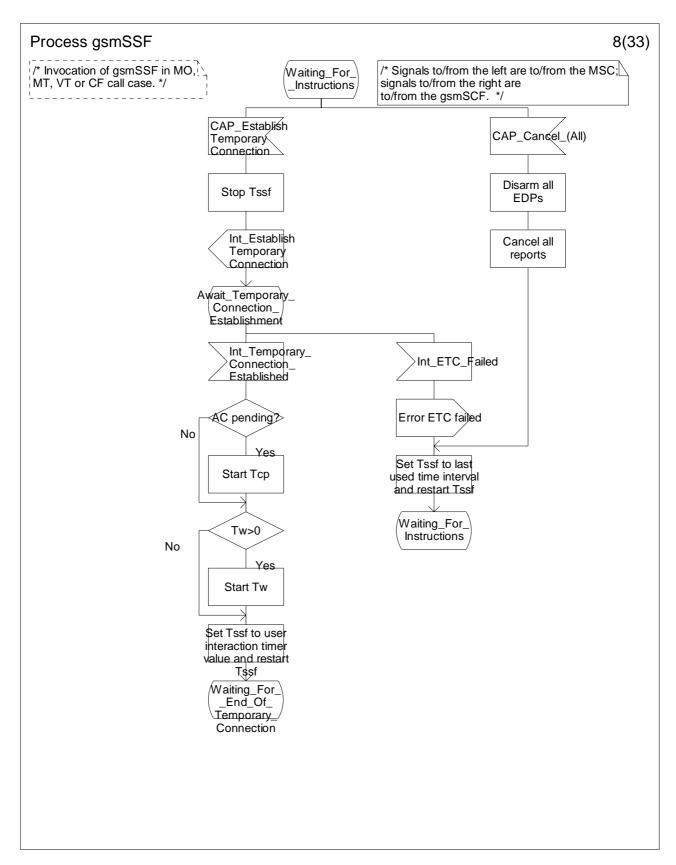


Figure 4.64h: Process gsmSSF (sheet 8)

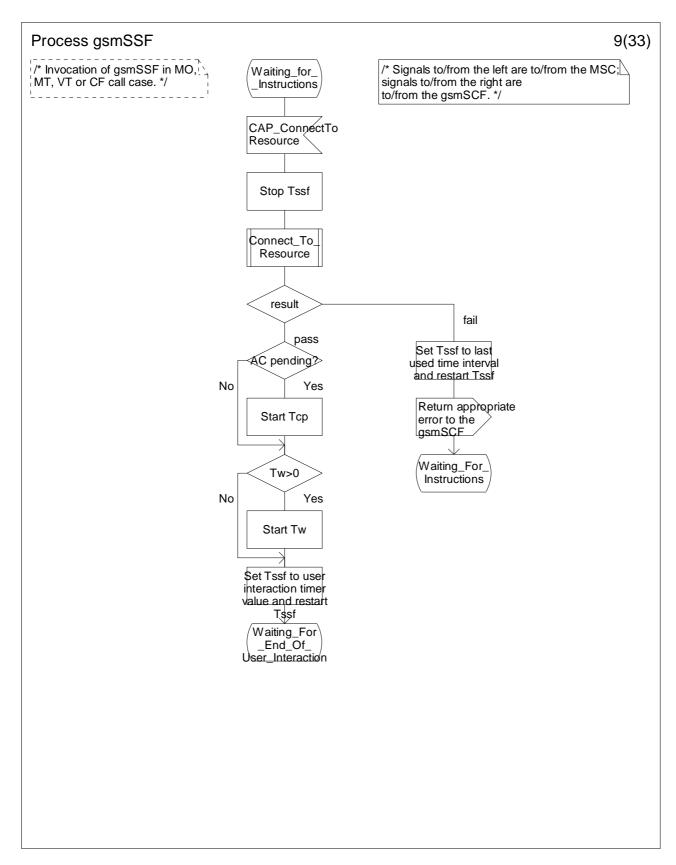


Figure 4.64i: Process gsmSSF (sheet 9)

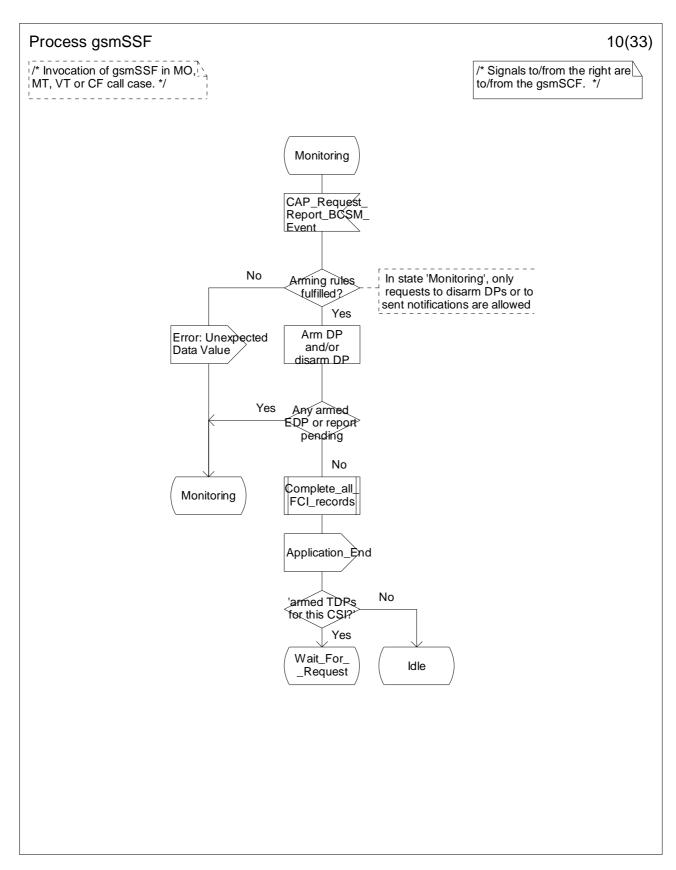


Figure 4.64j: Process gsmSSF (sheet 10)

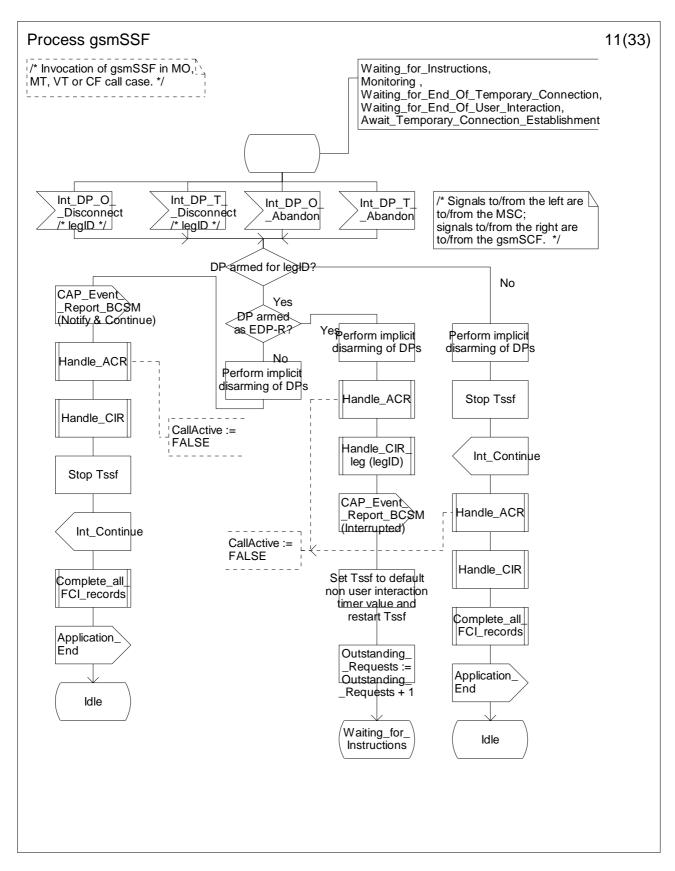


Figure 4.64k: Process gsmSSF (sheet 11)

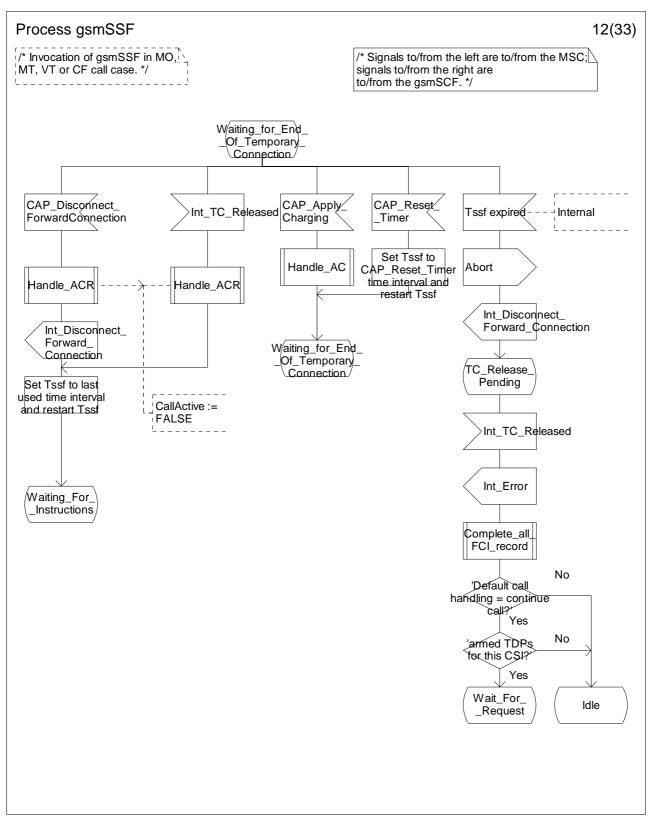


Figure 4.64I: Process gsmSSF (sheet 12)

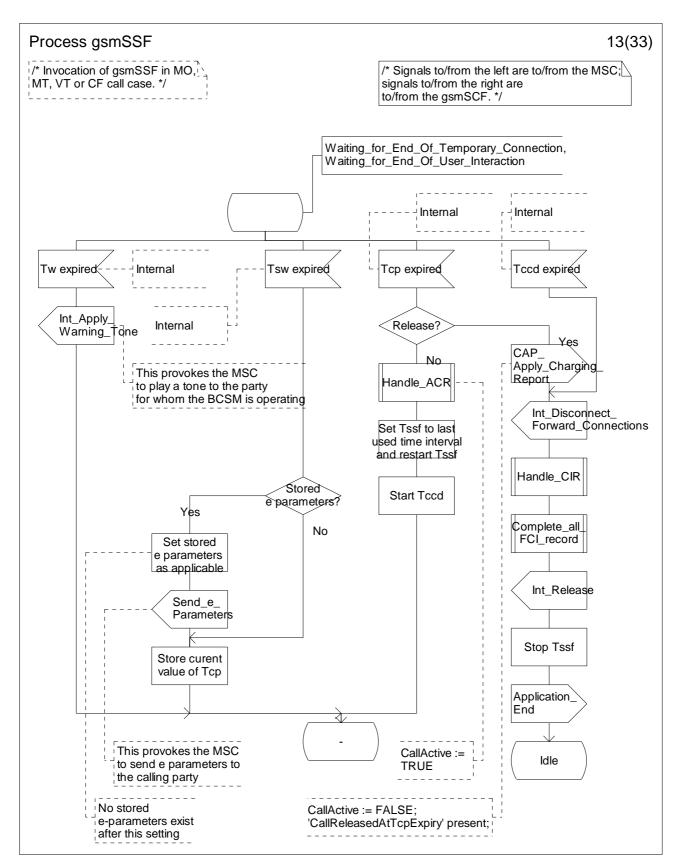


Figure 4.64m: Process gsmSSF (sheet 13)

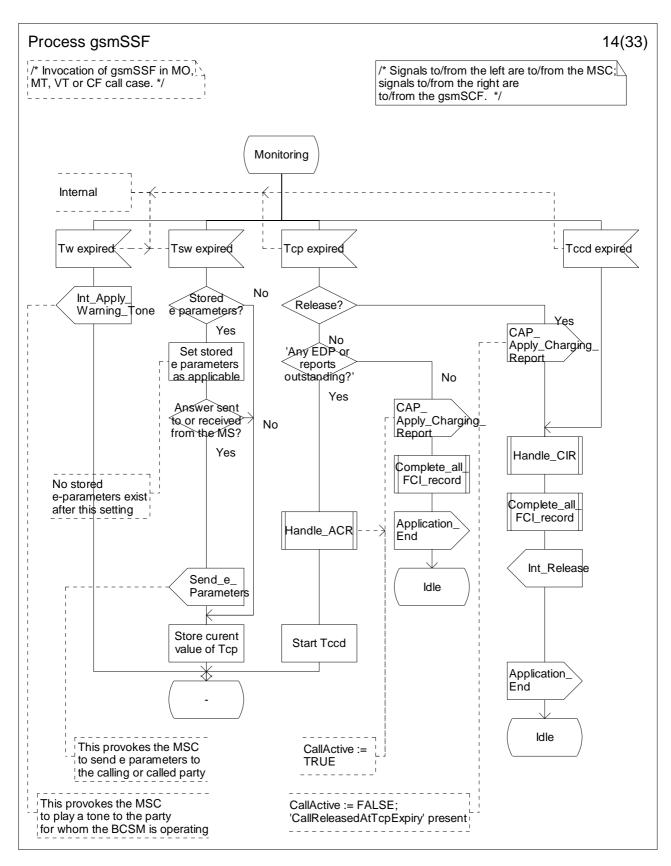


Figure 4.64n: Process gsmSSF (sheet 14)

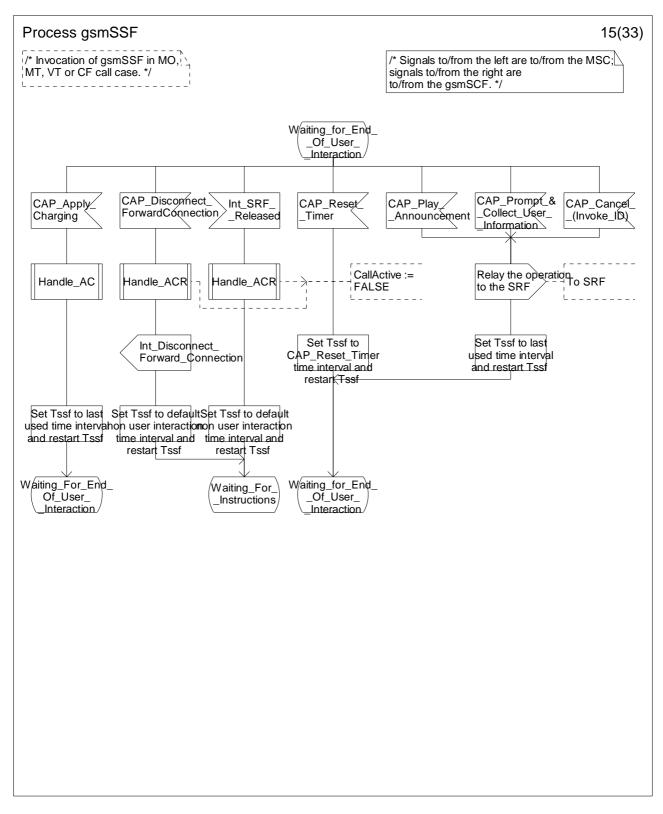


Figure 4.64o: Process gsmSSF (sheet 15)

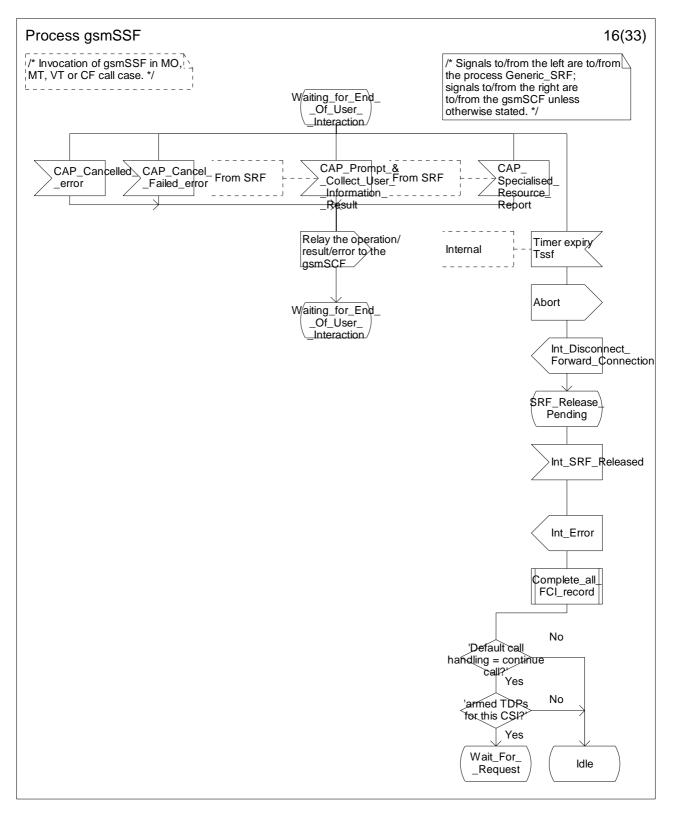


Figure 4.64p: Process gsmSSF (sheet 16)

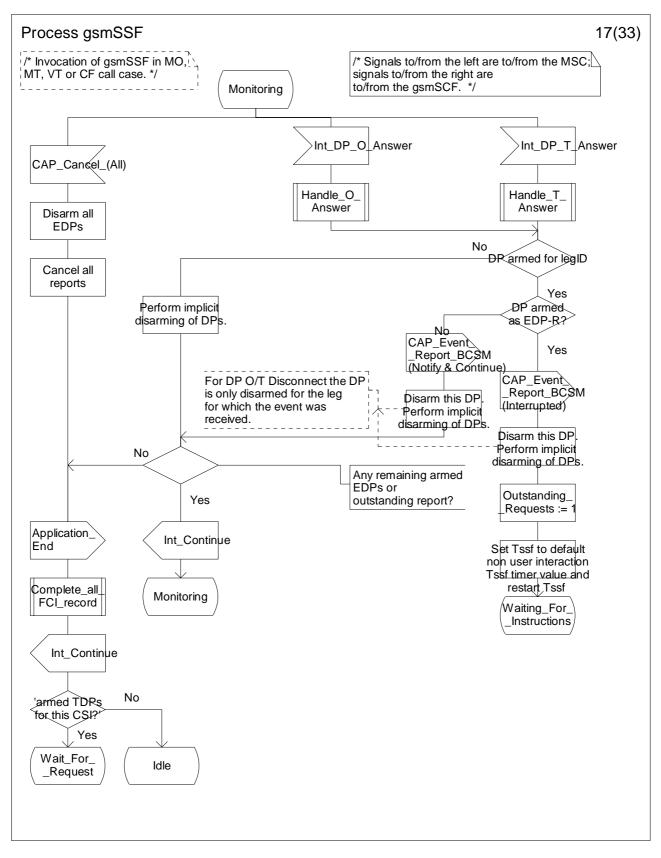


Figure 4.64q: Process gsmSSF (sheet 17)

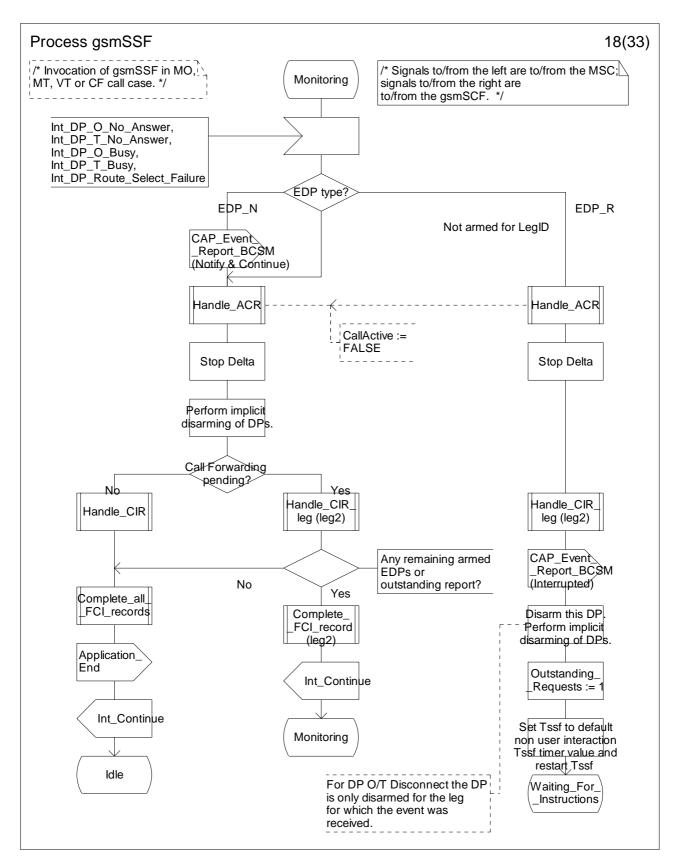


Figure 4.64r: Process gsmSSF (sheet 18)

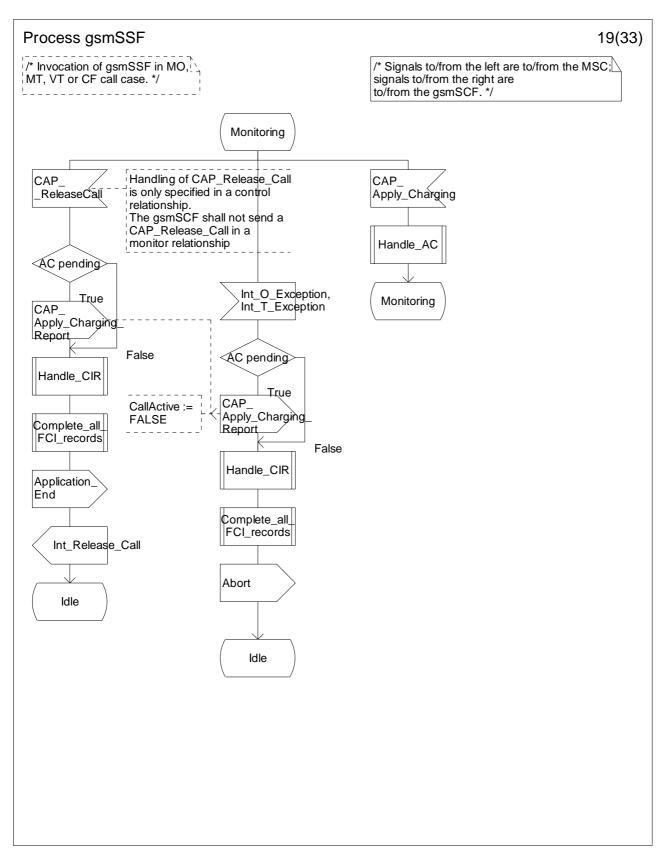


Figure 4.64s: Process gsmSSF (sheet 19)

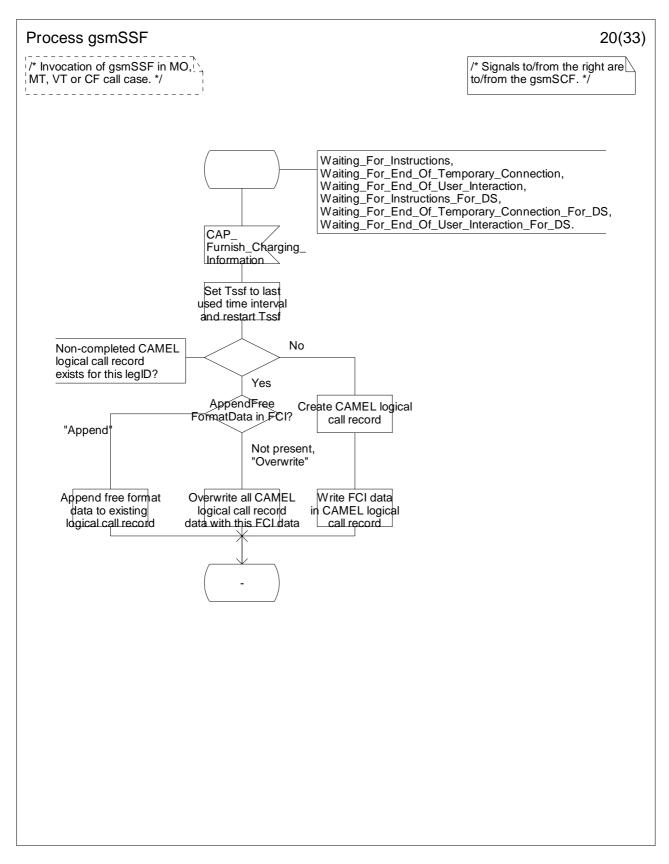


Figure 4.64t: Process gsmSSF (sheet 20)

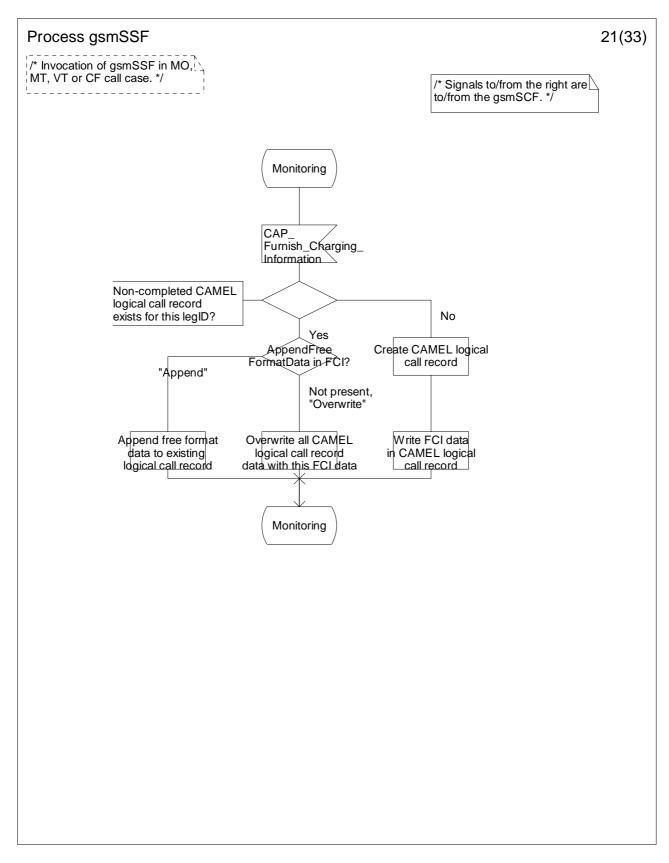


Figure 4.64u: Process gsmSSF (sheet 21)

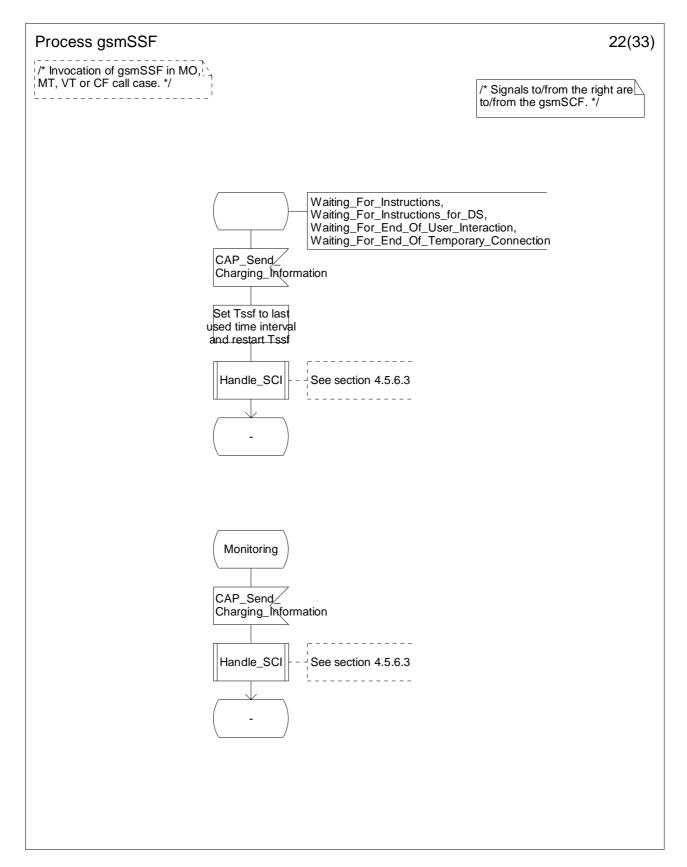


Figure 4.64v: Process gsmSSF (sheet 22)




Figure 4.64w: Process gsmSSF (sheet 23)

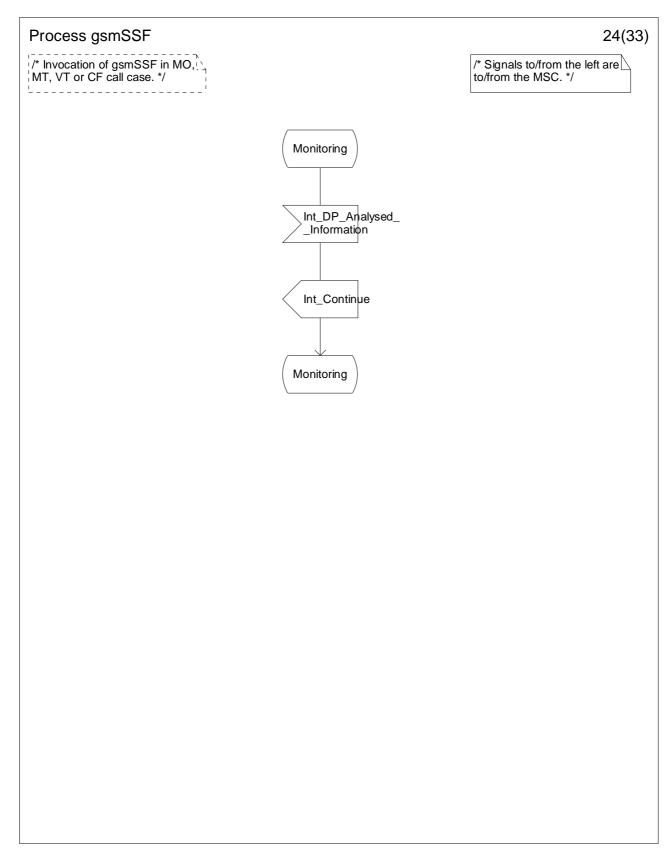


Figure 4.64x: Process gsmSSF (sheet 24)

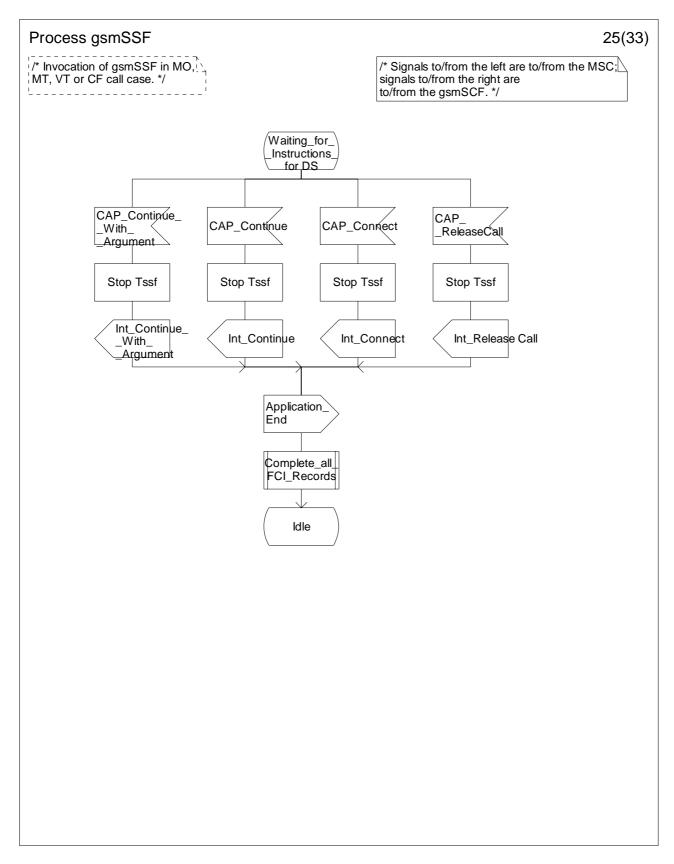


Figure 4.64y: Process gsmSSF (sheet 25)

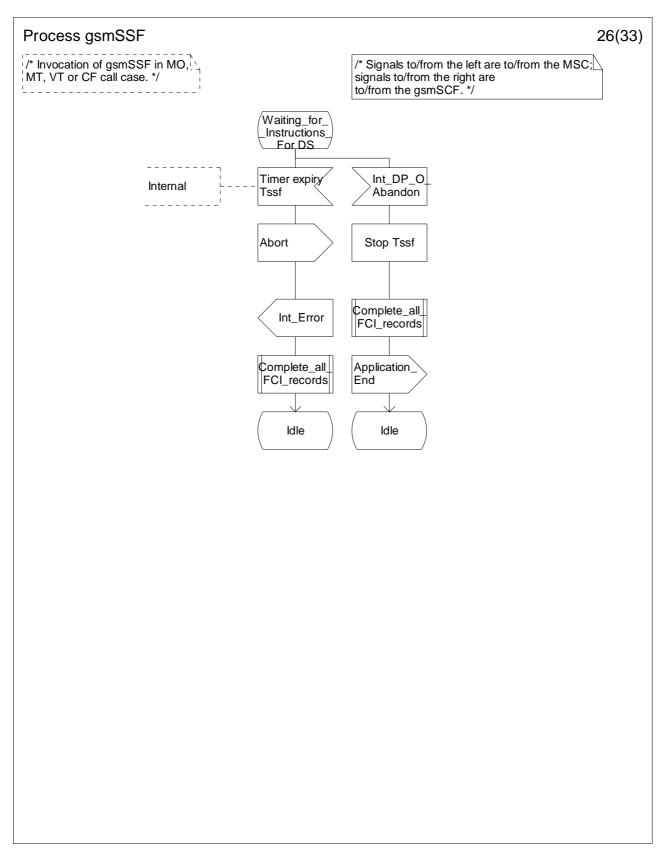


Figure 4.64z: Process gsmSSF (sheet 26)

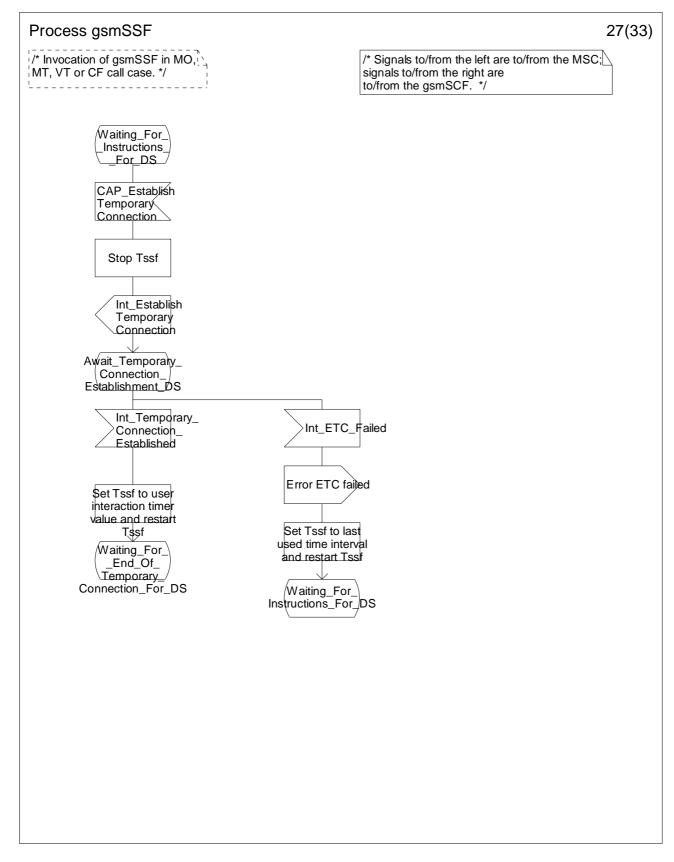


Figure 4.64aa: Process gsmSSF (sheet 27)

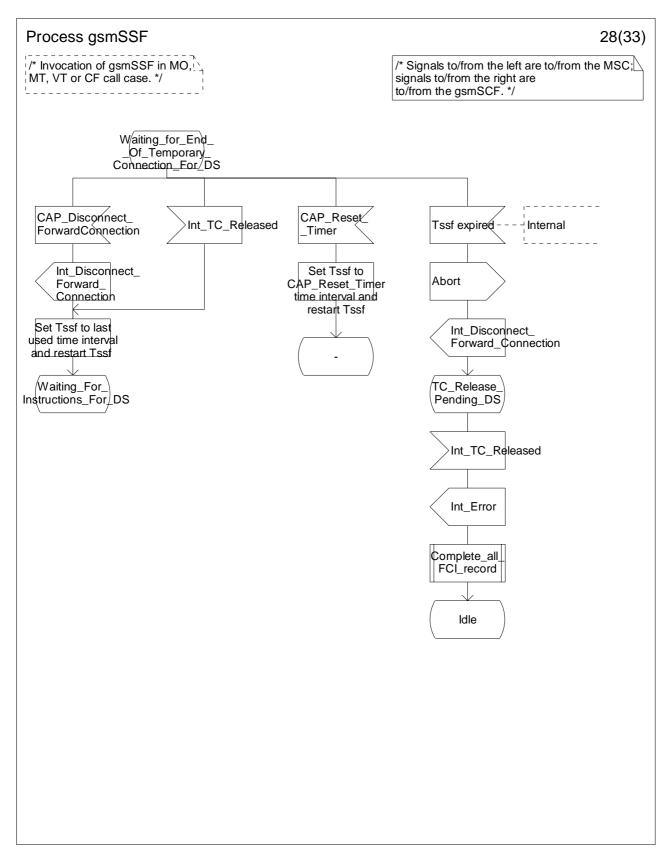


Figure 4.64bb: Process gsmSSF (sheet 28)

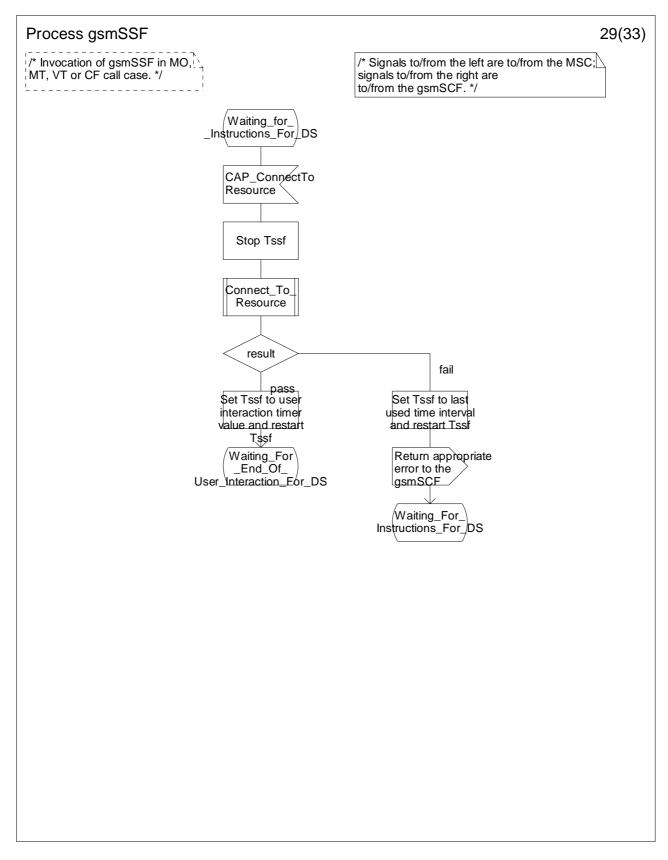


Figure 4.64cc: Process gsmSSF (sheet 29)




Figure 4.64dd: Process gsmSSF (sheet 30)

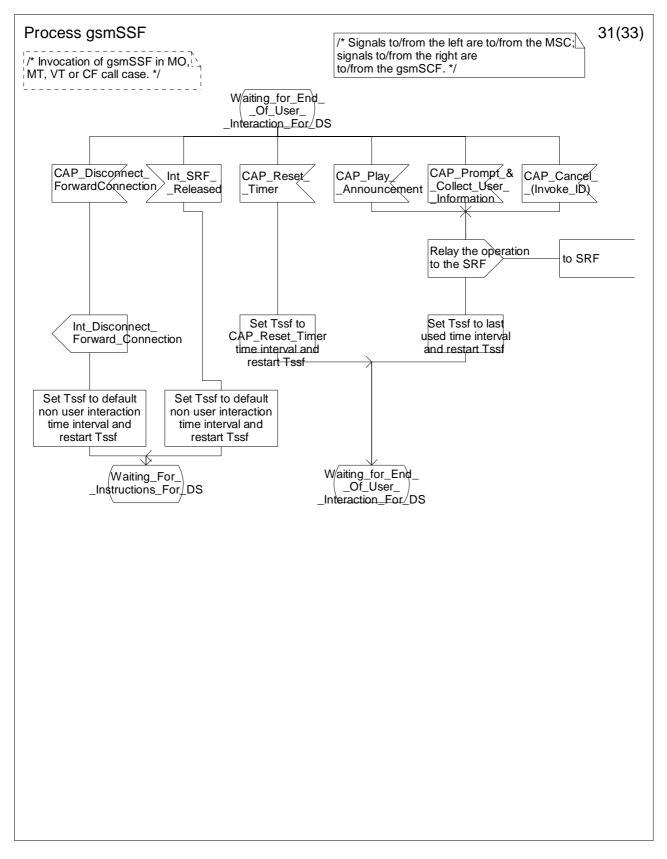


Figure 4.64ee: Process gsmSSF (sheet 31)

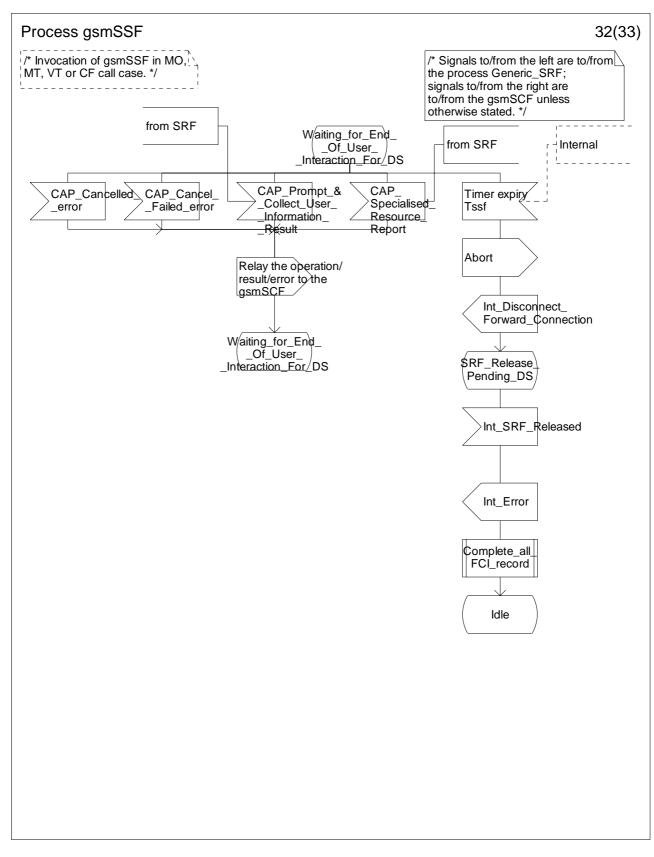


Figure 4.64ff: Process gsmSSF (sheet 32)

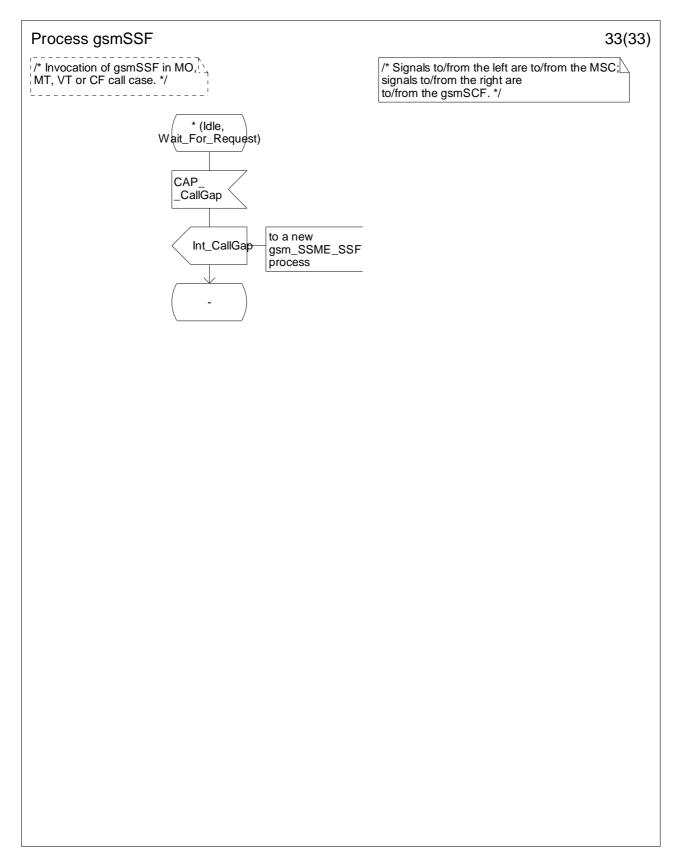


Figure 4.64gg: Process gsmSSF (sheet 33)

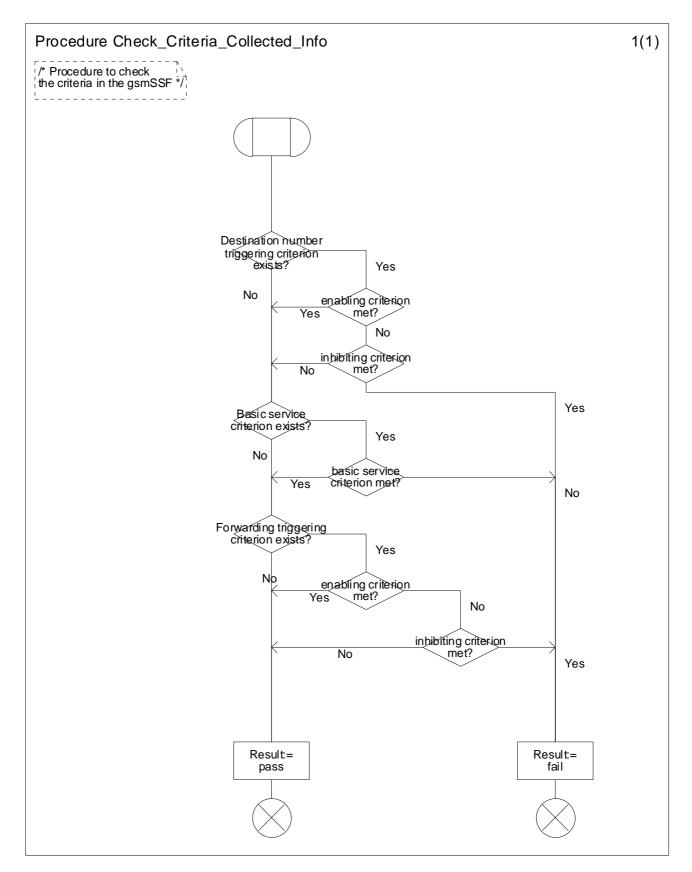


Figure 4.65: Procedure Check_Criteria_Collected_Info(sheet 0)

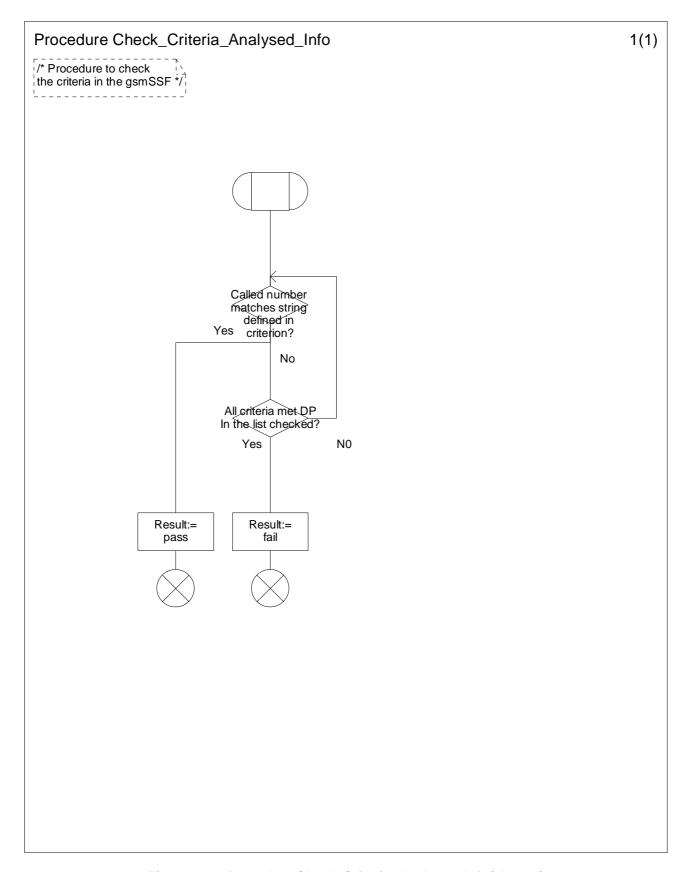


Figure 4.66: Procedure Check_Criteria_Analysed_Info(sheet 0)

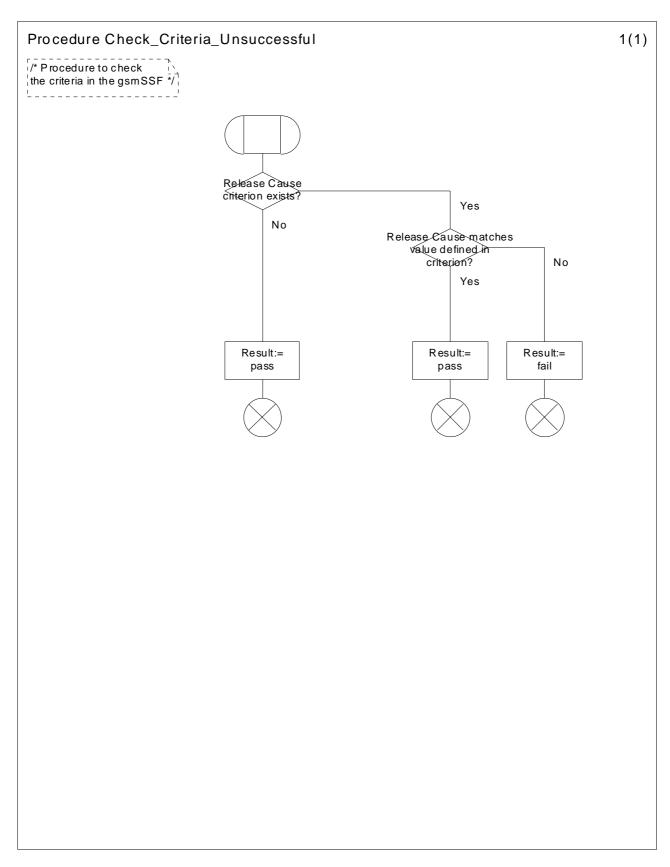


Figure 4.67: Procedure Check_Criteria_Unsuccessful(sheet 0)

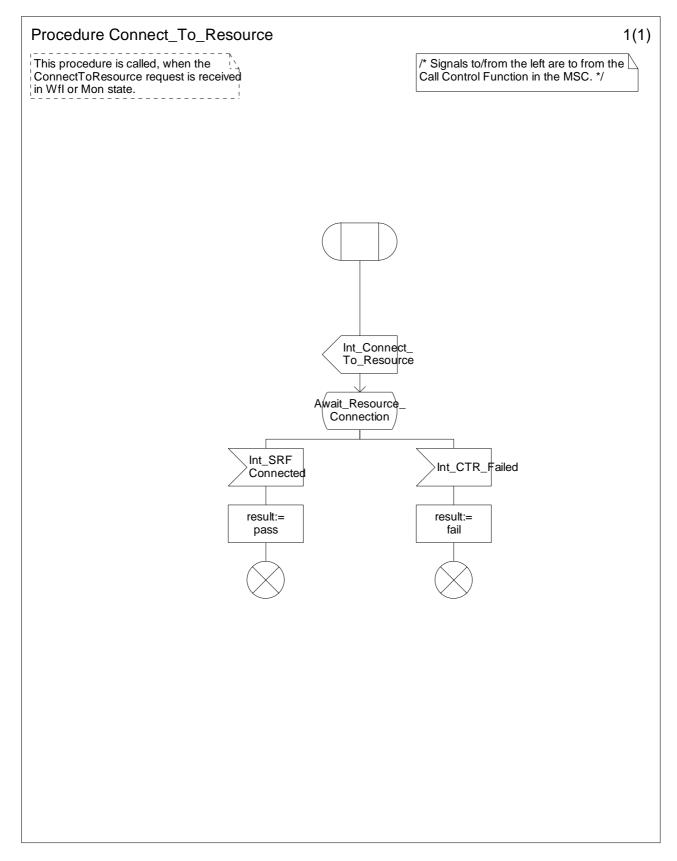


Figure 4.68: Procedure Connect_To_Resource (sheet 0)

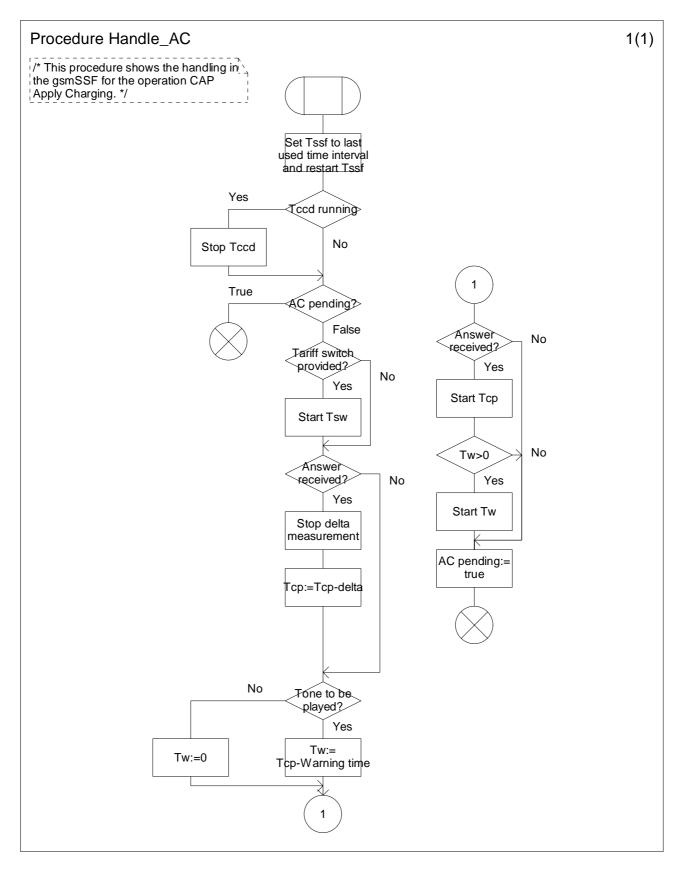


Figure 4.69: Procedure Handle_AC (sheet 1)

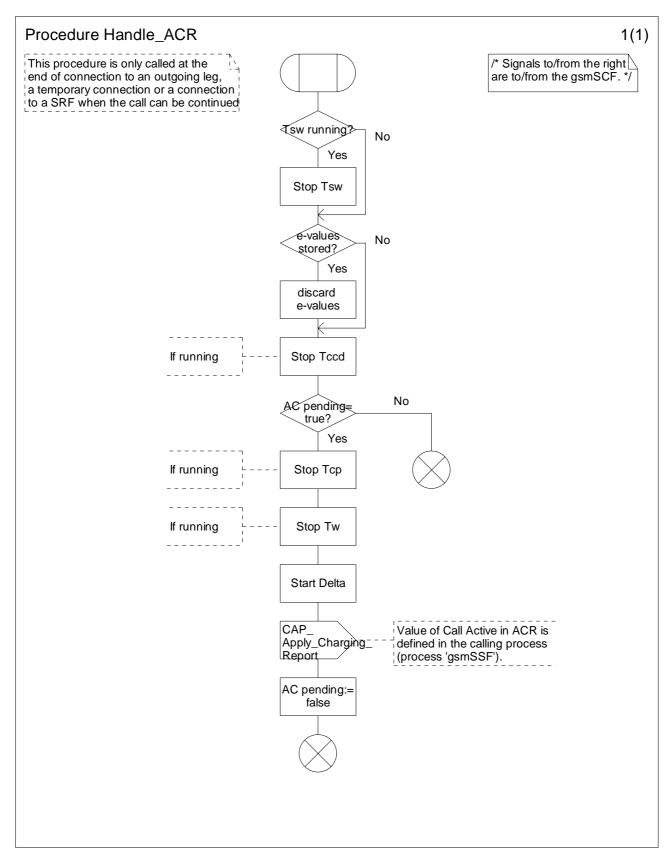


Figure 4.70: Procedure Handle_ACR (sheet 1)

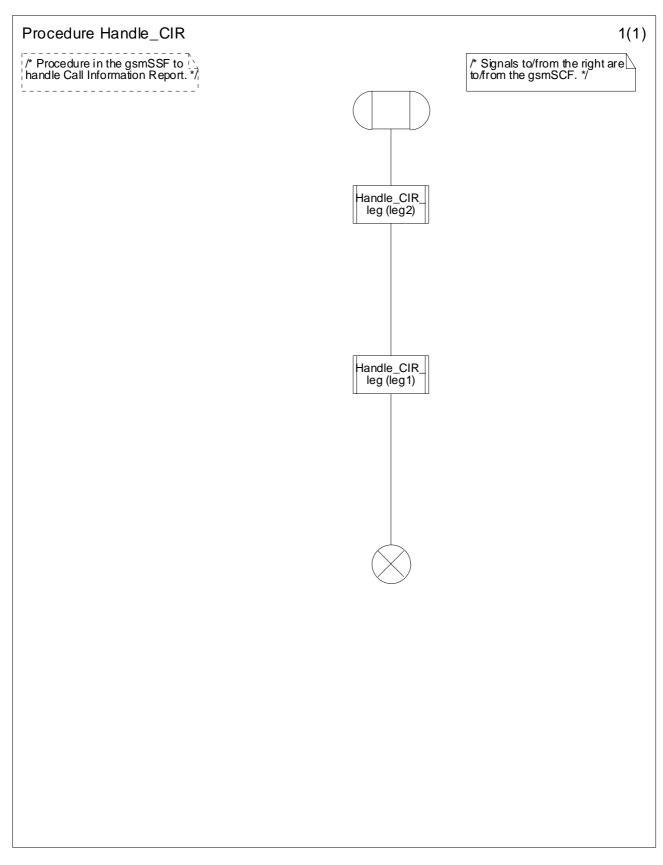


Figure 4.71: Procedure Handle_CIR (sheet 1)

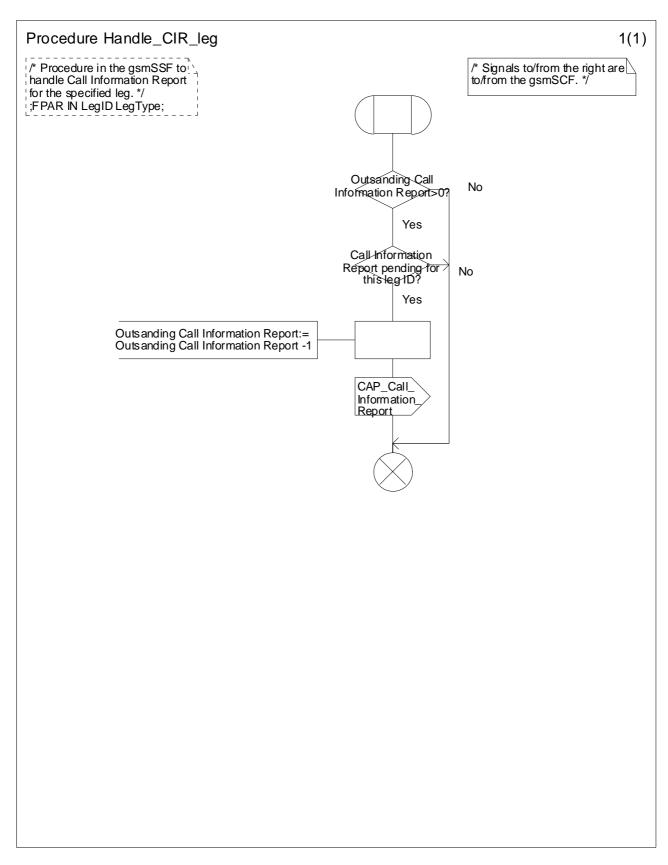


Figure 4.72: Procedure Handle_CIR_leg (sheet 1)

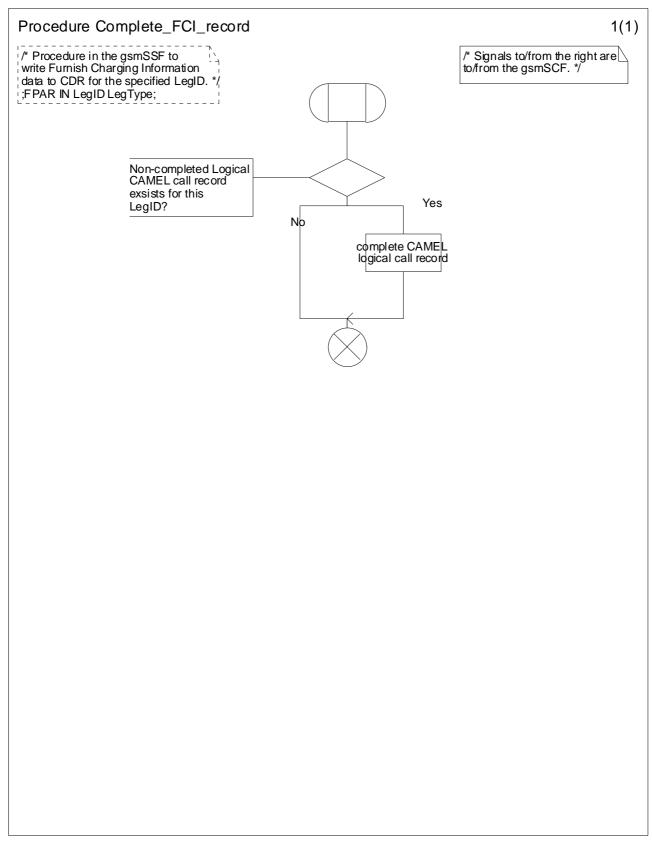


Figure 4.73: Procedure Complete_FCI_record (sheet 1)

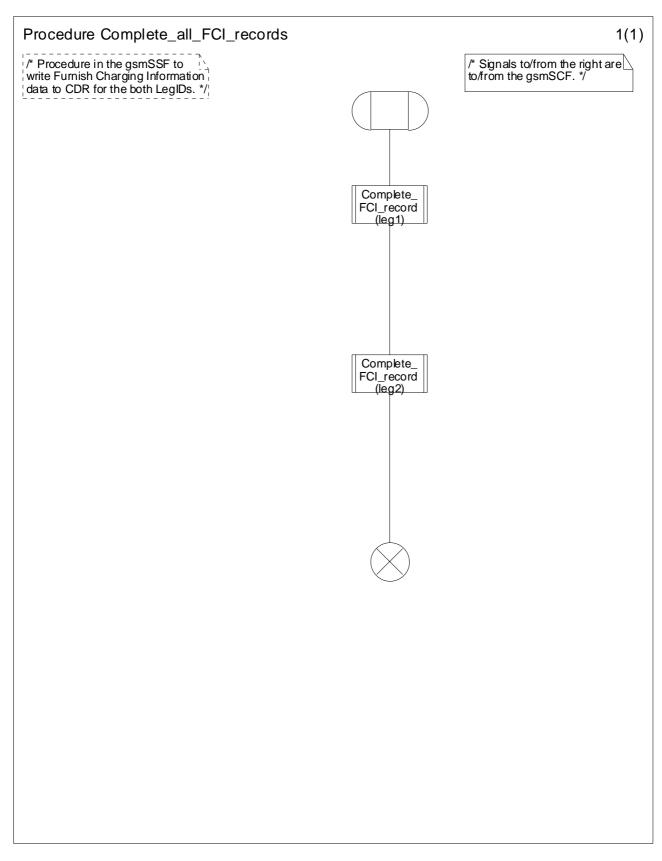


Figure 4.74: Procedure Complete_all_FCI_records (sheet 1)

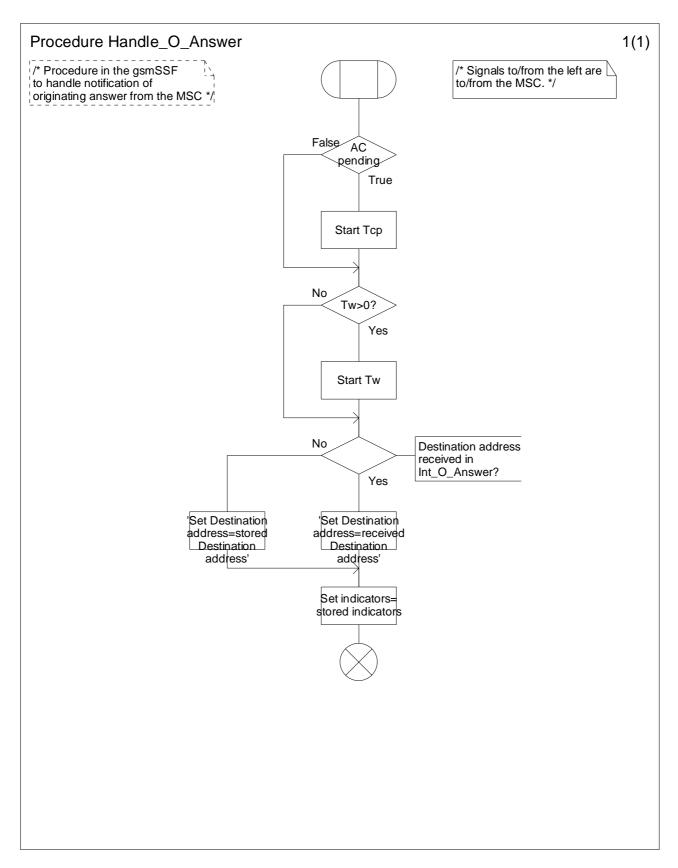


Figure 4.75: Procedure Handle_O_Answer (sheet 1)

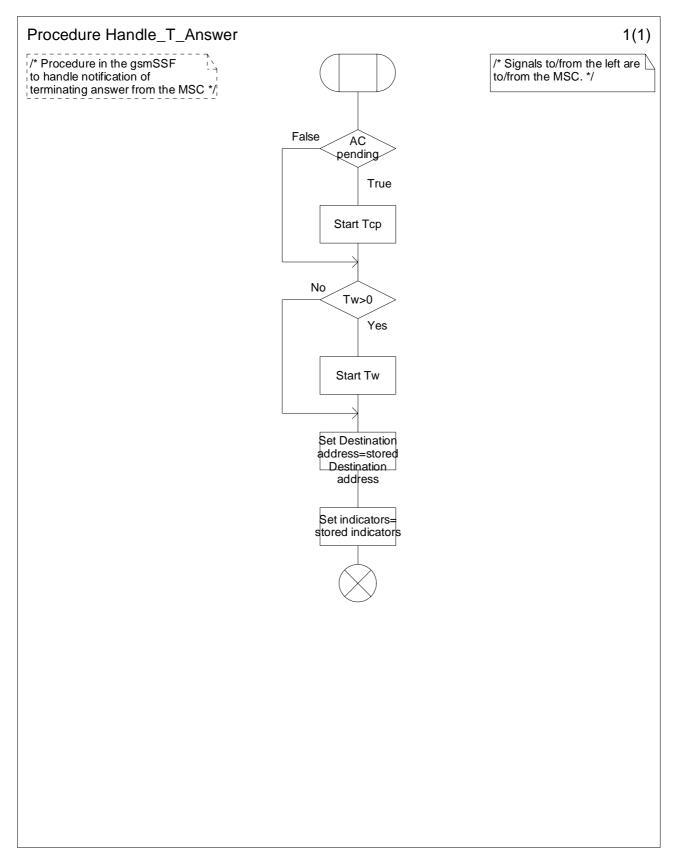


Figure 4.76: Procedure Handle_T_Answer (sheet 1)

4.5.6.5 Process gsmSSF_SSME_FSM and procedures

One process is instantiated for each Call Gap message received from a gsmSCF.

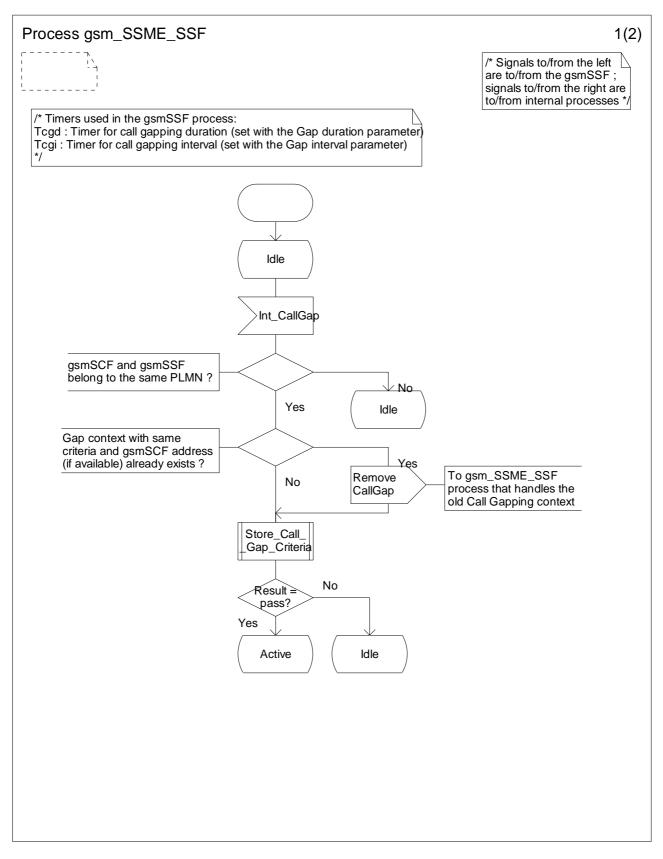


Figure 4.77a: Process gsm_SSME_SSF (sheet 1)

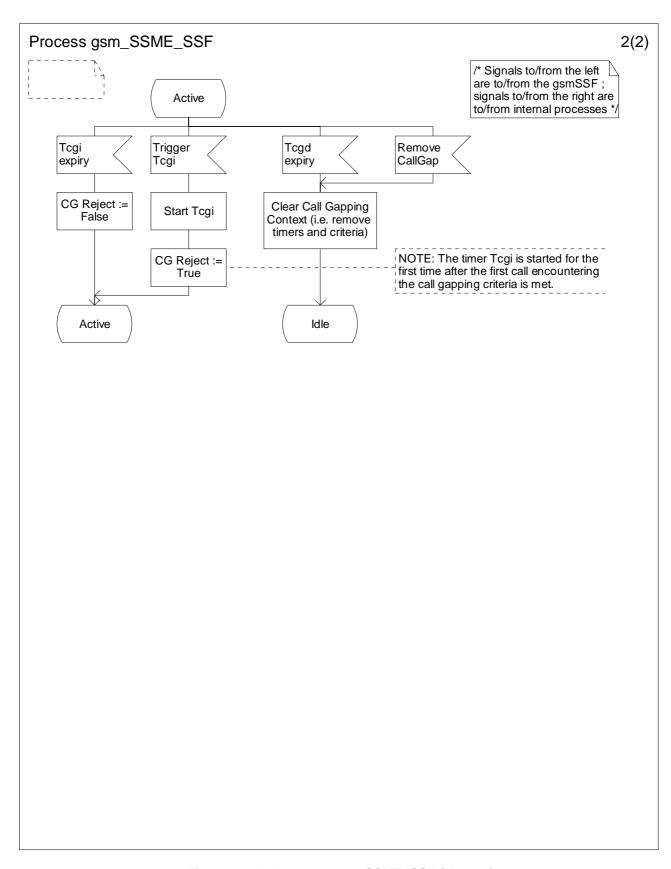
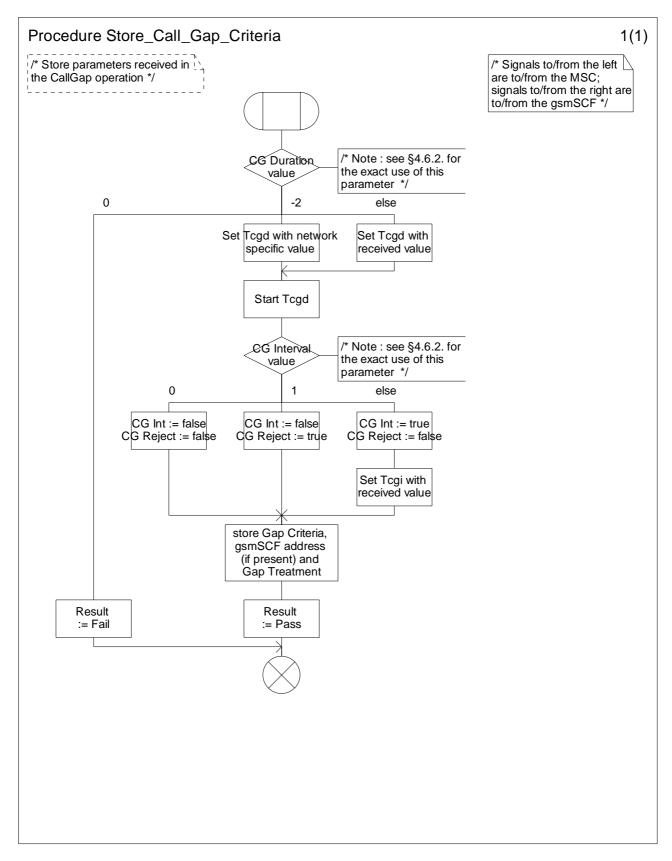


Figure 4.77b: Process gsm_SSME_SSF (sheet 2)



NOTE: CG Int and CG Reject internal variables are initiated with False value.

Figure 4.78: Procedure Store_Gap_Criteria (sheet 0)

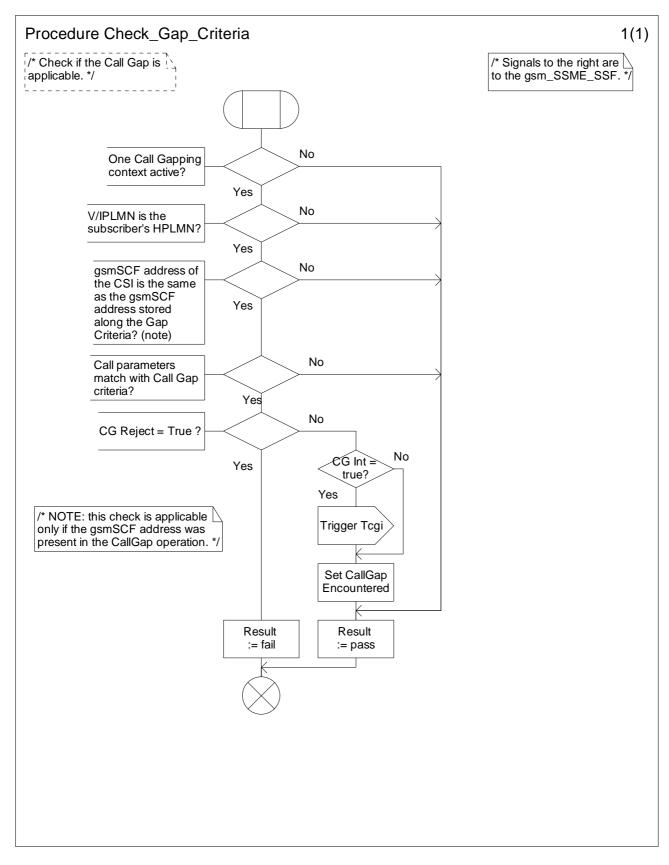


Figure 4.79: Procedure Check_Gap_Criteria (sheet 0)

4.5.7 Assisting case

Assisting case involves the following processes:

- CAMEL_Assisting_MSC,
- Assisting_gsmSSF.

The detailed error handling for these 2 processes is specified in 3GPP TS 29.078 [5].

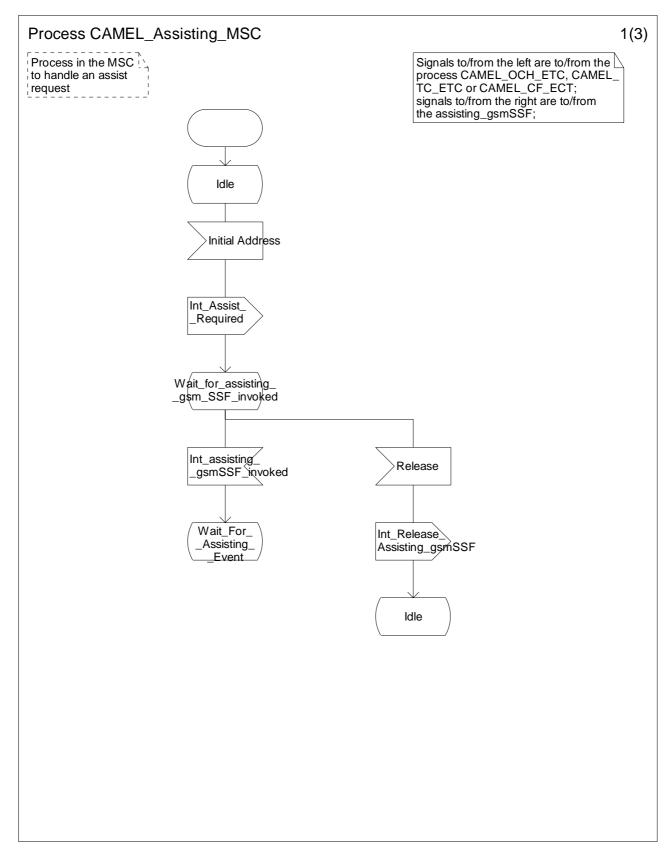


Figure 4.80a: Process CAMEL_Assisting_MSC (sheet 1)

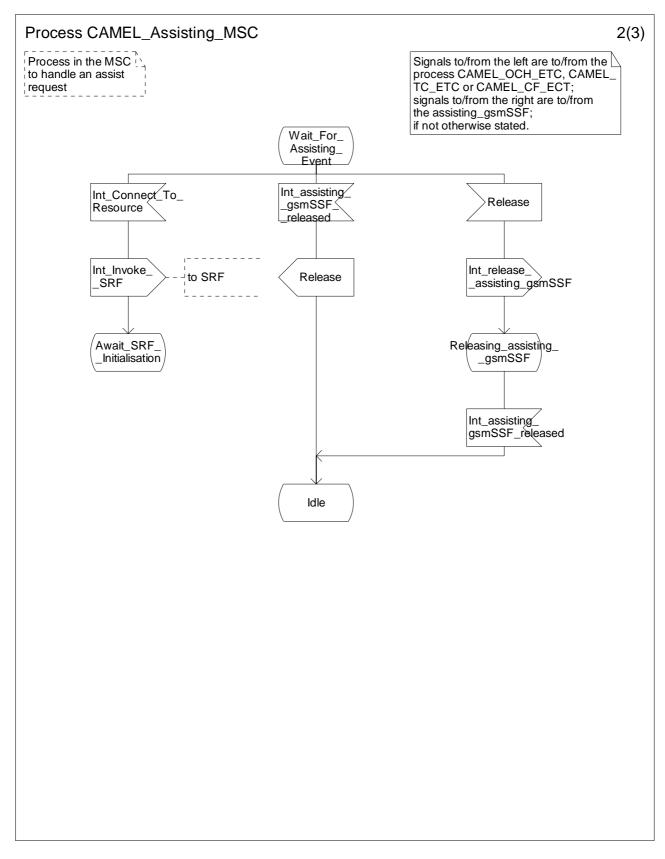


Figure 4.80b: Process CAMEL_Assisting_MSC (sheet 2)

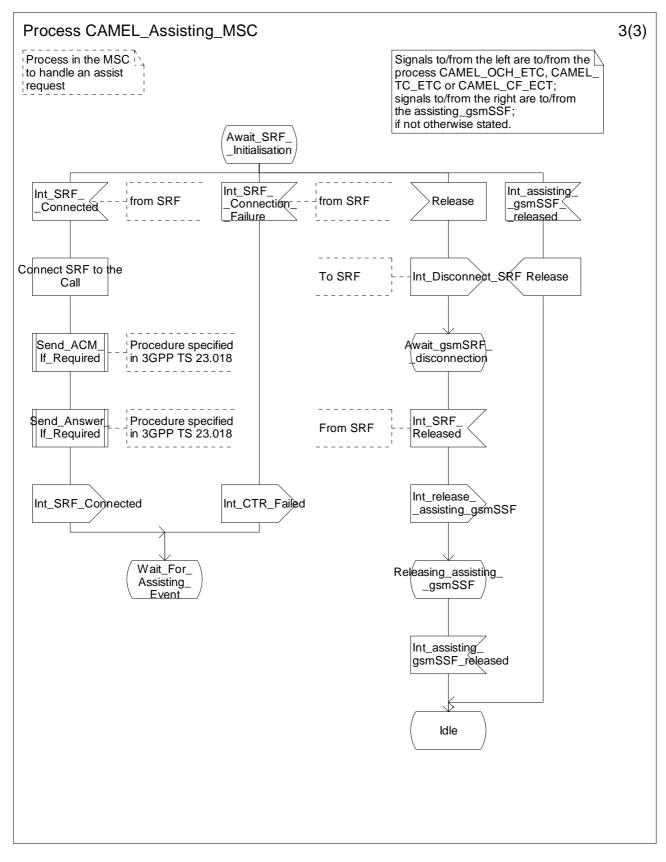


Figure 4.80c: Process CAMEL_Assisting_MSC (sheet 3)

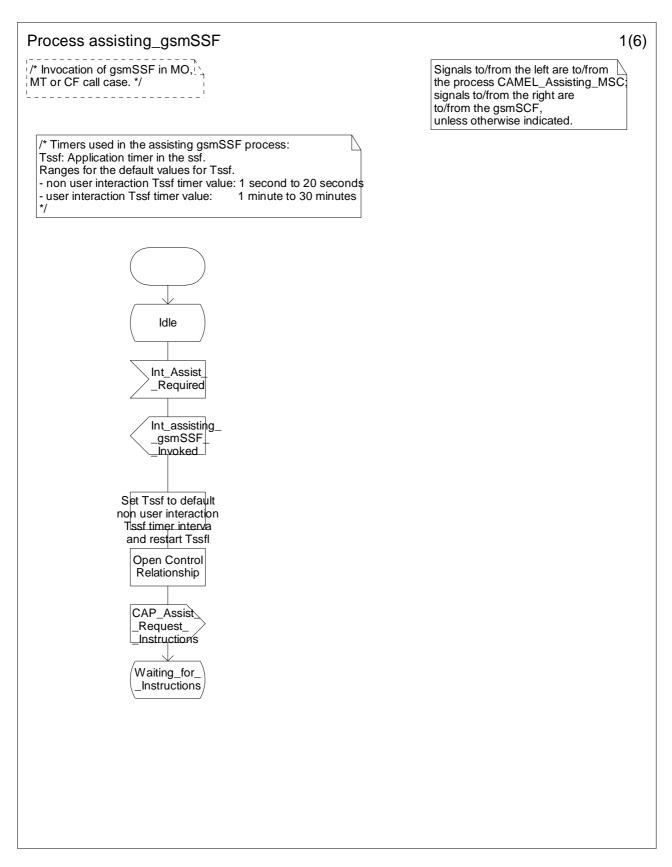


Figure 4.81a: Process Assisting_gsmSSF (sheet 1)

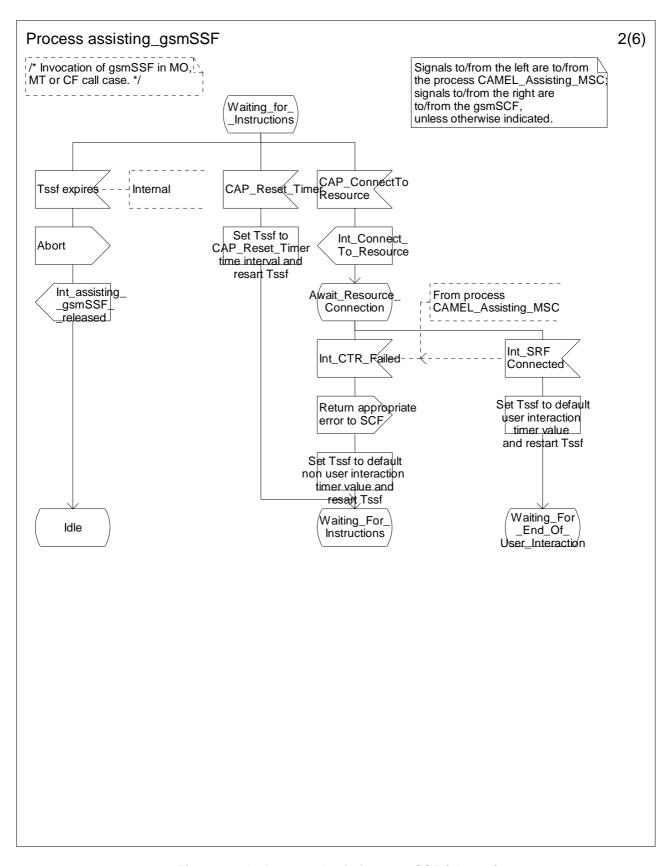


Figure 4.81b: Process Assisting_gsmSSF (sheet 2)

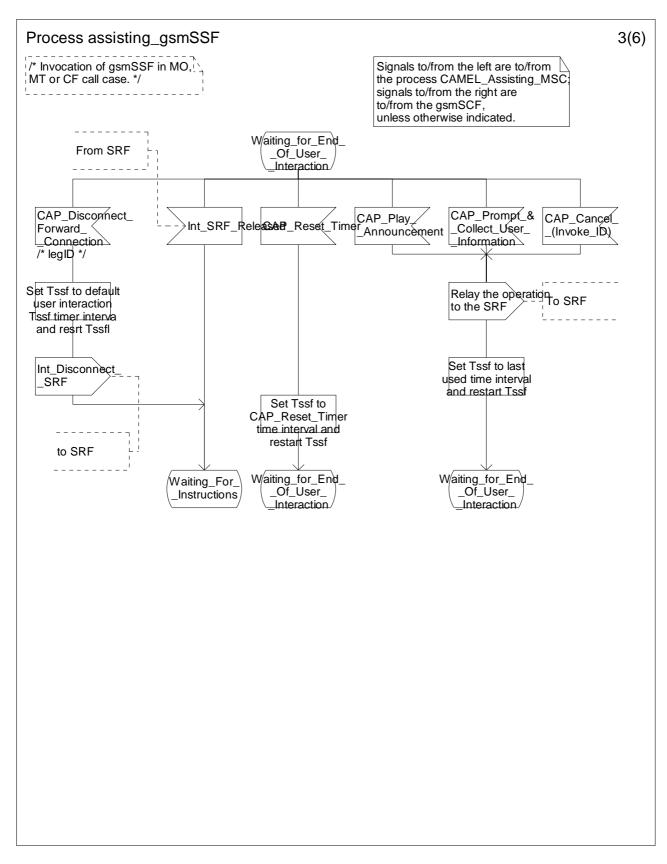


Figure 4.81c: Process Assisting_gsmSSF (sheet 3)

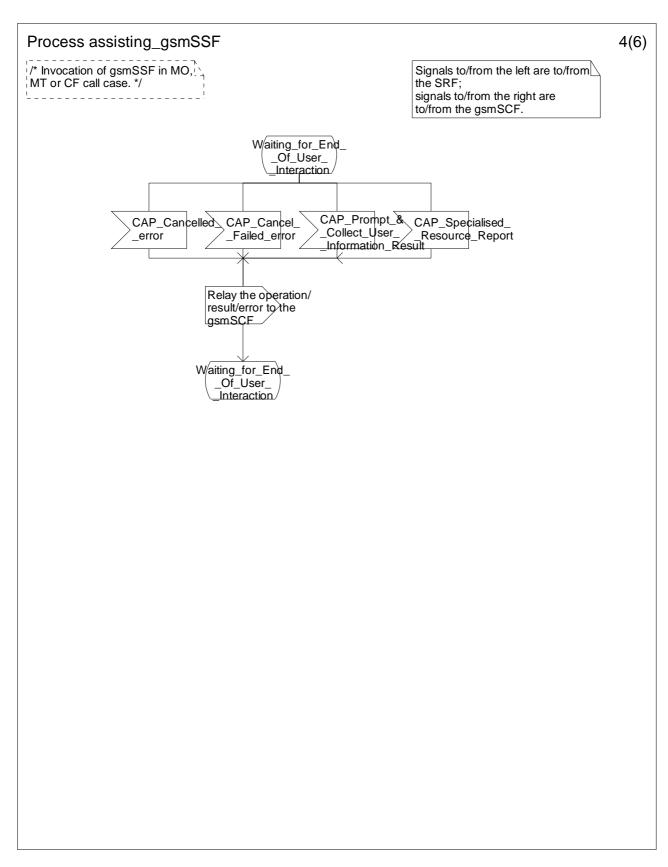


Figure 4.81d: Process Assisting_gsmSSF (sheet 4)

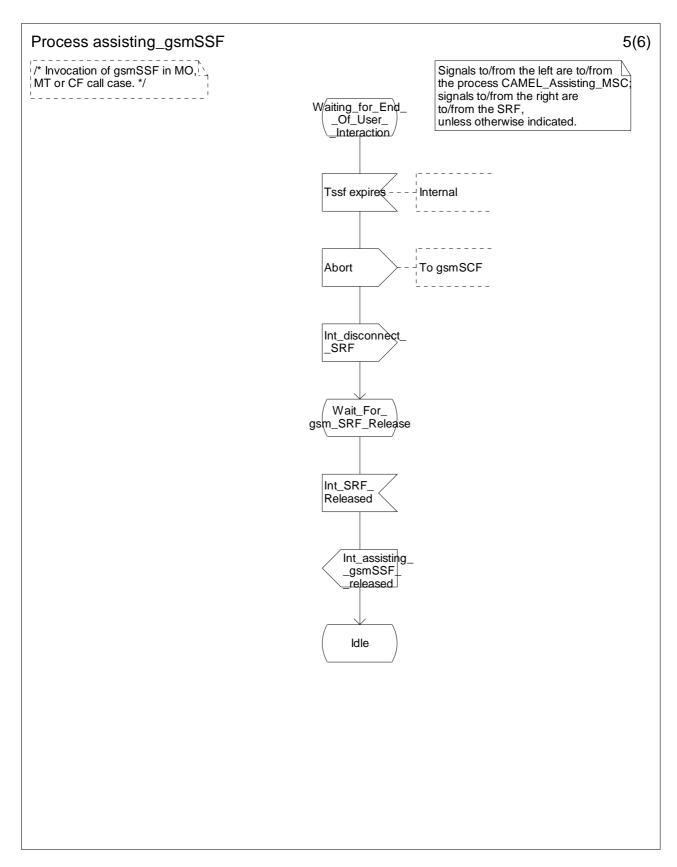


Figure 4.81e: Process Assisting_gsmSSF (sheet 5)

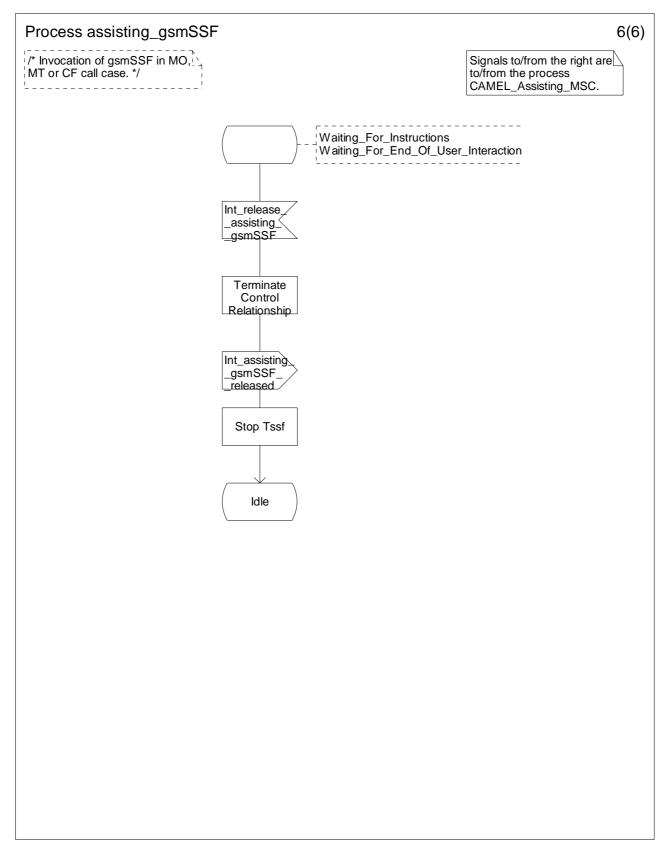


Figure 4.81f: Process Assisting_gsmSSF (sheet 6)

4.5.8 Procedure CAMEL_Provide_Subscriber_Info

4.5.8.1 MS reachable

A Provide_Subscriber_Info Request is sent to VLR and the HLR waits in state Wait_For_Information.

If the VLR returns a Provide_Subscriber_Info ack, the HLR uses the returned information to set the Subscriber Info to be returned to the gsmSCF. As a network option, the HLR may use the returned Cell Id or Location Area to derive the location number and/or Geographical Info. The mapping from cell ID and location area to location number is network-specific and outside the scope of the GSM standard.

NOTE: The handling in the VLR of Provide_Subscriber_Info Request is defined in 3GPP TS 23.018 [3].

4.5.8.2 MS not reachable

4.5.8.2.1 Location Information requested

If VLR number is available in the HLR, then the Location Information is set to this parameter only.

If location information is not available in the HLR, no location information is set.

4.5.8.2.2 Subscriber State requested

The Subscriber State is set to "Network determined not reachable".

4.5.8.3 Actions at state Wait_For_Information

The following actions are possible in state Wait_For_Information depending on the result of the Provide_Subscriber_Info Request sent to VLR.

4.5.8.3.1 Provide_Subscriber_Info ack

The Location Information or/and the Subscriber State are set to the received information.

4.5.8.3.2 Provide_Subscriber_Info Negative Response

If location information was requested the VLR number is provided as location information. If the subscriber state was requested the subscriber state is set to "not provided from VLR".

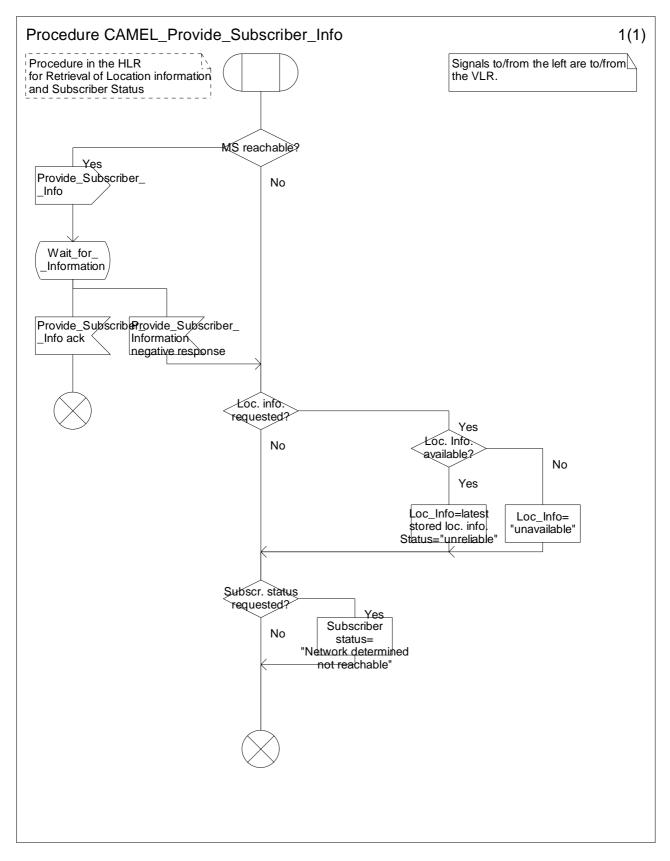


Figure 4.82: Procedure CAMEL_Provide_Subscriber_Info (sheet 1)

4.5.9 CAMEL specific handling of location updating and data restoration

When requesting location updating or data restoration the VLR shall indicate to the HLR which CAMEL phases it supports.

The CAMEL phase 2 HLR shall then send to the VLR CAMEL subscription data for one of the CAMEL phases supported by the VLR or, if some different handling is required, data for substitute handling.

When location update has been completed, the MSC/VLR in which the subscriber is registered after the location update, shall check the M-CSI. If a Mobility Management notification to the gsmSCF is required for this subscriber, then the MSC/VLR shall now send the notification to the gsmSCF.

Refer to clause 9.2.1 for a description of M-CSI and the conditions under which a notification shall be sent.

4.5.10 Cross phase compatibility

To avoid a case by case fallback between the gsmSSF and the gsmSCF, the gsmSSF shall use the CAP phase corresponding to the CAMEL phase negotiated on the HLR-VLR interface when it opens a dialogue with the gsmSCF. The HLR-VLR negotiation of CAMEL phase is per subscriber.

4.5.11 Handling of North American Carrier Information

The following procedures apply only when the HPLMN of the CAMEL subscriber and either the VPLMN (for a mobile originated or forwarded call) or the IPLMN (for a mobile terminated call or forwarded call) are both North American. A gsmSCF may then provide the gsmSSF with any of the following North American (NA) carrier related information items.

- NA Carrier Information.
- NA Originating Line Information.
- NA Charge Number.

A gsmSSF shall use the received information items both to select any long distance carrier needed for the call and to provide certain information needed by this carrier. Any required information items not received shall be defaulted to those that would normally apply to the call in the absence of an interaction with a gsmSCF.

If any NA information item received from the gsmSCF is found to be invalid, the gsmSSF may either, as an operator option, release the call or behave as if the invalid information item had not been sent.

If the carrier specified in the Carrier parameter is not supported in the VPLMN or IPLMN, the gsmSSF may either, as an operator option, release the call or substitute for the unsupported carrier a preferred carrier of the VPLMN or IPLMN.

Support of the NA Originating Line Information and Charge Number parameters is an operator option in a VPLMN based on roaming agreements with the operators of other PLMNs, A gsmSSF may ignore these items when received from certain or all gsmSCFs located in other PLMNs and replace them with the corresponding default items for an MO, MF, MT or VT call.

4.6 Description of information flows

This clause contains the detailed description of the information flows used by CAMEL.

Each Information Element, IE is marked as Mandatory (M), Conditional (C), Optional (O) or Not applicable (-) for each different traffic case, Mobile Originating call (MO), Mobile Forwarded call (MF), Mobile Terminating call in the GMSC (MT) and Mobile Terminating call in the VMSC (VT). This categorization is a functional classification, i.e. stage 2 information and not a stage 3 classification to be used for the ASN.1 syntax of the protocol. This distinction between MO, MF, and MT and VT calls is not applicable to all Information Flows.

The following principles apply for the handling of the IEs by the receiving entity:

- The gsmSSF shall functionally support all IEs which can be sent to it.

- The gsmSCF may silently discard any IE which it does not functionally support.
- The gsmSRF shall return an error if it does not functionally support a IE which it receives.
- The HLR may silently discard any IE which it does not functionally support.

Details of errors and exceptions to these rules are specified in are specified in 3GPP TS 29.078 [5].

4.6.1 gsmSSF to gsmSCF information flows

4.6.1.1 Activity Test ack

4.6.1.1.1 Description

This IF is the response to the Activity Test.

4.6.1.1.2 Information Elements

This IF contains no information elements.

4.6.1.2 Apply Charging Report

4.6.1.2.1 Description

This IF is used by the gsmSSF to report to the gsmSCF the information requested in the Apply Charging IF.

4.6.1.2.2 Information Elements

Information element name	MO	MF	MT	VT	Description
Call Result	М	Μ	М	М	This IE contains the charging information to be provided by the gsmSSF.
M Mandatory (The IE sh	all alwa	vs be s	sent).		

Call Result contains the following information:

Information element name	MO	MF	MT	VT	Description
Time Duration Charging Result	М	М	М	Μ	This IE is a list defined in the next table.
M Mandatory (The IE sh	all alwa	ays be s	sent).		

Time Duration Charging Result contains the following information:

Information element name	MO	MF	MT	VT	Description			
Time Information	М	М	М	М	This IE is a choice between Time if No Tariff Switch and Time if Tariff Switch.			
Party To Charge	М	М	М	М	This IE is received in the related ApplyCharging operation to correlate the result to the request. This IE shall be a copy of the corresponding IE received in the Apply Charging operation.			
Call Active	М	М	М	М	This IE indicates whether the call is active or not.			
Call Released at Tcp Expiry	С	С	С	С	This element is an indication that the gsmSSF has released the call and terminated the dialogue, due to Tcp expiry. It shall be present when ACR is sent due to Tcp expiry and the gsmSSF has released the call (because "ReleaselfExceeded" was present in ACH operation). In all other circumstances, this element shall be absent.			
M Mandatory (The IE shall always be sent). C Conditional (The IE shall be sent, if available).								

Time Information contains one of the following information:

Information element name	MO	MF	MT	VT	Description				
Time If No Tariff Switch	С	С	С	С	This IE will be present if no tariff switch has occurred since the detection of Answer for the connection to the Called Party, the Temporary Connection, or the SRF connection, otherwise it will be absent.				
Time If Tariff Switch	С	С	С	С	This IE will be present if a tariff switch has occurred since the detection of Answer for the connection to the Called Party, the Temporary Connection, or the SRF connection, otherwise it will be absent.				
C Conditional (The IE shall be sent, if available).									

4.6.1.3 Call Information Report

4.6.1.3.1 Description

This IF is used to send specific call information for a single call to the gsmSCF as requested from the gsmSCF in a previous Call Information Request.

4.6.1.3.2 Information Elements

Information element name	MO	MF	MT	VT	Description		
Requested Information List	Μ	М	М	Μ	This IE specifies a list of Requested information Values		
					which are requested.		
Leg ID	Μ	М	М	Μ	This IE indicates the party in the call for which information		
					shall be collected.		
M Mandatory (The IE shall always be sent).							

4.6.1.4 Event Report BCSM

4.6.1.4.1 Description

This IF is used to notify the gsmSCF of a call-related event (i.e. BCSM events as answer and disconnect) previously requested by the gsmSCF in a Request Report BCSM Event IF.

4.6.1.4.2 Information Elements

The following information elements are required:

Information element name	MO	MF	MT	VT	Description			
Event type BCSM	М	Μ	Μ	М	This IE specifies the type of event that is reported.			
Event Specific Information	С	С	С	С	This IE indicates the call related information specific to			
BCSM					the event.			
Leg ID	М	М	М	М	This IE indicates the party in the call for which the event is reported.			
Misc Call Info	М	М	М	М	This IE indicates the DP type.			
M Mandatory (The IE shall always be sent).								
C Conditional (The IE s	hall be s	sent, if a	available	e).				

If the Event Type BCSM IE contains either O_Answer or T_Answer, then the Event Specific Information BCSM IE contains the following information elements:

Information element name	MO	MF	MT	VT	Description			
Destination address	М	Μ	М	М	This IE specifies the destination address for the call leg. The <i>NatureOfAddress indicator</i> may contain a national- specific value. For some national-specific			
					<i>NatureOfAddress indicator</i> values the length of the digit part of destination address may be zero.			
OR	-	С	С	-	This IE indicates that the call was subject to basic Optimal Routeing as specified in 3GPP TS 23.079 [36].			
Forwarded call	-	М	С	С	This IE indicates that the call has been subject to GSM call forwarding.			
M Mandatory (The IE shall always be sent).								
C Conditional (The IE s	C Conditional (The IE shall be sent if its value is True, otherwise it shall not be sent).							
- Not applicable.								

If the Event Type BCSM IE contains one of Route_Select_Failure, O_Called_Party_Busy, O_Disconnect or T_Disconnect, then the Event Specific Information BCSM IE contains the following information element:

Information element name	MO	MF	MT	VT	Description
Cause	С	С	С	С	This IE indicates the cause.
C Conditional (The IE s	hall be s	sent if a	vailable).	

If the Event Type BCSM IE contains T_Busy then the Event Specific Information BCSM IE contains the following information elements:

Information element name	MO	MF	MT	VT	Description
Cause	С	С	С	С	This IE indicates the cause.
Call forwarded	-	-	С	С	This IE indicates that the call may be forwarded by the appropriate GSM Call Forwarding supplementary service.
Route not permitted	-	-	С	-	This IE indicates that call forwarding will not take place in this GMSC due to the rules of basic optimal routeing. See 3GPP TS 23.079 [36].
C Conditional (The IE s - Not applicable.	hall be s	sent if a	vailable).	

If the Event Type BCSM IE contains T_No_Answer then the Event Specific Information BCSM IE contains the following information element:

Information element name	MO	MF	MT	VT	Description					
Call forwarded	-	-	С	С	This IE indicates that the call may be forwarded by the appropriate GSM Call Forwarding supplementary service.					
C Conditional (The IE s	Conditional (The IE shall be sent if available).									
- Not applicable.										

If the Event Type BCSM IE contains O_No_Answer then the Event Specific Information BCSM IE is not included.

4.6.1.5 Initial DP

4.6.1.5.1 Description

This IF is generated by the gsmSSF when a trigger is detected at a DP in the BCSM, to request instructions from the gsmSCF.

4.6.1.5.2 Information Elements

The following information elements are required:

Information element name	MO	MF	MT	VT	Description
Additional Calling Party	С	С	С	С	The calling party number provided by the access signalling
Number					system of the calling user or received from the gsmSCF
					due to the previous CAMEL processing.
Bearer Capability	Μ	С	С	С	This IE indicates the type of the bearer capability
					connection to the user.
Called Party Number	С	М	М	М	This IE contains the number used to identify the called
					party in the forward direction.
					For the MO and MF calls this parameter is used in the case
					of TDP Route_Select_Failure (this is the destination number used to route the call) and in the case of TDP Busy
					and TDP No Reply (this is the MSISDN when the
					destination number used for the call is a MSRN, or in the
					case of unsuccessful establishment received from the HLR
					via MAP interface, otherwise it is the number used to route
					the call).
					For the VT calls when there is no forwarding pending this is
					the MSISDN received in the Provide Roaming Number; if
					the MSISDN is not available, the basic MSISDN is used.
					For the MT and VT call case when there is call forwarding
					or call deflection pending, this is the MSISDN, i.e. not the forwarded-to or deflected-to number.
					If the Initial DP operation is sent at TDP
					Route_Select_Failure or TDP Analysed_Information then
					the NatureOfAddress indicator may contain a national-
					specific value. For some national-specific NatureOfAddress
					indicator values the length of the digit part of the destination
					address may be zero.
Called Party BCD Number	С	-	-	-	This IE contains the number used to identify the called
					party in the forward direction. It is used for MO call in all
					cases except in the case of TDP Route_Select_Failure. For the TDP Collected_Information, the number contained
					in this IE shall be identical to the number received over the
					access network. It may e.g. include service selection
					information, such as * and # digits, or carrier selection
					information dialled by the subscriber.
					For the TDP Analysed_Information, the number contained
					in this IE shall be the dialled number received over the
					network access or received from a gsmSCF in a
					CONNECT operation, service selection information, such
					as * and # digits may be present (see clause 4.2.1.2.2),
					carrier selection information dialled by the subscriber is not
Calling Party Number	М	С	С	С	present. This IE carries the calling party number to identify the
	IVI	C			calling party or the origin of the call.
Calling Party Category	М	С	С	С	Indicates the type of calling party (e.g., operator, pay
		Ŭ	Ŭ	Ŭ	phone, ordinary subscriber).
CallGap Encountered	С	С	С	С	This parameter indicates the type of gapping the related
	-	-	_	_	call have been subjected to.
					This parameter shall be present only if a call gapping
					context is applicable to the initialDP operation.

Information element name	MO	MF	МТ	VT	Description
Call Reference Number	M	M	M	M	This IE may be used by the gsmSCF for inclusion in a network optional gsmSCF call record. It has to be coupled with the identity of the MSC which allocated it in order to define unambiguously the identity of the call. For MO calls, the call reference number is set by the serving VMSC and included in the MO call record. For MT calls, the call reference number is set by the GMSC and included in the RCF call record in the GMSC and in the MT call record in the terminating MSC. For VT calls, the call reference number is set by the GMSC and included in the RCF call record in the GMSC and in the MT call record in the terminating MSC. For VT calls, the call reference number is set by the GMSC and included in the RCF call record in the GMSC and in the MT call record in the terminating MSC.
Cause	С	С	С	С	This IE indicates the cause specific to the armed BCSM DP event. This IE is applicable to DP Route_Select_Failure and DP T_Busy. The cause may be used by the SCF to decide about the further handling of the call.
Event Type BCSM	M	М	M	М	This IE indicates the armed BCSM DP event, resulting in the Initial DP IF.
Ext-Basic Service Code	С	С	С	С	This IE indicates the type of basic service i.e. teleservice or bearer service.
High Layer Compatibility	С	С	С	С	This IE indicates the type of the high layer compatibility, which will be used to determine the ISDN-teleservice of a connected ISDN terminal.
IMSI	М	Μ	Μ	М	This IE identifies the mobile subscriber.
IP SSP Capabilities	С	С	С	С	This IE indicates which SRF resources are supported within the gsmSSF and are available. If this IE is absent, this indicates that no gsmSRF is attached and available.
Location Information	М	-	С	M	This IE is described in the next table.
Location Number	М	С	С	С	For mobile originated calls this IE represents the location of the calling party. For all other call scenarios this IE contains the location number received in incoming ISUP signalling.
MSC Address	Μ	Μ	М	М	For MO calls, the MSC Address carries the international E.164 address of the serving VMSC. For MT calls, the MSC Address carries the international E.164 address of the GMSC. For VT calls, the MSC Address carries the international E.164 address of the serving VMSC. For CF calls, the MSC Address carries the international E.164 address of the forwarding MSC.
GMSC Address	-	М	-	Μ	For CF calls, the GMSC Address carries the international E.164 address of the GMSC. For VT calls, the GMSC Address carries the international E.164 address of the GMSC.
Carrier	С	C	C	С	The content of this IE is described in the next table. The IE may be sent when the VPLMN and the HPLMN of the subscriber are both North American. For MO calls, this IE shall contain any carrier that was dialled by the calling subscriber. If no carrier was dialled, the IE shall contain the calling subscriber's subscribed carrier. For MT and VT calls, the IE shall contain the carrier subscribed to by the called subscriber. For CF calls, the IE shall contain the carrier subscribed to by the forwarding subscriber.
Original Called Party ID	С	С	С	С	This IE carries the dialled digits if the call has met call forwarding on the route to the gsmSSF. This IE shall also be sent if it was received from the gsmSCF due to the previous CAMEL processing.
Redirecting Party ID	С	С	С	С	This IE indicates the directory number the call was redirected from. This IE shall also be sent if it was received from the gsmSCF due to the previous CAMEL processing.

Information element name	MO	MF	MT	VT	Description		
Redirection Information	С	С	С	С	This IE contains forwarding related information, such as redirection counter. This IE shall also be sent if it was received from the gsmSCF due to the previous CAMEL processing.		
Service Key	М	М	М	М	This IE indicates to the gsmSCF the requested CAMEL Service. It is used to address the required application/SLP within the gsmSCF.		
Subscriber State	-	-	С	С	 This IE indicates the status of the MS. The states are: CAMELBusy: The MS is engaged on a transaction for a mobile originating or terminated circuit-switched call. NetworkDeterminedNotReachable: The network can determine from its internal data that the MS is not reachable. AssumedIdle: The state of the MS is neither "CAMELBusy" nor "NetworkDeterminedNotReachable". Not provided from VLR. 		
Time And Timezone	М	М	М	М	This IE contains the time that the gsmSSF was triggered, and the time zone the gsmSSF resides in.		
GSM Forwarding Pending	-	-	С	С	This parameter indicates that a forwarded-to-number was received and the call will be forwarded due to GSM supplementary service call forwarding in the GMSC/VMSC. This parameter is present in the following cases: - When the FTN is received from the HLR prior to triggering in the Terminating_Attempt_Authorised DP. - When a conditional call forwarding or call deflection is invoked in the GMSC/MSC, and T_Busy or T_No_answer is reported as a TDP.		
Service Interaction Indicators Two	С	С	С	С	This IE is sent if it is received in the ISUP message or due to previous CAMEL processing. The IE is described in a table below.		
CUG Index	С	-	-	-	See 3GPP TS 23.085 [9] for details of this IE.		
CUG Interlock Code	С	С	С	С	This IE shall be set according to the 3GPP TS 23.085 [9] unless modified by the gsmSCF via Connect or ContinueWithArgument.		
Outgoing Access Indicator	С	С	С	С	This IE shall be set according to the 3GPP TS 23.085 [9] unless modified by the gsmSCF via Connect or ContinueWithArgument.		
M Mandatory (The IE shall always be sent). C Conditional (The IE shall be sent, if available). - Not applicable.							

Location Information is defined in 3GPP TS 23.018 [3]. The following differences apply:

Information element name	MO	MF	MT	VT	Description
Location Number	-	-	С	С	See 3GPP TS 23.018 [3].
Service area ID	C2	-	C2	C2	See 3GPP TS 23.018 [3].
Cell ID	C2	-	C2	C2	See 3GPP TS 23.018 [3].
Geographical information	С	-	С	С	See 3GPP TS 23.018 [3].
Geodetic information	С	-	С	С	See 3GPP TS 23.018 [3].
VLR number	М	-	С	М	See 3GPP TS 23.018 [3].
Age Of location information	М	-	С	С	See 3GPP TS 23.018 [3].
Current Location Retrieved	-	-	-	-	Not applicable
Location area ID	C2	-	C2	C2	See 3GPP TS 23.003 [37].
Selected LSA Identity	C1	-	C1	C1	This IE indicates the LSA identity associated with the current position of the MS. Shall be present if the LSA ID in the subscriber data matches the LSA ID of the current cell. In the case of multiple matches the LSA ID with the highest priority shall be sent. See 3GPP TS 23.073 [23].
M Mandatory (The IE shall always be sent). C Conditional (The IE shall be sent, if available. Further conditions are in the description column.). C1 Conditional (The IE shall be sent, if available and SoLSA is supported). C2 Conditional (One and only one of the three conditional IEs shall be sent). - Not applicable.					

Carrier contains the following information:

Information element name	MO	MF	MT	VT	Description
Carrier Identification Code	М	Μ	М	М	This IE uniquely identifies a North American long distance carrier.
Carrier Selection Information	М	М	М	М	This IE indicates the way the carrier was selected e.g.: – dialled – subscribed
M Mandatory (The IE shall always be sent).					

Service Interaction Indicators Two contains the following information:

Information element name	MO	MF	MT	VT	Description
Forward Service Interaction Indicator	С	С	С	С	This IE is described in a table below.
HOLD Treatment Indicator	С	-	-	С	This IE indicates whether the CAMEL subscriber can invoke HOLD for the call.
CW Treatment Indicator	С	-	-	С	This IE indicates whether CW can be applied for a call to the CAMEL subscriber whilst this call is ongoing.
ECT Treatment Indicator	С	-	-	С	This IE indicates whether the call leg can become part of an ECT call initiated by the CAMEL subscriber.
C Conditional (The IE shall be sent, if available). - Not applicable.					

Forward Service Interaction Indicator contains the following information:

Information element name	MO	MF	МТ	VT	Description	
Conference Treatment Indicator	С	С	С	С	This IE indicates whether the call leg can become part of a	
					MPTY call initiated by the called subscriber.	
Call Diversion Treatment Indicator	С	С	С		This IE indicates whether the call can be forwarded using the Call Forwarding or Call Deflection Supplementary Services.	
C Conditional (The IE shall be sent, if available).						

4.6.2 gsmSCF to gsmSSF information flows

4.6.2.1 Activity Test

4.6.2.1.1 Description

This IF is used to check for the continued existence of a relationship between the gsmSCF and gsmSSF. If the relationship is still in existence, then the gsmSSF will respond. If no reply is received, then the gsmSCF will assume that the gsmSSF has failed in some way and will take the appropriate action.

4.6.2.1.2 Information Elements

This IF contains no information elements.

4.6.2.2 Apply Charging

4.6.2.2.1 Description

This IF is used for interacting from the gsmSCF with the gsmSSF charging mechanisms to control the call duration.

4.6.2.2.2 Information Elements

		MT	VT	Description
Λ	М	Μ	Μ	This IE specifies the charging related information to be
				provided by the gsmSSF and the conditions on which this information has to be provided back to the gsmSCF.
Л	М	Μ		This IE shall be reflected in the corresponding IE of the Apply Charging Report operation. This IE has no effect on the charging procedures in the MSC.
				1 M M M

ACh Billing Charging Characteristics contains the following information:

Information element name	MO	MF	MT	VT	Description		
Time Duration Charging	М	М	М	М	This IE is described in the next table.		
M Mandatory (The IE shall always be sent).							

Time Duration Charging contains the following information:

Information element name	MO	MF	MT	VT	Description		
Max Call Period Duration	М	М	М	Μ	This IE indicates the maximum call period duration		
					timer.		
Tariff Switch Interval	0	0	0	0	This IE indicates the tariff switch time until the next tariff		
					switch applies.		
Release If Duration Exceeded	0	0	0	0	This IE indicates that the call shall be released when the		
					Max call Period Duration expires, with a warning tone if		
					the Play Tone IE is present. The cause used in the		
					release message shall be "normal unspecified".		
					Default is to continue the call.		
Play Tone	0	-	0	0	This IE is set if a tone has to be played to the party for		
					whom the BCSM is operating. If present, this IE		
					indicates that 30 seconds before the Max Call Period		
					Duration timer expires,		
					a triple tone of 900 Hz (200 milliseconds tone, 200		
milliseconds pause) shall be played.							
M Mandatory (The IE shall always be sent).							
O Optional (Service log	ic depen	ident).					
 Not applicable. 							

4.6.2.3 Call Gap

4.6.2.3.1 Description

This IF is used to activate/modify/remove a call gap mechanism in the gsmSSF. The call gap mechanism is used to reduce the rate at which specific service requests are sent to a gsmSCF.

A Call Gap operation can only be sent on an opened dialogue between a gsmSCF and a gsmSSF.

It is possible to have several call gapping conditions applicable to the same gsmSSF (i.e. each conditions were activated for a defined Service (identified by the serviceKey) by a defined gsmSCF (identified by the gsmSCFAddress).

Information element name	Status	Description			
Gap Criteria	М	This IE specifies the criteria for a call to be subject to call gapping.			
Gap Indicators	М	This parameter indicates the gapping characteristics.			
Control Type	0	This parameter indicates the reason for activating call gapping. The value "sCPOverloaded" indicates that an automatic congestion detection and control mechanism in the SCP has detected a congestion situation. The value "manuallyInitiated" indicates that the service and or network/service management centre has detected a congestion situation, or any other situation that requires manually initiated controls. The controlType "manuallyInitiated" will have priority over "sCPOverloaded" call gap. It should be noted that also non-IN controlled traffic control mechanism can apply to an exchange with the SSF functionality. As the non-IN controlled traffic control is within the CCF, this traffic control has implicit priority over the IN controlled traffic control. The non-IN controlled traffic control may also have some influence to the IN call. Therefore it is recommended to take measures to coordinate several traffic control mechanisms. The non-IN controlled traffic control and co-ordination of several traffic control mechanisms are out of the scope of core INAP.			
Gap Treatment	0	This parameter indicates how calls that were rejected due to the call gapping condition and for which the Default Call Handling was set to "Release Call" shall be treated.			
M Mandatory (The IE sh	M Mandatory (The IE shall always be sent).				
O Optional (Service log	ic depend	dent).			

4.6.2.3.2 Information Elements

Gap Criteria contains one of the following (Choice):

Information element name	Status	Description		
Basic Gap Criteria	0	This IE is a choice of various basic criteria.		
Compound Gap Criteria	0	This IE is a choice of various criteria including a ScfID.		
O Optional (Service logic dependent).				

Compound Gap Criteria contains the following Information:

Information element name	Status	Description		
Basic Gap Criteria	М	This IE is a choice of various criteria.		
ScfID	0	This IE contains the address of the gsmSCF which initiated the CallGapping.		
M Mandatory (The IE sh	Mandatory (The IE shall always be sent).			
O Optional (Service log	Optional (Service logic dependent).			

Information element name	Status	Description
Called Address	0	This parameter contains a string of digits. At each call attempt, when the leading digits of the dialled number match this specific value, the call gapping treatment shall be applied to this call.
Service	0	This parameter contains a service key value. At each call attempt, when the service key match this specific value, the call gapping treatment shall be applied to this call.
Called Address and Service	0	This parameter contains a specific string of digits and a service key value. At each call attempt, when the leading digits of the dialled number and the service key of a call match these specific values, the call gapping treatment shall be applied to this call.
Calling Address and Service	0	This parameter contains a specific string of digits and a service key value. At each call attempt, when the leading digits of the calling party number and the service key match these specific values, the call gapping treatment shall be applied to this call.
O Optional (Service log	ic depend	dent).

Basic Gap Criteria contains one of the following (Choice):

Gap Indicators contains the following information:

Information element name	Status	Description
Duration	М	Duration specifies the total time interval during which call gapping for the
		specified gap criteria will be active.
		A duration of 0 indicates that gapping is to be removed.
		A duration of -2 indicates a network specific duration.
		Other values indicate duration in seconds.
Interval	М	This parameter specifies the minimum time between calls being allowed
		through.
		An interval of 0 indicates that calls meeting the gap criteria are not to be
		rejected.
		An interval of -1 indicates that all calls meeting the gap criteria are to be
		rejected.
		Other values indicate interval in milliseconds.
M Mandatory (The IE sh	nall alway	s be sent).

Gap Treatment contains one of the following (choice):

Information element name	Status	Description			
Information To Send		This parameter indicates an announcement or a tone to be sent to the calling party. At the end of information sending, the call shall be released.			
Release Cause	0	If the call is to be released, this IE indicates a specific cause value to be sent in the release message. See ETSI EN 300 356-1 [20] for the coding.			
O Optional (Service log	Optional (Service logic dependent).				

Information To Send contains one of the following (choice):

Information element name	Status	Description		
In-band Info	0	This parameter specifies the in-band information to be sent.		
Tone	0	This parameter specifies a tone to be sent to the end-user.		
O Optional (Service log	e logic dependent).			

In-band Info contains the following information:

Information element name	Status	Description						
Message Id	М	This parameter indicates the message(s) to be sent, it can be one of the following.						
Message Duration	0	This parameter indicates the maximum time duration in seconds that the message shall be played/repeated. ZERO indicates endless repetition.						
M Mandatory (The IE sh O Optional (Service log								

Message Id contains one of the following (choice):

Information element name	Status	Description				
Elementary Message Id	0	This parameter indicates a single announcement.				
O Optional (Service logic dependent).						

4.6.2.4 Call Information Request

4.6.2.4.1 Description

This IF is used to request the gsmSSF to record specific information about a single call and report it to the gsmSCF (with a CallInformationReport).

4.6.2.4.2 Information Elements

Information element name	MO	MF	MT	VT	Description	
Requested Information Type	М	М	М	М	This IE specifies a list of specific items of information which	
List					are requested.	
Leg ID	М	Μ	М	Μ	This IE indicates the party in the call for which information	
					shall be collected.	
M Mandatory (The IE shall always be sent).						

Requested Information Type List contains the following information:

Information element name	MO	MF	MT	VT	Description
Call Attempt Elapsed Time	0	0	0	0	This IE indicates that the Call Attempt Elapsed Time is requested in the Call Information Report. Call Attempt Elapsed Time is the duration between the end of the CAMEL processing initiating call setup (Connect, Continue or Continue With Argument IF) and the received answer indication from the called party side. For the Calling Party, the value of Call Attempt Elapsed Time in the Call Information Report shall be set to 0.
Call Stop Time	0	0	0	0	This IE indicates that the Call Stop Time is requested in the Call Information Report. Call Stop Time is the time stamp when the connection is released.
Call Connected Elapsed Time	0	0	0	0	This IE indicates that the Call Connected Elapsed Time is requested in the Call Information Report. Call Connected Elapsed Time is the duration between the received answer indication from the called party side and the release of the connection. For a Calling Party, it indicates the duration between the sending of IDP and the release of that party
Release Cause	0	0	0	0	This IE indicates that the Release Cause is requested in the Call Information Report. Release Cause is the release cause for the call.
O Optional (Service logi	c deper	ndent).			

4.6.2.5 Cancel

4.6.2.5.1 Description

This IF is used by the gsmSCF to request the gsmSSF to cancel all EDPs and reports.

4.6.2.5.2 Information Elements

The following information elements are used:

Information element name	MO	MF	MT	VT	Description		
All Requests	М	М	М		This IE indicates that all active requests for EventReportBCSM, ApplyChargingReport and CallInformationReport shall be cancelled.		
M Mandatory (The IE shall always be sent).							

4.6.2.6 Connect

4.6.2.6.1 Description

This IF is used to request the gsmSSF to perform the call processing actions to route a call to a specific destination. To do so, the gsmSSF may use destination information from the calling party and existing call set-up information depending on the information provided by the gsmSCF.

4.6.2.6.2 Information Elements

The following information elements are required:

Information element name	MO	MF	MT	VT	Description
Alerting Pattern	-	-	0	0	This parameter indicates the kind of Alerting Pattern to be applied.
Calling Party Category	0	0	0	0	This IE indicates the type of calling party (e.g., operator, pay phone, ordinary subscriber).
Destination Routing Address	Μ	Μ	Μ	М	This IE contains the called party number towards which the call is to be routed. The <i>NatureOfAddress indicator</i> may contain a national-specific value. For some national-specific <i>NatureOfAddress indicator</i> values the length of the digit part of the destination address may be zero. The gsmSCF may use national-specific <i>NatureOfAddress indicator</i> values of the gsmSSF country.
Generic Number	0	0	0	0	This IE contains the generic number. Its used to convey the additional calling party number, which e.g. could be used to modify the calling line ID presented to the called user.
Carrier	0	0	0	0	This IE is described in the next table.
NA Originating Line Information	0	0	0	0	This IE identifies the type of number in the Charge Number (e.g. subscriber versus PLMN operator number).
Charge Number	0	0	0	0	This IE identifies the chargeable number for the usage of a North American carrier.
O-CSI Applicable	-	-	0	0	This IE indicates that the O-CSI, if present shall be applied on the outgoing leg.
Original Called Party ID	0	0	0	0	This IE carries the dialled digits if the call has met call forwarding on route to the gsmSSF or is forwarded by the gsmSCF.
Redirecting Party ID	0	0	0	0	This IE indicates the directory number the call was redirected from.
Redirection Information	0	0	0	0	This IE contains forwarding related information, such as redirecting counter.
Suppression Of Announcements	-	-	0	0	This IE indicates that announcements or tones generated as a result of unsuccessful call setup shall be suppressed.
Service Interaction Indicators Two	0	0	0	0	This IE is described in a table below.
CUG Interlock Code	0	0	0	0	See 3GPP TS 23.085 [9] for details of this IE.
Outgoing Access Indicator	0	0	0	0	See 3GPP TS 23.085 [9] for details of this IE.
O Optional (Service logi - Not applicable.	c depe	ndent).			

Carrier contains the following information:

Information element name	MO	MF	MT	VT	Description		
Carrier Identification Code	М	М	Μ	М	This IE uniquely identifies a North American long distance carrier.		
Carrier Selection Information	М	М	М	М	This IE indicates the way the carrier was selected e.g.: – dialled; – subscribed.		
M Mandatory (The IE shall always be sent).							

Service Interaction Indicators Two contains the following information:

Information element name	MO	MF	MT	VT	Description			
Forward Service Interaction Indicator	0	0	0	0	This IE is described in a table below.			
Backward Service Interaction Indicator	0	0	0	0	This IE is described in a table below.			
HOLD Treatment Indicator	0	-	-	0	This IE allows the gsmSCF to disallow the invocation of HOLD by the CAMEL subscriber.			
CW Treatment Indicator	0	-	-	0	This IE allows the gsmSCF to disallow the invocation of CW for a call to the CAMEL subscriber whilst this call is ongoing.			
ECT Treatment Indicator	0	-	-	0	This IE allows the gsmSCF to disallow the call leg to become part of an ECT call initiated by the CAMEL subscriber.			
Connected number treatment indicator	0	0	0	0	This IE indicates the treatment of the connected number at the originating side.			
Non-CUG Call	0	0	0	0	This IE indicates that no parameters for CUG should be used for the call (i.e. the call should be a non-CUG call).			
O Optional (Service logic dependent). - Not applicable.								

NOTE: Non-CUG Call shall not be present if at least one of CUG Interlock Code and Outgoing Access Indicator are present in the Information Flow.

Forward Service Interaction Indicator contains the following information:

Information element name	MO	MF	MT	VT	Description
Conference Treatment Indicator	0	0	0	0	This IE allows the gsmSCF to disallow the call leg to become part of a MPTY call initiated by the CAMEL
					subscriber.
Call Diversion Treatment	0	0	0		This IE allows the gsmSCF to disallow the Call Forwarding
Indicator					or Call Deflection Supplementary Services for this call.
Calling Party Restriction	0	-	-	-	This IE allows the gsmSCF to mark the CLI as Restricted
Indicator					for the call.
O Optional (Service logic	c deper	ndent).			
- Not applicable.					

Backward Service Interaction Indicator contains the following information:

Information element name	MO	MF	MT	VT	Description
Conference Treatment Indicator	0	0	0	0	This IE allows the gsmSCF to disallow the call leg to become part of a MPTY call initiated by the calling subscriber.
Call Completion Treatment Indicator	0	0	0		This IE allows the gsmSCF to disallow a CCBS request to be made for the call. See also 3GPP TS 23.093 [38] for description.
O Optional (Service logic dependent).					

4.6.2.7 **Connect To Resource**

4.6.2.7.1 Description

This IF is used to connect a call from the gsmSSF to a gsmSRF.

4.6.2.7.2 Information Elements

The following information elements are required:

Information element name	MO	MF	MT	VT	Description					
Service Interaction Indicators Two	0	0	0	0	This parameter indicates whether or not a bothway through connection is required between the Calling party and the gsmSRF. The handling when this IE is not present is defined in EN 301 070-1 [7].					
Resource Address	0	0	0	0	This IE indicates the physical location of the gsmSRF.					
O Optional (Service logi	O Optional (Service logic dependent).									

Resource Address contains the following information:

Information element name	MO	MF	MT	VT	Description
IP Routing Address	С	С	С	С	This IE indicates the routeing address to set up a connection towards the gsmSRF.
None	С	С	С	С	This parameter indicates that the call party is to be connected to a predefined gsmSRF.
C Conditional.					

Conditional.

4.6.2.8 Continue

4.6.2.8.1 Description

This IF requests the gsmSSF to proceed with call processing at the DP at which it previously suspended call processing to await gsmSCF instructions. The gsmSSF completes DP processing, and continues basic call processing (i.e. proceeds to the next point in call in the BCSM) without substituting new data from the gsmSCF.

4.6.2.8.2 Information Elements

This IF contains no information elements.

4.6.2.9 **Continue With Argument**

4.6.2.9.1 Description

This information flow requests the gsmSSF to proceed the call processing with modified information at the DP at which it previously suspended call processing to await gsmSCF instructions. The gsmSSF completes DP processing, and continues basic call processing (i.e. proceeds to the next point in call in the BCSM) with the modified call setup information as received from the gsmSCF.

4.6.2.9.2 Information Elements

The following information elements are required:

Information element name	MO	MF	MT	VT	Description					
Alerting Pattern	-	-	0	0	This parameter indicates the kind of Alerting Pattern to be applied.					
Calling Party Category	0	0	0	0	This IE indicates the type of calling party (e.g., operator, pay phone, ordinary subscriber).					
Generic Number	0	0	0	0	This IE contains the generic number. Its used to convey the additional calling party number, which e.g. could be used to modify the calling line ID presented to the called user.					
Carrier	0	0	0	0	This IE is described in the next table.					
NA Originating Line Information	0	0	0	0	This IE identifies the type of number in the Charge Number (e.g. subscriber versus PLMN operator number).					
Charge Number	0	0	0	0	This IE identifies the chargeable number for the usage of a North American carrier.					
Suppression Of Announcements	-	-	0	0	This IE indicates that announcements or tones generated as a result of unsuccessful call setup shall be suppressed.					
Service Interaction Indicators Two	0	0	0	0	This IE is described in a table below.					
CUG Interlock Code	0	0	-	-	See 3GPP TS 23.085 [9] for details of this IE.					
Outgoing Access Indicator	0	0	-	-	See 3GPP TS 23.085 [9] for details of this IE.					
 O Optional (Service logic dependent). Not applicable. 										

Carrier contains the following information:

Information element name	MO	MF	MT	VT	Description			
Carrier Identification Code	М	М	М	М	This IE uniquely identifies a North American long distance			
					carrier.			
Carrier Selection Information	М	М	Μ	Μ	This IE indicates the way the carrier was selected e.g.:			
					- dialled;			
					- subscribed.			
M Mandatory (The IE shall always be sent).								

Service Interaction Indicators Two contains the following information:

Information element name	MO	MF	MT	VT	Description				
Forward Service Interaction Indicator	0	0	0	0	See the Information Flow table for the Service Interaction Indicators Two IE in the Connect operation for an explanation of this parameter.				
Backward Service Interaction Indicator	0	0	0	0	See the Information Flow table for the Service Interaction Indicators Two IE in the Connect operation for an explanation of this parameter.				
HOLD Treatment Indicator	0	-	-	0	This IE allows the gsmSCF to disallow the invocation of HOLD by the CAMEL subscriber.				
CW Treatment Indicator	0	-	-	0	This IE allows the gsmSCF to disallow the invocation of CW for a call to the CAMEL subscriber whilst this call is ongoing.				
ECT Treatment Indicator	0	-	-	0	This IE allows the gsmSCF to disallow the call leg to become part of an ECT call initiated by the CAMEL subscriber.				
Connected number treatment indicator	0	0	0	0	This IE indicates the treatment of the connected number at the originating side.				
Non-CUG Call	0	0	-	-	This IE indicates that no parameters for CUG should be used for the call (i.e. the call should be a non-CUG call).				
O Optional (Service logic dependent). Not applicable.									

NOTE: Non-CUG Call shall not be present if at least one of CUG Interlock Code and Outgoing Access Indicator are present in the Information Flow.

4.6.2.10 Disconnect Forward Connection

4.6.2.10.1 Description

This IF is used:

- to disconnect a connection with a gsmSRF previously established with a Connect To Resource IF;
- to disconnect an initiating gsmSSF from an assisting gsmSSF and its associated gsmSRF. The IF is send to the initiating gsmSSF.

4.6.2.10.2 Information Elements

This IF contains no information elements.

4.6.2.11 Establish Temporary Connection

4.6.2.11.1 Description

This IF is used to create a connection between an initiating gsmSSF and an assisting gsmSSF as a part of the assist procedure. It can also be used to create a connection between a gsmSSF and a gsmSRF.

4.6.2.11.2 Information Elements

The following information elements are required.

Information element name	MO	MF	MT	VT	Description				
Assisting SSP IP Routing Address	Μ	Μ	Μ	М	This parameter indicates the destination address of the gsmSRF or assisting gsmSSF for the assist procedure. As a network operator option, the Assisting SSP IP Routing Address may contain embedded within it, a "Correlation ID" and " Scf ID", but only if "Correlation ID" and "Scf ID" are not specified separately.				
Correlation ID	0	0	0	0	This parameter is used for: - the correlation of dialogues from the initiating gsmSSF-> gsmSCF with dialogues from gsmSRF -> gsmSCF - the correlation of dialogues from the initiating gsmSSF-> gsmSCF with dialogues from assisting gsmSSF -> gsmSCF.				
Carrier	0	0	0	0	This IE is described in the next table.				
NA Originating Line Information	0	0	0	0	This IE identifies the type of number in the Charge Number (e.g. subscriber versus PLMN operator number).				
Charge Number	0	0	0	0	This IE identifies the chargeable number for the usage of a North American carrier.				
Scf ID	0	0	0	0	This parameter indicates the gsmSCF identifier				
Service Interaction Indicators Two	0	0	0	0	This parameter indicates whether or not a bothway through connection is required between the Calling party and the gsmSRF. The handling when this IE is not present is defined in EN 301 070-1 [7].				
M Mandatory (The IE shall always be sent). O Optional (Service logic dependent).									

Carrier contains the following information:

Information element name	MO	MF	MT	VT	Description			
Carrier Identification Code	Μ	М	М	М	This IE uniquely identifies a North American long distance			
					carrier.			
Carrier Selection Information	Μ	М	Μ	Μ	This IE indicates the way the carrier was selected e.g.:			
					- dialled;			
					- subscribed.			
M Mandatory (The IE shall always be sent).								

4.6.2.12 Furnish Charging Information

4.6.2.12.1 Description

This IF is used to request the gsmSSF to include call related information in the CAMEL specific logical call record. The logical call record is created when FCI is received and a logical call record for that leg does not exist. For modelling purposes the logical call record is buffered in the gsmSSF. The gsmSSF completes logical call records as defined in the SDLs. Once the logical call record is completed, then its free format data is moved to the corresponding CDR and the logical call record is deleted.

The CSE can send multiple concatenated FCIs per leg for completion. The total maximum of free format data is 160 octets per leg. The 160 octets may be sent in one or more FCI operations. If there is non-completed free format data and new FCI operation(s) is/are received to overwrite the non-completed data, then the non-completed data is discarded and the gsmSCF can send another 160 octets per leg. The SDLs of 3GPP TS 23.078 define when Logical CDRs are completed. After the completion the gsmSCF can send another 160 octets of free format data in one or more FCI operations for the called leg.

4.6.2.12.2 Information Elements

The following information elements are required:

Information element name	MO	MF	MT	VT	Description
FCI Billing Charging	М	М	М	М	This IE is described in the next table.
Characteristics					
M Mandatory (The IE sh	all alwa	iys be s	sent).		

FCI Billing Charging Characteristics contains the following information:

Information element name	MO	MF	MT	VT	Description
FCIBCCCAMEL Sequence 1	М	М	Μ	Μ	This IE is described in the next table.
M Mandatory (The IE sh	all alwa	iys be s	sent).		

Information element name	MO	MF	MT	VT	Description				
Free Format Data	М	М	М	М	This IE is a free format data to be inserted in the CAMEL				
					logical call record.				
Party To Charge	Μ	М	Μ	М	This IE indicates the party for whom a CAMEL logical call				
					record will be created.				
Append Free Format Data	0	0	0	0	This IE indicates that the gsmSSF shall append the free				
					format data to the Logical call record.				
					- If this IE is present and indicates "Append", the				
					gsmSSF shall append the free format data received in this				
					IF to the free format data already present in the Logical call				
					record for that leg of the call.				
					- If this IE is absent or in value "Overwrite", then the				
					gsmSSF shall overwrite all free format data already				
					present in the Logical call record for that leg of the call, by				
					the free format data received in this IF.				
					If no Logical call record exists yet for that leg of the call,				
					then the gsmSSF shall ignore this IE.				
M Mandatory (The IE sh	all alwa	ys be s	sent).						
O Optional (Service logi	Optional (Service logic dependent).								

FCIBCCCAMEL Sequence 1 contains the following information:

4.6.2.13 Release Call

4.6.2.13.1 Description

This IF is used to tear down by the gsmSCF an existing call at any phase of the call for all parties involved in the call.

4.6.2.13.2 Information Elements

The following information elements are required:

Information element name	MO	MF	MT	VT	Description
Release Cause	М	М	М	M	A number giving an indication to the gsmSSF about the reason of releasing this specific call. This may be used by MSC/GMSC for generating specific tones to the different parties in the call or to fill in the "cause" in the release message.
M Mandatory (The IE sh	all alwa	avs be s	sent).		

4.6.2.14 Request Report BCSM Event

4.6.2.14.1 Description

This IF is used to request the gsmSSF to monitor for a call-related event, then send a notification back to the gsmSCF when the event is detected (see Event Report BCSM).

4.6.2.14.2 Information Elements

The following information elements are used:

Information element name	MO	MF	MT	VT	Description					
BCSM Event	М	М	М	М	This IE specifies the event or events of which a report is requested.					
M Mandatory (The IE sh	M Mandatory (The IE shall always be sent).									

Information element name	MO	MF	MT	VT	Description					
Event type	М	М	М	М	This IE specifies the type of event of which a report is					
					requested.					
Leg ID	С	С	С	С	This IE indicates the party in the call for which the event					
					shall be reported.					
Monitor Mode	М	М	М	Μ	When this IE is "interrupted", the event shall be reported as					
					a request, if it is "notifyAndContinue", the event shall be					
					reported as a notification, if the IE is "transparent", the					
					event shall not be reported.					
DP Specific Criteria	0	0	0	0	This IE is described in the next table.					
M Mandatory (The IE sh	all alwa	iys be s	sent).							
C Conditional.	Conditional.									
O Optional (Service logic dependent).										

BCSM Event contains the following information:

DP Specific Criteria is defined as:

Information element name	MO	MF	MT	VT	Description					
Application Timer	0	0	0	0	This IE carries additional timer duration information (timer values for No Answer event) required for arming No_Answer EDPs in the gsmSSF. The TNRy timer (value defined between 10 s and 40 s) shall be shorter than the network no answer timer.					
NOTE If a Request Report B	Optional (Service logic dependent). OTE If a Request Report BCSM Event information flow overwrites previous Request Report BCSM Event information flow which contained Application Timer IE for No_Answer DP, the behaviour of the gsmSSF is									

4.6.2.15 Reset Timer

4.6.2.15.1 Description

This IF is used to refresh a timer.

4.6.2.15.2 Information Elements

The following information elements are required:

Information element name	MO	MF	MT	VT	Description			
Timer Value	М	М	М	М	This IE specifies the value to which the indicated timer			
					shall be set.			
Timer ID	0	0	0	0	This IE indicates which timer shall be reset. It shall be set to "Tssf".			
M Mandatory (The IE shall always be sent). O Optional (Service logic dependent).								

4.6.2.16 Send Charging Information

4.6.2.16.1 Description

This IF is used to send e-parameters from the gsmSCF to the gsmSSF. If charge advice information is received from the gsmSCF, it shall replace the charge advice information which would be generated by the MSC and inhibit any further generation of CAI by the MSC. Further processing of the charge advice information by the MSC shall be in accordance with the GSM Advice of Charge Supplementary Service. If the subscriber is not provisioned with the GSM Advice of Charge supplementary service or if the VPLMN does not support this service, then no e-parameters shall be sent to the MS and no error due to this fact shall be sent back to the gsmSCF.

The IF is only used in the MO case or in the VT case.

- NOTE: If this IF is used for advice of charge for MO calls, then Service Logic designers shall be aware of the following. If charge advice information is received from the gsmSCF after charge information has been generated by the MSC and sent to the MS, then the behaviour of the service may be unpredictable or incorrect; the service designer should therefore ensure that the first set of charge advice information is sent to the gsmSSF before charge information is sent to the MS.
- NOTE: If this IF is used for advice of charge for VT calls, then Service Logic designers shall be aware of the following. If the first set of charge advice information is sent to the gsmSSF after DP Terminating_Attempt_Authorised processing has completed, then it can not be guaranteed that first set of charge advice information will arrive at the MSC before the called party has answered. In that case, the MSC has already sent its internally generated charge advice information to the MS.

4.6.2.16.2 Information Elements

The following information elements are only used for the MO case and for the VT case:

Information element name	MO	MF	MT	VT	Description			
SCI Billing Charging	Μ	-	-	М	This IE defines the Advice Of Charge related information to			
Characteristics					be provided to the Mobile Station			
Leg ID	Μ	-	-	М	This IE indicates where the charging information shall be			
					sent.			
M Mandatory (The IE shall always be sent).								

SCI Billing Charging Characteristics is defined as:

Information element name	MO	MF	MT	VT	Description			
AOC After Answer	С	-	-	С	This IE is sent after an Answer from event has been detected from the called party, the current connected SRF or the temporary connection.			
AOC Before Answer	С	-	-	С	This IE is sent before an Answer event has been detected from the called party, the current connected SRF or the temporary connection.			
C Conditional (only one of these IEs may be sent).								

AOC Before Answer is defined as:

Information element name	MO	MF	MT	VT	Description				
AOC Initial	М	-	-	Μ	This IE contains CAI elements as defined in 3GPP				
					TS 22.024 [31].				
AOC Subsequent	0	-	-	0	See definition in the next table.				
M Mandatory (The IE sh	M Mandatory (The IE shall always be sent).								
O Optional (Service logic dependent).									

AOCSubsequent is defined as:

Information element name	MO	MF	MT	VT	Description		
CAI Elements	Μ	-	-	М	This IE contains CAI elements as defined in 3GPP		
					TS 22.024 [31].		
Tariff Switch Interval	0	-	-	0	This IE indicates the tariff switch time until the next tariff		
					switch applies.		
M Mandatory (The IE shall always be sent).							
O Optional (Service logi	c deper	ndent).	-				

AOCAfterAnswer is defined as:

Information element name	MO	MF	MT	VT	Description		
CAI Elements	Μ	-	-	М	This IE contains CAI elements as defined in 3GPP		
					TS 22.024 [31].		
Tariff Switch Interval	0	-	-	0	This IE indicates the tariff switch time until the next tariff		
					switch applies.		
M Mandatory (The IE shall always be sent).							

4.6.3 Optional (Service logic dependent) gsmSCF to gsmSRF information flows

4.6.3.1 Activity Test

4.6.3.1.1 Description

This IF is used to check for the continued existence of a relationship between the gsmSCF and gsmSRF. If the relationship is still in existence, then the gsmSRF will respond. If no reply is received, then the gsmSCF will assume that the gsmSRF has failed in some way and will take the appropriate action.

4.6.3.1.2 Information Elements

This IF contains no information elements.

4.6.3.2 Cancel

4.6.3.2.1 Description

This IF is used by the gsmSCF to request the gsmSRF to cancel a correlated previous operation.

4.6.3.2.2 Information Elements

The following information elements are used:

Information element name	MO	MF	MT	VT	Description
Invoke ID	М	Μ	М	Μ	This IE specifies the operation to be cancelled.
M Mandatory (The IE sh	all alwa	iys be s	sent).		

4.6.3.3 Play Announcement

4.6.3.3.1 Description

This IF is used for inband interaction.

4.6.3.3.2 Information Elements

The following information elements are required:

Information element name	MO	MF	MT	VT	Description			
Information To Send	М	М	М	М	This IE indicates an announcement or a tone to be sent to the end user by the gsmSRF.			
Disconnect From IP Forbidden	М	М	М	М	This IE indicates whether or not the gsmSRF may be disconnected from the user when all information has been sent.			
Request Announcement Complete	М	М	М	М	This IE indicates whether or not a SpecializedResourceReport shall be sent to the gsmSCF when all information has been sent.			
M Mandatory (The IE shall always be sent).								
O Optional (Service logic	depend	lent).						

Information To Send contains the following information:

Information element name	MO	MF	MT	VT	Description		
Inband Info	С	С	С	С	This IE indicates the inband information to be sent.		
Tone	С	С	С		This IE indicates the tone to be sent. The mapping from the code points of this IE to tones is a matter for agreement between the gsmSCF operator and the gsmSRF operator.		
C Conditional (only one element shall be present).							

Inband Info contains the following information:

Information element name	MO	MF	MT	VT	Description			
Message ID	Μ	Μ	Μ	Μ	This IE is described in the next table.			
Number Of Repetitions	М	М	М	М	This IE indicates the maximum number of times the message shall be sent to the end-user.			
Duration	0	0	0	0	This IE indicates the maximum duration time in seconds that the message shall be played/repeated. Zero indicates endless repetition.			
Interval	0	0	0	0	This IE indicates the time interval in seconds between two repetitions.			
M Mandatory (The IE shall always be sent). O Optional (Service logic dependent).								

Message ID contains the following information:

Information element name	MO	MF	MT	VT	Description
Elementary Message ID	С	С	С	С	This IE indicates a single announcement
Text	С	С	С	С	This IE indicates a text to be sent. The text shall be transformed to inband information (speech) by the gsmSRF.
Elementary Message IDs	С	С	С	С	This IE indicates a sequence of announcements
Variable Message	С	С	С	С	This IE indicates an announcement with one or more variable parts.
C Conditional (only one element shall be present).					

Tone contains the following information:

Informa	ation element name	MO	MF	MT	VT	Description	
Tone ID		Μ	М	М	М	This IE indicates the tone to be sent.	
Duration		0	0	0		This IE indicates the maximum duration time in seconds that the message shall be played/repeated. Zero indicates endless repetition.	
М	Mandatory (The IE shall always be sent).						
0	Optional (Service logic dependent).						

4.6.3.4 Prompt And Collect User Information (received information)

4.6.3.4.1 Description

This IF is used to interact with a call party in order to collect information.

4.6.3.4.2 Information Elements

The following information elements are required:

Information element name	MO	MF	MT	VT	Description	
Collected Info	М	М	М	М	This IE is described in the next table.	
Information To Send	0	0	0		This IE indicates an announcement or a tone to be sent to the end user by the gsmSRF.	
Disconnect From IP Forbidden	М	М	М	М	This IE indicates whether the gsmSRF may be disconnected from the user when all information has been sent.	
O Optional (Service logic dependent).						

Collected Info contains the following information:

Information element name	MO	MF	MT	VT	Description	
Collected Digits	М	Μ	М	Μ	This IE is described in the next table.	
O Optional (Service logic dependent).						

Collected Digits contains the following information:

Information element name	MO	MF	MT	VT	Description		
Minimum Number Of Digits	М	М	М	М	This IE indicates the minimum number of valid digits to be collected.		
Maximum Number Of Digits	М	М	Μ	М	This IE specifies the maximum number of valid digits to be collected		
End Of Reply Digit	0	0	0	0	This IE indicates the digit(s) used to signal the end of input.		
Cancel Digit	0	0	0	0	If this IE is present, the cancel digit can be entered by the user to request a possible retry		
Start Digit	0	0	0	0	If this IE is present, the start digit(s) indicates the start of the valid digits to be collected.		
First Digit Time Out	0	0	0	0	If this IE is present, the first digit shall be received before the expiration of the first digit timer expiration		
Inter Digit Time Out	0	0	0	0	If this IE is present, any subsequent valid or invalid digit shall be received by the gsmSRF before the inter digit timer expires.		
Error Treatment	0	0	0	0	This IE indicates what specific action shall be taken by the gsmSRF in the event of error conditions occurring.		
Interruptable Ann Ind	0	0	0	0	If this IE is set to TRUE (default value) the announcement is interrupted after the first valid or invalid digit received by the gsmSRF. If this IE is present and explicitly set to FALSE, the announcement will not be interrupted after the first digit is received by the gsmSRF		
Voice Information	0	0	0	0	This IE is optional, where the default value is specified being FALSE. If the VoiceInformation IE is set to FALSE, all valid or invalid digits are entered by DTMF If this IE is present and explicitly set to TRUE, calling user is required to provide all valid or invalid information by speech		
Voice Back	0	0	0	0	This IE is optional, where the default value is specified being FALSE. If the VoiceBack IE is set to FALSE, no voice back information is given by the gsmSRF If this IE is present and explicitly set to TRUE, the valid input digits received by the gsmSRF will be announced back to the calling user immediately after the end of input is received		
D Optional (Service logic dependent).							

InformationToSend is defined in clause 4.6.3.3.

4.6.4 gsmSRF to gsmSCF information flows

4.6.4.1 Activity Test ack

4.6.4.1.1 Description

This IF is the response to the Activity Test.

4.6.4.1.2 Information Elements

This IF contains no information elements.

4.6.4.2 Assist Request Instructions

4.6.4.2.1 Description

This IF is sent to the gsmSCF by a gsmSSF which is acting as the assisting gsmSSF or by a gsmSRF.

4.6.4.2.2 Information Elements

The following information elements are required:

Information element name	MO	MF	МТ	VT	Description	
CorrelationID	М	М	Μ	М	This IE is used to associate the AssistRequestInstructions	
					IF from an assisting gsmSSF or by a gsmSRF with the	
					InitialDP from the initiating gsmSSF.	
IP SSP Capabilities	М	М	М	Μ	This IE indicates which SRF resources are attached,	
					available and supported within the MSC where the	
gsmSSF resides or the IP in which the gsmSRF resides.						
M Mandatory (The IE shall always be sent).						

4.6.4.3 Prompt And Collect User Information ack (received information)

4.6.4.3.1 Description

This IF is used by the gsmSRF to indicate the result a Prompt And Collect User Information IF.

4.6.4.3.2 Information Elements

The following information elements are required:

Information element name	MO	MF	MT	VT	Description	
Digits Response	С	С	С	С	This IE indicates the digit sequence received from the end user	
C Conditional (The IE shall be sent, if available).						

4.6.4.4 Specialized Resource Report

4.6.4.4.1 Description

This IF is used to response to a PlayAnnouncement IF when the announcement complete indication is set.

4.6.4.4.2 Information Elements

This IF contains no information elements.

4.6.5 gsmSCF to Assisting SSF information flows

4.6.5.1 Activity Test

4.6.5.1.1 Description

This IF is used to check for the continued existence of a relationship between the gsmSCF and assistSSF. If the relationship is still in existence, then the assistSSF will respond. If no reply is received, then the gsmSCF will assume that the assistSSF has failed in some way and will take the appropriate action.

4.6.5.1.2 Information Elements

This IF contains no information elements.

4.6.5.2 Ca	ncel
------------	------

4.6.5.2.1 Description

This IF is described in clause 4.6.3.

4.6.5.3 Connect To Resource

4.6.5.3.1 Description

This IF is described in clause 4.6.2.

4.6.5.4 Play Announcement

4.6.5.4.1 Description

This IF is described in clause 4.6.3.

4.6.5.5 Prompt And Collect User Information

4.6.5.5.1 Description

This IF is described in clause 4.6.3.

4.6.5.6 Reset Timer

4.6.5.6.1 Description

This IF is described in clause 4.6.2.

4.6.6 Assisting SSF to gsmSCF information flows

4.6.6.1 Activity Test ack

4.6.6.1.1 Description

This IF is the response to the Activity Test.

4.6.6.1.2 Information Elements

This IF contains no information elements.

4.6.6.2 Assist Request Instructions

4.6.6.2.1 Description

This IF is defined in clause 4.6.4.

4.6.6.3 Prompt And Collect User Information ack (received information)

4.6.6.3.1 Description

This IF is described in clause 4.6.4.

4.6.6.4 Specialized Resource Report

4.6.6.4.1 Description

This IF is described in clause 4.6.4.

4.6.7 HLR to VLR information flows

4.6.7.1 Delete Subscriber Data

4.6.7.1.1 Description

This IF is used by an HLR to remove certain subscriber data from a VLR if the subscription of one or more supplementary services or basic services is withdrawn. Note that this IF is not used in case of erasure or deactivation of supplementary services. This IF is specified in 3GPP TS 29.002 [4].

4.6.7.1.2 Information Elements

The Delete Subscriber Data contains the following CAMEL specific IE:

Information element name	Required	Description
CAMEL Subscription Info	С	This IE identifies that all CSIs shall be deleted from the subscriber data
Withdraw		in VLR.
Specific CSI Withdraw	С	This IE indicates that one or more specific elements of CAMEL
		Subscription Info shall be deleted from the VLR.
		The specific elements of CAMEL Subscription Info which may be
		deleted are:
		 O-CSI with TDP criteria for O-CSI;
		- TIF-CSI;
		- D-CSI;
		- VT-CSI with TDP criteria for VT-CSI.
		This IE should not be sent when CAMEL Subscription Info Withdraw is
		present.
C Conditional (The IE shall	be sent whe	n deletion is requested).

4.6.7.2 Insert Subscriber Data

4.6.7.2.1 Description

This IF is used by an HLR to update a VLR with certain subscriber data. This IF is specified in 3GPP TS 29.002 [4].

4.6.7.2.2 Information Elements

Insert Subscriber Data contains the following CAMEL specific IE:

Information element name	Required	Description	
O-CSI	С	This IE identifies the subscriber as having originating CAMEL services.	
D-CSI	С	This IE identifies the subscriber as having originating CAMEL dialled	
		services.	
VT-CSI	C	This IE identifies the subscriber as having terminating CAMEL services	
		in the VMSC.	
C Conditional (The IE shall be sent, if required).			

O-CSI contains the following information:

Information element name	Required	Description				
gsmSCF Address	М	This IE is described in clause 4.3.1				
Service Key	М	This IE is described in clause 4.3.1.				
Default Call Handling	М	This IE is described in clause 4.3.1.				
TDP List	М	This IE is described in clause 4.3.1.				
DP Criteria	0	This IE is described in clause 4.3.1.				
CAMEL Capability Handling	С	This IE is described in clause 4.3.1. If this IE is absent, this indicates				
	that CAMEL phase 1 is asked.					
M Mandatory (The IE shall always be sent).						
Conditional (The IE shall be sent when required).						
O Optional (service logic d	Optional (service logic dependant).					

D-CSI contains the following information:

Information element name	Required	Description
gsmSCF Address	М	This IE is described in clause 4.3.2.
Service Key	М	This IE is described in clause 4.3.2.
Default Call Handling	М	This IE is described in clause 4.3.2.
DP Criteria	М	This IE is described in clause 4.3.2.
CAMEL Capability Handling	М	This IE is described in clause 4.3.2. The CAMEL Capability Handling shall indicate CAMEL phase 3 or higher.
M Mandatory.		· · · · · · · · · · · · · · · · · · ·

VT-CSI contains the following information:

Information element name	Required	Description
gsmSCF Address	М	This IE is described in clause 4.3.4.
Service Key	М	This IE is described in clause 4.3.4.
Default Call Handling	М	This IE is described in clause 4.3.4.
TDP List	М	This IE is described in clause 4.3.4.
DP Criteria	0	This IE is described in clause 4.3.4.
CAMEL Capability Handling	М	This IE is described in clause 4.3.4. The CAMEL Capability Handling
		shall indicate CAMEL phase 3 or higher.
M Mandatory.		
O Optional (service logic o	dependant).	

4.6.7.3 Provide Subscriber Info

4.6.7.3.1 Description

This IF is described in 3GPP TS 23.018 [3] and is used by the HLR to request information (subscriber state and location) from the VLR at any time.

4.6.7.4 Provide Roaming Number

4.6.7.4.1 Description

This IF is specified in 3GPP TS 23.018 [3] and used by the HLR to request a roaming number from the VLR.

4.6.7.4.2 Information Elements

Provide Roaming Number contains the following CAMEL specific IE:

Information element name	Required	Description
Suppression Of Announcements	С	This IE indicates that announcements or tones generated as a result of unsuccessful call setup shall be suppressed.
Call Reference Number	М	This IE carries the Call Reference Number provided by the GMSC in the Send Routeing Info IF.
GMSC Address	M	This IE is the E.164 address of the GMSC
Alerting Pattern	С	This IE indicates the kind of Alerting Pattern to be applied.
GMSC CAMEL Phases	С	This IE indicates the CAMEL Phases supported in the GMSC.
M Mandatory (The IE shall always be sent).		
C Conditional (The IE shall	be sent, if re	eceived from the GMSC in the Send Routeing Info).

4.6.8 VLR to HLR information flows

4.6.8.1 Insert Subscriber Data ack

4.6.8.1.1 Description

This IF is used by the VLR to indicate to the HLR the result of the Insert Subscriber Data IF. This IF is specified in 3GPP TS 29.002 [4].

4.6.8.1.2 Information Elements

Insert Subscriber Data ack contains the following CAMEL specific IE:

Information element name	Required	Description
Supported CAMEL Phases	С	This IE identifies which CAMEL phases are supported by the
		MSC/VLR.
C Conditional (The IE shall always be sent when a CSI has been included in the ISD).		

4.6.8.2 Provide Subscriber Info ack

4.6.8.2.1 Description

This IF is described in 3GPP TS 23.018 [3] and is used by the VLR to provide the requested information to the HLR.

4.6.8.3 Update Location

4.6.8.3.1 Description

This IF is used by the VLR to provide the information about supported CAMEL phases to the HLR.

4.6.8.3.2 Information Elements

Update Location contains the following CAMEL specific IE:

Information element name	Required	Description
Supported CAMEL phases	С	This IE indicates which phases of CAMEL are supported. It shall be present if a CAMEL phase different from phase 1 is supported. Otherwise may be absent.

4.6.8.4 Restore Data

4.6.8.4.1 Description

This IF is used by the VLR to provide the information about supported CAMEL phases to the HLR.

4.6.8.4.2 Information Elements

Restore Data contains the following CAMEL specific IE:

Information element name	Required	Description
Supported CAMEL phases	С	This IE indicates which phases of CAMEL are supported. It shall be
		present if a CAMEL phase different from phase 1 is supported.
		Otherwise may be absent.

4.6.9 HLR to GMSC information flows

4.6.9.1 Send Routeing Info ack

4.6.9.1.1 Description

This IF is specified in 3GPP TS 23.018 [3] and is used by the HLR to transfer the requested routeing information to the GMSC.

4.6.9.1.2 Information Elements

Send Routeing Info ack contains the following CAMEL specific IE:

Information element name	Required	Description
Location Information	С	This IE indicates the location of the served subscriber.
O-CSI	С	This IE identifies the subscriber as having originating CAMEL services. Shall be sent if O-CSI is active, and CFU or CFNRc has been invoked, or if both O-CSI and T-CSI are active.
D-CSI	С	This IE identifies the subscriber as having originating CAMEL dialled services. Shall be sent if D-CSI is active, and CFU or CFNRc has been invoked, or if both D-CSI and T-CSI are active.
Subscriber State	С	 This IE indicates the status of the MS. The possible values of the IE are: CAMELBusy: The VLR has indicated that the MS is engaged on a transaction for a mobile originating or terminated circuit-switched call. NetworkDeterminedNotReachable: The VLR has indicated that the network can determine from its internal data that the MS is not reachable. AssumedIdle: The VLR has indicated that the state of the MS is neither "CAMELBusy" nor "NetworkDeterminedNotReachable". NotProvidedFromVLR: The VLR did not provide any information on subscriber state even though it was requested.
T-CSI	С	This IE identifies the subscriber as having terminating CAMEL services. Shall be sent if T-CSI is active and no Suppress T-CSI indicator is present in the SRI.
Basic Service Code	С	This IE indicates the type of basic service i.e. teleservice or bearer service.
CUG Subscription Flag	С	This IE indicates if the called party has a CUG subscription. It shall only be sent if the T-CSI is active and included in the Send Routing Information ack.
C Conditional (The IE sha	Il be sent, if a	vailable).

Location Information contains is defined in 3GPP TS 23.018 [3]. The following differences apply:

Information element name	Required	Description
Service area ID	C1	See 3GPP TS 23.018 [3].
Cell ID	C1	See 3GPP TS 23.018 [3].
Current Location Retrieved	-	Not applicable
Location area ID	C1	See 3GPP TS 23.003 [37].
Selected LSA Identity	С	This IE indicates the LSA identity associated with the current position of the MS. Shall be present if the LSA ID in the subscriber data matches the LSA ID of the current cell. In the case of multiple matches the LSA ID with the highest priority shall be sent. See 3GPP TS 23.073 [23].
		vailable and SoLSA is supported). vailable. One and only one of the three conditional IEs shall be sent).

O-CSI is defined in clause 4.3.1.

D-CSI is defined in clause 4.3.2.

T-CSI contains the following information:

Information element name	Required	Description
gsmSCF Address	М	This IE is described in clause 4.3.3.
Service Key	М	This IE is described in clause 4.3.3.
Default Call Handling	М	This IE is described in clause 4.3.3.
TDP List	М	This IE is described in clause 4.3.3.
CAMEL Capability Handling	С	This IE is described in clause 4.3.3. If this IE is absent, this indicates
		that CAMEL phase 1 is asked.
M Mandatory.		
C Conditional.		

4.6.10 GMSC to HLR information flows

4.6.10.1 Send Routeing Info

4.6.10.1.1 Description

This IF is described in 3GPP TS 23.018 [3] and is used to request information from the HLR to route an MT call.

4.6.10.1.2 Information Elements

Send Routeing Info contains the following CAMEL specific IE:

Information element name	Required	Description
Alerting Pattern	С	This IE indicates the kind of Alerting Pattern to be applied.
Suppression Of Announcement	С	This IE indicates that announcements or tones generated as a result of
		unsuccessful call setup shall be suppressed.
		Shall be sent in the interrogation if available, i.e. when it has been
		received from the gsmSCF.
Suppress T-CSI	С	This IE indicates that T-CSI shall be suppressed.
		Shall always be sent in the second interrogation
Supported CAMEL Phases	М	This IE lists the supported CAMEL phases.
Call Reference Number	М	This IE carries the Call Reference Number allocated for the call by the
		GMSC.
		Shall be allocated once per call and sent in both first and second
		interrogations.
GMSC Address	М	This IE is the E.164 address of the GMSC
Call Diversion Treatment Indicator	С	This IE indicates whether or not the call can be forwarded using the
		Call Forwarding or Call Deflection Supplementary Services.
		Shall be sent if received within Forward Service Interaction Indicator in
		Service Interaction Indicators Two from the IAM or previous CAMEL
		processing.
		eceived from the gsmSCF or set by the gsmSSF).
M Mandatory (The IE shall	always be se	ent when the GMSC supports CAMEL).

4.6.11 VMSC to GMSC information flows

4.6.11.1 Resume Call Handling

4.6.11.1.1 Description

This IF is described in 3GPP TS 23.079 [36] and is used to request the GMSC to take over handling the call so that it can be forwarded from the GMSC.

4.6.11.1.2 Information Elements

Resume Call Handling contains the following CAMEL specific IE:

Information element name	Required	Description
O-CSI	С	This IE indicates that CAMEL handling applies for an optimally routed late forwarded call.
		This IE shall be present if CAMEL handling applies; otherwise it shall be absent.
		Trigger criteria for DP Collected Information, if present, shall be omitted in this IF.
		Trigger criteria for DP Route Select Failure, if present, shall be included in this IF.
D-CSI	С	This IE indicates that CAMEL handling applies for an optimally routed late forwarded call.
		This IE shall be present if CAMEL handling applies; otherwise it shall be absent.
C Conditional (The IE shall	I be sent if ap	oplicable).

4.6.12 MSC to VLR information flows

4.6.12.1 Send Info For Incoming Call

4.6.12.1.1 Description

This IF is described in 3GPP TS 23.018 [3] and is used to request the VLR to provide information to handle an incoming call.

4.6.12.1.2 Information Elements

Send Info For Incoming Call contains the following CAMEL specific IE:

Information element name	Required	Description
Suppress VT-CSI	С	This IE indicates that VT-CSI shall be suppressed. Shall never be sent in the first interrogation; shall always be sent in the second interrogation.
Call Diversion Treatment Indicator	С	This IE indicates whether or not the call can be forwarded using the Call Forwarding or Call Deflection Supplementary Services. Shall be sent if received within the Forward Service Interaction Indicator in the Service Interaction Indicators Two from the IAM or previous CAMEL processing.
C Conditional (The IE shall	be sent if ap	oplicable).

4.6.12.2 Send Info For MT Reconnected Call

4.6.12.2.1 Description

This IF is used to request the VLR to provide information to handle a reconnected MT call.

4.6.12.2.2 Information Elements

Send Info For MT Reconnected Call contains the following IE:

Information element name	Required	Description
Called number	М	E.164 number of the call destination.
M Mandatory (The IE shall always be sent).		

4.6.12.3 Send Info For Outgoing Call

4.6.12.3.1 Description

This IF is described in 3GPP TS 23.018 [3] and is used to request the VLR to provide information to handle an outgoing call.

4.6.12.3.2 Information Elements

Send Info For Outgoing Call contains the following CAMEL specific IE.

Information element name	Required	Description
Suppress O-CSI	С	This IE indicates that O-CSI shall be suppressed.
		Shall always be sent in the second interrogation.
Suppress D-CSI	С	This IE indicates that D-CSI shall be suppressed.
		Shall always be sent in the second interrogation.
N-CSI available C This IE indicates that N-CSI is available in MSC.		
		Shall be sent in the first interrogation if N-CSI is available in MSC.
C Conditional (The IE shall be sent if applicable).		

4.6.12.4 Send Info For Reconnected Call

4.6.12.4.1 Description

This IF is used to request the VLR to provide information to handle a reconnected MO call.

4.6.12.4.2 Information Elements

Send Info For Reconnected Call contains the following IEs.

Information element name	Required	Description	
Called number	М	E.164 number of the call destination.	
Bearer service	С	Bearer service required for the MO call, derived from the GSM bearer capability information received in the setup request from the MS. One of bearer service or teleservice shall be present.	
Teleservice	С	Teleservice required for the MO call, derived from the GSM bearer capability information received in the setup request from the MS or from the emergency setup request from the MS. One of bearer service or teleservice shall be present.	
CUG index	С	For the definition of this IE, see 3GPP TS 23.085 [9]. Shall be present if it was received in the setup request from the MS.	
Suppress preferential CUG	С	For the definition of this IE, see 3GPP TS 23.085 [9]. Shall be present if it was received in the setup request from the MS.	
Suppress CUG outgoing access	С	For the definition of this IE, see 3GPP TS 23.085 [9]. Shall be present if it was received in the setup request from the MS.	
Suppress O-CSI	С	This IE indicates that O-CSI shall be suppressed. Shall always be sent in the second interrogation.	
M Mandatory (The IE shall	M Mandatory (The IE shall always be sent).		
Conditional (The IE shall be sent if applicable).			

4.6.13 VLR to MSC information flows

4.6.13.1 Complete Call

4.6.13.1.1 Description

This IF is described in 3GPP TS 23.018 [3] and is used to instruct the MSC to continue the connection of a call.

4.6.13.1.2 Information Elements

Complete Call contains the following CAMEL specific IE:

Information element name	MO	MF	MT	VT	Description
O-CSI	С	-	-	-	This IE indicates that CAMEL handling applies for an MO
					call. It shall be present in the response to the first
					interrogation for an MO call if CAMEL handling applies;
					otherwise it shall be absent. It shall be absent from the
					response to the second interrogation for an MO call and
					in the response to the interrogation for an MT call.
D-CSI	С	-	-	-	This IE identifies the subscriber as having originating
					CAMEL dialled services.
Call Reference Number	-	-	-	Μ	This IE carries the Call Reference Number provided by
					the HLR in the Provide Roaming Number IF.
GMSC Address	-	-	-	Μ	This IE is the E.164 address of the GMSC.
M Mandatory (The IE shall always be sent).					
C Conditional (The IE shall be sent if applicable).					

4.6.13.2 Continue CAMEL Handling

4.6.13.2.1 Description

This IF is used to instruct the MSC to continue the CAMEL specific handling.

4.6.13.2.2 Information Elements

Continue CAMEL Handling contains the following IE:

Information element name	Required	Description
VT-CSI	M	This IE identifies the subscriber as having terminating CAMEL services
		in the VMSC.
IMSI	М	IMSI of the B subscriber.
MSISDN	С	E.164 number which identifies the B subscriber. It will be used to create the redirecting number presented to the C subscriber. Shall be present if the call is to be forwarded or if it has been provided by the HLR in the Provide Roaming Number IF, otherwise shall be absent.
CUG interlock	С	For the definition of this IE, see 3GPP TS 23.085 [9]. Shall be present if the VLR has determined that the forwarded call is to be treated as a CUG call in accordance with the rules in 3GPP TS 23.085 [9], otherwise shall be absent.
CUG outgoing access	С	For the definition of this IE, see 3GPP TS 23.085 [9]. Shall be present if the VLR has determined that the forwarded call is to be treated as a CUG call with outgoing access in accordance with the rules in 3GPP TS 23.085 [9], otherwise shall be absent.
Location information	С	Information to define the location of the MS: see definition in 3GPP TS 23.018 [3]. Shall be present if location information was requested and is available; otherwise shall be absent.
GMSC-Address	М	The E.164 address of the GMSC which was received in the Provide Roaming Number.
Call Reference Number	М	This IE carries the Call Reference Number provided by the HLR in the Provide Roaming Number IF.
ExtBasic Service Code	С	This IE indicates the type of basic service i.e. teleservice or bearer service.
M Mandatory (The IE shal C Conditional (The IE sha		

4.6.13.3 Process Call Waiting

4.6.13.3.1 Description

This IF is described in 3GPP TS 23.018 [3] and is used to instruct the MSC to continue the connection of a waiting call.

4.6.13.3.2 Information Elements

Process Call Waiting contains the following CAMEL specific IE:

Information element name	Required	Description
Call Reference Number	М	This IE carries the Call Reference Number provided by the HLR in the
		Provide Roaming Number IF.
GMSC Address	М	This IE is the E.164 address of the GMSC.
M Mandatory (The IE shall always be sent).		

4.6.13.4 Send Info For Incoming Call ack

4.6.13.4.1 Description

This IF is described in 3GPP TS 23.018 [3] and is used to indicate that the incoming call for which the MSC requested subscription information shall be forwarded.

4.6.13.4.1 Information Elements

Send Info For Incoming Call ack contains the following CAMEL specific IE:

Information element name	Required	Description	
O-CSI	C	This IE indicates that originating CAMEL service handling applies for a forwarded call.	
		Shall be present if originating CAMEL service handling applies; otherwise shall be absent.	
D-CSI	С	This IE indicates that originating CAMEL dialled service handling applies for a forwarded call.	
		Shall be present if originating CAMEL dialled service handling applies; otherwise shall be absent.	
Suppression Of Announcement	С	This IE indicates that announcements or tones generated when the call is forwarded shall be suppressed.	
		Shall be sent if it was received in the Provide Roaming Number for this call.	
Call Reference Number	М	This IE carries the Call Reference Number provided by the HLR in the Provide Roaming Number IF.	
GMSC Address	М	This IE is the E.164 address of the GMSC.	
M Mandatory (The IE shal	M Mandatory (The IE shall always be sent).		
C Conditional (The IE shall be sent if applicable).			

4.6.13.5 Send Info For Incoming Call negative response

4.6.13.5.1 Description

This IF is described in 3GPP TS 23.018 [3] and is used to indicate that the incoming call for which the MSC requested subscription information shall not be connected.

4.6.13.5.2 Information Elements

Send Info For Incoming Call negative response contains the following CAMEL specific IE which may be attached as a IE to any of the negative response values defined in 3GPP TS 23.018 [3]:

Information element name	Required	Description	
Suppression Of Announcement	С	This IE indicates that announcements or tones generated as a result of unsuccessful call setup shall be suppressed. Shall be sent if it was received in the Provide Roaming Number for this call.	
C Conditional (The IE shall be sent if applicable).			

4.6.13.6 Send Info For MT Reconnected Call ack

4.6.13.6.1 Description

This IF is used to instruct the MSC to continue the connection of a reconnected MT call.

4.6.13.6.2 Information Elements

Send Info For MT Reconnected Call ack contains the following IEs:

Information element name	Required	Description	
O-CSI	С	This IE indicates that originating CAMEL service handling applies for the reconnected call. Shall be present if originating CAMEL service handling applies; otherwise shall be absent.	
D-CSI	С	This IE indicates that originating CAMEL dialled service handling applies for the reconnected call. Shall be present if originating CAMEL dialled service handling applies; otherwise shall be absent.	
C Conditional (The IE shal	Conditional (The IE shall be sent if applicable).		

4.6.13.7 Send Info For MT Reconnected Call negative response

4.6.13.7.1 Description

This IF is used to indicate that the reconnected MT call for which the MSC requested subscription information shall not be connected.

4.6.13.7.2 Information Elements

The negative response information element can take the following value:

- CUG reject.

4.6.13.8 Send Info For Reconnected Call ack

4.6.13.8.1 Description

This IF is used to instruct the MSC to continue the connection of a reconnected MO call.

4.6.13.8.2 Information Elements

Send Info For Reconnected Call ack does not contain any IEs.

4.6.13.9 Send Info For Reconnected Call negative response

4.6.13.9.1 Description

This IF is used to indicate that the reconnected MO call for which the MSC requested subscription information shall not be connected.

4.6.13.9.2 Information Elements

The negative response information element can take the following value:

- Call barred (Operator determined barring);
- Call barred (Supplementary service barring).

4.7 Interaction with supplementary services

4.7.1 Line identification

For an MO call subject to CAMEL interactions, the gsmSCF shall have the option to include the Calling Party Restriction Indicator parameter in the Connect message to the gsmSSF. This will be sent to the MSC and shall indicate whether the CLI Presentation Indicator present in the Calling Party Number Parameter shall be set by CAMEL action to Restricted.

4.7.2 Call forwarding services

4.7.2.1 Registration of Call Forwarding

The functional behaviour for the registration of the Call Forwarding supplementary service is defined in 3GPP TS 23.082 [27]. The procedure specific to CAMEL is defined in this clause:

- CAMEL_Check_CF_Interaction.

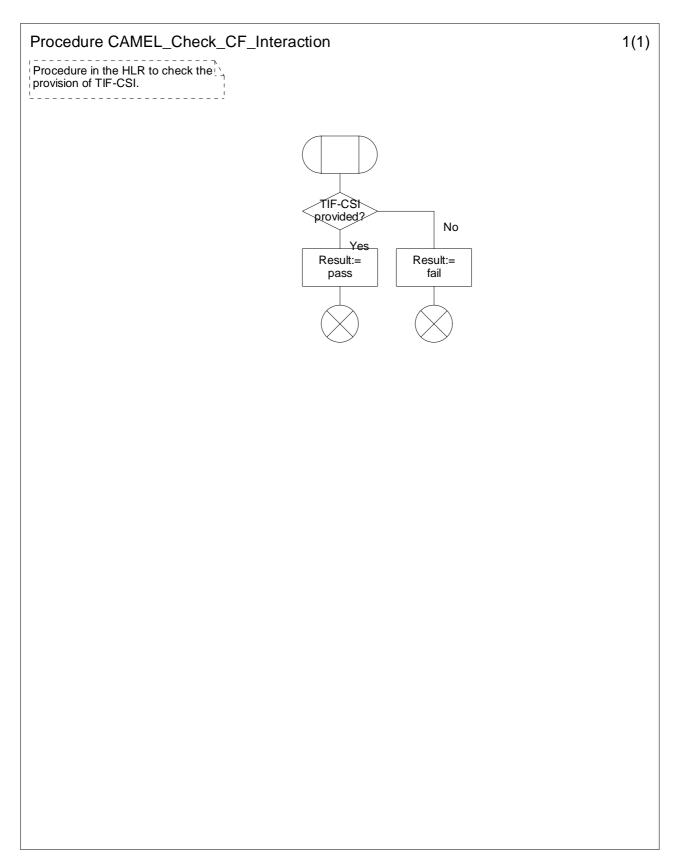


Figure 4.83: Procedure CAMEL_Check_CF_Interaction

4.7.2.2 Invocation of Call Forwarding

The functional behaviour for the invocation of the Call Forwarding supplementary service is defined in 3GPP TS 23.018 [3] and 3GPP TS 23.082 [27]. The following additional requirements apply.

When Call Forwarding is invoked for a CAMEL subscriber with O-CSI, the gsmSSF shall send the FTN to the gsmSCF in the format in which it was received from the HLR. When Call Forwarding is invoked for a CAMEL subscriber with D-CSI or if a N-CSI is present in the forwarding MSC, then the FTN shall be treated as defined in clause 4.2.1.2.2.

If the Service Interaction Indicators Two parameter was included in the Initial Address Message, the Continue With Argument message or the Connect message, the appropriate indicator shall be applied for the forwarded call.

An HLR shall not send an FTN which is not in international format to a GMSC which does not support CAMEL phase 2, i.e. if the HLR is handling a request from a GMSC for routeing information and the forwarded-to number is registered in a format other than international, the service logic in the HLR shall behave as if the call forwarding is provisioned but not registered.

4.7.2.3 Invocation of Call Deflection

The functional behaviour for the invocation of the Call Deflection supplementary service is defined in 3GPP TS 23.018 [3] and 3GPP TS 23.072 [35]. The following additional requirements apply.

When Call Deflection is invoked by a CAMEL subscriber with O-CSI, the gsmSSF shall send the DTN to the gsmSCF in the format in which it was received from the MS. When Call Deflection is invoked by a CAMEL subscriber with D-CSI or if a N-CSI is present in the VMSC, then the DTN shall be treated as defined in clause 4.2.1.2.2.

If the Service Interaction Indicators Two parameter was included in the Initial Address Message, the Continue With Argument message or the Connect message, the appropriate indicator shall be applied for the deflected call.

4.7.3 Call Barring services

When a CAMEL subscriber with O-CSI and TIF-CSI attempts to activate a conditional call barring service (BOIC,BOIC-exHC), the HLR shall not check the interactions with call forwarding.

4.7.4 Closed User Group

For a CUG subscriber with CAMEL services:

- The HLR shall store (and transfer to the VLR) the necessary subscriber data to ensure that the served subscriber is not unnecessarily prevented by CUG constraints from originating calls.
- The HLR shall store the necessary subscriber data to ensure that the served subscriber is not unnecessarily prevented by CUG constraints from receiving calls.

For an MO or MF call, the CUG information for that call shall be sent to the gsmSCF in the Initial DP.

If the gsmSCF returns a Continue message, the call shall continue with the original CUG information unchanged.

If the gsmSCF returns a Connect or Continue With Argument message, the CUG handling in table 4.6 applies.

Table 4.6: CUG handling on receipt of Connect or Continue With Argument for an MO or MF call

CUG parameters in message	Handling	
Non-CUG call (note 1)	Remove CUG information for the call and continue	
	as a non-CUG call	
CUG information (note 2)	Call shall continue with modified CUG information	
No CUG information	Call shall continue with original CUG information	
NOTE 1: Received in Service Interaction Indicators Two IE.		
NOTE 2: CUG information consists of at least one of CUG Interlock Code and		
Outgoing Access Indicator.		

For an MT call which is to be routed to the terminating subscriber, the CUG information shall be extracted from the Send Routeing Information ack and sent to the gsmSCF in the Initial DP, but the gsmSCF shall not have the ability to change the CUG information for the call.

For an VT call which is to be routed to the terminating subscriber, the CUG information shall be extracted from the incoming ISUP IAM and sent to the gsmSCF in the Initial DP, but the gsmSCF shall not have the ability to change the CUG information for the call.

For an MT or VT call which is subject to CAMEL forwarding, the gsmSCF shall return a Connect message and the CUG handling in table 4.6 applies.

5 USSD to/from gsmSCF

5.1 Architecture

5.1.1 Functional Entities used for CAMEL

This clause describes the functional architecture needed to support CAMEL handling of USSD to/from gsmSCF. The functional model of USSD in an HLR that supports CAMEL is shown in figure 5.1. The phase 2 USSD handler is defined in 3GPP TS 23.090 [8]. Phase 1 USSD messages may be relayed from the HLR to the gsmSCF. CAMEL introduces a "CAMEL USSD application" which is invoked by the USSD handler. The CAMEL USSD functional entities and application behaviour is specified in this clause.

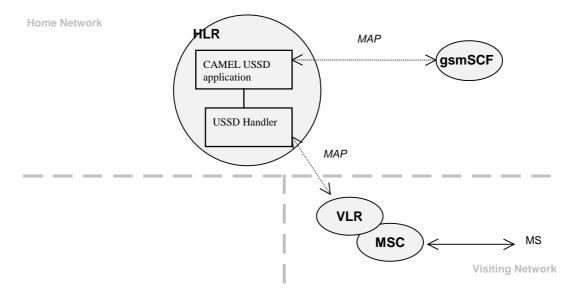


Figure 5.1: Handling of USSD to and from a CAMEL subscriber

HLR: The HLR stores for subscribers requiring CAMEL support the information relevant to the current subscription regarding U-CSI. The UG-CSI is stored as global data applicable to all subscribers. The U-CSI and the UG-CSI are stored in the HLR only.

gsmSCF: see clause 3.1.

5.1.2 Interfaces defined for CAMEL

This clause describes the different interfaces applicable to CAMEL. It specifies on a high level the functions specific to CAMEL.

5.1.2.1 gsmSCF - HLR interface

This interface is used for USSD operations, both for gsmSCF-initiated dialogues and MS-initiated dialogues (relayed via HLR). It is a network operator option whether to support or not USSD operations on this interface.

5.2 Description of CAMEL Subscriber Data

5.2.1 USSD CAMEL Subscription Information (U-CSI)

The subscription information specified in this clause is for information only.

This clause defines the contents of the USSD CAMEL Subscription Information (U-CSI). The U-CSI consists of a list of pairs of the following two parameters.

5.2.1.1 Service Code

Service code for a specific application in a gsmSCF which interacts with the user by USSD.

5.2.1.2 gsmSCF address

Address to be used to access the gsmSCF for a particular subscriber and a particular service code. The address shall be an E.164 number to be used for routeing.

5.3 Content of the USSD General CAMEL Service Information (UG-CSI)

The service information specified in this clause is for information only.

This clause defines the contents of the USSD General CAMEL Service Information (UG-CSI). The allocation of the UG-CSI is independent from a particular subscriber.

The UG-CSI consists of a list of pairs of the following two parameters.

5.3.1 Service Code

Service code for a specific application in a gsmSCF which interacts with the user by USSD.

5.3.2 gsmSCF address

Address to be used to access the gsmSCF for a particular a particular service code. The address shall be an E.164 number to be used for routeing.

5.4 Procedures

5.4.1 MS Initiated USSD

For the behaviour of the USSD handler in HLR when receiving a MS initiated USSD see 3GPP TS 23.090 [8].

When the USSD handler has determined that the service code present in the received USSD does not indicate that an USSD application in the HLR shall be invoked it shall route the USSD to the USSD application specific for CAMEL, i.e. the CAMEL USSD application.

The procedure at the CAMEL USSD application at the HLR is implementation dependent. The following text describes a recommended procedure.

The CAMEL USSD application shall check the U-CSI data assigned to the specific subscriber. If the service code is present in the U-CSI the USSD is routed to the gsmSCF given by the gsmSCF address stored against the service code in the U-CSI.

If the service code is not present in the U-CSI (or the subscriber does not have U-CSI defined) then the CAMEL USSD application shall check the UG-CSI data assigned to the HLR. If the service code is present in the UG-CSI then the USSD is routed to the gsmSCF given by the gsmSCF address stored against the service code in the UG-CSI.

If the service code is not present in U-CSI or UG-CSI an error (unknown application) is returned to the USSD handler.

5.4.2 gsmSCF Initiated USSD

The HLR may at any time receive a USSD operation from the gsmSCF. If the subscriber can be contacted, the HLR shall set up a transaction to the VLR and forward the operation unchanged. Any further information exchange between the gsmSCF and MSC shall be transparent to the VLR and the HLR. When one transaction is released, the HLR shall release the other. If an error is received from the MSC, the VLR shall release the transaction to the HLR and the HLR shall release the transaction to the gsmSCF.

5.5 Description of information flows

This clause contains the detailed description of the information flows used by CAMEL.

Each Information Element (IE) is marked as Mandatory (M), Conditional (C), Optional (O) or Not applicable (-). This categorization is a functional classification, i.e. stage 2 information and not a stage 3 classification to be used for the ASN.1 syntax of the protocol.

The following principles apply for the handling of the IEs by the receiving entity:

- The gsmSCF may silently discard any IE which it does not functionally support.
- The HLR shall return an error if it does not functionally support an IE which it receives.

Details of errors and exceptions to these rules are specified in are specified in 3GPP TS 29.002 [4].

5.5.1 gsmSCF to HLR information flows

5.5.1.1 Unstructured SS Request

5.5.1.1.1 Description

This IF is used for the gsmSCF to request data from the MS via the HLR.

5.5.1.1.2 Information Elements

The following information elements are required:

Inform	nation element name	Required	Description
USSD S	String	М	This IE contains the string that will be sent to the MS.
Data Co	oding Scheme	М	This IE indicates the characteristics of the USSD string.
IMSI		С	This IE identifies the subscriber for which the information is requested.
MSISD	N	C This IE identifies the subscriber for which the information is requeste	
Alerting	p Pattern	O This IE indicates an alerting pattern to be sent to the MS.	
М	Mandatory (The IE shall always be sent).		
С	Conditional (This IE shall be sent if this IF is the first IF in a USSD dialogue. Either IMSI or MSISDN shall		
	be present).		
0	Optional (Service Logic dependent).		

5.5.1.2 Unstructured SS Notify

5.5.1.2.1 Description

This IF is used for the gsmSCF to send data to the MS via the HLR.

5.5.1.2.2 Information Elements

The following information elements are required:

Information element name	Required	Description	
USSD String	М	This IE contains the string that will be sent to the MS.	
Data Coding Scheme	М	This IE indicates the characteristics of the USSD string.	
IMSI	С	This IE identifies the subscriber for which the information is requested.	
MSISDN	С	This IE identifies the subscriber for which the information is requested.	
Alerting Pattern	0	This IE indicates an alerting pattern to be sent to the MS.	
M Mandatory (The IE	Mandatory (The IE shall always be sent).		
C Conditional (This I	Conditional (This IE shall be sent if this IF is the first IF in a USSD dialogue. Either IMSI or MSISDN shall be		
present).	present).		
O Optional (Service L	Optional (Service Logic dependent).		

5.5.1.3 Process Unstructured SS Data ack

5.5.1.3.1 Description

This IF is used for the gsmSCF to send the response to the MS via the HLR for the MS initiated operation.

5.5.1.3.2 Information Elements

The following information element is required:

Information element name	Required	Description
SS User Data	С	This IE contains the string that will be sent to the MS.
C Conditional (The IE shall be sent, if requested and available).		

5.5.1.4 Process Unstructured SS Request ack

5.5.1.4.1 Description

This IF is used for the gsmSCF to send the response to the MS via the HLR for the MS initiated operation.

5.5.1.4.2 Information Elements

The following information elements are required:

Information element name	Required	Description
USSD String	С	This IE contains the string that will be sent to the MS.
Data Coding Scheme	С	This IE indicates the characteristics of the USSD string.
C Conditional (the presence of the IE depends on the application. Both IEs shall be sent).		

5.5.2 HLR to gsmSCF information flows

5.5.2.1 Unstructured SS Request ack

5.5.2.1.1 Description

This IF is used for the MS to via the HLR send the response to the gsmSCF for the gsmSCF initiated operation.

5.5.2.1.2 Information Elements

The following information elements are required:

Information element name	Required	Description
USSD String	С	This IE contains the string that will be sent to the gsmSCF.
Data Coding Scheme	С	This IE indicates the characteristics of the USSD string.
C Conditional (The presence of the IE depends on the application. Both IEs shall be sent).		

5.5.2.2 Unstructured SS Notify ack

5.5.2.2.1 Description

This IF is used for the MS to via the HLR acknowledge to the gsmSCF that the notification was received.

5.5.2.2.2 Information Elements

This IE contains no information element.

5.5.2.3 Process Unstructured SS Data

5.5.2.3.1 Description

This IF is used for the MS to request data from the gsmSCF via the HLR.

5.5.2.3.2 Information Elements

The following information element is required:

Information element name	Required	Description
SS User Data	M	This IE contains the string that was received from the MS.
M Mandatory (The IE shall always be sent).		

5.5.2.4 Process Unstructured SS Request

5.5.2.4.1 Description

This IF is used for the gsmSCF to request data from the MS via the HLR.

5.5.2.4.2 Information Elements

The following information elements are required:

Information element name	Required	Description
USSD String	М	This IE contains the string that will be sent to the gsmSCF, including the Service Code.
Data Coding Scheme	М	This IE indicates the characteristics of the USSD string.
IMSI	М	This IE identifies the subscriber.
MSISDN	0	This IE contains the basic MSISDN of the subscriber who has requested the USSD operation. This IE is used as an operator option.
Originating Entity Number	М	This IE identifies the functional entity initiating the information flow. In this case, this shall be the address of the HLR.
M Mandatory (The IE shall always be sent).		
O Optional (Operator option).		

5.5.2.5 Begin Subscriber Activity

5.5.2.5.1 Description

This IF is used by the HLR to start subscriber activity towards the gsmSCF for USSD purposes.

5.5.2.5.2 Information Elements

The following information elements are required:

Information element name	Required	Description
IMSI	М	This IE identifies the subscriber.
Originating Entity Number	М	This IE identifies the functional entity initiating the subscriber activity.
		In this case, this shall be the address of the HLR.
M Mandatory (The IE shall always be sent)		

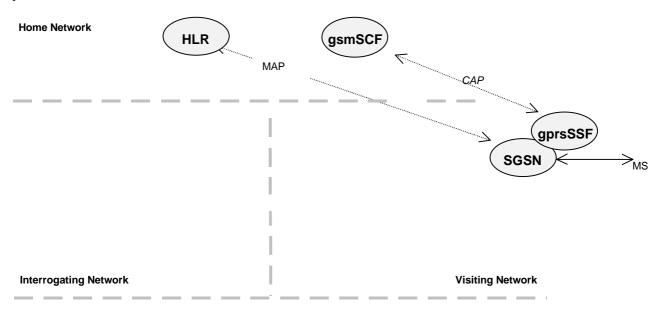
M Mandatory (The IE shall always be sent).

6 GPRS interworking

6.1 Architecture

6.1.1 Functional Entities used for CAMEL

This clause describes the functional architecture needed to support GPRS interworking for CAMEL. Figure 6.1 shows the functional entities involved in a GPRS session requiring CAMEL support. The architecture is applicable to the third phase of CAMEL.



Home/Interrogating/Visiting Network

Figure 6.1: Functional architecture for support of CAMEL

HLR: The HLR stores for subscribers requiring CAMEL support the information relevant to the current subscription GPRS-CSI. The GPRS-CSI is stored in the HLR.

SGSN: When processing GPRS Attach requests or Inter-SGSN Routeing Area Updates for subscribers requiring CAMEL support, the SGSN receives a GPRS-CSI from the HLR, indicating the SGSN to request instructions from the gprsSSF. The SGSN monitors on request the GPRS events and informs the gprsSSF of these events during processing, enabling the gprsSSF to control the execution of the GPRS session or individual PDP contexts in the SGSN.

gprsSSF: see clause 3.1.

gsmSCF: see clause 3.1.

6.1.2 Interfaces defined for CAMEL

6.1.2.1 SGSN - gprsSSF interface

This is an internal interface. The interface is described in the specification to make it easier to understand the handling of DPs (arming/disarming of DPs, DP processing etc.).

6.1.2.2 gprsSSF - gsmSCF interface

This interface is used by the gsmSCF to control a GPRS session or individual PDP Context in a certain gprsSSF. GPRS dialogues between the gprsSSF and the gsmSCF on this interface are opened as a result of the gprsSSF sending a request for instructions to the gsmSCF. A GPRS dialogue is composed of a sequence of TC dialogues linked together by the same reference. The GPRS dialogue handler allows the TC dialogue handling.

6.1.2.3 HLR – SGSN interface

This interface is used to send CAMEL related subscriber data to a visited GPRS network, e.g. GPRS-CSI.

6.2 Detection Points (DPs)

6.2.1 Definition and description

GPRS events may be made visible to the gsmSCF. The DPs are the points in association at which these events are detected. The DPs for GPRS Session and PDP Context are described in clause 6.4.2 and clause 6.4.3.

A DP can be armed in order to notify the gsmSCF that the GPRS event was encountered, and to allow the gsmSCF to influence subsequent handling of the GPRS Session, or the PDP Context. If the DP is not armed, the processing entity continues the processing without gsmSCF involvement at this DP.

Three different types of DPs are identified:

- Trigger Detection Point-Request (TDP-R): This detection point is statically armed and may initiate a CAMEL control relationship. This CAMEL control relationship is within a new GPRS dialogue. When the GPRS event is encountered and reported, processing is suspended.
- Event Detection Point- Request (EDP-R): This detection point is dynamically armed within the context of a CAMEL control relationship. When the GPRS event is encountered, and reported, processing is suspended and the gprsSSF waits for instructions from the gsmSCF.
- Event Detection Point-Notification (EDP-N): This detection point is dynamically armed within the context of a CAMEL control relationship. When the GPRS event is encountered and reported, processing is not suspended.

Arming/disarming mechanism:

A DP may be statically armed or dynamically armed. The following arming rules apply:

- DPs for GPRS Session and PDP Context are statically armed as a result of the GPRS-CSI analysis in the SGSN.
- DPs may be dynamically armed by the gsmSCF within the context of a CAMEL control relationship. In scenario 1 which is described in the clause 6.4.4.1, PDP context related DPs may be armed as generic DP or as non-generic DP.

The following disarming rules apply:

- A statically armed DP is disarmed when the GPRS-CSI is withdrawn in the HLR. Only TDP-Rs can be disarmed using this mechanism.
- If the GPRS Session is released, then all EDPs related to the GPRS Session are disarmed.
- If a PDP context is released, then all non-generically armed EDPs related to that PDP context are disarmed.

- If a non-generically armed EDP is met, then EDPs for the GPRS Session or that PDP Context are disarmed, in accordance with the implicit disarming rule (see clause 6.4.6).
- Armed EDPs may be explicitly disarmed by the gsmSCF by means of the Request Report BCSM Event information flow.

6.2.2 Relationship, DP processing rules and GPRS dialogue

A relationship between the State Models (in the gprsSSF) and the gsmSCF for the purpose of operator specific service processing is considered to be a CAMEL relationship. There are two types of CAMEL relationships: monitor relationship and control relationship.

- A CAMEL control relationship: the gsmSCF is able to influence the GPRS Session/PDP Context via the relationship for the given state model.
- A CAMEL monitor relationship: the gsmSCF is not able to influence the GPRS Session/PDP Context via the relationship for the given state model.

A control relationship persists as long as there is one or more EDP-R armed for this instance of the state model, or if the gprsSSF is in the state Waiting For Instruction for this instance of state model.

A control relationship changes to a monitor relationship if the conditions for a control relationship are no longer fulfilled and one or more EDP-N is armed or one or more Apply Charging Report GPRS is outstanding for this instance of the state model. If no EDP-Ns are armed and no Apply Charging Reports GPRS are outstanding for this instance of the state model, the relationship terminates.

A GPRS dialogue exists between gprsSSF and gsmSCF if at least one of the following conditions is fulfilled:

- There is at least one EDP armed;
- At least one report is pending;
- gprsSSF is in state Waiting_For_Instructions.

6.3 Description of CAMEL Subscriber Data

6.3.1 GPRS CAMEL Subscription Information (GPRS-CSI)

This clause defines the contents of the GPRS CAMEL Subscription Information.

6.3.1.1 gsmSCF Address

Address to be used to access the gsmSCF for a particular subscriber. The address shall be an E.164 number to be used for routeing.

6.3.1.2 Service Key

The Service Key identifies to the gsmSCF the service logic that shall apply.

6.3.1.3 Default GPRS Handling

The Default GPRS Handling indicates whether the GPRS session or PDP context shall be released or continued as requested in case of error in the gprsSSF to gsmSCF dialogue.

6.3.1.4 TDP List

The TDP List indicates on which detection point triggering shall take place.

6.3.1.5 CAMEL Capability Handling

CAMEL Capability Handling indicates the phase of CAMEL which is asked by the gsmSCF for the service.

6.3.1.6 CSI state

The CSI state indicates whether the GPRS-CSI is active or not.

6.3.1.7 Notification flag

The notification flag indicates whether the change of the GPRS-CSI shall trigger Notification on Change of Subscriber Data or not.

6.3.1.8 gsmSCF address list for CSI

The gsmSCF address list contains a list of gsmSCF addresses to which Notification on Change of Subscriber Data is to be sent. This list is common to all CSI.

6.4 Description of CAMEL State Models

GPRS can support multiple PDP contexts simultaneously for an attached subscriber, requiring the behaviour of a GPRS session to be modelled by two state models, one for the attach/detach procedures (GPRS Attach/Detach State Model) and the other for modelling individual PDP Contexts (GPRS PDP Context State Model).

6.4.1 General Handling

The GPRS State Model is used to describe the actions in an SGSN during processing of a GPRS session or PDP Contexts.

The GPRS State Model identifies the points in basic GPRS processing when Operator Specific Service (OSS) logic instances (accessed through the gsmSCF) are permitted to interact with basic GPRS control capabilities.

Figure shows the components that have been identified to describe a GPRS State Model.

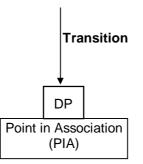


Figure 6.2: GPRS State Model Components

6.4.2 GPRS Attach/Detach State Model

The GPRS Attach/Detach State Model is used to model the behaviour of the GPRS attach/detach procedures.

When encountering a DP the Attach/Detach State Model processing is suspended at the DP and the SGSN indicates this to the gprsSSF which determines what action, if any, shall be taken in case the DP is armed.

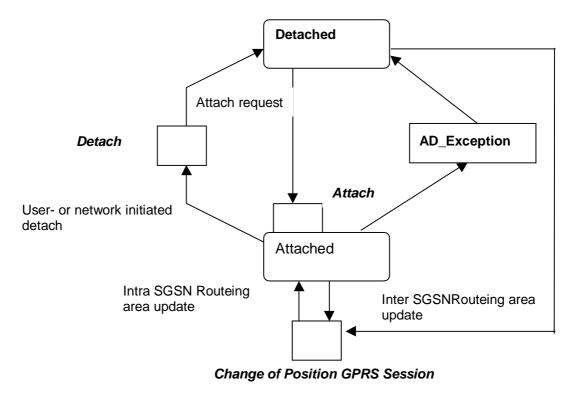


Figure 6.3:	GPRS	Attach/Detach	State Model	
1 igui e 0.0.	01110	Alluon, Deluon	otate model	

CAN	IEL Detection Point	DP Type	Description	
DP Attack	h	TDP-R	A request to attach is received.	
DP Chan Session	ge of Position GPRS	TDP-R (note), EDP-N	Routeing Area Update is accepted.	
DP Detac	ch	EDP-N, EDP-R	A detach request is received either from the MS, the SGSN or a "Cancel Location" received from HLR or Inter SGSN Routeing update occurred in the old SGSN.	
NOTE:	NOTE: Change of Position GPRS Session is reported as TDP-R in the case of Inter-SGSN Routeing Area Update (provided that this DP is statically armed in GPRS-CSI).Change of Position GPRS Session is reported as EDP-N in the case of Intra-SGSN Routeing Area Update (provided that this DP is dynamically armed by the Service Logic).			

6.4.2.1 Description of the Attach/Detach model (PIAs)

This clause describes the model for the attach and detach a GPRS session in the SGSN. For each PIA a description can be found of the entry events, actions and exit events.

6.4.2.1.1 Detached

Entry events:

- Detach (user or network initiated) and clearing of a previous GPRS session.
- Processing of exceptional conditions.

Actions:

- Interface is idled.
- Attach request is received from MS containing the IMSI/P-TMSI and the type of attach requested and, the identity of the MS is established (IMSI) (DP Attach), or Inter-SGSN Routeing Area Update Request is accepted (DP Change of Position GPRS Session).

- Information being analysed, e.g. GPRS-CSI is analysed.

Exit events:

- GPRS-CSI is analysed (DP Attach or DP Change of Position GPRS Session).

6.4.2.1.2 Attached

Entry events:

- GPRS-CSI is analysed (DP Attach).

Actions:

- MM contexts are established at the MS and the SGSN.

Exit events:

- A GPRS Detach request is received from the MS or from the network (DP Detach).
- Intra-SGSN Routeing Area Update is accepted (DP Change of Position GPRS Session).
- An exception is encountered.

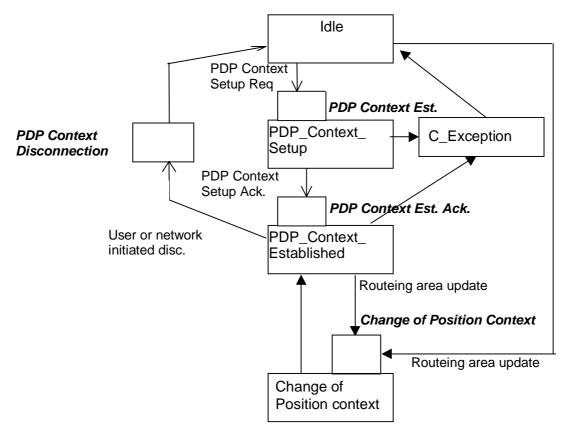
The GPRS Attach/Detach State Model shall only have one or more GPRS PDP Context State Models associated with it when in the Attached state. A GPRS PDP Context State Model cannot exist without its associated GPRS Attach/Detach State Model being in the Attached state. Closure of the GPRS Attach/Detach State Model via a detach will result in the idling of all associated GPRS PDP Context State Models and the release of the associated GPRS PDP Contexts.

It shall not be necessary to trigger a relationship from the GPRS Attach/Detach State Model to the gsmSCF in order for triggering to occur in an associated GPRS PDP Context State Model. However, in this latter case a GPRS Attach/Detach State Model shall still exist at the SGSN. This is so that CSE-initiated detach events sent within a given GPRS PDP Context relationship shall result in the GPRS Attach/Detach State Model transiting to the Detached state. As noted above, in this state no PDP Contexts can exist and so all associated GPRS PDP Context State Models will transit to state Idle.

6.4.3 GPRS PDP Context State Model

The GPRS PDP Context State Model is used to model the behaviour for the GPRS PDP Context procedures. There is one PDP Context State Model per GPRS PDP context.

When encountering a DP the PDP Context State Model processing is suspended at the DP and the SGSN indicates this to the gprsSSF which determines what action, if any, shall be taken in case the DP is armed.



CAM	EL Detection Point	DP Type	Description		
DP PDP Context Establishment		TDP-R (note 1), EDP-R, EDP-N	Activate PDP Context request is received from the MS.		
DP PDP Context Establishment		TDP-R (note 2),	Create PDP Context response is received from		
Acknowle	dgement	EDP-R, EDP-N	the GGSN.		
DP PDP (Context Disconnection	EDP-N, EDP-R	Deactivate PDP Context Request is received		
			from the MS, Delete PDP Context request is		
			received from the GGSN. Inter SGSN Routeing		
			update occurred in old SGSN.		
DP Chang	ge of Position Context	TDP-R (note3),	Routeing Area Update is accepted.		
		EDP-N, EDP-R			
NOTE 1:			rted as TDP-R (provided that this DP is statically		
	armed in GPRS-CSI) if there is no relationship with the gsmSCF. If there is a relationship with the gsmSCF it shall be reported as EDP-R or EDP-N if armed so.				
NOTE 2:	OTE 2: The PDP Context Establishment Acknowledgment shall be reported as TDP-R (provided that thi				
	DP is statically armed in GPRS-CSI) if there is no relationship with gsmSCF. If there is a				
	relationship with the gsmSCF, it shall be reported as EDP-R or EDP-N if armed so.				
NOTE 3:	NOTE 3: Change of Position Context is reported as TDP-R in the case of Inter-SGSN Routeing Area				
	Update (provided that this DP is statically armed in GPRS-CSI) if there is no relationship with the				
gsmSCF.					
Change of Position Context is reported as EDP-N or EDP-R in the case of Inter-SGSN Routeing					
Area Update (provided that this DP is armed as generic EDP) if there is a relationship with the					
	gsmSCF.				
	Change of Position Context is reported as EDP-N in the case of Intra-SGSN Routeing Area				
Update (provided that this DP is dynamically armed by the Service Logic).					

6.4.3.1 Description of the PDP Context model (PIAs)

This clause describes the model for PDP Context State Model in the SGSN. For each PIA a description can be found of the entry events, actions and exit events.

6.4.3.1.1 Idle

Entry events:

- Deactivation (user or network initiated) and clearing of a previous PDP Context.
- Processing of exceptional conditions.

Actions:

- Interface is idled.
- Activate PDP Context request is received from MS (containing NSAPI, PDP Type, PDP Address, Access Point Name, QoS Requested, PDP Configuration Options), or Inter-SGSN Routeing Area Update is accepted (DP Change of Position Context).
- Information being analysed, e.g. GPRS-CSI is analysed.

Exit events:

- GPRS-CSI is analysed (DP PDP Context Establishment or DP Change of Position Context, new SGSN).

6.4.3.1.2 PDP Context Setup

Entry events:

- GPRS-CSI is analysed (DP PDP Context Establishment).

Actions:

- *APN and GGSN selection* procedure is performed for a primary PDP context as specified in annex A of 3GPP TS 23.060 [11]. *APN and GGSN selection* procedure is not performed for a secondary PDP context.
- Access Point Name is verified against the subscription. If the gsmSCF has provided an Access Point Name then the Access Point Name provided by the gsmSCF is checked against the subscription. For details refer to 3GPP TS 23.060 [11] annex A.
- The SGSN ensures that an already active PDP context is not reactivated.
- GGSN address is derived from the Access Point Name by interrogation of a DNS. The Access Point Name consists of a Network Identifier and an Operator Identifier.
- Create PDP Context Request is sent to the GGSN.

Exit events:

- Create PDP Context Response is received from the GGSN (DP PDP Context Establishment Acknowledgement).
- An exception is encountered.

6.4.3.1.3 PDP Context Established

Entry events:

- GPRS-CSI is analysed (DP PDP Context Establishment Acknowledgement or DP Change of Position Context).

Actions:

- PDP context is established at the MS and the SGSN.

Exit events:

- Deactivation of the PDP Context is received from the MS or the GGSN, or is due to an inter SGSN routing area update (DP PDP Context Disconnection, old SGSN).
- Intra-SGSN Routeing Area Update Request is received from the MS (DP Change of Position Context).
- Inter-SGSN Routeing Area Update (DP Change of Position Context, new SGSN).
- An exception is encountered.

6.4.3.1.4 Change of Position Context

Entry events:

- Inter SGSN Routing Area update accepted (new SGSN).
- Intra SGSN Routeing Area update request received from the MS.

Actions:

- PDP Context (containing NSAPI, PDP Type, PDP Address, Access Point Name, QoS Requested, PDP Configuration Options) is re-established in case of Inter-SGSN Routeing Area update accepted (new SGSN).
- Intra SGSN Routeing Area updated.

Exit events:

- reestablishment of the PDP context at the new SGSN and return to PDP context established in case of inter SGSN Routeing Area update accepted in new SGSN (PIA PDP context established).
- Routeing Area update completed in case of intra SGSN Routeing Area update (PIA PDP context established).

6.4.4 GPRS CAMEL Scenarios

Two different scenarios are applicable for CAMEL control of GPRS.

Scenario 1: Scenario 1 allows CAMEL control of the GPRS session and of multiple PDP contexts related to this session within a single GPRS dialogue.

Scenario 2: Scenario 2 allows CAMEL control of single PDP contexts. Multiple PDP contexts are controlled in this scenario via multiple GPRS dialogues.

Scenario 1 and scenario 2 are mutually exclusive, i.e. it is not possible to use both for one GPRS session at the same time in one SGSN. A GPRS session is involved in GPRS CAMEL at one moment in time either by using scenario 1 or by using possible multiple instances of scenario 2. GPRS sessions in different SGSNs are independent from a CAMEL perspective.

6.4.4.1 GPRS CAMEL Scenario 1

Scenario 1 allows CAMEL control of the GPRS session and of multiple PDP contexts related to this session within a single GPRS dialogue (Session dialogue).

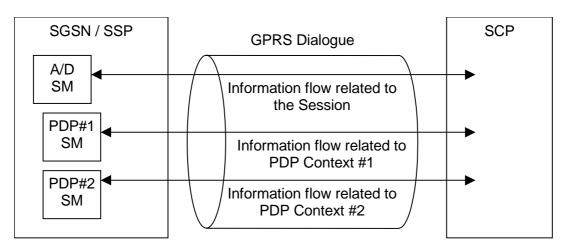


Figure 6.5: GPRS CAMEL Scenario 1

A GPRS dialogue in scenario 1 always consists of one GPRS Attach/Detach State Model and optionally of additional multiple GPRS PDP Context State Models related to the Attach/Detach State Model for the GPRS session. There is at most one GPRS Attach/Detach State Model per non idle GPRS session in one SGSN and at most one PDP Context State Model per active GPRS PDP context in one SGSN. The various PDP Context State Models are treated independently of each other.

The GPRS dialogue and the relationship between the GPRS Attach/Detach State Model and the gsmSCF are always initiated using the TDPs of the GPRS Attach/Detach State Model.

The gsmSCF requests further control or monitoring of individual GPRS PDP contexts using the Request Report GPRS Event information flow. To be informed about new individual PDP contexts the gsmSCF arms the DP "PDP Context Establishment" or the DP "PDP Context Establishment Acknowledgement" generically, i.e. without a PDP ID, as an EDP. To be informed about the handed over PDP contexts the gsmSCF arms the DP "Change of Position Context" generically as an EDP-N or EDP-R.

Each GPRS PDP context is identified by a PDP ID. The PDP ID is assigned by the SGSN during PDP context establishment. The PDP ID is unique within one GPRS dialogue. The Request Report GPRS Event information flows to control new or handed over PDP contexts do not include a PDP ID. There is no "PDP ID" related to the GPRS Attach/Detach State Model.

The PDP Id is reported to the gsmSCF in the first event notification for that PDP context.

6.4.4.2 GPRS CAMEL Scenario 2

Scenario 2 allows CAMEL control of single PDP contexts. Multiple PDP contexts are controlled in this scenario via multiple GPRS dialogues (PDP Context dialogues).

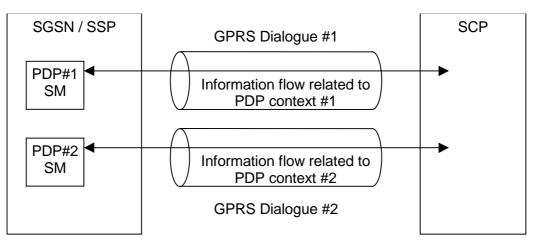


Figure 6.6: GPRS CAMEL Scenario 2

A GPRS dialogue in scenario 2 consists of a single GPRS PDP Context State Model. There is no GPRS Attach/Detach State Model involved in this scenario. There is at most one PDP Context State Model per active GPRS PDP context in one SGSN.

There might be multiple GPRS dialogues in scenarios 2 for one GPRS session, each of the dialogues controlling a single GPRS PDP context. The various GPRS dialogues are independent of each other.

The GPRS dialogue and the relationship between the GPRS PDP Context State Model and the gsmSCF are always initiated using the TDPs for the GPRS PDP Context State Model.

Control of further individual GPRS PDP contexts in the same GPRS dialogue as in scenario 1 is not possible. There are no PDP IDs in this scenario.

6.4.5 SGSN Routeing Area Update

6.4.5.1 Intra-SGSN Routeing Area Update

Intra-SGSN Routeing Area Update will be detected via the DP "Change of Position GPRS Session" for the session using the GPRS Attach/Detach State Model and via the DPs "Change of Position Context" for the individual PDP contexts using the GPRS PDP Context State Models.

It will be reported via an EDP-N if the necessary EDP-N is armed.

6.4.5.2 Inter-SGSN Routeing Area Update

Inter-SGSN Routeing Area Update from the old SGSN to the new SGSN will be detected via the DP "Change of Position GPRS Session" for the session using the GPRS Attach/Detach State Model and via the DPs "Change of Position Context" using the GPRS PDP Context State Models for the individual PDP contexts which have been handed over.

Scenario 1:

Inter-SGSN Routeing Area Update from the old SGSN to the new SGSN will be detected in the new SGSN via the DP "Change of Position GPRS Session" for the session using the GPRS Attach/Detach State Model and in the new SGSN via the DPs "Change of Position Context" using the GPRS PDP Context State Models for the individual PDP contexts which have been handed over.

In this scenario the DP "Change of Position GPRS Session" is armed as a TDP-R. If the Routeing Area Update is accepted the gprsSSF reports this TDP-R to the gsmSCF using the Initial DP GPRS information flow. To be informed about new PDP contexts the gsmSCF arms the DP "PDP Context Establishment" or the DP "PDP Context Establishment Acknowledgement" generically as EDP-R or EDP-N. The DPs "Change of Position Context" for the PDP contexts which have been handed over will be reported with all necessary information to the gsmSCF when the gprsSSF is continued, i.e. it is not longer waiting for instructions. Contexts which are not continued in the new SGSN are not reported. The EDPs for new PDP contexts are reported as usual.

The Detach in the old SGSN is reported to the gsmSCF, provided this event is armed. All outstanding reports in the old SGSN are sent to the gsmSCF and all open CDRs are closed.

Scenario 2:

Inter-SGSN Routeing Area Update from the old SGSN to the new SGSN will be detected in the new SGSN via the DPs "Change of Position Context" using the GPRS PDP Context State Models for the individual PDP contexts which have been handed over.

In this scenario the DP "Change of Position Context" is armed as TDP-R. If the Routeing Area Update is accepted the gprsSSF reports these TDP-Rs PDP contexts which have been handed over to the gsmSCF using the Initial DP GPRS information flows in multiple GPRS dialogues.

The PDP Context Disconnection in the old SGSN is reported to the gsmSCF, provided this event is armed. All outstanding reports in the old SGSN are sent to the gsmSCF and the open CDR is closed.

6.4.6 Rules for Implicit Disarming of Detection Points

The following two tables give the rules for implicit disarming of event detection points.

Implicit EDP disarming rules are specified for the Attach/Detach State Model and PDP Context State Model. The tables specify which EDP's shall be disarmed (i.e. MonitorMode set to Transparent) if/when each EDP is encountered, irrespective of the EDP's MonitorMode (Transparent, NotifyAndContinue, or Request).

EDPs which are armed generically for GPRS PDP Context State Models shall only be implicitly disarmed at the end of the GPRS dialogue. Explicit disarming is possible.

When EDP's are armed with MonitorMode "Request" (EDP-R's) are encountered, any implicit EDP disarming shall take place before reporting the EDP and transiting the gprsSSF to the WFI state (if not already suspended in the WFI state).

The table entry "X" means that if one DP occurs (independently of arming and reporting to the gsmSCF) the marked one is implicitly disarmed. It shall be possible to rearm explicitly an implicitly disarmed DP.

Table 6.3: Implicit disarming rules for Scenario 1(the rules apply for non-generically armed DPs)

Encountered DP	Implicit disarmed DPs					
	DP Change of Position GPRS Session	DP Change of Position Context	DP Detach	DP PDP Context Establishme nt	DP PDP Context Establishment Acknowledgeme nt	DP PDP Context Disconnectio n
DP Change of Position GPRS Session						
DP Change of Position Context						
DP Detach	Х	Х	Х	Х	Х	Х
DP PDP Context Establishment						
DP PDP Context Establishment Acknowledgement					Х	
DP PDP Context Disconnection		Х			Х	Х

Table 6.4: Implicit disarming rules for Scenario 2(the rules apply for non-generically armed DPs)

Encountered DP	Implicit disarmed DPs			
	DP Change of	DP PDP Context	DP PDP	
	Position	Establishment	Context	
	Context	Acknowledgement	Disconnection	
DP PDP Context		Х		
Establishment				
Acknowledgement				
DP PDP Context	Х	Х	Х	
Disconnection				
DP Change of Position				
Context				

6.5 Procedures for CAMEL GPRS

6.5.1 Overall SDL Architecture

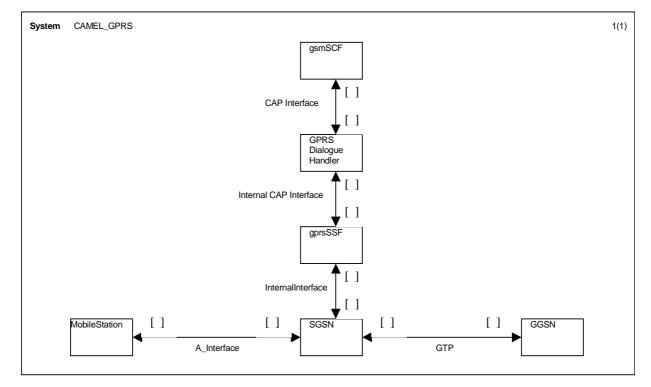


Figure 6.7: Architecture for CAMEL/GPRS interworking

6.5.2 Handling GPRS in the SGSN

The functional behaviour of the SGSN is specified in 3GPP TS 23.060 [11]. The procedures specific to CAMEL are specified in this clause:

- Procedure CAMEL_GPRS_Attach;
- Procedure CAMEL_GPRS_Detach;
- Procedure CAMEL_GPRS_Routeing_Area_Update_Session;
- Procedure CAMEL_GPRS_Routeing_Area_Update_Context;
- Procedure CAMEL_GPRS_PDP_Context_Establishment;
- Procedure CAMEL_GPRS_Create_PDP_Context_Establishment_Acknowledgement;
- Procedure CAMEL_GPRS_Change_Of_QoS;
- Procedure CAMEL_GPRS_PDP_Context_Disconnection.

6.5.2.1 Actions of the SGSN on receipt of Int_Error

The SGSN checks the default GPRS Handling parameter in GPRS-CSI.

If the default GPRS handling is release, a Detach indication is sent to the MS. The SGSN then releases all resources and the invoked CAMEL procedure ends.

If the default GPRS handling is continue, the SGSN continues processing without CAMEL support.

6.5.2.2 Actions of the SGSN on receipt of Int_Continue

The SGSN continues processing without any modification of GPRS parameters.

6.5.2.3 Handling of GPRS Attach/Detach

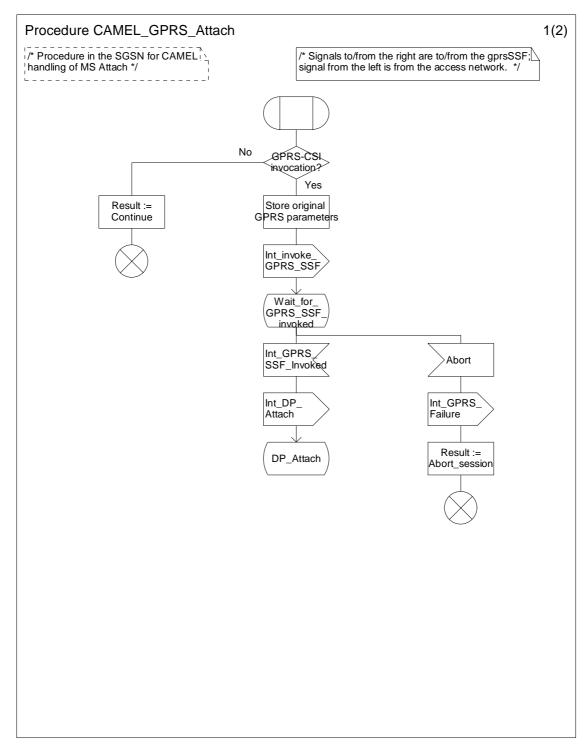


Figure 6.8a: Procedure CAMEL_GPRS_Attach (sheet 1)

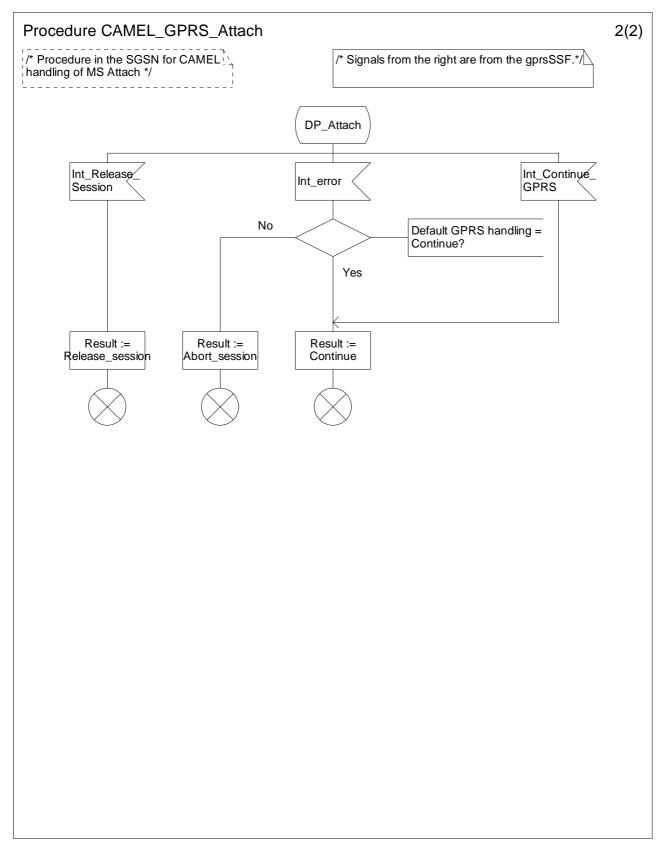


Figure 6.8b: Procedure CAMEL_GPRS_Attach (sheet 2)

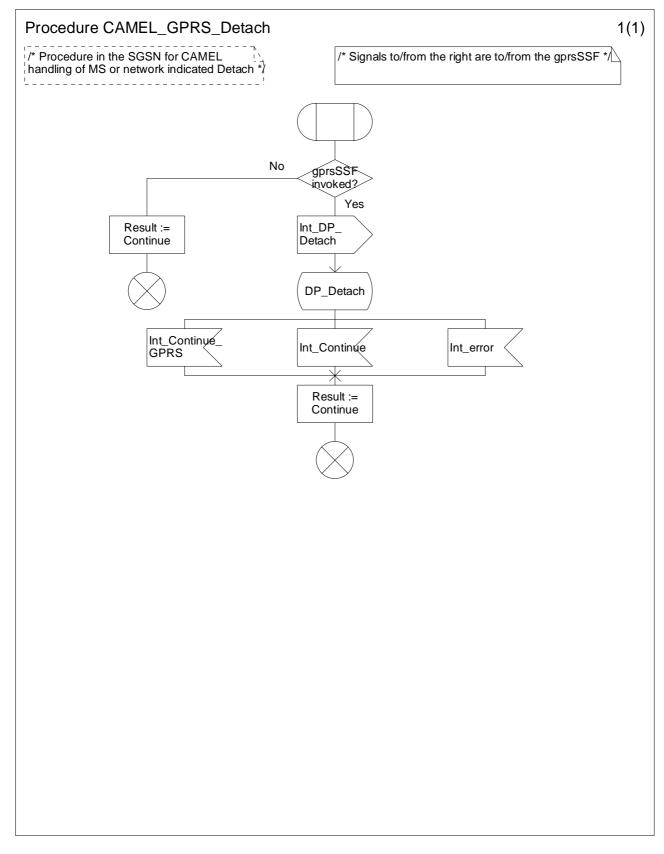


Figure 6.9: Procedure CAMEL_GPRS_Detach (sheet 1)

6.5.2.4 Handling of GPRS Routeing Area Update

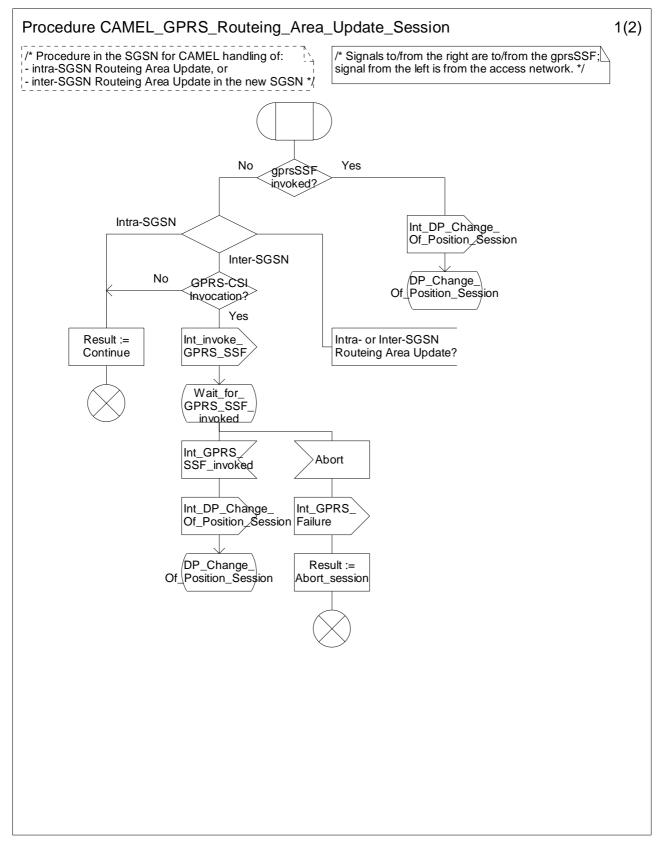


Figure 6.10a: Procedure CAMEL_GPRS_Routeing_Area_Update_Session (sheet 1)

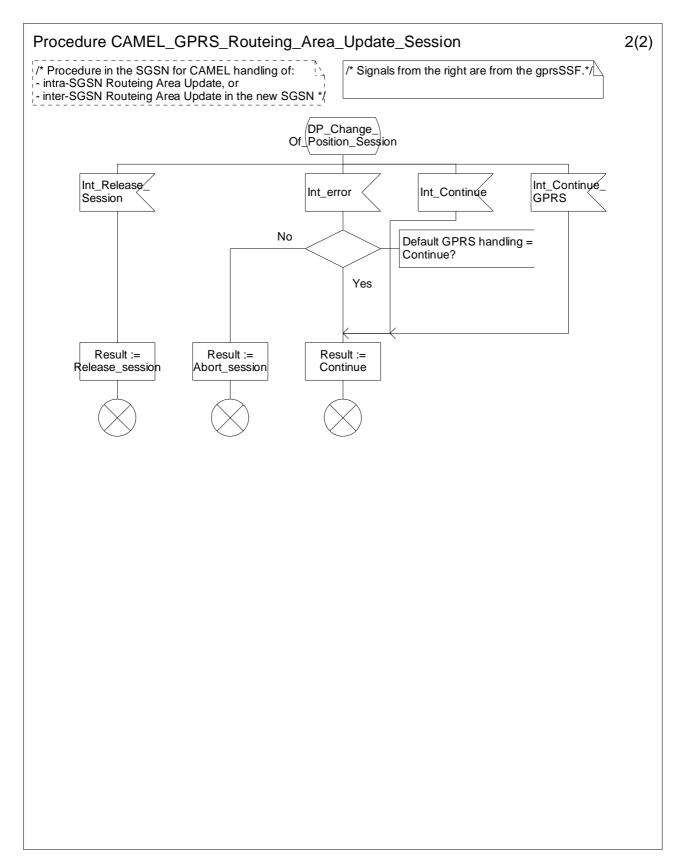


Figure 6.10b: Procedure CAMEL_GPRS_Routeing_Area_Update_Session (sheet 2)

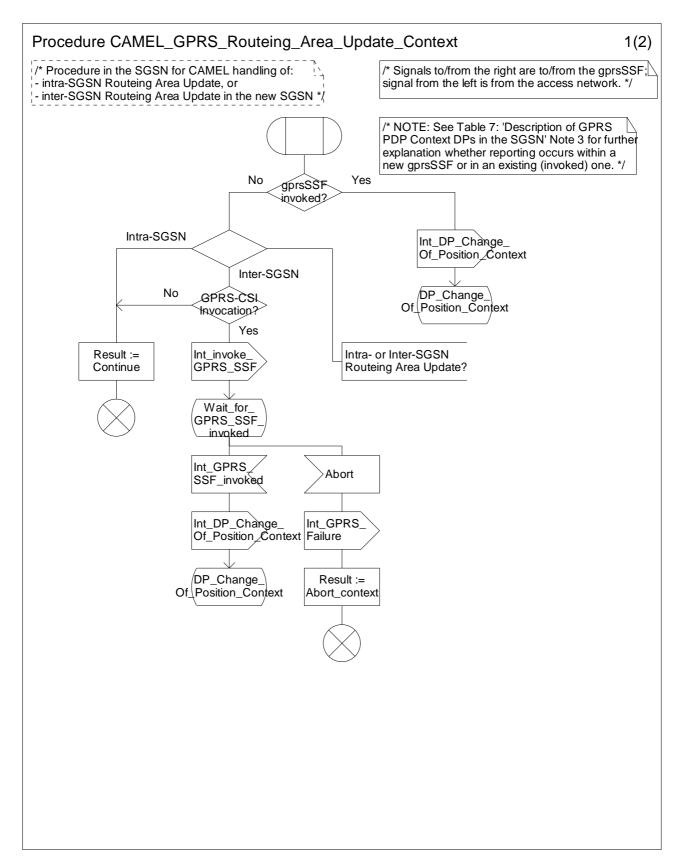


Figure 6.11a: Procedure CAMEL_GPRS_Routeing_Area_Update_Context (sheet 1)

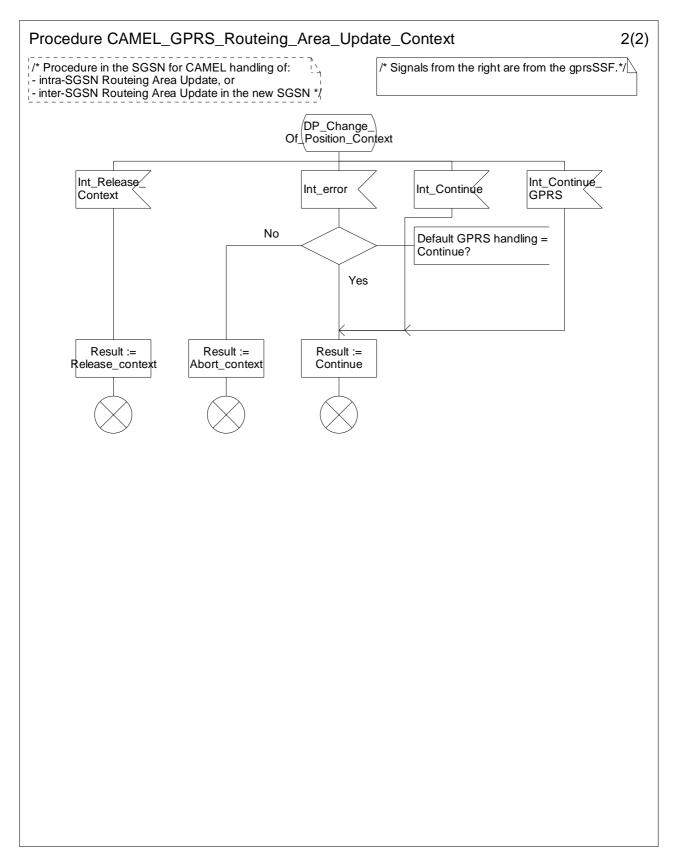


Figure 6.11b: Procedure CAMEL_GPRS_Routeing_Area_Update_Context (sheet 2)

6.5.2.5 Handling of PDP Context establishment and deactivation

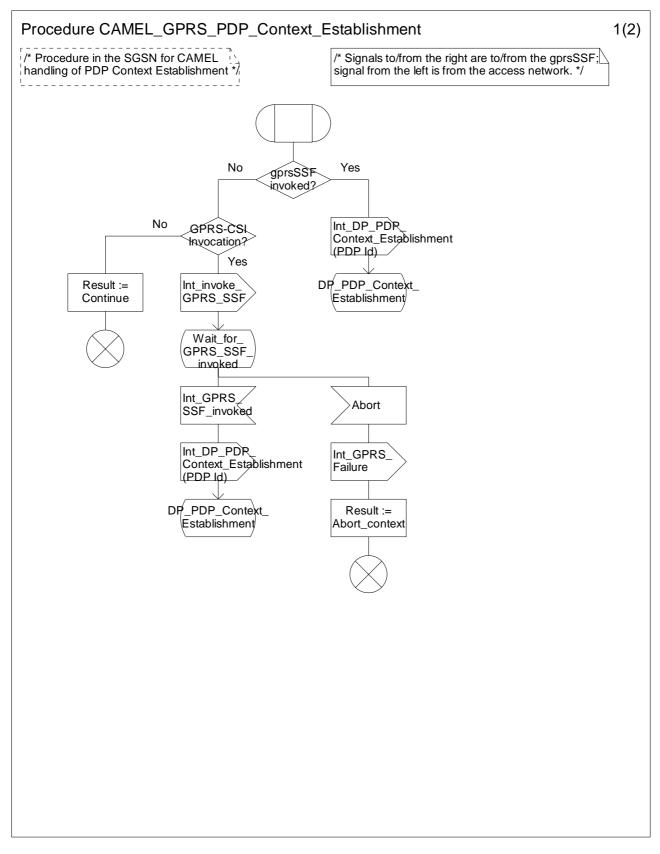


Figure 6.12a: Procedure CAMEL_GPRS_PDP_Context_Establishment (sheet 1)

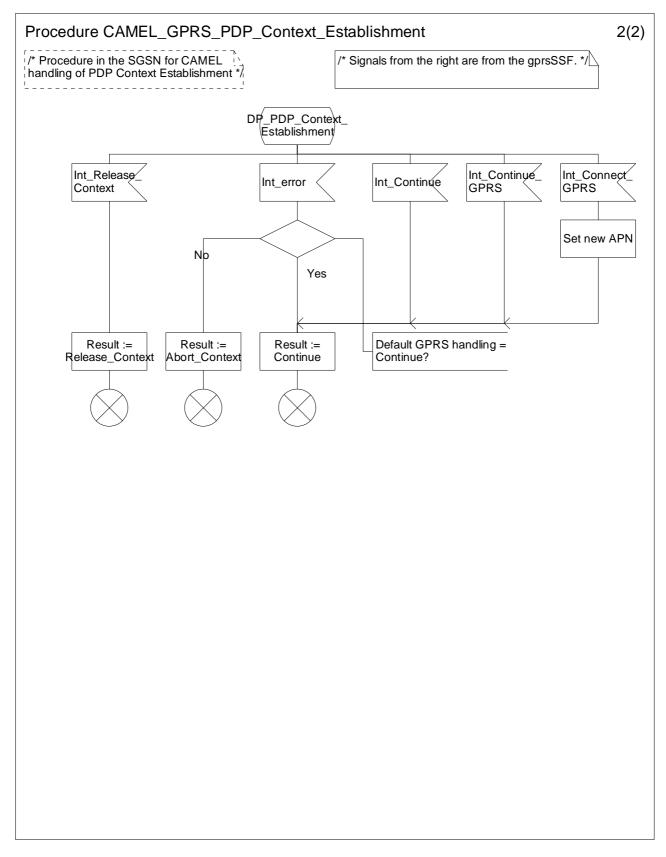


Figure 6.12b: Procedure CAMEL_GPRS_PDP_Context_Establishment (sheet 2)

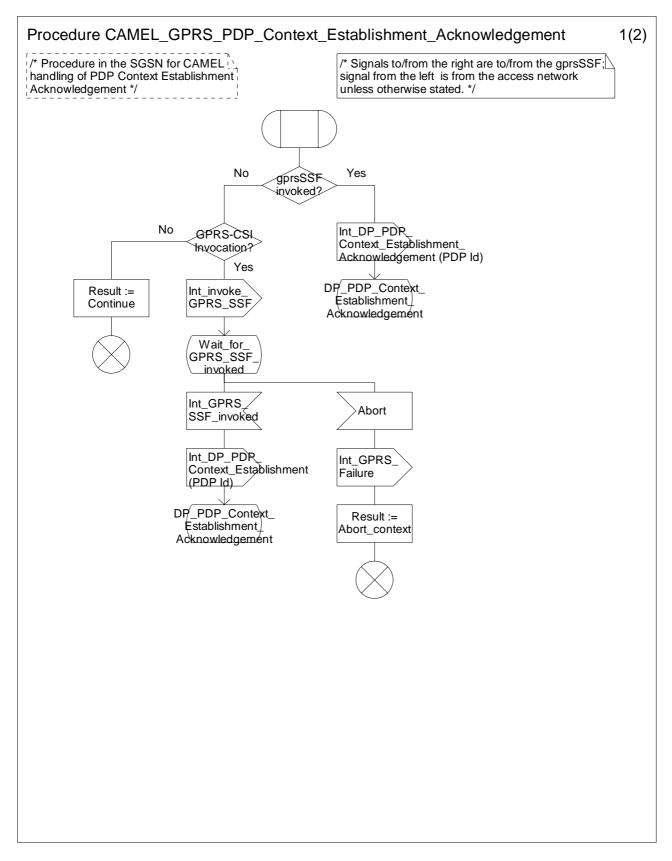


Figure 6.13a: Procedure CAMEL_GPRS_PDP_Context_Establishment_Acknowledgement (sheet 1)

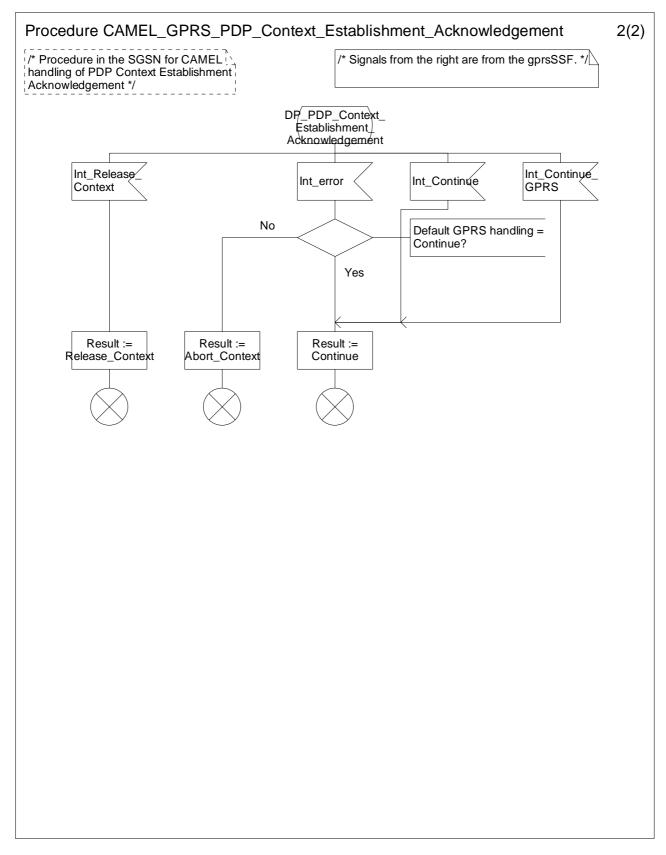


Figure 6.13b: Procedure CAMEL_GPRS_PDP_Context_Establishment_Acknowledgement (sheet 2)

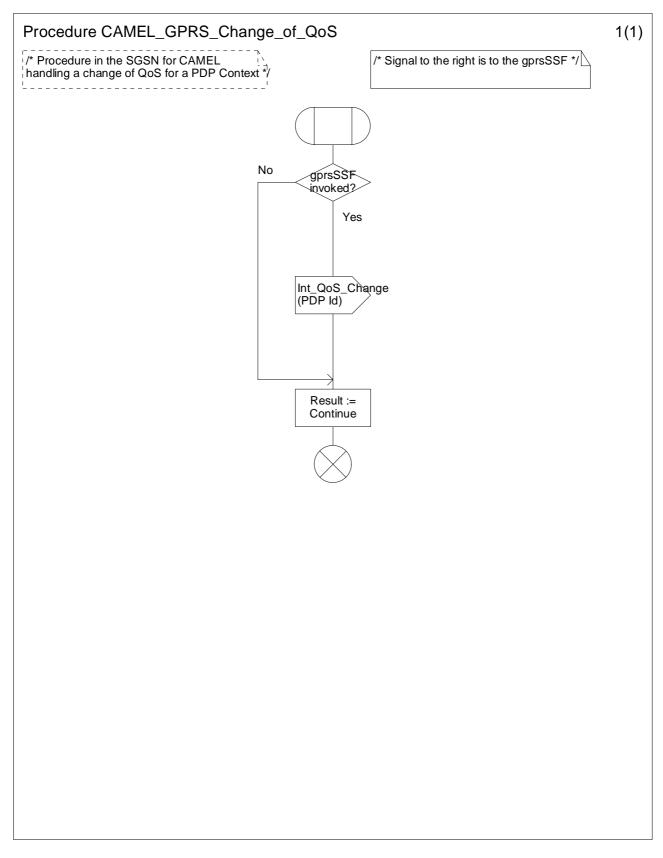


Figure 6.14: Procedure CAMEL_GPRS_Change_Of_QoS (sheet 1)

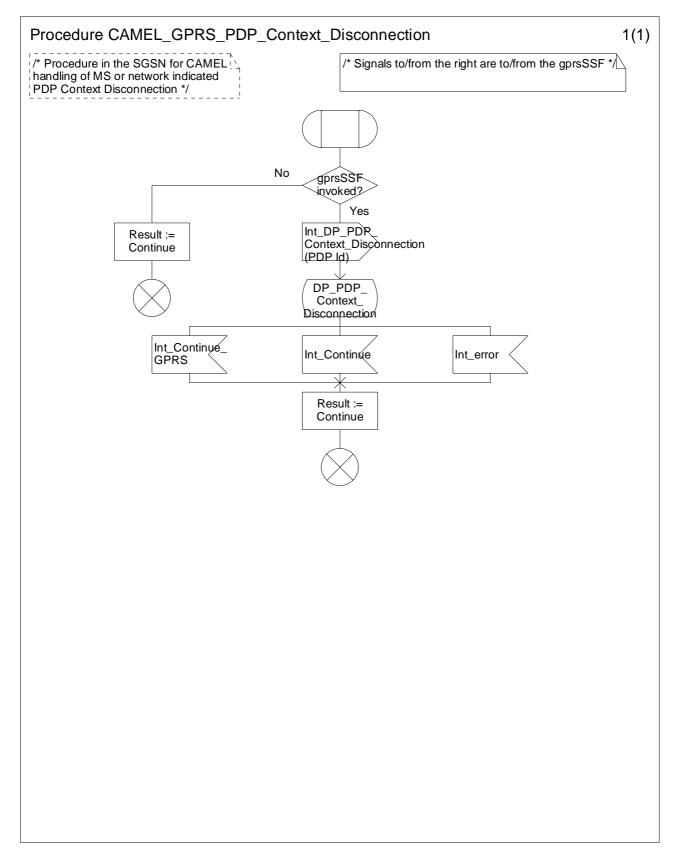


Figure 6.15: Procedure CAMEL_GPRS_PDP_Context_Disconnection (sheet 1)

6.5.3 Handling GPRS in the gprsSSF

6.5.3.1 Process GPRS_SSF

A relationship exists between the gsmSCF and the Attach/Detach State Model and/or between the gsmSCF and every PDP Context State Model. The relationship may be in controlling or monitoring mode. When a ContinueGPRS, ConnectGPRS or RequestReportGPRSEvent operation is received, then the relationship between the gsmSCF and the Attach/Detach State Model, and between the gsmSCF and a PDP Context State Model may be downgraded from controlling to monitoring.

When Tssf expires, the CAMEL procedures that are waiting for an instruction from the gsmSCF shall receive an Int_Error signal. The Default GPRS Handling parameter determines the subsequent action of those CAMEL procedures.

If the Default GPRS Handling parameter is set to "Release", then:

- if the GPRS Dialogue is controlling a GPRS Session, then the gprsSSF shall release the entire GPRS Session;
- if the GPRS Dialogue is controlling a single PDP Context, then the gprsSSF shall release the PDP Context.

The task box "Open GPRS Dialogue" comprises all the tasks that are required for starting a GPRS dialogue. This includes, amongst others, the allocation of a GPRS Reference Number and the allocation of resources. The task box "Terminate GPRS Dialogue" comprises all the tasks that are required for closing a GPRS dialogue.

6.5.3.2 Process GPRS_Dialogue_Handler

When process gprsSSF sends a TC_End request primitive to process GPRS_Dialogue_Handler, then the corresponding TC_End TC Message shall be sent to the gsmSCF only when the following conditions have been fulfilled:

- The gprsSSF has processed all Operations that the gprsSSF has received from the gsmSCF.
- No Operations remain to be sent from the gprsSSF to the gsmSCF.
- The gprsSSF is not waiting for a Result or Error component for any Operations that the gprsSSF has sent to the gsmSCF.

6.5.3.3 Procedure Handle_AC_GPRS

Procedure Handle_AC_GPRS is called from process gprsSSF with the following input parameters:

- "Session". The Apply Charging GPRS procedure shall be executed for the Session.
- "PDP Id". The Apply Charging GPRS procedure shall be executed for the indicated PDP Context.

6.5.3.4 Procedure Handle_ACR_GPRS

Procedure Handle_ACR_GPRS is called from process gprsSSF with the following input parameters:

- "Session". The Apply Charging Report GPRS procedure shall be executed for the Session. This procedure checks if a Session Period report is pending and if so, sends this report to the gsmSCF.
- "PDP Id". The Apply Charging Report GPRS procedure shall be executed for the indicated PDP Context. This procedure checks if a Context Volume report is pending and if so, sends this report to the gsmSCF. The procedure then checks if a Context Period is pending and if so, sends this report to the gsmSCF.
- "Session + PDPs". The Apply Charging Report GPRS procedure shall be executed for the Session and all PDP Contexts. The sequence of checking the reports shall be as follows:
 - 1) The procedure checks the pending Volume and Period reports for each PDP Context.
 - 2) The procedure then checks the pending Period report for the Session.

When a PDP Context Volume counter or PDP context Period timer expires, then the procedure Apply Charging Report GPRS procedure is called with the PDP Id as input parameter. The procedure will then check both reports for that PDP Context.

6.5.3.5 Procedure Complete_FCI_Record_GPRS

Procedure Complete_FCI_Record_GPRS is called from process gprsSSF with the following input parameters:

- "Session". The Complete_FCI_Record_GPRS procedure shall be executed for the Session.
- "PDP Id". The Complete_FCI_Record_GPRS procedure shall be executed for the indicated PDP Context.
- "Session + PDPs". The Complete_FCI_Record_GPRS procedure shall be executed for the Session and all PDP Contexts.

6.5.3.6 Procedure Handle_SCI_GPRS

For terminology see clause 4.5.6.3.

The gsmSCF may send e-parameters to the Session and to individual PDP Contexts.

When e-parameters are sent for the Session, the SGSN will forward these e-parameters directly to the Mobile Station.

When e-parameters are sent for a PDP Context and that PDP Context is not yet acknowledged (= active), then the SGSN shall retain these parameters (pending parameters). These parameters will be sent to the Mobile Station when the PDP Context is acknowledged.

The gsmSCF may send two sets of e-parameters and a Tariff Switch for the Session or a PDP Context. The first set of eparameters shall be sent to the SGSN and the second set of e-parameters shall be stored. This second set of e-parameters shall be sent to the SGSN when the tariff switch expires.

When the Tariff Switch for the Session expires, then the stored e-parameters for the Session shall be sent to the SGSN.

When the Tariff Switch for a PDP Context expires before that PDP Context is acknowledged, then the pending eparameters for that PDP Context shall be replaced by the stored e-parameters for that PDP Context.

The stored e-parameters for that PDP Context shall be discarded.

When the Tariff Switch for a PDP Context expires after that PDP Context has been acknowledged, then the stored eparameters for that PDP Context shall be sent to the SGSN.

6.5.3.6.1 Handling of SCI_GPRS for the Session

- 1) Precondition: no Tsw running for the Session:
 - if 1 set of e-parameters received --> send e-parameters to the SGSN;
 - if 2 sets of e-parameters received --> error;
 - if 1 set of e-parameters and Tariff Switch received --> error;
 - if 2 sets of e-parameters and Tariff Switch received --> send 1st set of e-parameters to the SGSN/start Tsw (Session)/store 2nd set of e-parameters.
- 2) Precondition: Tsw running for the Session and no e-parameters stored for the Session:
 - if 1 set of e-parameters received --> error;
 - if 2 sets of e-parameters received --> send 1st set of e-parameters to the SGSN/store 2nd set of e-parameters;
 - if 1 set of e-parameters and Tariff Switch received --> error;
 - if 2 sets of e-parameters and Tariff Switch received --> error.

- 3) Precondition: Tsw running for the Session and e-parameters stored for the Session:
 - if 1 set of e-parameters received --> error;
 - if 2 sets of e-parameters received --> error;
 - if 1 set of e-parameters and Tariff Switch received --> error;
 - if 2 sets of e-parameters and Tariff Switch received --> error.

6.5.3.6.2 Handling of SCI_GPRS for a PDP Context

- 1) Precondition: before a PDP Context Establishment Acknowledgement event is detected and no Tsw running for this PDP Context:
 - if 1 set of e-parameters received --> send e-parameters to the SGSN;
 - if 2 sets of e-parameters received --> error;
 - if 1 set of e-parameters and Tariff Switch received --> error;
 - if 2 sets of e-parameters and Tariff Switch received --> send 1st set of e-parameters to the SGSN/start Tsw(PDP Id)/store 2nd set of e-parameters.
- 2) Precondition: before a PDP Context Establishment Acknowledgement event is detected and Tsw running for this PDP Context and no e-parameters stored for this PDP Context:
 - if 1 set of e-parameters received --> error;
 - if 2 sets of e-parameters received --> send 1st set of e-parameters to the SGSN/store 2nd set of e-parameters;
 - if 1 set of e-parameters and Tariff Switch received --> error;
 - if 2 sets of e-parameters and Tariff Switch received --> error.
- 3) Precondition: before a PDP Context Establishment Acknowledgement event is detected and Tsw running for this PDP Context and e-parameters stored for this PDP Context:
 - if 1 set of e-parameters received --> error;
 - if 2 sets of e-parameters received --> error;
 - if 1 set of e-parameters and Tariff Switch received --> error;
 - if 2 sets of e-parameters and Tariff Switch received --> error.
- 4) Precondition: after a PDP Context Establishment Acknowledgement event is detected and no Tsw running for this PDP Context:
 - if 1 set of e-parameters received --> send e-parameters to the SGSN;
 - if 2 sets of e-parameters received --> error;
 - if 1 set of e-parameters and Tariff Switch received --> start Tsw(PDP Id)/store e-parameters;
 - if 2 sets of e-parameters and Tariff Switch received --> send 1st set of e-parameters to the SGSN/start Tsw(PDP Id)/store 2nd set of e-parameters.
- 5) Precondition: after a PDP Context Establishment Acknowledgement event is detected and Tsw running for this PDP Context and no e-parameters stored for this PDP Context;
 - if 1 set of e-parameters received --> store e-parameters;
 - if 2 sets of e-parameters received --> send 1st set of e-parameters to the SGSN/store 2nd set of e-parameters;
 - if 1 set of e-parameters and Tariff Switch received --> error;
 - if 2 sets of e-parameters and Tariff Switch received --> error.

- 6) Precondition: after a PDP Context Establishment Acknowledgement event is detected and Tsw running for this PDP Context and e-parameters stored for this PDP Context:
 - if 1 set of e-parameters received --> error;
 - if 2 sets of e-parameters received --> error;
 - if 1 set of e-parameters and Tariff Switch received --> error;
 - if 2 sets of e-parameters and Tariff Switch received --> error.

6.5.3.7 Procedure Handle_PDP_Acknowledgement

Procedure Handle_PDP_Acknowledgement is called when an event occurs that may signal the activation (=Acknowledgement) of a PDP Context. The event signal is passed on to the Handle_PDP_Acknowledgement procedure.

6.5.3.8 GPRS duration and volume control

6.5.3.8.1 Examples of information flows for GPRS session and PDP context control



gprsSSF/SGSN

MS

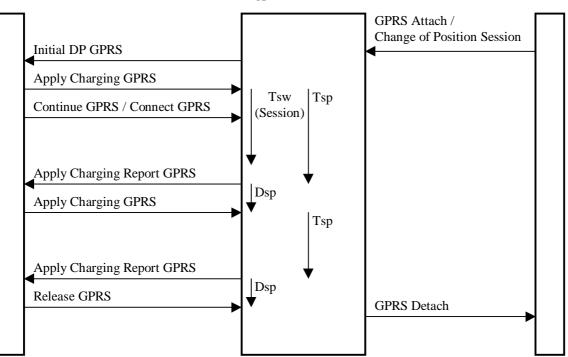


Figure 6.16a: Example of information flows for GPRS session duration at GPRS attach and change of position session

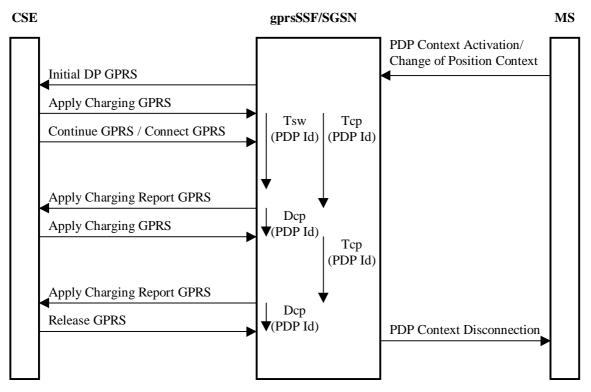


Figure 6.16b: Example of information flows for PDP context duration control at context activation and change of position context

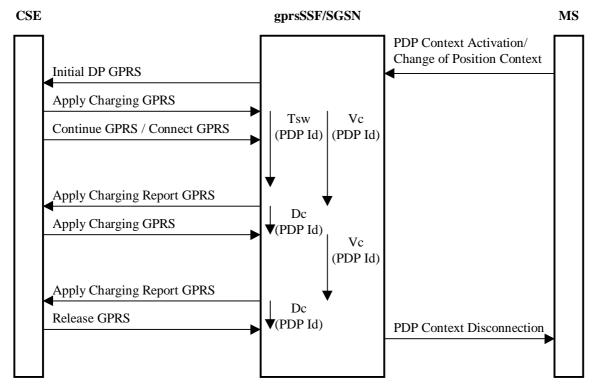
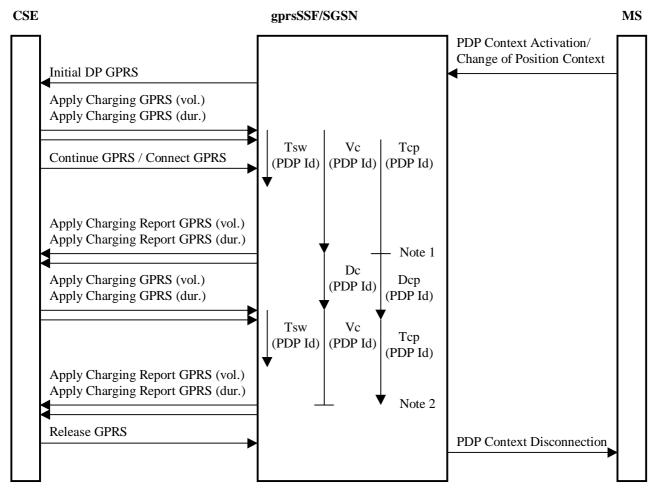


Figure 6.16c: Example of information flows for PDP context volume control at context activation and change of position context



NOTE 1: Vc threshold reached, Tcp is stopped. NOTE 2: Tcp time out, Vc is stopped.

Figure 6.16d: Example of information flows for PDP context volume and duration control at context activation and change of position context

These figures show examples of handling of the timers that are used in the process gprsSSF and in the procedures Handle_AC_GPRS and Handle_ACR_GPRS.

Duration timers (Tsp for the GPRS session and one Tcp for each PDP context) are used if the charging is on duration of the GPRS session or a PDP context.

Tariff Switch Timers (Tsw(Session) for the GPRS session and one Tsw(PDP Id) for each PDP context) define the start point of a new Tariff. Tsw(Session) is used for charging on duration. Tsw(PDP Id) is used for both methods of charging: duration charging and volume charging. If a PDP context is charged on duration and volume, only one Tsw(PDP Id) timer will be accepted from the gsmSCF for that PDP context.

Delta timers measure the response time of the gsmSCF after an Apply Charging Report GPRS operation:

- Dsp for the GPRS session; this delta timer is used for GPRS session period timing.
- Dcp for each PDP context; these delta timers are used for PDP context period timing.
- Dc for each PDP context; these delta counters are used for PDP context volume counting.

After the sending of Apply Charging Report GPRS, the gsmSCF may reply either with:

- Apply Charging GPRS, if the gsmSCF sends a new duration because of the expiration of the previous period or because of QOS change.
- Release GPRS, if the gsmSCF decides to release the GPRS session or PDP context.

6.5.3.8.2 TC guard timer

6.5.3.8.2.1 General

When the gprsSSF sends an Apply Charging Report GPRS operation to the gsmSCF, with SessionActive or ContextActive variable set to TRUE, then the gprsSSF shall start the TC guard timer. The gprsSSF shall also mark for the Session or PDP Context for which the Apply Charging Report GPRS was sent, that a corresponding Apply Charging GPRS operation from the gsmSCF is expected.

When the gprsSSF receives an Apply Charging GPRS operation or a Release GPRS operation, then the "Waiting-for-AC" marking(s) for the Session or PDP Context shall be removed. The gprsSSF shall then check if the TC guard timer shall be stopped (task box "Check TC guard timer"). The TC guard timer shall be stopped if there are no more Apply Charging GPRS operations expected for the Session and all PDP Contexts.

When an event occurs that results in the termination of a PDP Context, then the "Waiting-for-AC" markings for that PDP Context shall be removed. The gprsSSF shall then check if the TC guard timer shall be stopped (task box "Check TC guard timer"). The TC guard timer shall be stopped if there are no more ApplyChargingGPRS operations expected for the Session and all PDP Contexts.

When the TC guard timer expires in state Monitoring, then the gprsSSF shall close the TC dialogue, provided that all conditions for closing the TC dialogue are fulfilled, i.e. there are no Operation Results expected from the gsmSCF, no Operations or Errors to be sent to the gsmSCF and no Operations from the gsmSCF received and waiting to be processed.

When the TC guard timer expires in state Waiting_for_Instructions, then no action shall be taken.

Service Designers should note that there may be additional timer(s) in the gprsSSF to supervise the response from the gsmSCF on the Apply Charging Report GPRS procedure. As a result of this, if the gsmSCF does not send an Apply Charging GPRS, Release GPRS or Cancel GPRS in response to an Apply Charging Report GPRS when the gprsSSF is awaiting such response, then service behaviour may be unpredictable.

6.5.3.8.2.2 Check TC guard timer

This clause describes the actions to be taken in the task box "Check TC guard timer".

The tasks to be executed in the "Check TC guard timer" box depend on the event that resulted in execution of the task box.

6.5.3.8.2.2.1 Apply Charging GPRS

If "Check guard timer" is executed as a result of an Apply Charging GPRS operation from the gsmSCF, then the appropriate "Waiting-for-AC" marker shall be removed, depending on the information received in the Apply Charging GPRS operation:

- if the Apply Charging GPRS operation carries a Session Time threshold, then the Session-Period "Waiting-for-AC" marker shall be removed.
- if the Apply Charging GPRS operation carries a PDP Context Volume threshold, then the PDP Context-Volume "Waiting-for-AC" marker shall be removed.
- if the Apply Charging GPRS operation carries a PDP Context Time threshold, then the PDP Context -Period "Waiting-for-AC" marker shall be removed.

The gprsSSF then checks if there is any "Waiting-for-AC" marker for the Session or any PDP Context. If there is no "Waiting-for-AC" marker remaining, then the TC guard timer shall be stopped.

6.5.3.8.2.2.2 Release GPRS

If "Check TC guard timer" is executed as a result of a Release GPRS operation from the gsmSCF, then the appropriate "Waiting-for-AC" markers shall be removed, depending on the information received in the Release GPRS operation:

- if the Release GPRS operation is for the Session, then the Session "Waiting-for-AC" markers shall be removed.

- if the Release GPRS operation is for the PDP Context, then the PDP Context "Waiting-for-AC" markers shall be removed.

The gprsSSF then checks if there is any "Waiting-for-AC" marker for the Session or any PDP Context. If there is no "Waiting-for-AC" marker remaining, then the TC guard timer shall be stopped.

6.5.3.8.2.2.3 PDP Context Disconnect

If "Check TC guard timer" is executed as a result of a PDP Context Disconnect signal from the SGSN, then the "Waiting-for-AC" markers for that PDP Context shall be removed.

The gprsSSF then checks if there is any "Waiting-for-AC" marker for the Session or any PDP Context. If there is no "Waiting-for-AC" marker remaining, then the TC guard timer shall be stopped.

6.5.3.9 SDL diagrams for process GPRS_SSF and procedures

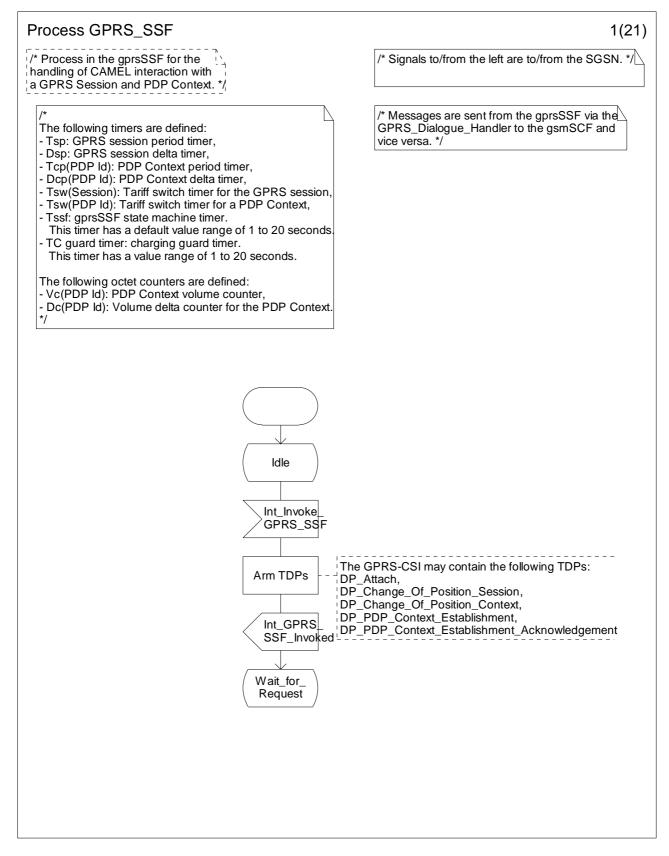


Figure 6.17a: Process GPRS_SSF (sheet 1)

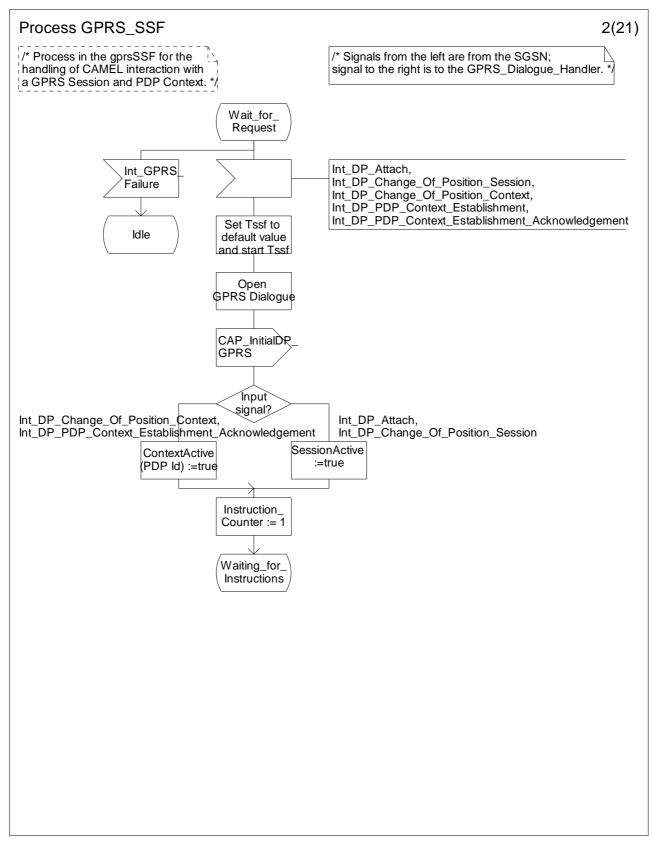


Figure 6.17b: Process GPRS_SSF (sheet 2)

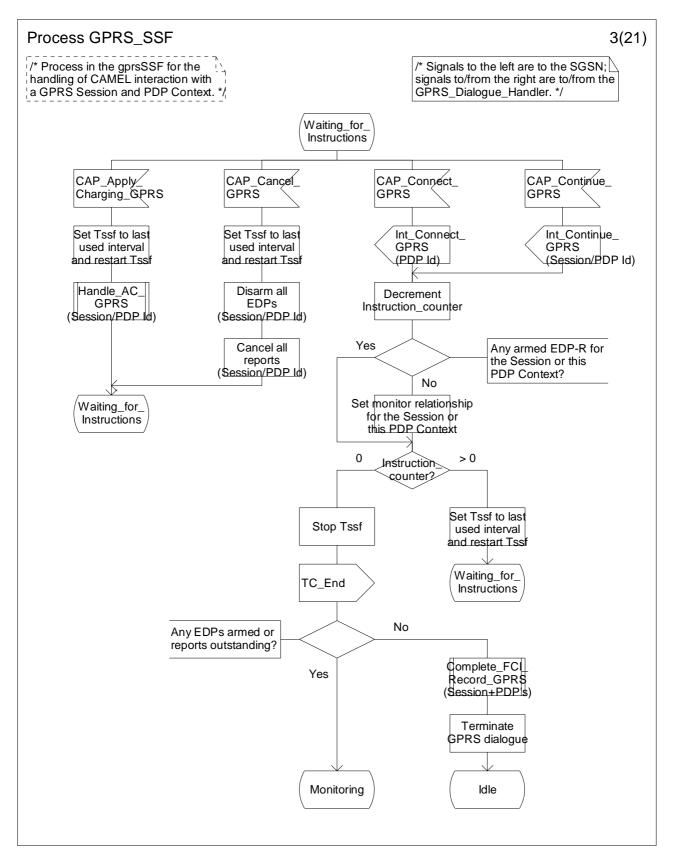


Figure 6.17c: Process GPRS_SSF (sheet 3)

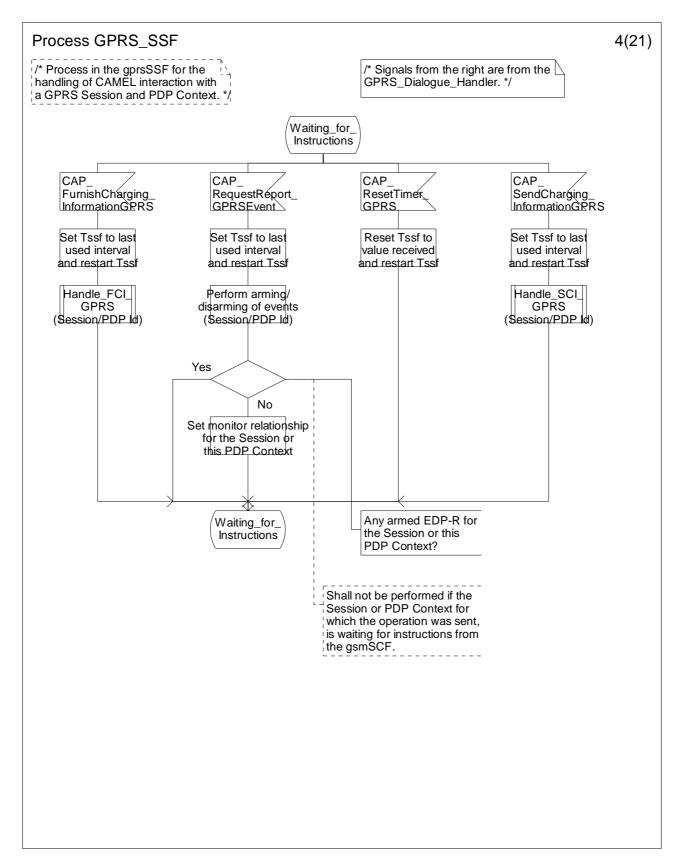


Figure 6.17d: Process GPRS_SSF (sheet 4)

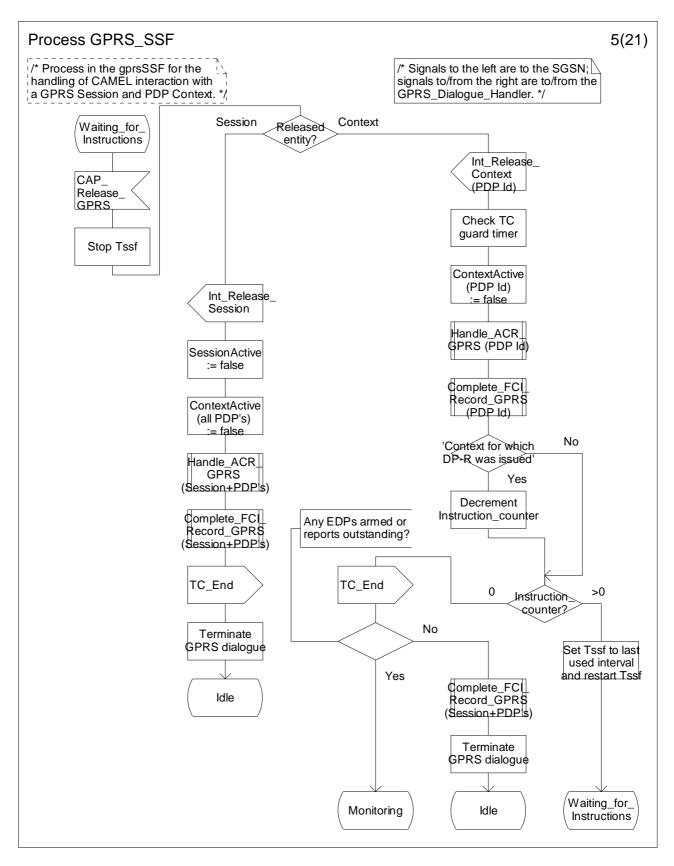


Figure 6.17e: Process GPRS_SSF (sheet 5)

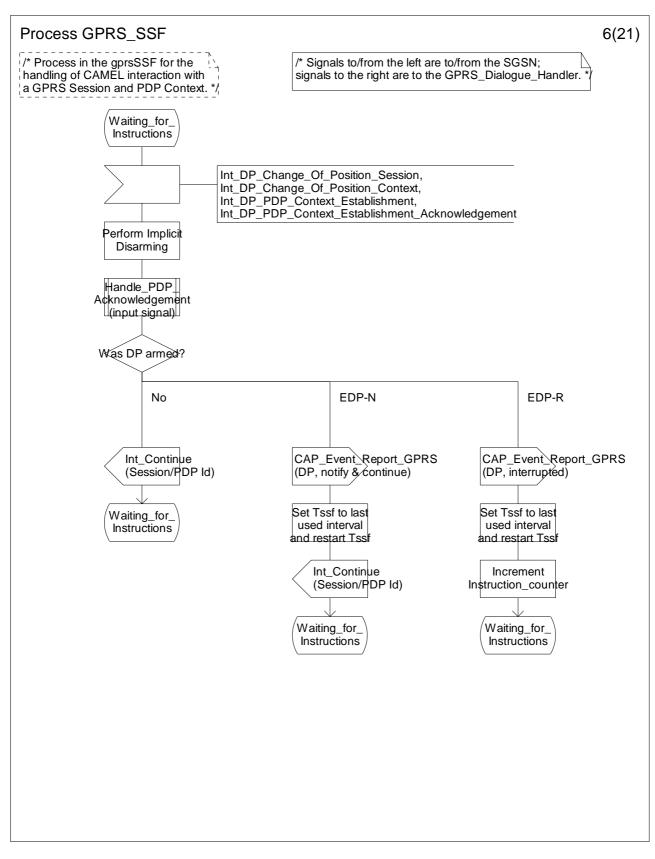


Figure 6.17f: Process GPRS_SSF (sheet 6)

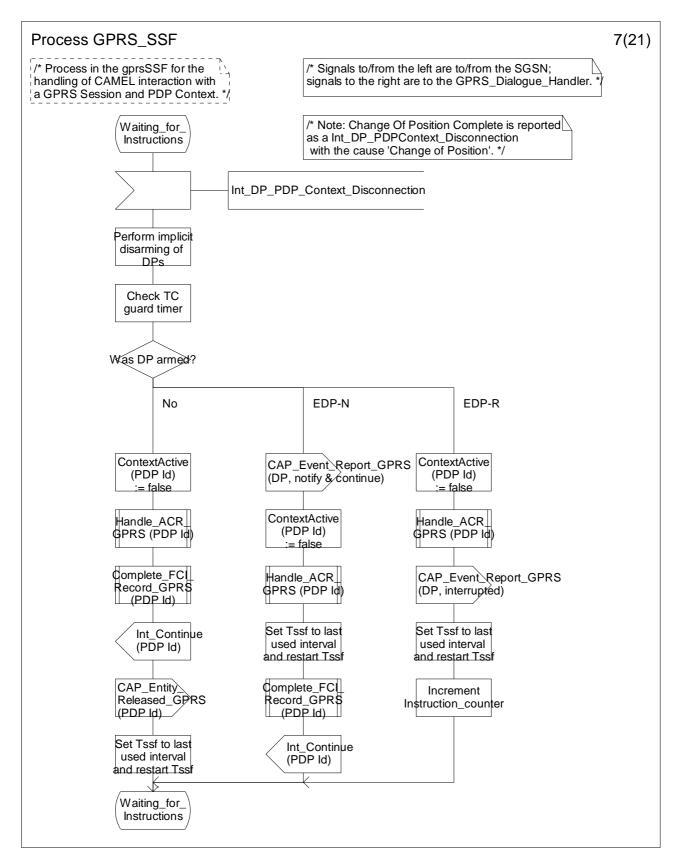


Figure 6.17g: Process GPRS_SSF (sheet 7)

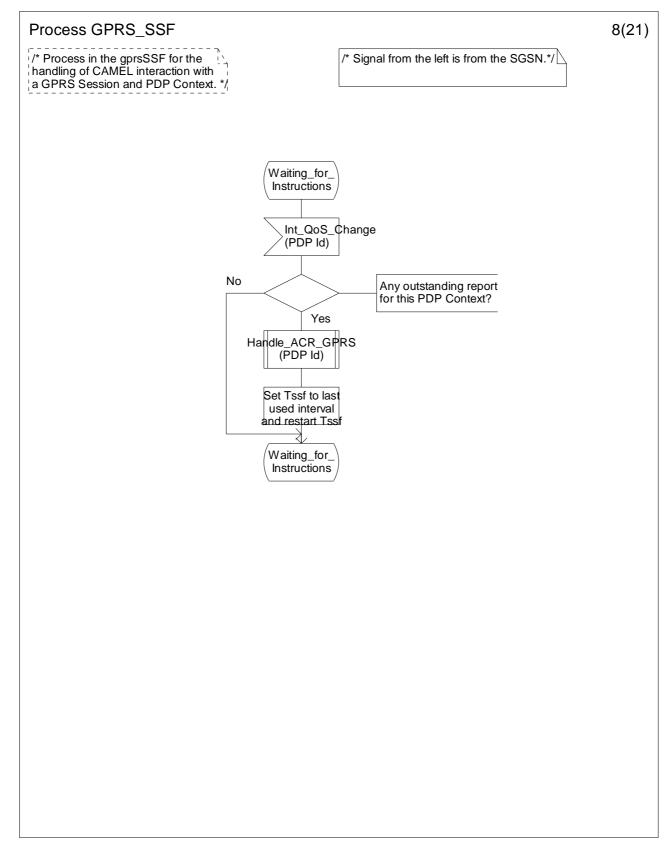


Figure 6.17h: Process GPRS_SSF (sheet 8)

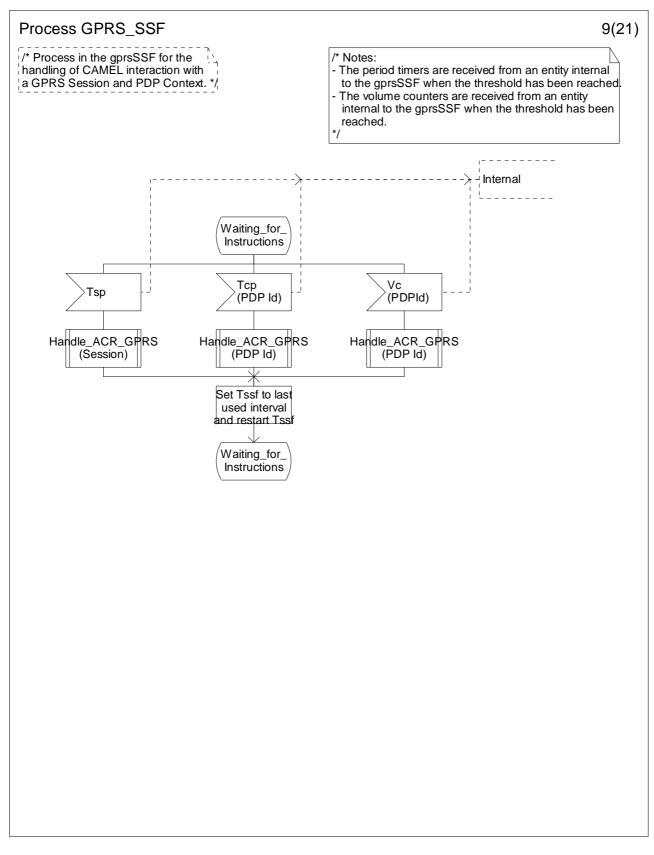


Figure 6.17i: Process GPRS_SSF (sheet 9)

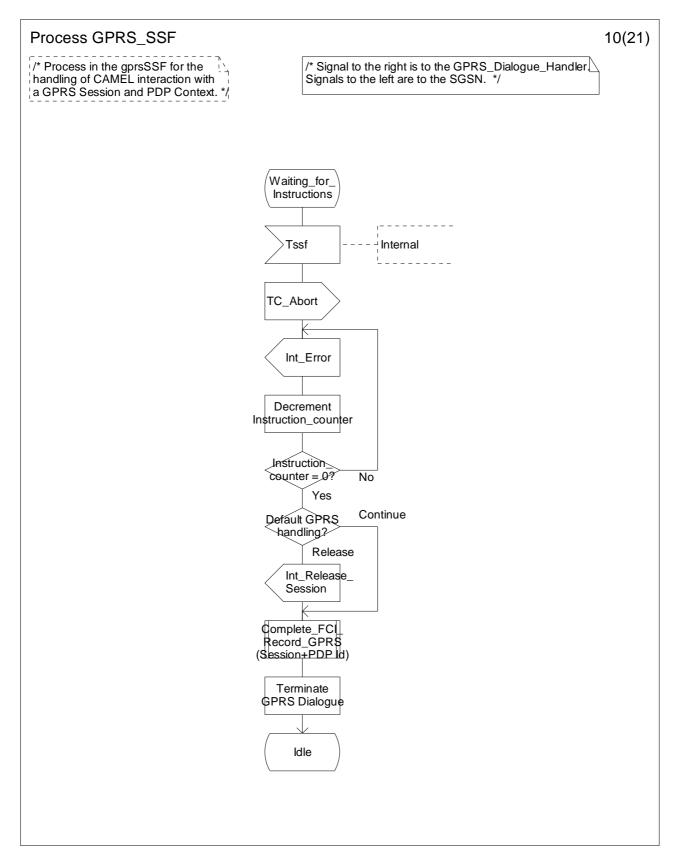


Figure 6.17j: Process GPRS_SSF (sheet 10)




Figure 6.17k: Process GPRS_SSF (sheet 11)

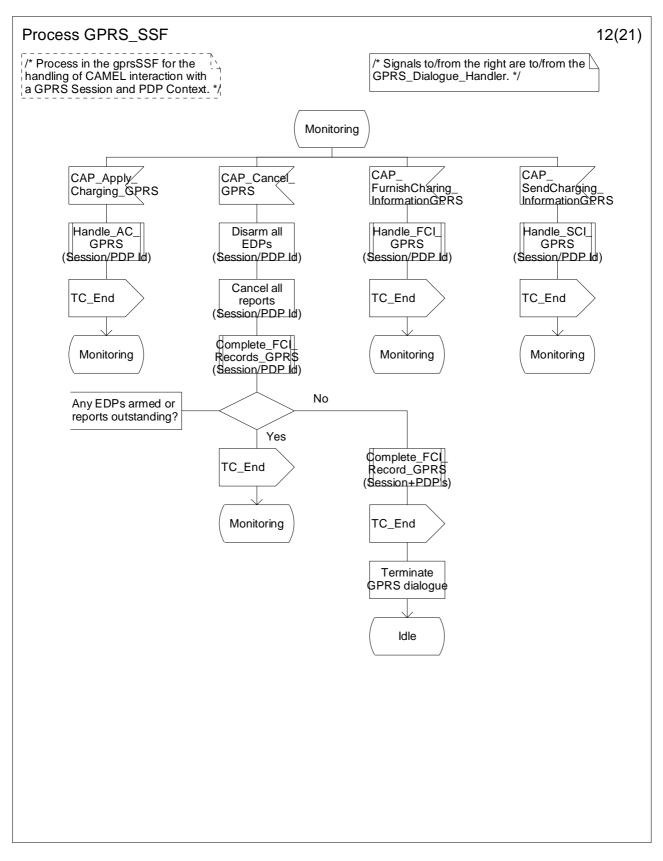


Figure 6.17I: Process GPRS_SSF (sheet 12)

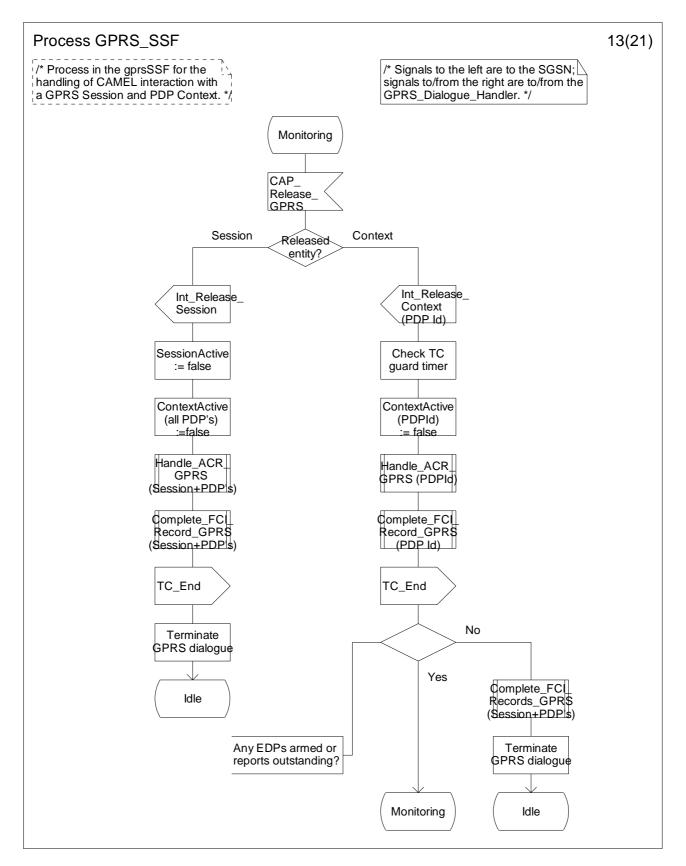


Figure 6.17m: Process GPRS_SSF (sheet 13)

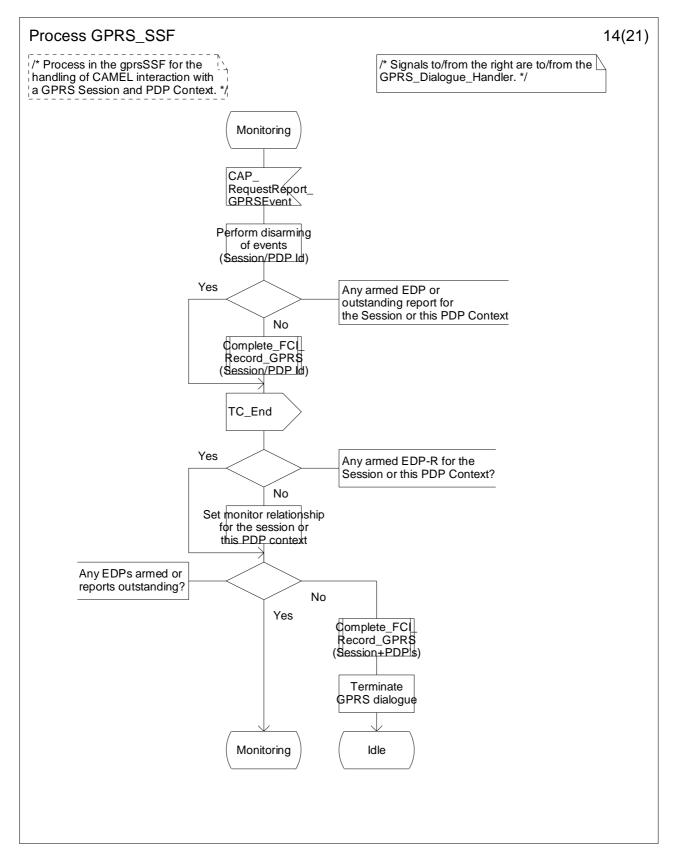


Figure 6.17n: Process GPRS_SSF (sheet 14)

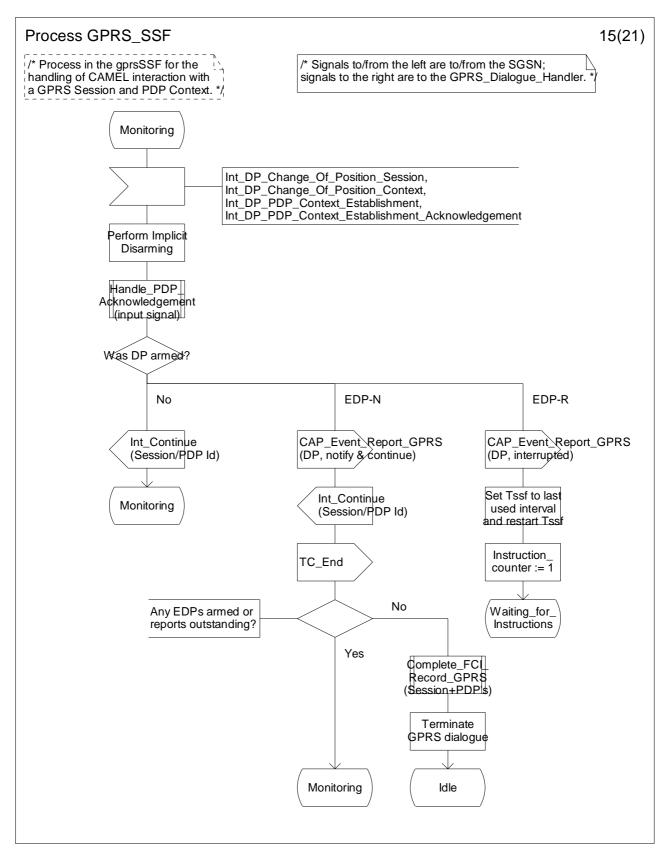


Figure 6.17o: Process GPRS_SSF (sheet 15)

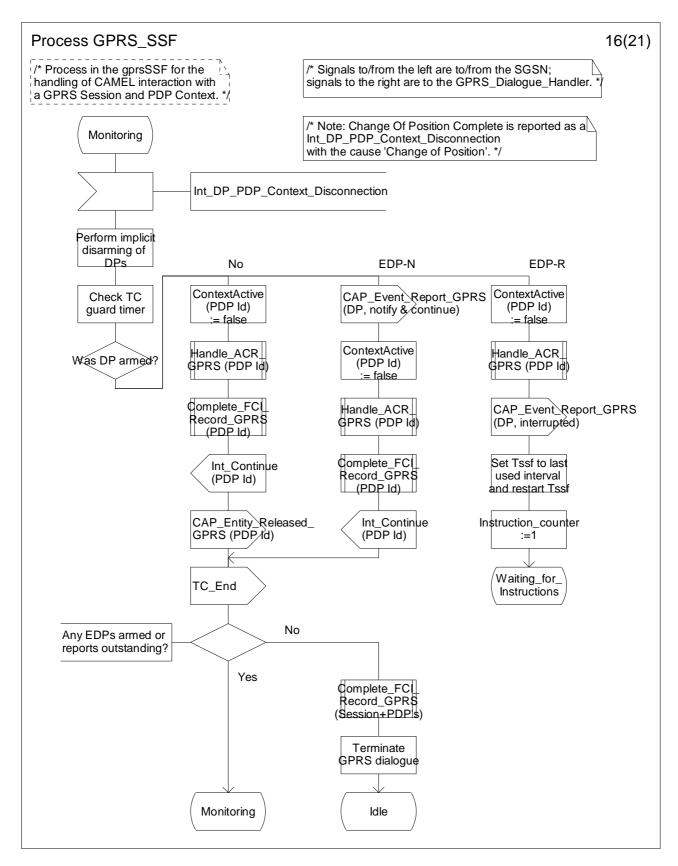


Figure 6.17p: Process GPRS_SSF (sheet 16)

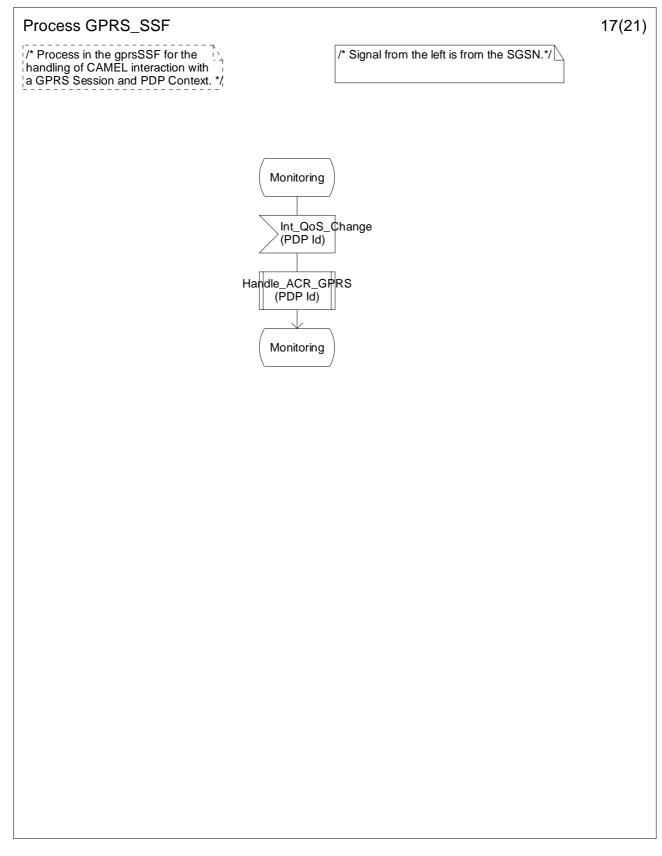


Figure 6.17q: Process GPRS_SSF (sheet 17)

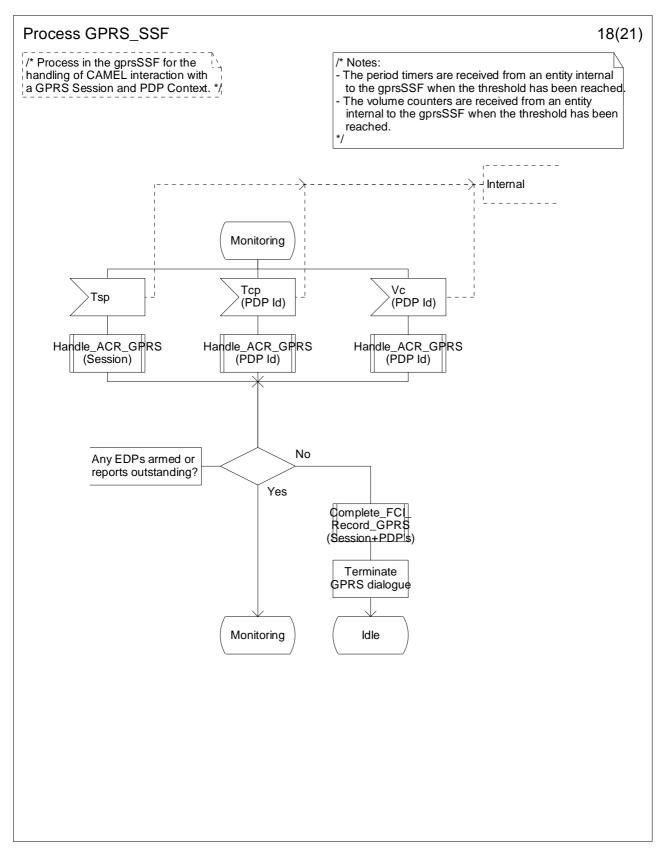


Figure 6.17r: Process GPRS_SSF (sheet 18)




Figure 6.17s: Process GPRS_SSF (sheet 19)

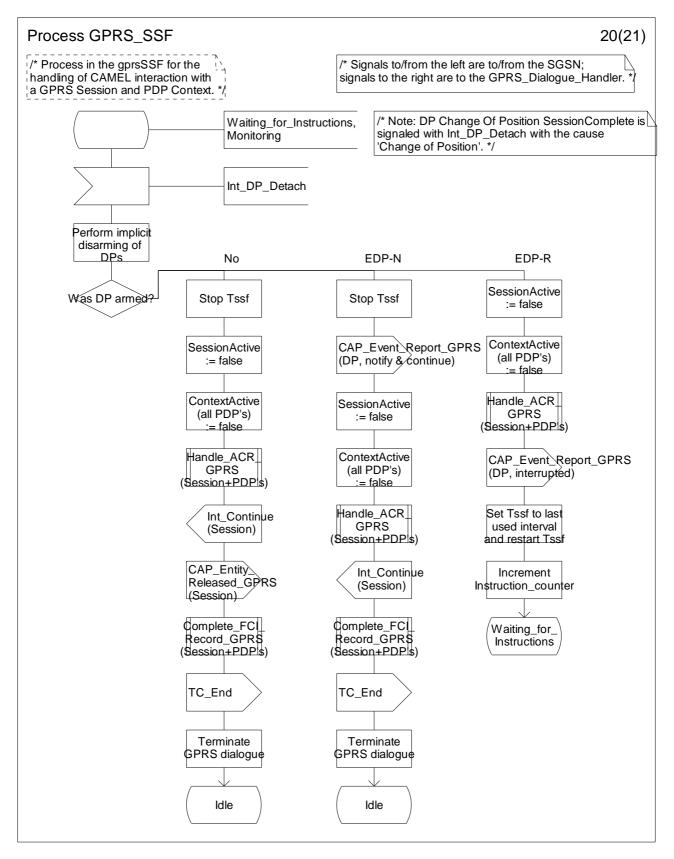


Figure 6.17t: Process GPRS_SSF (sheet 20)

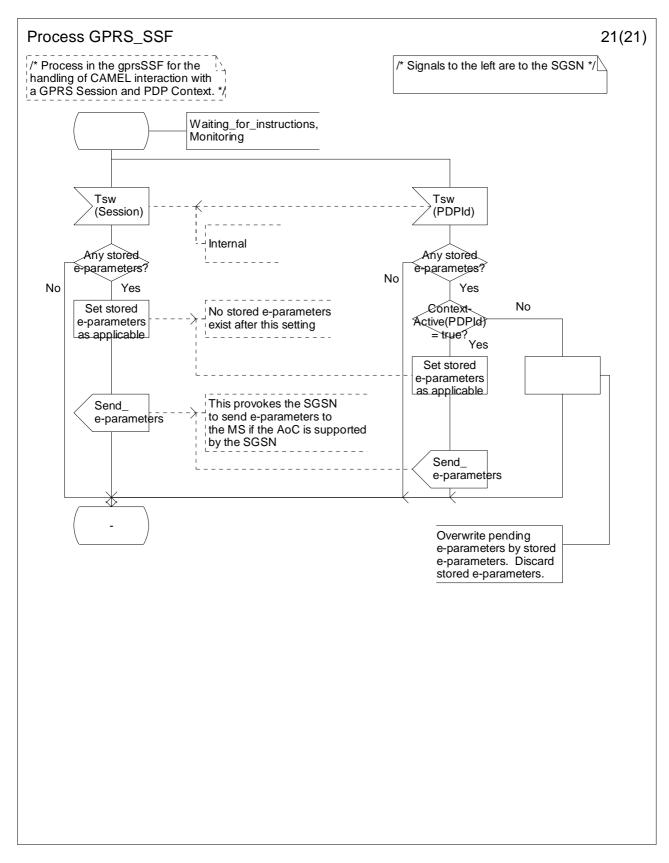


Figure 6.17u: Process GPRS_SSF (sheet 21)

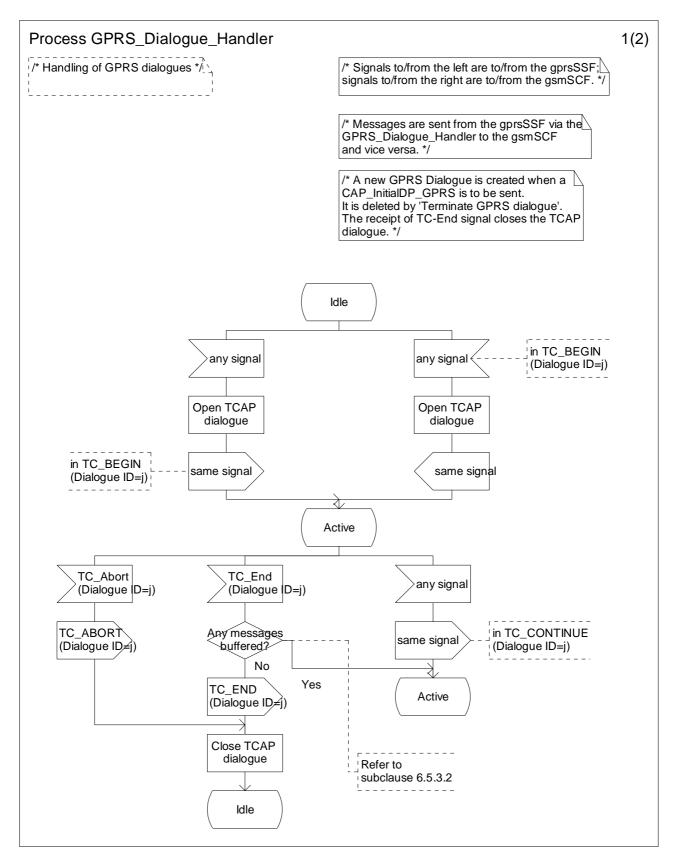


Figure 6.18a: Process GPRS_Dialogue_Handler (sheet 1)

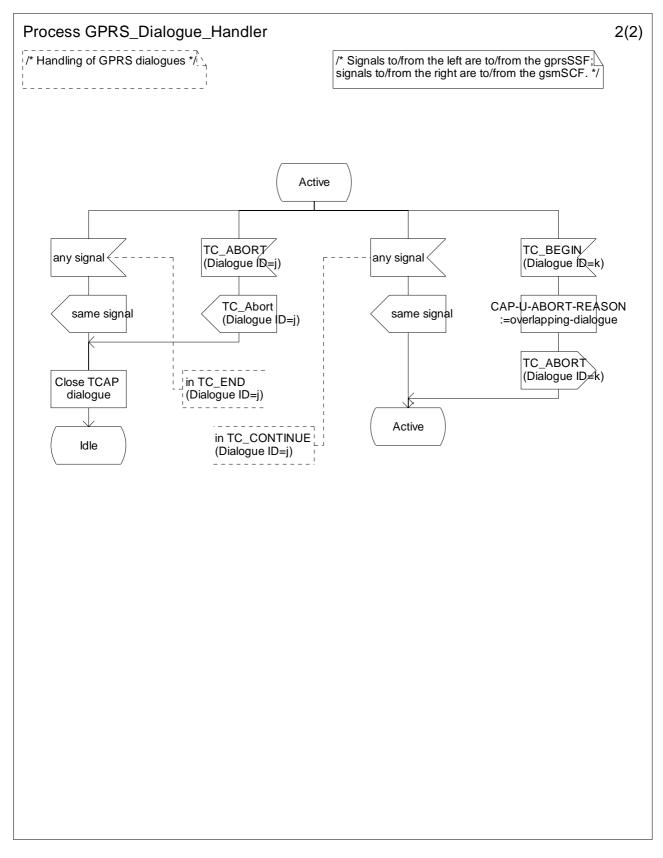


Figure 6.18b: Process GPRS_Dialogue_Handler (sheet 2)

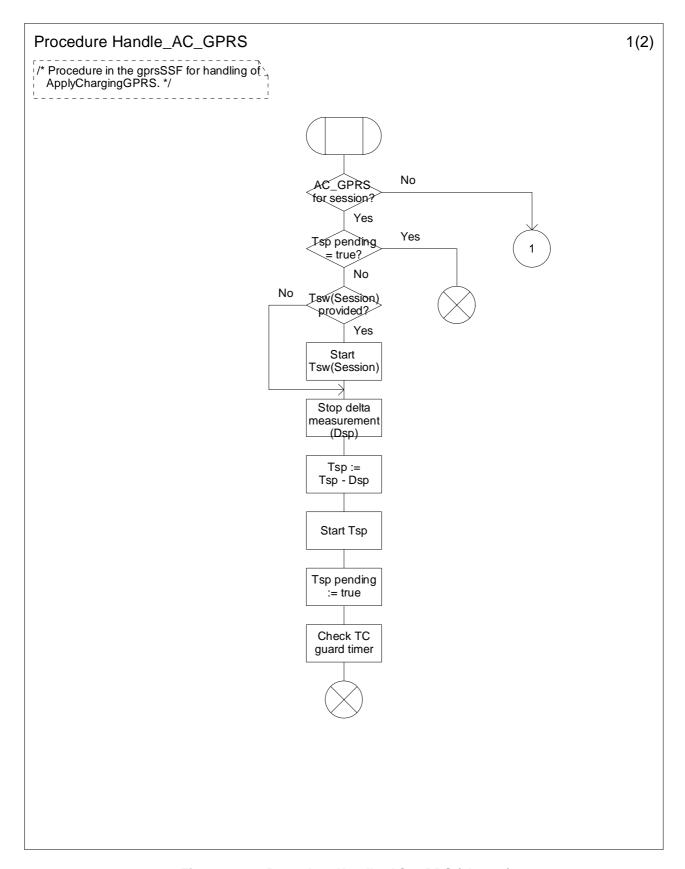


Figure 6.19a: Procedure Handle_AC_GPRS (sheet 1)

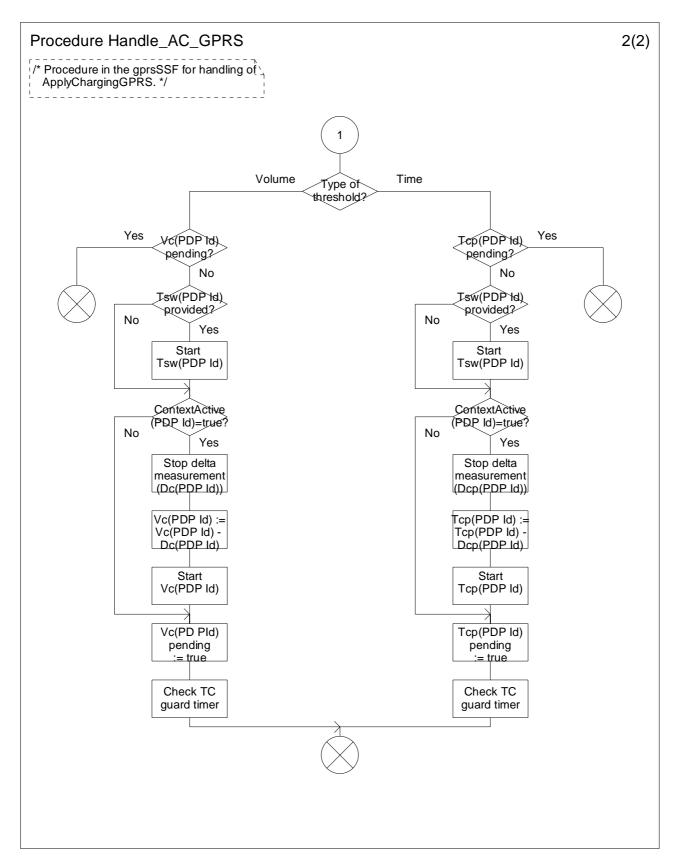


Figure 6.19b: Procedure Handle_AC_GPRS (sheet 2)

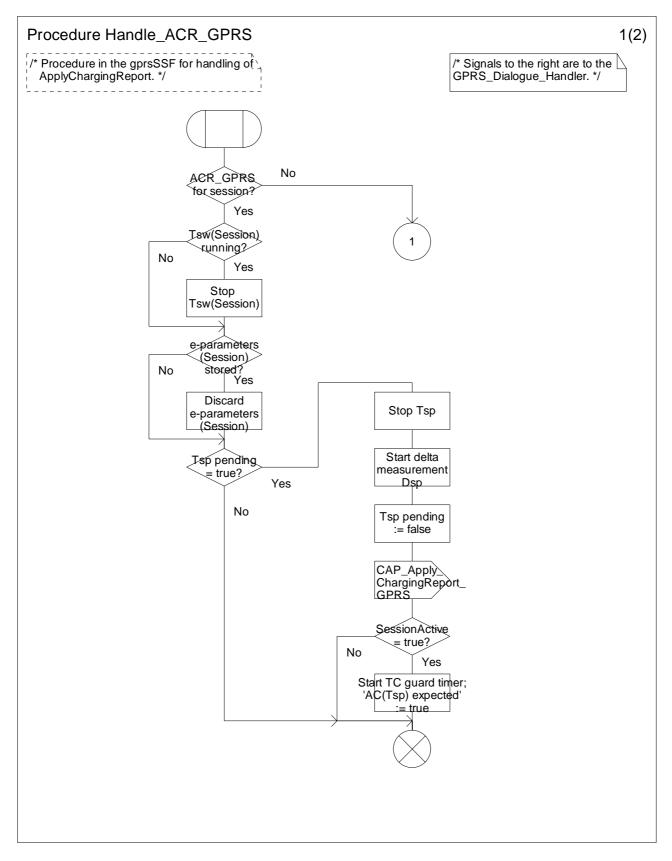


Figure 6.20a: Procedure Handle_ACR_GPRS (sheet 1)

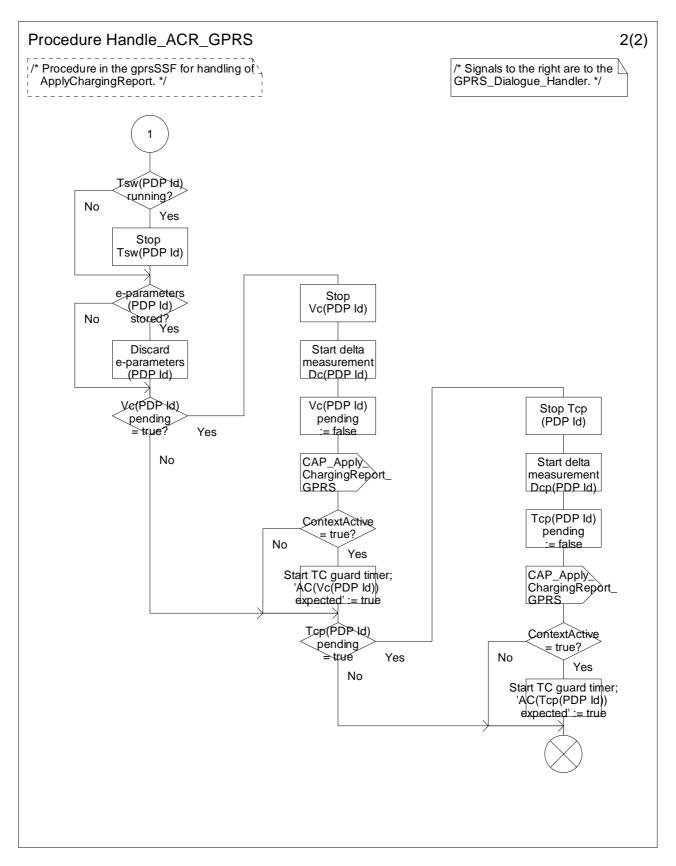


Figure 6.20b: Procedure Handle_ACR_GPRS (sheet 2)

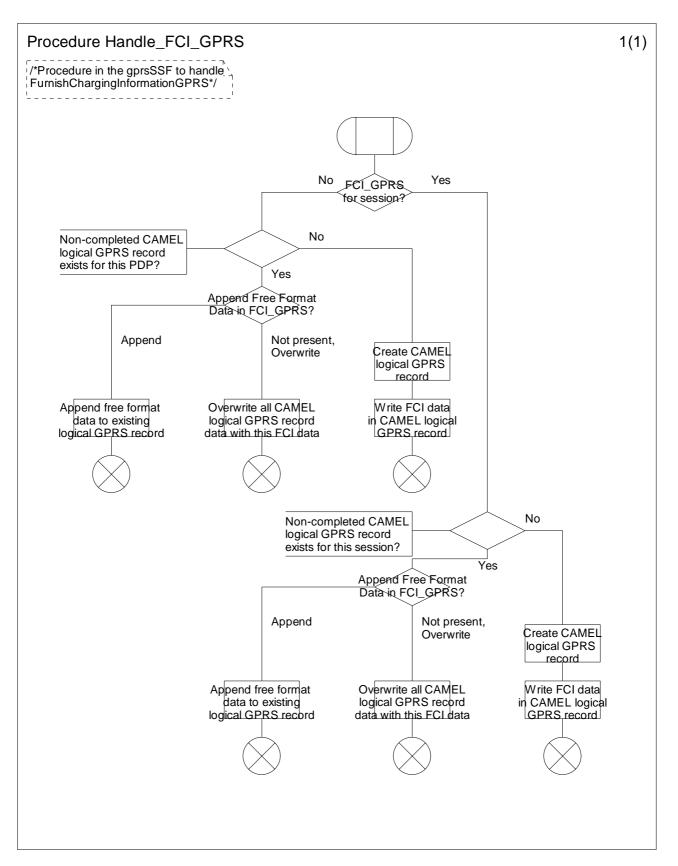


Figure 6.21: Procedure Handle_FCI_GPRS (sheet 0)

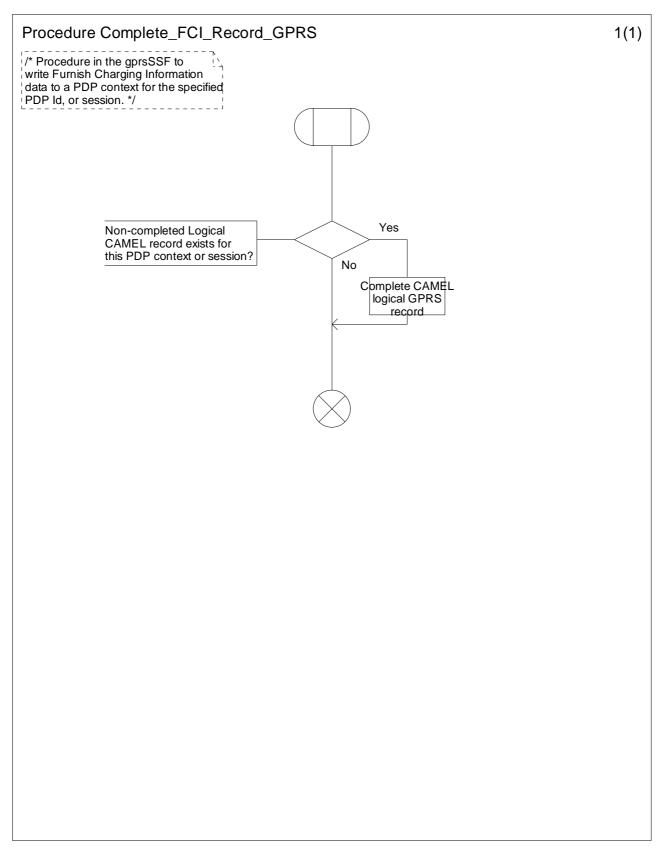


Figure 6.22a: Procedure Complete_FCI_Record_GPRS (sheet 1)

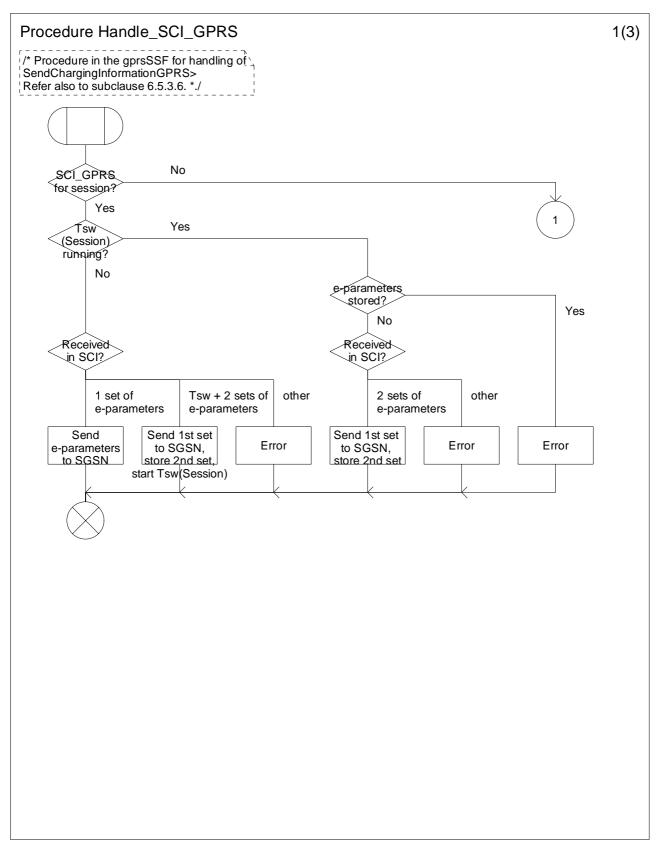


Figure 6.23a: Procedure Handle_SCI_GPRS (sheet 1)

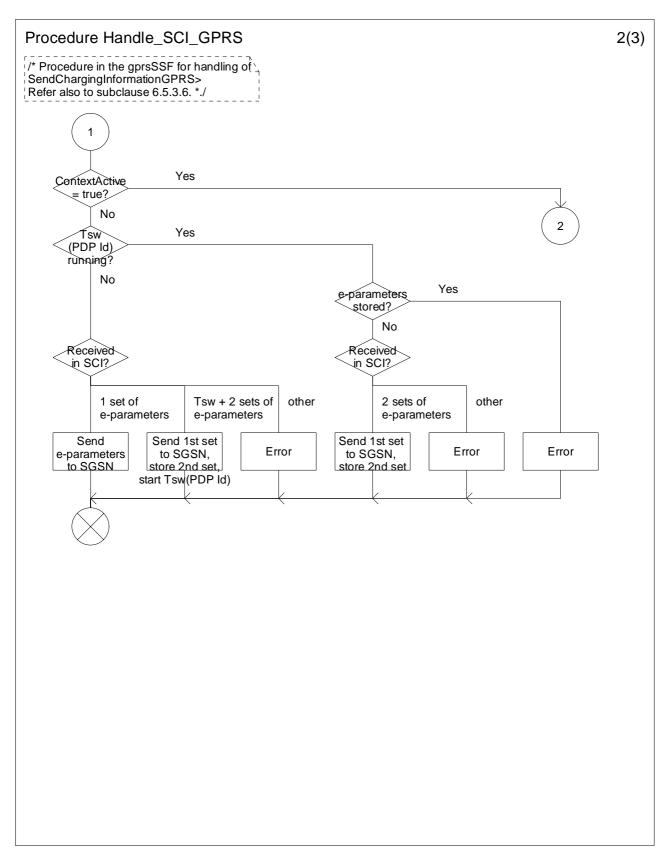


Figure 6.23b: Procedure Handle_SCI_GPRS (sheet 2)

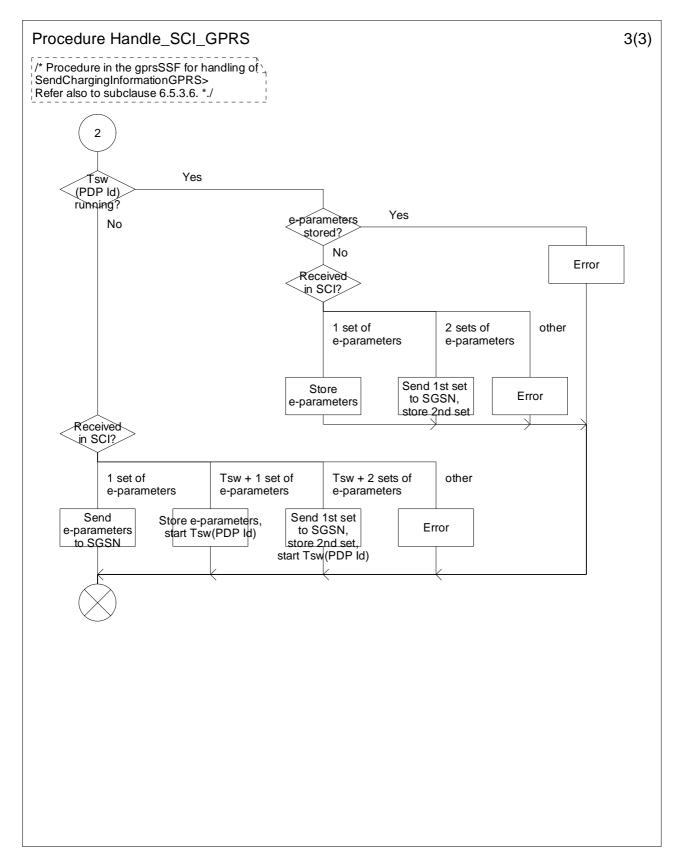


Figure 6.23c: Procedure Handle_SCI_GPRS (sheet 3)

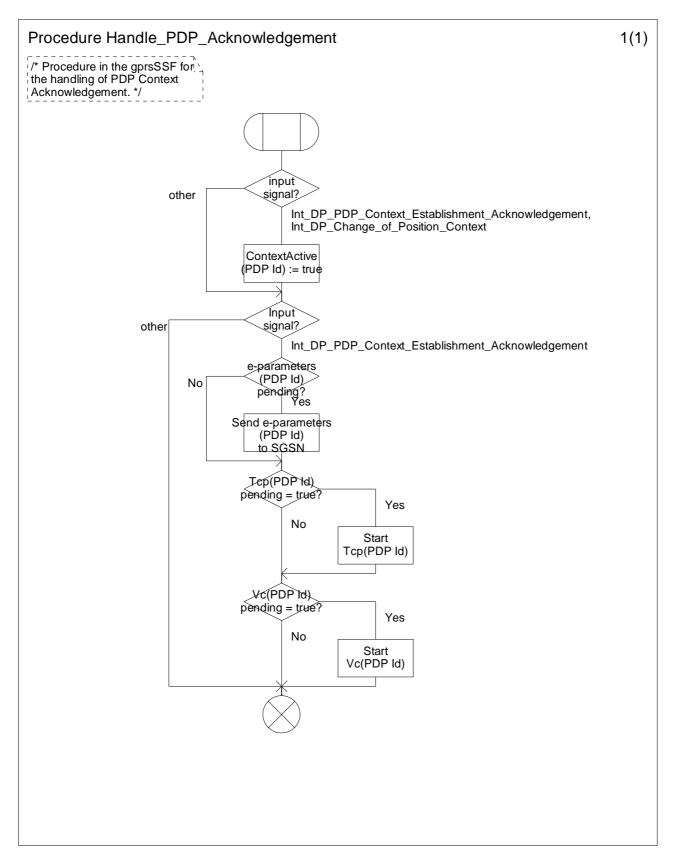


Figure 6.24: Procedure Handle_PDP_Acknowledgement (sheet 0)

6.6 Description of information flows

This clause contains the detailed description of the information flows used by CAMEL.

Each Information Element (IE) is marked as Mandatory (M), Conditional (C), Optional (O) or Not applicable (-). This categorization is a functional classification, i.e. stage 2 information and not a stage 3 classification to be used for the ASN.1 syntax of the protocol.

Details of errors and exceptions to these rules are specified in 3GPP TS 29.002 [4] and 3GPP TS 29.078 [5].

6.6.1 gprsSSF to gsmSCF Information Flows

6.6.1.1 Activity Test GPRS Ack

6.6.1.1.1 Description

This IF is the response to the Activity Test GPRS.

6.6.1.1.2 Information Elements

This IF contains no information elements.

6.6.1.2 Apply Charging Report GPRS

6.6.1.2.1 Description

This IF is used by the gprsSSF to report to the gsmSCF the information requested in the Apply Charging GPRS IF. In addition, this IF is used to notify the gsmSCF of changes in QoS. Note that there are several possible QoS profiles defined by the combinations of the different QoS attributes as defined in 3GPP TS 23.060 [11]. A PLMN may only support and charge on a limited subset of those QoS. It is recommended that changes in QoS are only reported in Apply Charging Report GPRS for those QoS profiles.

6.6.1.2.2 Information Elements

The following information elements are required:

Information element name	Required	Description
GPRS Reference Number	С	This IE consists of a number assigned by the gprsSSF and a number assigned by the gsmSCF. It is used for TCAP dialogue segmentation. Refer to 3GPP TS 29.078 [5] for the usage of this element.
Charging Result	М	This IE contains the charging information for the PDP provided by the gprsSSF. It is a choice between elapsed time and data volume.
Quality of Service	С	This IE is described in the table below.
Active	М	This IE indicates if the GPRS session or PDP context is still established, or if it has been detached or deactivated.
PDP ID	С	 This IE identifies the PDP Context to which the IF applies. Scenario 1: If no PDP Id is present in the IF, then the Apply Charging Report GPRS applies to the GPRS Session. If a PDP Id is present in the IF, then the Apply Charging Report GPRS applies to the indicated PDP Context. Scenario 2: No PDP Id is used in the IF.
Charging Roll Over	С	This IE indicates which parameter(s) of the <i>Charging Result</i> have overflowed. Refer to 3GPP TS 29.078 [5] for the usage of this element. NOTE: It is possible that early implementations of the gprsSSF do not support this information element.
 M Mandatory (The IE shall always be sent). C Conditional (The IE shall be sent, if available). 		

Quality of Service contains the following information element:

Information element name	Required	Description
Negotiated QoS	С	This IE identifies the QoS which was negotiated between the user, the SGSN and the GGSN, as a result of a "Modify PDP Context" request. This IE shall be included only if sending of the Apply Charging Report GPRS was triggered by a change in Quality of Service.
C Conditional (The IE shall be sent, if available).		

6.6.1.3 Entity Released GPRS

6.6.1.3.1 Description

This IF is used by the gprsSSF to inform the gsmSCF at any phase that a GPRS Session has been detached or a PDP Context has been disconnected without reporting any EDP.

6.6.1.3.2 Information Elements

The following information elements are required:

Information element name	Required	Description
GPRS Reference Number	С	This IE consists of a number assigned by the gprsSSF and a number
		assigned by the gsmSCF. It is used for TCAP dialogue segmentation.
		Refer to 3GPP TS 29.078 [5] for the usage of this element.
GPRS Cause	М	This IE contains the Cause value indicating the reason for the GPRS
		Session Detach event or the PDP Context Disconnection event.
PDP ID	С	This IE identifies the PDP Context to which the IF applies.
		Scenario 1: If no PDP Id is present in the IF, then the Entity Released GPRS applies to the GPRS Session. If a PDP Id is present in the IF, then the Entity Released GPRS applies to the indicated PDP Context.
		Scenario 2: No PDP Id is used in the IF.
M Mandatory (The IE shall	always be se	ent).
C Conditional.		

6.6.1.4 Event Report GPRS

6.6.1.4.1 Description

This IF is used to notify the gsmSCF of a GPRS event previously requested by the gsmSCF in a Request Report GPRS Event IF.

6.6.1.4.2 Information Elements

The following information elements are required:

Information element name	Required	Description
GPRS Reference Number	С	This IE consists of a number assigned by the gprsSSF and a number
		assigned by the gsmSCF. It is used for TCAP dialogue segmentation.
		Refer to 3GPP TS 29.078 [5] for the usage of this element.
GPRS Event type	М	This IE specifies the type of event that is reported.
Misc GPRS Info	М	This IE indicates the DP type (EDP-N or EDP-R).
GPRS Event Specific Information	М	This IE contains information specific to the reported event.
PDP ID	С	This IE identifies the PDP Context to which the IF applies.
		 Scenario 1: If no PDP Id is present in the IF, then the Event Report GPRS applies to the GPRS Session. If a PDP Id is present in the IF, then the Event Report GPRS applies to the indicated PDP Context. Scenario 2: No PDP Id is used in the IF.
M Mandatory (The IE shall	always be se	ent).
C Conditional (The IE shall	be sent, if a	vailable).

If the *GPRS Event type* contains DP Change of Position GPRS Session, then the GPRS Event Specific Information IE contains the following information elements:

Information element name	Required	Description
Location Information in SGSN	М	See clause 7.6.1.2.2.
M Mandatory (The IE shall always be sent).		

If the *GPRS Event type* contains DP Change of Position Context, then the GPRS Event Specific Information IE contains the following information elements:

Information element name	Required	Description	
Access Point Name	C1	This IE identifies the Access Point Name to which the MS is	
		connected.	
Charging ID	C1	This IE contains the Charging ID received from the GGSN for the PDP	
		context.	
Location Information in SGSN	М	See clause 7.6.1.2.2.	
End User Address	C1	See clause 6.6.1.5.2.	
Quality Of Service	C1	This IE is described in the table below.	
Time and Time Zone	C1	This IE contains the time that the gprsSSF met the detection point, and	
		the time zone the gprsSSF resides in.	
GGSN Address	C1	This IE contains the GGSN address for control plane to which the MS	
		is connected, see 3GPP TS 23.003 [37].	
M Mandatory (The IE shall	Mandatory (The IE shall always be sent).		
C1 Conditional (The IE shall	Conditional (The IE shall be sent, if available at inter-SGSN routing area update. Shall not be sent at intra-		
SGSN routing area upda	te).		

If the *GPRS Event type* contains DP Detach or DP PDP context disconnection, then the GPRS Event Specific Information IE contains the following information elements:

Inform	nation element name	Required	Description
Initiating E	Entity	М	This IE identifies the entity that has initiated the disconnection or
_			detachment.
Routeing	Area Update	С	This IE indicates that the Detach or Disconnection is due to inter-
			SGSN routeing area update.
Μ	Mandatory (The IE shall always be sent).		
С	Optional (The IE shall be sent, if applicable).		

If the *GPRS Event type* contains DP PDP context establishment, then the GPRS Event Specific Information IE contains the following information elements:

Information element name	Required	Description
Access Point Name	С	This IE identifies the Access Point Name the MS has requested to
		connect to.
End User Address	С	See clause 6.6.1.5.2.
Quality Of Service	М	This IE is described in the table below.
Location Information in SGSN	М	See clause 7.6.1.2.2.
Time and Time Zone	М	This IE contains the time that the gprsSSF met the detection point, and
		the time zone the gprsSSF resides in.
PDP Initiation Type	М	This IE indicates whether a PDP context was established as a result of
		a network-initiated request or as a result of a subscriber request.
Secondary PDP context	С	This IE indicates that the PDP context activation was requested for a
		secondary PDP context. See 3GPP TS 23.060 [11].
M Mandatory (The IE shall always be sent).		
C Conditional (The IE shall be sent, if available).		

If the *GPRS Event type* contains DP PDP context establishment acknowledgement, then the GPRS Event Specific Information IE contains the following information elements:

Information element name	Required	Description
Access Point Name	М	This IE identifies the Access Point Name to which the MS is
		connected.
Charging ID	М	This IE contains the Charging ID received from the GGSN for the PDP
		context.
End User Address	М	See clause 6.6.1.5.2.
Quality Of Service	М	This IE is described in the table below.
Location Information in SGSN	М	See clause 7.6.1.2.2.
Time and Time Zone	М	This IE contains the time that the gprsSSF met the detection point, and
		the time zone the gprsSSF resides in.
GGSN Address	М	This IE contains the GGSN address for control plane to which the MS
		is connected, see 3GPP TS 23.003 [37].
M Mandatory (The IE shall always be sent).		

Quality of Service contains the following information elements:

Information element name	Required	Description
Requested QoS	С	This IE identifies the QoS requested by the subscriber for the PDP Context. It shall be included if the EventReportGPRS is sent at PDP Context Establishment, at PDP Context Establishment Acknowledgement and at Change of Position Context.
Subscribed QoS	С	This IE identifies the subscribed QoS. It shall be included if the EventReportGPRS is sent at PDP Context Establishment, at PDP Context Establishment Acknowledgement and at Change of Position Context.
Negotiated QoS	С	This IE identifies the QoS which was negotiated between the user, the SGSN and the GGSN. It shall be included if the EventReportGPRS is sent at PDP Context Establishment Acknowledgement and at Change of Position Context.
C Conditional (The IE sha	ll be sent, if a	vailable).

6.6.1.5 Initial DP GPRS

6.6.1.5.1 Description

This IF is generated by the gprsSSF when a trigger is detected at a DP in the GPRS state models, to request instructions from the gsmSCF.

6.6.1.5.2 Information Elements

The following information elements are required:

Information element name	Required	Description
GPRS Reference Number	M	This IE consists of a number assigned by the gprsSSF. It is used for
		TCAP dialogue segmentation.
		Refer to 3GPP TS 29.078 [5] for the usage of this element.
ServiceKey	М	This IE indicates to the gsmSCF the requested CAMEL Service. It is
		used to address the required application/SLP within the gsmSCF.
GPRS Event Type	М	This IE indicates the armed GPRS DP event resulting in the Initial Data Event IF.
MSISDN	М	This IE contains the basic MSISDN of the MS.
IMSI	М	This IE identifies the mobile subscriber.
Time and Time zone	М	This IE contains the time that the gprsSSF was triggered, and the time zone the gprsSSF resides in.
GPRS MS Class	С	This IE contains the MS network and radio access capabilities.
End User Address	С	Described in a table below.
Quality of Service	С	This IE is described in the table below.
Access Point Name	С	This IE identifies the Access Point Name:
		- At DP Change Of Position Context contains the selected APN.
		- AT DP PDP Context Establishment contains the APN which the MS
		has requested.
		 AT DP PDP Context Establishment Acknowledgement contains the selected APN.
Charging ID	С	This IE contains the Charging ID received from the GGSN for the PDP context.
SGSN Capabilities	С	This IE specifies the capabilities of the SGSN node to support the
		CAMEL interwork, e.g. support of Advice of Charge.
Location Information in SGSN	М	This IE is described in the clause 7.6.1.2.2.
PDP Initiation Type	С	This IE indicates whether a PDP context was established as a result of
		a network-initiated request or as a result of a subscriber request.
GGSN Address	С	This IE contains the GGSN address for control plane to which the MS
		is connected, see 3GPP TS 23.003 [37].
Secondary PDP context	С	This IE indicates that the PDP context activation was requested for a
		secondary PDP context. See 3GPP TS 23.060 [11].
M Mandatory (The IE shal		
C Conditional (The IE sha	Il be sent, if a	vailable).

Quality of Service contains the following information elements:

Information element name	Required	Description
Requested QoS	С	This IE identifies the QoS requested by the subscriber for a new PDP
		Context. It shall be included if the InitialDPGPRS is sent at PDP
		Context Establishment, at PDP Context Establishment
		Acknowledgement and at Change of Position Context.
Subscribed QoS	С	This IE identifies the subscribed QoS. It shall be included if the
		InitialDPGPRS is sent at PDP Context Establishment, at PDP Context
		Establishment Acknowledgement and at Change of Position Context.
Negotiated QoS	С	This IE identifies the QoS which was negotiated between the user, the
		SGSN and the GGSN. It shall be included if the InitialDPGPRS is sent
		at PDP Context Establishment Acknowledgement and at Change of
		Position Context.
C Conditional (The IE shall be sent, if available).		

End User Address shall be populated as follows:

- At DP Change Of Position Context in an Inter-SGSN Routeing Area Update: InitialDPGPRS and EventReportGPRS contain the selected value.
- At DP PDP Context Establishment: InitialDPGPRS and EventReportGPRS contain the value which the MS has requested.

- At DP PDP Context Establishment Acknowledgement: InitialDPGPRS and EventReportGPRS contain the selected value. Note that the PDP Address is not always available at this DP.

For details see 3GPP TS 23.060 [11].

End User Address contains the following information elements:

Information element name	Required	Description	
PDP Type Organization	С	This IE identifies the PDP Type Organisation (e.g. IETF).	
PDP Type Number	С	This IE identifies the PDP type, e.g. IPv4 or IPv6.	
PDP Address	C This IE identifies the address of the subscriber for a new PDP Context		
C Conditional (The IE shall be sent, if available).			

6.6.2 gsmSCF to gprsSSF Information Flows

6.6.2.1 Activity Test GPRS

6.6.2.1.1 Description

This IF is used to check for the continued existence of a relationship between the gsmSCF and gprsSSF. If the relationship is still in existence, then the gprsSSF will respond. If no reply is received, then the gsmSCF will assume that the gprsSSF has failed in some way and will take the appropriate action.

6.6.2.1.2 Information Elements

The following information elements are required:

Information element name	Required	Description	
GPRS Reference Number	С	This IE consists of a number assigned by the gprsSSF and a number assigned by the gsmSCF. It is used for TCAP dialogue segmentation. Refer to 3GPP TS 29.078 [5] for the usage of this element.	
C Conditional.			

6.6.2.2 Apply Charging GPRS

6.6.2.2.1 Description

This IF is used for interacting from the gsmSCF with the gprsSSF charging mechanisms to control the charging of a GPRS session or a PDP Context.

6.6.2.2.2 Information Elements

The following information elements are required:

Information element name	Required	Description		
GPRS Reference Number	С	This IE consists of a number assigned by the gprsSSF and a number		
		assigned by the gsmSCF. It is used for TCAP dialogue segmentation.		
		Refer to 3GPP TS 29.078 [5] for the usage of this element.		
Charging Characteristics	M	This IE specifies the charging related information to be provided by the		
		gprsSSF and the conditions on which this information has to be		
		provided back to the gsmSCF. It is a choice between granted volume		
		and granted time for the data transfer.		
		Time charging may be applied to GPRS Session or PDP Contexts;		
		volume charging may be applied to PDP Contexts only.		
Tariff Switch Interval	0	This information element specifies the time duration until the next tariff		
		switch occurrence.		
PDP ID	С	This IE identifies the PDP Context to which the IF applies.		
		Scenario 1: If no PDP Id is present in the IF, then the Apply Charging		
		GPRS applies to the GPRS Session. If a PDP Id is		
		present in the IF, then the Apply Charging GPRS applies		
		to the indicated PDP Context.		
		Scenario 2: No PDP Id is used in the IF.		
M Mandatory (The IE shall	always be se	ent).		
O Optional (Service logic d	Optional (Service logic dependent).			
C Conditional (The IE shall	I (The IE shall be sent, if available).			

6.6.2.3 Apply Charging Report GPRS Ack

6.6.2.3.1 Description

This IF is the response to the Apply Charging Report GPRS.

6.6.2.3.2 Information Elements

This IF contains no information elements.

6.6.2.4 Cancel GPRS

6.6.2.4.1 Description

This IF is used by the gsmSCF to request the gprsSSF to cancel all EDPs and reports.

6.6.2.4.2 Information Elements

The following information elements are required:

Information element name	Required	Description	
GPRS Reference Number	С	This IE consists of a number assigned by the gprsSSF and a number assigned by the gsmSCF. It is used for TCAP dialogue segmentation. Refer to 3GPP TS 29.078 [5] for the usage of this element.	
PDP ID	С	This IE identifies the PDP Context to which the IF applies.	
		Scenario 1: If no PDP Id is present in the IF, then all pending reports of the GPRS Session and all pending reports of the PDP Contexts shall be cancelled and all armed events of the GPRS Session, all armed events of the PDP Contexts and all generically armed events shall be disarmed. If a PDP Id is present in the IF, then all pending reports of the indicated PDP Context shall be cancelled and all armed events of the indicated PDP Context shall be disarmed.	
		Scenario 2: No PDP Id is used in the IF.	
C Conditional.			

6.6.2.5 Connect GPRS

6.6.2.5.1 Description

This IF is used by the gsmSCF to request the gprsSSF to modify the APN used when establishing a PDP Context. This IF shall not be used for a secondary PDP context or for a network initiated PDP context.

6.6.2.5.2 Information Elements

The following information elements are required:

Information element name	Required	Description	
Access Point Name	М	This IE contains the Access Point Name (APN) to be used when establishing the PDP Context. The gsmSCF should provide an APN which is allowed by the served subscriber's subscription. The APN provided by the gsmSCF is used for selecting the primary PDP context as specified in 3GPP TS 23.060 [11]. The gsmSCF provided APN may consist of Network Identity (NI) only, or Network Identity and Operator Identity (OI). The APN provided by the gsmSCF replaces entirely the APN requested by the MS. If the gsmSCF does not provide OI in APN then the SGSN selects the OI independent of MS.	
PDP Id	С	 This IE identifies the PDP Context to which the IF applies. Scenario 1: There shall always be a PDP Id present in this IF. The PDP Id indicates the PDP Context to which the Connect GPRS applies. Scenario 2: No PDP Id is used in the IF. 	
M Mandatory (The IE shal C Conditional.	always be se	ent).	

6.6.2.6 Continue GPRS

6.6.2.6.1 Description

This information flow requests the gprsSSF to proceed with processing at the DP at which it previously suspended processing to await gsmSCF instructions. The gprsSSF completes DP processing, and continues processing (i.e. proceeds to the next point in the Attach/Detach State Model or PDP Context State Model) without substituting new data from the gsmSCF.

6.6.2.6.2 Information Elements

The following information element is required:

Information element name	Required	Description		
PDP ID	С	This IE identifies the PDP Context to which the IF applies.		
			If no PDP Id is present in the IF, then the Continue GPRS applies to the GPRS Session. If a PDP Id is present in the IF, then the Continue GPRS applies to the indicated PDP Context. No PDP Id is used in the IF.	
		Scenario 2:	IND PDP ID IS USED IN THE IF.	
C Conditional (The IE sha	all be sent, if available).			

6.6.2.7 Entity Released GPRS Ack

6.6.2.7.1 Description

This IF is the response to the Entity Released GPRS.

6.6.2.7.2 Information Elements

This IF contains no information elements.

6.6.2.8 Event Report GPRS Ack

6.6.2.8.1 Description

This IF is the response to the Event Report GPRS.

6.6.2.8.2 Information Elements

This IF contains no information elements.

6.6.2.9 Furnish Charging Information GPRS

6.6.2.9.1 Description

This IF is used to request the gprsSSF to include information in the CAMEL specific logical call record.

The logical call record is created when FCI-GPRS is received and a logical call record for that state model does not exist. For modelling purposes the logical call record is buffered in the gprsSSF. The gprsSSF completes logical call records as defined in the SDLs. Once the logical call record is completed, then its free format data is moved to the corresponding CDR and the logical call record is deleted.

In the SGSN there is a separate Logical call record for the attach/detach state model and for each PDP context.

The CSE can send multiple concatenated FCIs per Logical Call Record for completion. The total maximum of free format data is 160 octets per Logical Call Record. The 160 octets may be sent in one or more FCI operations. If there is non-completed free format data and new FCI operation(s) is/are received to overwrite the non-completed data, then the non-completed data is discarded and the gsmSCF can send another 160 octets per CDR.

6.6.2.9.2 Information Elements

The following information elements are required:

Information element name	Required	Description
GPRS Reference Number	С	This IE consists of a number assigned by the gprsSSF and a number
		assigned by the gsmSCF. It is used for TCAP dialogue
		segmentation.
FCI GPRS Billing Charging	М	This IE is described in the next table.
Characteristics		
M Mandatory (The IE shall a	lways be se	nt).
C Conditional.		

FCI GPRS Billing Charging Characteristics contains the following information:

Information element name	Required	Description
FCIBCCCAMEL Sequence 1	М	This IE is described in the next table.
M Mandatory (The IE shall a	always be se	nt).

FCIBCCCAMEL Sequence 1 contains the following information:

Inform	nation element name	Required	Description
Free Form	at Data	М	This IE is a free format data to be inserted in the CAMEL logical call
			record.
Append Fr	ree Format Data	0	 This IE indicates that the gprsSSF shall append the free format data to the Logical call record. In the SGSN there is a separate Logical call record for the attach/detach state model and for each PDP context. If this IE is present indicating "Append", the gprsSSF shall append the free format data received in this IF to the free format data already present in the Logical call record for that GPRS session or PDP Context. If this IE is absent or in value "Overwrite", then the gprsSSF shall overwrite all free format data already present in the Logical call record for that GPRS session or PDP Context. If this IE is absent or in value "Overwrite", then the gprsSSF shall overwrite all free format data already present in the Logical call record for that GPRS session or PDP Context, by the free format data received in this IF. If no Logical call record exists yet for that GPRS session or PDP Context, then the gprsSSF shall ignore this IE.
PDP Id		С	This IE identifies the PDP Context to which the IF applies.
			 Scenario 1: If no PDP Id is present in the IF, then the Furnish Charging Information GPRS applies to the GPRS Session. If a PDP Id is present in the IF, then the Furnish Charging Information GPRS applies to the indicated PDP Context. Scenario 2: No PDP Id is used in the IF.
М	Mandatory (The IE shall	l always he se	
	Optimal (Service logic de		zing.
	Conditional (The IE shall	. ,	vailable)

6.6.2.10 Release GPRS

6.6.2.10.1 Description

This IF is used by the gsmSCF to tear down an existing GPRS session or PDP Context at any phase.

6.6.2.10.2 Information Elements

The following information elements are required:

Information element name	Required	Description
GPRS Reference Number	С	This IE consists of a number assigned by the gprsSSF and a number assigned by the gsmSCF. It is used for TCAP dialogue segmentation.
GPRS Cause	М	This IE contains the Cause value indicating the reason for releasing the GPRS session or PDP context.
PDP ID	С	This IE identifies the PDP Context to which the IF applies. Scenario 1: If no PDP Id is present in the IF, then the Release GPRS applies to the GPRS Session, in which case the GPRS Session and all PDP Contexts shall be released. If a PDP Id is present in the IF, then the Release GPRS applies to the indicated PDP Context, in which case the indicated PDP Context shall be released.
Mandatory (The IE shall al		Scenario 2: No PDP Id is used in the IF.
M Mandatory (The IE shall al C Conditional (The IE shall b		
	e sent, il ave	

6.6.2.11 Request Report GPRS Event

6.6.2.11.1 Description

This IF is used to request the gprsSSF to monitor for an event and send a notification back to the gsmSCF when the event is detected (see Event Report GPRS IF).

6.6.2.11.2 Information Elements

The following information elements are required:

Information element name	Required	Description
GPRS Reference Number	С	This IE consists of a number assigned by the gprsSSF and a number assigned by the gsmSCF. It is used for TCAP dialogue
		segmentation.
GPRS Event	М	This IE specifies the event or events of which a report is requested.
PDP ID	С	This IE identifies the PDP Context to which the IF applies.
		 Scenario 1: If this IF is used to arm an event related to the GPRS Session, then this IF shall not include a PDP Id. If this IF is used to arm an event related to a specific PDP Context, then this IF shall include the PDP Id for that PDP Context. If this IF is used to generically arm a PDP Context related event, then this IF shall not include a PDP Id.
		Scenario 2: No PDP Id is used in the IF.
M Mandatory (The IE shall al		
C Conditional (The IE shall b	e sent, if ava	ailable).

Data Event contains the following information:

Information element name	Required	Description
GPRS Event type	М	This IE specifies the type of event of which a report is requested.
Monitor Mode	М	This IE indicates how the event shall be reported.
M Mandatory (The IE shall always be sent).		

6.6.2.12 Reset Timer GPRS

6.6.2.12.1 Description

This IF is used to refresh the gprsSSF timer.

6.6.2.12.2 Information Elements

The following information elements are required:

Information element name	Required	Description
GPRS Reference Number	С	This IE consists of a number assigned by the gprsSSF and a number assigned by the gsmSCF. It is used for TCAP dialogue segmentation.
Timer ID	М	This IE specifies the default value for the Tssf timer.
Timer Value	М	This IE specifies the value to which the timer Tssf shall be set.
	Mandatory (The IE shall always be sent). Conditional (The IE shall be sent, if available).	

6.6.2.13 Send Charging Information GPRS

6.6.2.13.1 Description

This IF is used to send e-parameters from the gsmSCF to the gprsSSF. If charge advice information is received from the gsmSCF, it shall replace the charge advice information which would be generated by the SGSN and inhibit any further generation of CAI by the SGSN. Further processing of the charge advice information by the SGSN shall be in accordance with the GSM Advice of Charge Supplementary Service.

If the SGSN supports Advice of Charge, then the gsmSCF may use this IF to send e-parameters to the gprsSSF. However, if the subscriber is not provisioned with the GSM Advice of Charge supplementary service, then no e-parameters shall be sent to the MS and no error due to this fact shall be sent back to the gsmSCF.

If the SGSN does not support Advice of Charge, then the gsmSCF shall not send e-parameters to the gprsSSF.

The SGSN's support of Advice of Charge is indicated in the Initial DP GPRS IF.

NOTE: If charge advice information is received from the gsmSCF after charge information has been generated by the SGSN and sent to the MS, the behaviour of the service may be unpredictable or incorrect; the service designer should therefore ensure that the first set of charge advice information is sent to the gprsSSF before charge information is sent to the to the MS.

6.6.2.13.2 Information Elements

The following information elements are required:

Information element name	Required	Description	
GPRS Reference Number	С	This IE consists of a number assigned by the gprsSSF and a number assigned by the gsmSCF. It is used for TCAP dialogue segmentation.	
SCI GPRS Billing	М	This IE defines the Advice Of Charge related information to be	
ChargingCharacteristics		provided to the Mobile Station, if supported by the SGSN.	
M Mandatory (The IE shall al	Mandatory (The IE shall always be sent).		
C Conditional.	-	·	

GPRS SCI Billing Charging Characteristics contains the following information:

Information element name	Required	Description
AOC GPRS	М	This IE is sent after an Activate PDP Context Accept or Attach Accept has been received from the SGSN. This IE defines the Advice Of Charge related information to be provided to the Mobile Station, if supported by the SGSN.
PDP Id	С	 This IE identifies the PDP Context to which the IF applies. Scenario 1: If no PDP Id is present in the IF, then the Send Charging Information GPRS applies to the GPRS Session. If a PDP Id is present in the IF, then the Send Charging Information GPRS applies to the indicated PDP Context. Scenario 2: No PDP Id is used in the IF.
M Mandatory (The IE shall a	lways be sen	t).
C Conditional (The IE shall b		

AOC GPRS contains the following information:

Information element name	Required	Description
AOC Initial	М	This IE contains CAI elements as defined in 3GPP TS 22.024 [31].
AOC Subsequent	0	See definition in the next table.
M Mandatory (The IE shall always be sent).		
O Optional (Service logic dep	Optional (Service logic dependent).	

AOC Subsequent contains the following information:

Information element name	Required	Description
CAI Elements	М	This IE contains CAI elements as defined in 3GPP TS 22.024 [31].
Tariff Switch Interval	0	This IE indicates the tariff switch time until the next tariff switch applies.
M Mandatory (The IE shall always be sent). O Optional (Service logic dependent).		

6.6.3 HLR to SGSN Information Flows

6.6.3.1 Delete Subscriber Data

6.6.3.1.1 Description

This IF is specified in 3GPP TS 29.002 [4] and is used by the HLR to delete subscriber data in the SGSN.

6.6.3.1.2 Information Elements

The Delete Subscriber Data contains the following CAMEL specific IE:

Information element name	Required	Description
CAMEL Subscription Info Withdraw	С	This IE identifies that all CSIs shall be deleted from the subscriber data in SGSN.
Specific CSI Withdraw	С	This IE is used to indicate that only GPRS-CSI shall be deleted from the SGSN. This IE should not be sent when CAMEL Subscription Info Withdraw is present.
C Conditional (The IE shall be sent when deletion is requested).		

6.6.3.2 Insert Subscriber Data

6.6.3.2.1 Description

This IF is specified in 3GPP TS 29.002 [4] and used by the HLR to insert subscriber data in the SGSN.

6.6.3.2.2 Information Elements

Insert Subscriber Data contains the following CAMEL specific IE:

Information element name	Required	Description
GPRS-CSI	С	This IE identifies the subscriber as having CAMEL GPRS services.
C Conditional (The IE shall be sent, if required).		

GPRS-CSI contains the following information:

Information element name	Required	Description
GsmSCF Address	М	See clause 6.3.1.1.
Service Key	М	See clause 6.3.1.2.
Default Session Handling	М	See clause 6.3.1.3.
TDP List	М	See clause 6.3.1.4.
CAMEL Capability Handling	М	See clause 6.3.1.5.
M Mandatory (The IE shall always be sent).		

6.6.4 SGSN to HLR Information Flows

6.6.4.1 Insert Subscriber Data ack

See clause 4.6.8.1.

6.6.4.2 Update GPRS Location

6.6.4.2.1 Description

This IF is used by the SGSN to indicate to the HLR a GPRS location update. This IF is specified in 3GPP TS 29.002 [4].

6.6.4.2.2 Information Elements

Update GPRS location contains the following CAMEL specific IE:

Information element name	Required	Description
Supported CAMEL Phases	С	This IE identifies which CAMEL phases are supported by the
		SGSN. The SGSN may indicate support of CAMEL phase 3 or
		higher.
Conditional (The IE shall always be sent when the SGSN supports CAMEL).		

7 Short Message Service

7.1 Architecture

7.1.1 Functional Entities used for CAMEL

This clause describes the functional architecture needed to support Mobile Originating Short Message Service (MO SMS) interworking for CAMEL. Figures 7.1 and 7.2 show the functional entities involved in MO SM's requiring CAMEL support. The architecture is applicable to the third phase of CAMEL.

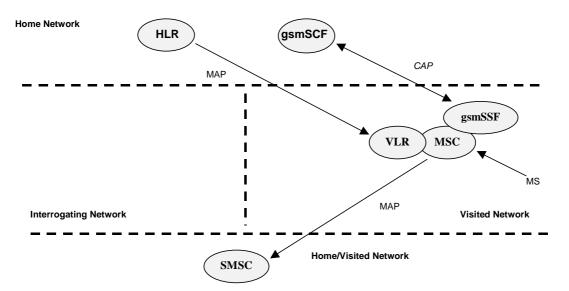


Figure 7.1: Functional architecture for support of CAMEL control of MSC switched MO SMS

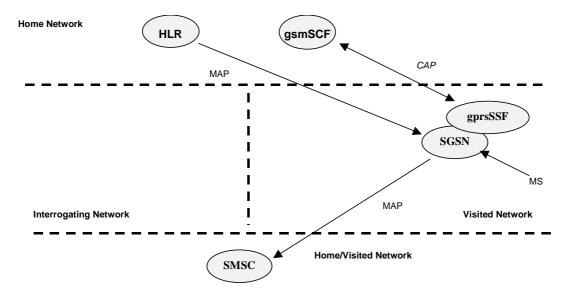


Figure 7.2: Functional architecture for support of CAMEL control of SGSN switched MO SMS

HLR: The HLR stores SMS-CSI. SMS-CSI contains subscription information for subscribers that require CAMEL support of MO SMS. SMS-CSI is transferred to the VLR or to the SGSN on Location Update and Restore Data or when SMS-CSI has changed.

VLR: The VLR receives the SMS-CSI for the subscriber from the HLR. SMS-CSI is used by the MSC to determine if a Service Logic shall be invoked for an MO SMS.

SGSN: The SGSN receives the SMS-CSI for the subscriber from the HLR. The SGSN uses the SMS-CSI to determine if a Service Logic shall be invoked for an MO SMS.

MSC: The MSC receives SMS-CSI from the VLR and uses this to determine if a Service Logic shall be invoked for an MO SMS.

gprsSSF: see clause 3.1.

gsmSSF: see clause 3.1.

gsmSCF: see clause 3.1.

SMSC: Short Message Service Centre.

7.1.2 Interfaces defined for CAMEL

7.1.2.1 HLR – VLR interface

This interface is used to send CAMEL related subscriber data (SMS-CSI) to a visited MSC/VLR or to remove CAMEL related subscriber data from a visited MSC/VLR.

7.1.2.2 HLR – SGSN interface

This interface is used to send CAMEL related subscriber data (SMS-CSI) to a visited SGSN or to remove CAMEL related subscriber data from a visited SGSN.

7.1.2.3 gsmSSF - gsmSCF interface

This interface is used by the gsmSCF to control the handling of MO SMS in the MSC. A relationship on this interface is opened as a result of the gsmSSF sending a request for instructions to the gsmSCF.

7.1.2.4 gprsSSF - gsmSCF interface

This interface is used by the gsmSCF to control the handling of MO SMS in the SGSN. A relationship on this interface is opened as a result of the gprsSSF sending a request for instructions to the gsmSCF.

7.1.2.5 MSC - gsmSSF interface

This is an internal interface. The interface is described in the specification to make it easier to understand the handling of DPs (arming/disarming of DPs, DP processing etc.).

7.1.2.6 SGSN - gprsSSF interface

This is an internal interface. The interface is described in the specification to make it easier to understand the handling of DPs (arming/disarming of DPs, DP processing etc.).

7.1.2.7 MSC - VLR interface

This is an internal interface. The interface is described in the specification to make it easier to understand the internal information flow within the MSC/VLR.

7.1.2.8 MSC - SMSC interface

This interface is used by the MSC to submit a SM to the SMSC.

7.1.2.9 SGSN - SMSC interface

This interface is used by the SGSN to submit a SM to the SMSC.

7.2 Detection Points (DPs)

See clause 4.2.

7.3 Description of CAMEL Subscriber Data

7.3.1 Short Message Service CAMEL Subscription Information (SMS-CSI)

This clause defines the contents of the Short Message Service CAMEL Subscription Information.

7.3.1.1 gsmSCF address

Address to be used to access the gsmSCF for a particular subscriber. The address shall be an E.164 number to be used for routeing.

7.3.1.2 Service Key

The Service Key identifies to the gsmSCF the service logic.

7.3.1.3 Default SMS Handling

The Default SMS Handling indicates whether the Short Message submission shall be released or continued as requested in the case of error in the dialogue between gsmSCF and gsmSSF or gprsSSF.

7.3.1.4 TDP List

The TDP List indicates on which detection point triggering shall take place. For SMS-CSI only DP SMS_Collected_Info is used.

7.3.1.5 CAMEL Capability Handling

CAMEL Capability Handling indicates the phase of CAMEL which is asked by the gsmSCF for the service.

7.3.1.6 CSI state

The CSI state indicates whether the SMS-CSI is active or not.

7.3.1.7 Notification flag

The notification flag indicates whether the change of the SMS-CSI shall trigger Notification on Change of Subscriber Data or not.

7.3.1.8 gsmSCF address list for CSI

The gsmSCF address list indicates a list of gsmSCF addresses to which Notification on Change of Subscriber Data is to be sent. This list is common to all CSI.

7.4 Description of SMS State Model

7.4.1 General Handling

See clause 4.4.1.

The State Model for MO SMS handling contains Points in Association (PIA's) instead of Points in Call (PIC's).

7.4.2 Mobile Originating SMS State Model

7.4.2.1 Description of MO SMS state model

The MO SMS state model is used to describe the actions in an MSC and in a SGSN during mobile originating SMS.

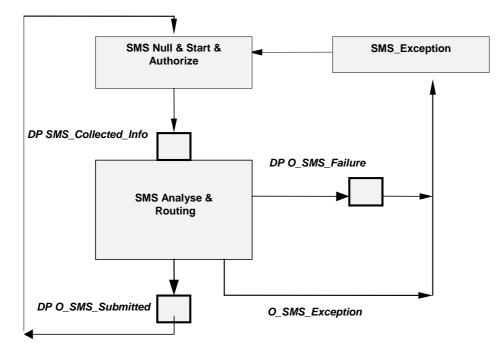


Figure 7.3: MO SMS State Model

Table 7.1: Descr	iption of MO SN	IS DPs in the	MSC and SGSN
------------------	-----------------	---------------	--------------

CAMEL Detection Point	DP Type	Description
DP SMS_Collected_Info	TDP-R	Indication that the SMS-CSI is analysed and a mobile originated short message is received.
DP O_SMS_Failure	EDP-N, EDP-R	Indication that the SM submission to the Short Message Service Centre failed
DP O_SMS_Submitted	EDP-N, EDP-R	Indication that the SM has been successfully submitted to the Short Message Service Centre.

7.4.2.1.1 Description of the MO SMS state model (PIAs)

This clause describes the state model for originating SMS transfer. For each PIA a description can be found of the entry events, actions and exit events.

7.4.2.1.1.1 SMS Null & Start & Authorize

Entry events:

- Previous MO SMS transfer to the SMSC completed (DP O_SMS_Submitted).
- Exception event is reported.

Actions:

- Interface is idled.
- Authentication.
- Ciphering.
- SMS subscription check.
- RP-MO-DATA message containing the User Data and the SMSC address is received from MS.
- The supplementary service "barring of all outgoing calls" is checked and invoked if necessary.
- The ODB category "barring of all outgoing calls" is checked and ODB is invoked if necessary.

Exit events:

- SMS-CSI is analysed.
- An exception condition is encountered.

7.4.2.1.1.2 SMS Analyse & Routing

Entry events:

- SMS - CSI is analysed. (DP SMS_Collected_Info).

Actions:

- Information being analysed and/or translated to determine routeing address of the SMSC.
- Outgoing barring services and ODB categories not already applied are checked and invoked if necessary.
- The short message is sent to the SMSC.

Exit events:

- Acknowledge from the SMSC is received. (DP O_SMS_submitted).

A positive acknowledgement is sent to the MS.

- An exception condition is encountered - this leads to the SMS_Exception PIA.

A negative acknowledgement is sent to the MS.

- Attempt to select the route for the SMS fails (DP O_SMS_Failure).

A negative acknowledgement is sent to the MS.

- Negative acknowledgement from the SMSC is received (DP O_SMS_Failure).

A negative acknowledgement is sent to the MS.

7.4.2.1.1.3 SMS_Exception

Entry events:

- An exception condition is encountered. In addition to specific examples listed above, exception events include any type of failure, which means that the normal exit events for a PIA can not be met.

Actions:

- Default handling of the exception condition is applied. This includes general actions necessary to ensure that no resources remain inappropriately allocated such as:
 - If a relationship exists between the gsmSCF and gsmSSF or gprsSSF send an error information flow closing the relationship and indicating that any outstanding Short Message handling instructions will not run to completion.
 - The MSC/gsmSSF or SGSN/gprsSSF shall make use of vendor-specific procedures to ensure release of internal resources.

Exit events:

- Default handling of the exception condition by MSC/gsmSSF or SGSN/gprsSSF completed.

7.5 Procedures for CAMEL SMS

7.5.1 Overall SDL architecture

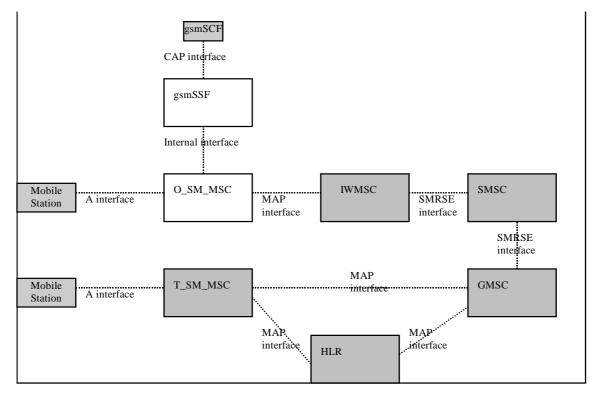
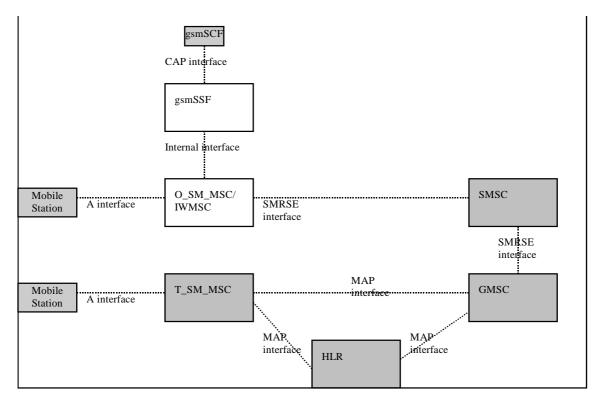
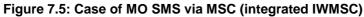


Figure 7.4: Case of MO SMS via MSC (separated IWMSC)





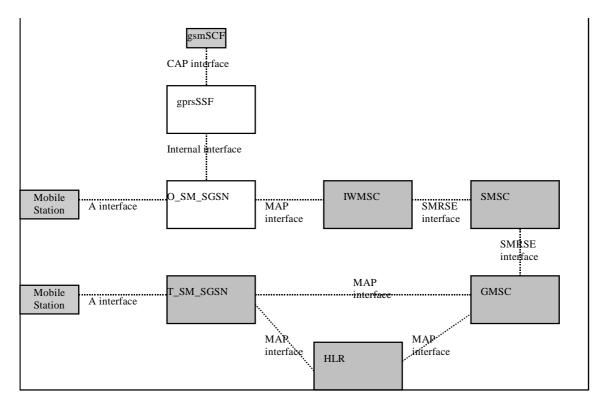


Figure 7.6: Case of MO SMS via GPRS SGSN

7.5.2 Handling of mobile originating SMS

7.5.2.1 Handling of mobile originating SMS in the originating MSC/SGSN

The functional behaviour of the originating VMSC/SGSN is specified in 3GPP TS 29.002 [4] and 3GPP TS 23.060 [11]. The procedures specific to CAMEL are specified in this clause:

- Procedure CAMEL_O_SMS_INIT.
- Procedure CAMEL_O_SMS_SUBMITTED.
- Procedure CAMEL_O_SMS_FAILURE.

A CAMEL Service may be invoked for the following Mobile Originated short message types:

- Short Message Submission (PDU type = SMS-SUBMIT).
- Short Message Command (PDU type = SMS-COMMAND).

Refer to 3GPP TS 23.040 [21] for a description of the various PDU types.

7.5.2.1.1 Actions of the VMSC/SGSN on receipt of Int_Error

The MSC/SGSN checks the default SMS Handling parameter in SMS-CSI.

If the default SMS handling is release SM, a A_RP_ERROR is sent to the MS. The MSC/SGSN then releases all resources and the procedure CAMEL_O_SMS_INIT ends.

If the default SMS handling is continue SMS submission, the MSC/SGSN continues processing without CAMEL support.

7.5.2.1.2 Actions of the MSC/SGSN on receipt of Int_Continue_SMS

The MSC/SGSN continues processing with modified SM parameters. The MSC/SGSN shall transparently modify the SMS parameters with the received information. Parameters which are not included in the Int_Continue_SMS message are unchanged.

7.5.2.1.3 Actions of the MSC/SGSN on receipt of Int_Connect_SMS

The MSC/SGSN continues processing with modified SM parameters. The MSC/SGSN shall transparently modify the SMS parameters with the received information. Barring is checked with the modified parameters. Parameters which are not included in the Int_Connect_SMS message are unchanged.

7.5.2.1.4 Actions of the MSC/SGSN on receipt of Int_Release_SMS

A A_RP_ERROR is sent to the MS and SMS is deleted. The SMS cause received in the Int_Release_SMS is used. The MSC/SGSN then releases all resources and the procedure CAMEL_O_SMS_INIT ends.

7.5.2.1.5 Allocation of SMS Reference Number

During the CAMEL handling of a Mobile Originated Short Message, the MSC or SGSN shall allocate an SMS Reference Number. This SMS Reference Number shall be placed in the SMS-MO Call Detail Record, together with the MSC Address or SGSN Number. This SMS Reference Number shall also be sent to the gsmSCF in the Initial DP SMS Information Flow, together with the MSC Address or SGSN Number. The combination of SMS Reference Number and MSC Address or SGSN Number forms a globally unique pair. This pair may be used for correlation of CDRs produced in the MSC or SGSN with CDRs produced in the gsmSCF.

An SMS Reference Number shall be generated and placed in the SMS-MO Call Detail Record, for every Short Message, including the case when a Short Message forms part of a set of concatenated Short Messages.

The SMS Reference Number in the MSC or SGSN is an optional feature.

7.5.2.2 Handling of A_MM_Release and A_LLC_Release

If the radio link with the subscriber is lost during the handling of a CAMEL procedure in the MSC/SGSN, then the MSC/SGSN sends signal A_MM_Release_ind or A_LLC_Release_ind to that procedure. This results in the termination of that CAMEL procedure (refer to 3GPP TS 29.002 [4] for details).

7.5.2.3 Handling of time-out from SMSC

If the MSC/SGSN does not receive a confirmation from the SMSC after submission of a Short Message, then the MSC/SGSN calls procedure CAMEL_O_SMS_FAILURE (refer to 3GPP TS 29.002 [4] for details).

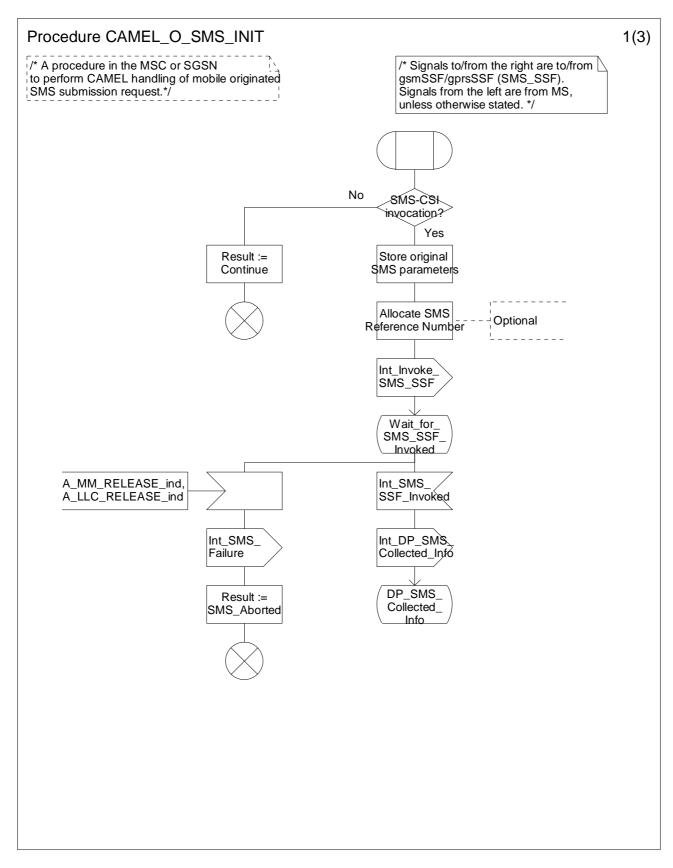


Figure 7.7a: Procedure CAMEL_O_SMS_INIT (sheet 1)

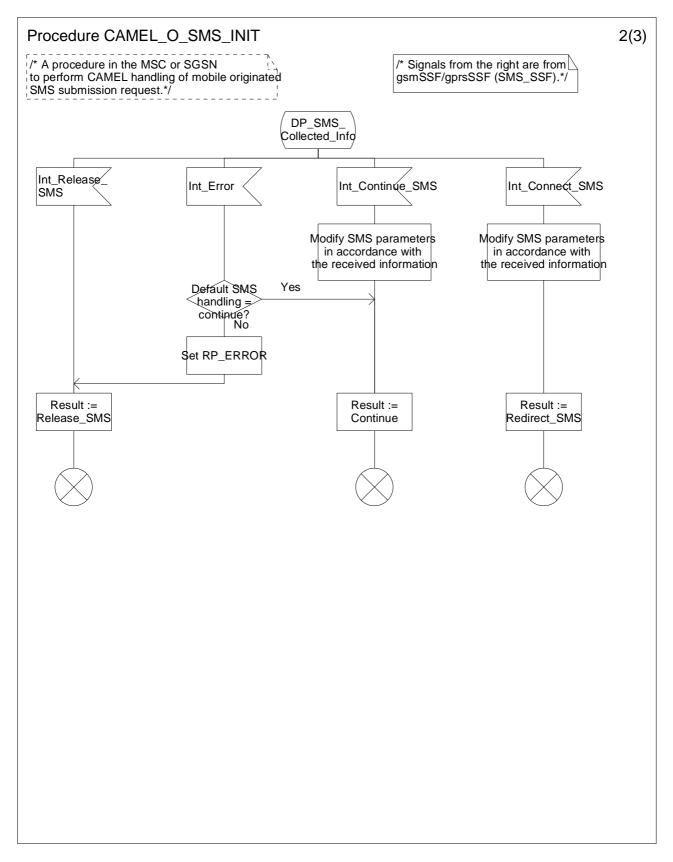


Figure 7.7b: Procedure CAMEL_O_SMS_INIT (sheet 2)




Figure 7.7c: Procedure CAMEL_O_SMS_INIT (sheet 3)

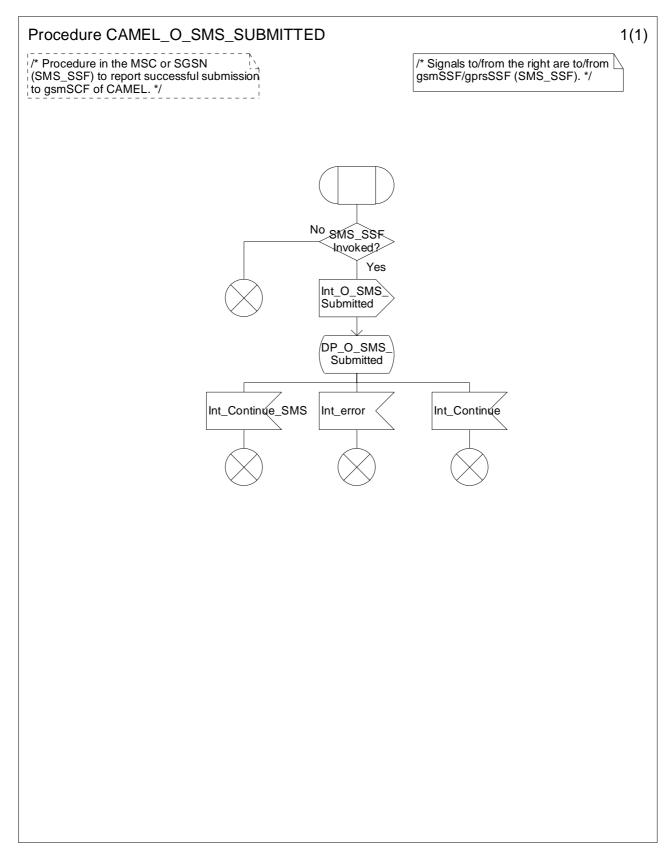


Figure 7.8: Procedure CAMEL_O_SMS_SUBMITTED (sheet 1)

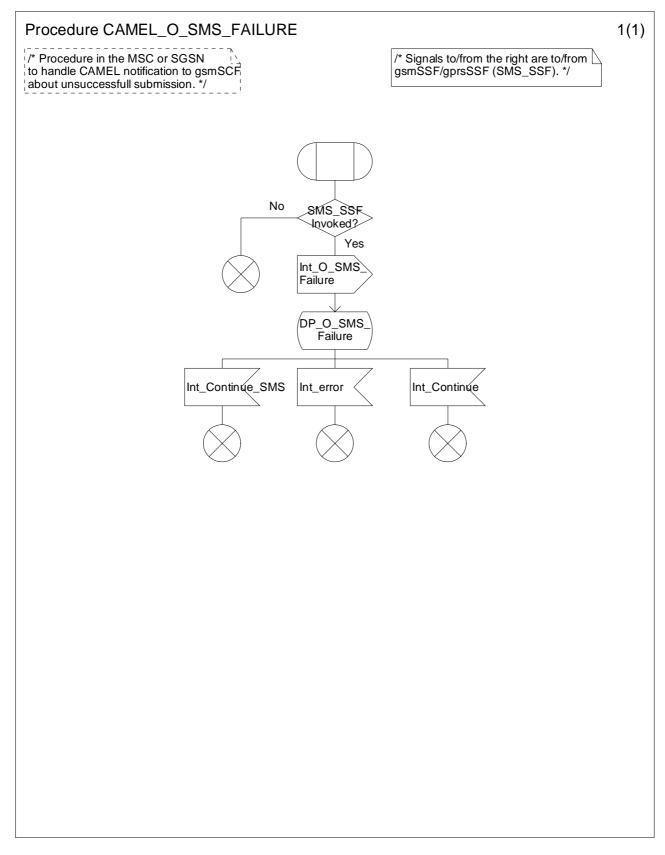


Figure 7.9: Procedure CAMEL_O_SMS_FAILURE (sheet 1)

7.5.3 Handling of mobile originating SMS in the gsmSSF/gprsSSF

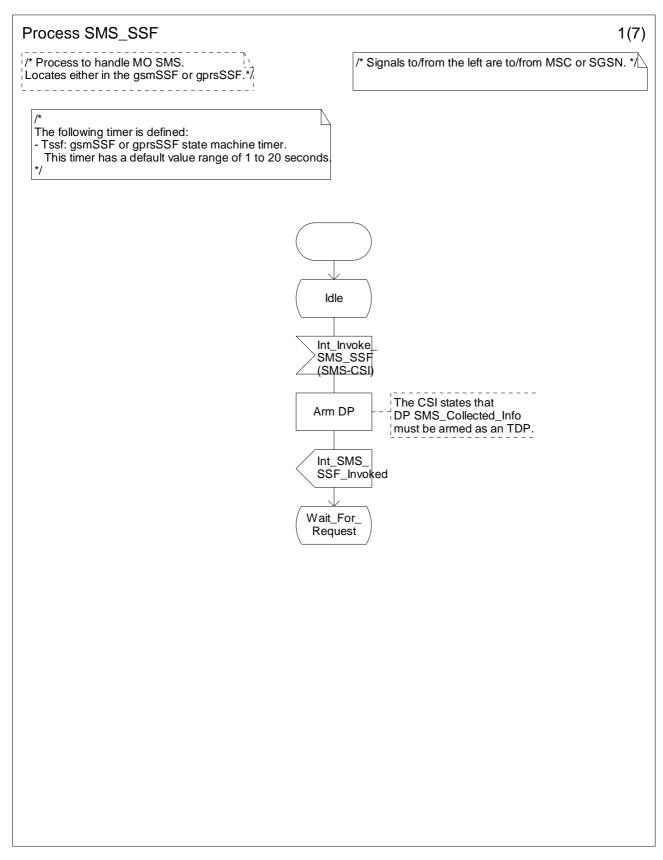


Figure 7.10a: Process SMS_SSF (sheet 1)

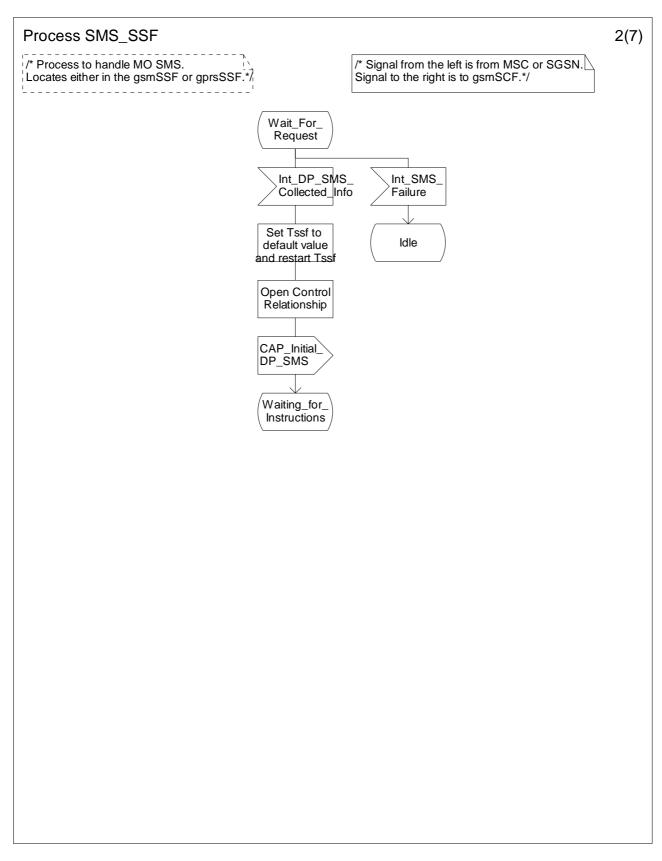


Figure 7.10b: Process SMS_SSF (sheet 2)

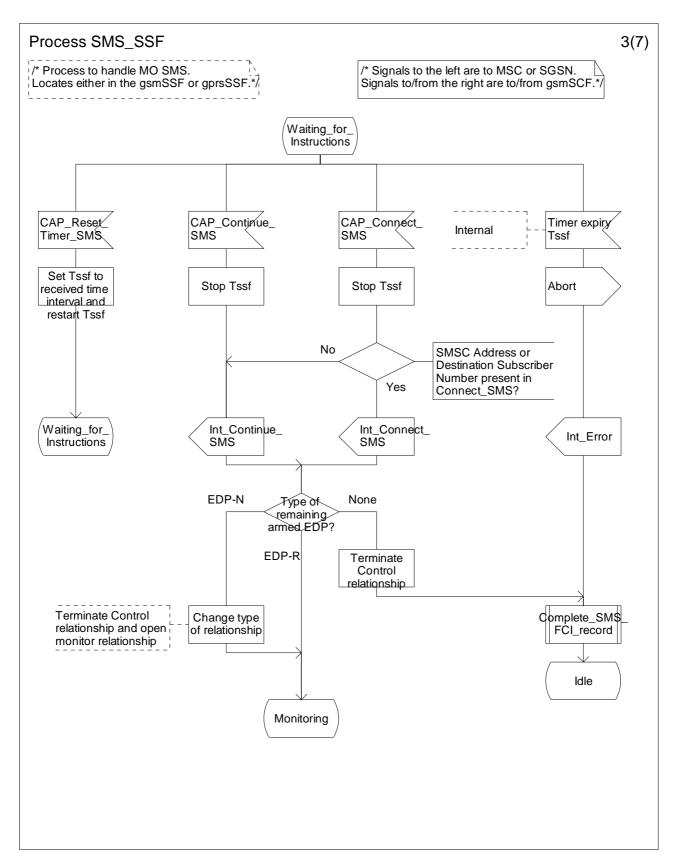


Figure 7.10c: Process SMS_SSF (sheet 3)

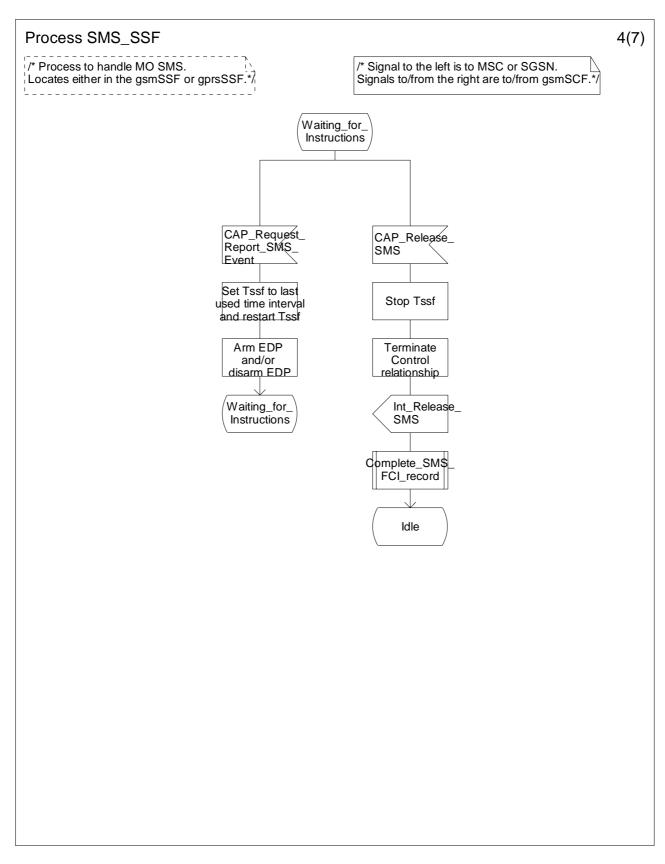


Figure 7.10d: Process SMS_SSF (sheet 4)

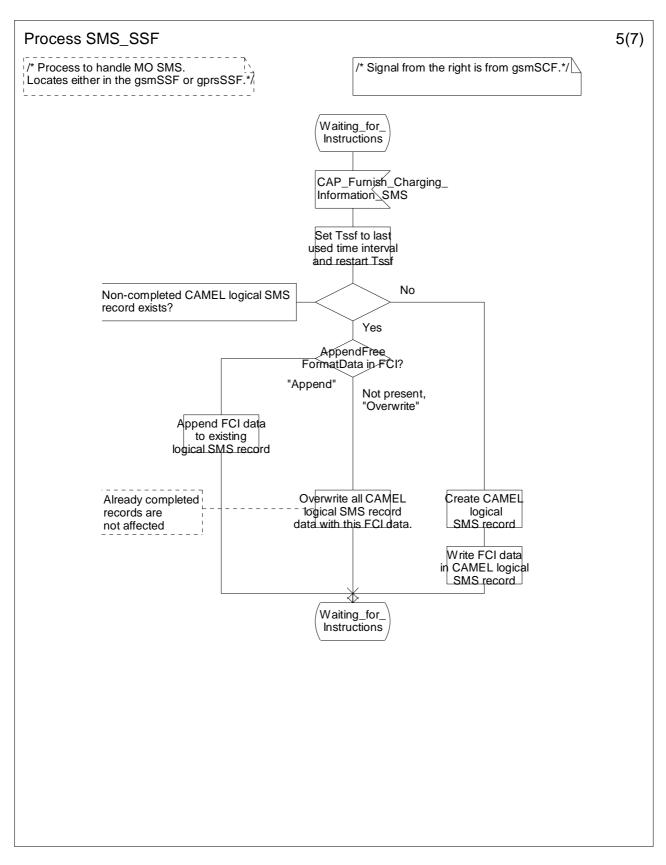


Figure 7.10e: Process SMS_SSF (sheet 5)




Figure 7.10f: Process SMS_SSF (sheet 6)

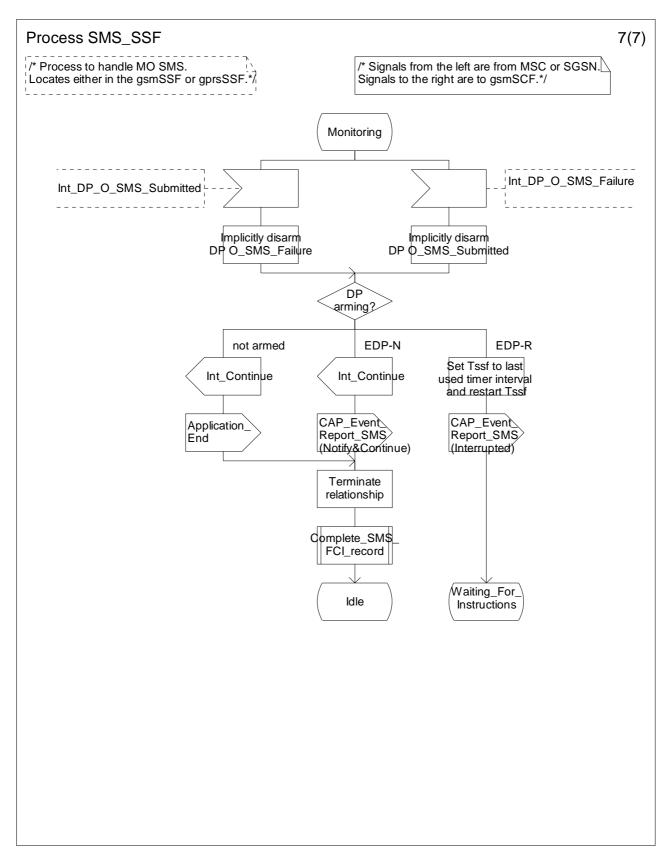


Figure 7.10g: Process SMS_SSF (sheet 7)

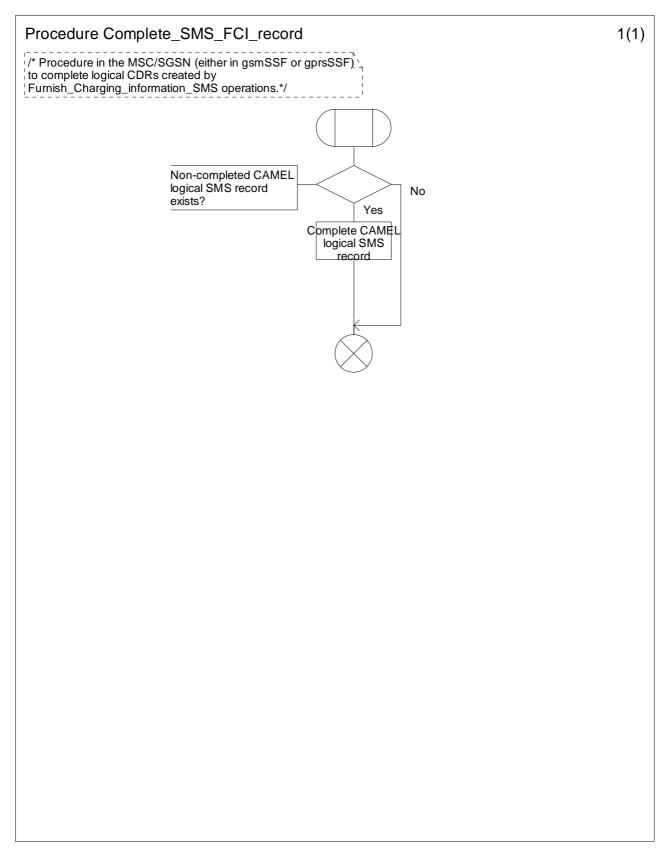


Figure 7.11: Procedure Complete_SMS_FCI_record (sheet 1)

7.6 Description of information flows

This clause contains the detailed description of the information flows used by CAMEL.

Each Information Element (IE) is marked as Mandatory (M), Conditional (C), Optional (O) or Not applicable (-). This categorization is a functional classification, i.e. stage 2 information, and not a stage 3 classification to be used for the ASN.1 syntax of the protocol.

Details of errors and exceptions to these rules are specified in 3GPP TS 29.002 [4] and 3GPP TS 29.078 [5].

7.6.1 gsmSSF/gprsSSF to gsmSCF information flows

7.6.1.1 Event Report SMS

7.6.1.1.1 Description

This IF is used to notify the gsmSCF of an event previously requested by the gsmSCF in a Request Report SMS Event IF.

7.6.1.1.2 Information Elements

The following information elements are required:

Information element name	Required	Description	
Event type	М	This IE specifies the type of event that is reported.	
Event Specific Information	С	This IE indicates the SMS related information specific to the event.	
Misc SMS Info M		This IE indicates the DP type.	
M Mandatory (The IE shall always be sent).			
C Conditional (The IE shall	Conditional (The IE shall be sent, if available).		

7.6.1.2 Initial DP SMS

7.6.1.2.1 Description

This IF is generated by the gsmSSF/gprsSSF when a trigger is detected at a DP in the state model, to request instructions from the gsmSCF.

7.6.1.2.2 Information Elements

The following information elements are required:

Information element name	Required	Description
Destination Subscriber Number	М	This IE contains a number to identify the Destination short message
		entity.
		The Destination Subscriber Number shall be retrieved from the
		SMS-SUBMIT TPDU or the SMS-COMMAND TPDU, which are specified
Colling Dorty Number	М	in 3GPP TS 23.040 [21]. This IE carries the MSISDN of the subscriber who sent the short
Calling Party Number	IVI	message.
Event Type	М	This IE indicates the armed event (i.e. SMS_Collected_Info) resulting in
L vent Type	101	the Initial DP SMS IF.
IMSI	М	This IE identifies the mobile subscriber.
Location Information in MSC	С	This IE is described in a table below.
Location Information in SGSN	С	This IE is described in a table below.
Service Key	М	This IE indicates to the gsmSCF the requested CAMEL Service. It is
		used to address the required application/SLP within the gsmSCF.
Time And Timezone	M	This IE contains the time that the gsmSSF/gprsSSF was triggered, and
		the time zone the gsmSSF/gprsSSF resides in.
TP Short Message Submission	М	This IE contains the 1 st octect of the SMS-SUBMIT TPDU or the SMS-
Specific Information		COMMAND TPDU, which are specified in 3GPP TS 23.040 [21].
		For the CMC CUDNIT TODIL, the 1 st estate contains the following
		For the SMS-SUBMIT TPDU, the 1 st octet contains the following information:
		- Message Type Indicator;
		- Reject Duplicates;
		- Validity Period Format;
		- Status Report Request;
		- User Data Header Indicator;
		- Reply Path.
		For the SMS-COMMAND TPDU, the 1 st octet contains the following
		information:
		 Message Type Indicator; User Data Header Indicator;
		- Status Report Request.
		Refer to 3GPP TS 23.040 [21] for an indication of which elements of this
		1 st octet are Mandatory and which elements are Conditional.
TP Protocol Identifier	M	This IE indicates the protocol used above SM-Transfer Layer.
		The TP Protocol Identifier shall be retrieved from the SMS-SUBMIT
		TPDU or the SMS-COMMAND TPDU, which are specified in 3GPP
		TS 23.040 [21].
TP Data Coding Scheme	С	This IE indicates the data coding scheme of the TP-User Data field, and
		may indicate a message class. The message class may indicate e.g. the
		originator of the Short Message. The TP Data Coding Scheme shall be retrieved from the SMS-SUBMIT
		TPDU, which is specified in 3GPP TS 23.040 [21].
TP Validity Period	С	This IE indicates the length of the validity period or the absolute time of
	Ŭ	the validity period termination. This IE is only used for the SMS-SUBMIT
		TPDU.
		The TP Validity Period shall be retrieved from the SMS-SUBMIT TPDU
		which is specified in 3GPP TS 23.040 [21].
SMSC Address	М	This IE defines the address of the SMSC to which the MO short
		message is intended to be submitted.
SMS Reference Number	C1	This IE carries the SMS Reference Number. This Reference Number is
		allocated by the MSC or SGSN that processes the Short Message. It
		may be used by the gsmSCF for inclusion in a gsmSCF SMS record.
		The allocation of an SMS Reference Number and the inclusion thereof in
MSC Address		the Initial DP SMS IF is optional.
MSC Address	C2	This IE carries the E.164 MSC Address. This IE shall be present if the SMS Reference Number is present in the Initial DP SMS IF and the
		LAWA REFERENCE NUMBERS DIESEN IN DE INITAL DE AMA LE ANN INC.
		Short Message processing takes place in an MSC. Otherwise shall be absent.

	Information element name	Required	Description
			This IE shall be present if the SMS Reference Number is present in the
			Initial DP SMS IF and the Short Message processing takes place in an
			SGSN. Otherwise shall be absent.
Μ	Mandatory (The IE shall always be sent).		
С	Conditional (The IE shall	be sent, if av	vailable).
C1	Conditional (Refer to the	Conditional (Refer to the description column for the conditions of presence).	
C2	Conditional (Refer to the	description c	olumn for the conditions of presence).

Location Information in MSC is based on the Location Information IE defined in 3GPP TS 23.018 [3]. The following differences apply:

Information element name	Required	Description	
Location number	С	See 3GPP TS 23.018 [3].	
VLR number	М	See 3GPP TS 23.018 [3].	
Age of location information	-	Not applicable	
Current Location Retrieved	-	Not applicable	
Selected LSA Identity	C1	This IE indicates the LSA identity associated with the current position of the MS. Shall be sent if the LSA ID in the subscriber data matches the LSA ID of the current cell. In the case of multiple matches the LSA ID with the highest priority shall be sent. See 3GPP TS 23.073 [23].	
	Mandatory (The IE shall always be sent).		
C Conditional (The IE shall	Conditional (The IE shall be sent, if available).		
C1 Conditional (The IE shall	Conditional (The IE shall be sent, if available and SoLSA is supported).		
- Not applicable.	Not applicable.		

Location Information in SGSN is based on the Location Information IE defined in 3GPP TS 23.018 [3]. The following differences apply:

Information element name	Required	Description	
Location number	-	Not applicable	
Service area ID	C1	See 3GPP TS 23.018 [3].	
Cell ID	C1	See 3GPP TS 23.018 [3].	
Location area ID	C1	See 3GPP TS 23.018 [3].	
Routeing area ID	С	See 3GPP TS 23.003 [37].	
Geographical information	С	See 3GPP TS 23.032 [34].	
Geodetic information	-	Not applicable	
VLR number	-	Not applicable	
Age of location information	-	Not applicable	
Current Location Retrieved -		Not applicable	
SGSN number	М	Global Title of the Serving GPRS Service Node. See 3GPP TS 23.060 [11].	
Selected LSA Identity	C2	This IE indicates the LSA identity associated with the current position of the MS. Shall be sent if the LSA ID in the subscriber data matches the LSA ID of the current cell. In the case of multiple matches the LSA ID with the highest priority shall be sent. See 3GPP TS 23.073 [23]	
M Mandatory (The IE sha			
C Conditional (The IE sha	Conditional (The IE shall be sent, if available).		
	Conditional (The IE shall be sent, if available. One and only one of the three conditional IEs shall be sent).		
	all be sent, if a	available and SoLSA is supported).	
 Not applicable. 			

7.6.2 gsmSCF to gsmSSF/gprsSSF information flows

7.6.2.1 Connect SMS

7.6.2.1.1 Description

This IF is used to request the gsmSSF/gprsSSF to perform the actions to route the SMS to a specific destination.

7.6.2.1.2 Information Elements

The following information elements are required:

Information element name	Required	Description
Calling Party Number	0	This IE indicates the subscriber who sent the SMS; possibly changed by the gsmSCF.
Destination Subscriber Number	0	This IE identifies the Destination short message entity; possibly changed by the gsmSCF. The Destination Subscriber Number shall be placed in the header information of the TPDU.
SMSCAddress	0	Indicates the SMSC address where the MO short message shall be submitted to; possibly changed by the gsmSCF.
O Optional (Service logic dependent).		

7.6.2.2 Continue SMS

7.6.2.2.1 Description

This information flow requests the gsmSSF/gprsSSF to proceed normally. The gsmSSF/gprsSSF completes DP processing, and continues SMS.

7.6.2.2.2 Information Elements

This IF contains no information elements.

7.6.2.3 Furnish Charging Information SMS

7.6.2.3.1 Description

This IF is used to request the gsmSSF/gprsSSF to include information in the CAMEL specific logical MO SMS record.

The logical call record is created when FCI-SMS is received and a logical call record for that short message does not exist. For modelling purposes the logical call record is buffered in the gsmSSF/gprsSSF. The gsmSSF/gprsSSF completes logical call records as defined in the SDLs. Once the logical call record is completed, then its free format data is moved to the corresponding CDR and the logical call record is deleted.

The CSE can send multiple concatenated FCIs per Short Message for completion. The total maximum of free format data is 160 octets per SM. The 160 octets may be sent in one or more FCI operations. If there is non-completed free format data and new FCI operation(s) is/are received to overwrite the non-completed data, then the non-completed data is discarded and the gsmSCF can send another 160 octets per SM.

7.6.2.3.2 Information Elements

The following information element is required:

Information element name	Required	Description
FCI Billing Charging Characteristics	М	This IE is described in the next table.
M Mandatory (The IE shall always be sent).		

FCI Billing Charging Characteristics contains the following information:

Information element name	Required	Description
FCIBCCCAMEL Sequence 1	М	This IE is described in the next table.
M Mandatory (The IE shall always be sent).		

FCIBCCCAMEL Sequence 1 contains the following information:

Information element name	Required	Description
Free Format Data	M	This IE is a free format data to be inserted in the CAMEL logical call record.
Append Free Format Data	0	 This IE indicates that the gsmSSF/gprsSSF shall append the free format data to the Logical MO SMS record. If this IE is present indicating "Append", the gsmSSF/gprsSSF shall append the free format data received in this IF to the free format data already present in the Logical MO SMS record. If this IE is absent or in value "Overwrite", then the gsmSSF shall overwrite all free format data already present in the Logical MO SMS record. If this IE is absent or in value "Overwrite", then the gsmSSF shall overwrite all free format data already present in the Logical MO SMS record, by the free format data received in this IF. If no Logical MO SMS record exists yet, then the gsmSSF/gprsSSF shall ignore this IE.
M Mandatory (The IE shall O Optional (Service logic of		nt).

7.6.2.4 Release SMS

7.6.2.4.1 Description

This IF is used to tear down by the gsmSCF an existing SMS transfer.

7.6.2.4.2 Information Elements

The following information element is required:

Inform	nation element name	Required	Description
Cause		М	SMS Cause. Indicates the SMS specific cause of the release. The
			cause is reported to the MS.
M Mandatory (The IE shall always be sent).			

7.6.2.5 Request Report SMS Event

7.6.2.5.1 Description

This IF is used to request the gsmSSF/gprsSSF to monitor for an event (i.e. O_SMS_Submitted or O_SMS_Failure), then send a notification back to the gsmSCF when the event is detected (see Event Report SMS IF).

7.6.2.5.2 Information Elements

The following information elements are required:

Information element name	Required	Description
SMS Event	М	This IE specifies the event or events of which a report is requested.
M Mandatory (The IE shall always be sent).		

SMS Event contains the following information:

Information element name	Required	Description
Event type	М	This IE specifies the type of event of which a report is requested.
Monitor Mode M This IE indicates how the event shall be reported.		This IE indicates how the event shall be reported.
M Mandatory (The IE shall always be sent).		

7.6.2.6 Reset Timer SMS

7.6.2.6.1 Description

This IF is used to refresh a gsmSSF/gprsSSF timer.

7.6.2.6.2 Information Elements

The following information elements are required:

Informat	tion element name	Required	Description
Timer Value		М	This IE specifies the value to which the indicated timer shall be set.
Timer ID		0	This IE indicates which timer shall be reset. It shall be set to "Tssf".
M M	Mandatory (The IE shall always be sent).		
0 0	Optional (Service logic dependent).		

7.6.3 HLR to VLR/SGSN information flows

7.6.3.1 Delete Subscriber Data

7.6.3.1.1 Description

This IF is specified in 3GPP TS 29.002 [4] and is used by the HLR to delete subscriber data in the VLR/SGSN.

7.6.3.1.2 Information Elements

The Delete Subscriber Data contains the following CAMEL specific IE:

Information element name	Required	Description
CAMEL Subscription Info Withdraw	С	This IE identifies that all CSIs shall be deleted from the subscriber
		data in VLR/SGSN.
Specific CSI Withdraw	C	This IE is used to indicate that only SMS-CSI shall be deleted from the VLR/SGSN. This IE should not be sent when CAMEL Subscription Info Withdraw is present.
C Conditional (The IE shall be sent when deletion is requested).		

7.6.3.2 Insert Subscriber Data

7.6.3.2.1 Description

This IF is specified in 3GPP TS 29.002 [4] and is used by the HLR to insert subscriber data in the VLR/SGSN.

7.6.3.2.2 Information Elements

The Insert Subscriber Data contains the following CAMEL specific IE:

Information element name	Required	Description
SMS-CSI	С	This IE identifies the subscriber having MO SMS CAMEL services.
C Conditional (The IE shall be sent, if required).		

SMS-CSI contains the following information:

Information element name	Required	Description
gsmSCF Address	М	See clause 7.3.1.1.
Service Key	М	See clause 7.3.1.2.
Default SMS Handling	М	See clause 7.3.1.3.
CAMEL Capability Handling	М	See clause 7.3.1.5.
SMS Triggers	М	See clause 7.3.1.4. It includes the following trigger: SMS_Collected_Info
M Mandatory (the IE shall always be sent).		

7.6.4 VLR/SGSN to HLR information flows

7.6.4.1 Insert Subscriber Data ack

See clause 4.6.8.1.

7.6.4.2 Update Location

See clause 4.6.8.3. This information flow is sent by the VLR.

7.6.4.3 Update GPRS Location

See clause 6.6.4.1. This information flow is sent by the SGSN.

7.6.5 VLR to MSC Information Flows

7.6.5.1 Send Info For MO SMS Ack

7.6.5.1.1 Description

This IF is specified in 3GPP TS 29.002 [4]. It is used to transport MO SMS related subscription data from the VLR to the MSC.

The Send Info For MO SMS Ack contains the following information:

Information element name	Required	Description
SMS-CSI	С	This IE contains the CAMEL Subscription Information for MO-SMS.
ODB Data	С	This IE contains ODB data. This information is used to apply ODB for a
		reconnected Short Message, if needed.
CB SS Data	С	This IE contains CB SS data. This information is used to apply CB for a
		reconnected Short Message, if needed.
C Conditional (shall be sent if available).		

8 SS Notifications

8.1 Architecture

8.1.1 Functional Entities used for CAMEL

This clause describes the functional architecture needed to support Supplementary Service (SS) Notifications. Figure 8.1 shows the functional entities involved in sending SS Notifications. The architecture is applicable to the third phase of CAMEL.

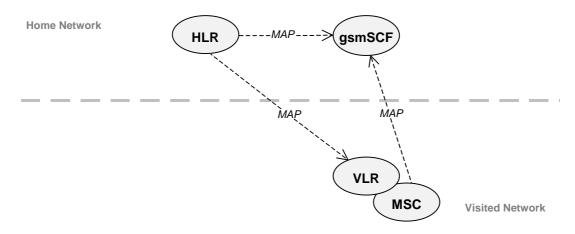


Figure 8.1: Functional architecture for support of SS Notifications

HLR: For subscribers requiring CAMEL support, the HLR stores the information relevant to the current subscription regarding SS-CSI. The SS-CSI is sent to the VLR at Location Update, on Data Restoration or if the SS-CSI is updated by administrative action. When processing an invocation of the CCBS supplementary service, the HLR shall send a notification of the invocation of the supplementary service to the gsmSCF if required by the SS-CSI.

MSC: When processing an invocation of any of the supplementary services ECT, CD and MPTY, the MSC may receive an SS-CSI from the VLR, indicating that a notification of the invocation of the supplementary service shall be sent to the gsmSCF.

VLR: The VLR stores the SS-CSI as a part of the subscriber data for subscribers roaming in the VLR area.

gsmSCF: The gsmSCF receives the SS Invocation Notification from the MSC or HLR.

8.1.2 Interfaces defined for SS Notifications

This clause describes the different interfaces applicable to SS Notifications. It specifies on a high level the functions specific to SS Notifications.

8.1.2.1 MSC - gsmSCF interface

This interface is used by the MSC to send supplementary service invocation notifications to the gsmSCF. The SS invocations that can be notified to the gsmSCF via this interface are Call Deflection (CD), Explicit Call Transfer (ECT) and Multi Party (MPTY).

8.1.2.2 HLR - gsmSCF interface

This interface is used by the HLR to send supplementary service invocation notifications to the gsmSCF. The SS invocation that can be notified to the gsmSCF via this interface is Call Completion to Busy Subscriber (CCBS).

8.1.2.3 VLR - MSC interface

This interface is used by the VLR to transfer SS-CSI to the MSC.

8.1.2.4 HLR-VLR interface

This interface is used by the HLR to send the SS-CSI to the VLR or to remove SS-CSI from the VLR.

8.2 Description of CAMEL Subscriber Data

8.2.1 Supplementary Service Invocation Notification CAMEL Subscription Information (SS-CSI)

This clause defines the contents of the Supplementary Service Invocation Notification CAMEL Subscription Information (SS-CSI).

8.2.1.1 Notification criteria

This data indicates for which supplementary services notifications shall be sent. The supplementary services which may be indicated are ECT, CD, CCBS and MPTY.

8.2.1.2 gsmSCF address

Address to be used to access the gsmSCF for a particular subscriber. The address shall be an E.164 number to be used for routeing.

8.2.1.3 CSI state

The CSI state indicates whether the SS-CSI is active or not.

8.2.1.4 Notification flag

The notification flag indicates whether the change of the SS-CSI shall trigger Notification on Change of Subscriber Data or not.

8.2.1.5 gsmSCF address list for CSI

The gsmSCF address list indicates a list of gsmSCF addresses to which Notification on Change of Subscriber Data is to be sent. This list is common to all CSI.

8.3 Procedures for CAMEL

8.3.1 Handling of Supplementary Service Invocation Notification

At the invocation of any of the services ECT, CD and MPTY the VLR checks whether the criteria for sending a notification are fulfilled, i.e. whether the subscriber is provisioned with the SS-CSI and the particular invoked supplementary service is marked in the SS-CSI. If this is the case a notification is sent to the gsmSCF given by the gsmSCF address contained in the SS-CSI. The processing of the particular SS invocation is not suspended. If the notification criteria are not fulfilled the processing of the particular supplementary service continues unchanged and no notification is sent.

The sending of the notification is independent of call related CAMEL processing, i.e. processing indicated by O/D/T/VT-CSI.

On invocation of ECT, the VLR shall include the SS-CSI in the Invoke ECT response message (see Process MAF027 in 3GPP TS 23.091 [29]) to the MSC if applicable for ECT.

On invocation of MPTY, the VLR shall include the SS-CSI in the Process MPTY message (see Process MPTY_MAF026 in 3GPP TS 23.084 [28]) to the MSC if applicable for MPTY.

On invocation of CD, the VLR shall include the SS-CSI in the Send Info For Incoming Call ack message to the MSC if applicable to CD (see 3GPP TS 23.072 [35]).

When a subscriber activates a CCBS request, the HLR checks whether the criteria for sending a notification are fulfilled, i.e. whether:

- the subscriber is provisioned with an active SS-CSI; and
- CCBS is marked in the SS-CSI.

If the criteria are fulfilled, a notification is immediately sent to the gsmSCF given by the gsmSCF address contained in the SS-CSI and the processing of the CCBS request continues. Whenever the state of the CCBS request changes (see 3GPP TS 23.093 [38]), an additional notification is immediately sent to the gsmSCF and the processing of the CCBS request continues.

If the criteria are not fulfilled, the processing of the CCBS request continues unchanged and no notifications are sent.

At the invocation of the CCBS supplementary service, the HLR checks whether the criteria for sending a notification are fulfilled, i.e. whether the subscriber is provisioned with the SS-CSI and the particular invoked supplementary service is marked in the SS-CSI. If this is the case, a notification is sent to the gsmSCF given by the gsmSCF address contained in the SS-CSI. The processing of the SS invocation is not suspended. If the notification criteria are not fulfilled the processing of the particular supplementary service continues unchanged and no notification are sent.

8.4 Description of information flows

This clause contains the detailed description of the information flows used by CAMEL.

Each Information Element (IE) is marked as Mandatory (M), Conditional (C), Optional (O) or Not applicable (-). This categorization is a functional classification, i.e. stage 2 information, and not a stage 3 classification to be used for the ASN.1 syntax of the protocol.

The following principles apply for the handling of the IEs by the receiving entity:

- The gsmSCF may silently discard any IE which it does not functionally support.

Details of errors and exceptions to these rules are specified in are specified in 3GPP TS 29.002 [4].

8.4.1 MSC to gsmSCF information flows

- 8.4.1.1 SS Invocation Notification
- 8.4.1.1.1 Description

This IF is generated by the MSC when it shall notify the gsmSCF of a supplementary service invocation.

8.4.1.1.2 Information Elements

The following information elements are required:

Information element name	Required	Description
Notification Event	M	This IE indicates the supplementary service invocation, resulting in the SS Invocation Notification IF. Only the following Supplementary Services are allowed: Explicit Call Transfer, Call Deflection, Multi Party.
Notification Event Specific Information	С	In the case of ECT, the sending entity shall include the called party for each call originated by the subscriber and relevant to the ECT invocation. Note: the subscriber may have originated zero, one or two calls relevant to the ECT service. In the case of CD, the deflected to number shall be included in this information element. In the case of MPTY, this IE shall be omitted.
IMSI	М	This IE identifies the mobile subscriber who has invoked the supplementary service to be notified.
MSISDN	М	This IE identifies the mobile subscriber who has invoked the supplementary service to be notified.
M Mandatory (The IE shall always be sent). C Conditional (The IE shall be sent if applicable).		

8.4.2 HLR to VLR information flows

8.4.2.1 Delete Subscriber Data

8.4.2.1.1 Description

This IF is used by the HLR to remove CAMEL subscription data from the VLR. This IF is specified in 3GPP TS 29.002 [4].

8.4.2.1.2 Information Elements

The Delete Subscriber Data contains the following CAMEL specific IE for SS Notifications:

Information element name	Required	Description
CAMEL Subscription Info	С	This IE identifies that all CSIs shall be deleted from the subscriber data
Withdraw		in the VLR.
Specific CSI Withdraw	С	This IE is used to indicate that only SS-CSI shall be deleted from the VLR.
		This IE should not be sent when CAMEL Subscription Info Withdraw is present.
C Conditional (The IE shall be sent when deletion is requested).		

8.4.2.2 Insert Subscriber Data

8.4.2.2.1 Description

This IF is used by an HLR to update a VLR with certain subscriber data. This IF is specified in 3GPP TS 29.002 [4].

8.4.2.2.2 Information Elements

The Insert Subscriber Data contains the following CAMEL specific IE for SS Notifications:

Information element name	Required	Description
SS-CSI	С	This IE identifies the subscriber as having supplementary service invocation notification services. It contains the Notification Criteria and gsmSCFAddress. This IE is described in clause 8.2.1. When SS-CSI is sent to the VLR, it shall not contain a marking for CCBS.
C Conditional (The IE shall be sent, if required).		

8.4.3 HLR to gsmSCF information flows

8.4.3.1 SS Invocation Notification

This IF is generated by the HLR when it shall notify the gsmSCF of a supplementary service invocation.

8.4.3.1.2 Information Elements

The following information elements are required:

Information element name	Required	Description
Notification Event	M	This IE indicates the supplementary service invocation, resulting in the SS Invocation Notification IF.
		Only the following Supplementary Services are allowed: Completion of Calls to Busy Subscriber
IMSI	М	This IE identifies the mobile subscriber who has invoked the supplementary service to be notified.
MSISDN	М	This IE identifies the mobile subscriber who has invoked the supplementary service to be notified.
B- Number	М	This IE indicates the destination address of the CCBS request.
CCBS Request State	M	 This IE identifies the current state of the CCBS request. It can be one of: Request; Recall; Active; Completed; Suspended; Frozen; Deleted.
M Mandatory (The IE shall always be sent).		

8.4.4 VLR to MSC information flows

8.4.4.1 Invoke SS result

8.4.4.1.1 Description

This IF is used by the VLR to send SS-CSI to the MSC. This IF is specified in 3GPP TS 29.002 [4].

8.4.4.1.2 Information Elements

The Invoke SS result contains the following CAMEL specific IE for SS Notifications:

Information element name	Required	Description
SS-CSI	С	This IE is included when it is available in the VLR and either ECT or
		MPTY has been successfully invoked and that supplementary service
		has been marked for notification.
C Conditional (The IE shall be sent when ECT or MPTY invocation shall be notified).		

8.4.4.2 Send Info For Incoming Call ack

8.4.4.2.1 Description

This IF is used by the VLR to send SS-CSI to the MSC. This IF is specified in 3GPP TS 23.018 [3].

8.4.4.2.2 Information Elements

The Send Info For Incoming Call ack contains the following CAMEL specific IE for SS Notifications:

Information element name	Required	Description
SS-CSI	С	This IE is included when it is available in the VLR and CD has been successfully invoked and that supplementary service has been marked for notification.
C Conditional (The IE shall be sent when CD invocation shall be notified).		

9 Mobility Management

9.1 Architecture

9.1.1 Functional Entities used for CAMEL

This clause describes the functional architecture required to support Mobility Management in CAMEL. Figure 9.1 shows the functional entities involved in CAMEL support of Mobility Management. The architecture is applicable to the third phase of CAMEL.

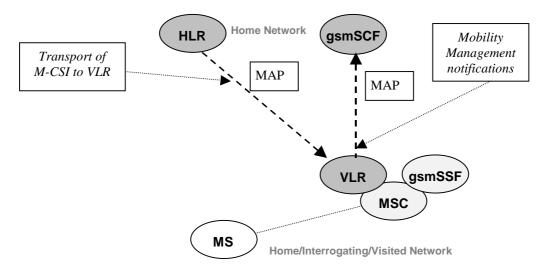


Figure 9.1: Functional architecture for support of CAMEL

gsmSCF: see clause 4.1.

HLR: The HLR contains Mobility management CAMEL Subscription Information (M-CSI) for those subscribers that require CAMEL control of Mobility Management events. M-CSI is sent to the VLR during the Location Update and Restore Data procedures or when M-CSI is modified in the HLR. The M-CSI is deleted in the VLR with the Delete Subscriber Data procedure.

MS: Mobile Station (GSM terminal).

MSC: see clause 4.1.

VLR: After having completed a Mobility Management event from a subscriber, the VLR may find it necessary to send a notification to the gsmSCF. The contents of M-CSI indicates which Mobility Management events shall be reported to the gsmSCF.

9.1.2 Interfaces defined for CAMEL

This clause describes the different interfaces applicable to CAMEL control of Mobility Management events. It specifies on a high level the functions specific to CAMEL.

9.1.2.2 VLR - gsmSCF interface

This interface is used by the VLR to send Mobility Management event notifications to the gsmSCF. When processing a mobility management event, the VLR may find it necessary to send a notification to the gsmSCF, depending on the presence of M-CSI for the subscriber and the contents of M-CSI.

9.2 Description of CAMEL Subscriber Data

9.2.1 Mobility Management CAMEL Subscription Information (M-CSI)

This clause specifies the contents of the Mobility Management CAMEL Subscription Information (M-CSI).

9.2.1.1 Mobility Management Triggers

This data indicates which Mobility Management events shall result in a notification to the gsmSCF. One or more events may be marked per subscriber.. These events are:

- Location update in the same VLR service area;
- Location update to another VLR service area;
- IMSI attach;
- MS initiated IMSI detach (explicit detach);
- Network initiated IMSI detach (implicit detach).

9.2.1.2 gsmSCF address

This is the address of the gsmSCF where the Mobility Management event notification shall be sent to. The gsmSCF address is in E.164 format.

9.2.1.3 Service Key

The Service Key is included in the notification message to the gsmSCF. It indicates to the gsmSCF which Service Logic shall be applied.

9.2.1.4 CSI state

The CSI state indicates whether the M-CSI is active or not.

9.2.1.5 Notification flag

The notification flag indicates whether the change of the M-CSI shall trigger Notification on Change of Subscriber Data or not.

9.2.1.6 gsmSCF address list for CSI

The gsmSCF address list indicates a list of gsmSCF addresses to which Notification on Change of Subscriber Data is to be sent. This list is common to all CSI.

9.3 Procedures for Mobility management

The different procedures for Mobility Management are shown in Figures 9.2a to 9.2e.

- Figure 9.2a: Location Update within a single VLR Service Area. (The VLR Service area may be in the HPLMN or in the VPLMN).
- Figure 9.2b: Location Update from one VLR Service Area to another VLR Service Area. (Both VLR Service Areas are in the HPLMN or in the same VPLMN).
- Figure 9.2c: Location Update from one PLMN to another PLMN:
 - update from HPLMN to VPLMN;
 - update from VPLMN to HPLMN;
 - update from one VPLMN to another VPLMN.
- Figure 9.2d IMSI Detach (in HPLMN or in VPLMN):
 - explicit detach (the MS has been switched off by the subscriber);
 - implicit detach (the network has not received a periodic paging update from the MS and assumes that the MS is switched off or unreachable).
- Figure 9.2e IMSI Attach (in HPLMN or in VPLMN):
 - attach (the MS has been switched on by the subscriber subscription data is still available in the VLR, no location update is needed).

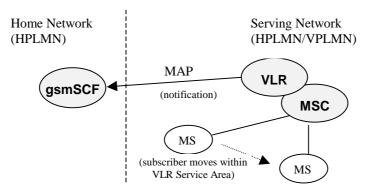
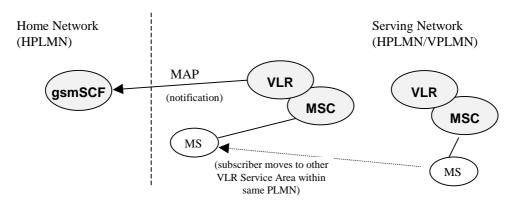


Figure 9.2a: Location Update within a single VLR Service Area





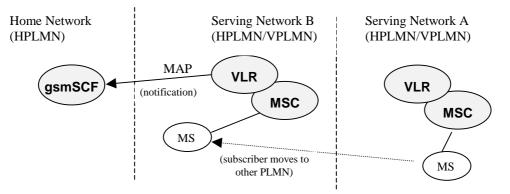
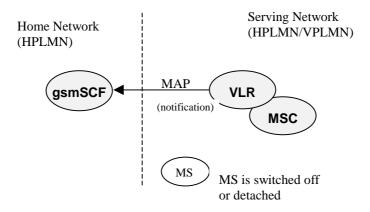


Figure 9.2c: Location Update from one PLMN to another PLMN





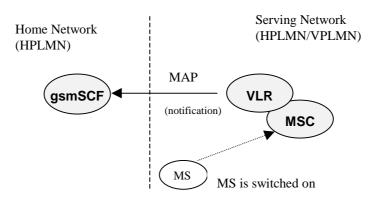


Figure 9.2e: IMSI Attach

When a Mobility Management Event has taken place and the processing has been completed, then the VLR may find it necessary to send a notification to the gsmSCF. The processing of the Mobility Management event in the VLR is not suspended by the sending of the notification nor is it in any way affected by the notification.

The sending of a Mobility Management notification to gsmSCF is independent of other CAMEL subscription data for a subscriber. E.g. a subscriber may have M-CSI without O-CSI or VT-CSI.

The sending of a Mobility Management event notification is subscription based.

Refer to clause 9.2.1 for a description of M-CSI and the different Mobility Management events that may lead to a notification to the gsmSCF.

9.3.1 Procedure descriptions

9.3.1.1 Procedure Set_Notification_Type

This procedure is called from process Update_Location_VLR in 3GPP TS 23.012 [32]. It checks the information element "Location Update Type", which the VLR receives from the MSC via MAP_UPDATE_LOCATION_AREA service. This element identifies the type of Location Update requested by the mobile station.

The possible values of this parameter are specified in 3GPP TS 24.008 [33].

The type of Location Update that was requested by the mobile station determines which Mobility Management notification message shall be sent to the gsmSCF.

The values "Periodic Updating" and "Reserved" shall not lead to a Mobility Management notification to the gsmSCF.

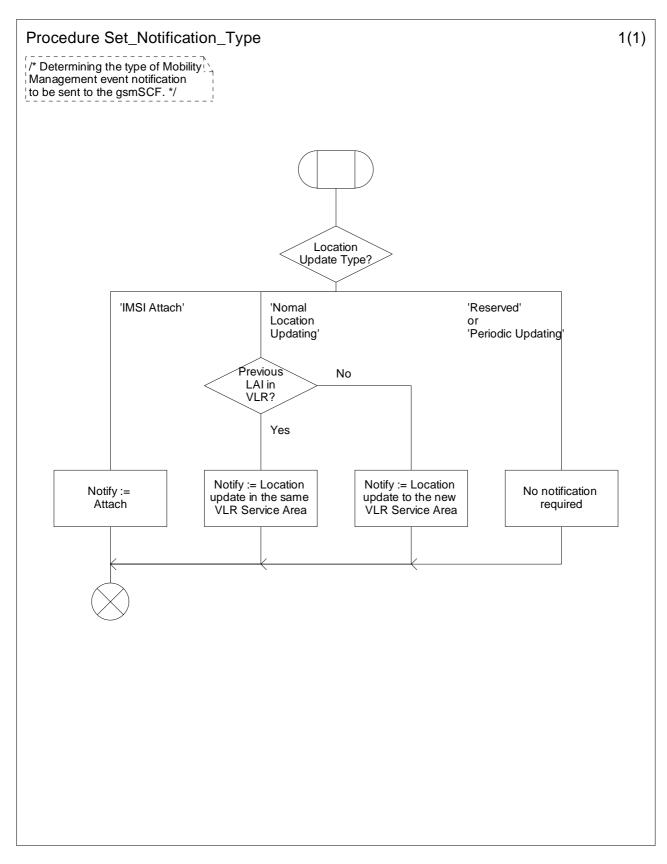


Figure 9.3: Procedure Set_Notification_Type (sheet 1)

9.3.1.2 Procedure Notify_gsmSCF

This procedure is called from the process "Update_Location_Area_VLR" and process "Detach_IMSI_VLR" in 3GPP TS 23.012 [32]. It is also called from the process "Update_Location_VLR" in 3GPP TS 29.002 [4].

The calling process passes on the variable "Notify" to the procedure "Notify_gsmSCF". This variable indicates which Mobility Management notification may be necessary to be sent to the gsmSCF. If this variable has a value NULL, then no notification shall be sent to the gsmSCF.

If a notification may be necessary to be sent to the gsmSCF, then the procedure checks the presence of M-CSI.

- If M-CSI is present and the Mobility Management event indicated in the variable "Notify" is marked in M-CSI, then a notification shall be sent to the gsmSCF.
- If M-CSI is not present or the Mobility Management event indicated in the variable "Notify" is not marked in M-CSI, then no notification shall be sent to the gsmSCF.

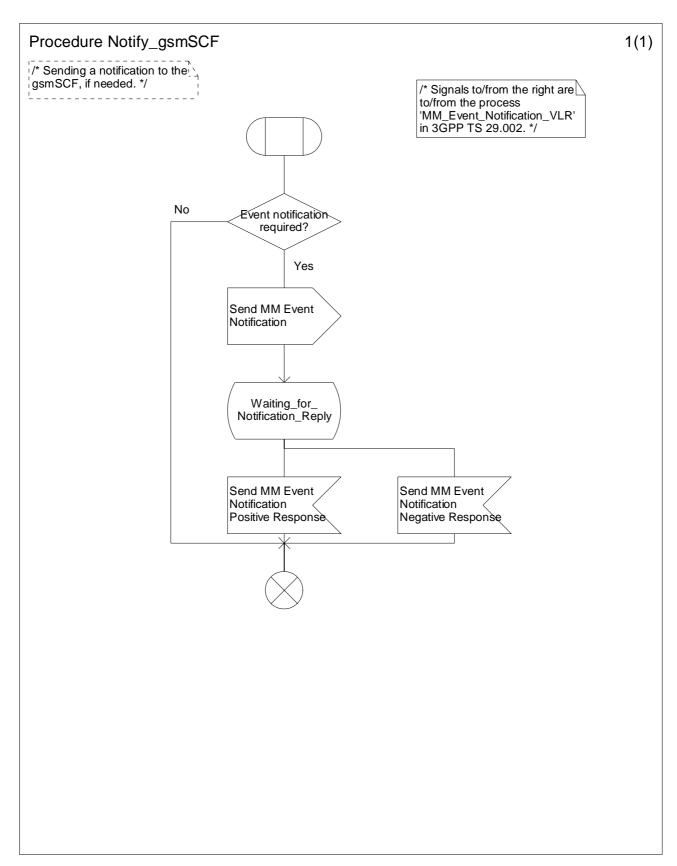


Figure 9.4: Procedure Notify_gsmSCF (sheet 1)

9.4 Description of information flows

This clause contains the detailed description of the information flows used by CAMEL for Mobility Management control.

Each Information Element (IE) is marked as Mandatory (M), Conditional (C), Optional (O) or Not applicable (-). This categorization is a functional classification, i.e. stage 2 information, and not a stage 3 classification to be used for the ASN.1 syntax of the protocol.

The following principles apply for the handling of the IEs by the receiving entity:

- The gsmSCF may silently discard any IE which it does not functionally support.
- The VLR shall functionally support all IE's which can be sent to it.

9.4.1 VLR to gsmSCF information flows

9.4.1.1 Mobility Management event Notification

9.4.1.1.1 Description

This IF is generated by the VLR when it shall notify the gsmSCF of a Mobility Management event.

9.4.1.1.2 Information Elements

The following information elements are required:

Information element name	Required	Description
Event Met	М	This IE indicates the type of Mobility Management that lead to the
		notification. The value of this IE shall be one of the following.
		 Location update in the same VLR service area;
		 Location update to another VLR service area;
		- IMSI attach;
		 MS initiated IMSI detach (explicit detach);
		 Network initiated IMSI detach (implicit detach).
Service Key	М	This IE indicates the Service Logic that the gsmSCF shall apply.
IMSI	М	This IE identifies the mobile subscriber to whom the Mobility Event
		applies.
Basic MSISDN	М	This IE identifies the mobile subscriber to whom the Mobility Event
		applies.
Location Information	С	This IE indicates the current location of the MS.
		This IE is described in the next table.
Supported CAMEL Phases	М	This IE indicates the CAMEL Phases that are supported by the
		MSC/VLR in which the MS is registered after the mobility management
		event.
M Mandatory (The IE shall	always be se	ent).
C Conditional (The IE shall be sent, if available).		

Information element name	Required	Description
Service area ID	C1	See 3GPP TS 23.018 [3].
Cell ID	C1	See 3GPP TS 23.018 [3].
Current Location Retrieved	-	Not applicable
Location area ID	C1	See 3GPP TS 23.003 [37].
Selected LSA Identity	С	This IE indicates the LSA identity associated with the current position of the MS. Shall be sent if the LSA ID in the subscriber data matches the LSA ID of the current cell. In the case of multiple matches the LSA ID with the highest priority shall be sent. See 3GPP TS 23.073 [23].
 C Conditional (The IE shall be sent, if available and SoLSA is supported). C1 Conditional (The IE shall be sent, if available. One and only one of the three conditional IEs shall be sent). - Not applicable. 		

Location Information is defined in 3GPP TS 23.018 [3]. The following differences apply:

9.4.2 HLR to VLR information flows

9.4.2.1 Delete Subscriber Data

9.4.2.1.1 Description

This IF is used by an HLR to remove certain subscriber data from a VLR if the subscription of one or more supplementary services or basic services is withdrawn. Note that this IF is not used in the case of erasure or deactivation of supplementary services. This IF is specified in 3GPP TS 29.002 [4].

9.4.2.1.2 Information Elements

The Delete Subscriber Data contains the following CAMEL specific IE for Mobility Management:

Information element name	Required	Description
CAMEL Subscription Info	С	This IE identifies that all CSIs shall be deleted from the subscriber data
Withdraw		in VLR.
Specific CSI Withdraw	С	This IE is used to indicate that only M-CSI shall be deleted from the VLR.
		This IE should not be sent when CAMEL Subscription Info Withdraw is
		present.
C Conditional (The IE shall be sent when deletion is requested).		

9.4.2.2 Insert Subscriber Data

9.4.2.2.1 Description

This IF is used by an HLR to update a VLR with certain subscriber data. This IF is specified in 3GPP TS 29.002 [4].

9.4.2.2.2 Information Elements

Insert Subscriber Data contains the following CAMEL specific IE for Mobility Management:

Information element name	Required	Description
M-CSI	С	This IE identifies the subscriber as having mobility management
		notification services. It contains the events that shall be reported, the
		gsmSCF Address and the Service Key.
C Conditional (The IE shall be sent, if required).		

M-CSI contains the following information:

Information element name	Required	Description
GsmSCF Address	М	This IE is described in clause 9.2.1.
Service Key	М	This IE is described in clause 9.2.1.
Mobility Management Triggers	Μ	 This IE indicates which Mobility Management events shall be reported to the gsmSCF. It shall contain one or more of the following elements: Location update in the same VLR service area; Location update to another VLR service area; IMSI attach; MS initiated IMSI detach (explicit detach); Network initiated IMSI detach (implicit detach).
M Mandatory (The IE shall	always be se	ent).

10 Control and interrogation of subscription data

Support of the procedures described in this clause in CAMEL Phase 3 is a network operator option.

10.1 Architecture

10.1.1 Functional Entities used for CAMEL

This clause describes the functional architecture required to support control and interrogation of subscription data. Figure 10.1 shows the functional entities involved in CAMEL support of control and interrogation of subscription data.



Figure 10.1: Functional architecture for support of control and interrogation of subscription data

gsmSCF: see clause 3.1.

HLR: The HLR may provide an interface to the gsmSCF for the Any Time Subscription Interrogation and Any Time Modification procedures. The gsmSCF may provide an interface to the HLR for the Notify Subscriber Data Change procedure.

10.1.2 Interfaces defined for CAMEL

This clause describes the interface applicable to CAMEL control of subscription data. It specifies on a high level the functions specific to CAMEL.

10.1.2.1 gsmSCF - HLR

This interface is used by the gsmSCF to interrogate or modify information in the HLR. As a network operator option, the HLR may refuse to provide or modify the information requested by the gsmSCF. This interface is also used by the HLR to notify the gsmSCF of a change of subscriber data.

10.2 Procedures for CAMEL

10.2.1 Any Time Subscription Interrogation

Handling of Any Time Interrogation for Subscription Information Retrieval involves the following process:

- CAMEL_ATSI_HLR.

If an OSS needs the Subscription Information, the gsmSCF initiates a transaction to the HLR by sending an Any Time Subscription Interrogation Request.

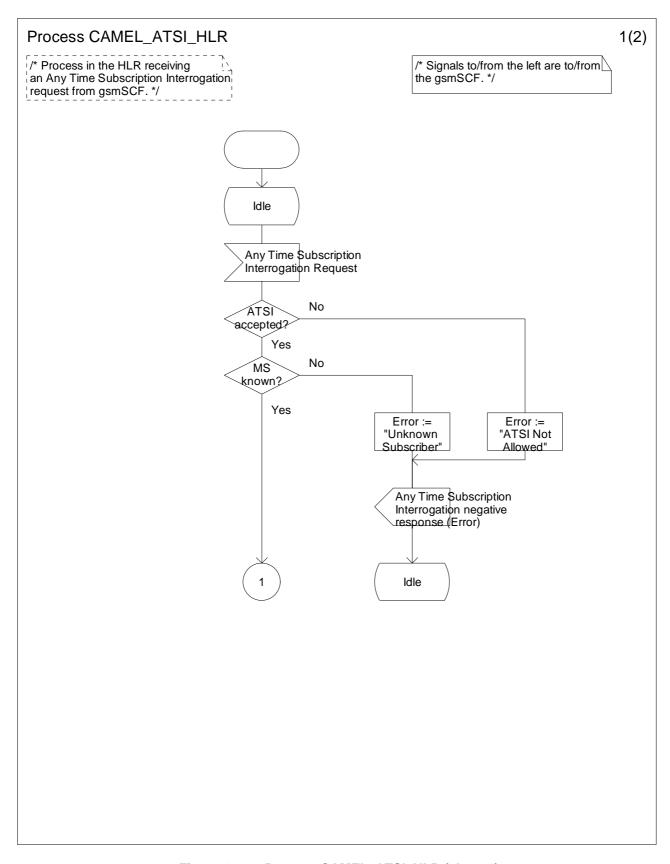


Figure 10.2a: Process CAMEL_ATSI_HLR (sheet 1)

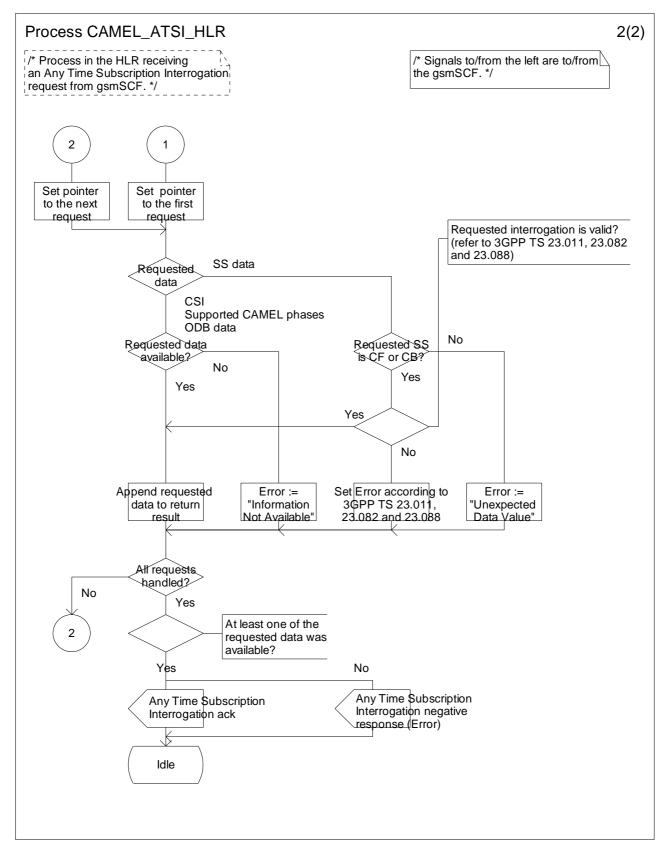


Figure 10.2b: Process CAMEL_ATSI_HLR (sheet 2)

10.2.2 Any Time Modification

Handling of Any Time Modification involves the following process:

- CAMEL_ATM_HLR.

The following procedures are involved:

- ATM_Modify_Data This procedure checks which data shall be modified and calls the appropriate data modification procedure.
- ATM_Modify_CSI_Data If the CSI indicated in the ATM request is not available in the HLR, then an error is returned. Otherwise, the CSI state and/or Notification-to-CSE flag are set as instructed with the ATM request.
 - ATM_Modify_CF_Data When only the SS-code and (optionally) a Basic Service code are present in the ATM request, then all Call Forwarding data belonging to this SS code and basic service code is erased, the associated notificationToCSE flag is unchanged and the SS-Status is amended according to the state transition model defined in 3GPP TS 23.082 [27].

Otherwise, the behaviour is as follows:

- If a valid SS state is present in the ATM request, then an SS state transition is performed.
- If a valid FTN, FTN sub address or No Reply Condition Time is present in the ATM request, then the indicated variable is modified.
- Before modification of CF data (SS state changed to "registered", insert or change of FTN), the interaction checks between CF and ODB and between CF and CB shall be performed as described in 3GPP TS 23.015 [40] and 3GPP TS 23.082 [27] respectively. The CF data shall only be modified if the changed new CF data does not conflict with the existing ODB or CB entries.
- If an instruction to modify the notification-to-CSE flag is present in the ATM request, then the notification-to-CSE flag is modified.
- If the modification is partially successful (e.g. succeeds for one Basic Service but fails for another Basic Service), then the operation is partially accepted by the HLR. The accepted changes are made in the HLR and the changed data is sent in the ATM acknowledgement.

- ATM_Modify_CB_Data

When only the SS-code and (optionally) a Basic Service code are present in the ATM request, then all Call Barring belonging to this SS code and basic service code is deactivated, the associated notificationToCSE flag is unchanged and the SS-Status is amended according to the state transition model defined in 3GPP TS 23.088 [39].

Otherwise, the behaviour is as follows:

- If a valid SS state is present in the ATM request, then an SS state transition is performed.
- Before modification of CB data (SS state), the interaction checks between CF and CB shall be performed as described in 3GPP TS 23.088 [39]. The CB data shall only be modified if the changed new CB data does not conflict with the existing CF entries.
- If a valid Password or "Wrong password attempt counter" is present in the ATM request, then the indicated variable is modified.
- If an instruction to modify the notification-to-CSE flag is present in the ATM request, then the notification-to-CSE flag is modified.
- If the modification is partially successful (e.g. succeeds for one Basic Service but fails for another Basic Service), then the operation is partially accepted by the HLR. The accepted changes are made in the HLR and the changed data is sent in the ATM acknowledgement.

After having executed the Any Time Modification instruction from the gsmSCF, the HLR calls the procedure CAMEL_NSDC_HLR, which sends notifications to gsmSCF(s), if required.

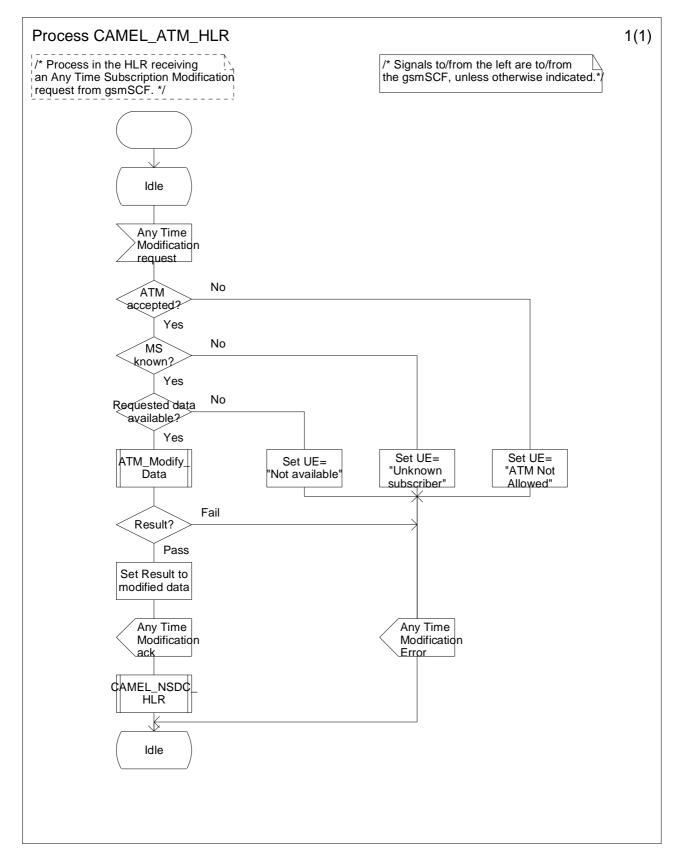


Figure 10.3: Process CAMEL_ATM_HLR (sheet 1)

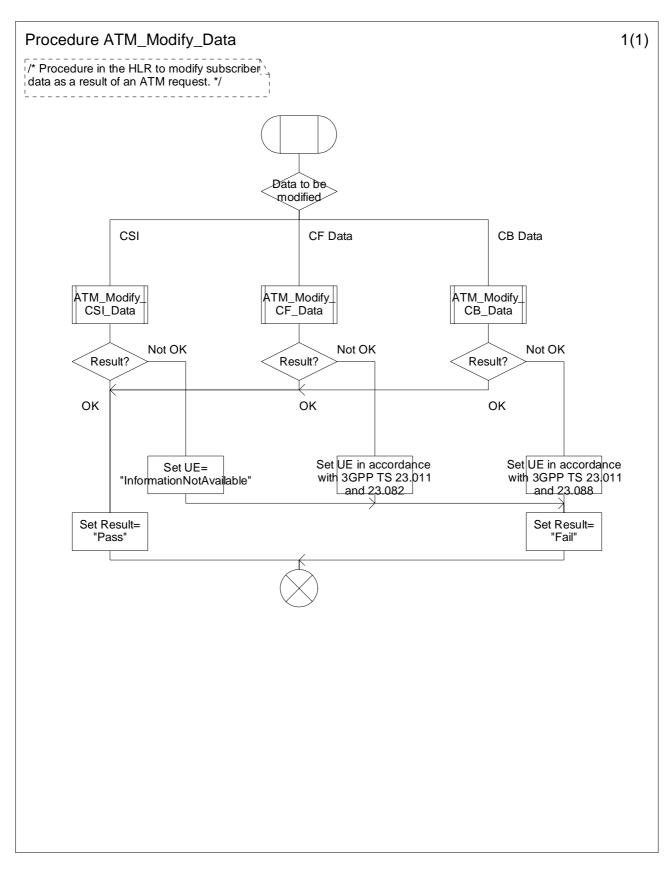


Figure 10.4: Procedure ATM_Modify_Data (sheet 1)

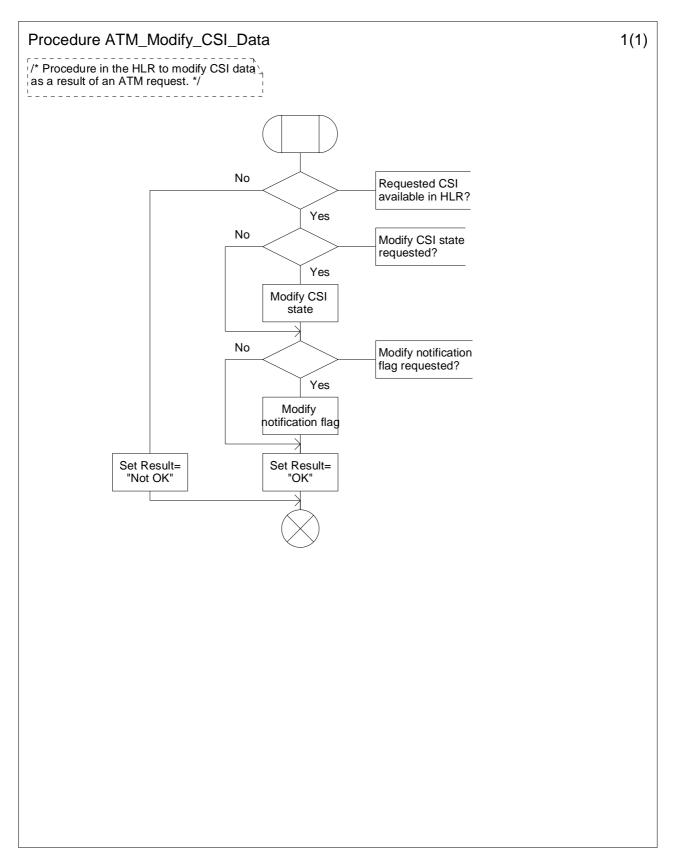


Figure 10.5: Procedure ATM_Modify_CSI_Data (sheet 1)

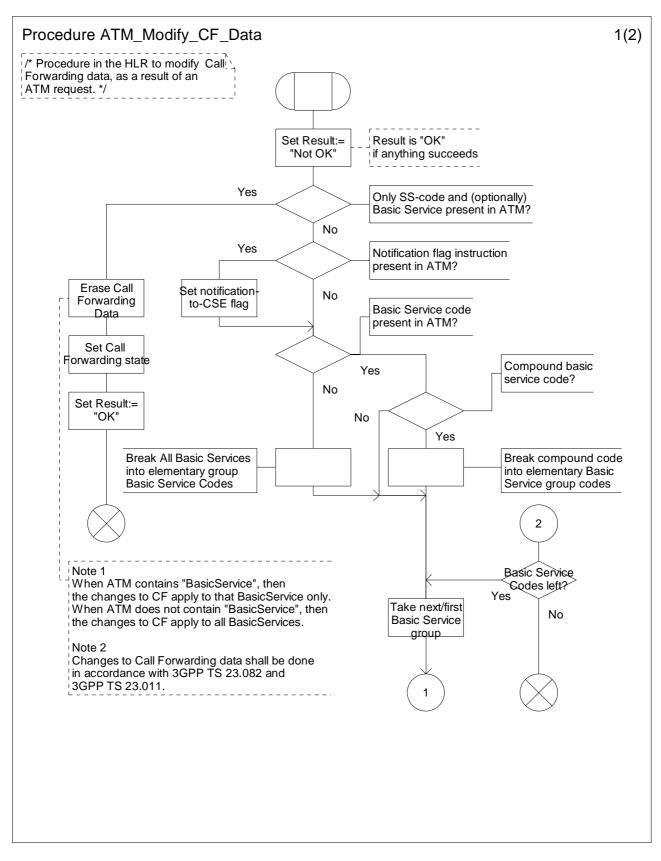


Figure 10.6a: Procedure ATM_Modify_CF_Data (sheet 1)

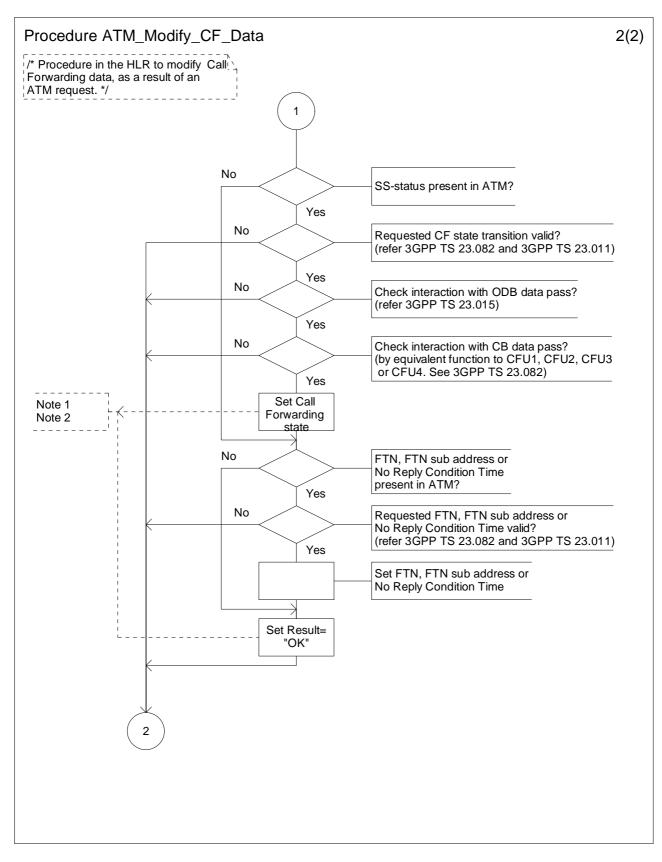


Figure 10.6b: Procedure ATM_Modify_CF_Data (sheet 2)

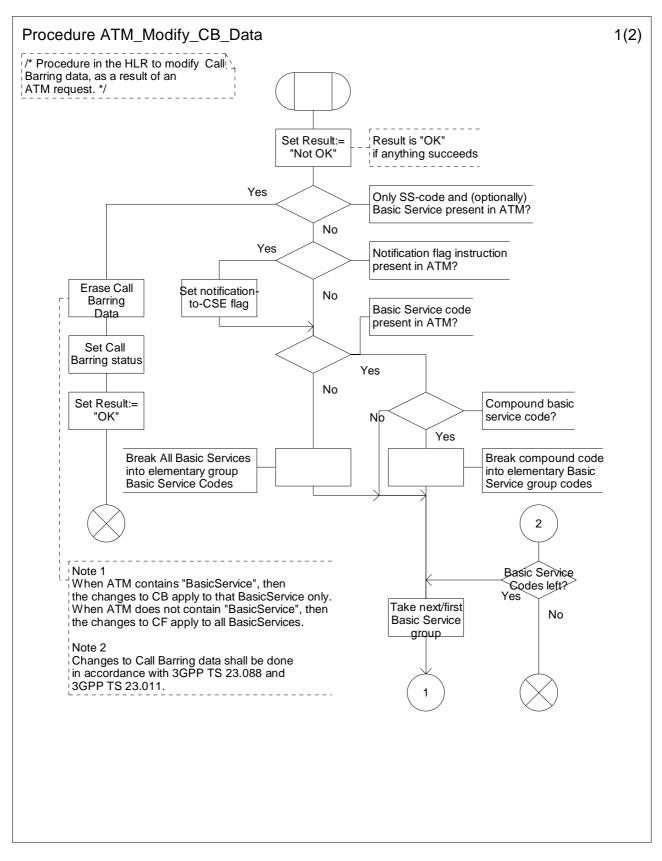


Figure 10.7a: Procedure ATM_Modify_CB_Data (sheet 1)

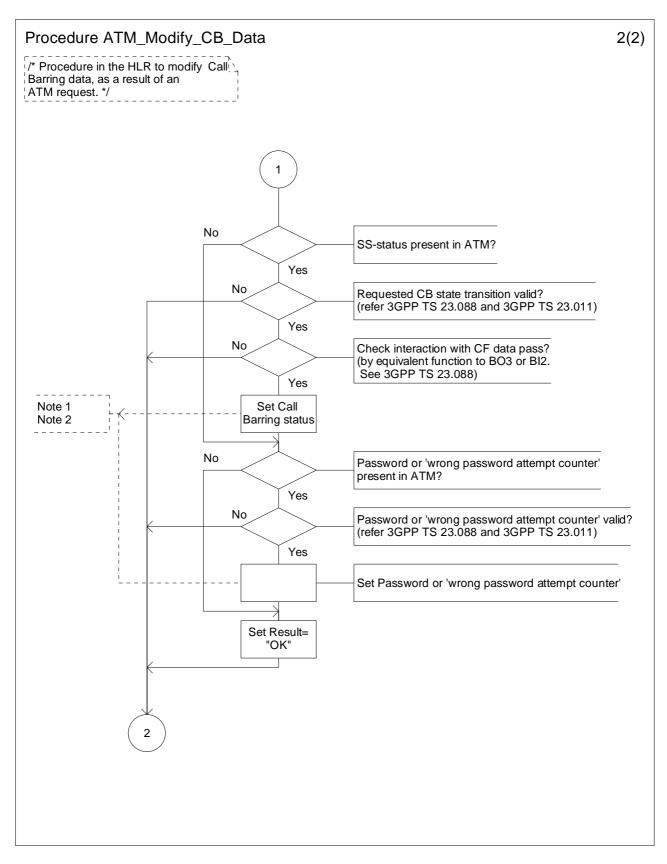


Figure 10.7b: Procedure ATM_Modify_CB_Data (sheet 2)

10.2.3 Notify Subscriber Data Change

Changes of CSI, Call Forwarding data, Call Barring data or ODB data shall be notified only if the CSI, Call Forwarding data, Call Barring data or ODB data is marked with the Notification-to-CSE flag.

The HLR maintains a list of gsmSCF address(es) for Call Forwarding Data, Call Barring Data, ODB and CSI. When any of these items has been modified, a notification shall be sent to each gsmSCF in the corresponding list.

The sending of a notification to the gsmSCF may be triggered by the following processes:

- subscriber data change by administrative procedure;
- subscriber data changed by subscriber;
- subscriber data changed by Any Time Modification request from gsmSCF;
- subscriber data changed due to a change of other subscriber data;
- subscriber data change due to Location Update.

When the change of subscriber data was requested by Any Time Modification the notification of change of subscriber data shall not be sent to the gsmSCF which originated this Any Time Modification request.

Each gsmSCF shall be notified only once. Multiple occurrence of gsmSCF Address in these lists shall not lead to multiple notification.

Handling of Notify Subscriber Data Change involves the following procedure:

- CAMEL_NSDC_HLR.

If a change of subscriber data needs to be notified to the gsmSCF, then the HLR initiates a transaction to the gsmSCF by sending Notify Subscriber Data Change message.

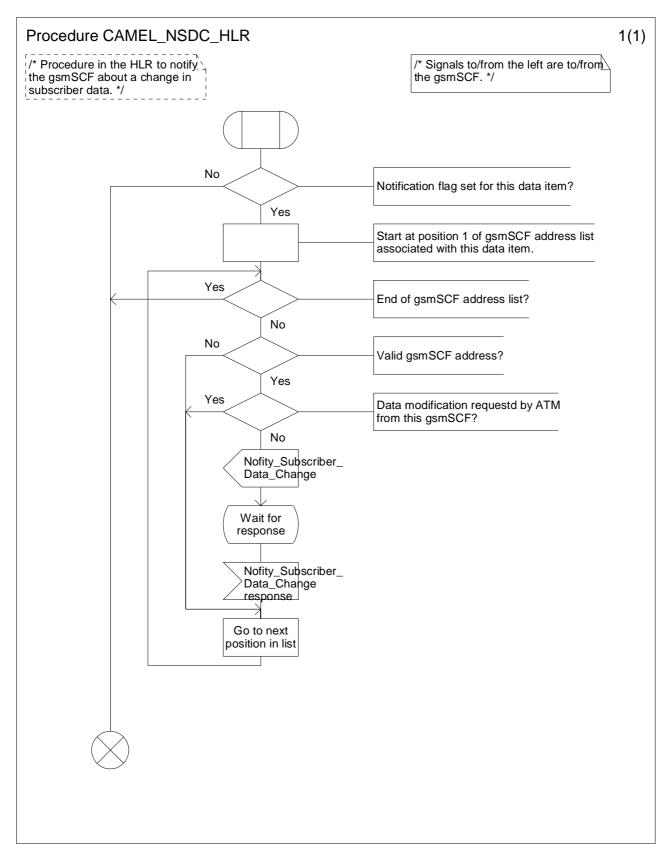


Figure 10.8: Procedure CAMEL_NSDC_HLR (sheet1)

10.3 Description of information flows

This clause contains the detailed description of the information flows used by CAMEL.

Each Information Element (IE) is marked as Mandatory (M), Conditional (C), Optional (O) or Not applicable (-). This categorization is a functional classification, i.e. stage 2 information, and not a stage 3 classification to be used for the ASN.1 syntax of the protocol.

The following principles apply for the handling of the IEs by the receiving entity:

- The gsmSCF may silently discard any IE which it does not functionally support.
- The HLR shall return an error if it does not functionally support an IE which it receives.

Details of errors and exceptions to these rules are specified in 3GPP TS 29.002 [4].

10.3.1 gsmSCF to HLR information flows

10.3.1.1 Any Time Subscription Interrogation Request

10.3.1.1.1 Description

This IF is used to request subscription information from the HLR at any time.

10.3.1.1.2 Information Elements

The following information elements are required:

Information element name	Required	Description
GsmSCF Address	М	This IE indicates the address of the interrogating gsmSCF.
Requested Info	М	 This IE indicates the type of subscriber information being requested: This shall consist of one or more of the following list: supplementary service, described in a table below; Operator Determined Barring; CAMEL Subscription Information, described in a table below; supported CAMEL phases in VLR; supported CAMEL phases in SGSN.
Subscriber Identity	М	This IE identifies the subscriber for which the information is requested. The identity shall be either: - IMSI; or - MSISDN.
M Mandatory (The IE shal	l always be se	- MSISDN.

Supplementary service contains the following information:

Information element name	Required	Description
SS code	Μ	 This IE indicates a supplementary service as defined in 3GPP TS 22.004 [25]. Due to a restriction of the Any Time Subscription Interrogation acknowledgement IF, only the following supplementary service codes are allowed for this IE; call forwarding unconditional; call forwarding on mobile subscriber busy; call forwarding on no reply; call forwarding on mobile subscriber not reachable; barring of all outgoing international calls; barring of outgoing international calls except those directed to the home PLMN; barring of all incoming calls; barring of incoming calls;
Basic Service	0	See 3GPP TS 22.002 [24].
M Mandatory (The IE shall always be sent).		
O Optional (Service Logic E	Dependent).	

CAMEL subscription information contains the following information:

Information element name	Required	Description
CAMEL subscription information	М	This IE indicates which CAMEL Subscription Information is requested. It shall be one of the following elements: O-CSI/T-CSI/VT-CSI/TIF-CSI/GPRS-CSI/SMS-CSI/SS-CSI/M-CSI/D- CSI
M Mandatory (The IE shall always be sent).		

10.3.1.2 Any Time Modification Request

10.3.1.2.1 Description

This IF is used to modify information in the HLR at any time.

10.3.1.2.2 Information Elements

The following information elements are required:

Information element name	Required	Description
gsmSCF Address	М	This IE indicates the address of the interrogating gsmSCF.
Subscriber Identity	М	This IE identifies the subscriber for which the information is requested. The identity shall be either: - IMSI; or - MSISDN.
Modification Request for Call Forwarding SS data	C1	This IE indicates the data of Call Forwarding data to be modified. It is described in a table below.
Modification Request for Call Barring SS data	C1	This IE indicates the data of call barring data to be modified. It is described in a table below.
Modification Request for CAMEL Subscription Information	C1	This IE indicates the Modification Request for CAMEL Subscription Information. It is described in a table below.
 M Mandatory (The IE shall always be sent). C1 Conditional (One and only one of the three IEs shall be sent). 		

Modification Request for Call Forwarding SS data contains the following information:

Information element name	Required	Description
SS Code	M	 This IE indicates Call Forwarding supplementary service as defined in 3GPP TS 22.004 [25]. Due to a restriction of the Any Time Modification acknowledgement IF, only the following supplementary service codes are allowed for this IE; call forwarding unconditional; call forwarding on mobile subscriber busy; call forwarding on no reply; call forwarding on mobile subscriber not reachable.
Basic Service	0	See 3GPP TS 22.002 [24].
SS Status	0	See 3GPP TS 23.011 [26]. Provisioning and withdrawal are not allowed for the gsmSCF.
Forwarded-to Number	0	See 3GPP TS 23.082 [27].
Forwarded-to Subaddress	0	See 3GPP TS 23.082 [27].
No Reply Condition Time	0	See 3GPP TS 23.082 [27].
Modify Notification Flag	0	This IE contains an instruction to activate or de-activate the Notification-to-CSE flag.
 M Mandatory (The IE shall always be sent). O Optional (Service Logic dependent). 		

Modification Request for Call Barring SS data contains the following information:

Information element name	Required	Description
SS Code	M	 This IE indicates Call Barring supplementary service as defined in 3GPP TS 22.004 [25]. Due to a restriction of the Any Time Modification acknowledgement IF, only the following supplementary service codes are allowed for this IE; barring of all outgoing calls; barring of outgoing international calls; barring of outgoing international calls except those directed to the home PLMN; barring of all incoming calls; barring of incoming calls;
Basic Service	0	See 3GPP TS 22.002 [24].
SS Status	0	See 3GPP TS 23.011 [26]. Provisioning and withdrawal are not allowed for the gsmSCF.
Password	0	See 3GPP TS 23.011 [26].
Wrong password attempts counter	0	See 3GPP TS 23.011 [26].
Modify Notification flag	0	This IE contains an instruction to activate or de-activate the Notification-to-CSE flag.
M Mandatory (The IE shall O Optional (Service Logic of		ent).

Modification Request for CAMEL Subscription Information contains the following information:

Information element name	Required	Description
Requested CSI	М	This IE indicates which CSI shall be modified. Only one CSI may be changed in one ATM Request.
Modify Notification flag	0	This IE contains an instruction to activate or de-activate the Notification-to-CSE flag.
Modify CSI state	0	This IE contains an instruction to activate or de-activate the CSI.
M Mandatory (The IE shall always be sent). O Optional (Service Logic dependent).		

10.3.1.3 Notify Subscriber Data Change response

10.3.1.3.1 Description

This IF is used by the gsmSCF to respond to the HLR of the change of subscriber data notify.

10.3.1.3.2 Information Elements

This IF contains no information elements.

10.3.2 HLR to gsmSCF information flows

10.3.2.1 Any Time Subscription Interrogation ack

10.3.2.1.1 Description

This IF is used by the HLR to provide the requested subscription information to the gsmSCF.

10.3.2.1.2 Information Elements

The following information elements are required:

Information element name	Required	Description
Call Forwarding SS data	С	This IE is described in a table below.
Call Barring SS data	С	This IE is described in a table below.
Operator Determined Barring data	С	This IE is described in a table below.
CAMEL Subscription Information	С	This IE is described in a table below.
Supported CAMEL phases in VLR	С	This IE indicates the CAMEL phase supported in the VLR.
Supported CAMEL phases in	С	This IE indicates the CAMEL phase supported in the SGSN.
SGSN		
C Conditional (The IE shall be sent, if requested and available).		

Call Forwarding SS data contains the following information:

Information element name	Required	Description
Forwarding Feature List	С	See the table below
Notification-to-CSE Flag	С	This IE indicates whether the gsmSCF is notified of a change of Call Forwarding SS data.
C Conditional (The IE shall be sent, if available and applicable).		

Forwarding Feature List contains 1 to 32 items of the following information:

Information element name	Required	Description
Basic Service	С	See 3GPP TS 22.002 [24].
SS Status	С	See 3GPP TS 23.011 [26].
Forwarded-to Number	С	See 3GPP TS 23.082 [27].
Forwarded-to Subaddress	С	See 3GPP TS 23.082 [27].
Subscription Options	С	See 3GPP TS 23.082 [27].
No Reply Condition Time	С	See 3GPP TS 23.082 [27].
C Conditional (The IE shall be sent, if available and applicable).		

Call Barring SS data contains the following information:

Information element name	Required	Description
Call Barring Feature List	С	See the table below.
Password	С	See 3GPP TS 23.011 [26].
Wrong password attempts counter	С	See 3GPP TS 23.011 [26].
Notification-to-CSE flag	С	This IE indicates whether the gsmSCF is notified of a change of Call
		Barring SS data.
C Conditional (The IE shall be sent, if available and applicable).		

Call Barring Feature List contains 1 to 32 items of the following information:

Information element name	Required	Description
Basic Service	С	See 3GPP TS 22.002 [24].
SS Status	С	See 3GPP TS 23.011 [26].
C Conditional (The IE shall be sent, if available and applicable).		

Operator determined barring data contains the following information:

Information element name	Required	Description
ODB General Data	С	This IE indicates the set of subscribers features that the network operator or the service provider can regulate.
ODB HPLMN Specific Data	С	This IE indicates the set of subscribers features that the network operator or the service provider can regulate only when the subscriber is registered in the HPLMN.
Notification-to-CSE flag	С	This IE indicates whether the gsmSCF is notified of a change of ODB data.
C Conditional (The IE shall be sent, if available and applicable).		

CAMEL Subscription Information contains the following information:

Information element name	Required	Description
O-CSI	С	See clause 4.3.1.
D-CSI	С	See clause 4.3.2.
T-CSI	С	See clause 4.3.4.
VT-CSI	С	See clause 4.3.5.
TIF-CSI	С	See clause 4.3.6.2.
GPRS-CSI	С	See clause 6.3.1.
SMS-CSI	С	See clause 7.3.1.
SS-CSI	С	See clause 8.2.1.
M-CSI	С	See clause 9.2.1.
C Conditional (The IE shall be sent, if requested and available).		

10.3.2.2 Any Time Modification ack

10.3.2.2.1 Description

This IF is used by the HLR to provide the modified information to the gsmSCF.

10.3.2.2.2 Information Elements

The following information elements are required:

Information element name	Required	Description
Call Forwarding SS data	С	This IE is described in a table below.
Call Barring SS data	С	This IE is described in a table below.
CAMEL Subscription Information	С	This IE is described in a table below.
C Conditional (The IE shall be sent if it was modified).		

Call Forwarding SS data contains the following information:

Information element name	Required	Description	
SS Code	C1	This IE indicates Call Forwarding supplementary service as defined in	
		3GPP TS 22.004 [25].	
Forwarding Feature List	C2	See the table below.	
Notification-to-CSE Flag	C3	This IE indicates whether the gsmSCF is notified of a change of Call	
		Forwarding SS data.	
	Conditional (The IE shall be sent, if available. Only the SS code for which the modification applies is sent.		
	Conditional (The IE shall be sent, if available). If a Forwarding Feature List item is modified then all applicable		
fields within the item sha	fields within the item shall be sent. All modified Forwarding Feature List items shall be returned.		
C3 Conditional (The IE shall	Conditional (The IE shall be sent, if available and modified).		

Forwarding Feature List contains 1 to 32 items of the following information:

Information element name	Required	Description
Basic Service	С	See 3GPP TS 22.002 [24].
SS Status	С	See 3GPP TS 23.011 [26].
Forwarded-to Number	С	See 3GPP TS 23.082 [27].
Forwarded-to Subaddress	С	See 3GPP TS 23.082 [27].
Subscription Options	С	See 3GPP TS 23.082 [27].
No Reply Condition Time	С	See 3GPP TS 23.082 [27].
C Conditional (The IE shall be sent, if available and applicable).		

Call Barring SS data contains the following information:

Information element name	Required	Description	
SS Code	C1	This IE indicates Call Barring supplementary service as defined in 3GPP TS 22.004 [25].	
Call Barring Feature List	C2	See the table below.	
Password	C3	See 3GPP TS 23.011 [26].	
Wrong password attempts counter	C3	See 3GPP TS 23.011 [26].	
Notification-to-CSE flag	C3	This IE indicates whether the gsmSCF is notified of a change of Call Barring SS data.	
C1 Conditional (The IE shall be sent, if available. Only the SS code for which the modification applies is sent.			
	2 Conditional (The IE shall be sent, if available). If a Call Barring Feature List item is modified then all applicable fields within the item shall be sent. All modified Call Barring Feature List items shall be returned.		
C3 Conditional (The IE shall	Conditional (The IE shall be sent, if available and modified).		

Call Barring Feature List contains 1 to 32 items of the following information:

Information element name	Required	Description
Basic Service	С	See 3GPP TS 22.002 [24].
SS Status	С	See 3GPP TS 23.011 [26].
C Conditional (The IE shall be sent, if available and applicable).		

CAMEL Subscription Information contains the following information:

Information element name	Required	Description
O-CSI	С	See clause 4.3.1.
D-CSI	С	See clause 4.3.2.
T-CSI	С	See clause 4.3.4.
VT-CSI	С	See clause 4.3.5.
TIF-CSI	С	See clause 4.3.6.2.
GPRS-CSI	С	See clause 6.3.1.
SMS-CSI	С	See clause 7.3.1.
SS-CSI	С	See clause 8.2.1.
M-CSI	С	See clause 9.2.1.
C Conditional (The IE sha	ll be sent, if it	was modified. Only the modified CSI is sent).

10.3.2.3 Notify Subscriber Data Change

10.3.2.3.1 Description

This IF is used by the HLR to notify to the gsmSCF of the change of subscriber data. This IF is sent at each time subscriber data is changed.

10.3.2.3.2 Information Elements

The following information elements are required:

Information element name	Required	Description
IMSI	М	The IMSI is used to identify the subscriber.
MSISDN	М	The MSISDN is used to identify the subscriber.
Call Forwarding SS data	С	This IE is described in a table below.
Call Barring SS data	С	This IE is described in a table below.
Operator Determined Barring	С	This IE is described in a table below.
data		
CAMEL Subscription	С	This IE is described in a table below.
Information		
M Mandatory (The IE shall always be sent).		
C Conditional (The IE shall be sent, if available).		

Call Forwarding SS data contains the following information:

Information element name	Required	Description
SS Code	С	This IE indicates Call Forwarding supplementary service as defined in
		3GPP TS 22.004 [25].
Forwarding Feature List	С	See the table below.
Notification-to-CSE Flag	С	This IE indicates whether the gsmSCF is notified of a change of Call
		Forwarding SS data.
C Conditional (The IE shall be sent, if available).		

Forwarding Feature List contains 1 to 32 items of the following information:

Information element name	Required	Description
Basic Service	С	See 3GPP TS 22.002 [24]. Also compound basic service codes can be
		used in this operation if the subscriber has used a compound code
		when modifying the SS (e.g. all bearer services compound code).
SS Status	С	See 3GPP TS 23.011 [26].
Forwarded-to Number	С	See 3GPP TS 23.082 [27].
Forwarded-to Subaddress	С	See 3GPP TS 23.082 [27].
Subscription Options	С	See 3GPP TS 23.082 [27].
No Reply Condition Time	С	See 3GPP TS 23.082 [27].
C Conditional (The IE shall be sent, if available and applicable).		

Call Barring SS data contains the following information:

Information element name	Required	Description
SS Code	С	This IE indicates Call Barring supplementary service as defined in
		3GPP TS 22.004 [25].
Call Barring Feature List	С	See the table below.
Password	С	See 3GPP TS 23.011 [26].
Wrong password attempts counter	С	See 3GPP TS 23.011 [26].
Notification-to-CSE flag	С	This IE indicates whether the gsmSCF is notified of a change of Call
		Barring SS data.
C Conditional (The IE shall be sent, if available).		

Call Barring Feature List contains 1 to 32 items of the following information:

Information element name	Required	Description
Basic Service	С	See 3GPP TS 22.002 [24]. Also compound basic service codes can be used in this operation if the subscriber has used a compound code when modifying the SS (e.g. all bearer services compound code).
SS Status	С	See 3GPP TS 23.011 [26].
C Conditional (The IE shall be sent, if available and applicable).		

Operator determined barring data contains the following information:

Information element name	Required	Description
ODB General Data	С	This IE indicates the set of subscribers features that the network
		operator or the service provider can regulate.
		When the ODB general data is removed for the subscriber, this IE
		indicates that the set of subscribers features is empty.
ODB HPLMN Specific Data	С	This IE indicates the set of subscribers features that the network
		operator or the service provider can regulate only when the subscriber
		is registered in the HPLMN.
		When the ODB HPLMN specific data is removed for the subscriber,
		this IE indicates that the set of subscribers features is empty.
Notification-to-CSE flag	С	This IE indicates whether the gsmSCF is notified of a change of ODB
		data.
C Conditional (The IE shall be sent, if available and applicable).		

CAMEL Subscription Information contains the following information:

Information element name	Required	Description	
O-CSI	С	See clause 4.3.1.	
D-CSI	С	See clause 4.3.2.	
T-CSI	С	See clause 4.3.4.	
VT-CSI	С	See clause 4.3.5.	
TIF-CSI	С	See clause 4.3.6.2.	
GPRS-CSI	С	See clause 6.3.1.	
SMS-CSI	С	See clause 7.3.1.	
SS-CSI	С	See clause 8.2.1.	
M-CSI	С	See clause 9.2.1	
Specific CSI Deleted List	C1	This IE indicates that one or more specific elements of CAMEL Subscription Information have been deleted from the HLR. It shall indicate any of the following; - O-CSI (with TDP criteria for O-CSI); - T-CSI (with TDP criteria for T-CSI); - TIF-CSI; - D-CSI; - VT-CSI with TDP criteria for VT-CSI; - GPRS-CSI; - SMS-CSI; - SS-CSI; - M-CSI.	
C Conditional (The IE shall be sent, if it was modified).			
C1 Conditional (The IE shall be sent, if CSI is/are deleted).			

11 Subscriber Location and State retrieval

Support of the procedures described in this clause in CAMEL Phase 3 is a network operator option.

11.1 Architecture

11.1.1 Functional Entities used for CAMEL

This clause describes Any Time Interrogation and CAMEL support of Location Services. Location Services is only supported in CAMEL Phase 3.

Figure 11.1 indicates the functional entities involved in Any Time Interrogation and Location Services.

This clause defines two procedures for Location Services:

- 1) The interfaces between gsmSCF and GMLC for Location Services via the GMLC.
- 2) The interface between gsmSCF and HLR for Any Time Interrogation and Active Location Retrieval.

The operation of Location Services is described in 3GPP TS 22.071 [17].

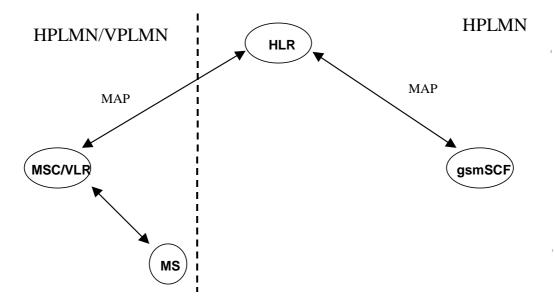


Figure 11.1a: Functional architecture for Any Time Interrogation

HPLMN



Figure 11.1b: Functional architecture for CAMEL Support of Location Services

gsmSCF: see clause 3.1.

GMLC: a functional entity that allows external LCS Clients to request real-time information about a Mobile Station. The information that can be requested from the GMLC is the location of the mobile station.

HLR: see clause 4.1.

MSC/VLR: see clause 4.1.

The information flows between the GMLC and functional entities other than the gsmSCF, have not been indicated in the functional architecture shown in figures 11.1. These information flows are outside the scope of the present document.

11.1.2 Interfaces defined for CAMEL

This clause describes the interfaces applicable to CAMEL. It specifies on a high level the functions specific to CAMEL.

11.1.2.1 gsmSCF - GMLC interface

This interface is used by the gsmSCF to request information (Mobile Station location) from the GMLC at any time.

11.1.2.2 GMLC - gsmSCF interface

This interface is used by the GMLC to return the requested information (Mobile Station location) to the gsmSCF as requested by the gsmSCF via the Any Time Interrogation procedure.

11.1.2.3 gsmSCF - HLR

This interface is used by the gsmSCF to interrogate the HLR. As a network operator option, the HLR may refuse to provide the information requested by the gsmSCF.

11.1.2.4 HLR - gsmSCF

This interface is used by the HLR to return the requested information (Mobile Station location and/or Mobile Station state) to the gsmSCF as requested by the gsmSCF via the Any Time Interrogation procedure.

11.2 Procedures for CAMEL

11.2.1 Location Services

Handling of Any Time Interrogation to obtain Location Information involves the following process:

- CAMEL_ATI_GMLC.

If an OSS needs to retrieve the active location of a Mobile Station, the gsmSCF initiates a transaction to the GMLC by sending a Any Time Interrogation Request.

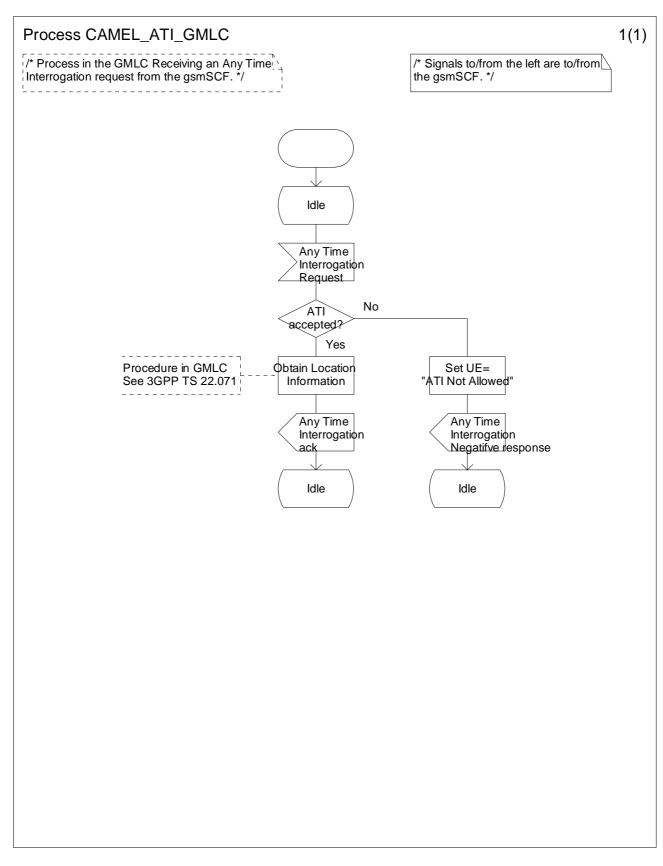


Figure 11.2: Process CAMEL_ATI_GMLC (sheet 1)

11.2.2 Any Time Interrogation

Handling of Any Time Interrogation to obtain Subscriber State and Location Information involves the following process:

- CAMEL_ATI_HLR.

If an OSS needs the Subscriber State and/or the Location Information, the gsmSCF initiates a transaction to the HLR by sending an Any_Time_Interrogation Request.

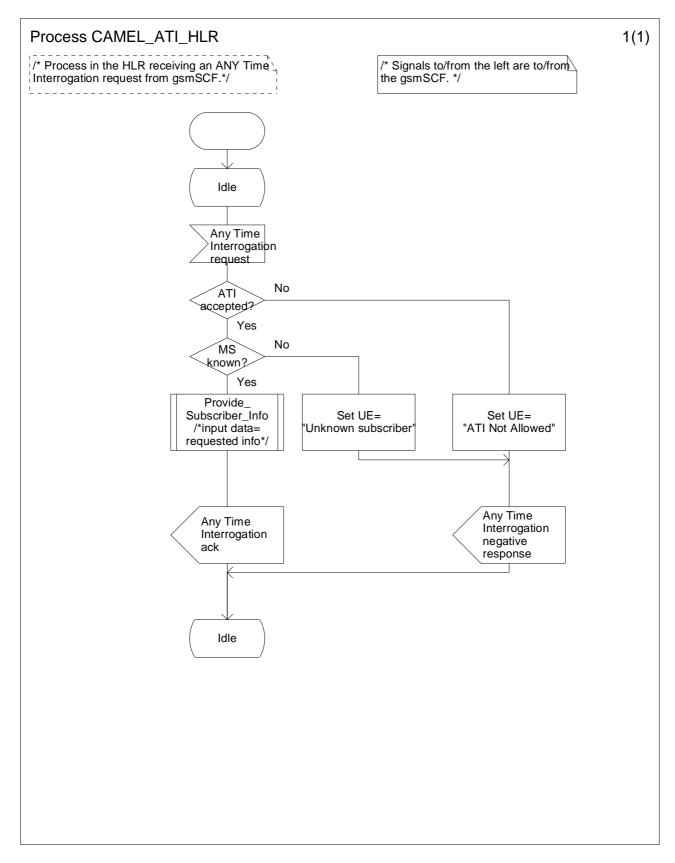


Figure 11.3: Process CAMEL_ATI_HLR (sheet 1)

11.3 Description of information flows

This clause contains the detailed description of the information flows used by CAMEL.

Each Information Element (IE) is marked as Mandatory (M), Conditional (C), Optional (O) or Not applicable (-). This categorization is a functional classification, i.e. stage 2 information, and not a stage 3 classification to be used for the ASN.1 syntax of the protocol.

The following principles apply for the handling of the IEs by the receiving entity:

- The gsmSCF may silently discard any IE which it does not functionally support.
- The GMLC shall return an error if it does not functionally support an IE which it receives.

Details of errors and exceptions to these rules are specified in 3GPP TS 29.002 [4].

11.3.1 gsmSCF to GMLC information flows

11.3.1.1 Any Time Interrogation Request

11.3.1.1.1 Description

This IF is used to request information (Mobile Station location) from the GMLC.

11.3.1.1.2 Information Elements

The following information elements are required:

Information element name	Required	Description
gsmSCF Address	М	This IE indicates the address of the interrogating gsmSCF.
Requested Info	М	This IE indicates the type of information that is requested. It shall have the following value: - Mobile Station location.
Mobile Station Identity	М	This IE identifies the Mobile Station of which the information is requested. The identity shall be either: - IMSI; or - MSISDN.
M Mandatory (The IE shall	always he se	nt)

Mandatory (The IE shall always be sent).

11.3.2 GMLC to gsmSCF information flows

11.3.2.1 Any Time Interrogation ack

11.3.2.1.1 Description

This IF is used by the GMLC to provide the requested information to the gsmSCF.

11.3.2.1.2 Information Elements

The following information element is required:

Information element name	Required	Description				
Location Information	С	This IE indicates the location of the Mobile Station.				
C Conditional (The IE shall be sent if requested and available).						

Information element name	Required	Description			
Location number	-	Not applicable			
Service area ID	-	Not applicable			
Cell ID	-	Not applicable			
Geographical information	С	See 3GPP TS 23.032 [34]. The GMLC receives Extended Geographical Information from the MSC. The Extended Geographical Information shall be converted to the Geographical Information by the GMLC.			
VLR number	-	Not applicable			
Current Location Retrieved	-	Not applicable			
MSC number	С	The GMLC receives the MSC number from the HLR in the SendRoutingInfoForLCS MAP message.			
C Conditional (The IE shall be sent, if available). - Not applicable.					

Location Information is defined in 3GPP TS 23.018 [3]. The following differences apply:

11.3.3 gsmSCF to HLR information flows

11.3.3.1 Any Time Interrogation Request

11.3.3.1.1 Description

This IF is used to request information (subscriber state and/or location) from the HLR at any time.

11.3.3.1.2 Information Elements

The following information elements are required:

Information element name	Required	Description
gsmSCF Address	М	This IE indicates the address of the interrogating gsmSCF.
Requested Info	М	 This IE indicates the type of subscriber information being requested: Location Information; Subscriber State; Current Location. Current Location shall not be present if Location Information is not present in Requested Info
Subscriber Identity	Μ	This IE identifies the subscriber for which the information is requested. The identity shall be either: - IMSI; or - MSISDN.
M Mandatory (The IE sh	hall always b	e sent).

11.3.4 HLR to gsmSCF information flows

11.3.4.1 Any Time Interrogation ack

11.3.4.1.1 Description

This IF is used by the HLR to provide the requested subscriber location and/or subscriber state information to the gsmSCF.

11.3.4.1.2 Information Elements

The following information elements are required:

Information element name	Required	Description
Location Information	С	This IE indicates the location of the served subscriber.
Subscriber State	С	 This IE indicates the status of the MS. The possible values of the IE are: CAMELBusy: The VLR has indicated that the MS is engaged in a transaction for a mobile originating or terminated circuit-switched call. NetworkDeterminedNotReachable: The VLR has indicated that the network can determine from its internal data that the MS is not reachable. AssumedIdle: The VLR has indicated that the state of the MS is neither "CAMELBusy" nor "NetworkDeterminedNotReachable". NotProvidedFromVLR: The VLR did not provide any information on subscriber state even though it was requested.
C Conditional (The IE shal	l be sent, if re	equested and available).

Location Information is defined in 3GPP TS 23.018 [3]. The following differences apply:

Information element name	Required	Description				
Service area ID	C1	See 3GPP TS 23.018 [3].				
Cell ID	C1	See 3GPP TS 23.018 [3].				
Location area ID	C1	See 3GPP TS 23.003 [37].				
Selected LSA Identity	С	This IE indicates the LSA identity associated with the current position of the MS. Shall be sent if the LSA ID in the subscriber data matches the LSA ID of the current cell. In the case of multiple matches the LSA Id with the highest priority shall be sent. See 3GPP TS 23.073 [23].				
	Conditional (The IE shall be sent, if available and SoLSA is supported).					
C1 Conditional (The IE shall	be sent, if a	vailable. One and only one of the three conditional IEs shall be sent).				

Annex A (informative): Change history

			•		nge history	
TSG CN#		Version	CR	<phase></phase>	New Version	Subject/Comment
Apr 1999	GSM 03.78	7.0.0				Transferred to 3GPP CN1
CN#03	23.078	3.0.0			3.0.0	Approved at CN#03
CN#4	23.078	3.1.0	003	R99	3.1.0	Inclusion of Subscriber Activity Information
CN#4	23.078	3.1.0	004	R99	3.1.0	Inclusion of Alerting Pattern in Provide Roaming Number
CN#4	23.078	3.1.0	005	R99	3.1.0	Dialled Number String Format
CN#4	23.078	3.1.0	006	R99	3.1.0	Handling of AC/ACR in DP Busy, DP No Answer and DP
CN#4	23.078	3.1.0	007	R99	3.1.0	Inclusion of Activity Test IF between gsmSCF & gsmSRF and gsmSCF and assistSSF
CN#4	23.078	3.1.0	008	R99	3.1.0	Correction of USSD Information flows
CN#4	23.078	3.1.0	009	R99	3.1.0	Various corrections
CN#4	23.078	3.1.0	010	R99	3.1.0	Correction of CAMEL Phase interworking with Call Forwarding
CN#4	23.078	3.1.0	011	R99	3.1.0	Renaming of Call Active Variable
CN#4	23.078	3.1.0	012	R99	3.1.0	Reporting of O/T_Abandon DP when caller clears during O/T_Busy, O/T_No_Answer or Route_Select_Failure EDP-R.
CN#4	23.078	3.1.0	013	R99	3.1.0	Clarification on the scope of CAMEL Capability Handling parameter
CN#4	23.078	3.1.0	014	R99	3.1.0	Refining trigger criteria at DP2, due to the introduction of North American Equal Access
CN#4	23.078	3.1.0	015	R99	3.1.0	Introduction of MSISDN in USSD operation
CN#4	23.078	3.1.0	016	R99	3.1.0	MSC address in Initial DP
CN#4	23.078	3.1.0	017	R99	3.1.0	Correction of gsmSDL; return to idle after ACR
CN#4	23.078	3.1.0	018	R99	3.1.0	Notification of call forwarding to the gsmSCF
CN#5	23.078	3.1.0	019	R99	3.2.0	Inclusion of the SS invocation notification procedure
CN#5	23.078	3.1.0	021	R99	3.2.0	Removal of TDP criteria from resume call handling
CN#5	23.078	3.1.0	022r1	R99	3.2.0	GMSC CAMEL phases in Provide Roaming Number
CN#5	23.078	3.1.0	023r1	R99	3.2.0	Call Reference Number
CN#5	23.078	3.1.0	025	R99	3.2.0	Clarification on Call Reference Number and GMSC address
CN#5	23.078	3.1.0	027	R99	3.2.0	Value of the Active Call parameter in ACR operation
CN#5	23.078	3.1.0	028	R99	3.2.0	Correction of process gsmSSF SDL
CN#5	23.078	3.1.0	029	R99	3.2.0	Alignment of CAMEL2 FCI & handling of CIR
CN#5	23.078	3.1.0	030	R99	3.2.0	Correction of Inhibiting Triggering Criteria
CN#6	23.078	3.2.0	032r2	R99	3.3.0	23.078 revised for CAMEL Phase 3 Relase 1999
CN#6	23.078	3.2.0	033	R99	3.3.0	Correction of the direction of Int_Continue after sending Int_O/T-Abandon
CN#7	23.078	3.3.0	034r1	R99	3.4.0	Correction to some SDLs in clause 4
CN#7	23.078	3.3.0	035r3	R99	3.4.0	Correction of Translation Information Flag in the VLR for DTN
CN#7	23.078	3.3.0	037r3	R99	3.4.0	Clarification on CUG handling
CN#7	23.078	3.3.0	038r1	R99	3.4.0	Clarification of SS Invocation Notification
CN#7	23.078	3.3.0	040r5	R99	3.4.0	Correction of SS Invocation Notification for CCBS
CN#7	23.078	3.3.0	041r5	R99	3.4.0	Introduction of call gapping
CN#7	23.078	3.3.0	042r2	R99	3.4.0	Technical and editorial corrections to ATSI, ATM, NCSD

	Change history								
TSG CN#		Version	CR	<phase></phase>	New Version	Subject/Comment			
CN#7	23.078	3.3.0	043r2	R99	3.4.0	Technical and editorial corrections to			
						Location Services and Any Time			
CN#7	23.078	3.3.0	044r1	R99	3.4.0	Interrogation Technical and editorial corrections to circuit			
	23.070	3.3.0	04411	R99	3.4.0	switched call handling			
CN#7	23.078	3.3.0	045	R99	3.4.0	Technical and editorial corrections to USSD			
CN#7	23.078	3.3.0	046r1	R99	3.4.0	Technical and editorial corrections to GPRS			
CN#7	23.078	3.3.0	047	R99	3.4.0	Technical and editorial corrections to SMS			
CN#7	23.078	3.3.0	048r1	R99	3.4.0	Inclusion of O-CSI trigger criteria in Resume			
						Call Handling			
CN#7	23.078	3.3.0	051r4	R99	3.4.0	Correction of SDL related to CAMEL Phase3			
				-		for D-CSI			
CN#7	23.078	3.3.0	052r4	R99	3.4.0	Addition of description of D-CSI in MO Calls			
CN#7	23.078	3.3.0	055	R99	3.4.0	Reporting of T_Busy when absent subscriber			
CN#7	23.078	3.3.0	056r3	R99	3.4.0	GPRS TCAP dialogues			
CN#7	23.078	3.3.0	059	R99	3.4.0	Addition of gsmSRF disconnect handling in CCF SDL			
CN#7	23.078	3.3.0	061r3	R99	3.4.0	Addition of SCI handling in Waiting for			
						Instructions For DS state			
CN#7	23.078	3.3.0	063r2	R99	3.4.0	Clarification of N-CSI in Core NW.			
CN#7	23.078	3.3.0	066	R99	3.4.0	Addition of Int_Error in DP_O/T_Answer			
						states			
CN#7	23.078	3.3.0	068	R99	3.4.0	Correction of the decision box after receiving			
						Int_DP_O_Answer and Int_DP_T_Answer in			
CN#7	00.070	3.3.0	000-1	R99	3.4.0	the procedure gsmSSF			
CIN#7	23.078	3.3.0	069r1	R99	3.4.0	Correction of the description in the creation of a new leg in CF			
CN#7	23.078	3.3.0	070r1	R99	3.4.0	Correction of the description of BCSM			
	23.070	5.5.0	07011	133	5.4.0	relationships			
CN#7	23.078	3.3.0	071	R99	3.4.0	Correction of the direction of Int_Continue			
						after sending Int_T-Abandon (additional CR			
						to 23.078-033)			
CN#7	23.078	3.3.0	073	R99	3.4.0	Editorial changes for legs			
CN#7	23.078	3.3.0	076r2	R99	3.4.0	Extension of the description of the			
011/7			070.4	5.00		O_No_Answer			
CN#7	23.078	3.3.0	079r1	R99	3.4.0	Inclusion of Release transaction in			
CN#7	23.078	3.3.0	081r1	R99	3.4.0	CAMEL_OCH_MSC_INIT Improved SDLs in GPRS interworking			
CN#7 CN#7	23.078	3.3.0	08111	R99	3.4.0	Correction of the description of the SGSN			
CN#7	23.078	3.3.0	084r1	R99	3.4.0	Correction of references occurring in the SDL			
	20.070	0.0.0	00111	1100	0.1.0	figures			
CN#7	23.078	3.3.0	085	R99	3.4.0	Inclusion of CAMEL Phase 1 procedures as			
						targets for references in 3GPP TS 23.018			
CN#7	23.078	3.3.0	086	R99	3.4.0	unsuccessful Dps call model			
CN#7	23.078	3.3.0	090	R99	3.4.0	Correction and Editorial changes, Clause 12			
CN#7	23.078	3.3.0	091r1	R99	3.4.0	Correction of CF Notification			
CN#7	23.078	3.3.0	093r2	R99	3.4.0	Addition of Long Forwarded-to Numbers			
CN#7	23.078	3.3.0	094	R99	3.4.0	Removal of Redirection Information from the			
CN#7	22 070	3.3.0	006-2	R99	3.4.0	ContinueWithArgument operation Addition to SDL of user interaction in			
	23.078	3.3.0	096r2	1799	3.4.0	Waiting_for_Instructions_for_DS			
CN#7	23.078	3.3.0	098r1	R99	3.4.0	addition of gsmSCF address list to CSI			
CN#7	23.078	3.3.0	100r1	R99	3.4.0	Introduction of "Service Area Identity (SAI)"			
						(revise of N2A000178)			
CN#7	23.078	3.3.0	101r1	R99	3.4.0	Correction of SII2 description			
CN#7	23.078	3.3.0	102r1	R99	3.4.0	Clarification on CUG handling			
CN#7	23.078	3.3.0	103	R99	3.4.0	Replacement of Figure 4.57g: Process			
						gsmSSF (sheet 7) by correct SDL figure.			
CN#7	23.078	3.3.0	104	R99	3.4.0	Correction of "Figure 6.2: GPRS			
	22.070	2.2.0	105	DOC	240	Attach/Detach FSM"			
CN#7	23.078	3.3.0	105	R99	3.4.0	Correction of first state in "Figure 6.14 I:			
CN#7	23.078	3.3.0	106r1	R99	3.4.0	Process GPRS_SSF" Correction of GPRS session description			
CN#7 CN#7	23.078	3.3.0	108r2	R99 R99	3.4.0	Correction of GPRS PDP context FSM			
	20.070	5.5.0	10012	1.33	0.4.0				

	Change history								
TSG CN#	Spec	Version	CR	<phase></phase>	New Version	Subject/Comment			
CN#7	23.078	3.3.0	109r1	R99	3.4.0	Enhancement of the SDL for ATM			
	23.078	3.3.0	110r1	R99	3.4.0	Enhancement of the SDL for NCSD			
	23.078	3.3.0	111	R99	3.4.0	Removal of PSI description			
	23.078	3.3.0	112r1	R99	3.4.0	Procedure Handle_SCI_GPRS and			
						Complete_FCI_Record_GPRS			
CN#7	23.078	3.3.0	114r1	R99	3.4.0	Correction on gsmSSF SDL; return to idle			
C	_0.0.0	0.010				after ACR			
CN#7	23.078	3.3.0	116	R99	3.4.0	O-CSI and D-CSI checks for ORLCF			
	23.078	3.3.0	117	R99	3.4.0	Removal of user interaction in the monitoring			
						state			
CN#7	23.078	3.3.0	119r1	R99	3.4.0	Enhancement of the ATSI SDL			
	23.078	3.3.0	120	R99	3.4.0	Transfer of destination address to gsmSCF			
	23.078	3.3.0	120 121r1	R99	3.4.0	Implementation of retriggering in gsmSSF			
	23.070	0.0.0	12111	133	5.4.0	SDL			
CN#8	23.078	3.4.0	062r5	R99	3.5.0	Correction of SDL and IF for Dialled Services			
011#0	20.070	0.4.0	00210	1100	0.0.0	in Call Forwarding case			
CN#8	23.078	3.4.0	077r2	R99	3.5.0	gsmSSF DP handling in CF			
CN#8	23.078	3.4.0	123r1	R99	3.5.0	Correction of incoming call handling			
	23.078	3.4.0	125r2	R99 R99	3.5.0	Correction of Call Gapping			
	23.078					Remove of SII2 frw CCBS treatment ind			
		3.4.0	130r1	R99	3.5.0				
	23.078	3.4.0	132	R99	3.5.0	Correction of the CWA SII2 description			
	23.078	3.4.0	133r2	R99	3.5.0	Improvements on ATM/ATSI/NSDC			
CN#8	23.078	3.4.0	138r1	R99	3.5.0	Reception of Int_QoS_Change in the			
				_		gprsSSF in gsmSSF SDL			
CN#8	23.078	3.4.0	140	R99	3.5.0	Disallowing Compound Basic Service group			
						codes for conditional triggering			
	23.078	3.4.0	141	R99	3.5.0	Correction on clause 10.			
CN#8	23.078	3.4.0	142r1	R99	3.5.0	Proposed information flow on Notify			
						subscriber Data Change			
CN#8	23.078	3.4.0	145r1	R99	3.5.0	Invocation of O-BCSM in case of GSM call			
						forwarding			
CN#8	23.078	3.4.0	146r2	R99	3.5.0	Clarification on TDP Analyzedinfo Criteria			
						checks			
CN#8	23.078	3.4.0	147r2	R99	3.5.0	CAMEL Subscription Info			
CN#8	23.078	3.4.0	148r1	R99	3.5.0	Usage of GPRS Reference Number			
CN#8	23.078	3.4.0	150r2	R99	3.5.0	Correction on Quality of Service (GPRS)			
CN#8	23.078	3.4.0	153	R99	3.5.0	Alignment of the			
						EventSpecificInformationBCSM Stage 2&3			
						definitions			
CN#8	23.078	3.4.0	154	R99	3.5.0	Clean-up the Monitoring state User			
			-			Interaction			
CN#8	23.078	3.4.0	156r1	R99	3.5.0	Correction of MM paragraph			
CN#8	23.078	3.4.0	157	R99	3.5.0	Editorial correction of the			
011/0	20.070	0.1.0		1.00	0.0.0	GPRS_activate_PDP_context SDL			
CN#8	23.078	3.4.0	158r1	R99	3.5.0	Removal of ActivityTestSMS operation			
CN#8	23.078	3.4.0	159r1	R99	3.5.0	PDPid in the EntityReleasedGPRS operation			
	23.078	3.4.0	161r1	R99	3.5.0	Renaming "FSM" to "State Model" in GPRS			
CN#8	23.078	3.4.0	162r2	R99	3.5.0	Various corrections and updates for 23.078			
	23.078	3.4.0							
			163r1	R99	3.5.0	Specification of segmented GPRS Dialogues			
CN#8	23.078	3.4.0	164	R99	3.5.0	Release of PDP context during Waiting for			
ON1//0	00.070	2.4.0	405-4	Doc	250	Instructions			
CN#8	23.078	3.4.0	165r1	R99	3.5.0	Reset Timer GPRS			
CN#8	23.078	3.4.0	166	R99	3.5.0	Correction: Enhancement of the SDL for			
01//0	00.070		4.07	Dac.	0.5.0	ATM			
CN#8	23.078	3.4.0	167	R99	3.5.0	gprsSSF definition			
CN#8	23.078	3.4.0	168	R99	3.5.0	Reference to 3GPP TS 23.088			
CN#8	23.078	3.4.0	169	R99	3.5.0	Editorial corrections in the clause 5			
CN#8	23.078	3.4.0	170r1	R99	3.5.0	Editorial corrections in the clause 6			
CN#8	23.078	3.4.0	171r1	R99	3.5.0	Editorial corrections in the clause 7			
	23.078	3.4.0	172	R99	3.5.0	Editorial corrections in the clause 8			
CN#8	20.010								
CN#8 CN#8	23.078	3.4.0	173r1	R99	3.5.0	Editorial corrections in the clause 9			
CN#8		3.4.0 3.4.0	173r1 174r1	R99 R99	3.5.0	Editorial corrections in the clause 9 Editorial corrections in the clause 10			
CN#8	23.078								

	Change history								
TSG CN#		Version	CR	<phase></phase>	New Version	Subject/Comment			
CN#8	23.078	3.4.0	177r2	R99	3.5.0	Usage of Announcement Suppression Indicator			
CN#8	23.078	3.4.0	180r1	R99	3.5.0	Addition of Location Information to Initial DP GPRS			
CN#9	23.078	3.5.0	134r4	R99	3.6.0	Interworking of Call Forwarding and new CAMEL3 trigger detection points			
CN#9	23.078	3.5.0	137r4	R99	3.6.0	E-parameter handling of distinct CAP dialogues/TDPs			
CN#9	23.078	3.5.0	181r2	R99	3.6.0	Indication of Network requested PDP Context in Initial DPGPRS message			
CN#9	23.078	3.5.0	185r1	R99	3.6.0	Addition of the Handle_FCI_GPRS procedure			
CN#9	23.078	3.5.0	186	R99	3.6.0	Correction to Procedure CAMEL_ICH_MSC_INIT			
CN#9	23.078	3.5.0	187r1	R99	3.6.0	Transfer of Procedure Check_CD_SII2 from TS 23.072			
CN#9	23.078	3.5.0	188r2	R99	3.6.0	Update of References for the Location			
CN#9	23.078	3.5.0	190	R99	3.6.0	Information IE Removal of duplicate SGSN address/number			
CN#9	23.078	3.5.0	191	R99	3.6.0	from IDP-GPRS Clean-up the Monitoring state User			
CN/#0	00.070	250	100	Doo	2.0.0	Interaction			
CN#9 CN#9	23.078 23.078	3.5.0 3.5.0	192 193r1	R99 R99	3.6.0 3.6.0	Editorial corrections and enhancements GPRS Change of Position Procedure for			
CN#9	23.078	3.5.0	19311 194r3	R99	3.6.0	Session and Context Corrections on GPRS			
CN#9 CN#9	23.078	3.5.0	19413 198r2	R99 R99	3.6.0	Location Number GPRS			
CN#9	23.078	3.5.0	201r1	R99	3.6.0	Correction to Procedure			
CIN#9	23.070	3.5.0	20111	1.99	5.0.0	CAMEL_Modify_CUG_Info			
CN#9	23.078	3.5.0	203r1	R99	3.6.0	Move of processing rules for GPRS context.			
CN#9	23.078	3.5.0	204	R99	3.6.0	Interaction with CUG			
CN#9	23.078	3.5.0	200r7	R99	3.6.0	ACR/AC supervision for GPRS			
CN#9	23.078	3.5.0	205r1	R99	3.6.0	Handling of the Call Diversion Treatment			
CN#9	23.078	3.5.0	206r1	R99	3.6.0	GPRS location information in GPRSEventSpecificInformation			
CN#9	23.078	3.5.0	207r1	R99	3.6.0	Removal of NPI check in DP Analyzed_Information			
CN#9	23.078	3.5.0	208r2	R99	3.6.0	SDL modelling and overlapping dialogue case			
CN#9	23.078	3.5.0	209	R99	3.6.0	Correction CAMEL_MT_GMSC_INIT			
CN#9	23.078	3.5.0	213r1	R99	3.6.0	Correction of MO-SMS SDLs			
CN#9	23.078	3.5.0	215	R99	3.6.0	Correction to description of DP Collected_Info			
CN#9	23.078	3.5.0	216r1	R99	3.6.0	Introduction of Guard Timer for GPRS TCAP dialogue handling			
CN#9	23.078	3.5.0	217	R99	3.6.0	PDP establishment			
CN#9	23.078	3.5.0	218r1	R99	3.6.0	Clarification of description of number comparison for dialled services			
CN#9	23.078	3.5.0	219	R99	3.6.0	Correction to Initial DP SMS Information Flow			
CN#9	23.078	3.5.0	220	R99	3.6.0	Correction to the missing connection in SDL gsmSSF			
CN#10	23.078	3.6.0	221r3	R99	3.7.0	Correction on CAMEL CF and OR			
CN#10	23.078	3.6.0	222r1	R99	3.7.0	Corrections in clauses 3 and 4			
CN#10	23.078	3.6.0	223r1	R99	3.7.0	Clarification for the relationship for DPs			
CN#10	23.078	3.6.0	224r2	R99	3.7.0	Clarification for the CUG data in Initial DP			
CN#10	23.078	3.6.0	225r1	R99	3.7.0	Correction on the SDL CAMEL_Store_Destination_Address			
CN#10	23.078	3.6.0	226	R99	3.7.0	Correction on the SDL gsmSSF			
CN#10	23.078	3.6.0	228r3	R99	3.7.0	Correction for ambiguous description in clause 10 and 11			
CN#10	23.078	3.6.0	229r1	R99	3.7.0	Clarification on GPRS "guard timer"			
CN#10	23.078	3.6.0	230r1	R99	3.7.0	Specifying timer range values			

	Change history								
TSG CN#		Version	CR	<phase></phase>	New Version	Subject/Comment			
CN#10	23.078	3.6.0	231	R99	3.7.0	Correction to "Initial DP SMS" Information Flow			
CN#10	23.078	3.6.0	232r4	R99	3.7.0	First set of corrections of paragraph 6 GPRS			
CN#10	23.078	3.6.0	233r3	R99	3.7.0	Second set of corrections of paragraph 6 GPRS			
CN#10	23.078	3.6.0	235	R99	3.7.0	Correction on error implementing a CR 23.078-159r1			
CN#10	23.078	3.6.0	236	R99	3.7.0	Correction on error implementing a CR 23.078-194r3			
CN#10	23.078	3.6.0	237	R99	3.7.0	CallGap IF correction			
CN#10	23.078	3.6.0	238	R99	3.7.0	CAMEL3 removal of duplicate RAI			
CN#10	23.078	3.6.0	239	R99	3.7.0	Check_Gap_Criteria correction			
CN#10	23.078	3.6.0	244	R99	3.7.0	GsmSSF state transition in the case of Abandon/Disconnect is armed as an EDP-N, or when they are not armed			
CN#10	23.078	3.6.0	248r2	R99	3.7.0	Improved description of the location information in SGSN			
CN#10	23.078	3.6.0	249r2	R99	3.7.0	Error handling in ATSI			
CN#10	23.078	3.6.0	250r2	R99	3.7.0	Additional clarification for ATM			
CN#10	23.078	3.6.0	255	R99	3.7.0	Introduction of GGSN Address			
CN#11	23.078	3.7.0	256r2	R99	3.8.0	Clarification on APN usage in the ConnectGPRS operation			
CN#11	23.078	3.7.0	257	R99	3.8.0	Update of References			
CN#11	23.078	3.7.0	258r1	R99	3.8.0	Routeing Area Update indication to Detach and Disconnect notifications to SCP			
CN#11	23.078	3.7.0	259r1	R99	3.8.0	Description of Entity Released GPRS			
CN#11	23.078	3.7.0	260r1	R99	3.8.0	Correction to usage of the term "O-BCSM"			
CN#11	23.078	3.7.0	261r1	R99	3.8.0	Restriction on SS-CSI to VLR - no marking for CCBS			
CN#11	23.078	3.7.0	263r1	R99	3.8.0	No Volume charging on GPRS Session (clarifying text)			
CN#11	23.078	3.7.0	264r2	R99	3.8.0	Correction of "Call Forwarding Notification" feature in CAMEL Phase 3.			
CN#11	23.078	3.7.0	267r1	R99	3.8.0	Usage of MSISDN for CAMEL - USSD Information Flows			
CN#11	23.078	3.7.0	268r1	R99	3.8.0	Correction of error implementing CR 23.078- 118r2			
CN#11	23.078	3.7.0	269r4	R99	3.8.0	Correction of reference			
CN#11	23.078	3.7.0	271r1	R99	3.8.0	Correction on GPRS related information flows			
CN#11	23.078	3.7.0	272	R99	3.8.0	Corrections to Information Flow Definitions			
CN#11	23.078	3.7.0	273r1	R99	3.8.0	Correction of the Location Information IE			
CN#11	23.078	3.7.0	274	R99	3.8.0	Correction of Interactions with Call Barring in CAMEL Phase 3.			
CN#11	23.078	3.7.0	279	R99	3.8.0	Correction of Triggering after Call Gapping in CAMEL Phase 3.			
CN#11	23.078	3.7.0	280r1	R99	3.8.0	Correction of SDL Set_Notification_Type			
CN#11	23.078	3.7.0	282r1	R99	3.8.0	Correction to vendor/operator specific GPRS charging-response timer handling			
CN#11	23.078	3.7.0	283	R99	3.8.0	Marking of Location Number in Initial DP SMS as "Conditional"			
CN#11	23.078	3.7.0	284r1	R99	3.8.0	Correction on checking DP criteria and sending VT/T-CSI			
CN#11	23.078	3.7.0	285	R99	3.8.0	Correction of Output Signals in Process Reconnected_MT_Call_VLR			
CN#12	23.078	3.8.0	286	R99	3.9.0	GGSN address in SGSN to SCP interface			
CN#12	23.078	3.8.0	288r1	R99	3.9.0	Mapping of Call Forwarding parameters from CAP-Connect to ISUP-IAM and CAP- InitialDP			
CN#12	23.078	3.8.0	290	R99	3.9.0	Correction of error implementing CR 23.078- 181r2			
CN#12	23.078	3.8.0	292r1	R99	3.9.0	Handling of second SIFOC			
CN#12	23.078	3.8.0	294r1	R99	3.9.0	Correction to GPRS SDL: no state transition			
						for QoS-induced ACR-GPRS			

	Change history								
TSG CN#	Spec	Version	CR	<phase></phase>	New Version	Subject/Comment			
CN#12	23.078	3.8.0	295r1	R99	3.9.0	Correction on the call-Diversion-Treatment- Indicator at the GMSC			
CN#12	23.078	3.8.0	301	R99	3.9.0	CAMEL Capability Handling in GPRS-CSI			
CN#12	23.078	3.8.0	308	R99	3.9.0	Correction to PDP Context DP description table (table 6.2)			
CN#12	23.078	3.8.0	306r1	R99	3.9.0	Correction for the CAMEL3 ACR-GPRS parameter range problem (roll-over)			
CN#13	23.078	3.9.0	310r1	R99	3.10.0	Correction of error implementing CR 23.078- 194r3			
CN#13	23.078	3.9.0	312r2	R99	3.10.0	Possible information in Initial DP			
CN#13	23.078	3.9.0	317r1	R99	3.10.0	Correction of CUG information handling			
CN#14	23.078	3.10.0	322r1	R99	3.11.0	Handling of Reconnect on the MSC-VLR Interface			
CN#14	23.078	3.10.0	324r1	R99	3.11.0	Indication of deletion of CSI in Notify Subscriber Data Change			
CN#14	23.078	3.10.0	328r1	R99	3.11.0	Clarification of the CUG data used in IDP			
CN#14	23.078	3.10.0	331r1	R99	3.11.0	TDP3 triggering criterion in MO case			
CN#14	23.078	3.10.0	333r2	R99	3.11.0	Guidance to the SCI operation if the subscriber or the VPLMN do not support AoC service			
CN#14	23.078	3.10.0	334	R99	3.11.0	Inclusion of D-CSI in arming/disarming mechanism			
CN#14	23.078	3.10.0	335r2	R99	3.11.0	Clarification on ATM			
CN#14	23.078	3.10.0	336r1	R99	3.11.0	Clarification on NSCD when data is withdrawn			
CN#14	23.078	3.10.0	338	R99	3.11.0	Correction of SDL to text extention			
CN#14	23.078	3.10.0	340r2	R99	3.11.0	Introduction of SMS Reference Number			
CN#14	23.078	3.10.0	345	R99	3.11.0	Correction to Procedure "Handle_AC" (missing check box exit)			
CN#14	23.078	3.10.0	346r1	R99	3.11.0	Corrections in the Call Information Report/Request operation			
CN#14	23.078	3.10.0	347	R99	3.11.0	Tccd shall be stopped in procedure Handle_ACR			
CN#14	23.078	3.10.0	348	R99	3.11.0	Correction to ECT Treatment Indicator description			
CN#14	23.078	3.10.0	351	R99	3.11.0	Reporting QoS changes shall not be restricted to "User initiated" QoS changes			
CN#14	23.078	3.10.0	352r1	R99	3.11.0	Guidance to the usage of SCI-GPRS in the case of no support of AoC			
CN#14	23.078	3.10.0	355r1	R99	3.11.0	Clarification on Connect and ContinueWithArgument about the SII2			
CN#14	23.078	3.10.0	359r1	R99	3.11.0	Clarification on ATM about simultaneous SS modifications			
CN#14	23.078	3.10.0	363r4	R99	3.11.0	Clarification: use of SS-Code in ATM, ATSI and NSDC			
CN#15	23.078	3.11.0	372r1	R99	3.12.0	Clarification on NP check at DP2			
CN#15	23.078	3.11.0	373r2	R99	3.12.0	Clarification on national values of the Called Party Number's Nature of Address field			
CN#15	23.078	3.11.0	374	R99	3.12.0	Correction to GPRS Dialogue Handler			
CN#15	23.078	3.11.0	376r1	R99	3.12.0	Correction to Advice of Charge for MT calls			
CN#15	23.078	3.11.0	378	R99	3.12.0	Exact wordings for Apply Charging and Apply Charging Report in GPRS			
CN#15	23.078	3.11.0	380	R99	3.12.0	FCI handling harmonisation			
CN#15	23.078	3.11.0	382r1	R99	3.12.0	The waiting for new AC timers			
CN#15	23.078	3.11.0	384r1	R99	3.12.0	Handling Disconnect From IP Forbidden IE in Play Announcement and Prompt And Collect User Information IFs			
CN#15	23.078	3.11.0	386	R99	3.12.0	Correction: CSI handling at several FEs			
CN#15	23.078	3.11.0	390r1	R99	3.12.0	MSISDN to be made available to MSC			

Change history								
TSG CN#	Spec	Version	CR	<phase></phase>	New Version	Subject/Comment		
CN#16	23.078	3.12.0	395r1	R99	3.13.0	Correction of EventReportGPRS parameter QOS		
CN#16	23.078	3.12.0	397r2	R99	3.13.0	Clarifications on ATM-req/ATM-ack		
CN#16	23.078	3.12.0	398r1	R99	3.13.0	Clarification in the case multiple RRBs are sent for a DP		
CN#16	23.078	3.12.0	405r1	R99	3.13.0	Corrections to CTR and ETC Procedures		
CN#16	23.078	3.12.0	408r2	R99	3.13.0	Correction on the usage of PDP Id for GPRS Control		

History

Document history					
V3.3.0	January 2000	Publication			
V3.4.0	March 2000	Publication			
V3.5.0	June 2000	Publication			
V3.6.0	September 2000	Publication			
V3.7.0	December 2000	Publication			
V3.8.0	March 2001	Publication			
V3.9.0	June 2001	Publication			
V3.10.0	September 2001	Publication			
V3.11.0	December 2001	Publication			
V3.12.0	March 2002	Publication			
V3.13.0	June 2002	Publication			