
ETSI TS 123 078 V8.0.0 (2009-01)

Technical Specification

Digital cellular telecommunications system (Phase 2+); Universal Mobile Telecommunications System (UMTS); LTE; Customized Applications for Mobile network Enhanced Logic (CAMEL) Phase X; Stage 2 (3GPP TS 23.078 version 8.0.0 Release 8)



Reference

RTS/TSGC-0423078v800

Keywords

GSM, LTE, UMTS

ETSI

650 Route des Lucioles F-06921 Sophia Antipolis Cedex - FRANCE

Tel.: +33 4 92 94 42 00 Fax: +33 4 93 65 47 16

Siret N° 348 623 562 00017 - NAF 742 C Association à but non lucratif enregistrée à la Sous-Préfecture de Grasse (06) N° 7803/88

Important notice

Individual copies of the present document can be downloaded from: http://www.etsi.org

The present document may be made available in more than one electronic version or in print. In any case of existing or perceived difference in contents between such versions, the reference version is the Portable Document Format (PDF). In case of dispute, the reference shall be the printing on ETSI printers of the PDF version kept on a specific network drive within ETSI Secretariat.

Users of the present document should be aware that the document may be subject to revision or change of status. Information on the current status of this and other ETSI documents is available at <u>http://portal.etsi.org/tb/status/status.asp</u>

If you find errors in the present document, please send your comment to one of the following services: http://portal.etsi.org/chaircor/ETSI_support.asp

Copyright Notification

No part may be reproduced except as authorized by written permission. The copyright and the foregoing restriction extend to reproduction in all media.

> © European Telecommunications Standards Institute 2009. All rights reserved.

DECTTM, **PLUGTESTSTM**, **UMTSTM**, **TIPHON**TM, the TIPHON logo and the ETSI logo are Trade Marks of ETSI registered for the benefit of its Members.

3GPP[™] is a Trade Mark of ETSI registered for the benefit of its Members and of the 3GPP Organizational Partners.

LTE[™] is a Trade Mark of ETSI currently being registered

for the benefit of its Members and of the 3GPP Organizational Partners.

GSM® and the GSM logo are Trade Marks registered and owned by the GSM Association.

Intellectual Property Rights

IPRs essential or potentially essential to the present document may have been declared to ETSI. The information pertaining to these essential IPRs, if any, is publicly available for **ETSI members and non-members**, and can be found in ETSI SR 000 314: "Intellectual Property Rights (IPRs); Essential, or potentially Essential, IPRs notified to ETSI in respect of ETSI standards", which is available from the ETSI Secretariat. Latest updates are available on the ETSI Web server (http://webapp.etsi.org/IPR/home.asp).

Pursuant to the ETSI IPR Policy, no investigation, including IPR searches, has been carried out by ETSI. No guarantee can be given as to the existence of other IPRs not referenced in ETSI SR 000 314 (or the updates on the ETSI Web server) which are, or may be, or may become, essential to the present document.

Foreword

This Technical Specification (TS) has been produced by ETSI 3rd Generation Partnership Project (3GPP).

The present document may refer to technical specifications or reports using their 3GPP identities, UMTS identities or GSM identities. These should be interpreted as being references to the corresponding ETSI deliverables.

The cross reference between GSM, UMTS, 3GPP and ETSI identities can be found under <u>http://webapp.etsi.org/key/queryform.asp</u>.

Contents

| Foreword2 |
|--|
| Foreword |
| 1 Scope 20 1.1 Support of partial implementation of CAMEL phase 4 |
| 1.1.1 CAMEL Phase 4 CSIs 21 1.1.2 CAMEL Phase 4 Functionalities 21 |
| 2 References |
| 3 Definitions and abbreviations |
| 3.1 Definitions 26 3.2 Abbreviations 28 |
| |
| 4 Circuit switched Call Control |
| 4.1 Arcintecture |
| 4.1.2 Interfaces defined for CAMEL |
| 4.1.2.1 HLR - VLR interface |
| 4.1.2.2 GMSC - HLR interface |
| 4.1.2.3 GMSC - gsmSSF interface |
| 4.1.2.4 gsmSSF - gsmSCF interface |
| 4.1.2.5 MSC - gsmSSF interface |
| 4.1.2.6 gsmSCF - HLR interface |
| 4.1.2.7 gsmSCF - gsmSRF interface |
| 4.1.2.8 GMSC - MSC interface |
| 4.2Detection Points (DPs)324.2.1Definition and description32 |
| 4.2.1 Definition and description 4.2.1.1 Arming/disarming mechanism 32 |
| 4.2.1.2 Criteria |
| 4.2.1.2.1 Criteria at DP Collected_Info |
| 4.2.1.2.2 Criteria at DP Analysed_Information |
| 4.2.1.2.2.1 General |
| 4.2.1.2.2.2 Removal of information significant to the serving entity |
| 4.2.1.2.2.3 Number comparison |
| 4.2.1.2.3 Criteria at DP Route_Select_Failure |
| 4.2.1.2.4 Criteria at DP Terminating_Attempt_Authorised |
| 4.2.1.2.5 Criteria at DP T_Busy and T_No_Answer 37 4.2.1.3 Relationship 37 |
| 4.2.1.5 Relationship |
| 4.3 Description of CAMEL Subscriber Data |
| 4.3.1 Originating CAMEL Subscription Information (O-CSI) |
| 4.3.1.1 TDP List |
| 4.3.1.2 gsmSCF address |
| 4.3.1.3 Service Key |
| 4.3.1.4 Default Call Handling |
| 4.3.1.5 DP criteria |
| 4.3.1.6 CAMEL Capability Handling |
| 4.3.1.7 CSI state |
| 4.3.1.8Notification flag394.3.2Dialled Service CAMEL Subscription Information (D-CSI)39 |
| 4.3.2.1 DP criteria |
| 4.3.2.2 gsmSCF address |
| 4.3.2.3 Service Key |
| 4.3.2.4 Default Call Handling |
| 4.3.2.5 CAMEL Capability Handling |

| 4.3.2.6 | CSI state | |
|-------------|---|----|
| 4.3.2.7 | Notification flag | |
| 4.3.3 | Network CAMEL Service Information (N-CSI) | |
| 4.3.4 | Translation Information Flag CAMEL Subscription Information (TIF-CSI) | |
| 4.3.4.1 | Translation Information Flag | |
| 4.3.4.2 | Notification flag | |
| 4.3.5 | Terminating CAMEL Subscription Information (in the GMSC) (T-CSI) | |
| 4.3.5.1 | TDP List | |
| 4.3.5.2 | gsmSCF address | |
| 4.3.5.3 | Service Key | |
| 4.3.5.4 | Default Call Handling | |
| 4.3.5.5 | DP criteria | |
| 4.3.5.6 | CAMEL Capability Handling | |
| 4.3.5.7 | CSI state | |
| 4.3.5.8 | Notification flag | |
| 4.3.6 | VMSC Terminating CAMEL Subscription Information (VT-CSI) | |
| 4.3.6.1 | TDP List | |
| 4.3.6.2 | gsmSCF address | |
| 4.3.6.3 | Service Key | |
| 4.3.6.4 | Default Call Handling | |
| 4.3.6.5 | | |
| 4.3.6.6 | DP criteria | |
| | CAMEL Capability Handling | |
| 4.3.6.7 | CSI state | |
| 4.3.6.8 | Notification flag | |
| 4.3.7 | Other CAMEL data | |
| 4.3.7.1 | Location information/Subscriber state Interrogation | |
| 4.3.7.2 | gsmSCF address list for CSI | |
| 4.3.8 | Trunk Originated CAMEL Service Information (TO-CSI) | |
| | Description of CAMEL BCSMs | |
| 4.4.1 | General Handling | |
| 4.4.2 | Originating Basic Call State Model (O-BCSM) | |
| 4.4.2.1 | Description of O-BCSM | |
| 4.4.2.1.1 | Description of the call model (PICs) | |
| 4.4.2.1.1.1 | O_Null & Authorise_Origination_Attempt_Collect_Info | |
| 4.4.2.1.1.2 | Analyse_Information | |
| 4.4.2.1.1.3 | Routing | |
| 4.4.2.1.1.4 | O_Alerting | |
| 4.4.2.1.1.5 | O_Active | |
| 4.4.2.1.1.6 | O_Exception | |
| 4.4.3 | Terminating Basic Call State Model (T-BCSM) | 49 |
| 4.4.3.1 | Description of T-BCSM | 49 |
| 4.4.3.1.1 | Description of the call model (PICs) | 50 |
| 4.4.3.1.1.1 | T_Null | 50 |
| 4.4.3.1.1.2 | Terminating Call Handling | 51 |
| 4.4.3.1.1.3 | T_Alerting | |
| 4.4.3.1.1.4 | T_Active | |
| 4.4.3.1.1.5 | T_Exception | 53 |
| 4.4.4 | Rules for Implicit Disarming of Event Detection Points | 53 |
| 4.4.5 | BCSM Modelling of Call Scenarios | 55 |
| 4.4.5.1 | Mobile Originated Call | 55 |
| 4.4.5.2 | Mobile Terminated Call at the GMSC or VMSC | |
| 4.4.5.3 | Call Forwarding at the GMSC or VMSC | |
| 4.4.5.4 | gsmSCF Initiated Call | |
| 4.4.5.5 | Trunk Originated Call | |
| 4.4.6 | Leg Handling | |
| 4.4.6.1 | Leg is created | |
| 4.4.6.2 | Leg continues to exist | |
| 4.4.6.3 | Leg is released | |
| 4.4.6.4 | Leg is moved | |
| | Procedures for CAMEL | |
| 4.5.1 | Overall SDL architecture | |
| 4.5.2 | Handling of mobile originated calls | |
| 1.3.2 | Handling of moone offgmated cans | |

| 4.5.2.1 | Handling of mobile originated calls in the originating MSC | 65 |
|--------------------|---|------|
| 4.5.2.1.1 | Actions of the MSC on receipt of Int_Error | |
| 4.5.2.1.2 | Actions of the MSC on receipt of Int_Continue | |
| 4.5.2.1.3 | Actions of the MSC on receipt of Int_Continue_With_Argument | 66 |
| 4.5.2.1.4 | Actions of the MSC on receipt of Int_Connect | 66 |
| 4.5.2.1.5 | Actions of the MSC on receipt of Int_Release_Call | |
| 4.5.2.1.6 | Actions of the MSC on receipt of Int_Disconnect_Leg (Leg 2) | |
| 4.5.2.1.7 | Actions of the MSC on receipt of Int_Apply_Warning_Tone | |
| 4.5.2.1.8 | Action of the MSC in procedure CAMEL_OCH_MSC_ANSWER | |
| 4.5.2.1.9 | Action of the MSC in procedure CAMEL_OCH_ETC | |
| 4.5.2.1.10 | Procedure CAMEL_OCH_LEG1_MSC | 68 |
| 4.5.2.1.11 | Process CAMEL_O_CHANGE_OF_POSITION_MSC | |
| 4.5.2.1.12 | Procedure CAMEL_Start_TNRy | |
| 4.5.2.2 | Handling of mobile originating calls in the originating VLR | |
| 4.5.3 | Retrieval of routeing information | |
| 4.5.3.1 | Retrieval of routeing information in the GMSC | |
| 4.5.3.1.1 | Action of the GMSC on receipt of Int_Release_Call | |
| 4.5.3.1.2 | Action of the GMSC on receipt of Int_Error | |
| 4.5.3.1.3 | Action of the GMSC on receipt of Int_Continue | |
| 4.5.3.1.4 | Action of the GMSC on receipt of Int_Continue_With_Argument | |
| 4.5.3.1.5 | Action of the GMSC on receipt of Int_Connect | 152 |
| 4.5.3.1.6 | Action of the GMSC on receipt of Send_Routeing_Info Negative Response (in state | |
| | Wait_For_Routeing_Info_2) | 153 |
| 4.5.3.1.7 | Action of the GMSC on receipt of Send_Routeing_Info ack with MSRN (in state | 1 50 |
| 45010 | Wait_For_Routeing_Info_2) | 153 |
| 4.5.3.1.8 | Action of the GMSC on receipt of Send_Routeing_Info ack with FTN (in state | 1.50 |
| 45210 | Wait_For_Routeing_Info_2) | 153 |
| 4.5.3.1.9 | Action of the GMSC on receipt of Send_Routeing_Info ack with O-CSI and/or D-CSI and | 1.50 |
| 4 5 3 1 10 | FTN (at state Wait_For_Routeing_Info_2) | |
| 4.5.3.1.10 | Action of the GMSC in procedure CAMEL_MT_ETC | |
| 4.5.3.1.11 | Action of the GMSC in procedure CAMEL_MT_GMSC_Notify_CF | |
| 4.5.3.1.12 | Action of the MSC on receipt of Int_Disconnect_Leg (Leg 2) | 153 |
| 4.5.3.2 4.5.3.3 | Retrieval of routeing information in the HLR. | |
| 4.5.5.5 | Handling of provide roaming number request in the VLR Handling of mobile terminating calls | |
| 4.5.4.1 | Handling of mobile terminating calls in the terminating VMSC | |
| 4.5.4.1 | Action of the VMSC in procedure CAMEL_MT_VMSC_Notify_CF | |
| 4.5.4.1.2 | Action of MSC on receipt of Int_Disconnect_Leg (Leg 2) | |
| 4.5.4.1.3 | Procedure CAMEL_ICH_LEG2_MSC | |
| 4.5.4.1.4 | Process CAMEL_T_CHANGE_OF_POSITION_MSC | |
| 4.5.4.2 | Handling of mobile terminating calls in the VLR | |
| 4.5.5 | Handling of forwarded calls | |
| 4.5.5.1 | Procedure CAMEL_CF_MSC_INIT: handling of Int_Continue_With_Argument | |
| 4.5.5.2 | Procedure CAMEL_CF_MSC_INIT: handling of Int_Connect | |
| 4.5.5.3 | Procedure CAMEL_CF_MSC_INIT: handling of Int_Disconnect_Leg (Leg 2) | |
| 4.5.5.4 | Action of the MSC in procedure CAMEL_CF_MSC_ANSWER | |
| 4.5.5.5 | Action of the MSC in procedure CAMEL_CF_ETC | |
| 4.5.6 | Handling of gsmSCF initiated calls | |
| 4.5.6.1 | Handling of gsmSCF initiated calls in the MSC | |
| 4.5.6.1.1 | Actions of the MSC on receipt of Int_Error | |
| 4.5.6.1.2 | Actions of the MSC on receipt of Int_Continue | |
| 4.5.6.1.3 | Actions of the MSC on receipt of Int_Continue_With_Argument | |
| 4.5.6.1.4 | Actions of the MSC on receipt of Int_Disconnect_Leg | |
| 4.5.6.1.5 | Actions of the MSC on receipt of Int_Release_Call | |
| 4.5.6.2 | Handling of gsmSCF initiated calls in the VLR | |
| 4.5.7 | Handling of mobile calls in the gsmSSF | |
| 4.5.7.1 | Call duration control | 326 |
| 4.5.7.1.1 | Information flow for call duration control | |
| 4.5.7.1.2 | Audible indicators for call duration control | |
| 4.5.7.2 | The gsmSCF control of e-values | 329 |
| 4.5.7.2.1 | Procedure Handle_SCI | |
| 4.5.7.2.2 | Process Tsw_For_SCI | 330 |

| 4.5.7.3 | Behaviour of the gsmSSF in the process CS_gsmSSF | 333 |
|----------------------|--|------|
| 4.5.7.3.1 | Actions of the gsmSSF on receipt of CAP_Request_Report_BCSM_Event (in the state | |
| | Waiting_For_Instructions) | |
| 4.5.7.3.2 | Actions of the gsmSSF on receipt of CAP_Continue (in the state Waiting_For_Instructions) | |
| 4.5.7.3.3 | Actions of the gsmSSF on receipt of CAP_Release_Call (in the state Monitoring) | .333 |
| 4.5.7.3.4 | Actions of the gsmSSF on receipt of Int_DP_T_Busy or Int_DP_T_No_Answer including the | 222 |
| 4 5 7 4 | parameter Call Forwarded (in the state Monitoring) | |
| 4.5.7.4 | Outstanding Request Counter and Rules for CAMEL | |
| 4.5.7.5 | Process CS_gsmSSF and procedures | |
| 4.5.7.6 4.5.7.7 | Process gsmSSF_SSME_FSM and procedures | |
| 4.5.7.7 | Process CSA_gsmSSF and procedures Assisting case | |
| 4.5.9 | Procedure CAMEL_Provide_Subscriber_Info | |
| 4.5.10 | CAMEL specific handling of location updating and data restoration | |
| 4.5.11 | Cross phase compatibility | |
| 4.5.12 | Handling of North American Carrier Information | |
| 4.5.13 | Handling of trunk originated calls | |
| 4.5.13.1 | Procedure CAMEL_TOC_Dialled_Services | |
| 4.5.13.2 | Procedure CAMEL_TOC_MSC_INIT | |
| 4.5.13.3 | Procedure CAMEL_NDS_TOC_INIT | |
| 4.5.13.4 | Procedure CAMEL_TOC_LEG1_MSC | |
| 4.6 | Description of information flows | |
| 4.6.1 | gsmSSF to gsmSCF information flows | |
| 4.6.1.1 | Activity Test ack | 475 |
| 4.6.1.1.1 | Description | 475 |
| 4.6.1.1.2 | Information Elements | 475 |
| 4.6.1.2 | Apply Charging Report | |
| 4.6.1.2.1 | Description | |
| 4.6.1.2.2 | Information Elements | |
| 4.6.1.3 | Call Information Report | |
| 4.6.1.3.1 | Description | |
| 4.6.1.3.2 | Information Elements | |
| 4.6.1.4.1 | Disconnect Leg ack Description | |
| 4.6.1.4.2 | Information Elements | |
| 4.6.1.5 | Entity Released | |
| 4.6.1.5.1 | Description | |
| 4.6.1.5.2 | Information Elements | |
| 4.6.1.6 | Event Report BCSM | |
| 4.6.1.6.1 | Description | 477 |
| 4.6.1.6.2 | Information Elements | 477 |
| 4.6.1.7 | Initiate Call Attempt ack | |
| 4.6.1.7.1 | Description | 481 |
| 4.6.1.7.2 | Information Elements | |
| 4.6.1.8 | Initial DP | |
| 4.6.1.8.1 | Description | |
| 4.6.1.8.2 | Information Elements | |
| 4.6.1.9 4.6.1.9.1 | Move Leg ack | |
| 4.6.1.9.1 | Description Information Elements | |
| 4.6.1.10 | Split Leg ack | |
| 4.6.1.10.1 | Description | |
| 4.6.1.10.2 | | |
| 4.6.2 | gsmSCF to gsmSSF information flows | |
| 4.6.2.1 | Activity Test. | |
| 4.6.2.1.1 | Description | |
| 4.6.2.1.2 | Information Elements | |
| 4.6.2.2 | Apply Charging | |
| 4.6.2.2.1 | Description | |
| 4.6.2.2.2 | Information Elements | |
| 4.6.2.3 | Call Gap | |
| 4.6.2.3.1 | Description | 490 |

| 4 < 2 2 2 | Information Elements | 400 |
|--------------------------|--|-------|
| 4.6.2.3.2 4.6.2.4 | Information Elements Call Information Request | |
| 4.6.2.4.1 | Description | |
| 4.6.2.4.2 | Information Elements | |
| 4.6.2.5 | Cancel | |
| 4.6.2.5.1 | Description | |
| 4.6.2.5.2 | Information Elements | |
| 4.6.2.5A | Collect Information | |
| 4.6.2.5A.1 | Description | |
| 4.6.2.5A.2 | Information Elements | |
| 4.6.2.6 | Connect | |
| 4.6.2.6.1 | Description | |
| 4.6.2.6.2 | Information Elements | |
| 4.6.2.7 | Connect To Resource | |
| 4.6.2.7.1 | Description | |
| 4.6.2.7.2 | Information Elements | |
| 4.6.2.8 | Continue | |
| 4.6.2.8.1 | Description | |
| 4.6.2.8.2 | Information Elements | |
| 4.6.2.9 | Continue With Argument | |
| 4.6.2.9.1 4.6.2.9.2 | Description Information Elements | |
| 4.6.2.9.2 | | |
| 4.6.2.10 | Disconnect Forward Connection Description | |
| 4.6.2.10.1 | Information Elements | |
| 4.6.2.11 | Disconnect Forward Connection With Argument | |
| 4.6.2.11.1 | Disconnect Forward Connection with Argument | |
| 4.6.2.11.2 | Information Elements | |
| 4.6.2.12 | Disconnect Leg | |
| 4.6.2.12.1 | Description | |
| 4.6.2.12.2 | Information Elements | |
| 4.6.2.13 | Establish Temporary Connection | |
| 4.6.2.13.1 | Description | |
| 4.6.2.13.2 | Information Elements | |
| 4.6.2.14 | Furnish Charging Information | |
| 4.6.2.14.1 | Description | |
| 4.6.2.14.2 | Information Elements | |
| 4.6.2.15 | Initiate Call Attempt | |
| 4.6.2.15.1 | Description | |
| 4.6.2.15.2 | Information Elements | |
| 4.6.2.16 | Move Leg | |
| 4.6.2.16.1 | Description | |
| 4.6.2.16.2 | Information Elements | |
| 4.6.2.17 | Play Tone | |
| 4.6.2.17.1 4.6.4.17.2 | Description Information Elements | |
| 4.6.2.18 | Release Call | |
| 4.6.2.18 | Description | |
| 4.6.2.18.2 | Information Elements | |
| 4.6.2.19 | Request Report BCSM Event | |
| 4.6.2.19.1 | Description | |
| 4.6.2.19.2 | Information Elements | |
| 4.6.2.20 | Reset Timer | |
| 4.6.2.20.1 | Description | |
| 4.6.2.20.2 | Information Elements | |
| 4.6.2.21 | Send Charging Information | |
| 4.6.2.21.1 | Description | |
| 4.6.2.21.2 | Information Elements | |
| 4.6.2.22 | Split Leg | |
| 4.6.2.22.1 | Description | |
| 4.6.2.22.2 | Information Elements | |
| 4.6.3 | Optional (Service logic dependent) gsmSCF to gsmSRF information flow | vs507 |

| 4.6.3.1 | Activity Test | |
|----------------------|---|-----|
| 4.6.3.1.1 | Description | |
| 4.6.3.1.2 | Information Elements | |
| 4.6.3.2 | Cancel | |
| 4.6.3.2.1 | Description | |
| 4.6.3.2.2 | Information Elements | |
| 4.6.3.3 | Play Announcement | |
| 4.6.3.3.1 | Description | |
| 4.6.3.3.2 4.6.3.4 | Information Elements | |
| 4.6.3.4.1 | Prompt And Collect User Information Description | |
| 4.6.3.4.2 | Information Elements | |
| 4.6.4 | gsmSRF to gsmSCF information flows | |
| 4.6.4.1 | Activity Test ack | |
| 4.6.4.1.1 | Description | |
| 4.6.4.1.2 | Information Elements | |
| 4.6.4.2 | Assist Request Instructions | |
| 4.6.4.2.1 | Description | |
| 4.6.4.2.2 | Information Elements | |
| 4.6.4.3 | Prompt And Collect User Information ack | |
| 4.6.4.3.1 | Description | |
| 4.6.4.3.2 | Information Elements | |
| 4.6.4.4 | Specialized Resource Report | |
| 4.6.4.4.1 | Description | |
| 4.6.4.4.2 | Information Elements | |
| 4.6.5 | gsmSCF to Assisting SSF information flows | |
| 4.6.5.1 | Activity Test | |
| 4.6.5.1.1 | Description | |
| 4.6.5.1.2 | Information Elements | |
| 4.6.5.2 4.6.5.2.1 | Cancel | |
| 4.6.5.2.1 | Description Information Elements | |
| 4.6.5.3 | Connect To Resource | |
| 4.6.5.3.1 | Description | |
| 4.6.5.4 | Disconnect Forward Connection | |
| 4.6.5.4.1 | Description | |
| 4.6.5.4.2 | Information Elements | |
| 4.6.5.5 | Play Announcement | |
| 4.6.5.5.1 | Description | |
| 4.6.5.6 | Prompt And Collect User Information | |
| 4.6.5.6.1 | Description | 511 |
| 4.6.5.7 | Reset Timer | 511 |
| 4.6.5.7.1 | Description | |
| 4.6.6 | Assisting SSF to gsmSCF information flows | |
| 4.6.6.1 | Activity Test ack | |
| 4.6.6.1.1 | Description | |
| 4.6.6.1.2 | Information Elements | |
| 4.6.6.2 | Assist Request Instructions | |
| 4.6.6.2.1 4.6.6.3 | Description | |
| 4.6.6.3 | Prompt And Collect User Information ack (received information) Description | |
| 4.6.6.4 | | |
| 4.6.6.4.1 | Specialized Resource Report Description | |
| 4.6.7 | HLR to VLR information flows | |
| 4.6.7.1 | Delete Subscriber Data | |
| 4.6.7.1.1 | Description | |
| 4.6.7.1.2 | Information Elements | |
| 4.6.7.2 | Insert Subscriber Data | |
| 4.6.7.2.1 | Description | |
| 4.6.7.2.2 | Information Elements | |
| 4.6.7.3 | Provide Subscriber Info | |
| | | |

| 4.6.7.4 | Provide Roaming Number | 513 |
|------------|---|-----|
| 4.6.7.4.1 | Description | |
| 4.6.7.4.2 | Information Elements | |
| 4.6.8 | | |
| | VLR to HLR information flows | |
| 4.6.8.1 | Insert Subscriber Data ack | |
| 4.6.8.1.1 | Description | |
| 4.6.8.1.2 | Information Elements | |
| 4.6.8.2 | Provide Subscriber Info ack | |
| 4.6.8.2.1 | Description | 515 |
| 4.6.8.3 | Update Location | 515 |
| 4.6.8.3.1 | Description | 515 |
| 4.6.8.3.2 | Information Elements | 515 |
| 4.6.8.4 | Restore Data | |
| 4.6.8.4.1 | Description | |
| 4.6.8.4.2 | Information Elements | |
| 4.6.9 | HLR to GMSC information flows | |
| 4.6.9.1 | Send Routeing Info ack | |
| 4.6.9.1.1 | Description | |
| | | |
| 4.6.9.1.2 | Information Elements | |
| 4.6.10 | GMSC to HLR information flows | |
| 4.6.10.1 | Send Routeing Info | |
| 4.6.10.1.1 | Description | |
| 4.6.10.1.2 | Information Elements | |
| 4.6.11 | VMSC to GMSC information flows | |
| 4.6.11.1 | Resume Call Handling | 518 |
| 4.6.11.1.1 | Description | 518 |
| 4.6.11.1.2 | Information Elements | 518 |
| 4.6.12 | MSC to VLR information flows | 518 |
| 4.6.12.1 | Send Info For ICA | |
| 4.6.12.1.1 | Description | |
| 4.6.12.1.2 | Information Elements | |
| 4.6.12.2 | Send Info For Incoming Call. | |
| 4.6.12.2.1 | Description | |
| 4.6.12.2.2 | Information Elements | |
| 4.6.12.3 | Send Info For MT Reconnected Call | |
| 4.6.12.3.1 | | |
| | Description | |
| 4.6.12.3.2 | Information Elements | |
| 4.6.12.4 | Send Info For Outgoing Call | |
| 4.6.12.4.1 | Description | |
| 4.6.12.4.2 | Information Elements | |
| 4.6.12.5 | Send Info For Reconnected Call | |
| 4.6.12.5.1 | Description | |
| 4.6.12.5.2 | Information Elements | |
| 4.6.13 | VLR to MSC information flows | |
| 4.6.13.1 | Complete Call | |
| 4.6.13.1.1 | Description | |
| 4.6.13.1.2 | Information Elements | |
| 4.6.13.2 | Continue CAMEL Handling | |
| 4.6.13.2.1 | Description | |
| 4.6.13.2.2 | Information Elements | |
| 4.6.13.3 | | |
| | Process Call Waiting | |
| 4.6.13.3.1 | Description | |
| 4.6.13.3.2 | Information Elements | |
| 4.6.13.4 | Send Info For ICA negative response | |
| 4.6.13.4.1 | Description | |
| 4.6.13.4.2 | Information Elements | |
| 4.6.13.5 | Send Info For Incoming Call ack | |
| 4.6.13.5.1 | Description | |
| 4.6.13.5.1 | Information Elements | |
| 4.6.13.6 | Send Info For Incoming Call negative response | |
| 4.6.13.6.1 | Description | |
| 4.6.13.6.2 | Information Elements | |

| 1 < 12 7 | | 500 |
|----------------------------|--|-----|
| 4.6.13.7 | Send Info For MT Reconnected Call ack | |
| 4.6.13.7.1 | Description | |
| 4.6.13.7.2 | Information Elements | |
| 4.6.13.8 | Send Info For MT Reconnected Call negative response | |
| 4.6.13.8.1 | Description | |
| 4.6.13.8.2 | | |
| 4.6.13.9 | Send Info For Reconnected Call ack | |
| 4.6.13.9.1 | | |
| | Description | |
| 4.6.13.9.2 | | |
| 4.6.13.10 | Send Info For Reconnected Call negative response | |
| 4.6.13.10. | 1 | |
| 4.6.13.10. | 2 Information Elements | |
| 4.6.14 | Internal MSC information flows | |
| 4.6.14.1 | Perform Call Forwarding ack | |
| 4.6.14.1.1 | Description | |
| 4.6.14.1.2 | | |
| 4.6.15 | gsmSCF to HLR information flows | |
| 4.6.15.1 | | |
| | Send Routeing Info | |
| 4.6.15.1.1 | Description | |
| 4.6.15.1.2 | | |
| 4.6.16 | HLR to gsmSCF information flows | |
| 4.6.16.1 | Send Routeing Info ack | |
| 4.6.16.1.1 | Description | |
| 4.6.16.2 | Send Routeing Info negative response | |
| 4.6.16.2.1 | Description | |
| 4.7 | Interaction with supplementary services | |
| 4.7.1 | Line identification. | |
| 4.7.2 | | |
| | Call forwarding services | |
| 4.7.2.1 | Registration of Call Forwarding | |
| 4.7.2.2 | Invocation of Call Forwarding | |
| 4.7.2.3 | Invocation of Call Deflection | |
| 4.7.3 | Call Barring services | |
| 4.7.4 | Closed User Group | |
| - - - - - - - - - - | | 520 |
| | SSD to/from gsmSCF | |
| 5.1 | Architecture | |
| 5.1.1 | Functional Entities used for CAMEL | |
| 5.1.2 | Interfaces defined for CAMEL | |
| 5.1.2.1 | gsmSCF - HLR interface | |
| 5.2 | Description of CAMEL Subscriber Data | |
| 5.2.1 | USSD CAMEL Subscription Information (U-CSI) | |
| 5.2.1.1 | Service Code | |
| 5.2.1.2 | gsmSCF address | |
| | | |
| 5.3 | Content of the USSD General CAMEL Service Information (UG-CSI) | |
| 5.3.1 | Service Code | |
| 5.3.2 | gsmSCF address | |
| 5.4 | Procedures | |
| 5.4.1 | MS Initiated USSD | |
| 5.4.2 | gsmSCF Initiated USSD | |
| 5.5 | Description of information flows | |
| 5.5.1 | gsmSCF to HLR information flows | |
| 5.5.1.1 | Unstructured SS Request | |
| 5.5.1.1 | • | |
| | Description | |
| 5.5.1.1.2 | Information Elements | |
| 5.5.1.2 | Unstructured SS Notify | |
| 5.5.1.2.1 | Description | |
| 5.5.1.2.2 | Information Elements | |
| 5.5.1.3 | Process Unstructured SS Data ack | |
| 5.5.1.3.1 | Description | |
| 5.5.1.3.2 | Information Elements | |
| 5.5.1.4 | Process Unstructured SS Request ack | |
| 5.5.1.4.1 | Description | |
| ~ | | |

| 5.5.1.4.2 | 2 Information Elements | |
|----------------|---|-----|
| 5.5.2 | HLR to gsmSCF information flows | |
| 5.5.2.1 | Unstructured SS Request ack | |
| 5.5.2.1.1 | | |
| 5.5.2.1.2 | 2 Information Elements | |
| 5.5.2.2 | Unstructured SS Notify ack | |
| 5.5.2.2.1 | Description | |
| 5.5.2.2.2 | 2 Information Elements | |
| 5.5.2.3 | Process Unstructured SS Data | |
| 5.5.2.3.1 | Description | |
| 5.5.2.3.2 | 2 Information Elements | |
| 5.5.2.4 | Process Unstructured SS Request | |
| 5.5.2.4.1 | Description | |
| 5.5.2.4.2 | 2 Information Elements | |
| 5.5.2.5 | Begin Subscriber Activity | |
| 5.5.2.5.1 | | |
| 5.5.2.5.2 | 2 Information Elements | |
| 6 6 | | 522 |
| 6 C 6.1 | GPRS interworking | |
| 6.1.1 | Functional Entities used for CAMEL | |
| 6.1.2 | Interfaces defined for CAMEL | |
| 6.1.2.1 | SGSN - gprsSSF interface | |
| 6.1.2.2 | | |
| 6.1.2.3 | gprsSSF - gsmSCF interface HLR - SGSN interface | |
| 6.2 | Detection Points (DPs) | |
| 6.2.1 | | |
| 6.2.2 | Definition and description Relationship, DP processing rules and GPRS dialogue | |
| 6.3 | Description of CAMEL Subscriber Data | |
| 6.3.1 | GPRS CAMEL Subscription Information (GPRS-CSI) | |
| 6.3.1.1 | gsmSCF Address | |
| 6.3.1.2 | • | |
| 6.3.1.2 | Service Key Default GPRS Handling | |
| 6.3.1.4 | TDP List | |
| 6.3.1.5 | CAMEL Capability Handling | |
| 6.3.1.6 | CSI state | |
| 6.3.1.7 | Notification flag | |
| 6.3.2 | gsmSCF address list for CSI | |
| 6.4 | Description of CAMEL State Models | |
| | General Handling | |
| 6.4.1 6.4.2 | GPRS Attach/Detach State Model | |
| 6.4.2.1 | Description of the Attach/Detach model (PIAs) | |
| 6.4.2.1.1 | | |
| 6.4.2.1.2 | | |
| 6.4.3 | GPRS PDP Context State Model | |
| 6.4.3.1 | Description of the PDP Context model (PIAs) | |
| 6.4.3.1.1 | • | |
| 6.4.3.1.2 | | |
| 6.4.3.1.3 | 1 | |
| 6.4.3.1.4 | | |
| 6.4.4 | GPRS CAMEL Scenarios | |
| 6.4.4.1 | GPRS CAMEL Scenario 1 | |
| 6.4.4.2 | GPRS CAMEL Scenario 2 | |
| 6.4.5 | SGSN Routeing Area Update | |
| 6.4.5.1 | Intra-SGSN Routeing Area Update | |
| 6.4.5.2 | Inter-SGSN Routeing Area Update | |
| 6.4.6 | Rules for Implicit Disarming of Detection Points | |
| 6.5 | Procedures for CAMEL GPRS. | |
| 6.5.1 | Overall SDL Architecture | |
| 6.5.2 | Handling GPRS in the SGSN | |
| 6.5.2.1 | Actions of the SGSN on receipt of Int_Error | |
| 6.5.2.2 | Actions of the SGSN on receipt of Int_Entor | |
| | · · · · · · · · · · · · · · · · · · · | |

| 6.5.2.3 | Handling of GPRS Attach/Detach | |
|--------------|--|-----|
| 6.5.2.4 | Handling of GPRS Routeing Area Update | |
| 6.5.2.5 | Handling of PDP Context establishment and deactivation | |
| 6.5.3 | Handling GPRS in the gprsSSF | |
| 6.5.3.1 | Process GPRS_SSF | |
| 6.5.3.2 | Process GPRS_Dialogue_Handler | |
| 6.5.3.3 | Procedure Handle_AC_GPRS | |
| 6.5.3.4 | Procedure Handle_ACR_GPRS | |
| 6.5.3.5 | Procedure Complete_FCI_Record_GPRS | |
| 6.5.3.6 | Procedure Handle_SCI_GPRS | |
| 6.5.3.6.1 | Handling of SCI_GPRS for the Session | |
| 6.5.3.6.2 | Handling of SCI_GPRS for a PDP Context | |
| 6.5.3.7 | Procedure Handle_PDP_Acknowledgement | |
| 6.5.3.8 | GPRS duration and volume control | |
| 6.5.3.8.1 | Examples of information flows for GPRS session and PDP context control | |
| 6.5.3.8.2 | TC guard timer | |
| 6.5.3.8.2.1 | General | |
| 6.5.3.8.2.2 | Check TC guard timer | |
| 6.5.3.8.2.2. | | |
| 6.5.3.8.2.2. | | |
| 6.5.3.8.2.2. | | |
| 6.5.3.9 | SDL diagrams for process GPRS_SSF and procedures | |
| | Description of information flows | |
| 6.6.1 | gprsSSF to gsmSCF Information Flows | |
| 6.6.1.1 | | |
| | Activity Test GPRS ack | |
| 6.6.1.1.1 | Description | |
| 6.6.1.1.2 | Information Elements | |
| 6.6.1.2 | Apply Charging Report GPRS | |
| 6.6.1.2.1 | Description | |
| 6.6.1.2.2 | Information Elements | |
| 6.6.1.3 | Entity Released GPRS | |
| 6.6.1.3.1 | Description | |
| 6.6.1.3.2 | Information Elements | |
| 6.6.1.4 | Event Report GPRS | |
| 6.6.1.4.1 | Description | |
| 6.6.1.4.2 | Information Elements | |
| 6.6.1.5 | Initial DP GPRS | |
| 6.6.1.5.1 | Description | |
| 6.6.1.5.2 | Information Elements | |
| 6.6.2 | gsmSCF to gprsSSF Information Flows | |
| 6.6.2.1 | Activity Test GPRS | |
| 6.6.2.1.1 | Description | |
| 6.6.2.1.2 | Information Elements | |
| 6.6.2.2 | Apply Charging GPRS | |
| 6.6.2.2.1 | Description | |
| 6.6.2.2.2 | Information Elements | |
| 6.6.2.3 | Apply Charging Report GPRS ack | |
| 6.6.2.3.1 | Description | |
| 6.6.2.3.2 | Information Elements | |
| 6.6.2.4 | Cancel GPRS | |
| 6.6.2.4.1 | Description | |
| 6.6.2.4.2 | Information Elements | |
| 6.6.2.5 | Connect GPRS | |
| 6.6.2.5.1 | Description | |
| 6.6.2.5.2 | Information Elements | |
| 6.6.2.6 | Continue GPRS | |
| 6.6.2.6.1 | Description | |
| 6.6.2.6.2 | Information Elements | |
| 6.6.2.7 | Entity Released GPRS ack | |
| 6.6.2.7.1 | Description | |
| 6.6.2.7.2 | Information Elements | |
| 6.6.2.8 | Event Report GPRS ack | 612 |

| 6.6.2.8.1 | Description | 612 |
|------------|--|-----|
| 6.6.2.8.2 | Information Elements | 613 |
| 6.6.2.9 | Furnish Charging Information GPRS | |
| 6.6.2.9.1 | Description | |
| | | |
| 6.6.2.9.2 | Information Elements | |
| 6.6.2.10 | Release GPRS | 614 |
| 6.6.2.10.1 | Description | 614 |
| 6.6.2.10.2 | 2 Information Elements | 614 |
| 6.6.2.11 | Request Report GPRS Event | |
| 6.6.2.11.1 | | |
| | L | |
| 6.6.2.11.2 | | |
| 6.6.2.12 | Reset Timer GPRS | 614 |
| 6.6.2.12.1 | Description | 614 |
| 6.6.2.12.2 | | |
| 6.6.2.13 | Send Charging Information GPRS | |
| | | |
| 6.6.2.13.1 | 1 | |
| 6.6.2.13.2 | | |
| 6.6.3 | HLR to SGSN Information Flows | 616 |
| 6.6.3.1 | Delete Subscriber Data | 616 |
| 6.6.3.1.1 | Description | |
| 6.6.3.1.2 | | |
| | Information Elements | |
| 6.6.3.2 | Insert Subscriber Data | |
| 6.6.3.2.1 | Description | 616 |
| 6.6.3.2.2 | Information Elements | 616 |
| 6.6.4 | SGSN to HLR Information Flows | 616 |
| 6.6.4.1 | Insert Subscriber Data ack | |
| | | |
| 6.6.4.1.1 | Description | |
| 6.6.4.1.2 | Information Elements | |
| 6.6.4.2 | Update GPRS Location | 617 |
| 6.6.4.2.1 | Description | 617 |
| 6.6.4.2.2 | Information Elements | |
| | | |
| 7 Sł | nort Message Services | 617 |
| 7.1 | Architecture | |
| 7.1.1 | Functional Entities used for CAMEL | |
| | | |
| 7.1.2 | Interfaces defined for CAMEL | |
| 7.1.2.1 | HLR - VLR interface | 619 |
| 7.1.2.2 | HLR - SGSN interface | 619 |
| 7.1.2.3 | gsmSSF - gsmSCF interface | 619 |
| 7.1.2.4 | gprsSSF - gsmSCF interface | |
| 7.1.2.5 | | |
| | MSC - gsmSSF interface | |
| 7.1.2.6 | SGSN - gprsSSF interface | 620 |
| 7.1.2.7 | MSC - VLR interface | 620 |
| 7.1.2.8 | MSC - SMSC interface | 620 |
| 7.1.2.9 | SGSN - SMSC interface | |
| 7.2 | Detection Points (DPs) | |
| | | |
| 7.2.1 | Criteria at DP SMS Delivery Request | |
| 7.3 | Description of CAMEL Subscriber Data | |
| 7.3.1 | Mobile Originating Short Message Service CAMEL Subscription Information (MO-SMS-CSI) | 620 |
| 7.3.1.1 | gsmSCF address | |
| 7.3.1.2 | Service Key | |
| 7.3.1.2 | • | |
| | Default SMS Handling | |
| 7.3.1.4 | TDP List | |
| 7.3.1.5 | CAMEL Capability Handling | 621 |
| 7.3.1.6 | CSI state | 621 |
| 7.3.1.7 | Notification flag | |
| 7.3.2 | Mobile Terminating Short Message Service CAMEL Subscription Information (MT-SMS-CSI) | |
| | | |
| 7.3.2.1 | gsmSCF address | |
| 7.3.2.2 | Service Key | 621 |
| 7.3.2.3 | Default SMS Handling | 621 |
| 7.3.2.4 | TDP List | 621 |
| | | |
| 7.3.2.5 | DP criteria | 621 |

| 7.3.2.6 | CAMEL Capability Handling | 621 |
|-------------|--|-----|
| 7.3.2.7 | CSI state | 621 |
| 7.3.2.8 | Notification flag | 622 |
| 7.3.3 | gsmSCF address list for CSI | 622 |
| 7.4 | Description of SMS State Models | 622 |
| 7.4.1 | General Handling | 622 |
| 7.4.2 | Mobile Originating SMS State Models | |
| 7.4.2.1 | Description of MO SMS state model | |
| 7.4.2.1.1 | Description of the MO SMS state model (PIAs) | |
| 7.4.2.1.1.1 | | |
| 7.4.2.1.1.2 | | |
| 7.4.2.1.1.3 | | |
| 7.4.3 | Mobile Terminating SMS State Model | |
| 7.4.3.1 | Description of MT SMS state model | |
| 7.4.3.1.1 | Description of the MT SMS state model (PIAs) | |
| 7.4.3.1.1. | | |
| 7.4.3.1.1.2 | | |
| 7.4.3.1.1.3 | • | |
| 7.5 | Procedures for CAMEL SMS | |
| 7.5.1 | Functional architecture for CAMEL MO SMS services | |
| 7.5.2 | Handling of mobile originating SMS | |
| 7.5.2.1 | Handling of mobile originating SMS in the originating MSC or SGSN | |
| 7.5.2.1.1 | Actions of the MSC or SGSN on receipt of Int_Error | |
| 7.5.2.1.2 | Actions of the MSC or SGSN on receipt of Int_Continue_SMS | |
| 7.5.2.1.3 | Actions of the MSC or SGSN on receipt of Int_Connect_SMS | |
| 7.5.2.1.4 | Actions of the MSC or SGSN on receipt of Int_Release_SMS | |
| 7.5.2.1.5 | Allocation of SMS Reference Number | |
| 7.5.2.2 | Handling of A_MM_Release and A_LLC_Release | |
| 7.5.2.3 | Handling of time-out from SMSC | 628 |
| 7.5.2.4 | Handling of mobile originating SMS in the VLR | |
| 7.5.3 | Functional architecture for CAMEL MT SMS services | |
| 7.5.4 | Handling of mobile terminating SMS | |
| 7.5.4.1 | Handling of mobile terminating SMS in the terminating MSC or SGSN | |
| 7.5.4.1.1 | Procedure CAMEL_T_SMS_INIT; | |
| 7.5.4.1.2 | Procedure CAMEL_T_SMS_DELIVERED | |
| 7.5.4.1.3 | Procedure CAMEL_T_SMS_FAILURE | |
| 7.5.4.1.4 | Allocation of SMS Reference Number | |
| 7.5.4.2 | Handling of mobile terminating SMS in the VLR | |
| 7.5.4.3 | CAMEL subscription check for mobile terminating SMS in the SGSN | |
| 7.5.5 | Handling of mobile originating and mobile terminating SMS in the gsmSSF or gprsSSF | |
| 7.5.5.1 | Process SMS_SSF | |
| 7.5.5.2 | Process Complete_SMS_FCI_Record | |
| 7.6 | Description of information flows | |
| 7.6.1 | gsmSSF or gprsSSF to gsmSCF information flows | |
| 7.6.1.1 | Event Report SMS | |
| 7.6.1.1.1 | Description | |
| 7.6.1.1.2 | Information Elements | |
| 7.6.1.2 | Initial DP SMS | |
| 7.6.1.2.1 | Description | |
| 7.6.1.2.2 | Information Elements | |
| 7.6.2 | gsmSCF to gsmSSF or gprsSSF information flows | |
| 7.6.2.1 | Connect SMS | |
| 7.6.2.1.1 | Description | |
| 7.6.2.1.2 | Information Elements | |
| 7.6.2.2 | Continue SMS | |
| 7.6.2.2.1 | Description | |
| 7.6.2.2.1 | Information Elements | |
| 7.6.2.3 | Furnish Charging Information SMS | |
| 7.6.2.3.1 | Description | |
| 7.6.2.3.1 | Information Elements | |
| 7.6.2.3.2 | | |
| 7.6.2.4 | Release SMS | |
| 1.0.2.4.1 | Description | |

| 7.6.2.4.2 | Information Elements | 660 |
|---|---|---|
| 7.6.2.5 | Request Report SMS Event | |
| 7.6.2.5.1 | Description | |
| 7.6.2.5.2 | Information Elements | |
| 7.6.2.6 | Reset Timer SMS | |
| 7.6.2.6.1 | Description | |
| 7.6.2.6.2 | Information Elements | |
| 7.6.3 | HLR to VLR or SGSN information flows | |
| 7.6.3.1 | Delete Subscriber Data | |
| 7.6.3.1.1 | Description | |
| 7.6.3.1.2 | Information Elements | |
| 7.6.3.2 | Information Elements | |
| 7.6.3.2.1 | | |
| 7.6.3.2.1 | Description | |
| | Information Elements VLR or SGSN to HLR information flows | |
| 7.6.4 | | |
| 7.6.4.1 | Insert Subscriber Data ack | |
| 7.6.4.2 | Update Location | |
| 7.6.4.3 | Update GPRS Location | |
| 7.6.4.3.1 | Description | |
| 7.6.4.3.2 | Information Elements | |
| 7.6.5 | VLR to MSC Information Flows | |
| 7.6.5.1 | Continue CAMEL SMS Handling | |
| 7.6.5.1.1 | Description | |
| 7.6.5.1.2 | Information Elements | |
| 7.6.5.2 | Send Info For MO SMS ack | |
| 7.6.5.2.1 | Description | |
| 7.6.5.2.2 | Information Elements | |
| 7.6.6 | MSC to VLR Information Flows | |
| 7.6.6.1 | Send Info For MT SMS | |
| 7.6.6.1.1 | Description | |
| 7.6.6.1.2 | Information Elements | 663 |
| | | |
| 8 55 | Notifications | 664 |
| | Notifications | |
| 8.1 | Architecture | 664 |
| 8.1 8.1.1 | Architecture Functional Entities used for CAMEL | 664 664 |
| 8.1 8.1.1 8.1.2 | Architecture Functional Entities used for CAMEL Interfaces defined for SS Notifications | 664 664 664 |
| 8.1 8.1.1 8.1.2 8.1.2.1 | Architecture Functional Entities used for CAMEL Interfaces defined for SS Notifications MSC - gsmSCF interface | 664 664 664 664 |
| 8.1 8.1.1 8.1.2 8.1.2.1 8.1.2.2 | Architecture Functional Entities used for CAMEL Interfaces defined for SS Notifications MSC - gsmSCF interface HLR - gsmSCF interface | 664 664 664 664 664 |
| 8.1 8.1.1 8.1.2 8.1.2.1 8.1.2.2 8.1.2.3 | Architecture Functional Entities used for CAMEL Interfaces defined for SS Notifications MSC - gsmSCF interface HLR - gsmSCF interface VLR - MSC interface | 664 664 664 664 664 665 |
| 8.1 8.1.1 8.1.2 8.1.2.1 8.1.2.2 8.1.2.3 8.1.2.4 | Architecture Functional Entities used for CAMEL Interfaces defined for SS Notifications MSC - gsmSCF interface HLR - gsmSCF interface VLR - MSC interface HLR-VLR interface | |
| 8.1 8.1.1 8.1.2 8.1.2.1 8.1.2.2 8.1.2.3 8.1.2.3 8.1.2.4 8.2 | Architecture Functional Entities used for CAMEL Interfaces defined for SS Notifications MSC - gsmSCF interface HLR - gsmSCF interface VLR - MSC interface HLR-VLR interface Description of CAMEL Subscriber Data | |
| 8.1 8.1.1 8.1.2 8.1.2.1 8.1.2.2 8.1.2.2 8.1.2.3 8.1.2.4 8.2 8.2.1 | Architecture Functional Entities used for CAMEL Interfaces defined for SS Notifications MSC - gsmSCF interface HLR - gsmSCF interface VLR - MSC interface HLR-VLR interface Description of CAMEL Subscriber Data Supplementary Service Invocation Notification CAMEL Subscription Information (SS-CSI) | 664 664 664 664 665 665 665 665 |
| 8.1 8.1.1 8.1.2 8.1.2.1 8.1.2.2 8.1.2.3 8.1.2.4 8.2 8.2.1 8.2.1.1 | Architecture Functional Entities used for CAMEL Interfaces defined for SS Notifications MSC - gsmSCF interface HLR - gsmSCF interface VLR - MSC interface HLR-VLR interface Description of CAMEL Subscriber Data Supplementary Service Invocation Notification CAMEL Subscription Information (SS-CSI) Notification criteria | |
| 8.1 8.1.1 8.1.2 8.1.2.1 8.1.2.2 8.1.2.3 8.1.2.4 8.2 8.2.1 8.2.1.1 8.2.1.2 | Architecture Functional Entities used for CAMEL Interfaces defined for SS Notifications MSC - gsmSCF interface HLR - gsmSCF interface VLR - MSC interface HLR-VLR interface Description of CAMEL Subscriber Data Supplementary Service Invocation Notification CAMEL Subscription Information (SS-CSI) Notification criteria | 664 664 664 664 665 665 665 665 665 |
| 8.1 8.1.1 8.1.2 8.1.2.1 8.1.2.2 8.1.2.3 8.1.2.4 8.2 8.2.1 8.2.1.1 8.2.1.2 8.2.1.2 8.2.1.2 8.2.1.3 | Architecture Functional Entities used for CAMEL Interfaces defined for SS Notifications MSC - gsmSCF interface HLR - gsmSCF interface VLR - MSC interface HLR-VLR interface Description of CAMEL Subscriber Data Supplementary Service Invocation Notification CAMEL Subscription Information (SS-CSI) Notification criteria | |
| 8.1 8.1.1 8.1.2 8.1.2.1 8.1.2.2 8.1.2.3 8.1.2.4 8.2 8.2.1 8.2.1.1 8.2.1.2 8.2.1.2 8.2.1.3 8.2.1.4 | Architecture Functional Entities used for CAMEL Interfaces defined for SS Notifications MSC - gsmSCF interface HLR - gsmSCF interface VLR - MSC interface HLR-VLR interface Description of CAMEL Subscriber Data Supplementary Service Invocation Notification CAMEL Subscription Information (SS-CSI) Notification criteria | 664 664 664 664 665 665 665 665 665 665 665 665 |
| 8.1 8.1.1 8.1.2 8.1.2.1 8.1.2.2 8.1.2.3 8.1.2.4 8.2 8.2.1 8.2.1.1 8.2.1.2 8.2.1.3 8.2.1.3 8.2.1.4 8.2.2 | Architecture Functional Entities used for CAMEL Interfaces defined for SS Notifications MSC - gsmSCF interface HLR - gsmSCF interface VLR - MSC interface HLR-VLR interface Description of CAMEL Subscriber Data Supplementary Service Invocation Notification CAMEL Subscription Information (SS-CSI) Notification criteria | 664 664 664 664 665 665 665 665 665 665 665 665 |
| 8.1 8.1.1 8.1.2 8.1.2.1 8.1.2.2 8.1.2.3 8.1.2.4 8.2 8.2.1 8.2.1.1 8.2.1.2 8.2.1.3 8.2.1.4 8.2.2 8.3 | Architecture Functional Entities used for CAMEL Interfaces defined for SS Notifications MSC - gsmSCF interface HLR - gsmSCF interface VLR - MSC interface HLR-VLR interface Description of CAMEL Subscriber Data Supplementary Service Invocation Notification CAMEL Subscription Information (SS-CSI) Notification criteria | 664 664 664 664 665 665 665 665 665 665 665 665 665 665 |
| 8.1 8.1.1 8.1.2 8.1.2.1 8.1.2.2 8.1.2.3 8.1.2.4 8.2 8.2.1 8.2.1.1 8.2.1.2 8.2.1.3 8.2.1.4 8.2.2 8.3 8.3.1 | Architecture Functional Entities used for CAMEL Interfaces defined for SS Notifications | 664 664 664 664 665 665 665 665 665 665 665 665 665 665 665 |
| 8.1 8.1.1 8.1.2 8.1.2.1 8.1.2.2 8.1.2.3 8.1.2.4 8.2 8.2.1 8.2.1.1 8.2.1.2 8.2.1.3 8.2.1.4 8.2.1.4 8.2.2 8.3 8.3.1 8.4 | Architecture Functional Entities used for CAMEL Interfaces defined for SS Notifications MSC - gsmSCF interface HLR - gsmSCF interface VLR - MSC interface HLR-VLR interface Description of CAMEL Subscriber Data Supplementary Service Invocation Notification CAMEL Subscription Information (SS-CSI) Notification criteria gsmSCF address CSI state Notification flag gsmSCF address list for CSI Procedures for CAMEL Handling of Supplementary Service Invocation Notification Description of information flows | 664 664 664 664 665 665 665 665 665 665 665 665 665 665 665 665 665 665 |
| 8.1 8.1.1 8.1.2 8.1.2.1 8.1.2.2 8.1.2.3 8.1.2.4 8.2 8.2.1 8.2.1.1 8.2.1.2 8.2.1.3 8.2.1.4 8.2.1.2 8.2.1.4 8.2.2 8.3 8.3.1 8.4 8.4.1 | Architecture Functional Entities used for CAMEL Interfaces defined for SS Notifications. MSC - gsmSCF interface HLR - gsmSCF interface. VLR - MSC interface HLR-VLR interface Description of CAMEL Subscriber Data Supplementary Service Invocation Notification CAMEL Subscription Information (SS-CSI) Notification criteria gsmSCF address CSI state Notification flag gsmSCF address list for CSI. Procedures for CAMEL Handling of Supplementary Service Invocation Notification Description of information flows MSC to gsmSCF information flows | 664 664 664 664 665 665 665 665 665 665 665 665 665 665 665 665 665 |
| 8.1 8.1.1 8.1.2 8.1.2.1 8.1.2.2 8.1.2.3 8.1.2.4 8.2 8.2.1 8.2.1.1 8.2.1.2 8.2.1.2 8.2.1.3 8.2.1.4 8.2.2 8.3 8.3.1 8.4 8.4.1 8.4.1.1 | Architecture Functional Entities used for CAMEL Interfaces defined for SS Notifications. MSC - gsmSCF interface HLR - gsmSCF interface VLR - MSC interface HLR-VLR interface Description of CAMEL Subscriber Data Supplementary Service Invocation Notification CAMEL Subscription Information (SS-CSI) Notification criteria gsmSCF address CSI state Notification flag gsmSCF address list for CSI. Procedures for CAMEL. Handling of Supplementary Service Invocation Notification Description of information flows MSC to gsmSCF information flows SS Invocation Notification | 664 664 664 664 665 665 665 665 665 665 665 665 665 665 665 665 665 665 665 665 |
| $\begin{array}{c} 8.1\\ 8.1.1\\ 8.1.2\\ 8.1.2.1\\ 8.1.2.2\\ 8.1.2.3\\ 8.1.2.4\\ 8.2\\ 8.2.1\\ 8.2.1.1\\ 8.2.1.2\\ 8.2.1.3\\ 8.2.1.4\\ 8.2.2\\ 8.3\\ 8.3.1\\ 8.4\\ 8.4.1\\ 8.4.1.1\\ 8.4.1.11\end{array}$ | Architecture Functional Entities used for CAMEL Interfaces defined for SS Notifications MSC - gsmSCF interface HLR - gsmSCF interface VLR - MSC interface HLR-VLR interface Description of CAMEL Subscriber Data Supplementary Service Invocation Notification CAMEL Subscription Information (SS-CSI) Notification criteria gsmSCF address CSI state | 664 664 664 665 665 665 665 665 665 665 665 665 665 665 666 666 666 |
| $\begin{array}{c} 8.1\\ 8.1.1\\ 8.1.2\\ 8.1.2.1\\ 8.1.2.2\\ 8.1.2.3\\ 8.1.2.4\\ 8.2\\ 8.2.1\\ 8.2.1.1\\ 8.2.1.2\\ 8.2.1.3\\ 8.2.1.4\\ 8.2.2\\ 8.3\\ 8.3.1\\ 8.4\\ 8.4.1\\ 8.4.1.1\\ 8.4.1.11\\ 8.4.1.1.2\end{array}$ | Architecture Functional Entities used for CAMEL Interfaces defined for SS Notifications MSC - gsmSCF interface HLR - gsmSCF interface VLR - MSC interface HLR-VLR interface Description of CAMEL Subscriber Data Supplementary Service Invocation Notification CAMEL Subscription Information (SS-CSI) Notification criteria | 664 664 664 665 665 665 665 665 665 665 665 665 665 666 666 666 667 |
| $\begin{array}{c} 8.1\\ 8.1.1\\ 8.1.2\\ 8.1.2.1\\ 8.1.2.2\\ 8.1.2.3\\ 8.1.2.4\\ 8.2\\ 8.2.1\\ 8.2.1.1\\ 8.2.1.2\\ 8.2.1.3\\ 8.2.1.4\\ 8.2.2\\ 8.3\\ 8.3.1\\ 8.4\\ 8.4.1\\ 8.4.1.1\\ 8.4.1.1\\ 8.4.1.1.2\\ 8.4.2\end{array}$ | Architecture Functional Entities used for CAMEL Interfaces defined for SS Notifications | 664 664 664 665 665 665 665 665 665 665 665 665 665 665 666 666 666 667 667 |
| $\begin{array}{c} 8.1\\ 8.1.1\\ 8.1.2\\ 8.1.2.1\\ 8.1.2.2\\ 8.1.2.3\\ 8.1.2.4\\ 8.2\\ 8.2.1\\ 8.2.1.1\\ 8.2.1.2\\ 8.2.1.3\\ 8.2.1.4\\ 8.2.2\\ 8.3\\ 8.3.1\\ 8.4\\ 8.4.1.1\\ 8.4.1.1\\ 8.4.1.1\\ 8.4.1.1.2\\ 8.4.2\\ 8.4.2.1\end{array}$ | Architecture Functional Entities used for CAMEL Interfaces defined for SS Notifications MSC - gsmSCF interface HLR - gsmSCF interface VLR - MSC interface HLR-VLR interface Description of CAMEL Subscriber Data Supplementary Service Invocation Notification CAMEL Subscription Information (SS-CSI) Notification criteria | 664 664 664 665 665 665 665 665 665 665 665 665 665 665 666 666 666 667 667 667 |
| $\begin{array}{c} 8.1\\ 8.1.1\\ 8.1.2\\ 8.1.2.1\\ 8.1.2.2\\ 8.1.2.3\\ 8.1.2.4\\ 8.2\\ 8.2.1\\ 8.2.1.1\\ 8.2.1.2\\ 8.2.1.3\\ 8.2.1.4\\ 8.2.1.3\\ 8.2.1.4\\ 8.2.2\\ 8.3\\ 8.3.1\\ 8.4\\ 8.4.1\\ 8.4.1.1\\ 8.4.1.1.2\\ 8.4.2\\ 8.4.2.1\\ 8.4.2.1\\ 8.4.2.1.1\end{array}$ | Architecture Functional Entities used for CAMEL Interfaces defined for SS Notifications MSC - gsmSCF interface HLR - gsmSCF interface HLR- MSC interface Description of CAMEL Subscriber Data Supplementary Service Invocation Notification CAMEL Subscription Information (SS-CSI) Notification criteria gsmSCF address CSI state Notification flag gsmSCF address list for CSI Procedures for CAMEL Handling of Supplementary Service Invocation Notification Description of information flows MSC to gsmSCF information flows SS Invocation Notification MSC to gsmSCF information flows MSC to gsmSCF information flows | 664 664 664 665 665 665 665 665 665 665 665 665 665 665 666 666 666 667 667 667 667 |
| $\begin{array}{c} 8.1\\ 8.1.1\\ 8.1.2\\ 8.1.2.1\\ 8.1.2.2\\ 8.1.2.3\\ 8.1.2.4\\ 8.2\\ 8.2.1\\ 8.2.1.1\\ 8.2.1.2\\ 8.2.1.3\\ 8.2.1.4\\ 8.2.1.3\\ 8.2.1.4\\ 8.2.2\\ 8.3\\ 8.3.1\\ 8.4\\ 8.4.1\\ 8.4.1.1\\ 8.4.1.1.2\\ 8.4.2\\ 8.4.2.1\\ 8.4.2.1.1\\ 8.4.2.1.2\end{array}$ | Architecture Functional Entities used for CAMEL Interfaces defined for SS Notifications MSC - gsmSCF interface HLR - gsmSCF interface VLR - MSC interface HLR-VLR interface Description of CAMEL Subscriber Data Supplementary Service Invocation Notification CAMEL Subscription Information (SS-CSI) Notification criteria gsmSCF address CSI state Notification flag gsmSCF address list for CSI Procedures for CAMEL Handling of Supplementary Service Invocation Notification Description of information flows MSC to gsmSCF information flows Description | |
| $\begin{array}{c} 8.1\\ 8.1.1\\ 8.1.2\\ 8.1.2.1\\ 8.1.2.2\\ 8.1.2.3\\ 8.1.2.4\\ 8.2\\ 8.2.1\\ 8.2.1.1\\ 8.2.1.2\\ 8.2.1.3\\ 8.2.1.4\\ 8.2.1.3\\ 8.2.1.4\\ 8.2.2\\ 8.3\\ 8.3.1\\ 8.4\\ 8.4.1\\ 8.4.1.1\\ 8.4.1.1.2\\ 8.4.2\\ 8.4.2.1\\ 8.4.2.1\\ 8.4.2.1.2\\ 8.4.2\\ 8.4.2\\ 8.4.$ | Architecture Functional Entities used for CAMEL Interfaces defined for SS Notifications MSC - gsmSCF interface HLR - gsmSCF interface VLR - MSC interface HLR-VLR interface Description of CAMEL Subscriber Data. Supplementary Service Invocation Notification CAMEL Subscription Information (SS-CSI) Notification criteria gsmSCF address CSI state Notification flag gsmSCF address list for CSI Procedures for CAMEL Handling of Supplementary Service Invocation Notification Description of information flows MSC to gsmSCF information flows SS Invocation Notification Description Information Elements HLR to VLR information flows Delete Subscriber Data Description Information Elements Insert Subscriber Data Insert Subscriber Data | $\begin{array}{c}$ |
| $\begin{array}{c} 8.1\\ 8.1.1\\ 8.1.2\\ 8.1.2.1\\ 8.1.2.2\\ 8.1.2.3\\ 8.1.2.4\\ 8.2\\ 8.2.1\\ 8.2.1.1\\ 8.2.1.2\\ 8.2.1.3\\ 8.2.1.4\\ 8.2.1.3\\ 8.2.1.4\\ 8.2.2\\ 8.3\\ 8.3.1\\ 8.4\\ 8.4.1\\ 8.4.1.1\\ 8.4.1.1\\ 8.4.1.1\\ 8.4.1.1\\ 8.4.2\\ 8.4.2\\ 8.4.2\\ 8.4.2.1\\ 8.4.2.1\\ 8.4.2.1\\ 8.4.2.2\\ 8.4.2.2\\ 8.4.2.2\\ 8.4.2.2.1\end{array}$ | Architecture Functional Entities used for CAMEL Interfaces defined for SS Notifications. MSC - gsmSCF interface HLR - gsmSCF interface VLR - MSC interface HLR-VLR interface Description of CAMEL Subscriber Data. Supplementary Service Invocation Notification CAMEL Subscription Information (SS-CSI) Notification criteria gsmSCF address CSI state Notification flag gsmSCF address list for CSI Procedures for CAMEL Handling of Supplementary Service Invocation Notification Description of information flows MSC to gsmSCF information flows SS Invocation Notification Description Information Elements. HLR to VLR information flows. Delete Subscriber Data. Description Information Elements Insert Subscriber Data. Description Insert Subscriber Data. Description Insert Subscriber Data. Description Description Insert Subscriber Data. Description Description Insert Subscriber Data. Description Insert Subscriber Data. Description | |
| $\begin{array}{c} 8.1\\ 8.1.1\\ 8.1.2\\ 8.1.2.1\\ 8.1.2.2\\ 8.1.2.3\\ 8.1.2.4\\ 8.2\\ 8.2.1\\ 8.2.1.1\\ 8.2.1.2\\ 8.2.1.3\\ 8.2.1.4\\ 8.2.1.3\\ 8.2.1.4\\ 8.2.2\\ 8.3\\ 8.3.1\\ 8.4\\ 8.4.1\\ 8.4.1.1\\ 8.4.1.1.2\\ 8.4.2\\ 8.4.2.1\\ 8.4.2.1\\ 8.4.2.1.2\\ 8.4.2\\ 8.4.2\\ 8.4.$ | Architecture Functional Entities used for CAMEL Interfaces defined for SS Notifications MSC - gsmSCF interface HLR - gsmSCF interface VLR - MSC interface HLR-VLR interface Description of CAMEL Subscriber Data. Supplementary Service Invocation Notification CAMEL Subscription Information (SS-CSI) Notification criteria gsmSCF address CSI state Notification flag gsmSCF address list for CSI Procedures for CAMEL Handling of Supplementary Service Invocation Notification Description of information flows MSC to gsmSCF information flows SS Invocation Notification Description Information Elements HLR to VLR information flows Delete Subscriber Data Description Information Elements Insert Subscriber Data Insert Subscriber Data | $\begin{array}{cccccccccccccccccccccccccccccccccccc$ |

| 8.4.3.1 | SS Invocation Notification | |
|-----------|--|-----|
| 8.4.3.1.2 | | |
| 8.4.4 | VLR to MSC information flows | |
| 8.4.4.1 | Invoke SS result | |
| 8.4.4.1.1 | | |
| 8.4.4.1.2 | | |
| 8.4.4.2 | Send Info For Incoming Call ack | |
| 8.4.4.2.1 | | |
| 8.4.4.2.2 | | |
| | | |
| | Nobility Management | |
| 9.1 | Architecture | |
| 9.1.1 | Functional Entities used for CAMEL | |
| 9.1.2 | Interfaces defined for CAMEL | |
| 9.1.2.2 | VLR - gsmSCF interface | 670 |
| 9.1.2.3 | SGSN - gsmSCF interface | |
| 9.2 | Description of CAMEL Subscriber Data | |
| 9.2.1 | Mobility Management CAMEL Subscription Information (M-CSI) | 670 |
| 9.2.1.1 | Mobility Management Triggers | |
| 9.2.1.2 | gsmSCF address | |
| 9.2.1.3 | Service Key | 670 |
| 9.2.1.4 | CSI state | 671 |
| 9.2.1.5 | Notification flag | 671 |
| 9.2.2 | Mobility Management for GPRS CAMEL Subscription Information (MG-CSI) | 671 |
| 9.2.2.1 | Mobility Management Triggers | 671 |
| 9.2.2.2 | gsmSCF address | 671 |
| 9.2.2.3 | Service Key | 671 |
| 9.2.2.4 | CSI state | 671 |
| 9.2.2.5 | Notification flag | 671 |
| 9.2.3 | gsmSCF address list for CSI | |
| 9.3 | Procedures for Mobility management | |
| 9.3.1 | Procedures for Mobility management for CS subscriber | |
| 9.3.1.1 | Procedure descriptions | |
| 9.3.1.1.1 | - | |
| 9.3.1.1.2 | | |
| 9.3.2 | Procedures for Mobility management for GPRS subscriber | |
| 9.3.2.1 | Procedure CAMEL PS Notification | |
| 9.4 | Description of information flows | |
| 9.4.1 | VLR or SGSN to gsmSCF information flows | |
| 9.4.1.1 | Mobility Management event Notification | |
| 9.4.1.1.1 | | |
| 9.4.1.1.2 | * | |
| 9.4.2 | SGSN to HLR information flows | |
| 9.4.2.1 | Update GPRS Location | |
| 9.4.3 | VLR to HLR information flows | |
| 9.4.3.1 | Update Location | |
| 9.4.3.2 | Restore Data | |
| 9.4.4 | HLR to VLR or SGSN information flows | |
| 9.4.4.1 | Delete Subscriber Data | |
| 9.4.4.1.1 | | |
| 9.4.4.1.2 | | |
| 9.4.4.2 | Insert Subscriber Data | |
| 9.4.4.2.1 | | |
| 9.4.4.2.2 | r · · · · · | |
| | | |
| | Control and interrogation of subscription data | |
| 10.1 | Architecture | |
| 10.1.1 | Functional Entities used for CAMEL | |
| 10.1.2 | Interfaces defined for CAMEL | |
| 10.1.2.1 | gsmSCF - HLR | |
| 10.2 | Procedures for CAMEL | |
| 10.2.1 | Any Time Subscription Interrogation | |

| | Any Time Modification | |
|---|--|--|
| 10.2.3 | Notify Subscriber Data Change | |
| 10.3 | Description of information flows | |
| 10.3.1 | gsmSCF to HLR information flows | |
| 10.3.1.1 | Any Time Modification Request | |
| 10.3.1.1.1 | | |
| 10.3.1.1.2 | | |
| 10.3.1.2 | Any Time Subscription Interrogation Request | |
| 10.3.1.2.1 | F | |
| 10.3.1.2.2 | | |
| 10.3.1.3 | Notify Subscriber Data Change response | |
| 10.3.1.3.1 | - I | |
| 10.3.1.3.2 | | |
| 10.3.2 | HLR to gsmSCF information flows | |
| 10.3.2.1 | Any Time Modification ack | |
| 10.3.2.1.1 | 1 | |
| 10.3.2.1.2 | | |
| 10.3.2.2 | Any Time Subscription Interrogation ack | |
| 10.3.2.2.1 | - I | |
| 10.3.2.2.2 | | |
| 10.3.2.3 | Notify Subscriber Data Change | |
| 10.3.2.3.1 | - I | |
| 10.3.2.3.2 | | |
| 10.3.3 | IP-SM-GW to HLR information flows | |
| 10.3.3.1 | Any Time Modification Request | |
| 10.3.3.1.1 | - I | |
| 10.3.3.1.2 | | |
| 10.3.4 | HLR to IP-SM-GW information flows | |
| 10.3.4.1 | Any Time Modification ack | |
| 10.3.4.1.1 | F | |
| 10.3.4.1.2 | Information Elements | |
| | | |
| 11 Su | bscriber Location and State retrieval | 710 |
| 11 Su 11.1 | bscriber Location and State retrieval | |
| | | 710 |
| 11.1 | Architecture | |
| 11.1 11.1.1 | Architecture Functional Entities used for CAMEL | |
| 11.1 11.1.1 11.1.2 | Architecture Functional Entities used for CAMEL Interfaces defined for CAMEL | |
| 11.1 11.1.1 11.1.2 11.1.2.1 | Architecture Functional Entities used for CAMEL Interfaces defined for CAMEL gsmSCF - GMLC interface | |
| 11.1 11.1.1 11.1.2 11.1.2.1 11.1.2.2 | Architecture Functional Entities used for CAMEL Interfaces defined for CAMEL gsmSCF - GMLC interface GMLC - gsmSCF interface | |
| 11.1 11.1.1 11.1.2 11.1.2.1 11.1.2.2 11.1.2.3 | Architecture Functional Entities used for CAMEL Interfaces defined for CAMEL gsmSCF - GMLC interface GMLC - gsmSCF interface gsmSCF - HLR | |
| 11.1 11.1.1 11.1.2 11.1.2.1 11.1.2.2 11.1.2.3 11.1.2.4 | Architecture Functional Entities used for CAMEL Interfaces defined for CAMEL gsmSCF - GMLC interface GMLC - gsmSCF interface gsmSCF - HLR HLR - gsmSCF. | |
| 11.1 11.1.1 11.1.2 11.1.2.1 11.1.2.2 11.1.2.3 11.1.2.4 11.1.2.5 | Architecture Functional Entities used for CAMEL Interfaces defined for CAMEL gsmSCF - GMLC interface GMLC - gsmSCF interface gsmSCF - HLR HLR - gsmSCF HLR - SGSN | |
| 11.1 11.1.2 11.1.2.1 11.1.2.1 11.1.2.2 11.1.2.3 11.1.2.4 11.1.2.5 11.1.2.5 | Architecture Functional Entities used for CAMEL Interfaces defined for CAMEL gsmSCF - GMLC interface GMLC - gsmSCF interface gsmSCF - HLR. HLR - gsmSCF. HLR - SGSN SGSN - HLR | |
| 11.1 11.1.2 11.1.2.1 11.1.2.2 11.1.2.2 11.1.2.3 11.1.2.4 11.1.2.5 11.1.2.5 11.1.2.5 11.1.2.5 | Architecture Functional Entities used for CAMEL Interfaces defined for CAMEL gsmSCF - GMLC interface GMLC - gsmSCF interface gsmSCF - HLR HLR - gsmSCF HLR - SGSN SGSN - HLR Procedures for CAMEL Location Services Any Time Interrogation | |
| 11.1 11.1.2 11.1.2.1 11.1.2.2 11.1.2.3 11.1.2.4 11.1.2.5 11.1.2.5 11.1.2.5 11.2.1 | Architecture Functional Entities used for CAMEL Interfaces defined for CAMEL gsmSCF - GMLC interface GMLC - gsmSCF interface gsmSCF - HLR. HLR - gsmSCF. HLR - SGSN SGSN - HLR Procedures for CAMEL Location Services. Any Time Interrogation Provide Subscriber Information in the SGSN | |
| 11.1 11.1.2 11.1.2.1 11.1.2.2 11.1.2.2 11.1.2.3 11.1.2.4 11.1.2.5 11.1.2.5 11.2.5 11.2 11.2.1 11.2.1 | Architecture Functional Entities used for CAMEL Interfaces defined for CAMEL gsmSCF - GMLC interface GMLC - gsmSCF interface gsmSCF - HLR HLR - gsmSCF HLR - SGSN SGSN - HLR Procedures for CAMEL Location Services Any Time Interrogation Provide Subscriber Information in the SGSN Procedure CAMEL_Provide_Subscriber_Info_SGSN | |
| 11.1 11.1.2 11.1.2.1 11.1.2.2 11.1.2.2 11.1.2.3 11.1.2.4 11.1.2.5 11.1.2.5 11.2.5 11.2.1 11.2.2 11.2.1 11.2.2 11.2.3 11.2.3.1 11.2.3.2 | Architecture Functional Entities used for CAMEL Interfaces defined for CAMEL gsmSCF - GMLC interface GMLC - gsmSCF interface gsmSCF - HLR HLR - gsmSCF HLR - SGSN SGSN - HLR Procedures for CAMEL Location Services Any Time Interrogation Provide Subscriber Information in the SGSN Procedure CAMEL_Provide_Subscriber_Info_SGSN Procedure CAMEL_Active_Info_Retrieval_SGSN | |
| 11.1 11.1.2 11.1.2.1 11.1.2.2 11.1.2.2 11.1.2.3 11.1.2.4 11.1.2.5 11.1.2.5 11.2.5 11.2.1 11.2.2 11.2.1 11.2.2 11.2.3 11.2.3.1 11.2.3.2 | Architecture Functional Entities used for CAMEL Interfaces defined for CAMEL gsmSCF - GMLC interface GMLC - gsmSCF interface gsmSCF - HLR. HLR - gsmSCF. HLR - SGSN SGSN - HLR Procedures for CAMEL. Location Services. Any Time Interrogation Procedure CAMEL_Provide_Subscriber_Info_SGSN Procedure CAMEL_Active_Info_Retrieval_SGSN Description of information flows | |
| $\begin{array}{c} 11.1 \\ 11.1.1 \\ 11.1.2 \\ 11.1.2.1 \\ 11.1.2.2 \\ 11.1.2.3 \\ 11.1.2.4 \\ 11.1.2.5 \\ 11.1.2.5 \\ 11.2.5 \\ 11.2 \\ 11.2.1 \\ 11.2.2 \\ 11.2.3 \\ 11.2.3.1 \\ 11.2.3.2 \\ 11.3 \\ 11.3.1 \end{array}$ | Architecture Functional Entities used for CAMEL Interfaces defined for CAMEL gsmSCF - GMLC interface GMLC - gsmSCF interface gsmSCF - HLR. HLR - gsmSCF. HLR - SGSN SGSN - HLR Procedures for CAMEL Location Services. Any Time Interrogation Provide Subscriber Information in the SGSN Procedure CAMEL_Provide_Subscriber_Info_SGSN Procedure CAMEL_Active_Info_Retrieval_SGSN. Description of information flows gsmSCF to GMLC information flows | |
| $\begin{array}{c} 11.1 \\ 11.1.1 \\ 11.1.2 \\ 11.1.2.1 \\ 11.1.2.2 \\ 11.1.2.3 \\ 11.1.2.4 \\ 11.1.2.5 \\ 11.1.2.5 \\ 11.1.2.5 \\ 11.2.1 \\ 11.2.2 \\ 11.2.3 \\ 11.2.3.1 \\ 11.2.3.2 \\ 11.3 \\ 11.3.1 \\ 11.3.1.1 \end{array}$ | Architecture Functional Entities used for CAMEL Interfaces defined for CAMEL gsmSCF - GMLC interface GMLC - gsmSCF interface gsmSCF - HLR. HLR - gsmSCF. HLR - SGSN SGSN - HLR Procedures for CAMEL Location Services. Any Time Interrogation Provide Subscriber Information in the SGSN Procedure CAMEL_Provide_Subscriber_Info_SGSN Procedure CAMEL_Active_Info_Retrieval_SGSN. Description of information flows gsmSCF to GMLC information flows Any Time Interrogation Request. | |
| $\begin{array}{c} 11.1\\ 11.1.1\\ 11.1.2\\ 11.1.2.1\\ 11.1.2.2\\ 11.1.2.3\\ 11.1.2.4\\ 11.1.2.5\\ 11.1.2.5\\ 11.2.5\\ 11.2.5\\ 11.2.1\\ 11.2.2\\ 11.2.3\\ 11.2.3.1\\ 11.2.3.2\\ 11.3\\ 11.3.1\\ 11.3.1.1\\ 11.3.1.1\\ 11.3.1.1.1\end{array}$ | Architecture Functional Entities used for CAMEL. Interfaces defined for CAMEL. gsmSCF - GMLC interface | 710 710 711 712 714 716 716 722 722 722 722 722 |
| $\begin{array}{c} 11.1\\ 11.1.1\\ 11.1.2\\ 11.1.2.1\\ 11.1.2.2\\ 11.1.2.3\\ 11.1.2.4\\ 11.1.2.5\\ 11.1.2.5\\ 11.2.5\\ 11.2.5\\ 11.2.1\\ 11.2.2\\ 11.2.3\\ 11.2.3.1\\ 11.3.1.1\\ 11.3.1.1\\ 11.3.1.1.1\\ 11.3.1.1.2\end{array}$ | Architecture Functional Entities used for CAMEL Interfaces defined for CAMEL gsmSCF - GMLC interface GMLC - gsmSCF interface gsmSCF - HLR. HLR - gsmSCF. HLR - SGSN SGSN - HLR. Procedures for CAMEL Location Services. Any Time Interrogation Provide Subscriber Information in the SGSN. Procedure CAMEL_Provide_Subscriber_Info_SGSN Procedure CAMEL_Active_Info_Retrieval_SGSN. Description of information flows gsmSCF to GMLC information flows Any Time Interrogation Request. Description Information Elements | 710 710 711 712 714 716 721 722 722 722 722 722 722 722 722 722 722 722 722 722 722 723 724 725 <tbr> <</tbr> |
| $\begin{array}{c} 11.1\\ 11.1.1\\ 11.1.2\\ 11.1.2.1\\ 11.1.2.2\\ 11.1.2.3\\ 11.1.2.4\\ 11.1.2.5\\ 11.1.2.5\\ 11.2.5\\ 11.2.5\\ 11.2.1\\ 11.2.2\\ 11.2.3\\ 11.2.3.1\\ 11.3.1\\ 11.3.1.1\\ 11.3.1.1.1\\ 11.3.1.1.2\\ 11.3.2\\ 11.3.2\\ \end{array}$ | Architecture Functional Entities used for CAMEL Interfaces defined for CAMEL gsmSCF - GMLC interface GMLC - gsmSCF interface gsmSCF - HLR. HLR - gsmSCF HLR - SGSN SGSN - HLR Procedures for CAMEL Location Services. Any Time Interrogation Provide Subscriber Information in the SGSN. Procedure CAMEL_Provide_Subscriber_Info_SGSN Procedure CAMEL_Active_Info_Retrieval_SGSN. Description of information flows gsmSCF to GMLC information flows Any Time Interrogation Request Description Description Information Elements GMLC to gsmSCF information flows | 710 710 711 712 714 716 716 722 722 722 722 722 722 722 722 722 722 722 722 722 722 722 722 722 722 722 723 724 725 725 724 <t< td=""></t<> |
| $\begin{array}{c} 11.1\\ 11.1.1\\ 11.1.2\\ 11.1.2.1\\ 11.1.2.2\\ 11.1.2.3\\ 11.1.2.4\\ 11.1.2.5\\ 11.1.2.5\\ 11.2.5\\ 11.2\\ 11.2.1\\ 11.2.2\\ 11.2.3\\ 11.2.3.1\\ 11.3.1\\ 11.3.1.1\\ 11.3.1.1.1\\ 11.3.1.1.2\\ 11.3.2\\ 11.3.2\\ 11.3.2.1\end{array}$ | Architecture Functional Entities used for CAMEL Interfaces defined for CAMEL gsmSCF - GMLC interface GMLC - gsmSCF interface gsmSCF - HLR HLR - gsmSCF HLR - SGSN SGSN - HLR Procedures for CAMEL Location Services Any Time Interrogation Procedure CAMEL_Provide_Subscriber_Info_SGSN Procedure CAMEL_Active_Info_Retrieval_SGSN Procedure CAMEL_Active_Info_Retrieval_SGSN Description of information flows gsmSCF to GMLC information flows Any Time Interrogation Request Description Comparison Description Comparison Any Time Interrogation Request Description Any Time Interrogation Request Description Any Time Interrogation flows Any Time Interrogation flows Any Time Interrogation Request Description Any Time Interrogation flows Any Time Interrogation flows Any Time Interrogation ack | |
| $\begin{array}{c} 11.1\\ 11.1.1\\ 11.1.2\\ 11.1.2.1\\ 11.1.2.2\\ 11.1.2.3\\ 11.1.2.4\\ 11.1.2.5\\ 11.1.2.5\\ 11.2.5\\ 11.2.5\\ 11.2.1\\ 11.2.2\\ 11.2.3\\ 11.2.3.1\\ 11.2.3.1\\ 11.3.1.1\\ 11.3.1.1.1\\ 11.3.1.1.2\\ 11.3.2\\ 11.3.2.1\\ 11.3.2.1.1\end{array}$ | Architecture Functional Entities used for CAMEL | |
| $\begin{array}{c} 11.1\\ 11.1.1\\ 11.1.2\\ 11.1.2.1\\ 11.1.2.2\\ 11.1.2.3\\ 11.1.2.4\\ 11.1.2.5\\ 11.1.2.5\\ 11.2.5\\ 11.2.5\\ 11.2.5\\ 11.2.1\\ 11.2.2\\ 11.2.3.1\\ 11.2.3.1\\ 11.3.1.1\\ 11.3.1.1.1\\ 11.3.1.1.2\\ 11.3.2\\ 11.3.2.1\\ 11.3.2.1.1\\ 11.3.2.1.2\end{array}$ | Architecture Functional Entities used for CAMEL Interfaces defined for CAMEL gsmSCF - GMLC interface GMLC - gsmSCF interface gsmSCF - HLR HLR - gsmSCF. HLR - SGSN SGSN - HLR Procedures for CAMEL Location Services. Any Time Interrogation Provide Subscriber Information in the SGSN Procedure CAMEL_Provide_Subscriber_Info_SGSN Procedure CAMEL_Active_Info_Retrieval_SGSN. Description of information flows gsmSCF to GMLC information flows Any Time Interrogation Request. Description Information Elements GMLC to gsmSCF information flows Any Time Interrogation ack Description Information Elements Any Time Interrogation ack Description Information Elements | |
| $\begin{array}{c} 11.1\\ 11.1.1\\ 11.1.2\\ 11.1.2.1\\ 11.1.2.2\\ 11.1.2.3\\ 11.1.2.4\\ 11.1.2.5\\ 11.1.2.5\\ 11.2.5\\ 11.2.5\\ 11.2.5\\ 11.2.5\\ 11.2.3.1\\ 11.2.3.1\\ 11.2.3.2\\ 11.3\\ 11.3.1.1\\ 11.3.1.1.2\\ 11.3.2\\ 11.3.2.1\\ 11.3.2.1.2\\ 11.3.2.1.2\\ 11.3.2.1.2\\ 11.3.2.1.2\\ 11.3.3.3\\ \end{array}$ | Architecture Functional Entities used for CAMEL Interfaces defined for CAMEL gsmSCF - GMLC interface GMLC - gsmSCF interface gsmSCF - HLR HLR - gsmSCF. HLR - SGSN SGSN - HLR Procedures for CAMEL Location Services Any Time Interrogation Procedure CAMEL_Provide_Subscriber_Info_SGSN Procedure CAMEL_Active_Info_Retrieval_SGSN Procedure CAMEL_Active_Info Retrieval_SGSN Procedure CAMEL_Origation flows Any Time Interrogation flows GMLC to gsmSCF information flows Any Time Interrogation Request Description Information Elements GMLC to gsmSCF information flows Any Time Interrogation ack Description | 710 710 712 714 716 716 716 717 722 722 722 722 722 722 722 722 722 722 722 722 722 722 722 722 722 722 722 723 723 |
| $\begin{array}{c} 11.1\\ 11.1.1\\ 11.1.2\\ 11.1.2.1\\ 11.1.2.2\\ 11.1.2.3\\ 11.1.2.4\\ 11.1.2.5\\ 11.1.2.5\\ 11.2.5\\ 11.2.5\\ 11.2.5\\ 11.2.5\\ 11.2.1\\ 11.2.3.1\\ 11.2.3.1\\ 11.3.1.1\\ 11.3.1.1\\ 11.3.1.1.1\\ 11.3.1.1.2\\ 11.3.2\\ 11.3.2.1.1\\ 11.3.2.1.2\\ 11.3.2.1.2\\ 11.3.2.1.2\\ 11.3.3\\ 11.3.3.1\\ \end{array}$ | Architecture Functional Entities used for CAMEL Interfaces defined for CAMEL gsmSCF - GMLC interface GMLC - gsmSCF interface gsmSCF - HLR. HLR - gsmSCF. HLR - SGSN SGSN - HLR Procedures for CAMEL Location Services. Any Time Interrogation Procedure CAMEL_Provide_Subscriber_Info_SGSN Procedure CAMEL_Active_Info_Retrieval_SGSN Description of information flows Any Time Interrogation Request. Description Information Elements GMLC to gsmSCF information flows Any Time Interrogation ack Description Information Elements GMLC to gsmSCF information flows Any Time Interrogation ack Description Information Elements GMLC to gsmSCF information flows Any Time Interrogation ack Description Information Elements GMLC to HLR information flows Any Time Interrogation ack Description Information Elements Mary Time Interrogation Request | $\begin{array}{c} & & & & & & & & & & & & & & & & & & &$ |
| $\begin{array}{c} 11.1\\ 11.1.1\\ 11.1.2\\ 11.1.2.1\\ 11.1.2.2\\ 11.1.2.3\\ 11.1.2.4\\ 11.1.2.5\\ 11.1.2.5\\ 11.2.5\\ 11.2.5\\ 11.2.5\\ 11.2.5\\ 11.2.3\\ 11.2.3.1\\ 11.2.3.1\\ 11.3.1.1\\ 11.3.1.1\\ 11.3.1.1.2\\ 11.3.2.1.2\\ 11.3.2.1.2\\ 11.3.2.1.2\\ 11.3.2.1.2\\ 11.3.2.1.2\\ 11.3.3.1\\ 11.3.3.1\\ 11.3.3.1\\ 11.3.1\\ 11.3.1\\ 11.3.1\\ 11.3.1\\ 11.3.1\\ 11.3.1\\$ | Architecture Functional Entities used for CAMEL Interfaces defined for CAMEL gsmSCF - GMLC interface GMLC - gsmSCF interface gsmSCF - HLR HLR - gsmSCF HLR - SGSN SGSN - HLR Procedures for CAMEL Location Services. Any Time Interrogation Procedure CAMEL_Provide_Subscriber_Info_SGSN Procedure CAMEL_Active_Info_Retrieval_SGSN Procedure CAMEL_Active_Info_Retrieval_SGSN Description of information flows Any Time Interrogation Request Description Information Elements GMLC to gsmSCF information flows Any Time Interrogation ack Description Information Elements GMLC to gsmSCF information flows Any Time Interrogation ack Description Information Elements gsmSCF to HLR information flows Any Time Interrogation Request Description Information Elements gsmSCF to HLR information flows Any Time Interrogation Request Description | $\begin{array}{c} & & & & & & & & & & & & & & & & & & &$ |
| $\begin{array}{c} 11.1\\ 11.1.1\\ 11.1.2\\ 11.1.2.1\\ 11.1.2.2\\ 11.1.2.3\\ 11.1.2.4\\ 11.1.2.5\\ 11.1.2.5\\ 11.2.5\\ 11.2.5\\ 11.2.5\\ 11.2.5\\ 11.2.1\\ 11.2.3.1\\ 11.2.3.1\\ 11.3.1.1\\ 11.3.1.1\\ 11.3.1.1.1\\ 11.3.1.1.2\\ 11.3.2\\ 11.3.2.1.1\\ 11.3.2.1.2\\ 11.3.2.1.2\\ 11.3.2.1.2\\ 11.3.3\\ 11.3.3.1\\ \end{array}$ | Architecture Functional Entities used for CAMEL Interfaces defined for CAMEL gsmSCF - GMLC interface GMLC - gsmSCF interface gsmSCF - HLR HLR - gsmSCF HLR - SGSN SGSN - HLR Procedures for CAMEL Location Services. Any Time Interrogation Procedure CAMEL_Provide_Subscriber_Info_SGSN Procedure CAMEL_Active_Info_Retrieval_SGSN Procedure CAMEL_Active_Info_Retrieval_SGSN Description of information flows Any Time Interrogation Request Description Information Elements GMLC to gsmSCF information flows Any Time Interrogation ack Description Information Elements GMLC to gsmSCF information flows Any Time Interrogation ack Description Information Elements gsmSCF to HLR information flows Any Time Interrogation Request Description Information Elements gsmSCF to HLR information flows Any Time Interrogation Request Description | $\begin{array}{cccccccccccccccccccccccccccccccccccc$ |

3GPP TS 23.078 version 8.0.0 Release 8

| 12.3.2.1.2 | Information Elements | |
|------------|--|-----|
| 12.3.2.1.1 | Description | |
| 12.3.2.1 | Any Time Interrogation ack | |
| 12.3.2 | MNP SRF to gsmSCF information flows | |
| 12.3.1.1.2 | Information Elements | |
| 12.3.1.1.1 | Description | |
| 12.3.1.1 | Any Time Interrogation Request | |
| 12.3.1 | gsmSCF to MNP SRF information flows | |
| | Description of information flows | |
| 12.2.1.1 | CAMEL_Provide_MNP_Info with ATI | |
| 12.2.1 | Provide MNP Information | |
| 12.1.2.2 | Procedures for CAMEL | |
| 12.1.2.1 | MNP SRF - gsmSCF interface | |
| 12.1.2 | gsmSCF - MNP SRF interface | |
| 12.1.1 | Interfaces defined for CAMEL | |
| 12.1.1 | Functional Entities used for CAMEL | |
| | Architecture | |
| 12 Sub | scriber Mobile Number Portability status retrieval | 727 |
| 11.3.6.1.2 | Information Elements | 726 |
| 11.3.6.1.1 | Description | |
| 11.3.6.1 | Provide Subscriber Info ack | |
| 11.3.6 | SGSN to HLR information flows | |
| 11.3.5.1.2 | Information Elements | |
| 11.3.5.1.1 | Description | |
| 11.3.5.1 | Provide Subscriber Info | |
| 11.3.4.1.2 | HLR to SGSN information flows | |
| 11.3.4.1.1 | Description Information Elements | |
| 11.3.4.1 | | |
| 11.3.4.1 | Any Time Interrogation ack | 724 |

Foreword

This Technical Specification (TS) has been produced by the 3rd Generation Partnership Project (3GPP).

The present document specifies the stage 2 description for the fourth phase (see 3GPP TS 22.078 [6]) of the Customized Applications for Mobile network Enhanced Logic (CAMEL) feature within the 3GPP system.

The contents of present document are subject to continuing work within the TSG and may change following formal TSG approval. Should the TSG modify the contents of the present document, it will then be re-released by the TSG with an identifying change of release date and an increase in version number as follows:

Version x.y.z

where:

- x the first digit:
 - 1 presented to TSG for information;
 - 2 presented to TSG for approval;
 - 3 or greater indicates TSG approved document under change control.
- y the second digit is incremented for all changes of substance, i.e. technical enhancements, corrections, updates, etc.
- z the third digit is incremented when editorial only changes have been incorporated in the document.

1 Scope

The present document specifies the stage 2 description for the fourth phase (see 3GPP TS 22.078 [6]) of the Customized Applications for Mobile network Enhanced Logic (CAMEL) feature which provides the mechanisms to support services of operators which are not covered by standardized services even when roaming outside the HPLMN.

The CAMEL feature is a network feature and not a supplementary service. It is a tool to help the network operator to provide the subscribers with the operator specific services even when roaming outside the HPLMN.

In the present document, the GSM Service Control Function (gsmSCF) is treated as being part of the HPLMN. The regulatory environment in some countries may require the possibility that the gsmSCF and the HPLMN are controlled by different operators, and the gsmSCF and the HPLMN are therefore distinct entities.

The fourth phase of the CAMEL feature supports, in addition to the third phase of the CAMEL:

- Interactions with Optimal Routing;
- Call Party Handling;
- DTMF Mid call procedure for Mobile Originated and Mobile Terminating calls;
- Inclusion of flexible tone injection;
- Provision of location information of called subscriber;
- Provide location information during ongoing call;
- CAMEL control over MT SMS;
- Notification of GPRS mobility management to CSE;
- Inclusion of ODB data in Any Time Modification;
- Enhancement of Any Time Interrogation and Provide Subscriber Information for PS Domain;
- Mobile Number Portability database interrogation;
- Criteria for the provision of location information during ongoing call;
- Enhanced Dialled Services;
- Enhancement to Establish Temporary Connection;
- CAMEL control of trunk originated calls.

CAMEL applicability to IP-based multimedia services is introduced in the fourth phase of the CAMEL. It is specified in 3GPP TS 23.278 [29].

CAMEL is not applicable to Emergency Setup (TS 12), i.e. if an Emergency call is requested, then the gsmSSF shall not be invoked.

The mechanism described in the present document addresses especially the need for information exchange between the VPLMN or IPLMN and the HPLMN for support of operator specific services. Any user procedures for the control of operator specific services are outside the scope of the present document. Subscribers who have subscribed to operator specific services and therefore need the functional support of the CAMEL feature shall be marked in the HPLMN and VPLMN. In case a subscriber is marked to need CAMEL support, the appropriate procedures which provide the necessary information to the VPLMN or the HPLMN are invoked. It is possible for the HPLMN to instruct the VPLMN or IPLMN to interact with a gsmSCF which is controlled by the HPLMN.

The specification of operator specific services is outside the scope of the present document.

1.1 Support of partial implementation of CAMEL phase 4

A functional entity (VMSC, GMSC or SGSN) may support the complete CAMEL phase 4 functionality or, as a network option, it may support the complete CAMEL phase 3 functionality and a partial implementation of CAMEL phase 4.

If a functional entity supports any part of CAMEL phase 4, then the HLR is informed of the CAMEL phase 4 CSIs supported. An SGSN may also indicate support of the Provide Subscriber Information IF. To indicate support of a specific CSI, a functional entity shall have the ability to trigger on any initial service event possible for that CSI.

If a VMSC or GMSC supports any of the CAMEL phase 4 circuit switched CSIs (O-CSI, D-CSI, T-CSI or VT-CSI), then the gsmSCF is informed of the CAMEL phase 4 circuit switched functionalities offered. The gsmSCF shall not send information flows or parameters that conflict with the functionalities offered by the VMSC or GMSC.

If a CAMEL subscriber attempts to register in a VMSC or SGSN which supports at least one CAMEL phase 4 CSI or the enhancement of Provide Subscriber Information IF, then the VMSC or SGSN indicates in the registration request to the HLR the phase of CAMEL which the VMSC or SGSN supports (at least phase 4). In addition, the VMSC or SGSN indicates which CAMEL phase 4 CSIs may be downloaded. An SGSN may also indicate support of the Provide Subscriber Information IF.

If a GMSC supports at least one CAMEL phase 4 CSI, then the GMSC indicates in the Send Routeing Info to the HLR the phase of CAMEL which the GMSC supports (at least phase 4). In addition, the GMSC indicates which CAMEL phase 4 CSIs may be downloaded.

If a VMSC/gsmSSF or GMSC/gsmSSF initiates contact with the gsmSCF using the Initial DP IF, or acknowledges a gsmSCF initiated contact using the Initiate Call Attempt ack IF, then the VMSC/gsmSSF or GMSC/gsmSSF indicates in the IF the CAMEL phase 4 functionalities offered to the gsmSCF.

If a VLR initiates contact with the gsmSCF using a Mobility Management Event Notification IF, then the VLR or SGSN indicates in the IF the functionalities offered to the gsmSCF.

1.1.1 CAMEL Phase 4 CSIs

A network entity may indicate to the HLR an offer of support for the following CAMEL phase 4 CSIs:

- CAMEL phase 4 O-CSI;
- CAMEL phase 4 D-CSI;
- CAMEL phase 4 T-CSI;
- CAMEL phase 4 VT-CSI;
- CAMEL phase 4 MT-SMS-CSI;
- CAMEL phase 4 MG-CSI;

CAMEL control of trunk originated calls;

- Reporting of additional dialled digits.

An SGSN may also indicate support of the CAMEL phase 4 Provide Subscriber Information IF.

A functional entity (VMSC, GMSC or SGSN) may offer the CSIs in any combination applicable for this entity. A functional entity shall indicate to the HLR all the CSIs it offers. The HLR may ignore the offer of the supported CSIs if they are not applicable for the sending entity, but it shall not reject the operation in this case.

1.1.2 CAMEL Phase 4 Functionalities

The CAMEL phase 4 functionalities which may be offered to the gsmSCF are the following:

- Creating additional parties in a call, Creating a new call (Initiate Call Attempt);

- Placing an individual call party on hold or moving an individual call party to Call Segment 1, when Call Segment 1 does not exist (Split Leg);
- Connecting an individual call party to the group (Move Leg);
- Releasing an individual call party (Disconnect Leg);
- Indication of the release of a call party or call segment (Entity Released);
- Enhancements for subscriber interactions with the gsmSCF (Disconnect Forward Connection With Argument);
- Inclusion of flexible tone injection (Play Tone);
- DTMF Mid call procedure for MO and VT calls (DP O_Mid_Call, DP T_Mid_Call);
- Provision of Charge Indicator at answer DP (Charge Indicator at DP O_Answer, DP T_Answer);
- Support of Alerting DP (DP O_Term_Seized, DP Call_Accepted);
- Provision of location information of subscriber at alerting DP (Location information at DP O_Term_Seized, DP Call_Accepted);
- Provision of location information during an ongoing call (DP O_Change_Of_Position, DP T_Change_Of_Position);
- Interactions with Basic Optimal Routeing (Basic OR Interrogation Requested in Connect and Continue With Argument, Route Not Permitted in DP O_Abandon);
- Warning tone enhancements (Burstlist for Audible Indicator);
- Enhancements of Call Forwarding indication (Forwarding Destination Number);
- Criteria for the provision of location information during ongoing call (Criteria for DP O_Change_Of_Position and DP T_Change_Of_Position);
- Subscribed Enhanced Dialled services (see description below);
- Serving Network Enhanced Dialled Services (see description below);
- SCUDIF notification during active phase of the call (DP O_Service_Change and T_Service_Change); and

Collection of additional dialled digits (Arming CollectedInfo DP as EDP-R).

For the Subscribed Enhanced Dialled Services and Serving Network Enhanced Dialled Services, the following information flows apply in addition to the information flows allowed at TDP Analysed_Information since CAMEL phase 3: Apply Charging, Call Information Request, Cancel (all requests) and Request Report BCSM Event together with their acknowledgements and reportings. In addition, all the other offered CAMEL phase 4 functionalities apply also to the enhanced dialled services.

A functional entity (VMSC or GMSC) may offer the functionalities in any combination applicable for this entity and applicable to the offered CSIs.

A functional entity (VMSC or GMSC) shall indicate to the gsmSCF all the functionallities it offers.

2 References

The following documents contain provisions which, through reference in this text, constitute provisions of the present document.

- References are either specific (identified by date of publication, edition number, version number, etc.) or non-specific.
- For a specific reference, subsequent revisions do not apply.
- For a non-specific reference, the latest version applies. In the case of a reference to a 3GPP document (including a GSM document), a non-specific reference implicitly refers to the latest version of that document *in the same Release as the present document*.
- [1] 3GPP TR 21.905: "3rd Generation Partnership Project; Technical Specification Group Services and System Aspects; Vocabulary for 3GPP Specifications".
- [2] 3GPP TS 22.004: "3rd Generation Partnership Project; Technical Specification Group Services and System Aspects; General on supplementary ".
- [3] 3GPP TS 22.024: "3rd Generation Partnership Project; Technical Specification Group Services and System Aspects; Description of Charge Advice Information (CAI)".
- [4] 3GPP TS 22.041: "3rd Generation Partnership Project; Technical Specification Group Services and System Aspects; Operator Determined Barring (ODB)".
- [5] 3GPP TS 22.071: "3rd Generation Partnership Project; Technical Specification Group Services and System Aspects; Location Services (LCS); Service description, Stage 1".
- [6] 3GPP TS 22.078: "3rd Generation Partnership Project; Technical Specification Group Services and System Aspects; Customised Applications for Mobile network Enhanced Logic (CAMEL); Service description, Stage 1".
- [7] 3GPP TS 23.003: "3rd Generation Partnership Project; Technical Specification Group Core Network; Numbering, addressing and identification".
- [8] 3GPP TS 23.008: "3rd Generation Partnership Project; Technical Specification Group Core Network; Organization of subscriber data".
- [9] 3GPP TS 23.011: "3rd Generation Partnership Project; Technical Specification Group Core Network; Technical realization of Supplementary Services".
- [10] 3GPP TS 23.012: "3rd Generation Partnership Project; Technical Specification Group Core Network; Location management procedures".
- [11] 3GPP TS 23.015: "3rd Generation Partnership Project; Technical Specification Group Core Network; Technical realization of Operator Determined Barring (ODB)".
- [12] 3GPP TS 23.018: "3rd Generation Partnership Project; Technical Specification Group Core Network; Basic call handling; Technical realization".
- [13] 3GPP TS 23.032: "3rd Generation Partnership Project; Technical Specification Group Core Network; Universal Geographical Area Description (GAD)".
- [14] 3GPP TS 23.040: "3rd Generation Partnership Project; Technical Specification Group Terminals; Technical realization of the Short Message Service (SMS)".
- [15] 3GPP TS 23.060: "3rd Generation Partnership Project; Technical Specification Group Services and System Aspects; General Packet Radio Service (GPRS); Service description; Stage 2".
- [16] 3GPP TS 23.072: "3rd Generation Partnership Project; Technical Specification Group Core Network; Call Deflection (CD) Supplementary Service; Stage 2".

- [17] 3GPP TS 23.066: "3rd Generation Partnership Project; Technical Specification Group Core Network; Support of Mobile Number Portability (MNP); Technical realization; Stage 2".
- [18] 3GPP TS 23.073: "3rd Generation Partnership Project; Technical Specification Group Core Network; Support of Localised Service Area (SoLSA); Stage 2".
- [19] 3GPP TS 23.079: "3rd Generation Partnership Project; Technical Specification Group Core Network; Support of Optimal Routeing (SOR); Technical realization".
- [20] 3GPP TS 23.082: "3rd Generation Partnership Project; Technical Specification Group Core Network; Call Forwarding (CF) supplementary services; Stage 2".
- [21] 3GPP TS 23.084: "3rd Generation Partnership Project; Technical Specification Group Core Network; Multi Party (MPTY) supplementary service; Stage 2".
- [22] 3GPP TS 23.085: "3rd Generation Partnership Project; Technical Specification Group Core Network; Closed User Group (CUG) supplementary service; Stage 2".
- [23] 3GPP TS 23.088: "3rd Generation Partnership Project; Technical Specification Group Core Network; Call Barring (CB) Supplementary Services; Stage 2".
- [24] 3GPP TS 23.090: "3rd Generation Partnership Project; Technical Specification Group Core Network; Unstructured Supplementary Service Data (USSD); Stage 2".
- [25] 3GPP TS 23.091: "3rd Generation Partnership Project; Technical Specification Group Core Network; Explicit Call Transfer (ECT) supplementary service; Stage 2".
- [26] 3GPP TS 23.093: "3rd Generation Partnership Project; Technical Specification Group Core Network; Technical realization of Completion of Calls to Busy Subscriber (CCBS); Stage 2".
- [27] 3GPP TS 23.172: "3rd Generation Partnership Project; Technical Specification Group Core Network; Technical realization of Circuit Switched (CS) multimedia service; UDI/RDI fallback and service modification; Stage 2".
- [28] 3GPP TS 23.271: "3rd Generation Partnership Project; Technical Specification Group Services and System Aspects; Functional stage 2 description of LCS".
- [29] 3GPP TS 23.278: "3rd Generation Partnership Project; Technical Specification Group Core Network; Customised Applications for Mobile network Enhanced Logic (CAMEL) - IP Multimedia System (IMS) interworking; Stage 2".
- [30] 3GPP TS 24.008: "3rd Generation Partnership Project; Technical Specification Group Core Network; Mobile radio interface layer 3 specification; Core Network Protocols; Stage 3".
- [31] 3GPP TS 24.011: "3rd Generation Partnership Project; Technical Specification Group Core Network; Point - to - Point (PP) Short Message Service (SMS); support on mobile radio interface".
- [32] 3GPP TS 25.305: "3rd Generation Partnership Project; Technical Specification Group Radio Access Network; Stage 2 Functional Specification of UE Positioning in UTRAN".
- [33] 3GPP TS 25.413: "3rd Generation Partnership Project; Technical Specification Group Radio Access Network; UTRAN Iu interface RANAP signalling".
- [34] 3GPP TS 29.002: "3rd Generation Partnership Project; Technical Specification Group Core Network; Mobile Application Part (MAP) specification".
- [35] 3GPP TS 29.007: "3rd Generation Partnership Project; Technical Specification Group Core Network; General requirements on interworking between the Public Land Mobile Network (PLMN) and the Integrated Services Digital Network (ISDN) or Public Switched Telephone Network (PSTN)".
- [36] 3GPP TS 29.078: "3rd Generation Partnership Project; Technical Specification Group Core Network; Customised Applications for Mobile network Enhanced Logic (CAMEL) Phase 4 CAMEL Application Part (CAP) specification".

- [37] 3GPP TS 32.250: "3rd Generation Partnership Project; Technical Specification Group Services and System Aspects; Telecommunication Management; Charging management; Circuit Switched (CS) domain charging".
- [38] 3GPP TS 32.251: "3rd Generation Partnership Project; Technical Specification Group Services and System Aspects; Telecommunication Management; Charging management; Packet Switched (PS) domain charging".
- [39] 3GPP TS 48.008: "3rd Generation Partnership Project; Technical Specification Group GSM
 EDGE Radio Access Network; Mobile-services Switching Centre Base Station System (MSC BSS) interface; Layer 3 specification".
- [40] ETSI EN 300 356-1 (V3.2.2): "Integrated Services Digital Network (ISDN); Signalling System No.7; ISDN User Part (ISUP) version 3 for the international interface; Part 1: Basic services[ITU-T Recommendations Q.761 to Q.764 (1997), modified]".
- [41] ETSI EN 301 070-1 (V1.2.2): "Integrated Services Digital Network (ISDN); Signalling System No.7; ISDN User Part (ISUP) version 3 interactions with the Intelligent Network Application Part (INAP); Part 1: Protocol specification [ITU-T Recommendation Q.1600 (1997), modified]".
- [42] GSM TR 03.47: "Example protocol stacks for interconnecting; Service Centre(s) (SC) and Mobileservices Switching Centre(s) (MSC)".
- [43] ITU-T Recommendation Q.763, December 1999: "Signalling System No. 7 ISDN user part formats and codes".
- [44] ITU-T Recommendation Q.1224, September 1997: "Distributed Functional Plane for Intelligent Network Capability Set 2".
- [45] 3GPP TS 23.087: "3rd Generation Partnership Project; Technical Specification Group Core Network; User-to-User Signalling (UUS) Supplementary Service - Stage 2".
- [46] 3GPP TS 43.059: "3rd Generation Partnership Project; Technical Specification Group GSM/EDGE Radio Access Network; Functional stage 2 description of Location Services (LCS) in GERAN".

3 Definitions and abbreviations

3.1 Definitions

For the purposes of the present document, the following terms and definitions apply:

Basic Call State Model (BCSM): BCSM provides a high-level model of GMSC- or MSC/VLR-activities required to establish and maintain communication paths for users. As such, it identifies a set of basic call activities in a GMSC or MSC/VLR and shows how these activities are joined together to process a basic call.

Call Control Function (CCF): CCF is the Call Control Function in the network that provides call/service processing and control (see ITU-T Recommendation Q.1224 [44]).

Call Party Handling (CPH) Information Flow: Any of the Disconnect Leg, Move Leg or Split Leg information flows.

Call Segment: A call segment contains one or more legs that are controlled by the same CS_gsmSSF instance. The call parties in the same call segment can communicate with each other (using a conference bridge if necessary). Call segments are identified by a number, eg. CSID1 is the call segment with id number 1.

Call Segment Association (CSA): A CSA contains one or more call segments. Legs can be moved between call segments within the CSA. There is a single CAP dialogue between the CSA and the gsmSCF.

Detection Points (DP): points in processing at which notifications (to the service logic) can occur and transfer of control (to the gsmSCF) is possible are called Detection Points (DPs).

Dialled Service CAMEL Subscription Information (D-CSI): D-CSI identifies the subscriber as having originating CAMEL dialled services.

Forwarding MSC: MSC which is either an MSC invoking a standardized Call Forwarding supplementary service or Call Deflection supplementary service; or an MSC invoking a CAMEL based call forwarding service.

Gateway MLC (GMLC): functional entity that allows external LCS Clients to request real-time information about a Mobile Station. The information that can be requested from the GMLC is:

- location of Mobile Station

See 3GPP TS 23.271 [28] and 3GPP TS 25.305 [32] or 3GPP TS 43.059 [46] for information on the GMLC.

Geodetic Information: information defining the location of a mobile station, coded according to ITU-T Recommendation Q.763 [43]. The derivation of this information from other information defining the location of a mobile station is a network operator option. If an entity derives the geodetic information it shall also provide the equivalent geographical information.

Geographical Information: information defining the location of a mobile station, coded according to 3GPP TS 23.032 [13].

GPRS CAMEL Subscription Information (GPRS-CSI): GPRS-CSI identifies the subscriber as having GPRS CAMEL services.

GPRS Dialogue: A dialogue between the gprsSSF and the gsmSCF. A single GPRS Dialogue may consist of one or more TCAP dialogues. Only one TCAP dialogue shall exists at one point in time for one gprsDialogue.

GPRS Service Switching Function (gprsSSF): functional entity that interfaces the SGSN to the gsmSCF. The concept of the gprsSSF is derived from the IN SSF, but uses different triggering mechanisms because of the nature of the mobile network.

GPRS Session: GPRS session starts when the GPRS subscriber attaches to the GPRS data network. It ends when the GPRS subscriber detaches from the GPRS data network.

GSM Service Control Function (gsmSCF): functional entity that contains the CAMEL service logic to implement OSS. It interfaces with the gsmSSF, the gsmSRF, the GMLC and the HLR.

GSM Service Switching Function (gsmSSF): functional entity that interfaces the MSC or GMSC to the gsmSCF. The concept of the gsmSSF is derived from the IN SSF, but uses different triggering mechanisms because of the nature of the mobile network.

GSM Specialised Resource Function (gsmSRF): functional entity which provides various specialized resources. It interfaces with the gsmSCF and with the MSC. This entity is defined in ITU-T Recommendation Q.1224 [44] with variations defined in the present document.

Inter-connecting MSC:MSC which provides CAMEL support for incoming trunk calls.

Location Information: indicates the location of the Mobile Station. The provision of location information is independent of the MS status. As part of the location information, an indication of the age of this information may be delivered.

Mobile Originating Short Message Service CAMEL Subscription Information (MO-SMS-CSI): MO-SMS-CSI identifies the subscriber as having MO SMS CAMEL services. MO-SMS-CSI (CAMEL Phase 4) is identical to SMS-CSI (CAMEL Phase 3).

Mobile Station State: similar to Subscriber State, but associated only with a Mobile Station, not with a subscriber.

Mobile Terminating Short Message Service CAMEL Subscription Information (MT-SMS-CSI): MT-SMS-CSI identifies the subscriber as having MT SMS CAMEL services.

Mobility Management event CAMEL Subscription Information (M-CSI): M-CSI identifies the subscriber as having Mobility Management event notification CAMEL services.

Mobility Management event GPRS CAMEL Subscription Information (MG-CSI): MG-CSI identifies the GPRS subscriber as having Mobility Management event notification CAMEL services.

NA (North American): prefix attached to certain information items used by North American PLMNs in connection with routing a call to a preferred or dialled long distance carrier.

Network CAMEL Service Information (N-CSI): N-CSI identifies services offered on a per-network basis by the serving PLMN operator for all subscribers.

Originating Basic Call State Model (O-BCSM): originating half of the BCSM. The O-BCSM corresponds to that portion of the BCSM associated with the originating party.

Originating CAMEL Subscription Information (O-CSI): O-CSI identifies the subscriber as having originating CAMEL services.

Point In Association (PIA): PIAs identify MSC/VLR or SGSN activities associated with one or more basic association/connection states of interest to OSS service logic instances.

Point In Call (PIC): PICs identify MSC/VLR (GMSC) activities associated with one or more basic call/connection states of interest to OSS service logic instances.

Service Key: Service Key identifies to the gsmSCF the service logic. The Service Key is administered by the HPLMN, and is passed transparently by the VPLMN/IPLMN to the gsmSCF. The Service Key is a part of the T/O/VT/D/GPRS/SMS/M-CSI.

Serving MLC: functional entity that performs location information retrieval.

Short Message Control Protocol (SM-CP): Protocol between the MSC or SGSN and the MS. This protocol, which is specified in 3GPP TS 24.011 [31], is used to carry RPDU elements between the MSC or SGSN and the MS.

Short Message Service Centre (SMSC): also abbreviation SC is used for SMSC.

Subscriber State: see 3GPP TS 22.078 [6].

Supplementary Service Notification CAMEL Subscription Information (SS-CSI): SS-CSI identifies the subscriber as having supplementary service invocation notification CAMEL services.

Terminating Basic Call State Model (T-BCSM): terminating half of the BCSM. The T-BCSM corresponds to that portion of the BCSM associated with the terminating party.

Terminating CAMEL Subscription Information (in the GMSC) (T-CSI): T-CSI identifies the subscriber as having terminating CAMEL services in the GMSC.

Translation Information Flag (TIF-CSI): TIF-CSI is a flag in the CAMEL subscriber data which indicates that when the subscriber registers a forwarded-to number, that the HLR shall not attempt to perform any translation, number format checks, prohibited FTN checks, call barring checks.

Trunk Originated CAMEL Service Information (TO-CSI): TO-CSI identifies services offered by the PLMN operator to all incoming calls on a specific MSC trunk.

USSD CAMEL Subscription Information (U-CSI): U-CSI identifies a set of subscriber specific mappings from a USSD service code to a gsmSCF address.

USSD General CAMEL Service Information (UG-CSI): UG-CSI globally identifies a set of mappings from a USSD service code to a gsmSCF address. The global mapping applies to all HPLMN subscribers. If, for a particular service code, both U-CSI and UG-CSI are applicable then the U-CSI shall take precedence.

VMSC Terminating CAMEL Subscription Information (VT-CSI): VT-CSI identifies the subscriber as having terminating CAMEL services in the VMSC.

3.2 Abbreviations

Abbreviations used in the present document are listed in 3GPP TR 21.905 [1].

For the purposes of the present document, the following abbreviations apply:

| BCSM CAMEL CPH | Basic Call State Model Customized Applications for Mobile network Enhanced Logic Call Party Handling |
|----------------------|--|
| CS | Call Segment |
| CS | Circuit Switched |
| CSA | Call Segment Association |
| CSID | Call Segment (followed by an identification Number e.g. CSID1) |
| DP | Detection Point |
| DTN | Deflected To Number |
| D-CSI | Dialled Services CAMEL Subscription Information |
| EDP | Event Detection Point |
| EDS | Enhanced Dialled Services |
| FTN | Forwarded To Number |
| GMLC | Gateway MLC |
| GMSC | Gateway MSC |
| GPRS | General Packet Radio Service |
| gprsSSF | GPRS Service Switching Function |
| GPRS-CSI | GPRS CAMEL Subscription Information |
| gsmSCF | GSM Service Control Function |
| gsmSRF | GSM Specialised Resource Function |
| gsmSSF | GSM Service Switching Function |
| HLR | Home Location Register |
| HPLMN | Home PLMN |
| ICA | Initiate Call Attempt |
| IE | Information Element |
| IF | Information Flow |
| IP | Intelligent Peripheral |
| IPLMN | Interrogating PLMN |
| LCS | Location Services |
| LSA | Localised Service Area |
| M-CSI | Mobility Management event Notification CAMEL Subscription Information |
| MF | Mobile Forwarding |
| MG-CSI | Mobility Management event Notification GPRS CAMEL Subscription Information |
| MLC | Mobile Location Centre |
| MNP | Mobile Number Portability |
| MNP SRF | Mobile Number Portability Signalling Relay Function |

| МО | Mobile Originating |
|------------|---|
| MO-SMS-CSI | Mobile Originated Short Message Service CAMEL Subscription Information |
| MSC | Mobile Service Switching Centre |
| MT | Mobile Terminating |
| MT | Mobile Terminating in GMSC |
| MT-SMS-CSI | Mobile Terminating Short Message Service CAMEL Subscription Information |
| N-CSI | Network CAMEL Service Information |
| NA | North American |
| NNI | Network Node Interface |
| O-BCSM | Originating Basic Call State Model |
| O-CSI | Originating CAMEL Subscription Information |
| ODB | Operator Determined Barring |
| OR | Optimal Routeing |
| OSS | Operator Specific Service |
| PDP | Packet Data Protocol |
| PIC | Point In Call |
| PLMN | Public Land Mobile Network |
| SGSN | Serving GPRS Support Node |
| SLPI | Service Logic Program Instance |
| SM | Short Message |
| SM-CP | Short Message Control Protocol |
| SMF | Service Management Function |
| SMLC | Serving MLC |
| SMRSE | Short Message Relay Service Element |
| SMS | Short Message Service |
| SMSC | Short Message Service Centre |
| SMS-CSI | Short Message Service CAMEL Subscription Information |
| SS-CSI | Supplementary Service Notification CAMEL Subscription Information |
| T-BCSM | Terminating Basic Call State Model |
| T-CSI | Terminating CAMEL Subscription Information (in the GMSC) |
| TDP | Trigger Detection Point |
| TO-CSI | Trunk Originated CAMEL Service Information |
| TPDU | Transfer Protocol Data Unit |
| TIF-CSI | Translation Information Flag |
| U-CSI | USSD CAMEL Subscription Information |
| UG-CSI | USSD General CAMEL Service Information |
| UNI | User Network Interface |
| VLR | Visitor Location Register |
| VPLMN | Visited PLMN |
| VT | Mobile Terminating in VMSC |
| VT-CSI | VMSC Terminating CAMEL Subscription Information |

4 Circuit switched Call Control

4.1 Architecture

4.1.1 Functional Entities used for CAMEL

This subclause describes the functional architecture needed to support CAMEL. Also the additions needed to the basic functionality are described. Figure 4.1 shows the functional entities involved in calls requiring CAMEL support. The architecture is applicable to the forth phase of CAMEL.

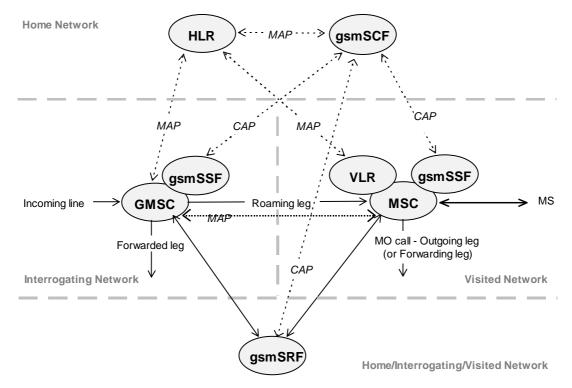


Figure 4.1: Functional architecture for support of CAMEL

HLR: For subscribers requiring CAMEL support, the HLR stores the information relevant to the current subscription regarding O-CSI, D-CSI, T-CSI, VT-CSI and TIF-CSI. The O-CSI is sent to the VLR at Location Update, on data restoration or if the O-CSI is updated by administrative action. The D-CSI is sent to the VLR at Location Update, on data restoration or if the D-CSI is updated by administrative action. The VT-CSI is sent to the VLR at Location Update, on data restoration or if the VT-CSI is updated by administrative action. The VT-CSI is sent to the VLR at Location Update, on data restoration or if the VT-CSI is updated by administrative action. The TIF-CSI is sent to the VLR at Location Update, on data restoration or if the TIF-CSI is updated by administrative action. The O/D/T-CSI is sent to the GMSC when the HLR responds to a request for routeing information.

GMSC: When processing the calls for subscribers requiring CAMEL support, the GMSC receives an O/D/T-CSI from the HLR, indicating the GMSC to request instructions from the gsmSSF. The GMSC monitors on request the call states (events) and informs the gsmSSF of these states during processing, enabling the gsmSSF to control the execution of the call in the GMSC.

MSC: When processing the calls for subscribers requiring CAMEL support, the MSC receives an O-CSI and / or D-CSI and / or VT-CSI from the VLR indicating the MSC to request instructions from the gsmSSF. The MSC monitors on request the call states (events) and informs the gsmSSF of these states during processing, enabling the gsmSSF to control the execution of the call in the MSC.

VLR: The VLR stores the O-CSI, D-CSI, VT-CSI and TIF-CSI as a part of the subscriber data for subscribers roaming in the VLR area.

gsmSSF: see subclause 3.1.

gsmSCF: see subclause 3.1.

gsmSRF: see subclause 3.1.

4.1.2 Interfaces defined for CAMEL

This subclause describes the different interfaces applicable to CAMEL. It specifies on a high level the functions specific to CAMEL.

4.1.2.1 HLR - VLR interface

This interface is used to send the CAMEL related subscriber data to the visited PLMN and for provision of MSRN. The interface is also used to retrieve subscriber status and location information of the mobile subscriber or to indicate suppression of announcement for a CAMEL service.

4.1.2.2 GMSC - HLR interface

This interface is used at terminating calls to exchange routeing information, subscriber status, location information, subscription information and suppression of announcements. The CAMEL related subscriber data that is passed to the IPLMN is sent over this interface.

4.1.2.3 GMSC - gsmSSF interface

This is an internal interface. The interface is described in the present document to make it easier to understand the handling of DPs (arming/disarming of DPs, DP processing etc.).

4.1.2.4 gsmSSF - gsmSCF interface

This interface is used by the gsmSCF to control a call in a certain gsmSSF and to request the gsmSSF to establish a connection with a gsmSRF. Relationships on this interface are opened as a result of the gsmSSF sending a request for instructions to the gsmSCF or opened as a result of the gsmSCF sending a request to the gsmSSF to initiate a new call.

4.1.2.5 MSC - gsmSSF interface

This is an internal interface. The interface is described in the present document to make it easier to understand the handling of DPs (arming/disarming of DPs, DP processing etc.).

4.1.2.6 gsmSCF - HLR interface

This interface is used by the gsmSCF to request information from the HLR. As a network operator option the HLR may refuse to provide the information requested by the gsmSCF.

4.1.2.7 gsmSCF - gsmSRF interface

This interface is used by the gsmSCF to instruct the gsmSRF to play tones/announcements to the users.

4.1.2.8 GMSC - MSC interface

This interface is used to transfer control of a call from a VMSC back to a GMSC for optimal routeing.

4.2 Detection Points (DPs)

4.2.1 Definition and description

Certain basic call events may be visible to the GSM Service Control Function (gsmSCF). The DPs are the points in call at which these events are detected. The DPs for Mobile Originated Calls and Mobile Terminated Calls are described in subclauses 4.4.2 and 4.4.3.

A DP can be armed in order to notify the gsmSCF that the DP was encountered, and potentially to allow the gsmSCF to influence subsequent handling of the call. If the DP is not armed, the processing entity continues the processing without gsmSCF involvement.

Three different types of DPs are identified:

- Trigger Detection Point - Request (TDP-R).

This detection point is statically armed and initiates a CAMEL control relationship when encountered and there is no existing relationship due to the same CSI. Processing is suspended when the DP is encountered.

- Event Detection Point - Request (EDP-R).

This detection point is dynamically armed within the context of a CAMEL control relationship. Processing is suspended when encountering the DP and the gsmSSF waits for instructions from the gsmSCF.

- Event Detection Point - Notification (EDP-N).

This detection point is dynamically armed within the context of a CAMEL control relationship. Processing is not suspended when encountering the DP.

The DPs are characterized in the following subclauses.

4.2.1.1 Arming/disarming mechanism

A DP may be statically armed or dynamically armed.

The following arming rules apply:

- A DP for mobile terminating call handling is statically armed in the GMSC as a result of T-CSI delivery from the HLR. A DP for mobile terminating call handling is statically armed in the VMSC as a result of VT-CSI delivery from the VLR. A DP for forwarding leg handling is statically armed in the GMSC as result of O-CSI and/or D-CSI delivery from the HLR. A DP for mobile originating call or forwarded leg handling is statically armed in the VMSC as a result of O-CSI and/or D-CSI delivery from the VLR.
- A DP is dynamically armed by the gsmSCF within the context of a CAMEL control relationship (between the gsmSSF and the gsmSCF).
- A Request Report BCSM Event information flow for a detection point for a leg overwrites any previous Request Report BCSM Event information flow for that detection point for that leg.

The following disarming rules apply:

- A statically armed DP is disarmed when the O-CSI, D-CSI, T-CSI or VT-CSI that caused the DP to be statically armed is withdrawn in the HLR. Only TDP-Rs can be disarmed using this mechanism.
- If an armed EDP is met, then it is disarmed.
- If an EDP is met that causes the release of the related leg, then all EDPs related to that leg are disarmed.
- If a call is released, then all EDPs related to that call are disarmed.
- If an EDP is met, then other EDPs are disarmed, in accordance with the implicit disarming rule table (see subclause 4.4.4).
- If an EDP is armed, it can be explicitly disarmed by the gsmSCF by means of the Request Report BCSM Event information flow.

4.2.1.2 Criteria

Criteria are the conditions that must be met in order for the gsmSSF to request instructions from the gsmSCF.

4.2.1.2.1 Criteria at DP Collected_Info

The criteria for a mobile originating call are checked in the originating MSC.

The criteria for a mobile forwarded call are checked in the forwarding MSC.

For early forwarded calls in the GMSC, the HLR may decide not to include the DP Collected_Info trigger criteria in the subscriber data sent to the GMSC if the trigger criteria for the call are not met.

For optimally routed late forwarded calls, the MSC may decide not to include the DP Collected_Info trigger criteria in the Resume Call Handling information flow sent to the GMSC, if the trigger criteria for the call are not met.

The following criteria are applicable for DP Collected_Info:

- Destination number triggering criterion: The HLR may store a list of up to 10 destination numbers and/or up to 3 number lengths. There is no restriction on the nature of address. There is no restriction on the numbering plan indicator. This criterion may be defined to be either "enabling" or "inhibiting".
- Basic service triggering criterion: The HLR may store a list of up to 5 basic service codes, each of which may represent an individual basic service or a basic service group. Compound basic service group codes, as defined in 3GPP TS 29.002 [34], are not allowed for conditional triggering. This list is a triggering list.
- Forwarding triggering criterion: The HLR may store an indicator that triggering shall occur only for a call which has been subject to the Call Forwarding supplementary service, Call Deflection supplementary service or CAMEL call forwarding. This criterion may be defined to be either "enabling" or "inhibiting".

For MO calls, triggering at DP Collected_Info shall be strictly based on the number received over the access network. No service selection information, such as * and # digits, or carrier selection information, dialled by the subscriber, shall be removed from the number before conditional triggering check takes place.

For MF calls at the VMSC, triggering at DP Collected_Info shall be strictly based on the number received over the access network (the Deflected-to-Number in the case of Call Deflection), the Forwarded-to-Number retained in the VLR or the Destination Routing Address received in the Connect information flow from the gsmSCF during a Terminating CAMEL Service at the VMSC.

No service selection information or carrier selection information shall be removed from the number before conditional triggering check takes place.

For MF calls at the GMSC, triggering at DP Collected_Info shall be strictly based on the Forwarded-to-Number received from HLR, on the Destination Routing Address received in the Connect information flow from the gsmSCF during a Terminating CAMEL Service or on the Forwarded-to-Number received in the Resume Call Handling information flow.

No service selection information or carrier selection information shall be removed from the number before conditional triggering check takes place.

One or more DP criteria may be applicable. All applicable triggering criteria must be satisfied before the dialogue is established with the gsmSCF.

If the destination number triggering criterion is enabling, then the gsmSSF may establish a dialogue with the gsmSCF if:

- the destination number matches one of the destination number strings defined in the list, or
- the length of the destination number matches one of the destination number lengths defined in the list.

In this test the destination number matches one of the destination number strings in the list if:

- the nature of address of destination number is the same as the nature of address of the destination number string (The numbering plan indicator is not compared);
- the destination number is at least as long as the destination number string in the list, and

- all the digits in the destination number string in the list match the leading digits of the destination number.

If the destination number triggering criterion is inhibiting, then the gsmSSF may establish a dialogue with the gsmSCF if:

- the destination number does not match any of the destination number strings defined in the list, and
- the length of the destination number does not match any of the destination number lengths defined in the list.

In this test the destination number matches one of the destination number strings in the list if:

- the nature of address of the destination number is the same as the nature of address of the destination number string (The numbering plan indicator is not compared);
- the destination number is at least as long as the destination number string in the list, and
- all the digits in the destination number string in the list match the leading digits of the destination number.

The basic service triggering criterion is met if the basic service for the call matches a stored individual basic service code or is a member of the group defined by a stored basic service group code. For a SCUDIF call (see 3GPP TS 23.172 [27]), the basic service triggering criterion is met if one or both the preferred basic service and the less preferred basic service for the call match a stored individual basic service code or is a member of the group defined by a stored basic service group code. For the purpose of this paragraph a general bearer service is a member of the corresponding bearer service group.

If the forwarding triggering criterion is enabling, then the gsmSSF may establish a dialogue with the gsmSCF only if the call has been subject to CAMEL call forwarding or the Call Forwarding supplementary service. If the forwarding triggering criterion is inhibiting, then the gsmSSF may establish a dialogue with the gsmSCF only if the call has not been subject to CAMEL call forwarding or the Call Forwarding supplementary service.

4.2.1.2.2 Criteria at DP Analysed_Information

4.2.1.2.2.1 General

The criteria for a mobile originating call are checked in the originating MSC. The criteria for a mobile forwarded call are checked in the forwarding MSC.

For early forwarded calls in the GMSC, the HLR shall always include the trigger criteria in the subscriber data sent to the GMSC because that the HLR can not check the criteria applicable at DP Analysed_Info, since the number that the criteria check shall be based on, may be modified by a Mobile Terminating or Mobile Forwarding Service Logic for this call.

For optimally routed late forwarded calls, the MSC shall always include the trigger criteria in the Resume Call Handling information flow sent to the GMSC because the MSC can not check the criteria applicable at DP Analysed_Info, since the number that the criteria check shall be based on, may be modified by a Mobile Terminating or Mobile Forwarding Service Logic for this call.

The following criteria are applicable for DP Analysed_Information:

- Destination number triggering criterion: The HLR may store a list of up to 10 destination numbers. There is no restriction on the nature of address. There is no restriction on the numbering plan indicator.
- NOTE: The order in which the destination number criteria are checked in the MSC or GMSC is not determined. Hence, overlapping destination number criteria (e.g. use of "0800" and "0800123" for two different services) should be avoided, because they lead to unpredictable behaviour (i.e. either service might be triggered).

For MO calls, triggering at DP Analysed_Info shall be based on the called party number received over the access network or the Destination Routing Address in the Connect information flow from the gsmSCF during a Mobile Originating CAMEL Service.

For MF calls at the VMSC, triggering at DP Analysed_Info shall be based on the number received over the access network (the Deflected-to-Number in the case of Call Deflection), the Forwarded-to-Number retained in the VLR, or the Destination Routing Address in the Connect information flow from the gsmSCF during a Mobile Terminated or Mobile Forwarded CAMEL Service.

3GPP TS 23.078 version 8.0.0 Release 8

For MF calls at the GMSC, triggering at DP Analysed_Info shall be based on the Forwarded-to-Number received from the HLR, on the Destination Routing Address received in the Connect information flow from gsmSCF during a Mobile Terminated or Mobile Forwarded CAMEL Service, or on the Forwarded-to-Number received in the Resume Call Handling information flow.

For NP calls, triggering at DP Analysed_Info shall be based on the number received from gsmSCF. An NP call that is created in the VMSC or GMSC of the served subscriber may be subject to D-CSI service and N-CSI service. An NP call that is created in an MSC other than the VMSC or GMSC of the served subscriber, may be subject to N-CSI service.

For NC calls, triggering at DP Analysed_Info shall be based on the number received from the gsmSCF. An NC call may be subject to N-CSI service.

4.2.1.2.2.2 Removal of information significant to the serving entity

In order to decide whether triggering shall take place, the trigger criteria need to be compared with the address information. Before the comparison takes place the following information shall be removed from the destination address information:

- Operator specific service selection information that is recognised and treated locally in the serving entity. This shall not lead to a change of the type of number indicator of the address information.
- Carrier selection information. If the removal of carrier selection information also removes international or national (trunk) prefixes (depending on regulatory requirements), then the type of number indicator of the address information shall be changed to "international number" or "national (significant) number" respectively. Otherwise the type of number indicator shall remain unchanged.

The address information in a subsequent Initial DP information flow at DP Analysed_Info shall not contain the removed information, however in the further call handling the serving entity shall invoke the requested services (e.g. carrier selection).

4.2.1.2.2.3 Number comparison

The following procedure shall be performed for the comparison of the destination number triggering criterion and the address information in the given order.

- 1. The numbering plan indicators of the destination number triggering criterion and the destination number are ignored.
- 2. The type of number/nature of address indicators of the destination number triggering criterion and the destination number are compared. If there is a match of the type of number indicator, then the check shall be performed by comparing the digits as defined in step 6. If there is no match of the type of number the comparison procedure shall continue as follows.
- 3. If either or both of the address information and destination number triggering criterion includes a types of number/nature of address indicator other than "unknown", "national (significant) number" or "international number" then the destination number does not match the destination number triggering criterion. Otherwise the comparison procedure shall continue as follows.
- 4. If there is a number (address information or destination number triggering criterion) with type of number/nature of address "unknown" this number shall be translated based on the numbering plan of the serving entity in either of the following ways:
 - if the leading digits refer to an international prefix then those digits shall be removed and the type of number/nature of address shall be set to "international number".
 - if the leading digits refer to a national (trunk) prefix then those digits shall be removed and the type of number/nature of address shall be set to "national (significant) number".

If the leading digits refer neither to an international prefix nor to a national (trunk) prefix, then the destination number does not match the destination number triggering criterion.

If there is a match of the type of number/nature of address indicator after this number modification, then the check shall be performed by comparing the digits as defined in step 6, otherwise the comparison procedure shall continue as follows.

- 5. If the type of number/nature of address of the address information or of the destination number triggering criterion is "national (significant) number" this number shall be translated based on the numbering plan of the serving entity to international format by adding the country code of the serving entity to the number string. After this modification the destination number triggering criterion and the destination number shall be in international format and shall be checked by comparing the digits as defined in step 6.
- 6 If the number of digits in the address information are compared with the number of digits in the destination number triggering criterion, then there is a match if:
 - the destination number is at least as long as the destination number string of the destination number triggering criterion, and
 - all the digits in the destination number string of the destination number triggering criterion match the leading digits of the destination number.

The check described in this subclause shall be repeated for every number contained in the destination number triggering criterion of the D-CSI until there is a match DP Analysed_Info is triggered, or until all the destination numbers have been checked without a match. In the latter case DP Analysed_Info is not triggered.

The procedures for the destination number triggering criterion check for N-CSI are network specific.

The modifications of the address information described in this subclause shall only be done for comparison purposes, i.e. they shall not affect the format of the destination address information sent in the Initial DP information flow.

4.2.1.2.3 Criteria at DP Route_Select_Failure

The HLR may store a list of up to 5 cause values.

The criteria for a mobile originating call are checked in the originating MSC. The criteria for a mobile forwarded call are checked in the forwarding MSC.

For early forwarded calls in the GMSC, the HLR shall always include the trigger criteria in the subscriber data sent to the GMSC because the cause code received from ISUP is used in the trigger criteria check. The cause code is not known at the time of sending the O-CSI to the GMSC.

For optimally routed late forwarded calls, the MSC shall always include the trigger criteria in the Resume Call Handling information flow sent to the GMSC because the cause code received from ISUP is used in the trigger criteria check. The cause code is not known at the time of sending the O-CSI to the GMSC.

The following criteria are applicable for DP Route_Select_Failure:

- Release cause code.

The trigger criteria are met if the cause code received from ISUP is equal to at least one of the cause codes in the trigger criteria list. For the purpose of trigger criteria check, the MSC performing the triggering check shall use the "cause value" field of the ISUP "cause indicators" parameter, as defined in ITU-T Recommendation Q.763 [43].

If an O-BCSM was already invoked and there is a relationship with the gsmSCF at that moment, then no additional relationship shall be initiated.

4.2.1.2.4 Criteria at DP Terminating_Attempt_Authorised

The HLR may store a list of up to 5 basic service codes, each of which may represent an individual basic service or a basic service group. Compound basic service group codes, as defined in 3GPP TS 29.002 [34], are not allowed for conditional triggering. This list is a triggering list.

The criteria for DP Terminating_Attempt_Authorised are checked in the HLR for the GMSC or in the VLR for the MSC. The HLR shall only include T-CSI in the CAMEL subscription information sent to the GMSC if the criteria are met. The VLR shall only include VT-CSI in the CAMEL subscription information sent to the MSC if the criteria are met.

The basic service criterion is met if the basic service for the call matches a stored individual basic service code or is a member of the group defined by a stored basic service group code. For a SCUDIF call (see 3GPP TS 23.172 [27]), the basic service triggering criterion is met if one or both the preferred basic service and the less preferred basic service for the call match a stored individual basic service code or is a member of the group defined by a stored basic service group code. For the purpose of this paragraph a general bearer service is a member of the corresponding bearer service group.

4.2.1.2.5 Criteria at DP T_Busy and T_No_Answer

The HLR may store a list of up to 5 cause values.

The criteria for a mobile terminating call are checked in the GMSC or in MSC.

For mobile terminating calls in the GMSC, the HLR shall include the trigger criteria in the subscriber data sent to the GMSC because the cause code received from ISUP is used in the trigger criteria check. The cause code is not known at the time of sending the T-CSI to the GMSC.

If the Send Routeing Info ack information flow includes the Not Reachable FTN, then the HLR may decide not to include the trigger criteria, if the HLR has identified that T-CSI includes DP T_Busy with cause code Not Reachable.

If the Send Routeing Info ack information flow includes the Not Reachable FTN and also T-CSI, including DP T_Busy with cause code, then the not reachable condition shall be mapped to an ISUP release code, which shall be used for the triggering check.

For Mobile terminating calls in the VMSC, the trigger criteria are received in the VT-CSI from the HLR in the Insert Subscriber Data information flow. The triggering is based on the ISUP release cause code (call set up result).

The following criteria are applicable for DP T_Busy and DP T_No_Answer:

- Release cause code.

If the cause code is received from ISUP, then the trigger criteria are met if the cause code is equal to at least one of the cause codes in the trigger criteria list. For this check, the MSC shall use the "cause value" field of the ISUP "cause indicators" parameter, as defined in ITU-T Recommendation Q.763 [43].

If the cause code is received from MAP, then the trigger criteria are met if the cause code is equal to at least one of the cause codes in the trigger criteria list. For this check, the MSC shall use the cause values as defined in table 4.1.

If the trigger criteria are satisfied, then the corresponding Service Logic shall be invoked. If a T-BCSM was already invoked and there is a relationship with the gsmSCF at that moment, then no additional relationship shall be initiated.

When the Resume Call Handling information flow is received in the GMSC and the subscriber has T-CSI then the forwarding reason in the Resume Call Handling information flow shall be used to perform the trigger criteria check for DP T_Busy or DP T_No_Answer. If a match is found, then the corresponding Service Logic shall be invoked. If a T-BCSM was already invoked and there is a relationship with the gsmSCF at that moment, then no additional relationship shall be initiated.

Table 4.1: Mapping of Send Info For Incoming Call (SIFIC) ack, Send Routeing Info ack (SRI ack) or Resume Call Handling (RCH) to ISUP release causes for triggering criteria check

| SIFIC a | ck / SRI ack / RCH "forwarding reason" | ISUP release cause number | ISUP release cause name | | | | |
|------------|--|---------------------------|------------------------------------|--|--|--|--|
| MS not re | eachable | 20 | Subscriber absent | | | | |
| MS Busy | | 17 | User busy | | | | |
| Call defle | ection (note) | 21 | Call rejected | | | | |
| No reply | | 19 | No answer from user (user alerted) | | | | |
| NOTE: | Call Deflection is used only in the Resume Call Handling information flow, and in the VMSC. The same code point in the Send Routeing Info ack indicates CFU. However, the CFU invocation in the GMSC triggers the Terminating_Attempt_Authorised DP; thus the reason code mapping is not needed in the CFU case. | | | | | | |

4.2.1.3 Relationship

If an armed DP is encountered, the gsmSSF provides an information flow via the already established relationship with the gsmSCF.

A relationship between the gsmSSF and the gsmSCF for the purpose of operator specific service processing is considered to be a CAMEL relationship. There are two types of CAMEL relationships:

- A CAMEL control relationship if the gsmSCF is able to influence the call processing via the relationship.
- A CAMEL monitor relationship if the gsmSCF is not able to influence the call processing via the relationship.

4.2.2 DP processing rules

The gsmSSF shall apply the following set of rules during DP processing to ensure a single point of control:

- EDPs are disarmed by the gsmSSF as they are encountered and reported to the gsmSCF, when the occurrence of another EDP causes the implicit disarming of the EDP or when the leg clears.
- A control relationship persists as long as there is 1 or more EDP-R armed for this portion of the call or if the Process CS_gsmSSF is in any state except Monitoring or Idle.
- A control relationship changes to a monitor relationship if the control relationship does not persist and:
 - 1 or more EDP-N is armed, or
 - 1 or more Call information Report is outstanding, or
 - an Apply Charging Report is outstanding.
- If a control relationship does not persist and does not change to a monitor relationship then the relationship terminates. A monitor relationship terminates if there are neither EDP-Ns armed nor reports outstanding or if the call clears.

4.3 Description of CAMEL Subscriber Data

4.3.1 Originating CAMEL Subscription Information (O-CSI)

This subclause defines the contents of the Originating CAMEL Subscription Information.

4.3.1.1 TDP List

The TDP List indicates on which detection point triggering shall take place.

The following trigger detection points are possible: DP Collected_Info and DP Route_Select_Failure.

4.3.1.2 gsmSCF address

The gsmSCF address indicates the address to be used to access the gsmSCF for a particular subscriber. The address shall be an E.164 number to be used for routeing. Different gsmSCF addresses may be associated with different TDPs.

4.3.1.3 Service Key

The Service Key indicates to the gsmSCF the service logic to be used. Different Service Keys may be associated with different TDPs.

4.3.1.4 Default Call Handling

The Default Call Handling indicates whether the call shall be released or continued as requested if there is an error in the gsmSSF to gsmSCF dialogue or if the call is subject to call gapping in the gsmSSF. A default call handling shall be associated with each Service Key.

4.3.1.5 DP criteria

The DP criteria indicate whether the gsmSSF shall request instructions from the gsmSCF.

4.3.1.6 CAMEL Capability Handling

CAMEL Capability Handling indicates the phase of CAMEL which is requested by the gsmSCF for the service.

The HLR shall not include in a CSI which it sends to a VLR or GMSC any data for a CAMEL phase later than that which the CAMEL capability handling indicates. E.g. if the CAMEL Capability Handling indicates CAMEL phase 1 then the HLR shall not send triggering criteria to the VLR. Different CSIs may contain different values of CAMEL Capability Handling.

NOTE: If CAMEL is not supported or if a lower phase of CAMEL is supported in the VLR, the HLR can decide on a subscriber basis to apply ODB, perform normal call handling or perform operator specific handling (eventually support of a lower version of CSI).

4.3.1.7 CSI state

The CSI state indicates whether the O-CSI is active or not.

4.3.1.8 Notification flag

The notification flag indicates whether the change of the O-CSI shall trigger Notification on Change of Subscriber Data.

4.3.2 Dialled Service CAMEL Subscription Information (D-CSI)

This subclause defines the contents of the Dialled Service CAMEL Subscription Information.

4.3.2.1 DP criteria

The DP criteria indicate whether the gsmSSF shall request instructions from the gsmSCF.

4.3.2.2 gsmSCF address

The gsmSCF address indicates the address to be used to access the gsmSCF for a particular subscriber. The address shall be an E.164 number to be used for routeing. A gsmSCF address shall be associated with each DP criterion.

4.3.2.3 Service Key

The Service Key identifies to the gsmSCF the service logic to be used. A Service Key shall be associated with each DP criteria.

4.3.2.4 Default Call Handling

The Default Call Handling indicates whether the call shall be released or continued as requested if there is an error in the gsmSSF to gsmSCF dialogue or if the call is submitted to call gapping in the gsmSSF. A default call handling shall be associated with each DP criteria.

4.3.2.5 CAMEL Capability Handling

CAMEL Capability Handling indicates the phase of CAMEL which is requested by the gsmSCF for the service.

NOTE: If CAMEL is not supported or if a lower phase of CAMEL is supported in the VLR, the HLR can decide on a subscriber basis to apply ODB, perform normal call handling or perform operator specific handling (eventually support of a lower version of CSI).

4.3.2.6 CSI state

The CSI state indicates whether the D-CSI is active or not.

4.3.2.7 Notification flag

The notification flag indicates whether changes of the D-CSI shall trigger the Notification on Change of Subscriber Data.

4.3.3 Network CAMEL Service Information (N-CSI)

The N-CSI identifies services offered on a per-network basis by the serving PLMN operator for all subscribers and, if applicable, for all incoming trunk originated calls. This CSI shall be stored in the MSC.

4.3.4 Translation Information Flag CAMEL Subscription Information (TIF-CSI)

4.3.4.1 Translation Information Flag

The TIF-CSI in the CAMEL Subscriber data indicates,

- when the subscriber registers a forwarded-to number, that the HLR shall not attempt to perform any translation, number format checks, prohibited FTN checks or call barring checks. (see 3GPP TS 23.082 [20]).
- when the subscriber invokes the Call Deflection supplementary service, that the VLR shall not attempt to perform any translation, number format checks, prohibited DTN checks, call barring checks. (see 3GPP TS 23.072 [16]).

4.3.4.2 Notification flag

The notification flag indicates whether the change of the TIF-CSI shall trigger Notification on Change of Subscriber Data or not.

4.3.5 Terminating CAMEL Subscription Information (in the GMSC) (T-CSI)

This subclause defines the contents of the Terminating CAMEL Subscription Information.

4.3.5.1 TDP List

The TDP List indicates on which detection point triggering shall take place.

The following trigger detection points are possible: DP Terminating_Attempt_Authorised, DP T_Busy, and DP T_No_Answer.

4.3.5.2 gsmSCF address

The gsmSCF address indicates the address to be used to access the gsmSCF for a particular subscriber. The address shall be an E.164 number to be used for routeing. Different gsmSCF addresses may be associated with different TDPs.

4.3.5.3 Service Key

The Service Key indicates to the gsmSCF the service logic to be used. Different Service Keys may be associated with different TDPs.

4.3.5.4 Default Call Handling

The Default Call Handling indicates whether the call shall be released or continued as requested if there is an error in the gsmSSF to gsmSCF dialogue or if the call is subject to call gapping in the gsmSSF. A default call handling shall be associated with each Service Key.

4.3.5.5 DP criteria

The DP criteria indicate whether the gsmSSF shall request instructions from the gsmSCF.

4.3.5.6 CAMEL Capability Handling

CAMEL Capability Handling indicates the phase of CAMEL which is requested by the gsmSCF for the service.

The HLR shall not include in a CSI which it sends to a GMSC any data for a CAMEL phase later than that which the CAMEL capability handling indicates. Different CSIs may contain different values of CAMEL Capability Handling.

NOTE: If CAMEL is not supported or if a lower phase of CAMEL is supported in the GMSC, the HLR can decide on a subscriber basis to apply ODB, perform normal call handling or perform operator specific handling (e.g. support of a lower version of CSI).

4.3.5.7 CSI state

The CSI state indicates whether the T-CSI is active or not.

4.3.5.8 Notification flag

The notification flag indicates whether the change of the T-CSI shall trigger Notification on Change of Subscriber Data or not.

4.3.6 VMSC Terminating CAMEL Subscription Information (VT-CSI)

This subclause defines the contents of the Terminating CAMEL Subscription Information for the VMSC.

4.3.6.1 TDP List

The TDP List indicates on which detection point triggering shall take place.

The following trigger detection points are possible: DP Terminating_Attempt_Authorised, DP T_Busy, and DP T_No_Answer.

4.3.6.2 gsmSCF address

The gsmSCF address indicates the address to be used to access the gsmSCF for a particular subscriber. The address shall be an E.164 number to be used for routeing. Different gsmSCF addresses may be associated with different TDPs.

4.3.6.3 Service Key

The Service Key indicates to the gsmSCF the service logic to be used. Different Service Keys may be associated with different TDPs.

4.3.6.4 Default Call Handling

The Default Call Handling indicates whether the call shall be released or continued as requested if there is an error in the gsmSSF to gsmSCF dialogue or if the call is subject to call gapping in the gsmSSF. A default call handling shall be associated with each Service Key.

4.3.6.5 DP criteria

The DP criteria indicate whether the gsmSSF shall request the gsmSCF for instructions.

4.3.6.6 CAMEL Capability Handling

CAMEL Capability Handling indicates the phase of CAMEL which is requested by the gsmSCF for the service.

The HLR shall not include in a CSI which it sends to a VLR any data for a CAMEL phase later than that which the CAMEL capability handling indicates.

NOTE: If CAMEL is not supported or if a lower phase of CAMEL is supported in the VLR, the HLR can decide on a subscriber basis to apply ODB, perform normal call handling or perform operator specific handling (eventually support of a lower version of CSI).

4.3.6.7 CSI state

The CSI state indicates whether the VT-CSI is active or not.

4.3.6.8 Notification flag

The notification flag indicates whether the change of the VT-CSI shall trigger Notification on Change of Subscriber Data or not.

4.3.7 Other CAMEL data

4.3.7.1 Location information/Subscriber state Interrogation

This data indicates whether additional subscriber information shall be sent to the GMSC as part of the terminating call handling.

- an indication that the HLR shall send the location information of the called subscriber.
- an indication that the HLR shall send the subscriber state of the called subscriber.

4.3.7.2 gsmSCF address list for CSI

The gsmSCF address list for CSI indicates a list of gsmSCF addresses to which Notification on Change of Subscriber Data is to be sent. This list is common to all CSI.

4.3.8 Trunk Originated CAMEL Service Information (TO-CSI)

The TO-CSI identifies services offered on a MSC basis by the serving PLMN operator for all incoming calls on a specific MSC trunk. This CSI shall be stored in the MSC. The contents of the TO-CSI is outside the scope of this specification.

When processing trunk originating calls requiring CAMEL support, the TO-CSI informs the MSC to request instructions from the gsmSSF. The MSC monitors on request the call states (events) and informs the gsmSSF of these states during processing, enabling the gsmSSF to control the execution of the call in the MSC.

Certain basic call events may be visible to the GSM Service Control Function (gsmSCF). The DPs are the points in call at which these events are detected. The DPs for Trunk Originated Calls are described in subclauses 4.4.2.

Dynamic arming/ disarming rules for TO calls are specified in subclause 4.2.1.1. Static arming/ disarming of DP Collected_Info for TO calls shall use the following rules:

- A DP for trunk originating call is statically armed in the MSC as a result of TO-CSI for the specific MSC trunk.
- A statically armed DP is disarmed when the TO-CSI that caused the DP to be statically armed is withdrawn from the MSC.

TDP Criteria may be defined for the case when collection of dialled digits has been performed. Criteria may be based on the contents and/ or length of the dialled number, basic service, call type or other information at the discretion of the network operator, however this is outside the scope of this specification.

DP processing rules for TO calls are defined in subclause 4.2.2.

4.4 Description of CAMEL BCSMs

4.4.1 General Handling

The BCSM is used to describe the actions in an MSC or GMSC or VMSC during originating, forwarded or terminating calls.

The BCSM identifies the points in basic call processing when Operator Specific Service (OSS) logic instances (accessed through the gsmSCF) are permitted to interact with basic call control capabilities.

Figure 4.2 shows the components that have been identified to describe a BCSM.

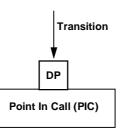


Figure 4.2: BCSM Components

4.4.2 Originating Basic Call State Model (O-BCSM)

4.4.2.1 Description of O-BCSM

The O-BCSM is used to describe the actions in an MSC during originating (MSC) , forwarded (MSC or GMSC) and trunk originating (MSC) calls.

When encountering a DP the O-BCSM processing is suspended at the DP and the MSC or GMSC indicates this to the gsmSSF which determines what action, if any, shall be taken if the DP is armed. For gsmSCF initiated new calls the O-BCSM is initially suspended at DP Collected_Info.

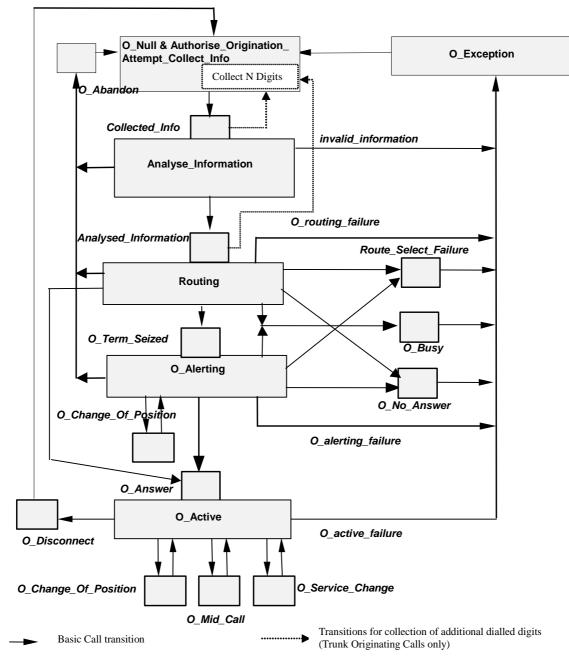




Figure 4.3: Originating BCSM for CAMEL

The table below defines the different DPs which apply to mobile originating and forwarded calls and trunk originating calls.

| CAMEL Detection Point: | DP Type | Description: | | | | | | |
|-------------------------------|------------------------------|---|--|--|--|--|--|--|
| DP Collected_Info | TDP-R, EDP-R | Indication that the O-CSI is analysed, the gsmSCF has initiated a | | | | | | |
| | (note 7) | call attempt (in this case the DP is neither triggered nor reported) o | | | | | | |
| | | additional digits have been collected. | | | | | | |
| DP Analysed_Information | TDP-R (note 2) | Availability of routeing address and nature of address. | | | | | | |
| DP Route_Select_Failure | TDP-R (note 3), | Indication that the call establishment failed. | | | | | | |
| | EDP-N, EDP-R | | | | | | | |
| DP O_Busy | EDP-N, EDP-R | ndication that: | | | | | | |
| | | a busy indication is received from the terminating party, | | | | | | |
| | | - a not reachable event is determined from a cause IE in the ISUP | | | | | | |
| | | Release message. | | | | | | |
| DP O_No_Answer | EDP-N, EDP-R | Indication that: | | | | | | |
| | | - an application timer associated with the O_No_Answer DP | | | | | | |
| | | expires, | | | | | | |
| | | - a no answer event is determined from a cause IE in the ISUP | | | | | | |
| DDO Term Saized | | Release message. | | | | | | |
| DP O_Term_Seized | EDP-N, EDP-R EDP-N, EDP-R | Indication that the called party is being alerted. | | | | | | |
| DP O_Answer | EDP-N, EDP-R | Indication that the call is accepted and answered by the terminating party. | | | | | | |
| DP O_Mid_Call | EDP-N, EDP-R | Indication that a service/service feature indication is received from | | | | | | |
| | EDF-N, EDF-N | the originating party (DTMF - note 4, note 5). | | | | | | |
| DP O_Change_Of_Position | EDP-N | Indication that the originating party has changed position (note 6). | | | | | | |
| DP O Disconnect | EDP-N, EDP-R | A disconnect indication is received from the originating party or from | | | | | | |
| | | the terminating party. | | | | | | |
| DP O_Abandon | EDP-N, EDP-R | Indication that a disconnect indication is received from the originating | | | | | | |
| | , | party during the call establishment procedure. | | | | | | |
| DP O_Service_Change | EDP-N | Indication that the bearer service has changed. | | | | | | |
| NOTE 1: The DPs are defined i | | | | | | | | |
| | | elationship to gsmSCF is opened. | | | | | | |
| | | ted as TDP-R when there is no relationship to gsmSCF. If a | | | | | | |
| relationship to gsmSC | F is already open, | it shall be reported as EDP-R or EDP-N if armed so. DP | | | | | | |
| Route_Select_Failure | cannot be armed a | as TDP-R for Trunk Originating Calls. | | | | | | |
| | | Driginating or Trunk Originating Call in the VMSC. DTMF is not | | | | | | |
| applicable at the O_A | | | | | | | | |
| | | Mid_Call if a Call Party Handling information flow is handled. However, | | | | | | |
| the DP is not reported | | only for the Mobile Originating Call in the VMSC. | | | | | | |
| | | able only for Trunk Originating Calls. | | | | | | |
| INDIE 7. DE Collecteu_INIO as | a EDF-R is applica | | | | | | | |

Table 4.2: Description of O-BCSM DPs in the MSC

4.4.2.1.1 Description of the call model (PICs)

This subclause describes the call model for originating and forwarded calls. For each PIC a description can be found of the entry events, functions and exit events.

It should be noted that although the names used for PICs match those used in ITU-T Recommendation Q.1224 [44] the specific descriptions differ.

4.4.2.1.1.1 O_Null & Authorise_Origination_Attempt_Collect_Info

Entry events:

- Disconnection and clearing of a previous call (DP O_Disconnect) or default handling of exceptions by gsmSSF/(G)MSC completed.
- Abandon event is reported from Analyse_Information or Routing and Alerting PIC.
- Exception event is reported.
- gsmSCF requests additional digits (DP CollectedInfo or DP AnalysedInfo).

Actions:

If entry event is 'gsmSCF requests additional digits' then MSC starts collecting additional digits.

Otherwise:

- Interface is idled.
- Mobile Originating call:
 - SETUP information flow containing the dialled number is received from MS, preceeding call leg or originating exchange.
 - The supplementary service "barring of all outgoing calls" is checked and invoked if necessary.
 - The ODB category "barring of all outgoing calls" is checked and ODB is invoked if necessary.

NOTE: the ODB category "barring of all outgoing calls when roaming" causes the HLR to send the category "barring of all outgoing call" if the VLR is not in the HPLMN.

- CUG checks done in the originating MSC/VLR are performed.
- Information being analysed e.g. O-CSI is analysed.
- Trunk Originating call:
 - The initial information flow containing the complete dialled number or an initial information package/ dialling string is received from the trunk interface.
 - Any operator specific service checks done in the originating MSC are performed.
 - Information being analysed e.g., TO-CSI is analysed.

Exit events:

If entry event was 'gsmSCF requests additional digits' then:

- Additional digits collected.
- Inter-digit timer expires
- An exception condition is encountered. For example, collection of additional digits fails due to a lack of switch resources (e.g. no digit receivers are available) or calling party abandons call.

Otherwise:

- Originating CSI is analysed.
- Trunk Originating CSI is analysed.
- An exception condition is encountered. For this PIC, if the call encounters one of these exceptions during the PIC processing, the exception event is not visible because there is no corresponding DP. Example exception condition: Calling party abandons call.

4.4.2.1.1.2 Analyse_Information

Entry events:

- Originating CSI is analysed. (DP Collected Info).
- Trunk Originating CSI is analysed (DP Collected Info).
- Additional digits collected (DP Collected Info) in trunk originated call.
- The gsmSCF has initiated a call attempt (DP Collected_Info). In this case the DP has neither been triggered nor has it been reported.

- New routeing information is received when the Busy event (DP O_Busy), Route Select Failure event (DP Route_Select_Failure), Not Reachable event (DP O_Busy) or No Answer event (DP O_No_Answer) is reported from the Routing and Alerting PIC.
- New routeing information is received when the Disconnect event is reported from the O_Active PIC.

Actions:

- Compare the called party number with the dialled services information.

Exit events:

- Availability of routeing address and nature of address. (DP Analysed_Information).
- An exception condition is encountered (e.g. invalid number); this leads to the O_Exception PIC.
- The calling party abandons the call; this leads to the O_Abandon DP.

4.4.2.1.1.3 Routing

Entry events:

- Availability of routeing address and nature of address. (DP Analysed_Information).

Actions:

- Information is being analysed and/or translated according to dialling plan to determine routeing address.
- Routeing address being interpreted.
- Mobile Originating or forwarded call: Outgoing barring services and ODB categories not already applied are checked and invoked if necessary.
- Trunk Originating call: Any operator specific service checks in the originating MSC are performed.

Exit events:

- An alerting indication (ISUP ACM) is received from the terminating party; this leads to the O_Term_Seized DP.
- The attempt to select the route for the call fails; this leads to the Route_Select_Failure DP.
- A busy indication is received from the terminating party; this leads to the O_Busy DP.
- A not reachable indication is received from the terminating party; this leads to the O_Busy DP.
- A no reply indication is received from the terminating party or a no reply condition is determined at the MSC/ gsmSSF; this leads to the O_No_Answer DP
- An indication is received from the terminating half BCSM that the call is accepted and answered by the terminating party; this leads to O_Answer DP.
- The calling party abandons the call' this leads to the O_Abandon DP.
- An exception condition is encountered; this leads to the O_Exception PIC.

4.4.2.1.1.4 O_Alerting

Entry events:

- Called Party is being alerted (DP O_Term_Seized).
- Continue is received in O_Mid_Call DP.

Actions:

- Call is being processed by the terminating half BCSM. Waiting for indication from terminating half BCSM that the call has been answered by terminating party.

- Send a notification to the gsmSCF if the originating party changes position and DP O_Change_Of_Position is armed.

Exit events:

- An indication is received from the terminating half BCSM that the call is accepted and answered by the terminating party; this leads to the O_Answer DP.
- A route select failure indication is received from the terminating party; this leads to the Route_Select_Failure DP.
- A busy indication is received from the terminating party; this leads to the O_Busy DP.
- A not reachable indication is received from the terminating party; this leads to the O_Busy DP.
- A no reply indication is received from the terminating party or a no reply condition is determined at the MSC/ gsmSSF; this leads to the O_No_Answer DP.
- The calling party abandons the call; this leads to the O_Abandon DP.
- An exception condition is encountered; this leads to the O_Exception PIC.

4.4.2.1.1.5 O_Active

Entry events:

- Indication from the terminating half BCSM that the call is accepted and answered by the terminating party. (DP O_Answer)
- Continue is received in O_Mid_Call DP.

Actions:

- Connection established between originating party and terminating party. Call supervision is provided.
- Send a notification to the gsmSCF if the originating party changes position and DP O_Change_Of_Position is armed.
- Send a notification to the gsmSCF if the bearer is changed due to the SCUDIF and DP O_Service_Change is armed.
- Call release is awaited.

Exit events:

- A service/service feature request is received from the originating party (DTMF) or DP O_Mid_Call is used for Call Party Handling (DP O_Mid_Call).
- A disconnection indication is received from the originating party, or received from the terminating party via the terminating half BCSM (DP O_Disconnect).
- An exception condition is encountered.

4.4.2.1.1.6 O_Exception

Entry events:

- An exception condition is encountered. In addition to specific examples listed above, exception events include any type of failure, which means that the normal exit events for a PIC can not be met.

Actions:

- Default handling of the exception condition is being provided. This includes general actions necessary to ensure that no resources remain inappropriately allocated such as:

- If any relationship exists between the gsmSSF and the gsmSCF, the gsmSSF shall send an error information flow closing the relationships and indicating that any outstanding call handling instructions will not run to completion.
- The (G)MSC/gsmSSF should make use of vendor-specific procedures to ensure release of resources within the (G)MSC/gsmSSF, so that line, trunk and other resources are made available for new calls.

Exit events:

- Default handling of the exception condition by gsmSSF/(G)MSC completed.

4.4.3 Terminating Basic Call State Model (T-BCSM)

4.4.3.1 Description of T-BCSM

The T-BCSM is used to describe the actions in a GMSC and in a VMSC during terminating calls.

When encountering a DP the T-BCSM processing is suspended at the DP and the GMSC or VMSC indicates this to the gsmSSF which determines what action, if any, shall be taken if the DP is armed.

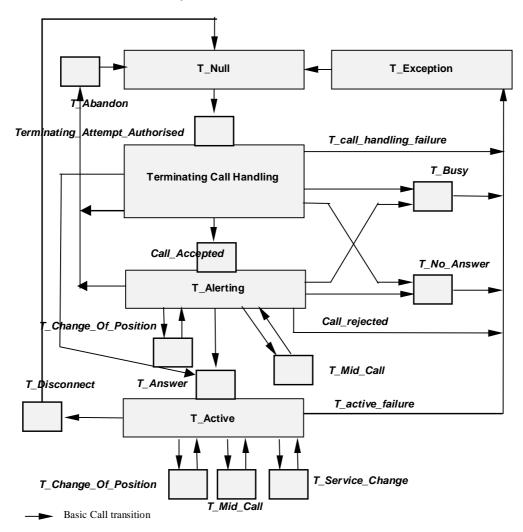


Figure 4.4: T-BCSM in the GMSC or VMSC

In the table below the different DPs (in the T-BCSM) are described.

| CAMEL Detection Point: | DP Type | Description: | | | | | | |
|--|---------------------------------|---|--|--|--|--|--|--|
| DP Terminating_Attempt_ Authorised | TDP-R | Indication that the T-CSI / VT-CSI is analysed. | | | | | | |
| DP T_Busy | TDP-R (note 2), EDP-N, EDP-R | Indication that: a busy indication is received from the destination exchange, Busy event is determined in the visited MSC, Not reachable or call establishment failure event is determined from the HLR response or upon a cause IE in the ISUP Release message. | | | | | | |
| DP T_No_Answer | TDP-R (note 2), EDP-N, EDP-R | Indication that: - an application timer associated with the T_No_Answer DP expires - a no answer event is determined from a cause IE in the ISUP Release message. | | | | | | |
| DP Call_Accepted | EDP-N, EDP-R | Indication that the called party is being alerted. | | | | | | |
| DP T_Answer | EDP-N, EDP-R | Call is accepted and answered by terminating party. | | | | | | |
| DP T_Mid_Call | EDP-N, EDP-R | Indication that a service/service feature is received from the terminating party (DTMF - note 3, note 4). | | | | | | |
| DP T_Change_Of_Position | EDP-N | Indication that the terminating party has changed position (note 5). | | | | | | |
| DP T_Disconnect | EDP-N, EDP-R | A disconnect indication is received from the terminating party or from the originating party. | | | | | | |
| DP T_Abandon | EDP-N, EDP-R | A disconnect indication is received from the originating party during the call establishment procedure. | | | | | | |
| DP T_Service_Change | EDP-N | Indication that the bearer service has changed. | | | | | | |
| NOTE 1: The DPs are defined in ITU-T Recommendation Q.1224 [44]. | | | | | | | | |
| | | be reported as TDP-R when there is no relationship to gsmSCF. If a it shall be reported as EDP-R or EDP-N if armed so. | | | | | | |
| NOTE 3: DTMF is only applical | ole for the VMSC b | ut not for the GMSC. DTMF is not applicable at the T_Alerting PIC. | | | | | | |
| NOTE 4: Call Processing is sus the DP is not reported | spended at DP T_N I. | lid_Call if a Call Party Handling information flow is handled. However, | | | | | | |
| NOTE EL DDT Change Of De | altion in annlinghia | and the Mahile Termination Call in the MACO | | | | | | |

Table 4.3: Description of T-BCSM DPs in the GMSC or VMSC

NOTE 5: DP T_Change_Of_Position is applicable only for the Mobile Terminating Call in the VMSC.

4.4.3.1.1 Description of the call model (PICs)

This subclause describes the call model for terminating calls in the GMSC and in the VMSC. For each PIC a description can be found of the entry events, functions, information available and exit events.

It should be noted that although the names used for PICs match those used in ITU-T Recommendation Q.1224 [44] the specific descriptions differ.

4.4.3.1.1.1 T_Null

Entry events:

- Disconnection and clearing of a previous call (DP T_Disconnect) or default handling of exceptions by gsmSSF/GMSC or VMSC completed.
- Abandon event is reported from Terminating Call Handling PIC.
- Exception event is reported.

Actions:

- Interface is idled.
- If ISUP Initial Address Message is received, the appropriate information is analysed.
- If the T-BCSM is in the GMSC, a Send Routeing Info information flow is sent to the HLR.
- If the T-BCSM is in the VMSC, a Send Info For Incoming Call information flow is sent to the VLR.

- If the T-BCSM is in the GMSC:
 - The supplementary services "barring of all incoming calls" and "barring of incoming calls when roaming" are checked in the HLR and invoked if necessary.
 - The ODB categories "barring of all incoming calls" and "barring of incoming calls when roaming" are checked in the HLR and ODB is invoked if necessary.
 - The supplementary service "CUG" is checked in the HLR and invoked if necessary.
- T-CSI/VT-CSI is received and analysed.

Exit events:

- Response is received from HLR or VLR and terminating CSI (if available) is analysed.
- An exception condition is encountered. For this PIC, if the call encounters one of these exceptions during the PIC processing, the exception event is not visible because there is no corresponding DP.

Example exception condition is:

- The calling party abandons call.

4.4.3.1.1.2 Terminating Call Handling

Entry events:

- Response is received from HLR or VLR and terminating CSI (if available) is analysed (DP Terminating_Attempt_Authorised).
- New routeing information is received when a Busy or not reachable event (DP T_Busy) or a No Answer event (DP T_No_Answer) is reported from the Terminating Call Handling PIC.
- New routeing information is received when a Disconnect event is reported from the T_Active PIC.
- NOTE: The HLR may use MAP signalling to indicate to the GMSC before the call is extended to the destination VMSC that the terminating party is not reachable, or the destination VMSC may use telephony signalling to indicate to the GMSC after the call has been extended to the destination VMSC that the terminating party is not reachable.

Actions:

- The response from the HLR or VLR is analysed.
- Routeing address and call type are interpreted. The next route or terminating access is selected.
- The Call Forwarding supplementary service is invoked if necessary.

Exit events:

- The call is accepted and answered by terminating party; this leads to the T_Answer DP.
- An indication is received that the called party is being alerted; this leads to the Call_Accepted DP.
- An exception condition is encountered; this leads to the T_Exception PIC. Example exception conditions: the call setup to the MSC or GMSC was not successful.
- The calling party abandons the call; this leads to the T_Abandon DP.
- The terminating access is busy in the VMSC or a busy indication is received from the destination exchange in the GMSC; this leads to the T_Busy DP.
- A not reachable event detected or failure of attempt to select the route for the terminating leg in the GMSC fails or the MS cannot be reached in the VMSC; this leads to the T_Busy DP.
- The no reply timer expires; this leads to the T_No_Answer DP.

4.4.3.1.1.3 T_Alerting

Entry events:

- Called party is being alerted (DP Call_Accepted)
- Continue is received in T_Mid_Call DP.

Actions:

- Waiting for the call to be answered by terminating party.
- The Call Forwarding supplementary service is invoked if necessary.
- Send a notification to the gsmSCF if the terminating party changes position and DP T_Change_Of_Position is armed.

Exit events:

- The call is accepted and answered by terminating party; this leads to the T_Answer DP.
- An exception condition is encountered; this leads to the T_Exception PIC. Example exception conditions: the call setup to the MSC or GMSC was not successful.
- The calling party abandons the call; this leads to the T_Abandon DP.
- A busy indication (UDUB) is received from the destination exchange; this leads to the T_Busy DP.
- A not reachable event is detected or the attempt to select the route for the terminating leg in the GMSC fails or the MS cannot be reached in the VMSC; this leads to the T_Busy DP.
- The no reply timer expires; this leads to the T_No_Answer DP.
- A Call Party Handling information flow is executed; this leads to the T_Mid_Call DP.

4.4.3.1.1.4 T_Active

Entry events:

- Indication that the call is accepted and answered by the terminating party. (DP T_Answer).
- Continue is received in T_Mid_Call DP.

Actions:

- Connection established between originating party and terminating party. Call supervision is being provided.
- Send a notification to the gsmSCF if the terminating party changes position and DP T_Change_Of_Position is armed.
- Send a notification to the gsmSCF if the bearer is changed due to the SCUDIF and DP T_Service_Change is armed.
- Wait for call release.

Exit events:

- A disconnection indication is received from the terminating party, or received from the originating party via the originating half BCSM; this leads to the T_Disconnect DP.
- An exception condition is encountered. In addition to the specific examples listed above, exception events include any type of failure that means that the normal exit events for a PIC cannot be met.
- A service/service feature request is received from the called party (DTMF) or a Call Party Handling information flow is executed; this leads to the T_Mid_Call DP.

4.4.3.1.1.5 T_Exception

Entry events:

- An exception condition is encountered. In addition to the specific examples listed above, exception events include any type of failure, which means that the normal exit events for PIC cannot be met.

Actions:

- Default handling of the exception condition is being provided. This includes general actions necessary to ensure that no resources remain inappropriately allocated such as:
 - If any relationship exists between the gsmSSF and the gsmSCF, the gsmSSF shall send an error information flow closing the relationships and indicating that any outstanding call handling instructions will not run to completion.
 - The GMSC or VMSC / gsmSSF should make use of vendor-specific procedures to ensure release of resources within the GMSC or VMSC / gsmSSF, so that line, trunk and other resources are made available for new calls.

Exit events:

- Default handling of the exception condition by gsmSSF/GMSC is completed.

4.4.4 Rules for Implicit Disarming of Event Detection Points

The tables below give the rules for implicit disarming of event detection points.

Implicit EDP disarming rules are specified in the tables below for Originating BCSM and Terminating BCSM respectively. Each table specifies which EDP's shall be disarmed (i.e. MonitorMode set to Transparent) if/when each EDP is encountered, irrespective of the EDP's Monitor Mode (Transparent, Notify And Continue, or Request).

When EDPs armed with MonitorMode 'Request' (EDP-Rs) are encountered, any implicit EDP disarming shall take place before reporting the EDP and transiting the gsmSSF to the Waiting_For_Instruction state (if not already suspended in the Waiting_For_Instruction state).

If the BCSM has encountered DP O/T_Answer then an originator release must be detected as a DP O/T_Disconnect.

The table entry 'X' means that if the DP is encountered (independently of arming and reporting to the gsmSCF) the marked DP is implicitly disarmed.

It shall be possible to rearm explicitly an implicitly disarmed DP, e.g. for follow on call.

| Route_Select_Failure X | Encountered DP | | | | | Implicit disarmed DPs | | | | | | | |
|--|----------------------|----------------|---------|--------|-------------|-----------------------|-----------|---------|------------|-----------|--------|----------|---------|
| Collected_Info X | | Collected_Info | | | D_No_Answer | | | Leg | Disconnect | D_Abandon | Term | _Change_ | Service |
| O_Busy X <td>Collected_Info</td> <td></td> <td></td> <td></td> <td></td> <td></td> <td></td> <td></td> <td>Ŭ</td> <td>Ŭ</td> <td></td> <td>Ŭ</td> <td>Ŭ</td> | Collected_Info | | | | | | | | Ŭ | Ŭ | | Ŭ | Ŭ |
| O_No_Answer X <th< td=""><td>Route_Select_Failure</td><td></td><td></td><td></td><td></td><td></td><td></td><td></td><td></td><td></td><td></td><td></td><td></td></th<> | Route_Select_Failure | | | | | | | | | | | | |
| O_Answer X< | O_Busy | | | | | | | | | | | | |
| O_Mid_Call Leg 1 (note 1) X< | | | | | | | | | Х | | | | |
| O_Disconnect Leg 1 X | | | Х | Х | Х | Х | | | | Х | Х | | |
| O_Disconnect any other Leg X | | | | | | | | | | | | | |
| O_Abandon X | · · · · · · | | | | | | Х | Х | | Х | | Х | Х |
| O_Term_Seized X O_Change_Of_Position X (note 1) X O_Service_Change (note 1) X Note 1 If the Automatic Rearm IE was present in the Request Report BCSM Event information flow for the O_Change_Of_Position DP, O_Service_Change or the O_Mid_Call DP and armed as EDP-N, then the | | | Х | Х | Х | Х | | | Х | | Х | | |
| O_Change_Of_Position X (note 1) X O_Service_Change (note 1) X Note 1 If the Automatic Rearm IE was present in the Request Report BCSM Event information flow for the O_Change_Of_Position DP, O_Service_Change or the O_Mid_Call DP and armed as EDP-N, then the | | Х | | | | | Х | Х | | Х | | Х | Х |
| (note 1) Image: Change (| | | | | | | | | | | Х | | |
| O_Service_Change (note 1) X Note 1 If the Automatic Rearm IE was present in the Request Report BCSM Event information flow for the O_Change_Of_Position DP, O_Service_Change or the O_Mid_Call DP and armed as EDP-N, then the | O_Change_Of_Position | | | | | | | | | | | Х | |
| Note 1 If the Automatic Rearm IE was present in the Request Report BCSM Event information flow for the O_Change_Of_Position DP, O_Service_Change or the O_Mid_Call DP and armed as EDP-N, then the | | <u> </u> | | | | | | | | | | | |
| O_Change_Of_Position DP, O_Service_Change or the O_Mid_Call DP and armed as EDP-N, then the | | | | | | | | | | | | | |
| | | | | | | | | | | | | | |
| DP shall be automatically rearmed by the gsmSSF when it is encountered. | | | | | | | | | | d armed | as EDF | -N, ther | 1 the |
| | DP shall be auto | omatica | lly rea | rmed b | y the gs | mSSF v | vhen it i | s encou | ntered. | | | | |

Table 4.4: Implicit disarmed DPs in the O-BCSM

| Encountered DP Implicit disarmed DPs | | | | | OPs | | | - | | |
|--|--------|-------------|----------|------------------|--------------------|--------------------|-----------|---------------|----------------------|------------------|
| | T_Busy | T_No_Answer | T_Answer | T_Mid_Call Leg 2 | T_Disconnect Leg 1 | T_Disconnect Leg 2 | T_Abandon | Call_Accepted | T_Change_Of_Position | T_Service_Change |
| T_Busy | X | X | X | X | | X | | X | X | X |
| T_No_Answer | Х | Х | Х | Х | | Х | | Х | Х | Х |
| T_Answer | Х | Х | Х | | | | Х | Х | | |
| T_Mid_Call Leg 2 (note 1) | | | | Х | | | | | | |
| T_Disconnect Leg 1 | | | | | Х | | Х | | | |
| T_Disconnect Leg 2 | Х | Х | Х | Х | | Х | | Х | Х | Х |
| T_Abandon | | | | | Х | | Х | | | |
| Call_Accepted | | | | | | | | Х | | |
| T_Change_Of_Position (note 1) | | | | | | | | | Х | |
| T_Service_Change (note 1) X | | | | | | | | | | |
| Note 1 If the Automatic Rearm IE was present in the Request Report BCSM Event information flow for the T_Change_Of_Position DP, T_Service_Change or the T_Mid_Call DP and armed as EDP-N, then the DP shall be automatically rearmed by the gsmSSF when it is encountered. | | | | | | | | | | |

4.4.5 BCSM Modelling of Call Scenarios

This subclause describes how the BCSMs defined above are used to model CS call scenarios. For each scenario the used and unused BCSMs involved in the call are shown.

In some cases these models may have an allocation to physical nodes different from that shown. However, the physical separation of the logical functions shown shall not impact the modelling. This subclause describes the call scenarios without optimal routeing. If optimal routeing is invoked then the physical configurations may be different from those shown, but the modelling is not changed.

CAMEL may be applied simultaneously and independently for each subscriber involved in a call. This is not shown in these scenarios.

Subscribers other than those being served by CAMEL may be either PSTN subscribers, other subscribers or any other addressable subscriber.

4.4.5.1 Mobile Originated Call

For the call from A to B, an instance of the O-BCSM will be created in the MSC (labelled "O(A-B)"). If the A-party has an active O-CSI or D-CSI, or the MSC has an active N-CSI, and the trigger criteria, if present, are fulfilled, then a CAMEL control relationship with gsmSCF(1) shall be established.

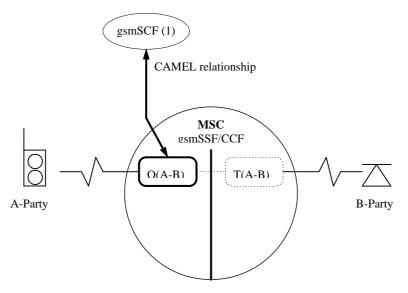


Figure 4.5: BCSM Scenario for Mobile Originated Call

4.4.5.2 Mobile Terminated Call at the GMSC or VMSC

For the call from A to B, an instance of the T-BCSM will be created in the GMSC (labelled "T(A-B)") and an instance of the T-BCSM will be created in the VMSC (labelled "T(A-B)").

If the B-party has an active T-CSI in the GMSC and the trigger criteria, if present, are fulfilled, then a CAMEL control relationship between the GMSC and the gsmSCF(1) shall be established. If the B-party has an active VT-CSI in the VMSC and the trigger criteria, if present, are fulfilled, then a CAMEL control relationship between the VMSC and the gsmSCF(2) shall be established.

The relationships with gsmSCF (1) and gsmSCF(2) may exist simultaneously. The two gsmSCF endpoints of the relationships are treated independently.

The nodes gsmSCF (1) and gsmSCF (2) may be the same or different entities.

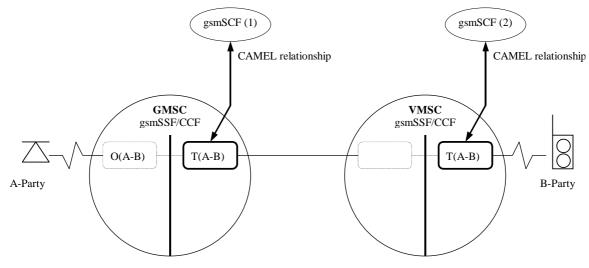


Figure 4.6: BCSM Scenario for Mobile Terminated Calls at the GMSC or VMSC

4.4.5.3 Call Forwarding at the GMSC or VMSC

If the B-party has an active T-CSI in the GMSC or VT-CSI in the VMSC and the trigger criteria, if present, are fulfilled, then a CAMEL control relationship between the GMSC or VMSC and the gsmSCF(1) shall be established.

Following processing at the GMSC or VMSC the call will be extended to the VMSC serving the B-party. This VMSC may be physically integrated with the GMSC.

A new call leg to a "C" party shall be created if:

- a Call Forwarding supplementary service or Call Deflection supplementary service forwards the call to C. An instance of the O-BCSM O(B-C) will be created for the forwarding leg. If the B-party has an active O-CSI or D-CSI in the GMSC or VMSC, or the GMSC or VMSC has an active N-CSI, and the trigger criteria, if present, are fulfilled, then a CAMEL control relationship between the GMSC or VMSC and the gsmSCF(2) shall be established. If the GMSC or VMSC receives the 'Suppress O-CSI' parameter, then O-CSI shall not be used for the forwarding leg or deflecting leg; or
- a CAMEL service in a control relationship with T(A-B) performs a CAMEL-based call forwarding by using a Connect information flow. An instance of the O-BCSM O(B-C) will be created for the forwarding leg. If the B-party has an active O-CSI or D-CSI in the GMSC or VMSC, or the GMSC or VMSC has an active N-CSI, and the trigger criteria, if present, are fulfilled, then a CAMEL control relationship between the GMSC or VMSC and the gsmSCF(2) shall be established. The O-CSI shall be used for the forwarding leg only if the last Connect information flow includes the "O-CSI applicable" flag.

The relationship with gsmSCF(1) and the relationship with gsmSCF(2) may exist simultaneously. The two relationships are treated independently at the GMSC. The instance of the BCSM T(A-B) and the instance of the BCSM O(B-C) are linked by an internal interface which is assumed to behave in a similar way to an ISUP interface.

The nodes gsmSCF (1) and gsmSCF (2) may be the same or different physical entities.

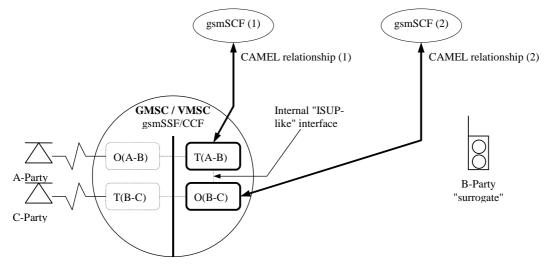


Figure 4.7: BCSM Scenario for Call Forwarding at the GMSC or VMSC

4.4.5.4 gsmSCF Initiated Call

When the gsmSCF wishes to originate a new call, the gsmSCF establishes communication with the network using CAP signalling. When the gsmSCF wishes to originate a new leg within an existing call, the gsmSCF uses the already established communication with the gsmSSF. It sends an Initiate Call Attempt information flow which shall contain the address of the called party. Afterwards the gsmSCF shall instruct the gsmSSF to continue with the call processing. The MSC constructs an ISUP Initial Address Message using the parameters received from the gsmSCF and sends it to the destination exchange.

The O-BCSM for the gsmSCF initiated call to B (labelled "O(M-B)") is invoked on request of the gsmSCF. A control relationship with gsmSCF (1) is created for the initiation of a new call.

NOTE: The term ISUP is used to denote UNI or NNI signalling system used in a given network.

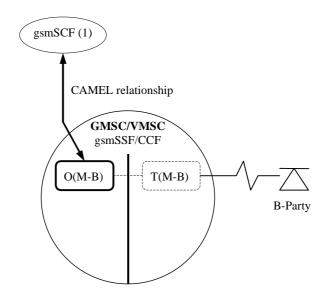


Figure 4.8: BCSM Scenario for gsmSCF Initiated New Call

4.4.5.5 Trunk Originated Call

For the call from A to B, an instance of the O-BCSM will be created in the MSC (labelled "O(A-B)"). If the MSC has an active TO-CSI for the trunk on which the call has originated, or an active N-CSI, and the trigger criteria (if present) are fulfilled, then a CAMEL control relationship with gsmSCF(1) shall be established.

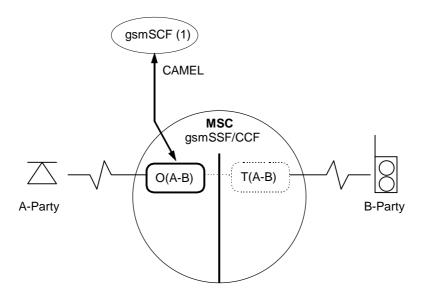


Figure 4.4.5.5.1: BCSM Scenario for Trunk Originated Call

4.4.6 Leg Handling

A call may consist of several call parties with each party connected to the call, e.g. there may be a calling party and several called parties.

From a call handling point of view it is necessary to distinguish between a leg, which is a concept internal to the call handling model, and a connection, which is the external link to the party. A connection to the call party will be set up using telephony (e.g. ISUP) or radio access signalling. The outgoing leg already exists when the connection is set up. On the other hand, if a connection is released, e.g. because the destination user is busy, the leg still exists, and the gsmSCF can send a Connect Information Flow to connect this leg to another call party.

4.4.6.1 Leg is created

For the purposes of the formal description, one or more legs are created in the following cases:

- When a call is to be established, i.e. when an incoming Setup or ISUP IAM is being handled or when a call is to be forwarded, the incoming leg (leg1) and the outgoing leg (leg2) are created before the first CS_gsmSSF process is invoked for that call in this MSC. In particular, this applies before the Call Control Function (CCF) sends DP_Collected_Info (for originating, forwarded or deflected calls) or DP_Terminating_Attempt_Authorised (for terminating calls) to the CS_gsmSSF process;
- When the CS_gsmSSF process receives an Initiate Call Attempt Information Flow, an outgoing leg is created.

4.4.6.2 Leg continues to exist

For the purposes of the formal description, a leg continues to exist in the following cases:

- The CCF sends any DP to the CS_gsmSSF the leg will continue to exist at least until the CS_gsmSSF instructs the CCF to continue its processing for the leg;
- A connection to a called party is not successful and the gsmSCF sends a new Connect Information Flow for that leg;
- A called party releases her connection and the gsmSCF sends a new Connect Information Flow for that leg;
- The CS_gsmSSF processes either of the Call Party Handling Information Flows Move Leg and Split Leg;

4.4.6.3 Leg is released

Before a leg is released the corresponding connection is released. All outstanding reports for the leg are sent to the gsmSCF and the corresponding call records are closed.

For the purposes of the formal description, a leg ceases to exist when any of the following events occurs:

- The calling party releases the connection, the CCF sends a DP to the CS_gsmSSF and the CCF receives Int_Continue or Int_Continue_With_Argument from the CS_gsmSSF process;
- A connection to a called party is not successful (DPs Route_Select_Failure, O_Busy, O_No_Answer, T_Busy and T_No_Answer), the CCF sends a DP to the CS_gsmSSF and the CCF does not receive Int_Connect for that outgoing leg from the CS_gsmSSF;
- The called party releases her connection, the CCF sends a DP to the CS_gsmSSF and the CCF does not receive Int_Connect for that outgoing leg from the CS_gsmSSF;
- The CCF receives Int_Disconnect_Leg from the CS_gsmSSF;
- The timer Tcp expires for a leg and the condition "Release if duration exceeded" is true for that leg;
- The CCF receives Int_Release_Call from the CS_gsmSSF.

If a call is released, either on instruction from the CS_gsmSSF or on normal call handling without any CAMEL interaction, then all legs involved in the call cease to exist.

4.4.6.4 Leg is moved

A leg can be moved from one call segment (source call segment) to another call segment (target call segment) as a result of a Move Leg or Split Leg information flow. When the CSA_gsmSSF receives a Split Leg Information Flow it creates a new call segment and moves the specified leg into this call segment. When the CSA_gsmSSF receives a Move Leg Information Flow it moves the specified leg into call segment 1.

A leg is no longer contained in the source call segment when the source CS_gsmSSF receives Int_Export_Leg_ack from the CCF.

A leg is contained in the target call segment when the target CS_gsmSSF receives Int_Import_Leg_ack from the CCF.

4.5 Procedures for CAMEL

The SDLs in the present document illustrate how CAMEL modifies the normal call handling. They do not attempt to show all the details of call handling in nodes that support CAMEL. Relevant parts of 3GPP TS 23.018 [12] apply in addition to these SDLs. For example, some inputs leading to unsuccessful call attempts are not shown on these diagrams - corresponding clauses in 3GPP TS 23.018 [12] apply.

Note that in some SDL processes and procedures the Release information flow may be sent on both an access interface and an inter-switch interface. If the message is sent on a UNI, its effect is the same as a Release transaction information flow.

The text in this clause is a supplement to the definition in the SDL diagrams; it does not duplicate the information in the SDL diagrams.

4.5.1 Overall SDL architecture

The following mapping from the SDL procedures to the Intelligent Network concepts apply:

| SDL process | Description | SDL process specification |
|-------------|--|------------------------------|
| CSA_gsmSSF | Call Segment Association (CSA). The CSA SDL process distributes the CAP operations to the appropriate Call Segment(s). | 3GPP TS 23.078 |
| CS_gsmSSF | Call Segment (CS). Controls one or more BCSMs. | 3GPP TS 23.078 |
| OCH_MSC | O-BCSM in VMSC for Mobile Originating call controlling both Leg 1 and Leg 2. | 3GPP TS 23.018 |

| SDL process | Description | SDL process specification |
|--------------------------------|---|----------------------------------|
| | If CAP Disconnect Leg (leg 2) is received at the initial detection point (Collected_Info), then the call is not routed to the destination and the process calls the procedure CAMEL_OCH_LEG1_MSC to control Leg 1. If Answer is received, the process spawns the child process CAMEL_OCH_LEG2_MSC to control Leg 2 and calls the procedure CAMEL_OCH_LEG1_MSC to control Leg 1. The handling of the legs after answer is completely separate. | |
| MT_GMSC | T-BCSM in the GMSC controlling both Leg 1 and Leg 2. If CAP Disconnect Leg (leg 2) is received at the initial detection point (Terminating_Attempt_Authorised), then the call is not routed to the destination and the process spawns the child process CAMEL_MT_LEG1_GMSC to control Leg 1. The process MT_GMSC terminates. If Answer is received, the process spawns the child process CAMEL_MT_LEG1_GMSC to control Leg 1 and calls the procedure CAMEL_MT_LEG2_GMSC to control Leg 2. The handling of the legs after answer is completely separate. | 3GPP TS 23.018 |
| MT_CF_MSC | O-BCSM in the redirecting MSC for Call Forwarding supplementary service, or Call Deflection supplementary service, or for CAMEL-based call forwarding. This process controls both Leg 1 and Leg 2. If CAP Disconnect Leg (leg 2) is received at the initial detection point (Collected_Info), then the call is not routed to the destination and the process calls the procedure CAMEL_MT_CF_LEG1_MSC to control Leg 1. If Answer is received, the process spawns the child process CAMEL_MT_CF_LEG2_MSC to control Leg 2 and calls the procedure CAMEL_MT_CF_LEG1_MSC to control Leg 1. The handling of the legs after answer is completely separate. | 3GPP TS 23.018 |
| ICH_MSC | T-BCSM in the VMSC controlling both Leg 1 and Leg 2. If CAP Disconnect Leg (leg 2) is received at the initial detection point (Terminating_Attempt_Authorised), then the call is not routed to the destination and the process spawns the child process CAMEL_ICH_LEG1_MSC to control Leg 1. The process ICH_MSC terminates. If Answer is received, the process spawns the child process CAMEL_ICH_LEG1_MSC to control Leg 1 and calls the procedure CAMEL_ICH_LEG2_MSC to control Leg 2. The handling of the legs after answer is completely separate. | 3GPP TS 23.018 |
| TO_MSC | O-BCSM in the inter-connecting MSC for trunk originated calls. This process controls both Leg 1 and Leg 2. If CAP Disconnect Leg (leg 2) is received at the initial detection point (Collected_Info), then the call is not routed to the destination and the process calls the procedure CAMEL_TOC_LEG1_MSC to control Leg 1. If Answer is received, the process spawns the child process CAMEL_MT_CF_LEG2_MSC to control Leg 2 and calls the procedure CAMEL_TOC_LEG1_MSC to control Leg 1. The handling of the legs after answer is completely separate. | 3GPP TS 23.018 |
| Assisting_MSC CAMEL_ICA_MSC | The process in the MSC to handle an assist request. O-BCSM for gsmSCF initiated new call, or for new party set-up. This process controls the new leg. | 3GPP TS 23.078 3GPP TS 23.078 |

The following general rules apply:

- 1 There is only one CSA per CAP dialogue.
- 2 The CSA controls one or more Call Segments.
- 3 A Call Segment controls one or more BCSMs. Due to Call Party Handling, legs may be moved from one Call Segment to another and new Call Segments may be created. When legs are moved they take their properties with them, i.e. armed EDPs and pending reports.
- 4 Legs are not moved between BCSMs.
- 5 The active legs in the same Call Segment have a voice connection. They hear each other and the same in-band tone and announcements. The following exceptions exist:

- Apply Charging IF: the warning tone associated with the Apply Charging IF is played to a single call party in the Call Segment.
- Play Tone IF: the flexible tone from the Play Tone IF may be played to a single call party in the Call Segment.

The following diagrams shows the overall architecture for the SDL diagrams.

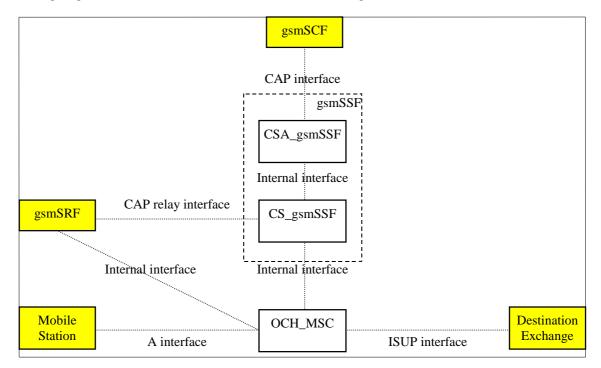


Figure 4.9-1: Outgoing case (gsmSSF relay)

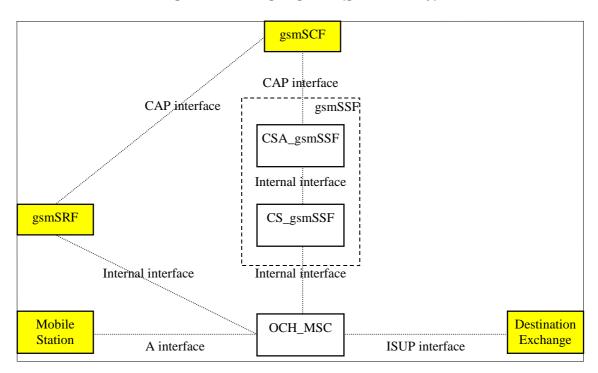


Figure 4.9-2: Outgoing case (direct path gsmSCF to gsmSRF or assist with relay)

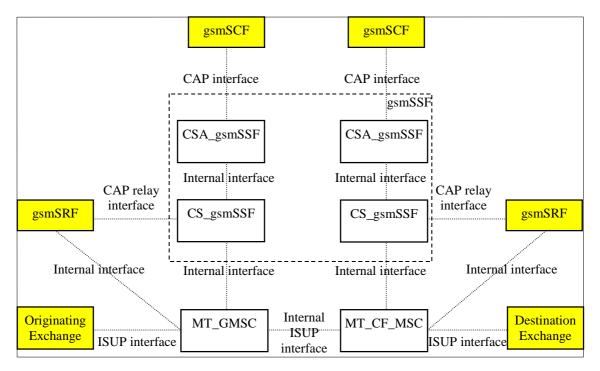


Figure 4.9-3: Terminating GMSC case (gsmSSF relay)

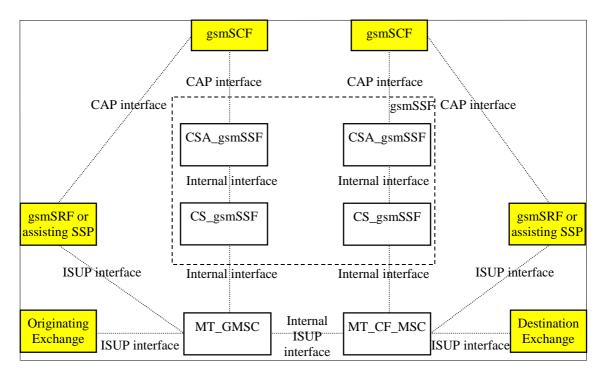
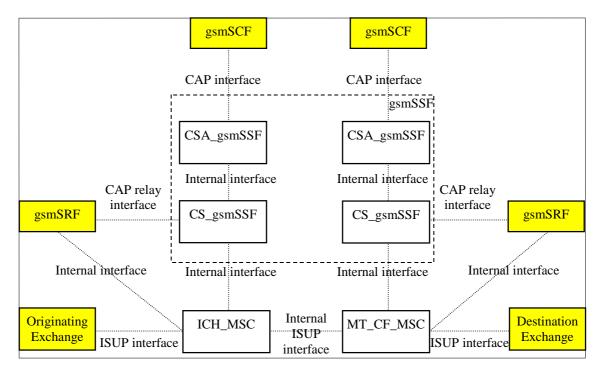
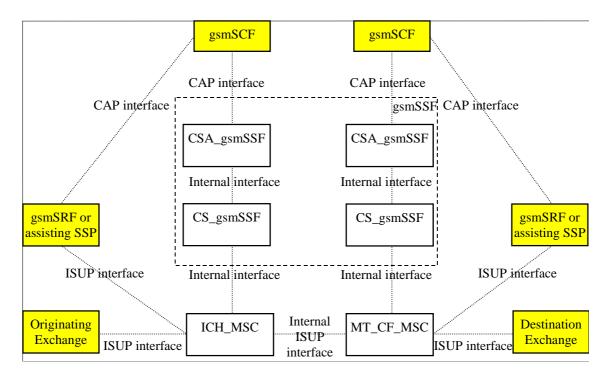


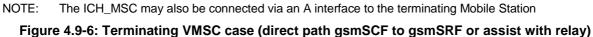
Figure 4.9-4: Terminating GMSC case (direct path gsmSCF to gsmSRF or assist with relay)



NOTE: The ICH_MSC may also be connected via an A interface to the terminating Mobile Station.

Figure 4.9-5: Terminating VMSC case (gsmSSF relay)





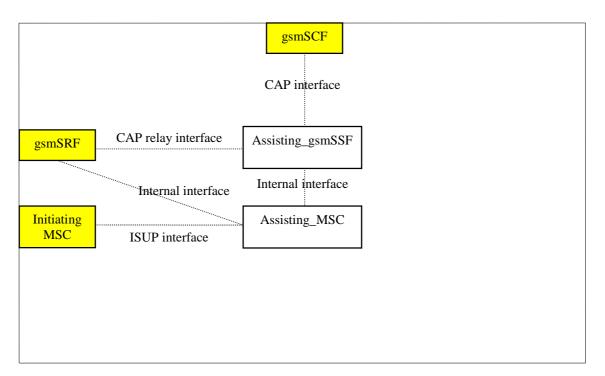


Figure 4.9-7: Assisting case

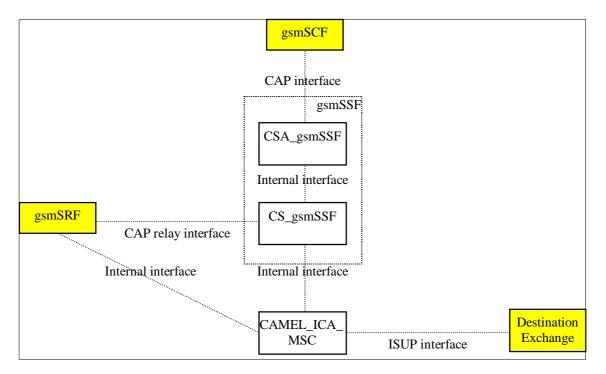


Figure 4.9-8: gsmSCF initiated call case (gsmSSF relay)

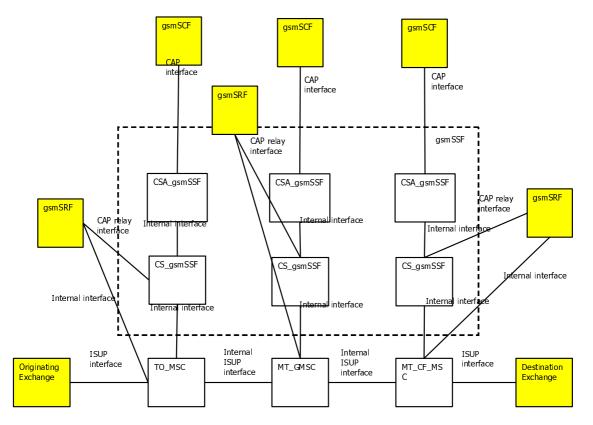


Figure 4.9-9: Trunk Originating case (gsmSSF relay)

4.5.2 Handling of mobile originated calls

4.5.2.1 Handling of mobile originated calls in the originating MSC

The functional behaviour of the originating VMSC is specified in 3GPP TS 23.018 [12]. The procedures specific to CAMEL are specified in this subclause:

- Procedure CAMEL_OCH_MSC_INIT;
- Procedure CAMEL_MO_Dialled_Services;
- Procedure CAMEL_OCH_MSC_ALERTING;
- Procedure CAMEL_OCH_MSC_ANSWER;
- Procedure CAMEL_OCH_MSC1;
- Procedure CAMEL_OCH_MSC2;
- Procedure CAMEL_OCH_MSC_DISC1;
- Procedure CAMEL_OCH_MSC_DISC2;
- Procedure CAMEL_OCH_MSC_DISC3;
- Procedure CAMEL_OCH_MSC_DISC4;
- Procedure CAMEL_Disconnect_CTR_SRF;
- Procedure CAMEL_OCH_ETC;
- Procedure CAMEL_OCH_CTR;
- Procedure CAMEL_Start_TNRy;

- Procedure CAMEL_Stop_TNRy;
- Procedure CAMEL_Store_Destination_Address;
- Procedure CAMEL_Modify_CUG_Info;
- Procedure CAMEL_N_CSI_CHECK_MSC;
- Procedure CAMEL_OCH_LEG1_MSC;
- Procedure CHECK_DIGIT_STRING_MSC;
- Process CAMEL_OCH_LEG2_MSC;
- Process CAMEL_OCH_RECONNECT_MSC;
- Procedure CAMEL_EXPORT_LEG_MSC;
- Process CAMEL_O_CHANGE_OF_POSITION_MSC;
- Procedure CAMEL_O_SCUDIF_MSC.

NOTE: Procedure CAMEL_OCH_MSC_DISC3 applies to CAMEL Phase 1 only.

The procedure Send_Access_Connect_If_Required is specified in 3GPP TS 23.018 [12].

The procedure CAMEL_OCH_LEG1_MSC supervises the originating party only. The process CAMEL_OCH_LEG2_MSC supervises the terminating party only. Hence, signals from the BSS are received by the procedure CAMEL_OCH_LEG1_MSC and signals from the destination exchange are received by the process CAMEL_OCH_LEG2_MSC.

The following paragraphs give details on the behaviour of the MSC in the procedures CAMEL_OCH_MSC_INIT, CAMEL_OCH_ETC, CAMEL_OCH_ANSWER and CAMEL_Store_Destination_Address.

4.5.2.1.1 Actions of the MSC on receipt of Int_Error

The MSC checks the default Call Handling parameter in the relevant CSI.

If the default call handling is release call, a Release is sent to the MS and an Abort to the VLR. The MSC then releases all call resources and the procedure CAMEL_OCH_MSC_INIT ends.

If the default call handling is continue call, the MSC continues processing without CAMEL support. It sends Send_Info_For_Ougoing_Call to the VLR and waits in state Wait_For_MO_Call_Result.

4.5.2.1.2 Actions of the MSC on receipt of Int_Continue

The MSC continues processing without any modification of call parameters. At DP Analysed_Information it sends Send Info For Ougoing Call information flow to the VLR and waits in state Wait_For_MO_Call_Result.

4.5.2.1.3 Actions of the MSC on receipt of Int_Continue_With_Argument

The MSC continues processing with modified call parameters. The MSC shall replace the call parameters by the information received in the Int_Continue_With_Argument signal. Call parameters which are not included in the Int_Continue_With_Argument signal are unchanged.

Signalling limitations or regulatory requirements may require the Calling Partys Category, Generic Number, Original Called Party Number and Redirecting Party ID to be ignored or modified.

4.5.2.1.4 Actions of the MSC on receipt of Int_Connect

The MSC continues processing with modified call parameters. The MSC shall transparently modify the call parameters with the received information. The MSC then sends a PROGRESS message to the MS. Call parameters which are not included in the Int_Connect signal are unchanged.

Signalling limitations or regulatory requirements may require the Calling Partys Category, Generic Number, Original Called Party Number and Redirecting Party ID to be ignored or modified.

The network signalling system shall indicate that this is an internal network number.

At DP Collected_Information the MSC sets the O-CSI suppression parameter. If D-CSI and N-CSI are not present, the MSC sends a Send Info For Outgoing Call to the VLR and waits in state Wait_For_MO_Call_Result.

At DP Analysed_Information it sets the D-CSI suppression parameter, sends a Send Info For Outgoing Call to the VLR and waits in state Wait_For_MO_Call_Result.

4.5.2.1.5 Actions of the MSC on receipt of Int_Release_Call

A Release is sent to the MS, an abort to the VLR and a Release is sent to the destination exchange. The release cause received in the Int_Release_Call signal is used. The MSC then releases all call resources and the procedure CAMEL_OCH_MSC_INIT ends.

4.5.2.1.6 Actions of the MSC on receipt of Int_Disconnect_Leg (Leg 2)

If the MSC receives Int_Disconnect_Leg (Leg 2) signal from the gsmSSF, in response to an Initial DP information flow, the MSC will continue the handling of the calling party (Leg1) without routeing the call to a destination.

4.5.2.1.7 Actions of the MSC on receipt of Int_Apply_Warning_Tone

This section applies to all call cases. The MSC will play a tone to the indicated leg or call segment.

The following special cases exist when there is already an existing tone to a leg or call segment:

- 1 If the MSC is playing a tone to a leg and the Int_Apply_Warning_Tone instructs the MSC to play a tone for another leg (in the same or a different call segment), then the tones will be played independently;
- 2 The tones for different call segments are independent;
- 3 If the MSC is playing a tone to a leg and the Int_Apply_Warning_Tone instructs the MSC to play another tone for that leg, then the MSC will stop the existing tone and the latter tone will be played for that leg.
- 4 If the MSC is playing a tone to a call segment and the Int_Apply_Warning_Tone instructs the MSC to play another tone for that call segment, then the MSC will stop the existing tone and the latter tone will be played for that call segment.
- 5 If the MSC is playing a tone for the call segment and the Int_Apply_Warning_Tone instructs the MSC to play another tone for a leg in that call segment, then the particular leg shall hear (as an MSC option) either:
 - a The latter tone only, or
 - b Two tones. As an MSC option, the two tones may be played in parallel or in a sequence.

The other leg(s) shall keep hearing the (old) call segment tone.

- 6 If the MSC is playing a tone for a leg and the Int_Apply_Warning_Tone instructs the MSC to play another tone for that call segment, then the particular leg shall either hear (as an MSC option):
 - a The latter tone only, or
 - b Two tones. As an MSC option, the two tones may be played in parallel or in a sequence.

The other leg(s) shall start hearing the new call segment tone.

4.5.2.1.8 Action of the MSC in procedure CAMEL_OCH_MSC_ANSWER

If the MSC received a destination address from the GMSC in the ISUP Answer or Connect Message, the MSC relays the destination address to the gsmSSF in the Int_DP_O_Answer signal.

NOTE 1: The sending of e-parameters by the gsmSCF after receiving the DP_O_Answer indication may be to late.

NOTE 2: If the MO call is not subject to Basic OR, then the destination address is generated by the MSC. If the MO call is subject to Basic OR, the MSC will receive a destination address from the GMSC in the ISUP Answer or Connect Message.

4.5.2.1.9 Action of the MSC in procedure CAMEL_OCH_ETC

In procedure CAMEL_OCH_ETC (sheet 2) the MSC will remain in the Wait_For_Assisting_Answer state until it receives an ISUP Answer Message (ANM) or timeout occurs. This is to ensure that a call record is always generated for every successful establishment of a temporary connection to a gsmSRF, especially in the case where the connection is between PLMNs.

NOTE: This means that it may not be possible to access an SRF which does not generate an ISUP Answer Message (ANM).

If a Progress Message is sent towards the MS the progress indicator shall indicate "In Band Information".

4.5.2.1.10 Procedure CAMEL_OCH_LEG1_MSC

The Int_DTMF_Digit_Received information flow is received from an internal process in the MSC that receives DTMF signalling from the MS. The handling of the internal process that receives DTMF signalling is out of scope of the present document. The playing of the received DTMF tones to the other parties in the call segment is out of scope of the present document.

4.5.2.1.11 Process CAMEL_O_CHANGE_OF_POSITION_MSC

The signals HANDOVER COMPLETE and HANDOVER PERFORMED are specified in 3GPP TS 48.008 [39]. Signals RELOCATION REQUEST ACKNOWLEDGE, LOCATION REPORT and LOCATION REPORTING COMMAND are specified in 3GPP TS 25.413 [33].

4.5.2.1.12 Procedure CAMEL_Start_TNRy

The recommended value range in the gsmSSF for the default TNRy timer for CAMEL handling is 10 seconds to 3 minutes.

The CSE provided TNRy value is applied only once per outgoing leg. The decision "TNRy received?" decision box goes to "No" branch if the TNRy duration has been used for once and no new timer value has been received since previous call of this procedure.

The task box "Cancel TNRy received" ensures that the gsmSCF provided timer is applied only once per call leg. The task box prevents the use of previously received timer value from the gsmSCF in subsequent calls (e.g. as in the case of a follow-on call).

For example: The gsmSCF arms O_No_Answer EDP and also sent a TNRy timer duration. The call fails and EDP O_No_Answer is reported to the gsmSCF. The gsmSCF sends a Connect (i.e. follow-on call), and also arms EDP O_No_Answer, but this time, with no TNRy timer duration included. The gsmSSF does not use the TNRy timer previously provided by the gsmSCF. Instead, the network's default TNRy timer is used if available for the follow-on call.

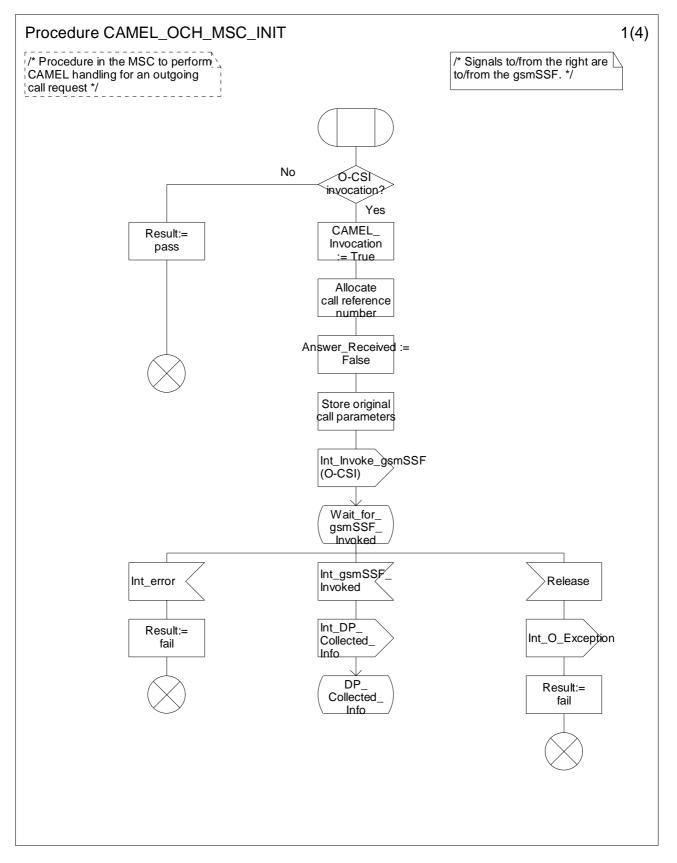


Figure 4.10-1: Procedure CAMEL_OCH_MSC_INIT (sheet 1)

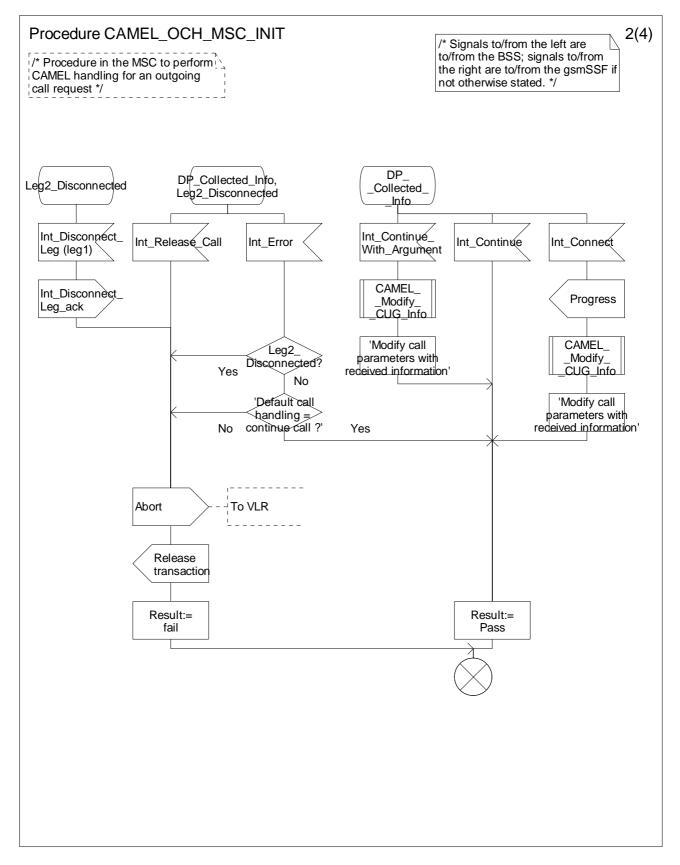


Figure 4.10-2: Procedure CAMEL_OCH_MSC_INIT (sheet 2)

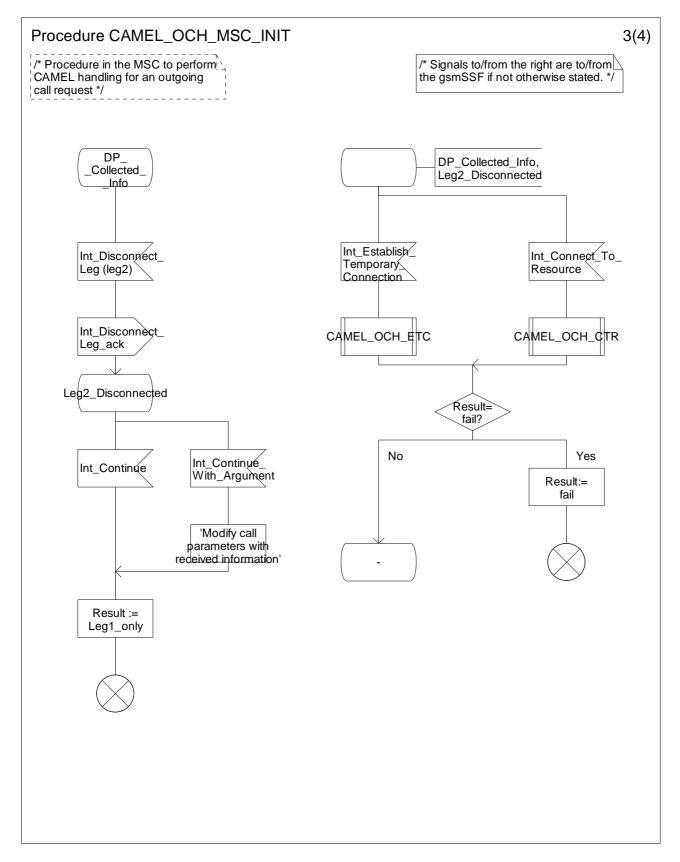


Figure 4.10-3: Procedure CAMEL_OCH_MSC_INIT (sheet 3)

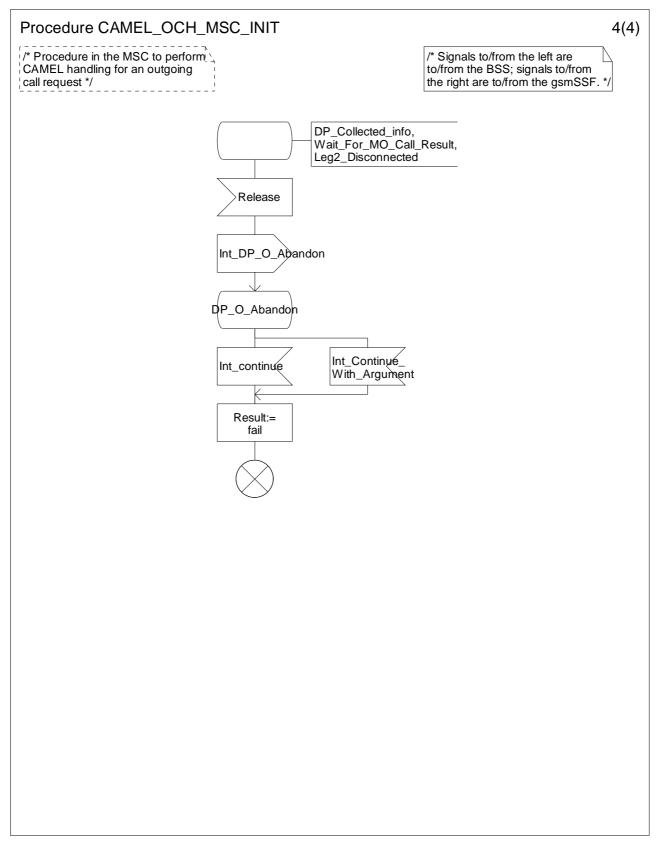


Figure 4.10-4: Procedure CAMEL_OCH_MSC_INIT (sheet 4)

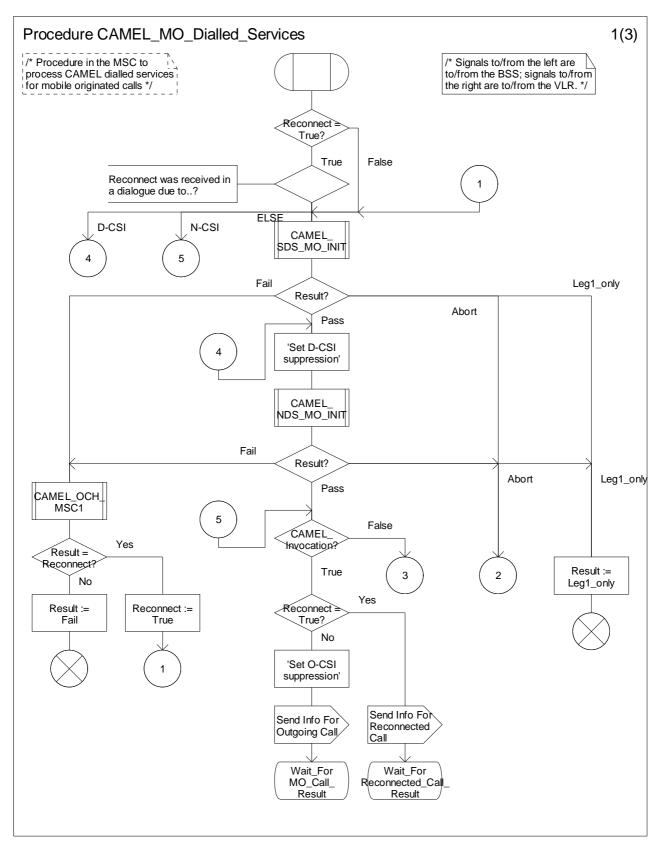


Figure 4.11-1: Procedure CAMEL_MO_Dialled_Services (sheet 1)

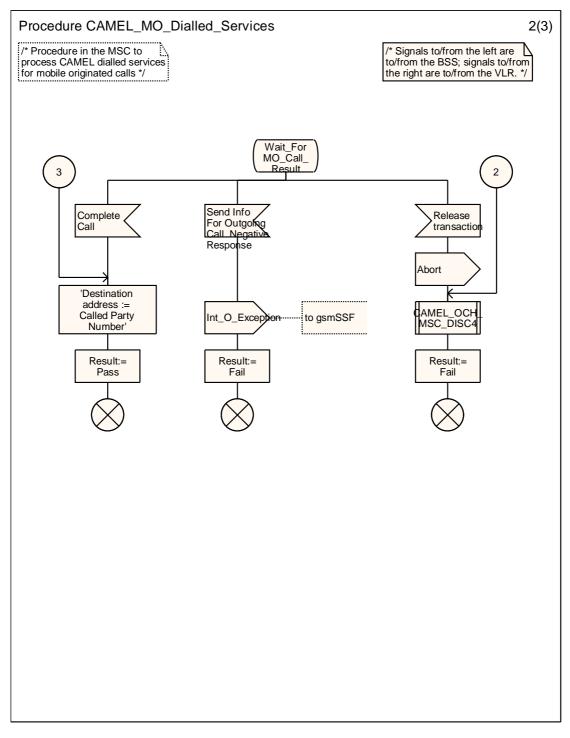


Figure 4.11-2: Procedure CAMEL_MO_Dialled_Services (sheet 2)

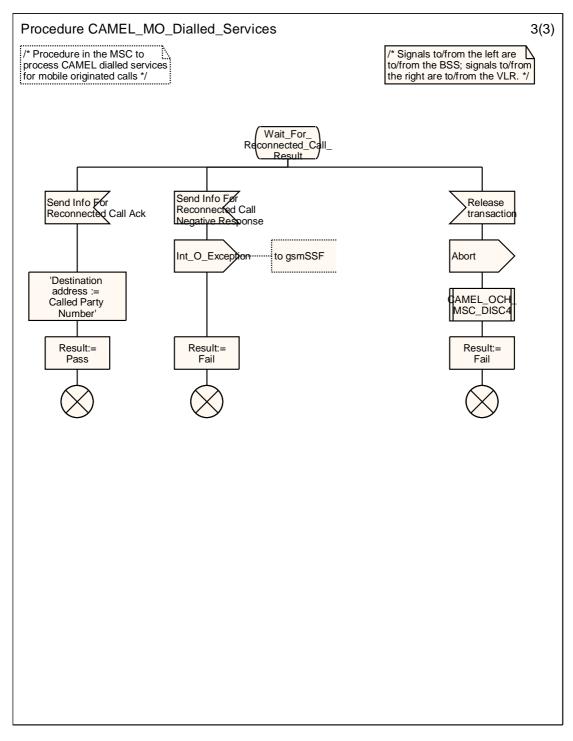


Figure 4.11-3: Procedure CAMEL_MO_Dialled_Services (sheet 3)

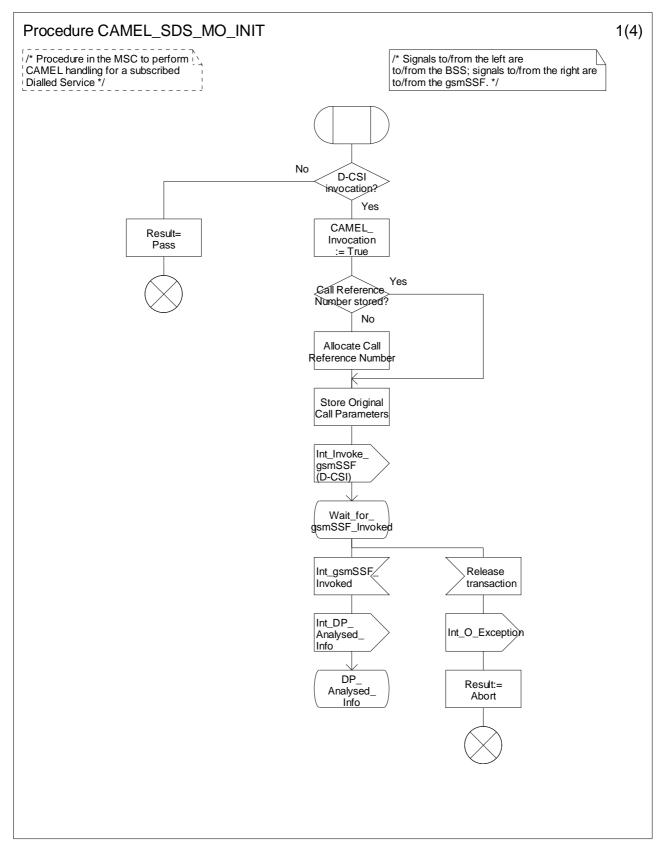


Figure 4.12-1: Procedure CAMEL_SDS_MO_Init (sheet 1)

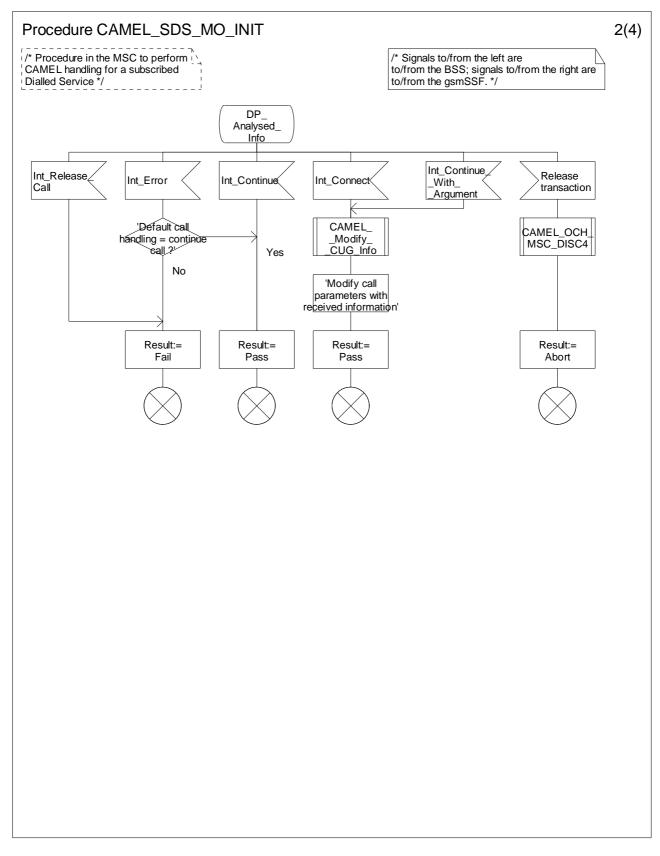


Figure 4.12-2: Procedure CAMEL_SDS_MO_INIT (sheet 2)

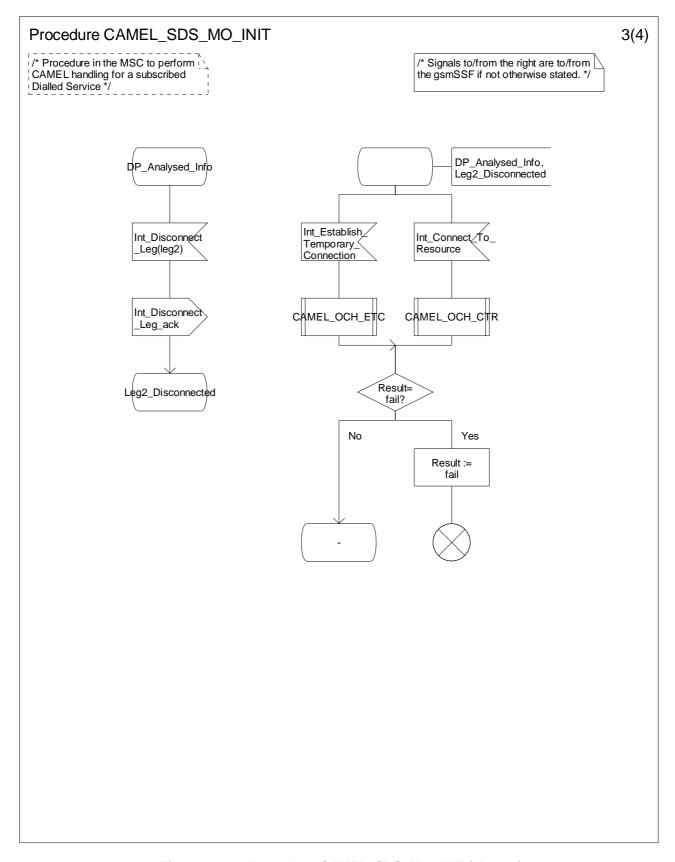


Figure 4.12-3: Procedure CAMEL_SDS_MO_INIT (sheet 3)

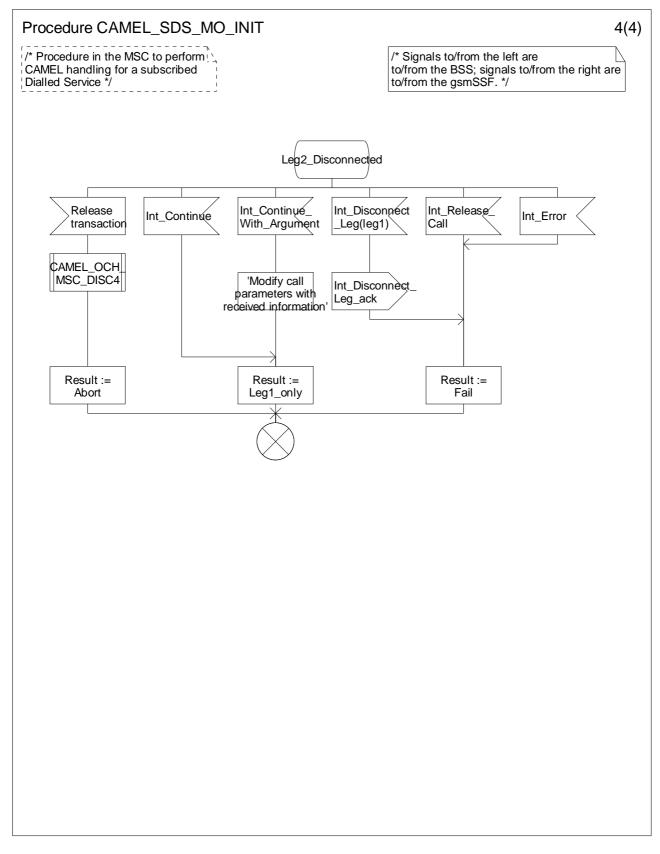


Figure 4.12-4: Procedure CAMEL_SDS_MO_INIT (sheet 4)

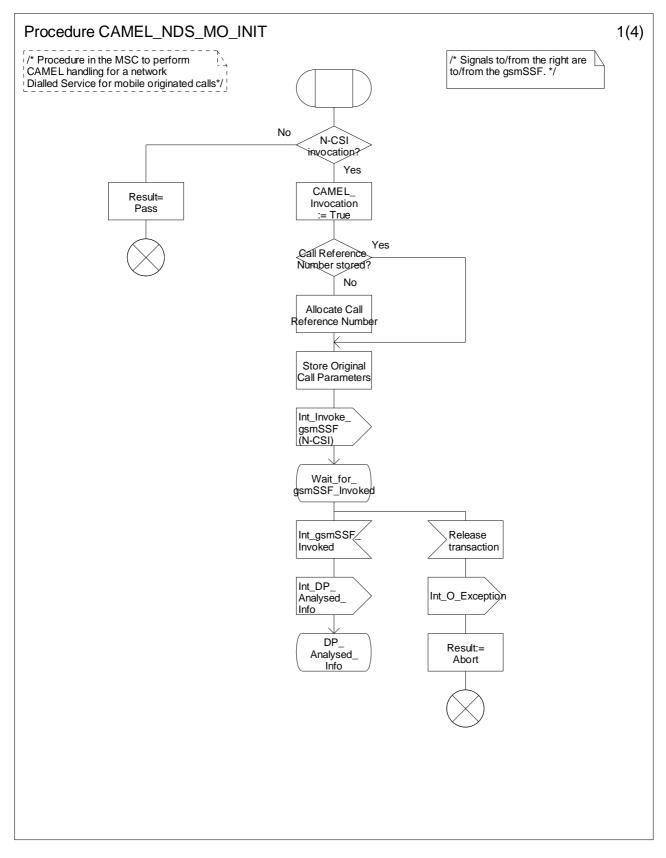


Figure 4.13-1: Procedure CAMEL_NDS_MO_INIT (sheet 1)

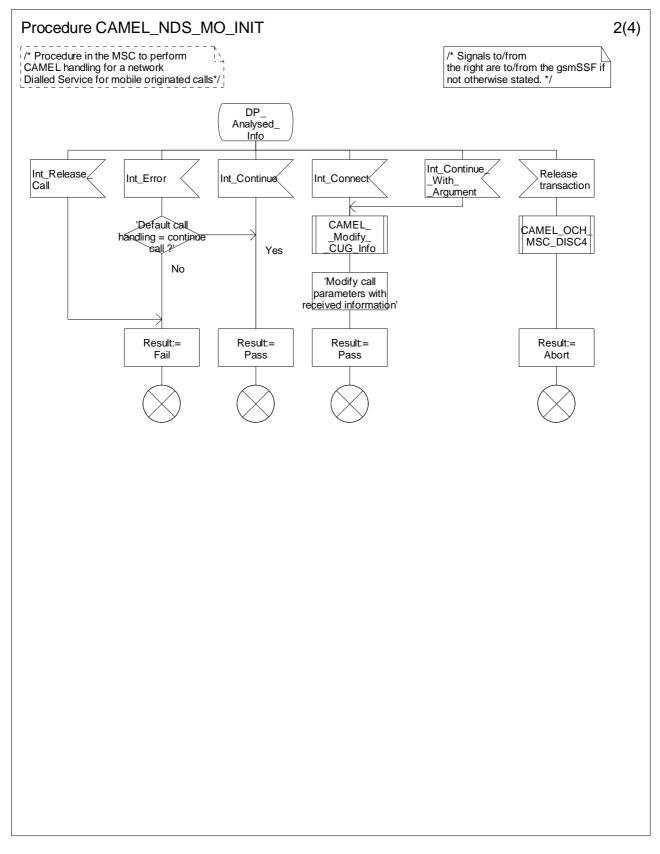


Figure 4.13-2: Procedure CAMEL_NDS_MO_INIT (sheet 2)

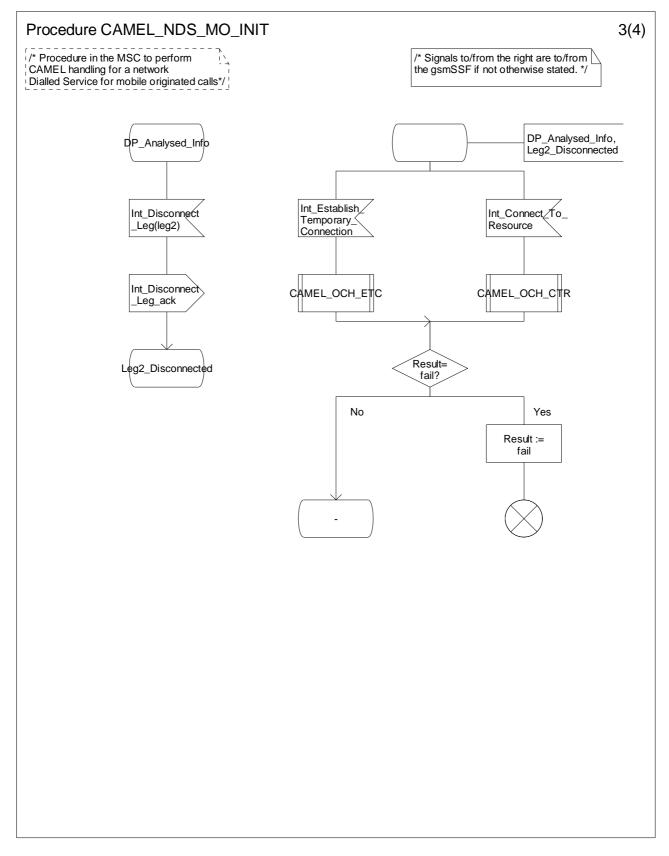


Figure 4.13-3: Procedure CAMEL_NDS_MO_INIT (sheet 3)

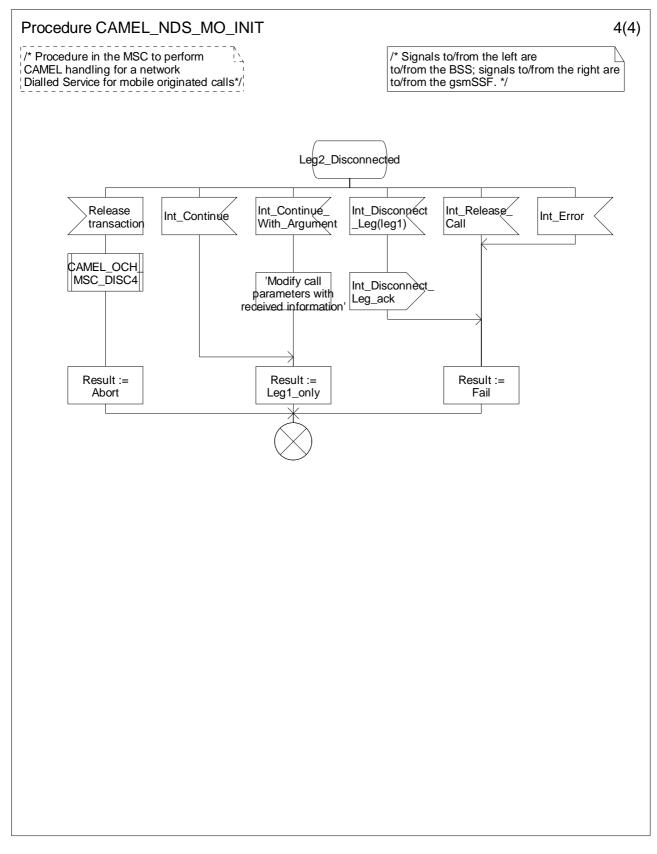


Figure 4.13-4: Procedure CAMEL_NDS_MO_INIT (sheet 4)

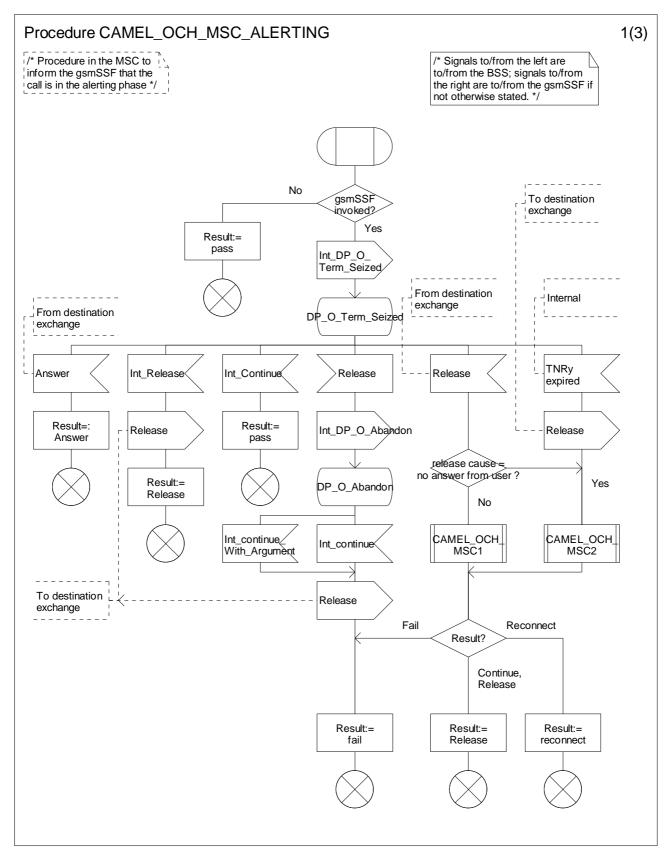


Figure 4.14-1: Procedure CAMEL_OCH_MSC_ALERTING (sheet 1)

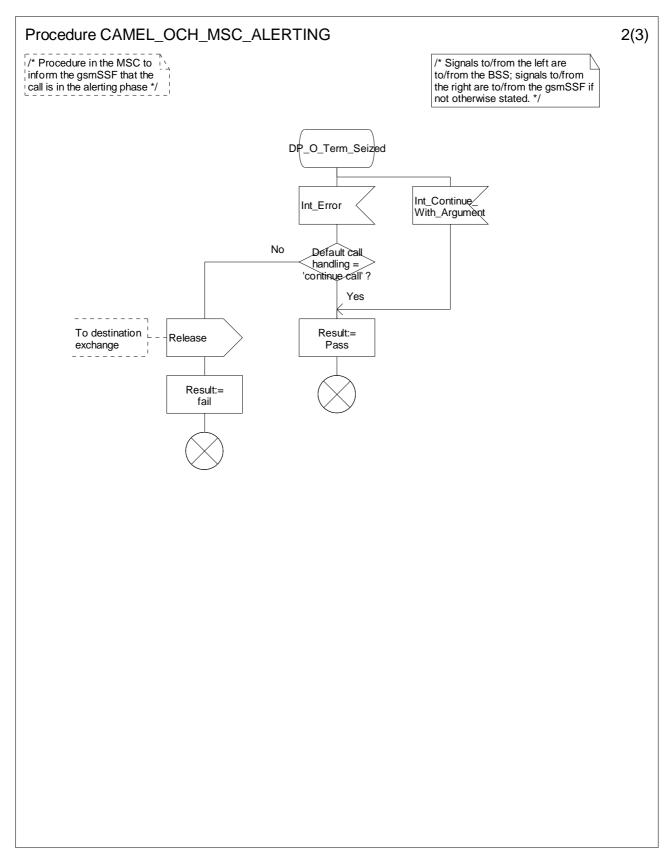


Figure 4.14-2: Procedure CAMEL_OCH_MSC_ALERTING (sheet 2)

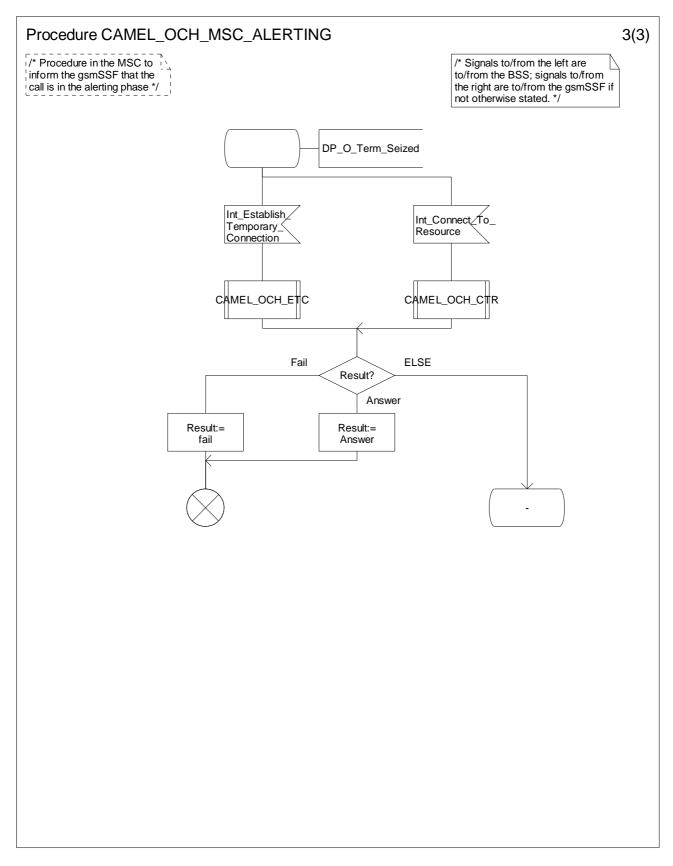


Figure 4.14-3: Procedure CAMEL_OCH_MSC_ALERTING (sheet 3)

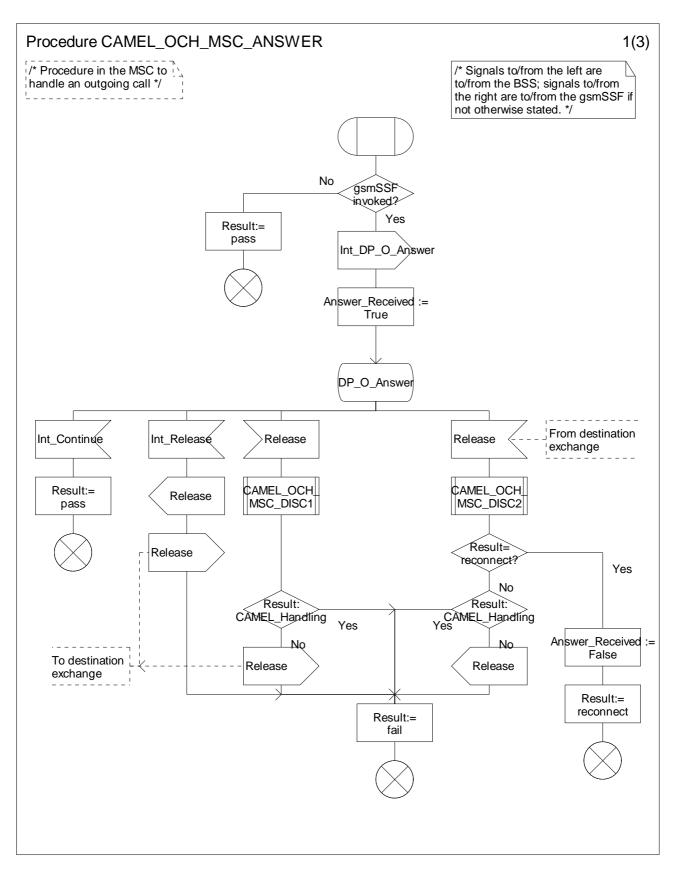


Figure 4.15-1: Procedure CAMEL_OCH_MSC_ANSWER (sheet 1)

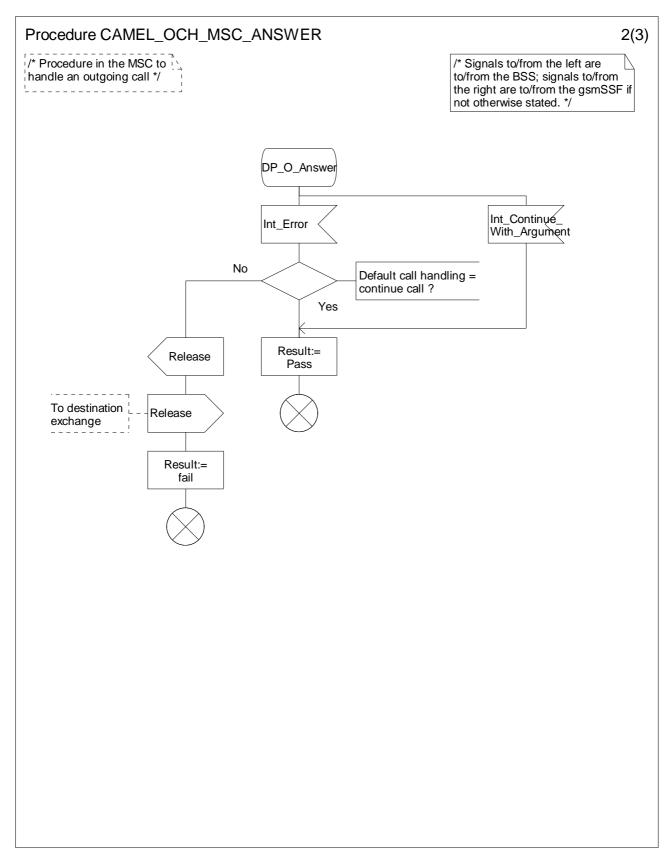


Figure 4.15-2: Procedure CAMEL_OCH_ANSWER (sheet 2)

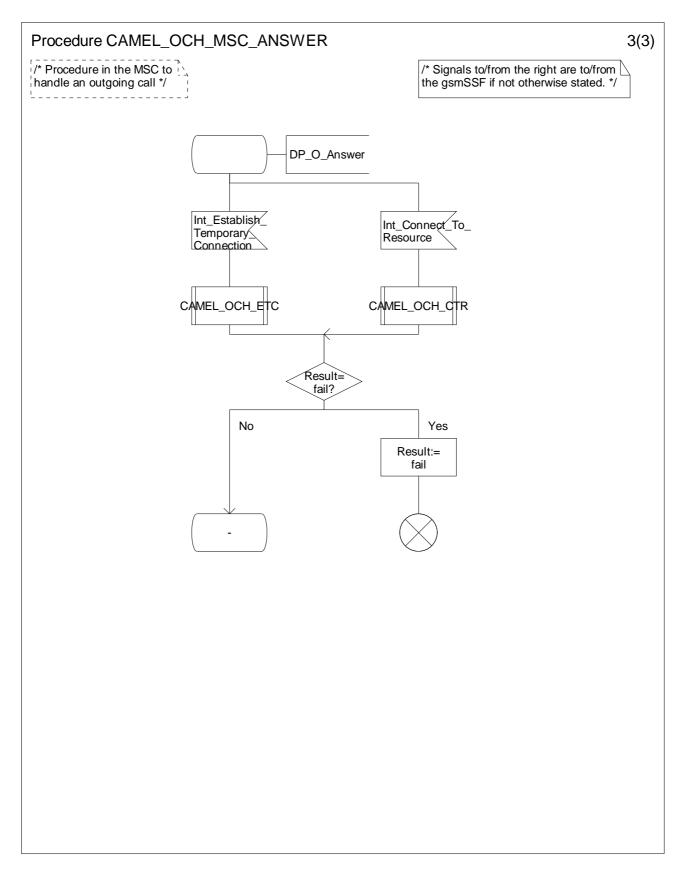


Figure 4.15-3: Procedure CAMEL_OCH_ANSWER (sheet 3)

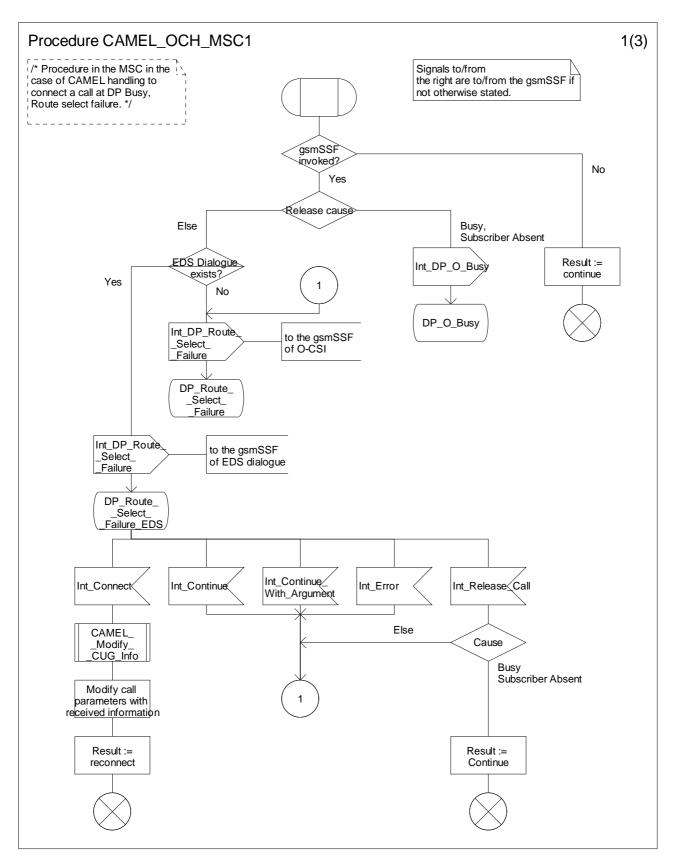


Figure 4.16-1: Procedure CAMEL_OCH_MSC1 (sheet 1)

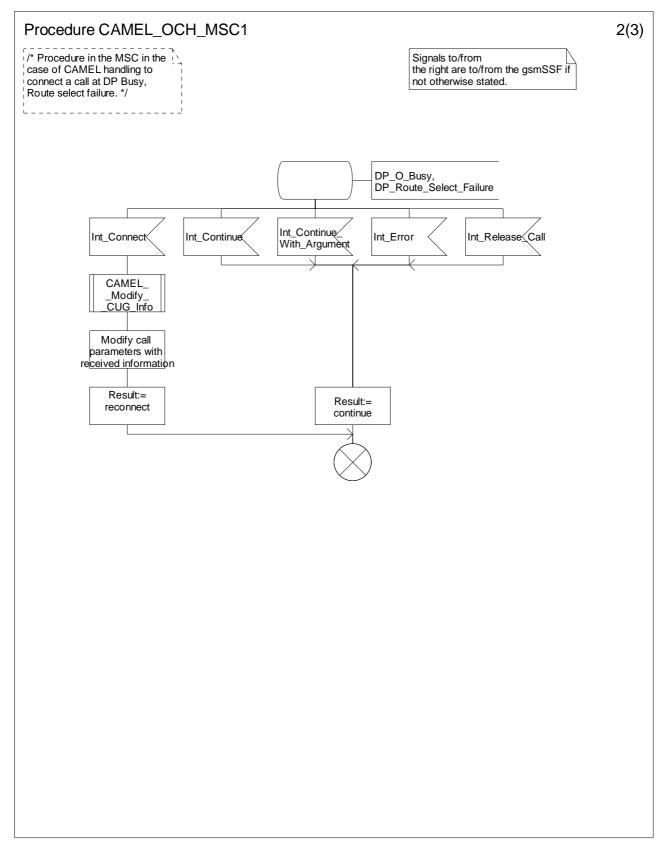


Figure 4.16-2: Procedure CAMEL_OCH_MSC1 (sheet 2)

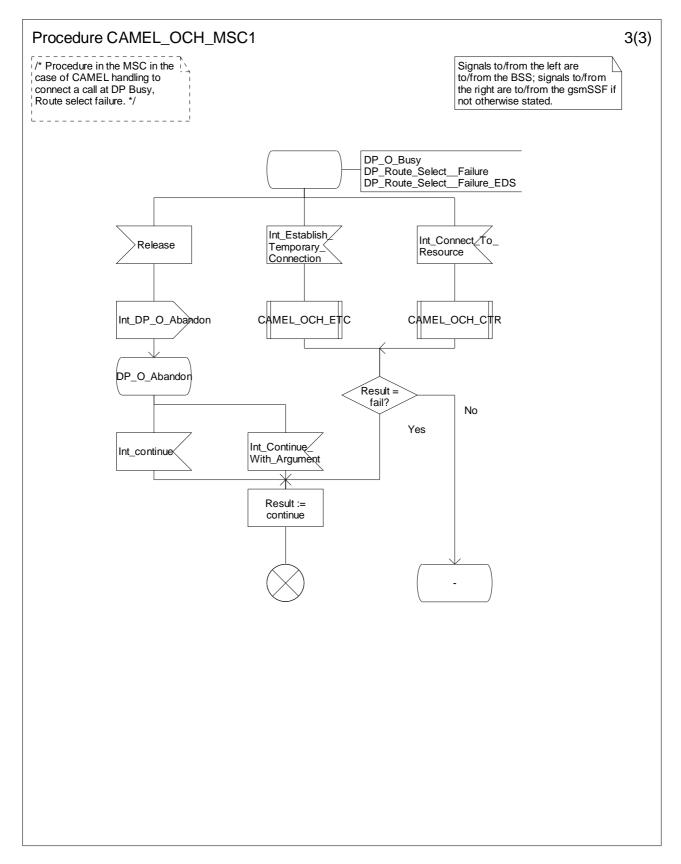


Figure 4.16-3: Procedure CAMEL_OCH_MSC1 (sheet 3)

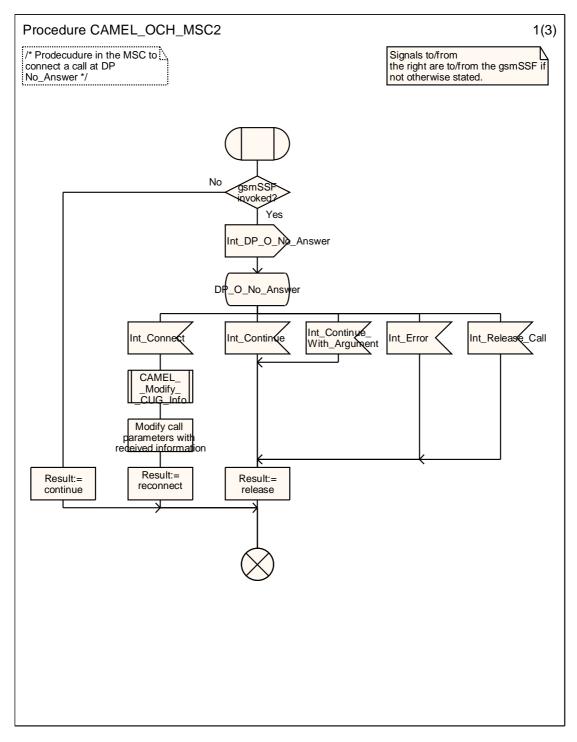


Figure 4.17-1: Procedure CAMEL_OCH_MSC2 (sheet 1)

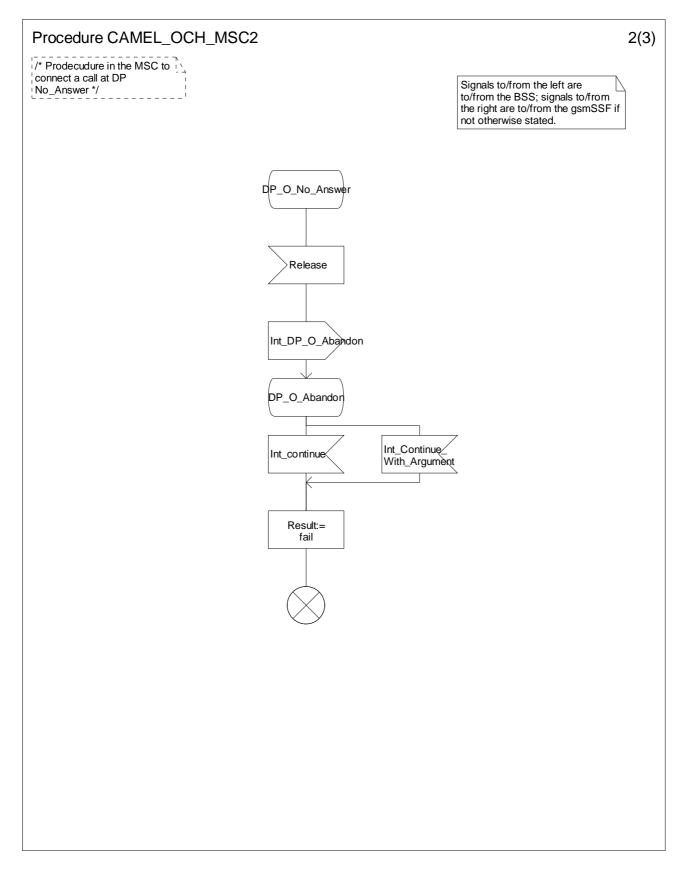


Figure 4.17-2: Procedure CAMEL_OCH_MSC2 (sheet 2)

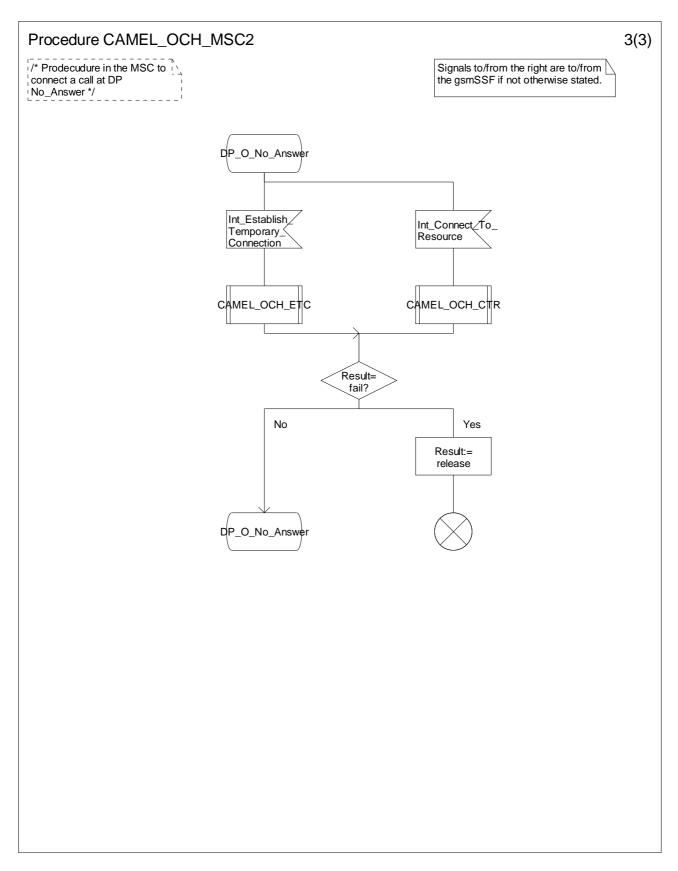


Figure 4.17-3: Procedure CAMEL_OCH_MSC2 (sheet 3)

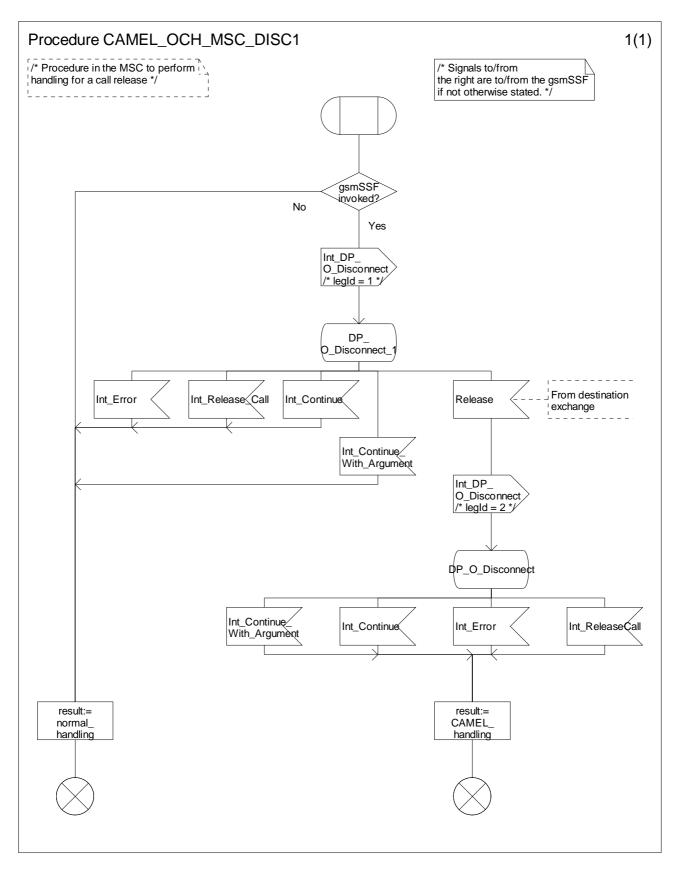


Figure 4.18-1: Procedure CAMEL_OCH_MSC_DISC1 (sheet 1)

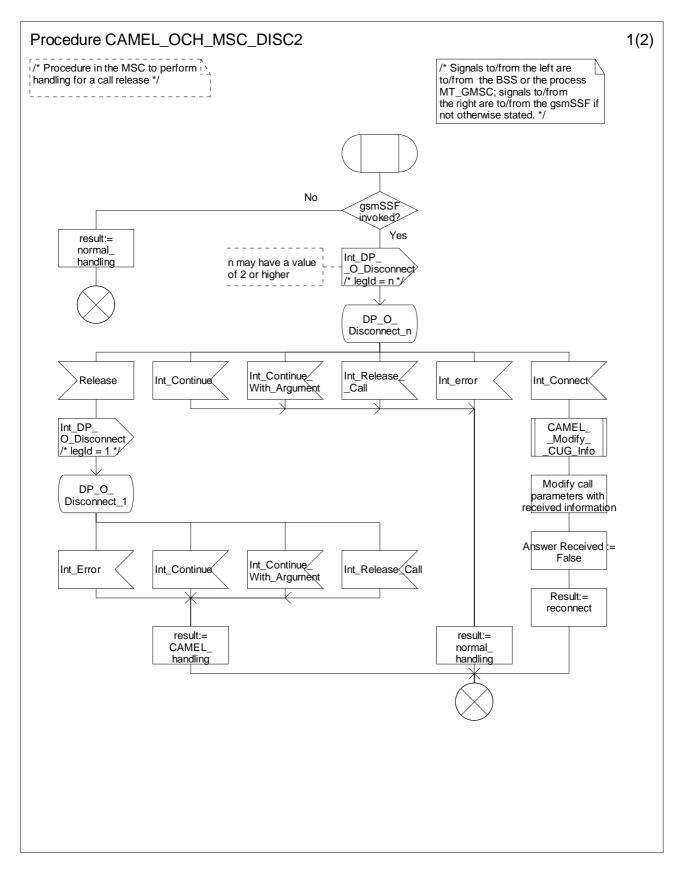


Figure 4.19-1: Procedure CAMEL_OCH_MSC_DISC2 (sheet 1)

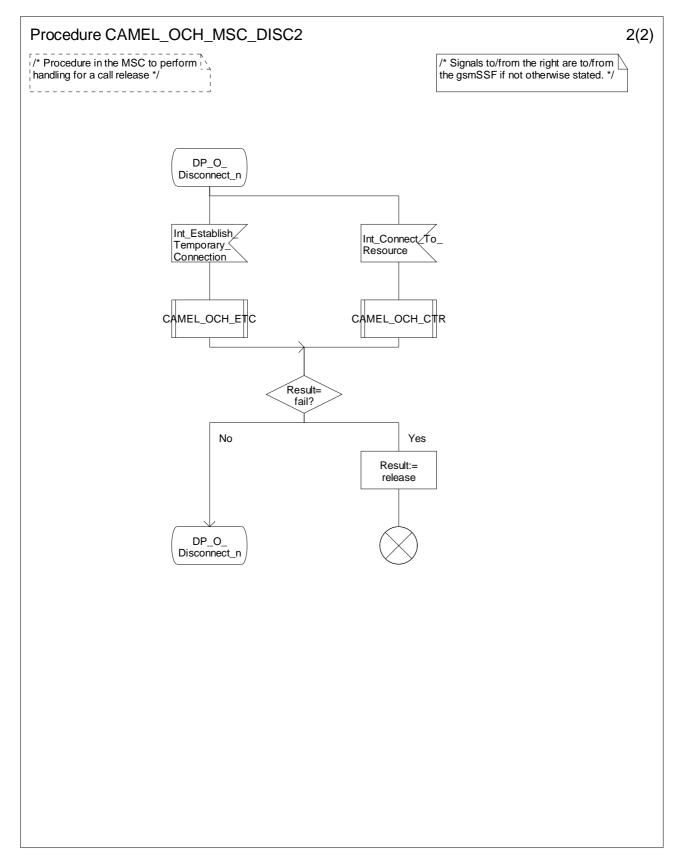


Figure 4.19-2: Procedure CAMEL_OCH_MSC_DISC2 (sheet 2)

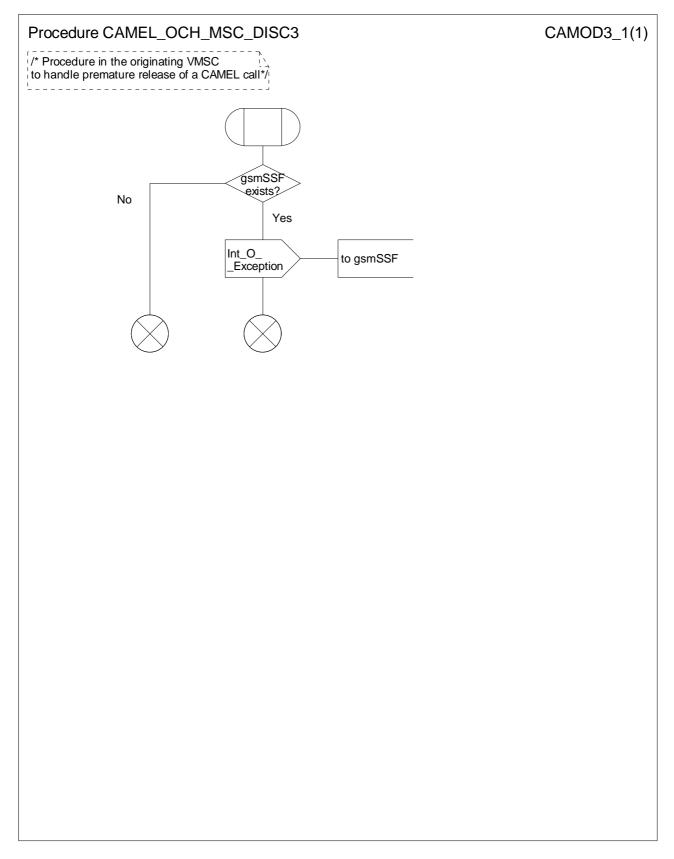


Figure 4.20-1: Procedure CAMEL_OCH_MSC_DISC3 (sheet 1)

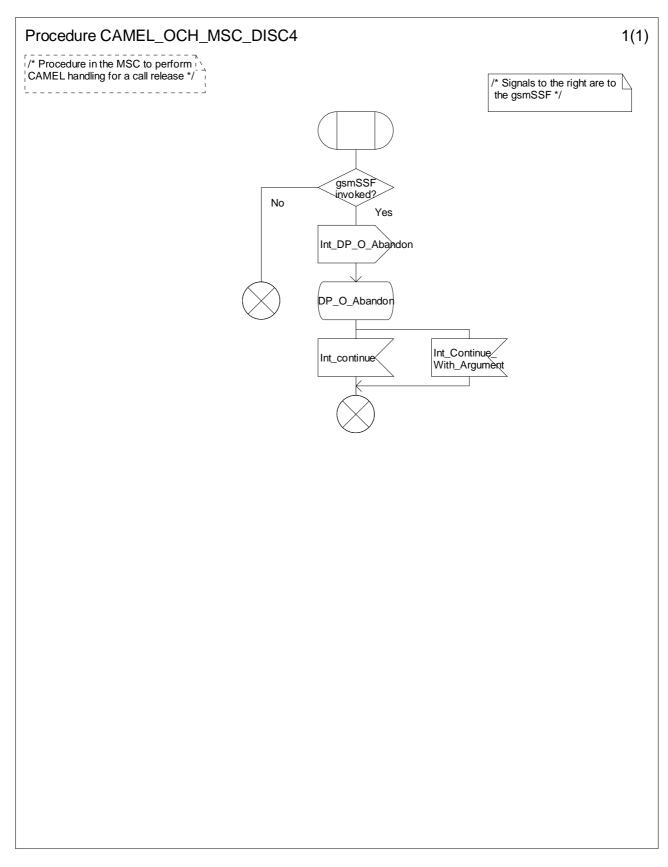


Figure 4.21-1: Procedure CAMEL_OCH_MSC_DISC4 (sheet 1)

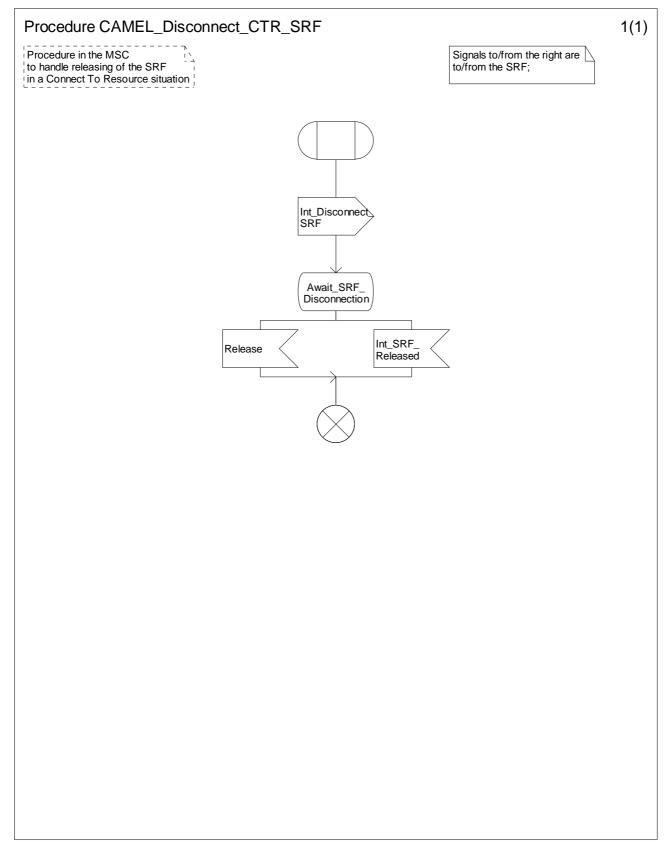


Figure 4.22-1: Procedure CAMEL_Disconnect_CTR_SRF (sheet 1)

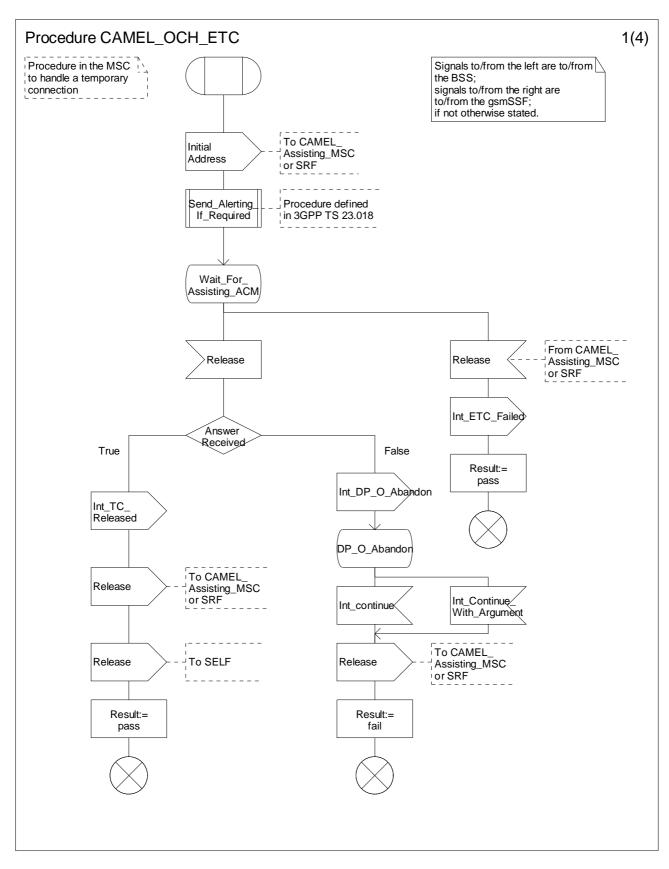


Figure 4.23-1: Procedure CAMEL_OCH_ETC (sheet 1)

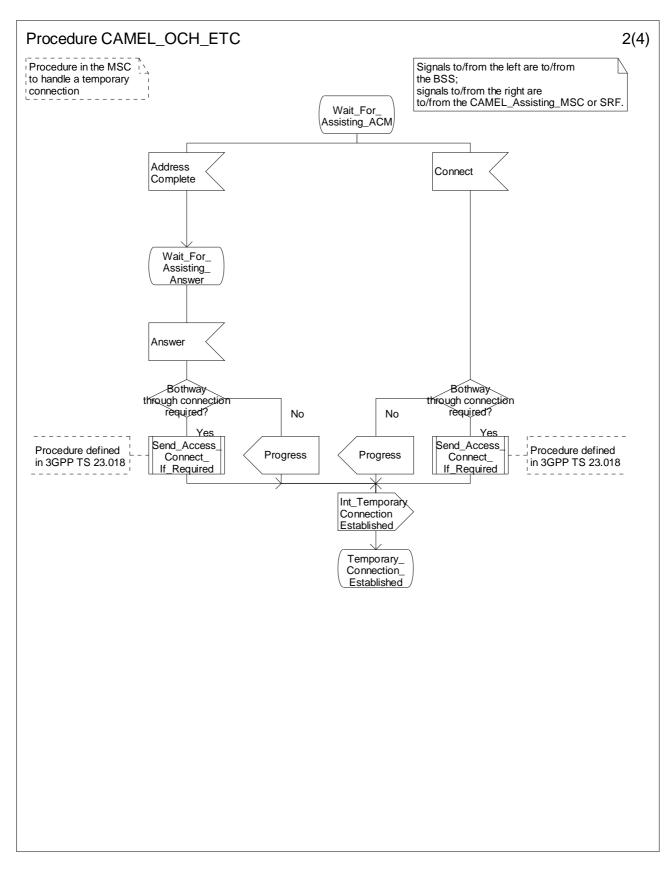


Figure 4.23-2: Procedure CAMEL_OCH_ETC (sheet 2)

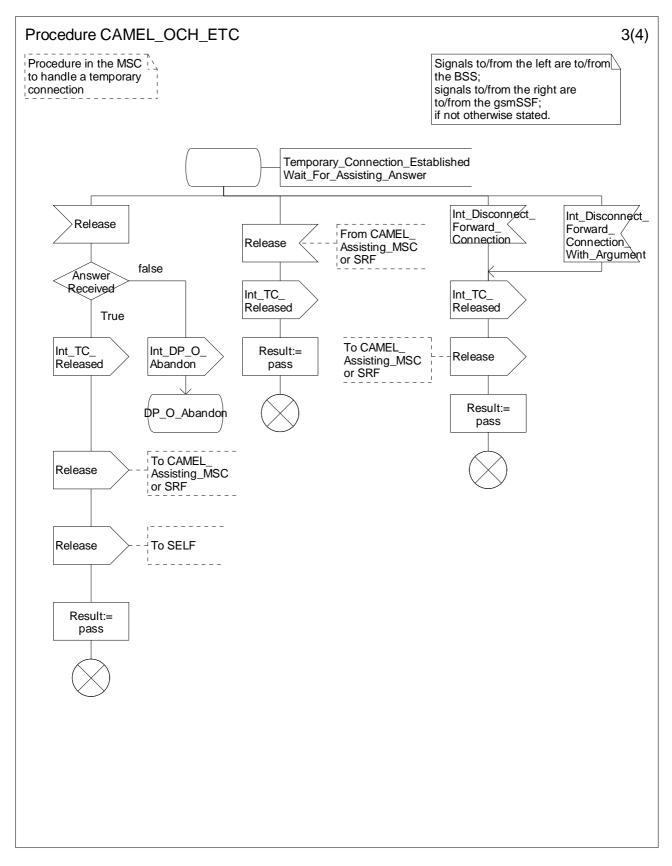


Figure 4.23-3: Procedure CAMEL_OCH_ETC (sheet 3)

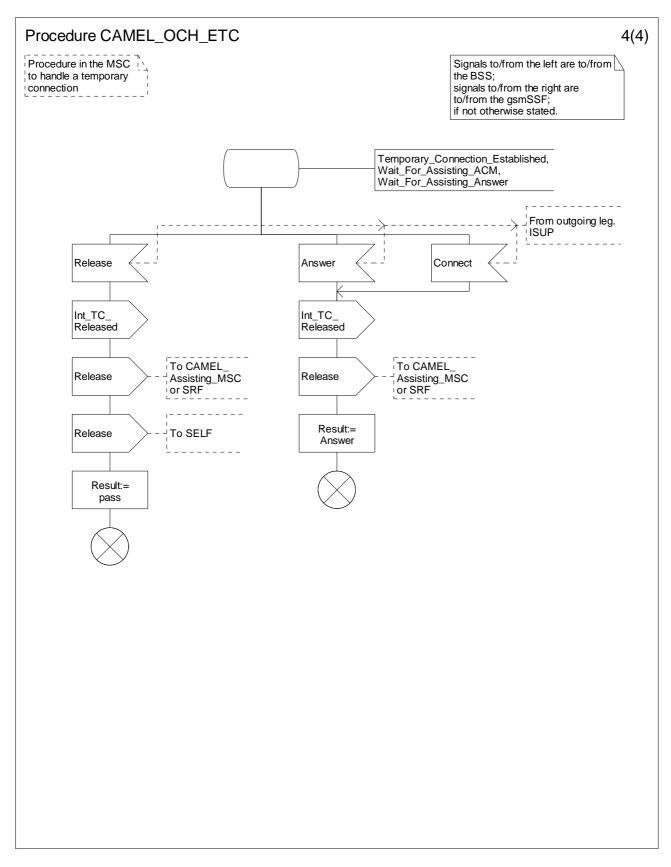


Figure 4.23-4: Procedure CAMEL_OCH_ETC (sheet 4)

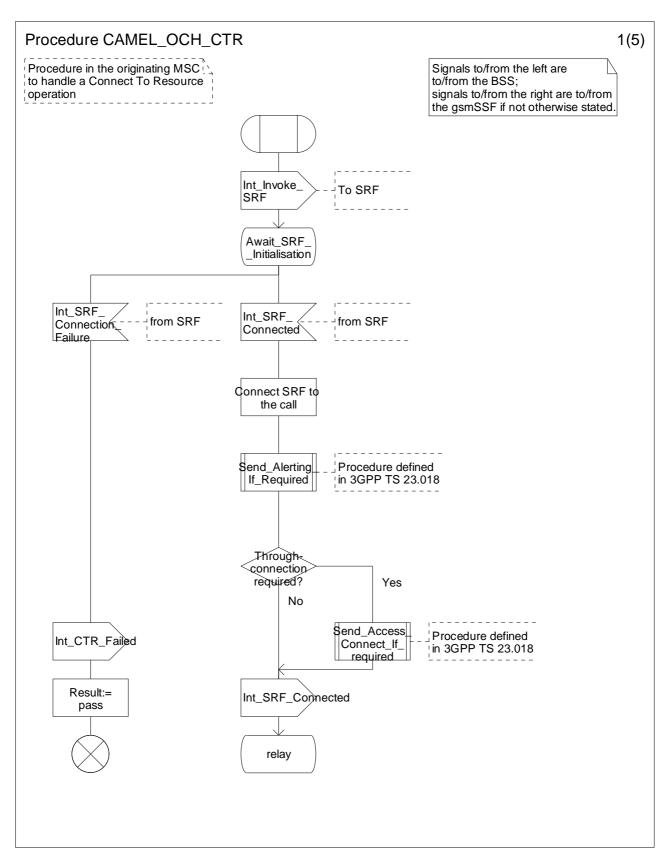


Figure 4.24-1: Procedure CAMEL_OCH_CTR (sheet 1)

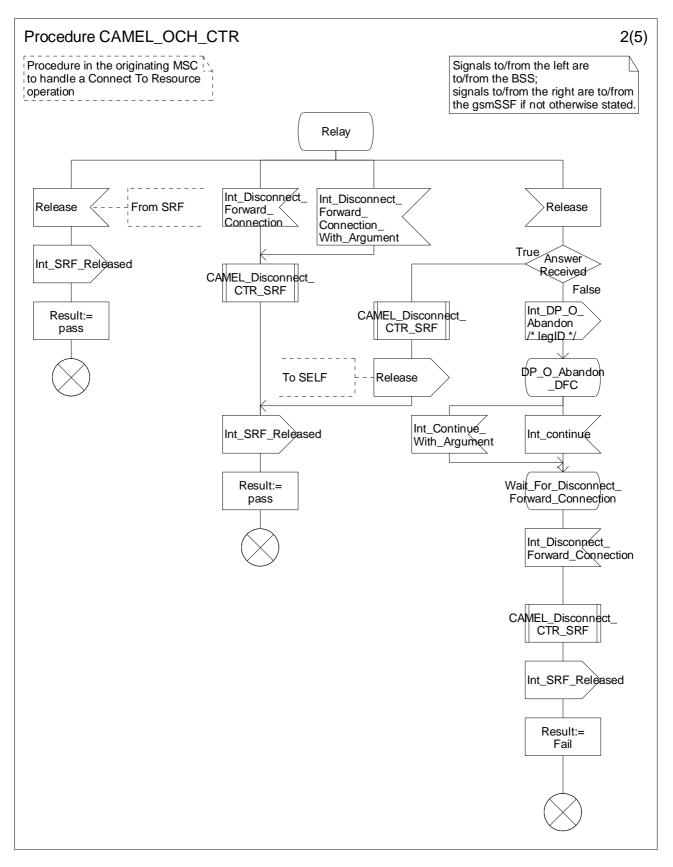


Figure 4.24-2: Procedure CAMEL_OCH_CTR (sheet 2)

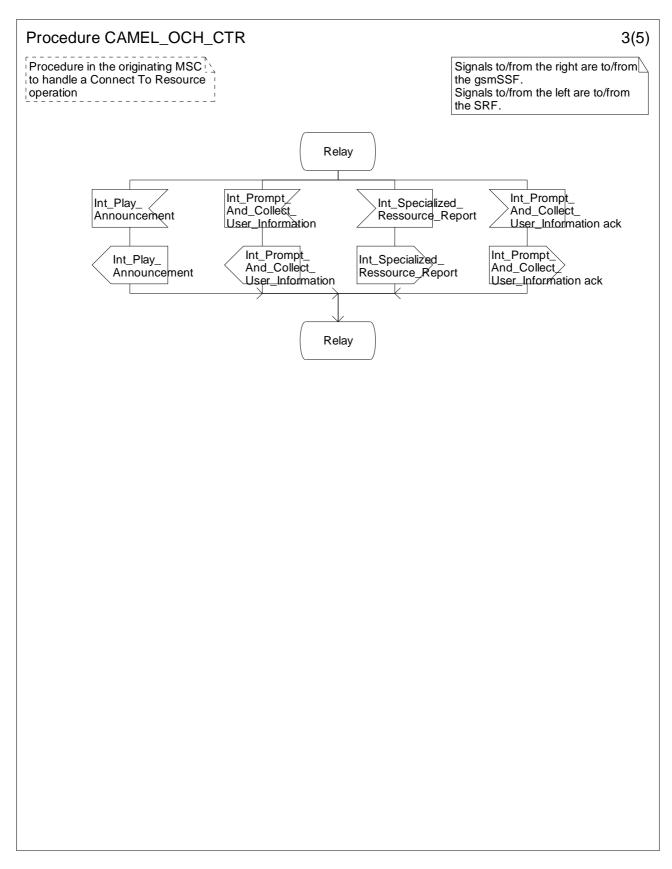


Figure 4.24-3: Procedure CAMEL_OCH_CTR (sheet 3)

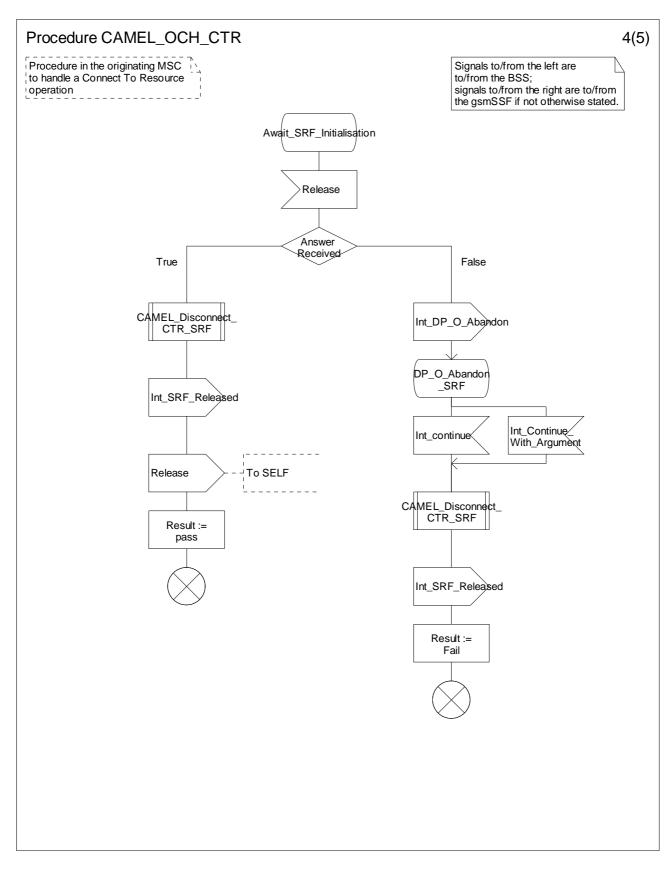


Figure 4.24-4: Procedure CAMEL_OCH_CTR (sheet 4)

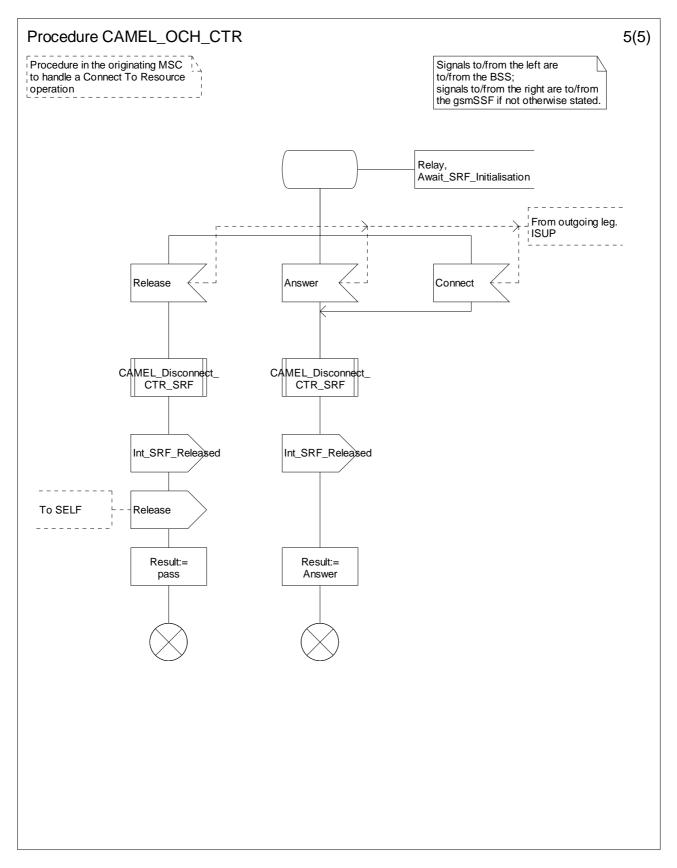


Figure 4.24-5: Procedure CAMEL_OCH_CTR (sheet 5)

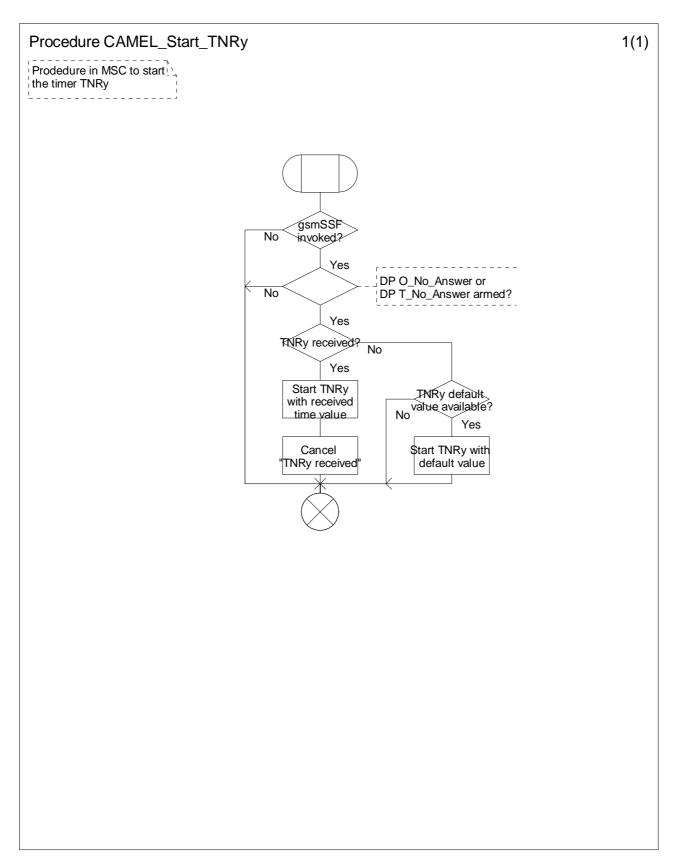


Figure 4.25-1: Procedure CAMEL_Start_TNRy (sheet 1)

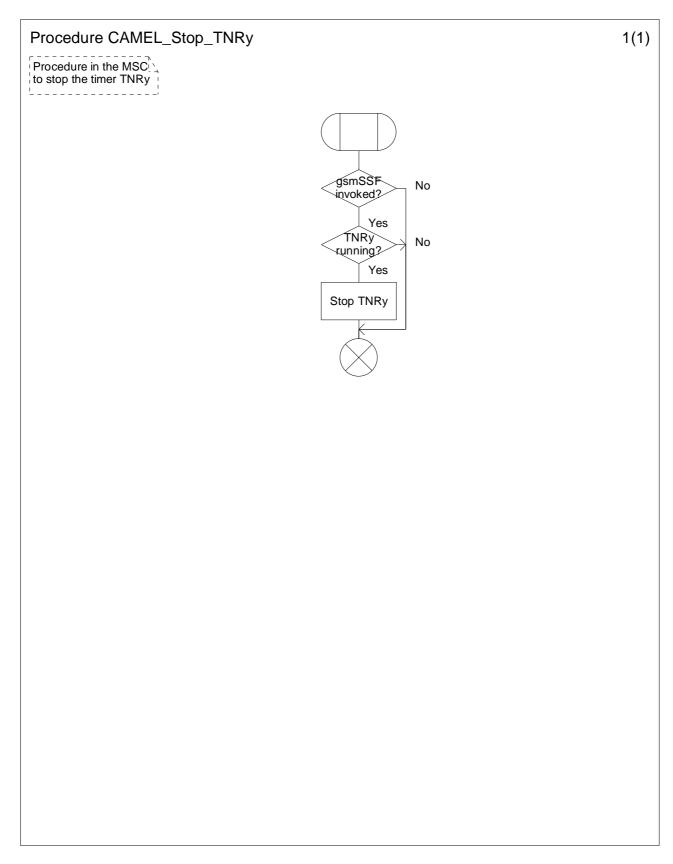


Figure 4.26-1: Procedure CAMEL_Stop_TNRy (sheet 1)

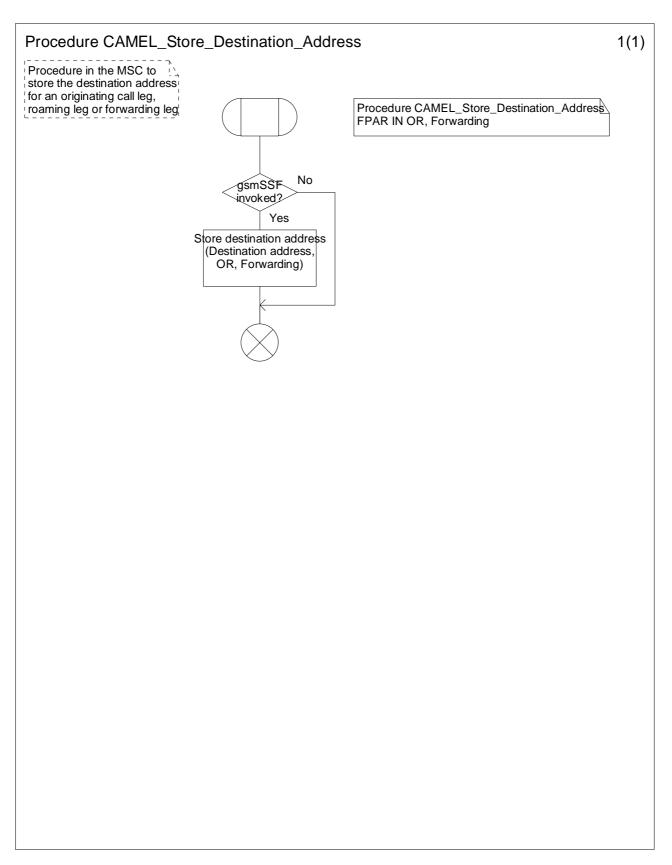


Figure 4.27-1: Procedure CAMEL_Store_Destination_Address (sheet 1)

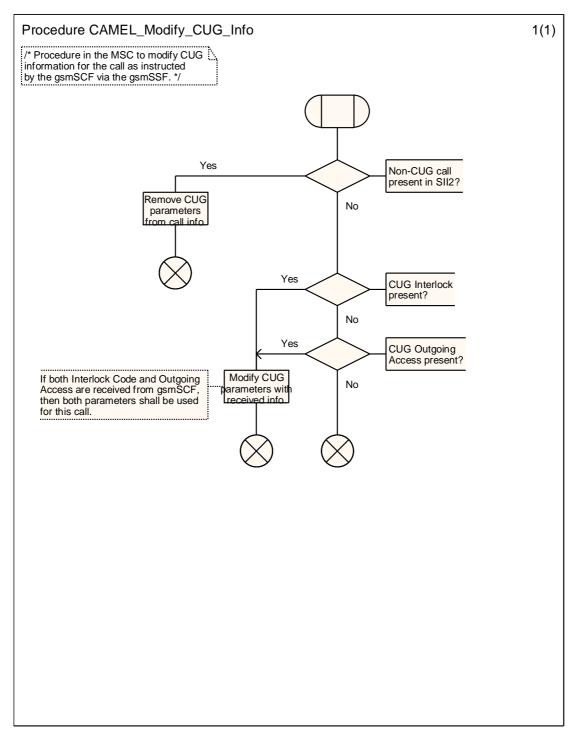


Figure 4.28-1: Procedure CAMEL_Modify_CUG_Info (sheet 1)

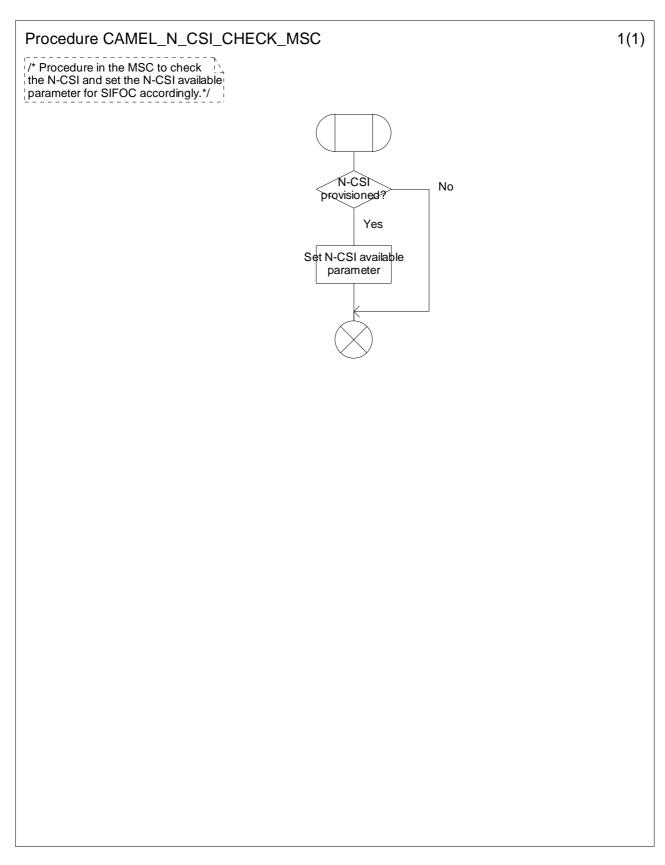


Figure 4.29-1: Procedure CAMEL_N_CSI_CHECK_MSC (sheet 1)

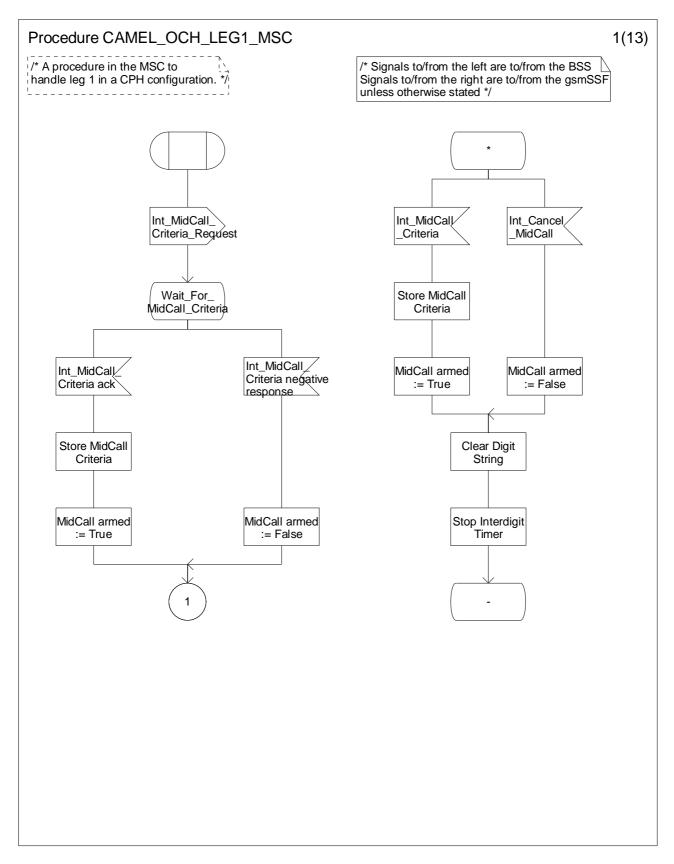


Figure 4.30-1: Procedure CAMEL_OCH_LEG1_MSC (sheet 1)

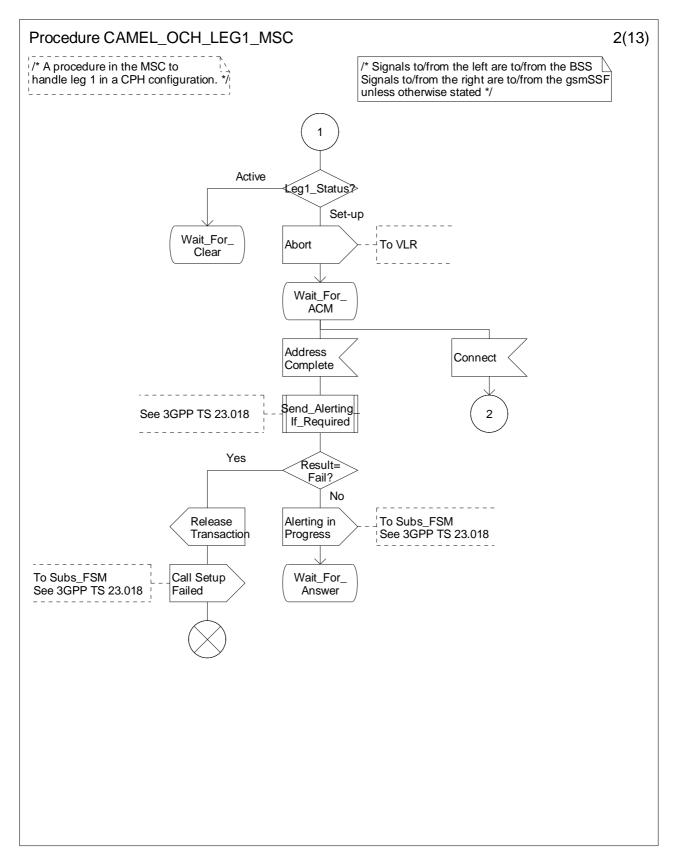


Figure 4.30-2: Procedure CAMEL_OCH_LEG1_MSC (sheet 2)

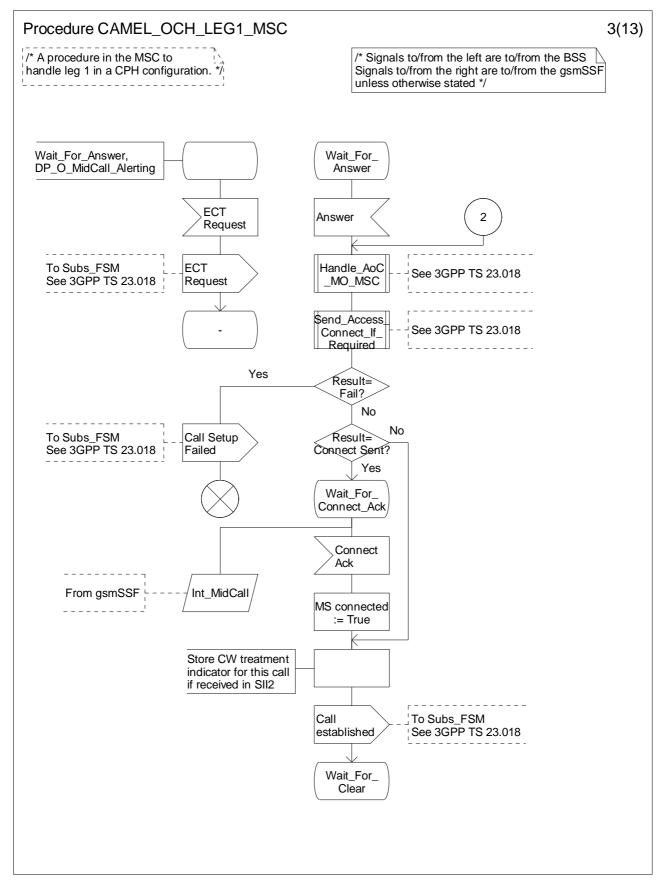


Figure 4.30-3: Procedure CAMEL_OCH_LEG1_MSC (sheet 3)

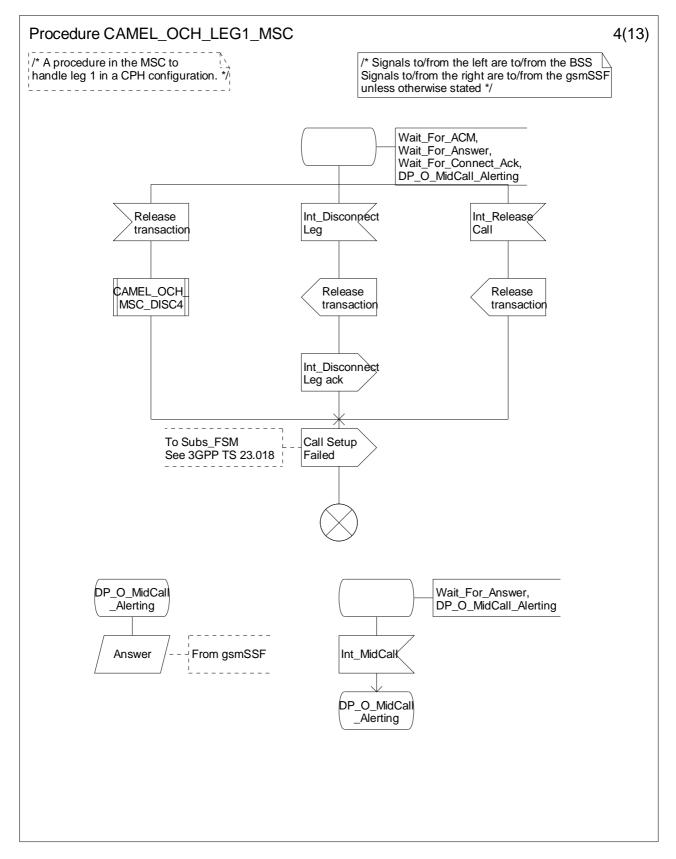


Figure 4.30-4: Procedure CAMEL_OCH_LEG1_MSC (sheet 4)

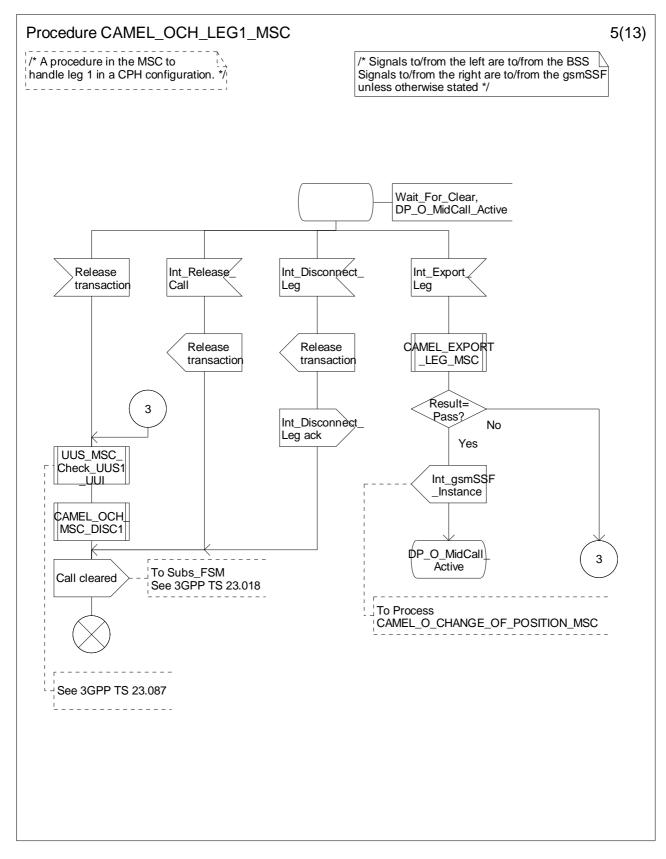


Figure 4.30-5: Procedure CAMEL_OCH_LEG1_MSC (sheet 5)

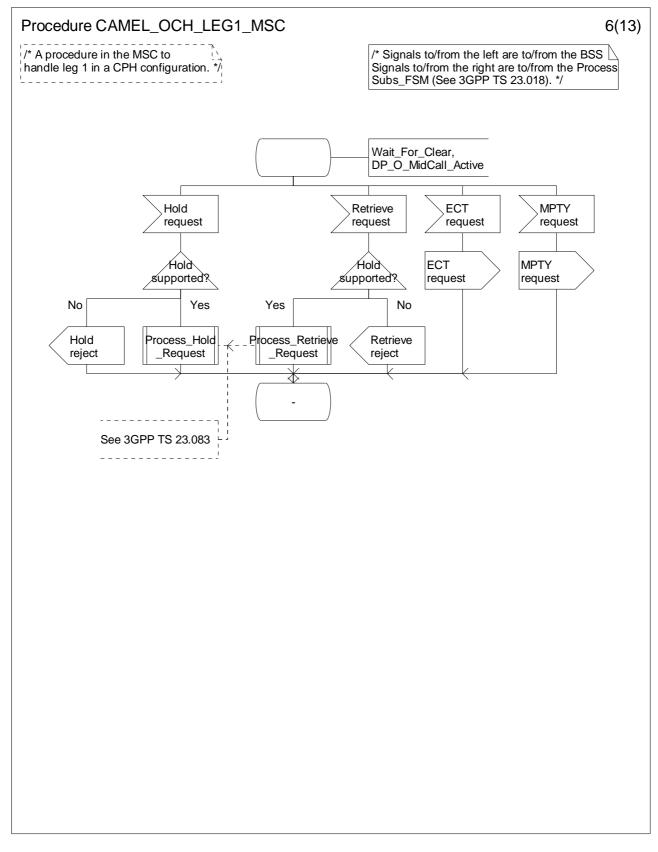


Figure 4.30-6: Procedure CAMEL_OCH_LEG1_MSC (sheet 6)

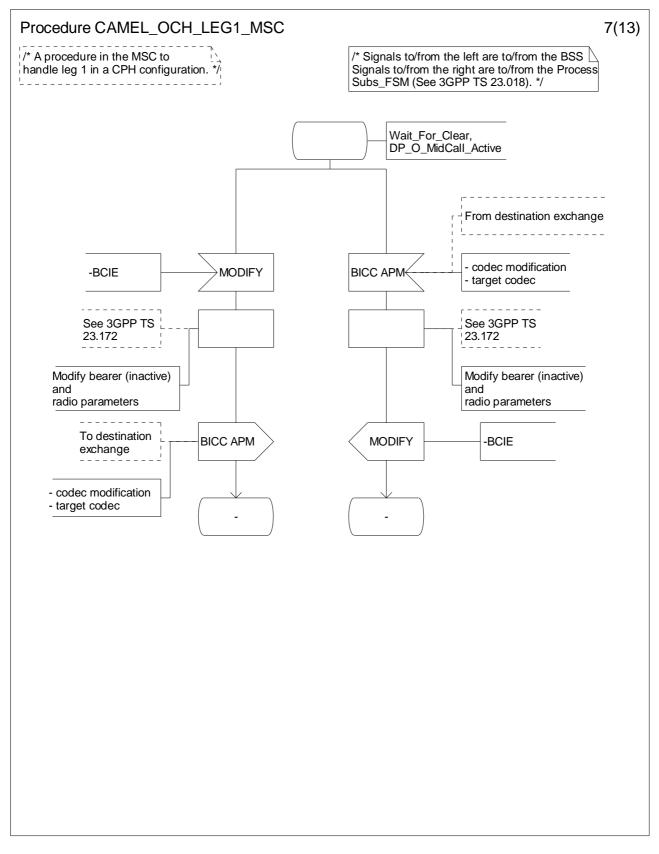


Figure 4.30-7: Procedure CAMEL_OCH_LEG1_MSC (sheet 7)

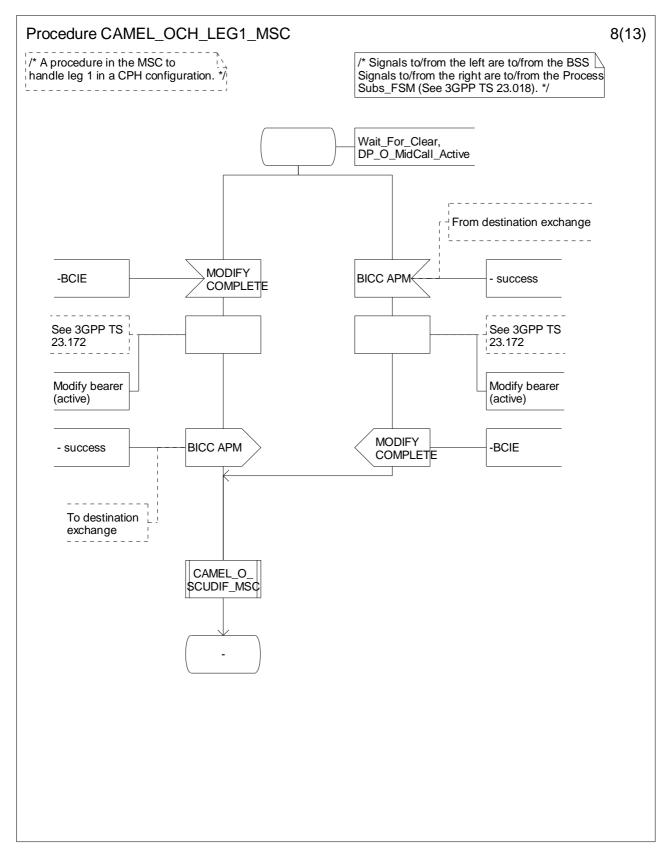


Figure 4.30-8: Procedure CAMEL_OCH_LEG1_MSC (sheet 8)

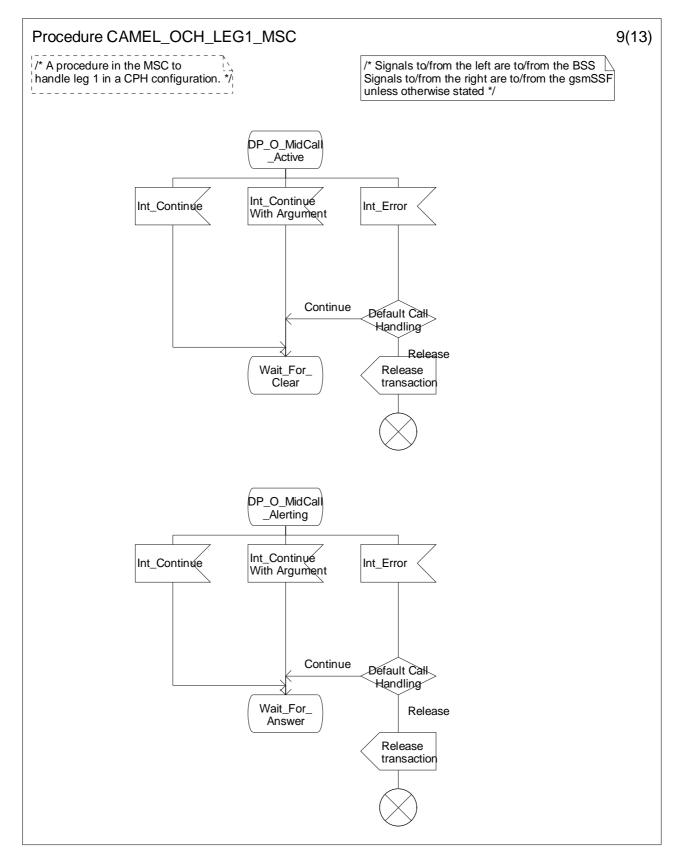


Figure 4.30-9: Procedure CAMEL_OCH_LEG1_MSC (sheet 9)

3GPP TS 23.078 version 8.0.0 Release 8

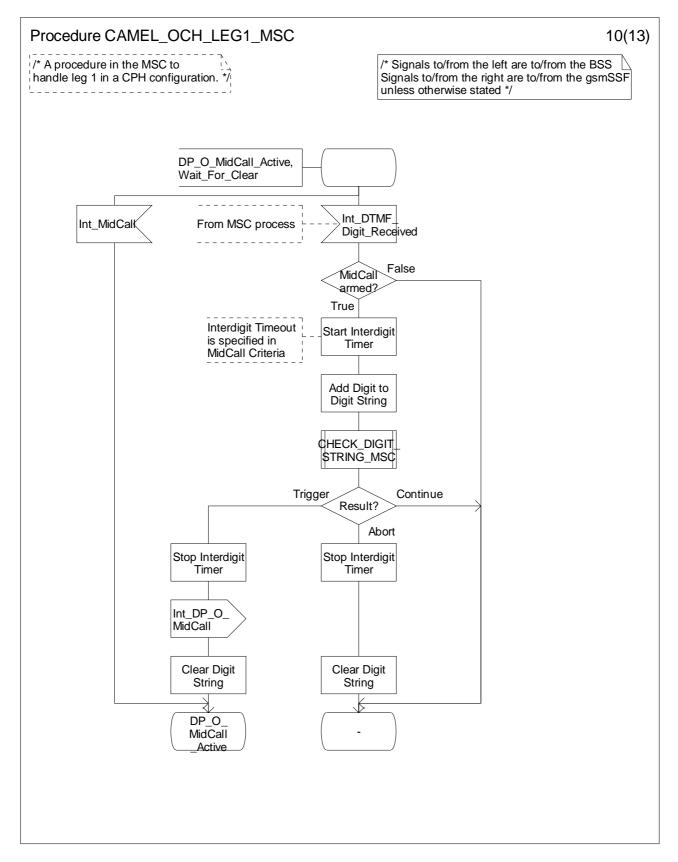


Figure 4.30-10: Procedure CAMEL_OCH_LEG1_MSC (sheet 10)

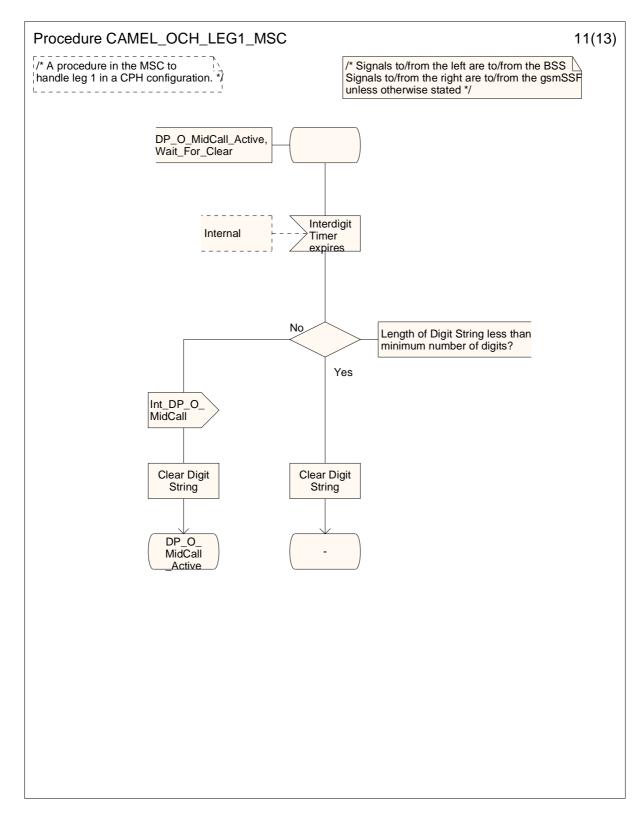


Figure 4.30-11: Procedure CAMEL_OCH_LEG1_MSC (sheet 11)

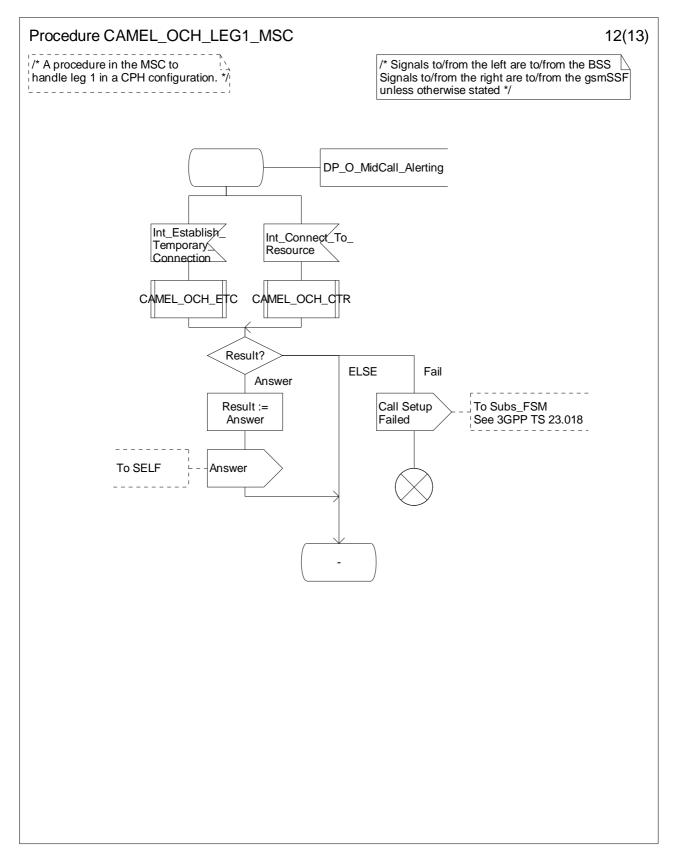


Figure 4.30-12: Procedure CAMEL_OCH_LEG1_MSC (sheet 12)

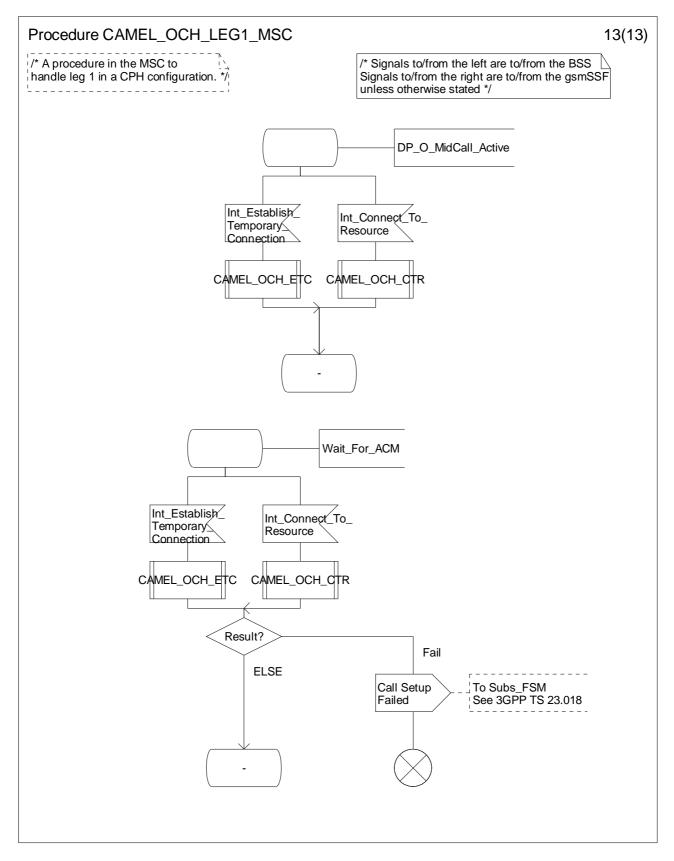


Figure 4.30-13: Procedure CAMEL_OCH_LEG1_MSC (sheet 13)

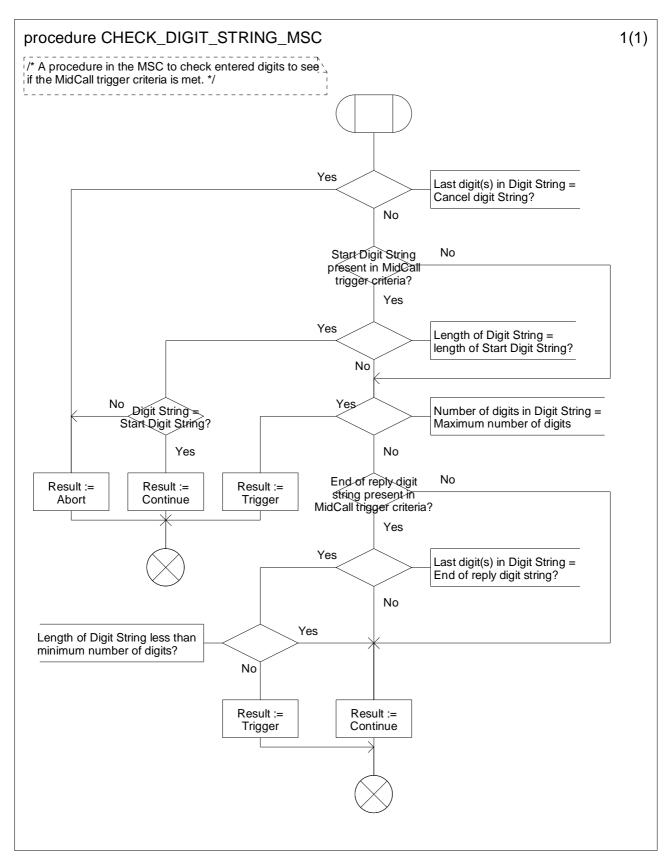


Figure 4.31-1: Procedure CHECK_DIGIT_STRING_MSC (sheet 1)

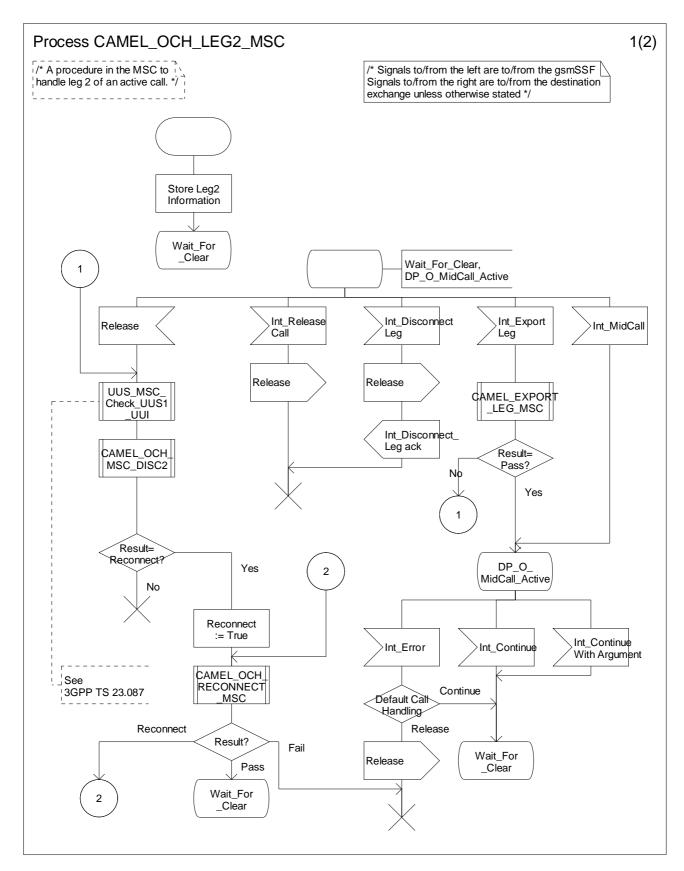


Figure 4.32-1: Process CAMEL_OCH_LEG2_MSC (sheet 1)

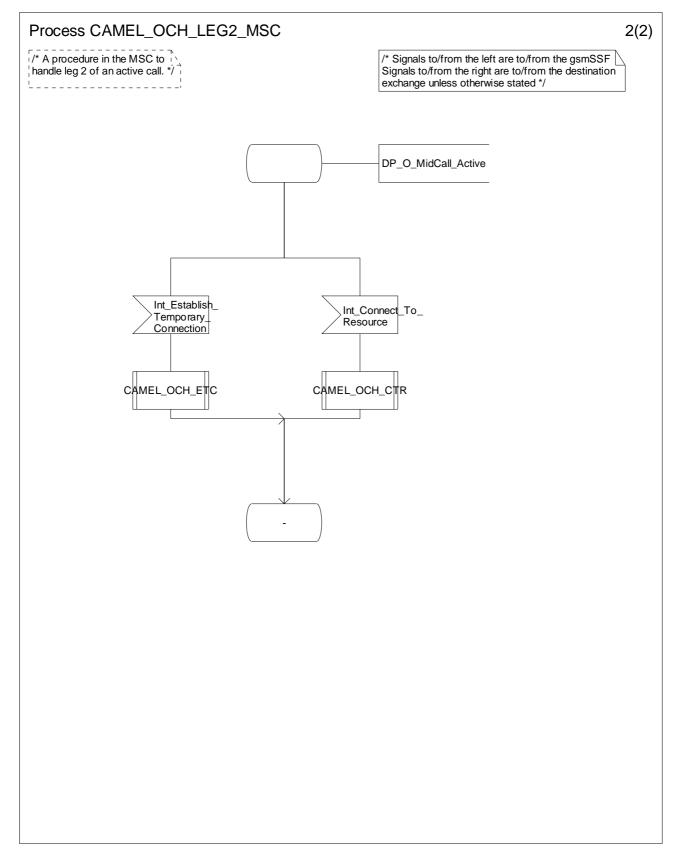


Figure 4.32-2: Process CAMEL_OCH_LEG2_MSC (sheet 2)

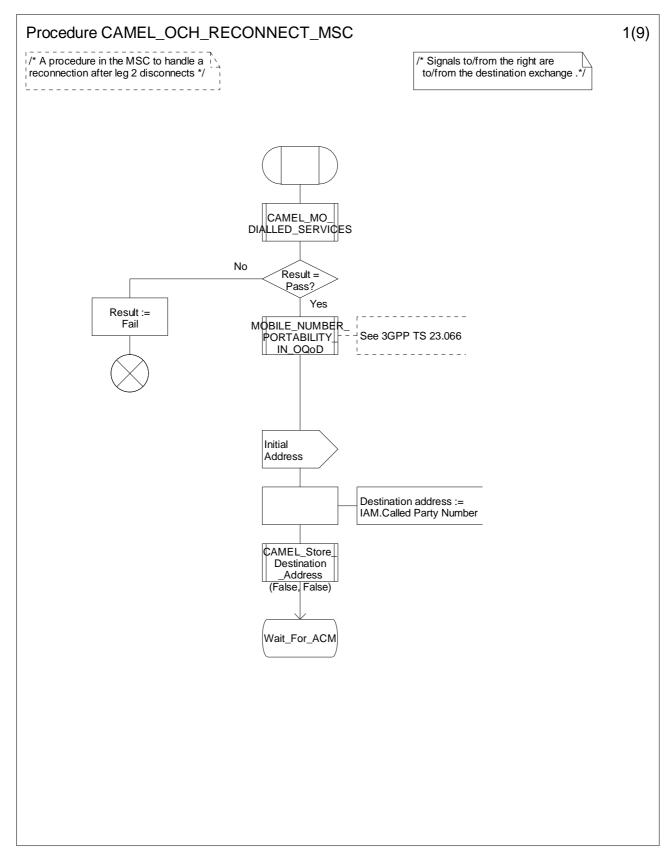


Figure 4.33-1: Procedure CAMEL_OCH_RECONNECT_MSC (sheet 1)

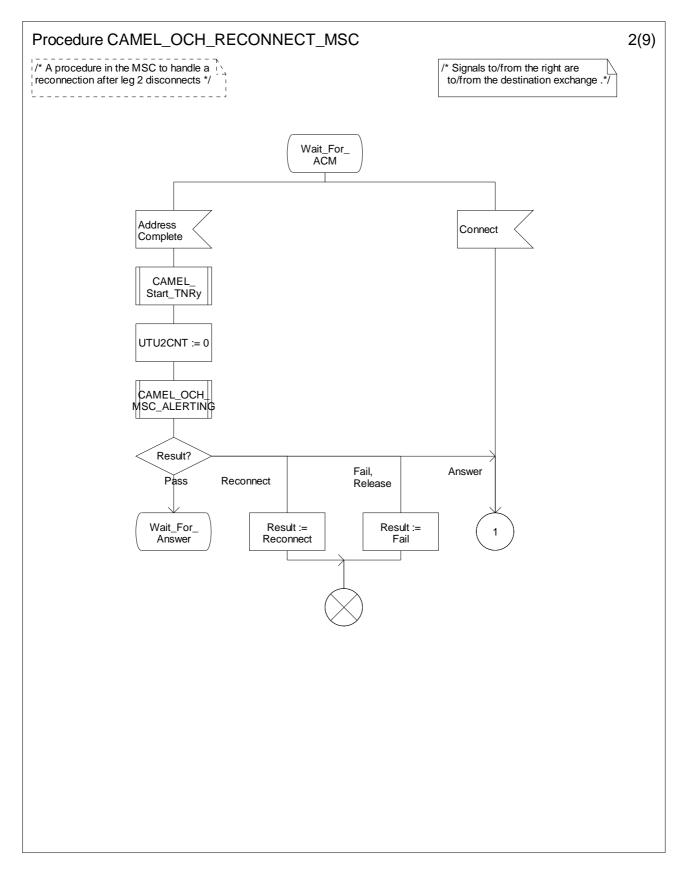


Figure 4.33-2: Procedure CAMEL_OCH_RECONNECT_MSC (sheet 2)

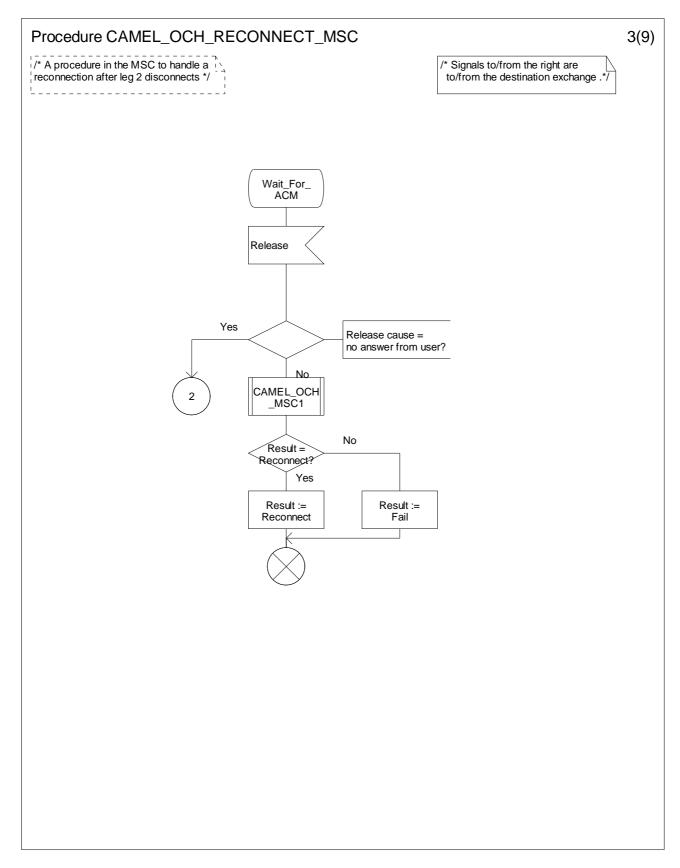


Figure 4.33-3: Procedure CAMEL_OCH_RECONNECT_MSC (sheet 3)

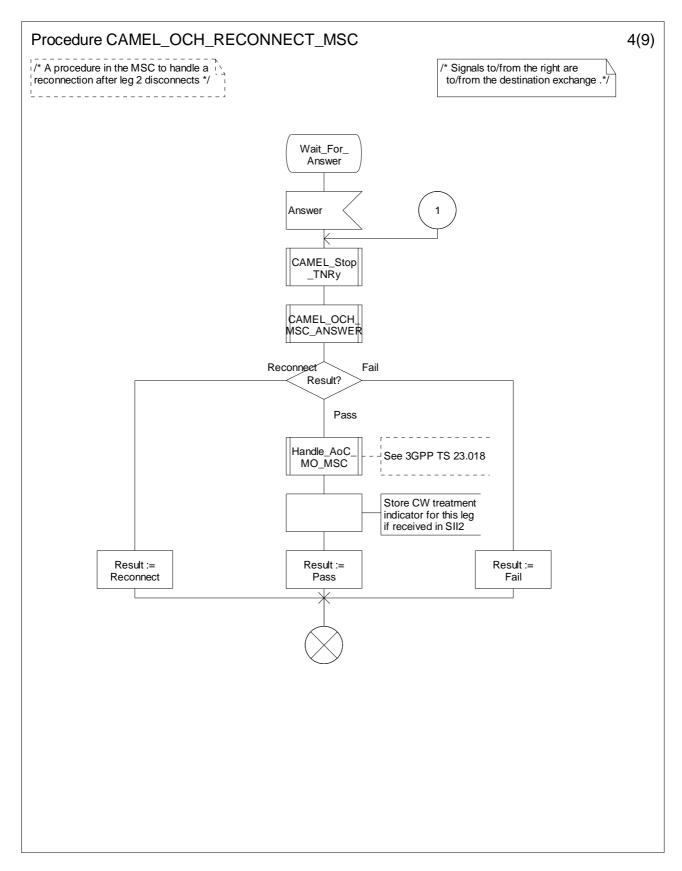


Figure 4.33-4: Procedure CAMEL_OCH_RECONNECT_MSC (sheet 4)

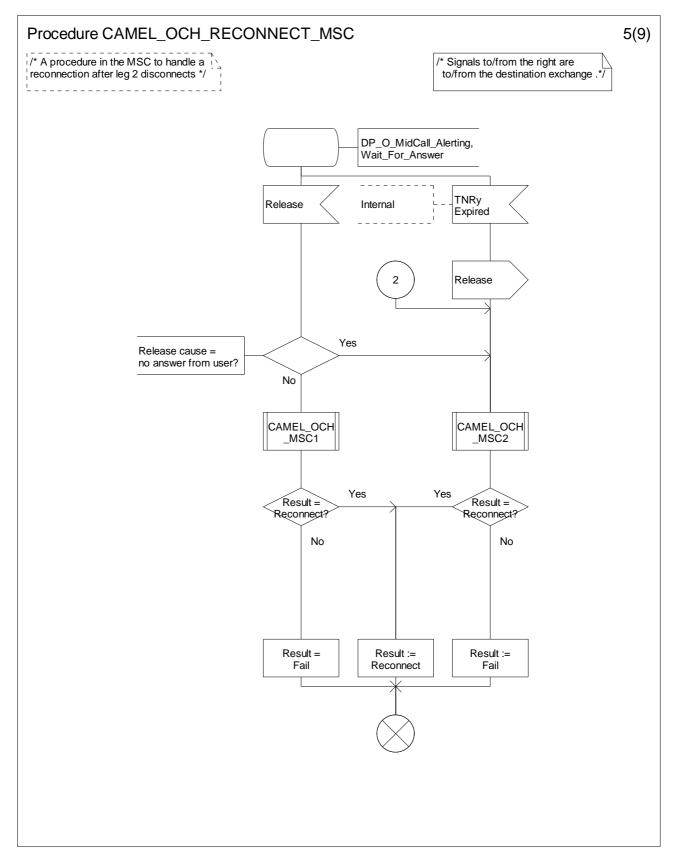


Figure 4.33-5: Procedure CAMEL_OCH_RECONNECT_MSC (sheet 5)

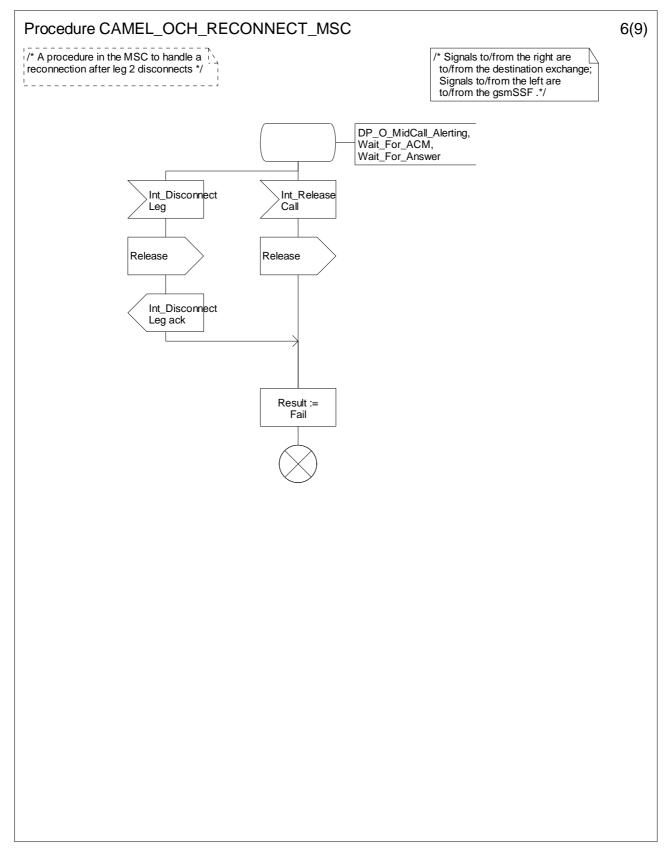


Figure 4.33-6: Procedure CAMEL_OCH_RECONNECT_MSC (sheet 6)

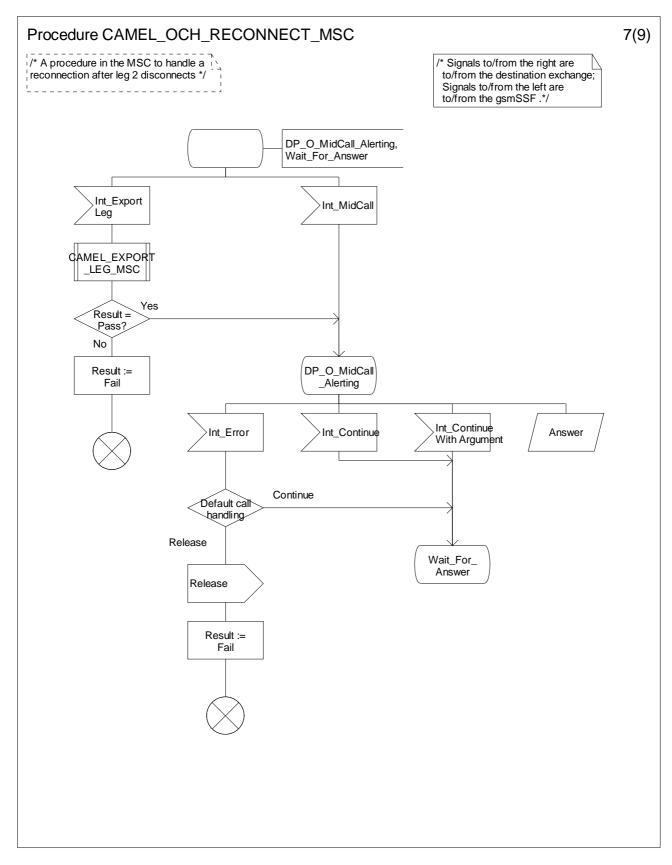


Figure 4.33-7: Procedure CAMEL_OCH_RECONNECT_MSC (sheet 7)

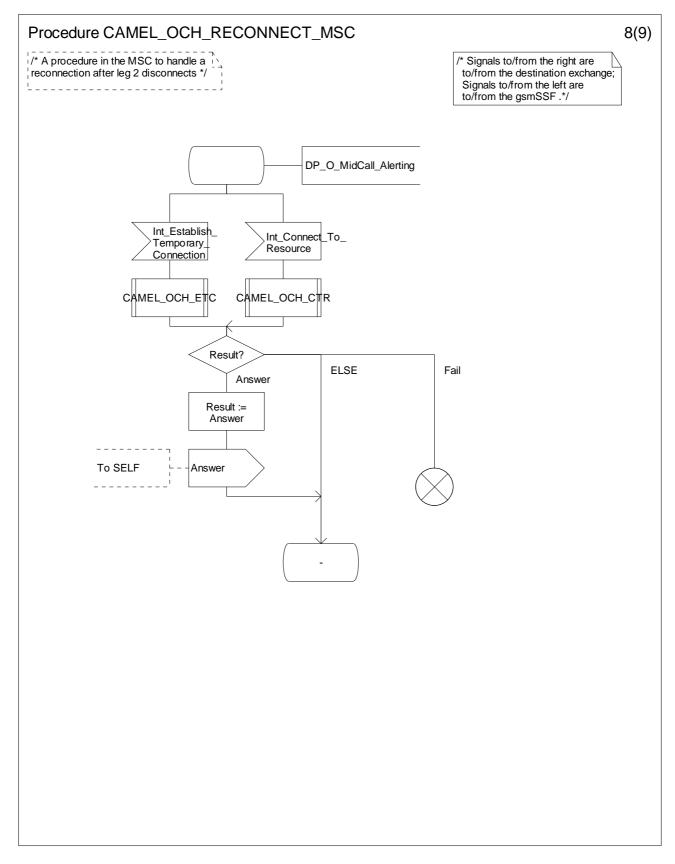


Figure 4.33-8: Procedure CAMEL_OCH_RECONNECT_MSC (sheet 8)

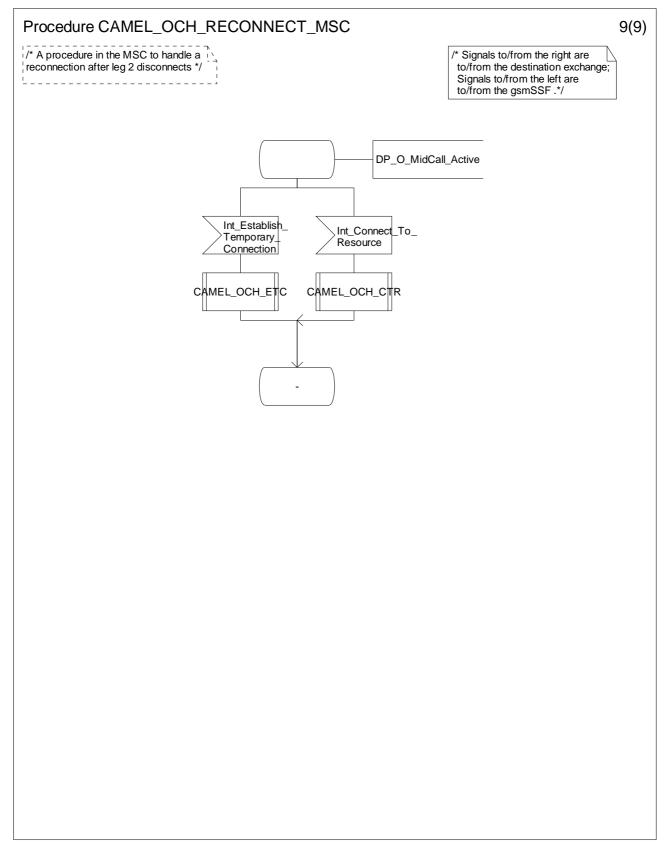


Figure 4.33-9: Procedure CAMEL_OCH_RECONNECT_MSC (sheet 9)

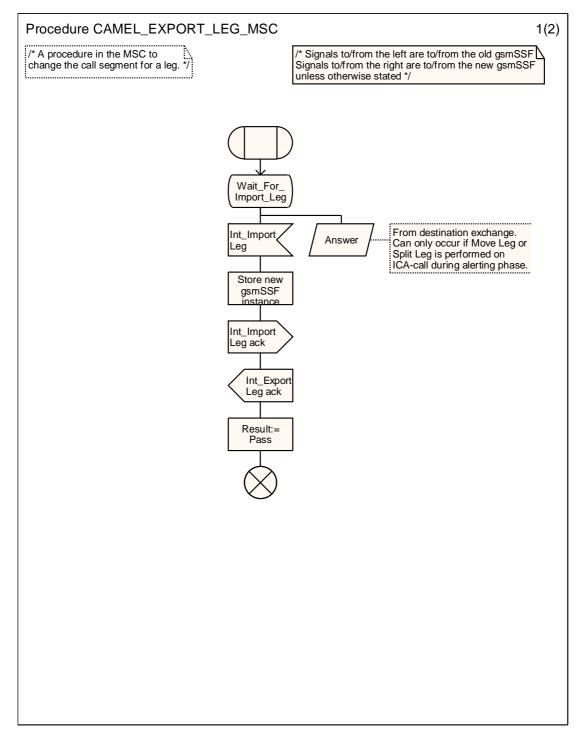


Figure 4.34-1: Procedure CAMEL_EXPORT_LEG_MSC (sheet 1)

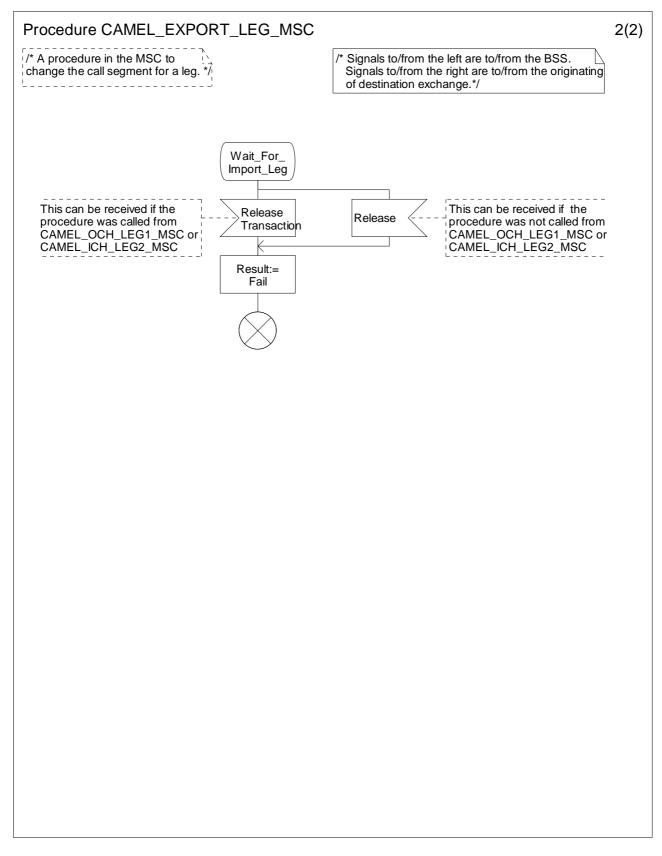


Figure 4.34-2: Procedure CAMEL_EXPORT_LEG_MSC (sheet 2)

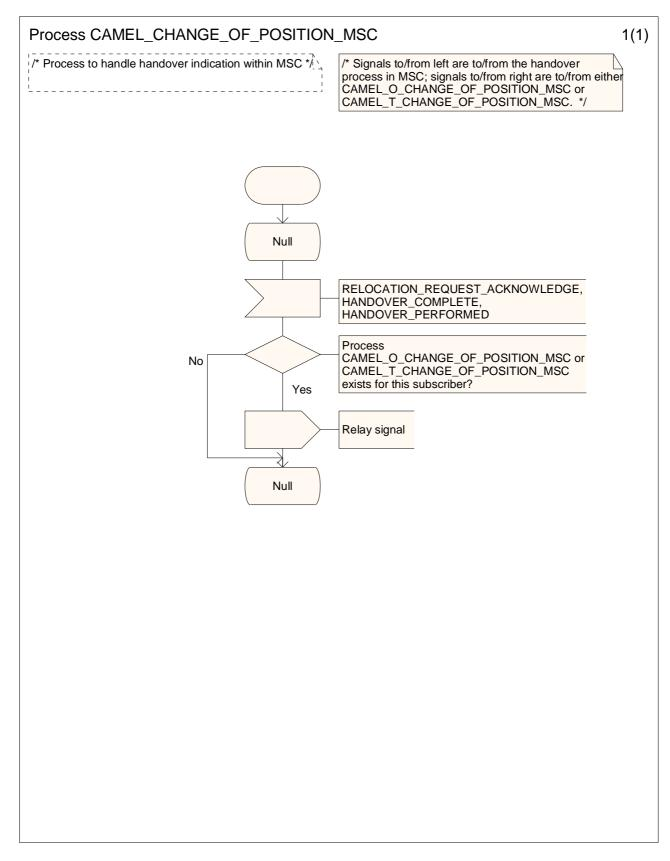


Figure 4.35-1: Process CAMEL_CHANGE_OF_POSITION_MSC (sheet 1)

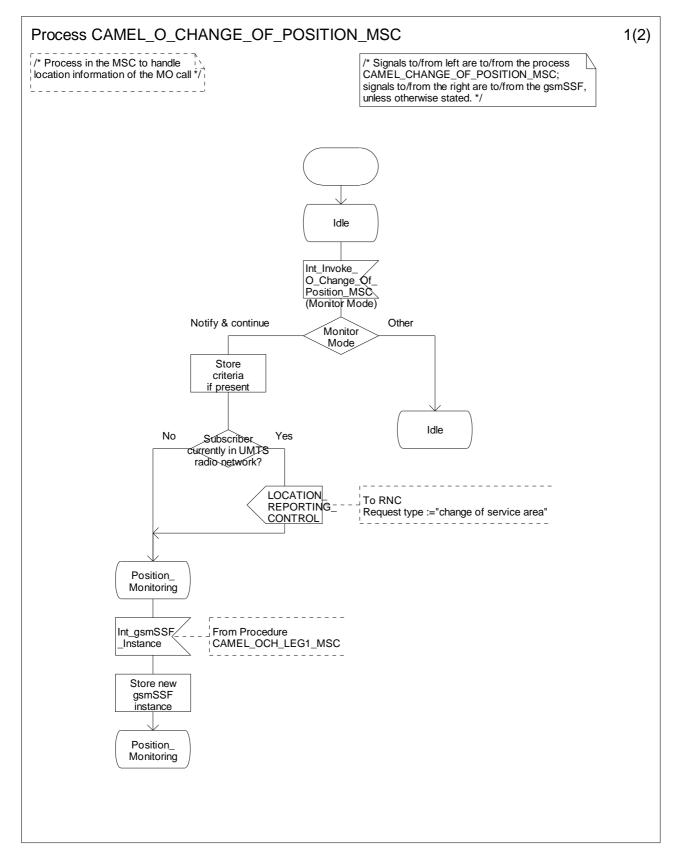


Figure 4.36-1: Process CAMEL_O_CHANGE_OF_POSITION_MSC (sheet 1)

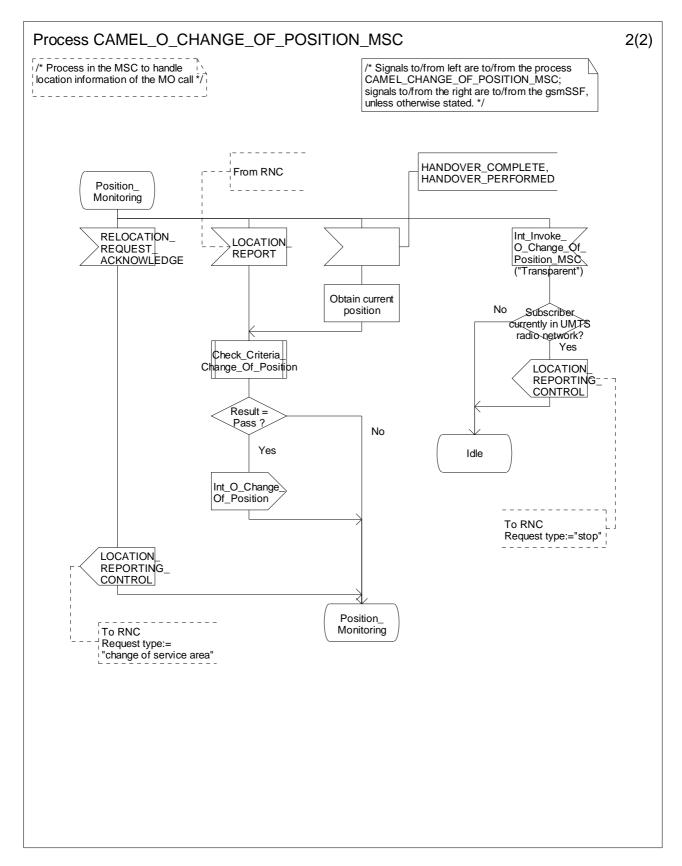


Figure 4.36-2: Process CAMEL_O_CHANGE_OF_POSITION_MSC (sheet 2)

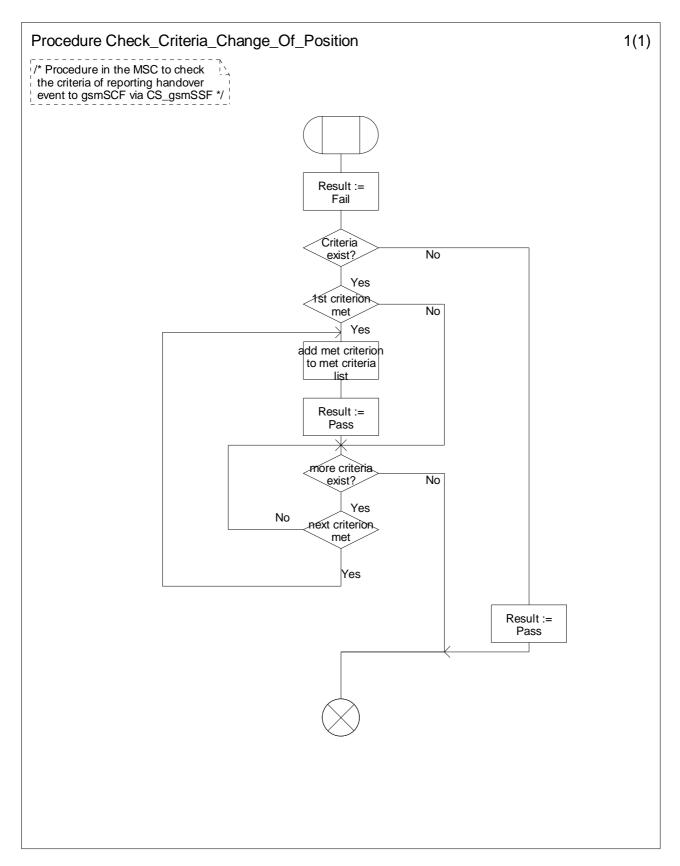


Figure 4.37-1: Procedure Check_Criteria_Change_Of_Position (sheet 1)

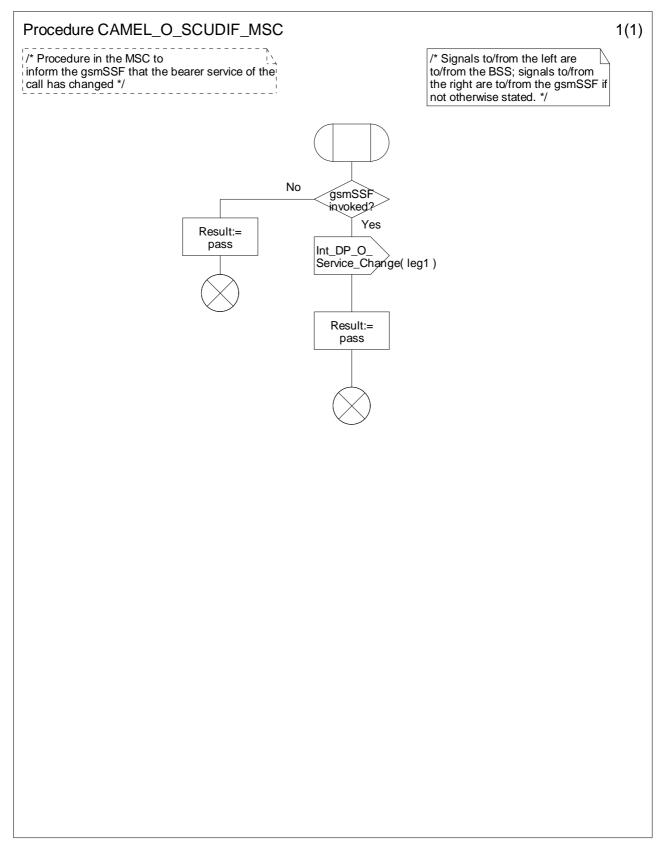


Figure 4.38-1: Procedure CAMEL_O_SCUDIF_MSC (sheet 1)

4.5.2.2 Handling of mobile originating calls in the originating VLR

The functional behaviour of the originating VLR is specified in 3GPP TS 23.018 [12]. The procedure specific to CAMEL are specified in this subclause:

- Procedure CAMEL_OCH_VLR;
- Process CAMEL_Reconnected_Call_VLR.

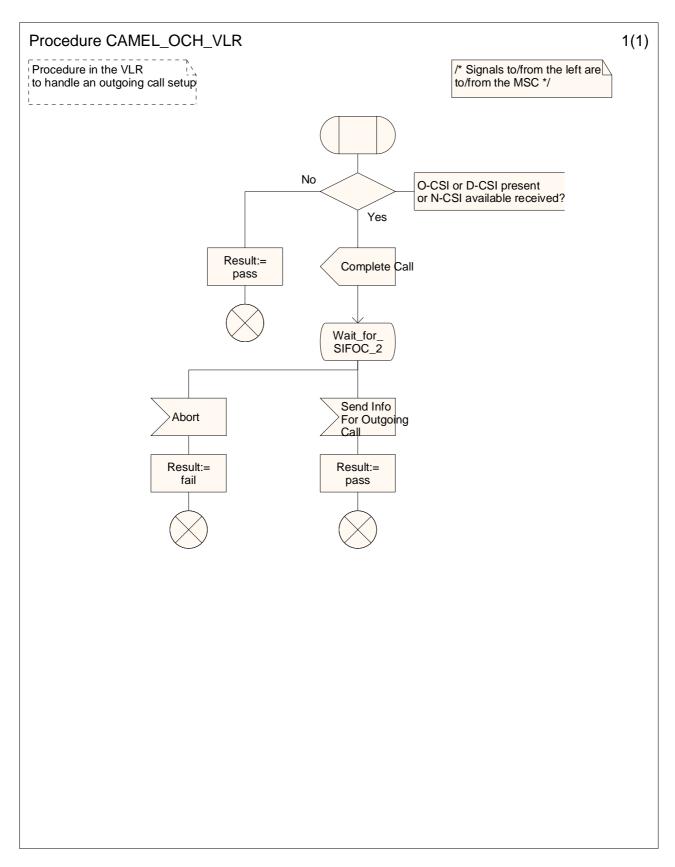


Figure 4.39-1: Procedure CAMEL_OCH_VLR (sheet 1)

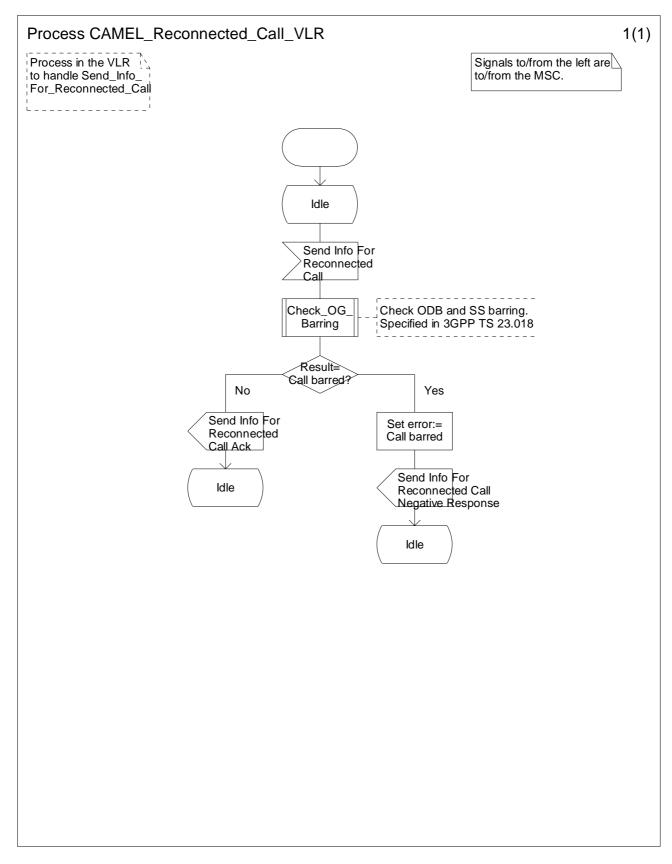


Figure 4.40-1: Process CAMEL_Reconnected_Call_VLR (sheet 1)

4.5.3 Retrieval of routeing information

4.5.3.1 Retrieval of routeing information in the GMSC

The functional behaviour of the GMSC is specified in 3GPP TS 23.018 [12]. The procedures specific to CAMEL are specified in this subclause:

- Procedure CAMEL_Set_ORA_Parameters;
- Procedure CAMEL_MT_GMSC_INIT;
- Procedure CAMEL_MT_MSC_ALERTING;
- Procedure CAMEL_MT_GMSC_ANSWER;
- Procedure CAMEL_MT_GMSC_DISC1;
- Procedure CAMEL_MT_GMSC_DISC2;
- Procedure CAMEL_MT_GMSC_DISC3;
- Procedure CAMEL_MT_GMSC_DISC4;
- Procedure CAMEL_MT_GMSC_DISC5;
- Procedure CAMEL_MT_GMSC_DISC6;
- Procedure CAMEL_MT_CTR;
- Procedure CAMEL_MT_ETC;
- Procedure CAMEL_Start_TNRy;
- Procedure CAMEL_Stop_TNRy;
- Procedure CAMEL_MT_GMSC_Notify_CF;
- Procedure CAMEL_MT_LEG2_GMSC;
- Process CAMEL_MT_LEG1_GMSC;
- Procedure CAMEL_MT_RECONNECT_GMSC;
- Procedure CAMEL_T_SCUDIF_MSC.

NOTE: Procedure CAMEL_MT_GMSC_DISC3 applies to CAMEL Phase 1 only.

The procedure Send_ACM_If_Required is specified in 3GPP TS 23.018 [12].

The procedure CAMEL_MT_LEG2_GMSC supervises the terminating party only. The process CAMEL_MT_LEG1_GMSC supervises the originating party only. Hence, signals from the destination exchange are received by the procedure CAMEL_MT_LEG2_GMSC and signals from the originating exchange are received by the process CAMEL_MT_LEG1_GMSC.

The following paragraphs give details on the behaviour of the GMSC in the procedure CAMEL_MT_GMSC_INIT.

4.5.3.1.1 Action of the GMSC on receipt of Int_Release_Call

An ISUP Release message is sent to the originating exchange and resources are released.

4.5.3.1.2 Action of the GMSC on receipt of Int_Error

The GMSC checks the default call handling parameter in the T-CSI.

If the default call handling is release call, an ISUP Release message is sent to the originating exchange. The MSC then releases all call resources and the procedure CAMEL_MT_GMSC_INIT returns result=fail.

If the default call handling is continue call, the MSC continues call handling without CAMEL support.

4.5.3.1.3 Action of the GMSC on receipt of Int_Continue

If an FTN has been stored then the information received from the HLR is used to overwrite the corresponding call parameters. Note that the MSISDN is replaced by the FTN as the called party number. The redirection counter is incremented.

If no FTN has been stored then a Send Routeing Info information flow including a T-CSI suppression parameter is sent to the HLR. The Send Routing Info information flow includes an indication of which CAMEL Phases are supported by the GMSC/gsmSSF.

4.5.3.1.4 Action of the GMSC on receipt of Int_Continue_With_Argument

If an FTN has been stored then the information received from the HLR is used to overwrite the corresponding call parameters. The MSISDN is replaced by the FTN as the called party number. The redirection counter is incremented.

If no FTN has been stored then a Send Routeing Info information flow including a T-CSI suppression parameter is sent to the HLR. The Send Routing Info information flow includes an indication of which CAMEL phases are supported by the GMSC/gsmSSF.

The MSC shall replace the call parameters by the information received in the Int_Continue_With_Argument signal. Call parameters which are not included in the Int_Continue_With_Argument message are unchanged.

Signalling limitations or regulatory requirements may require the Calling Partys Category, Generic Number, Original Called Party Number and Redirecting Party ID to be ignored or modified.

4.5.3.1.5 Action of the GMSC on receipt of Int_Connect

If the Destination Number received from the gsmSCF (via the gsmSSF) is the same as the ISUP called party number, i.e. the MSISDN, the following parameters, if received, are used to overwrite the corresponding ISUP parameters (for mapping see 3GPP TS 29.078 [36]): Calling Partys Category and Generic Number. If received, the Announcement Suppression Indicator is stored. The further processing is described in subclause 4.5.3.1.3 with the addition that the Announcement Suppression indicator, if stored, is sent to the HLR in the Send Routeing Info message.

If:

- the Destination Number received from the gsmSCF (via the gsmSSF) is not the same as the stored ISUP called party number, i.e. the MSISDN, and
- a CUG active indication was received from the HLR, and
- CUG information was received in the ISUP IAM for the incoming call;

then an exception event is reported to the process CS_gsmSSF, an ISUP Release Message is sent to the originating exchange. The MSC then releases all call resources and the procedure CAMEL_MT_GMSC_INIT returns result=fail.

Otherwise the following parameters, if received, are used to overwrite the corresponding ISUP parameters (for mapping see 3GPP TS 29.078 [36]): Destination Number, Calling Partys Category, Generic Number, Original Called Party ID, Redirecting Party ID and Redirection Information. Call parameters that are not included in the Int_Connect signal are unchanged.

As a network operator option loop prevention mechanisms may cause the redirection information to be ignored or modified (e.g., if the Redirection counter has been decreased).

Signalling limitations or regulatory requirements may require the Calling Partys Category, Generic Number, Original Called Party Number and Redirecting Party ID to be ignored or modified.

The network signalling system shall indicate that this is an internal network number.

4.5.3.1.6 Action of the GMSC on receipt of Send_Routeing_Info Negative Response (in state Wait_For_Routeing_Info_2)

An exception event is reported to the process CS_gsmSSF. If the Announcement Suppression indicator has been received from the gsmSCF (via the gsmSSF) any announcements or tones shall be suppressed.

4.5.3.1.7 Action of the GMSC on receipt of Send_Routeing_Info ack with MSRN (in state Wait_For_Routeing_Info_2)

An ISUP IAM with the MSRN as the called party number is constructed.

4.5.3.1.8 Action of the GMSC on receipt of Send_Routeing_Info ack with FTN (in state Wait_For_Routeing_Info_2)

The information received from the HLR is used to overwrite the corresponding call parameters (for details see 3GPP TS 23.018 [12]). The redirection counter is incremented.

4.5.3.1.9 Action of the GMSC on receipt of Send_Routeing_Info ack with O-CSI and/or D-CSI and FTN (at state Wait_For_Routeing_Info_2)

The information received from the HLR is used to overwrite corresponding call parameters. The redirection counter is incremented. The Called Party Number is set to the FTN. The O-CSI and/or D-CSI is stored.

4.5.3.1.10 Action of the GMSC in procedure CAMEL_MT_ETC

In the procedure CAMEL_MT_ETC (sheet 2) the GMSC will remain in the Wait_For_Assiting_Answer state until it receives an ISUP Answer Message (ANM) or timeout occurs. This is to ensure that a call record is always generated for every successful establishment of a temporary connection to a gsmSRF, especially in the case where the connection is between PLMNs.

NOTE: This means that it may not be possible to access an SRF which does not generate an ISUP Answer Message (ANM).

If a Progress Message is sent towards the MS the progress indicator shall indicate "In Band Information".

4.5.3.1.11 Action of the GMSC in procedure CAMEL_MT_GMSC_Notify_CF

The Forwarding reason is taken from the Send Routeing Info ack information flow (for early call forwarding) or the Resume Call Handling information flow (for Optimal Routeing of Late Call Forwarding).

The Int_DP_T_No_Answer signal and Int_DP_T_Busy signal include a parameter to indicate that the call has encountered conditional call forwarding. The gsmSSF will transfer this parameter to the Event Report BCSM information flow which it sends to the gsmSCF.

4.5.3.1.12 Action of the MSC on receipt of Int_Disconnect_Leg (Leg 2)

If the MSC receives Int_Disconnect_Leg (Leg 2) signal from the gsmSSF, in response to an Initial DP information flow, the MSC will continue the handling of the calling party (Leg1) without routeing the call to a destination.




Figure 4.41-1: Procedure CAMEL_Set_ORA_Parameters (sheet 1)

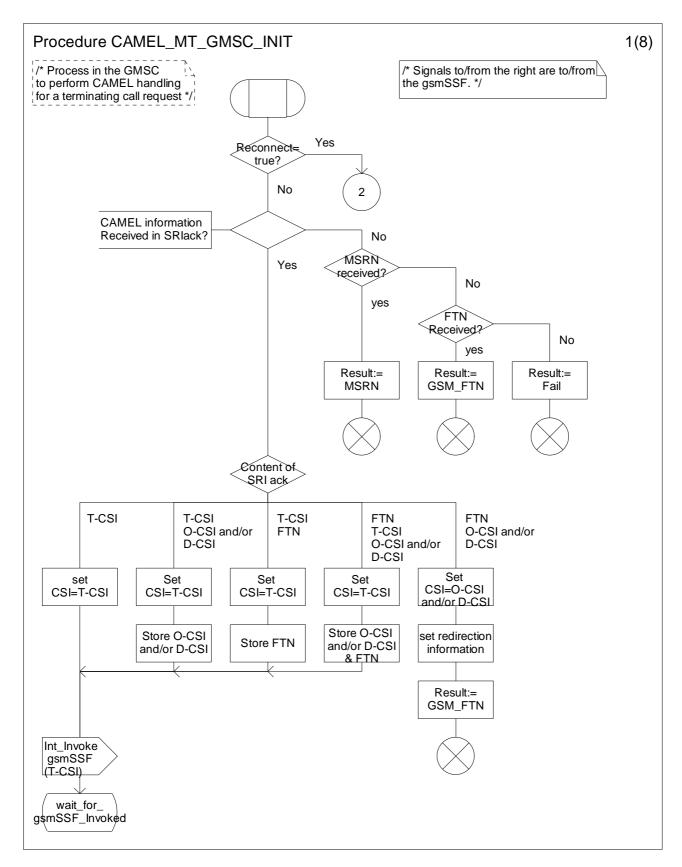


Figure 4.42-1: Procedure CAMEL_MT_GMSC_INIT (sheet 1)

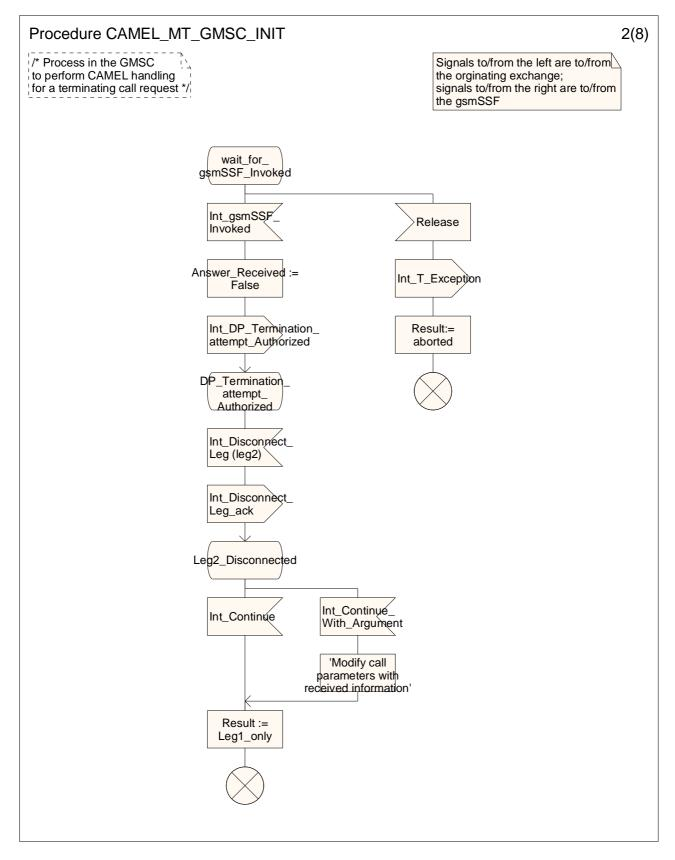


Figure 4.42-2: Procedure CAMEL_MT_GMSC_INIT (sheet 2)

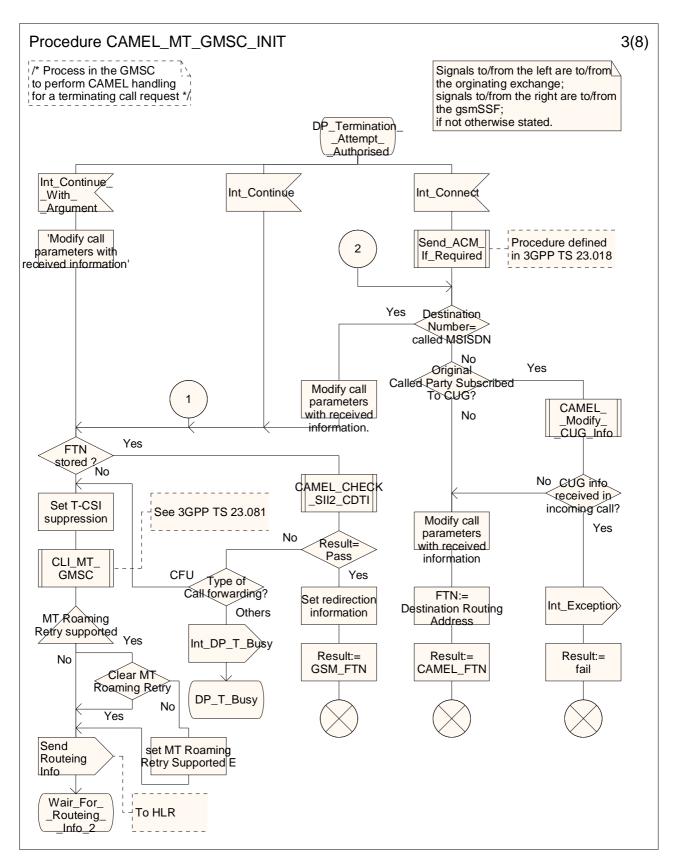


Figure 4.42-3: Procedure CAMEL_MT_GMSC_INIT (sheet 3)

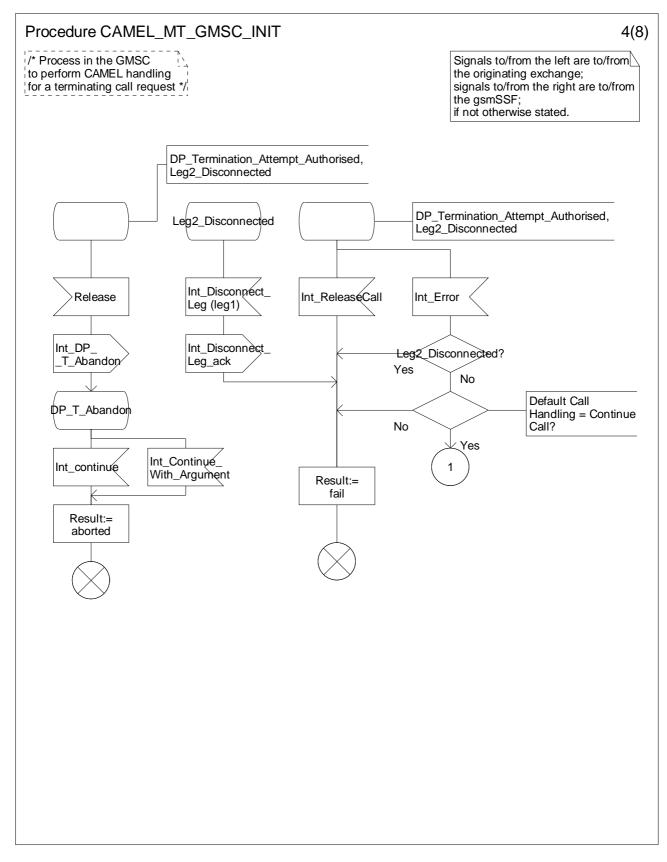


Figure 4.42-4: Procedure CAMEL_MT_GMSC_INIT (sheet 4)

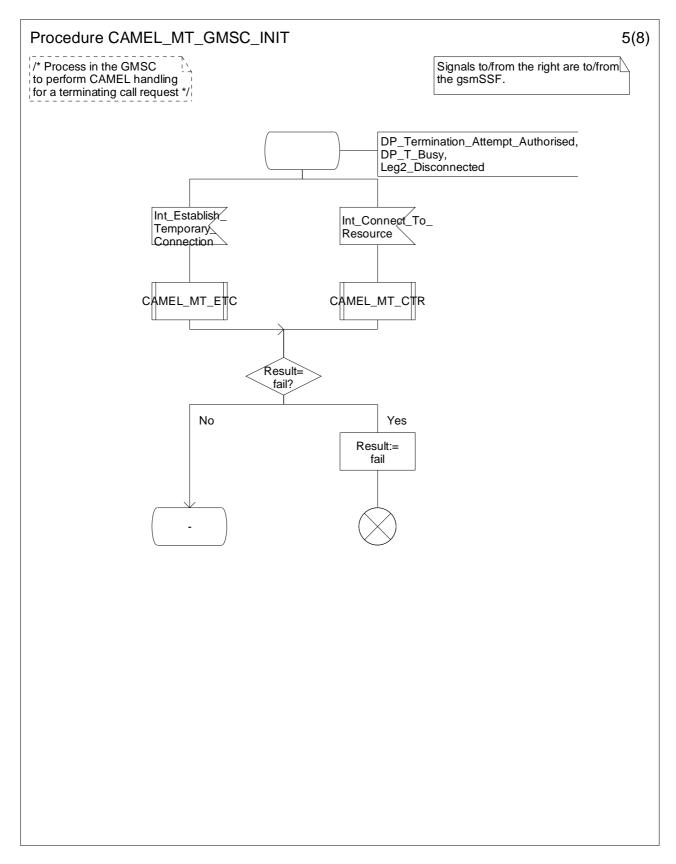


Figure 4.42-5: Procedure CAMEL_MT_GMSC_INIT (sheet 5)

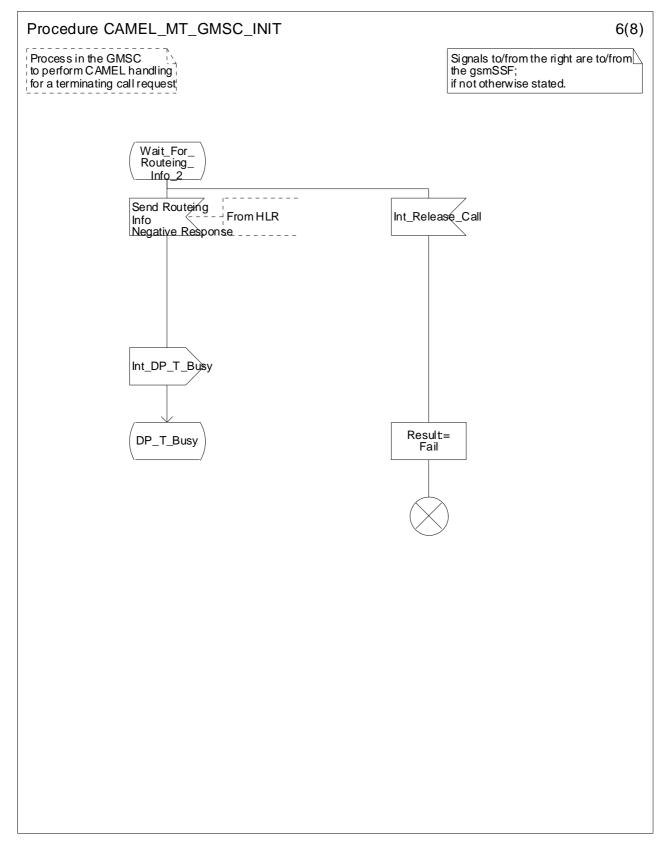


Figure 4.42-6: Procedure CAMEL_MT_GMSC_INIT (sheet 6)

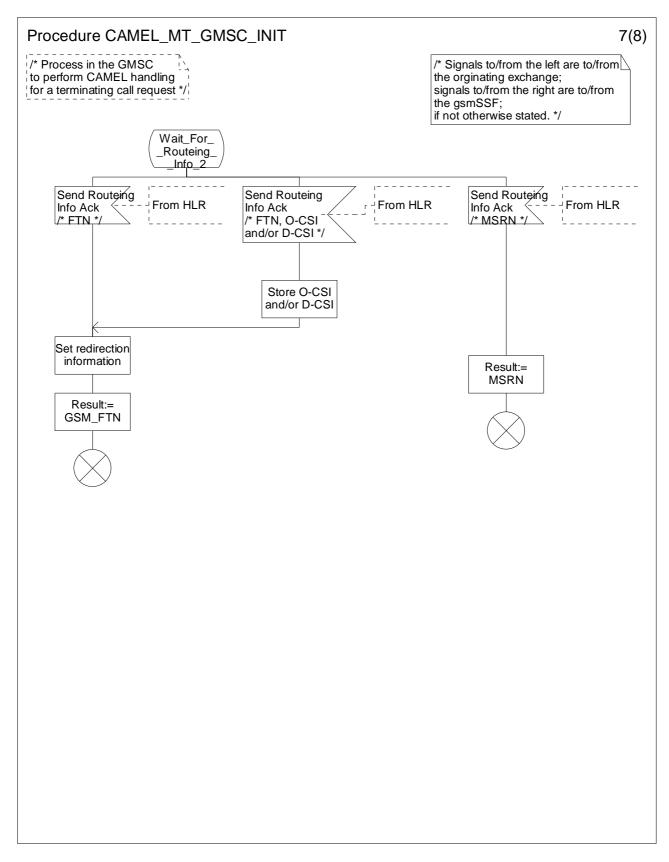


Figure 4.42-7: Procedure CAMEL_MT_GMSC_INIT (sheet 7)

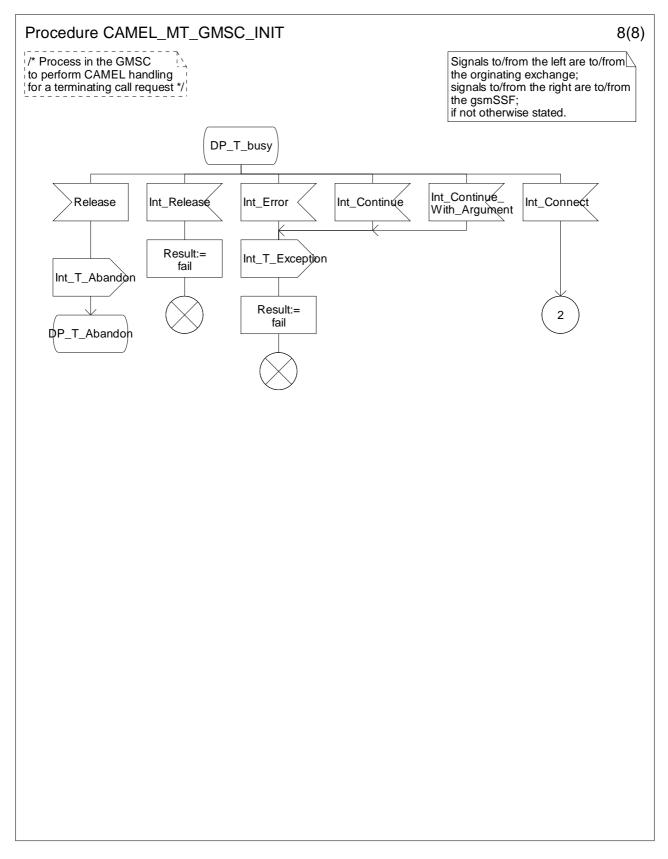


Figure 4.42-8: Procedure CAMEL_MT_GMSC_INIT (sheet 8)

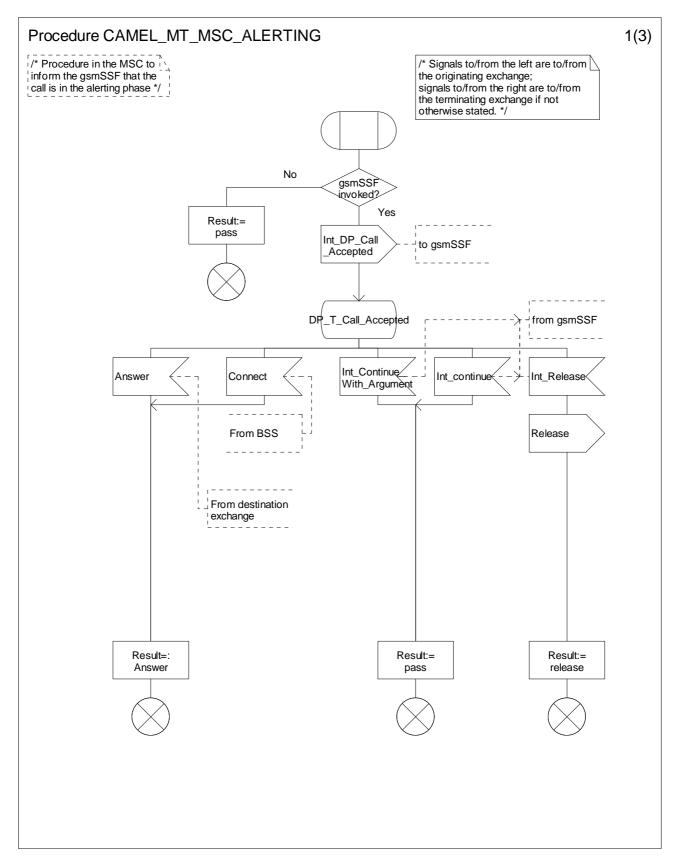


Figure 4.43-1: Procedure CAMEL_MT_MSC_ALERTING (sheet 1)

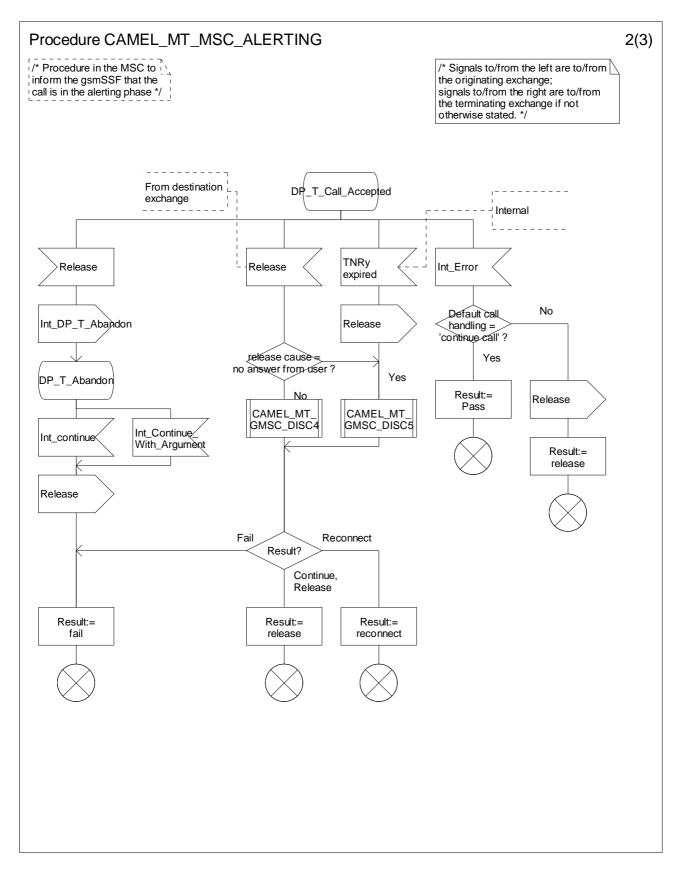


Figure 4.43-2: Procedure CAMEL_MT_MSC_ALERTING (sheet 2)

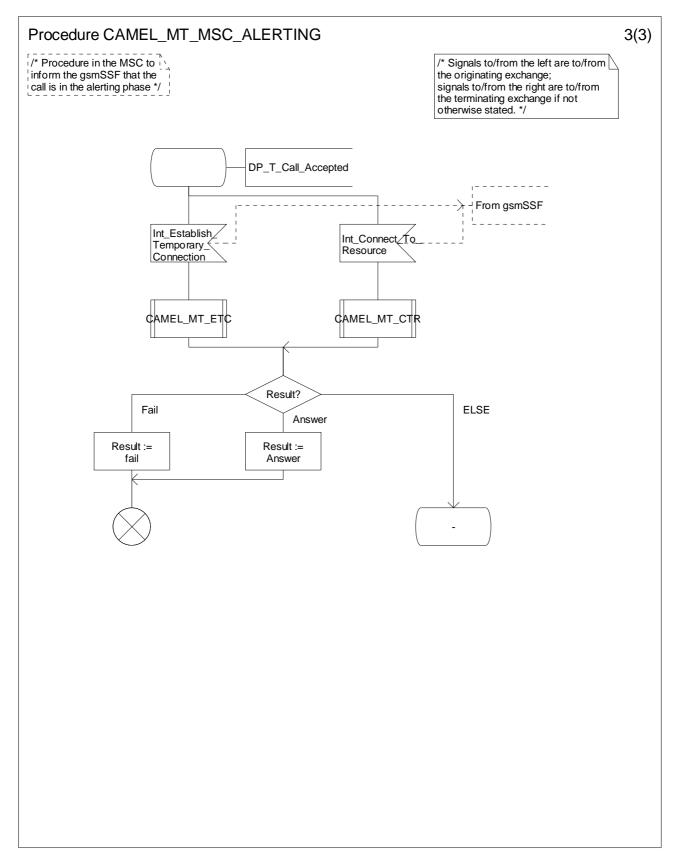


Figure 4.43-3: Procedure CAMEL_MT_MSC_ALERTING (sheet 3)

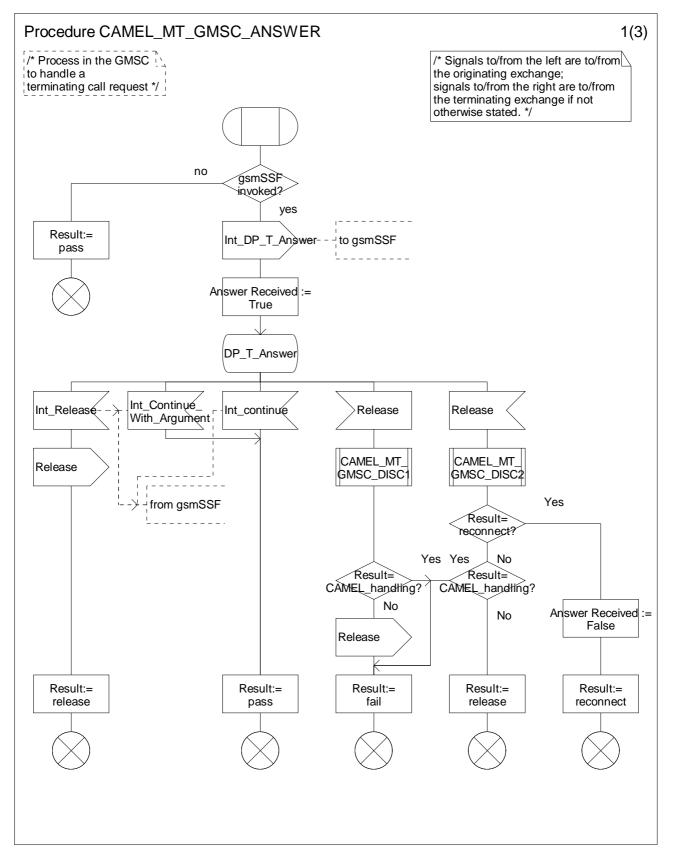


Figure 4.44-1: Procedure CAMEL_MT_GMSC_ANSWER (sheet 1)

ETSI

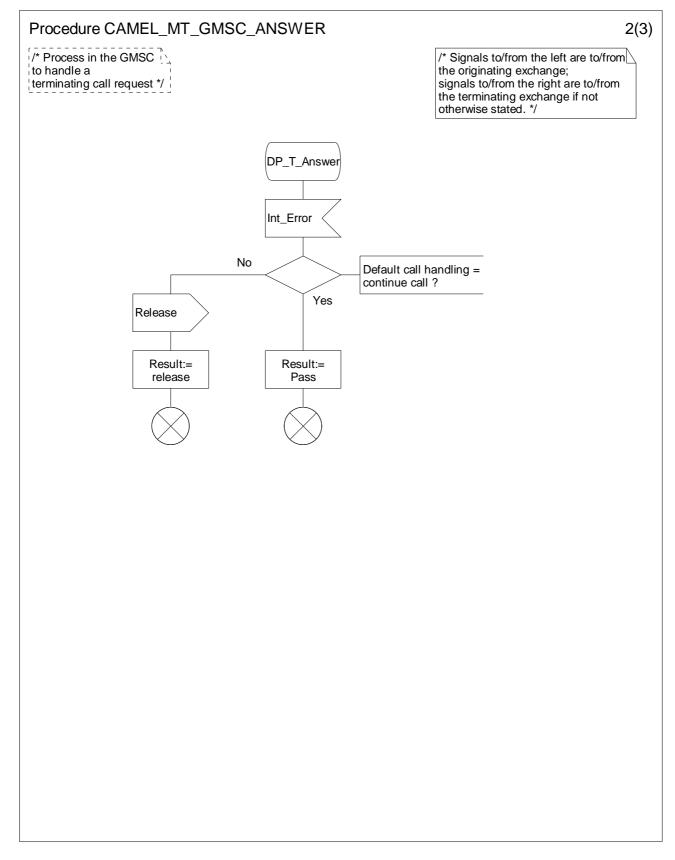


Figure 4.44-2: Procedure CAMEL_MT_GMSC_ANSWER (sheet 2)

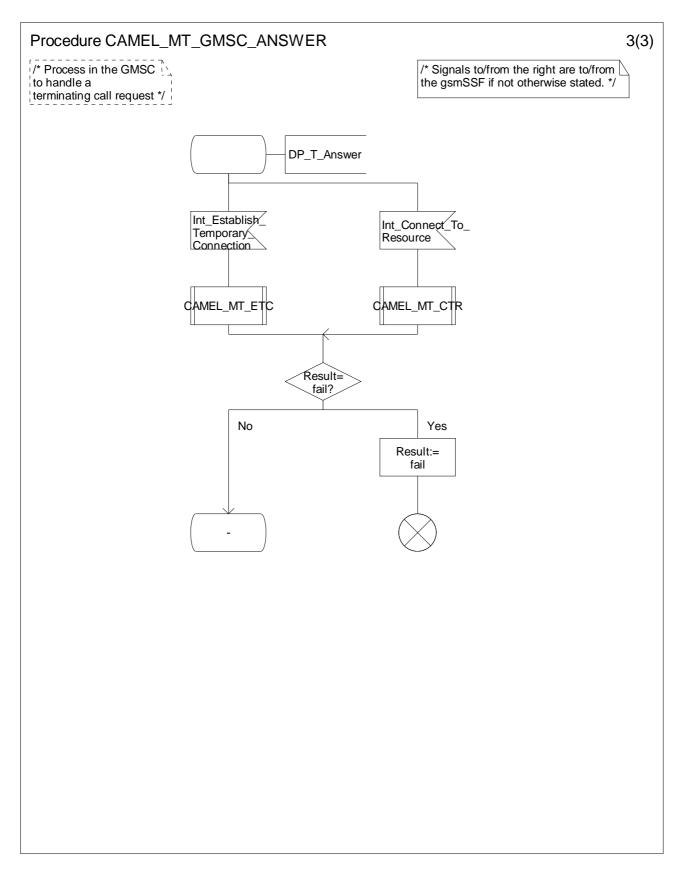


Figure 4.44-3: Procedure CAMEL_MT_GMSC_ANSWER (sheet 3)

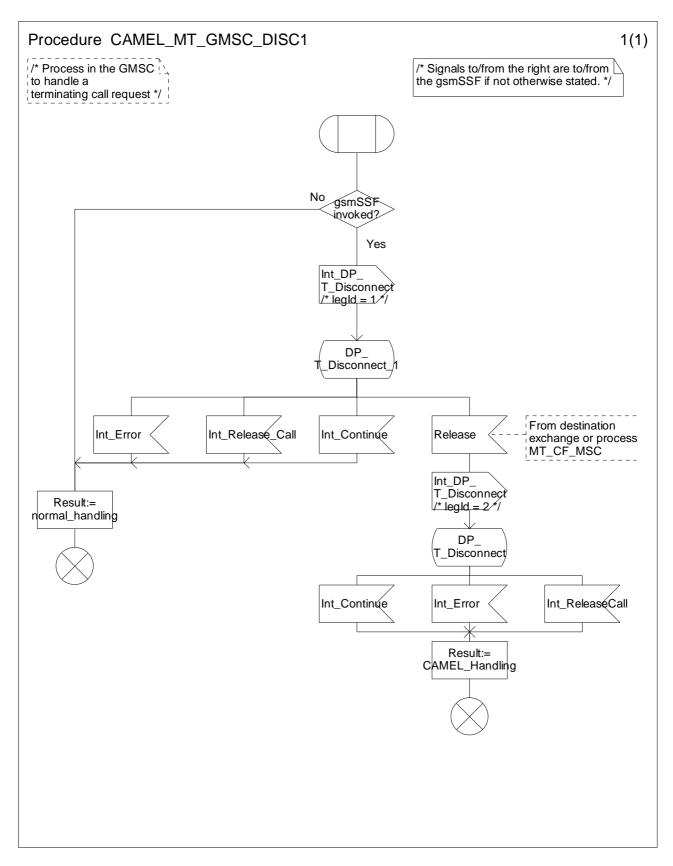


Figure 4.45-1: Procedure CAMEL_MT_GMSC_DISC1 (sheet 1)

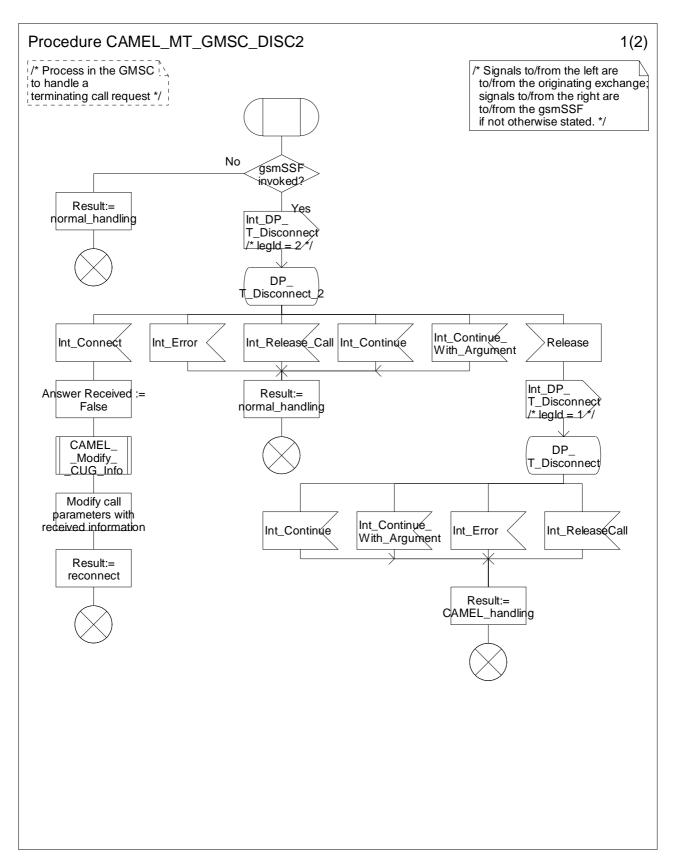


Figure 4.46-1: Procedure CAMEL_MT_GMSC_DISC2 (sheet 1)

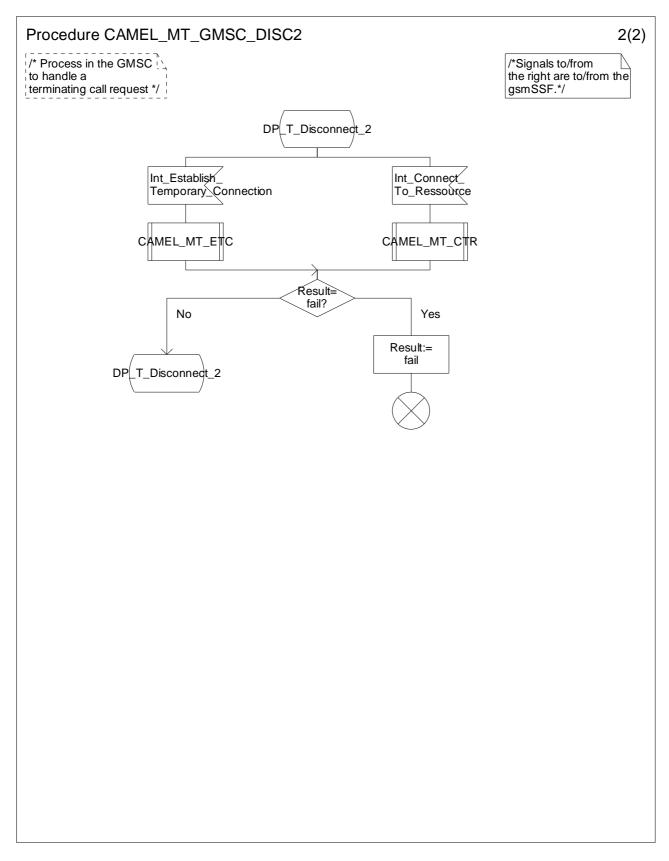


Figure 4.46-2: Procedure CAMEL_MT_GMSC_DISC2 (sheet 2)

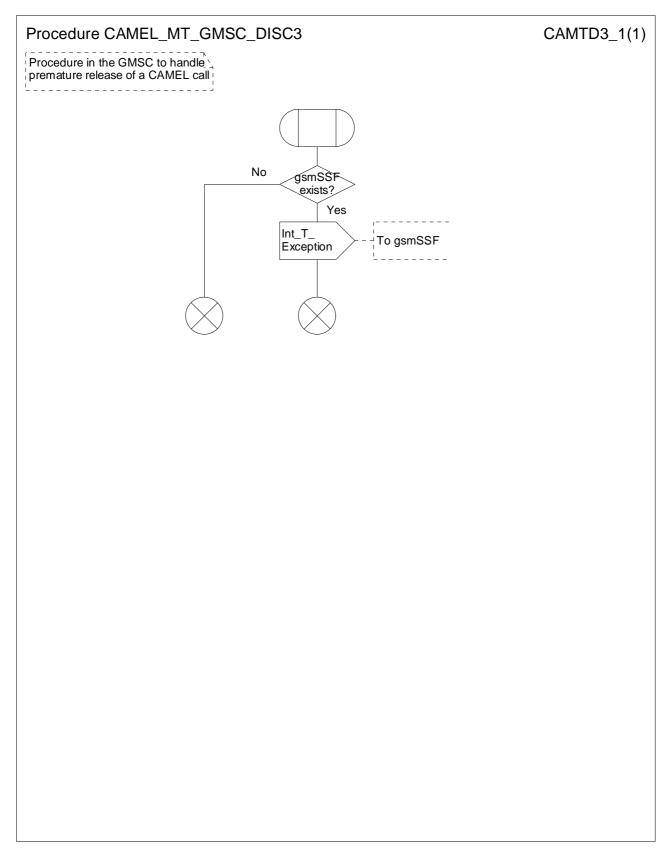


Figure 4.47-1: Procedure CAMEL_MT_GMSC_DISC3 (sheet 1)

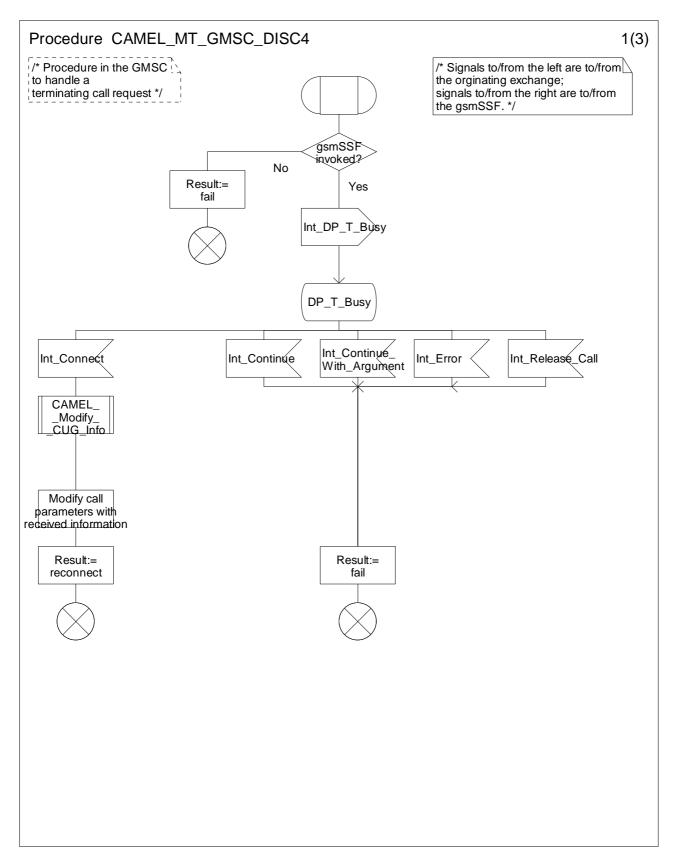


Figure 4.48-1: Procedure CAMEL_MT_GMSC_DISC4 (sheet 1)

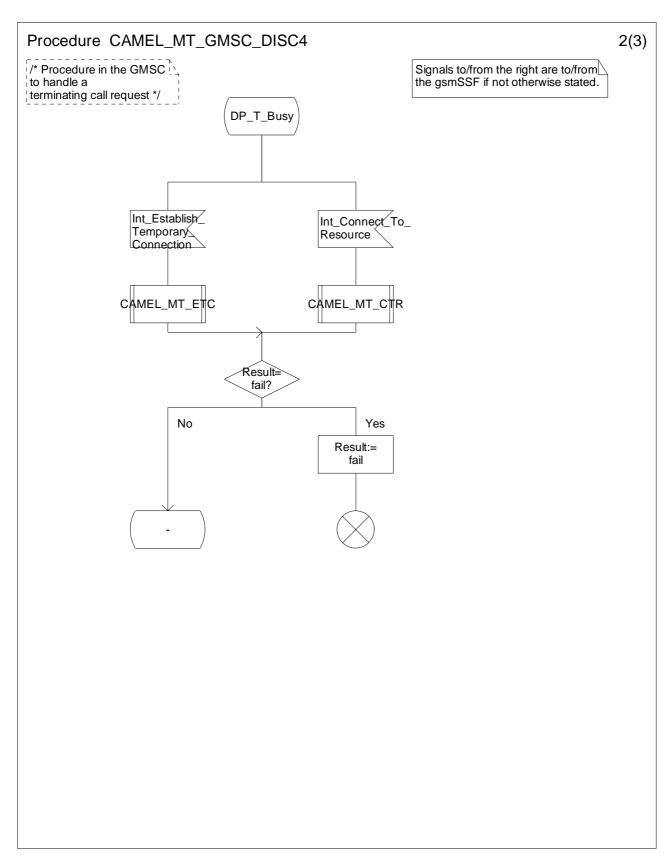


Figure 4.48-2: Procedure CAMEL_MT_GMSC_DISC4 (sheet 2)

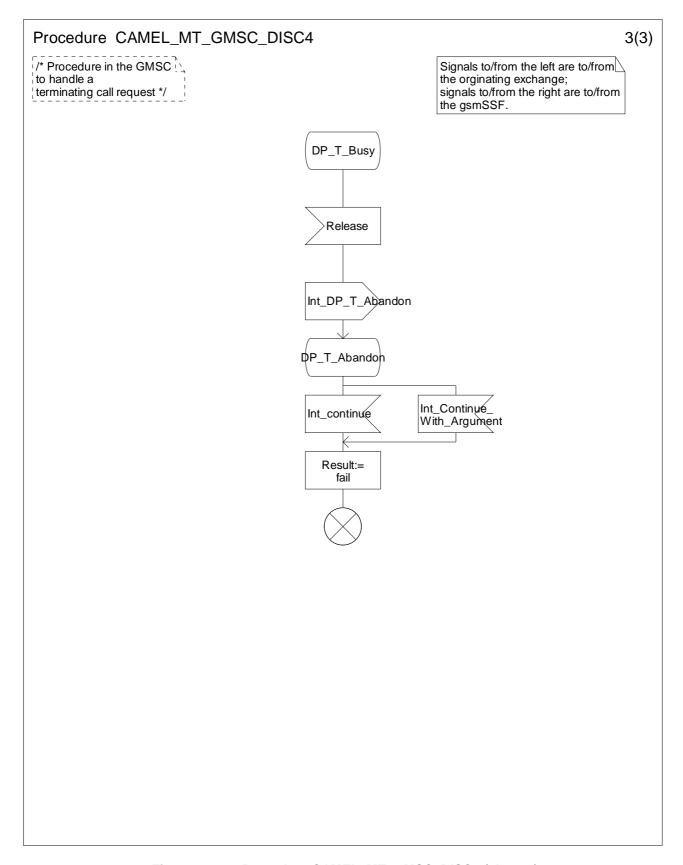


Figure 4.48-3: Procedure CAMEL_MT_GMSC_DISC4 (sheet 3)

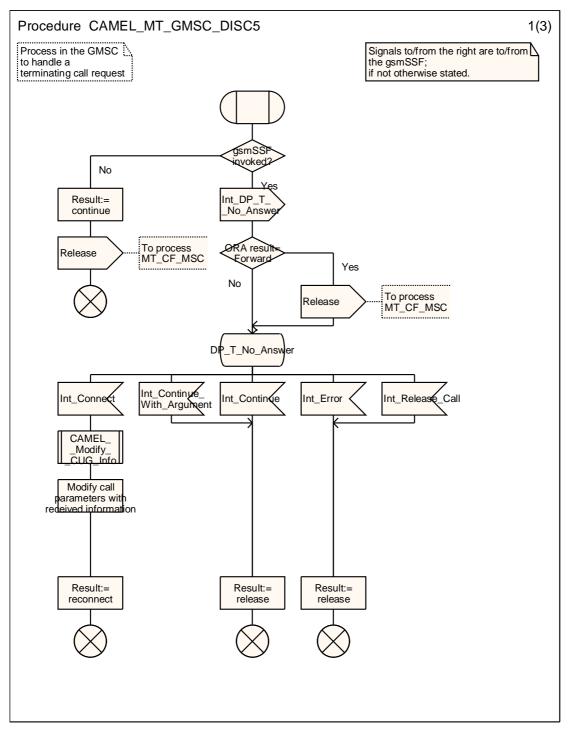


Figure 4.49-1: Procedure CAMEL_MT_GMSC_DISC5 (sheet 1)

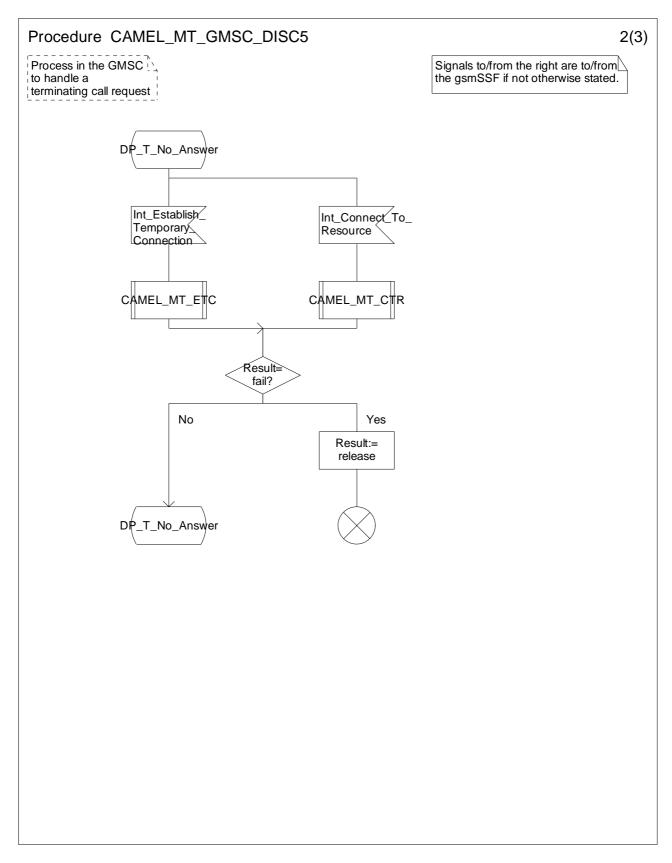


Figure 4.49-2: Procedure CAMEL_MT_GMSC_DISC5 (sheet 2)

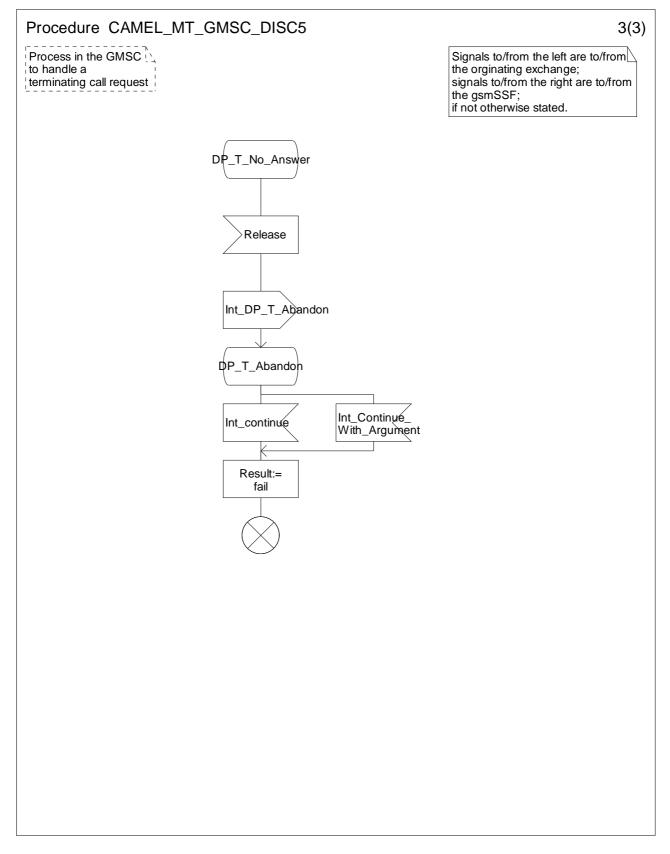


Figure 4.49-3: Procedure CAMEL_MT_GMSC_DISC5 (sheet 3)

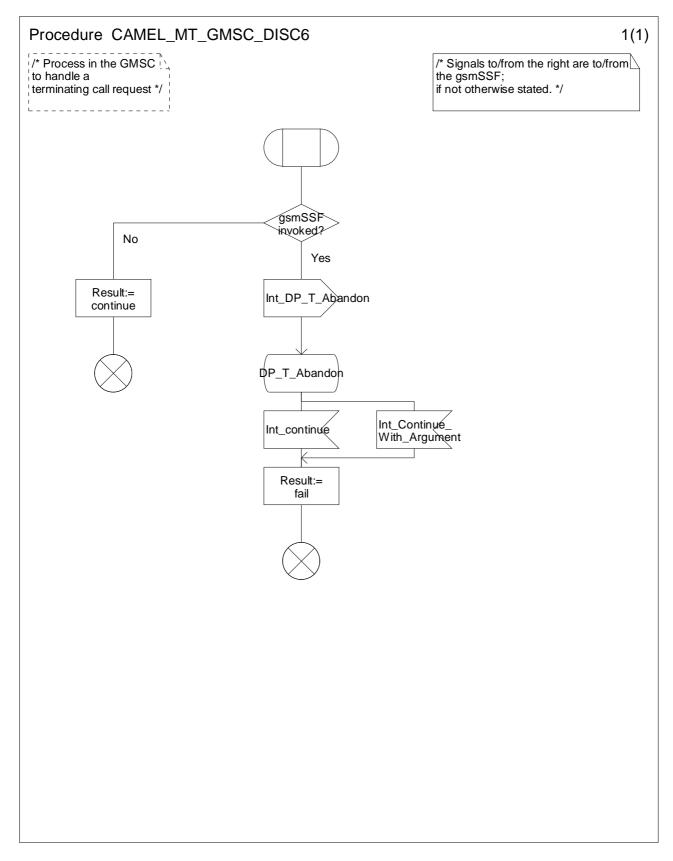


Figure 4.50-1: Procedure CAMEL_MT_GMSC_DISC6 (sheet 1)

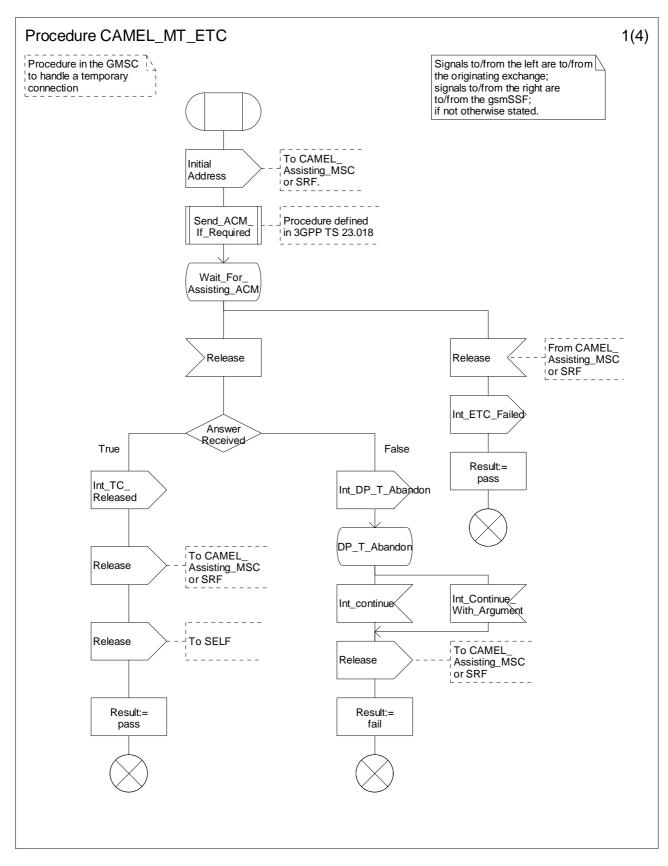


Figure 4.51-1: Procedure CAMEL_MT_ETC (sheet 1)

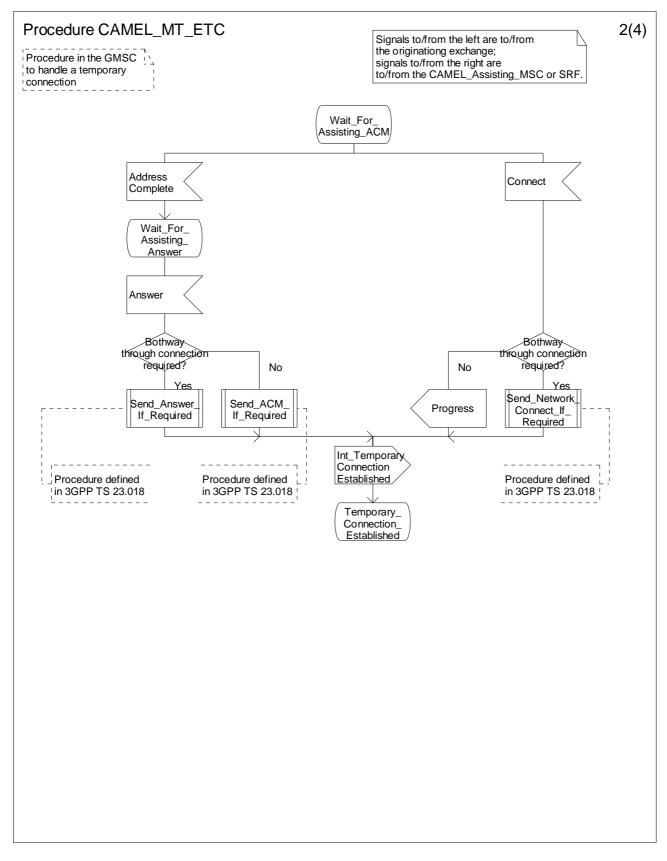


Figure 4.51-2: Procedure CAMEL_MT_ETC (sheet 2)

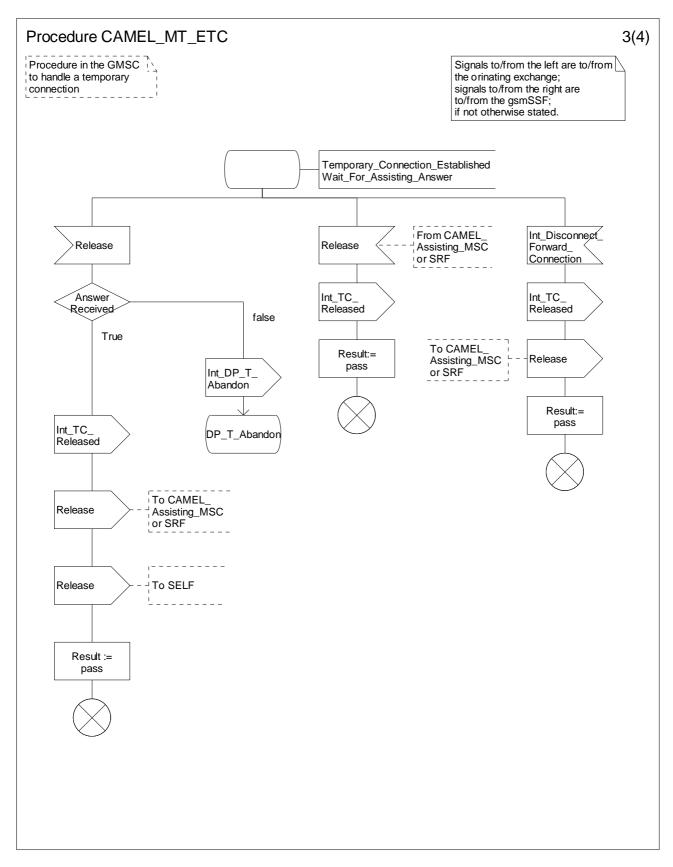


Figure 4.51-3: Procedure CAMEL_MT_ETC (sheet 3)

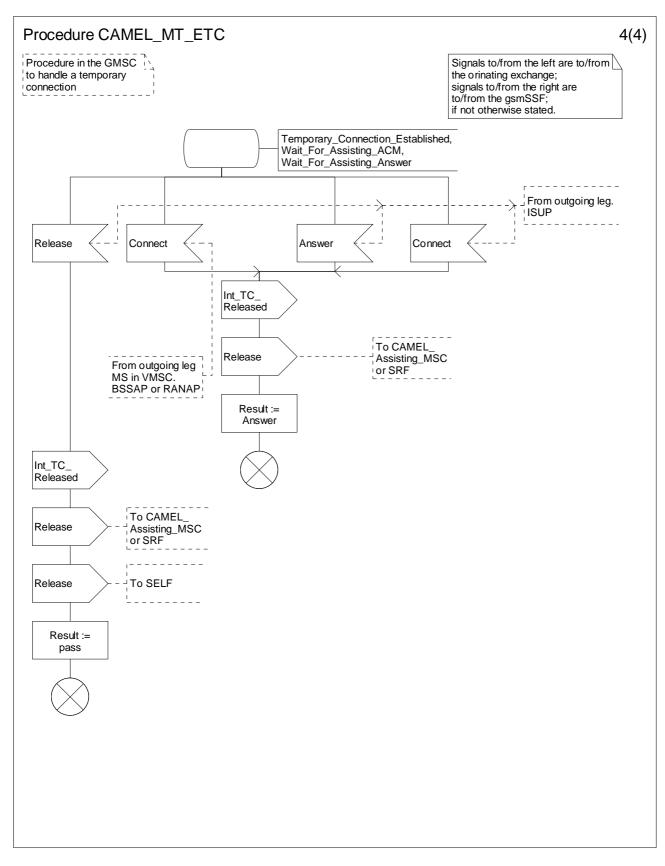


Figure 4.51-4: Procedure CAMEL_MT_ETC (sheet 4)

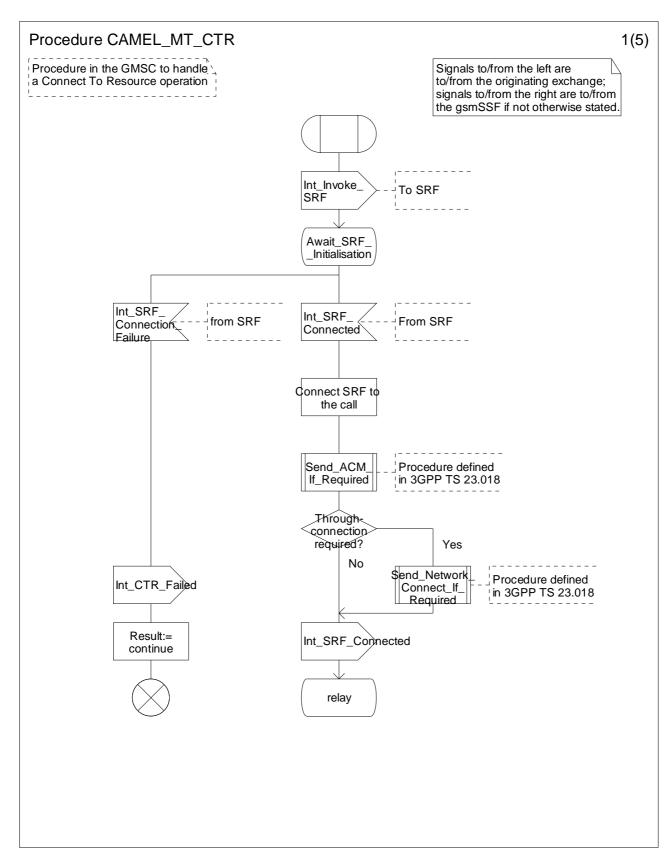


Figure 4.52-1: Procedure CAMEL_MT_CTR (sheet 1)

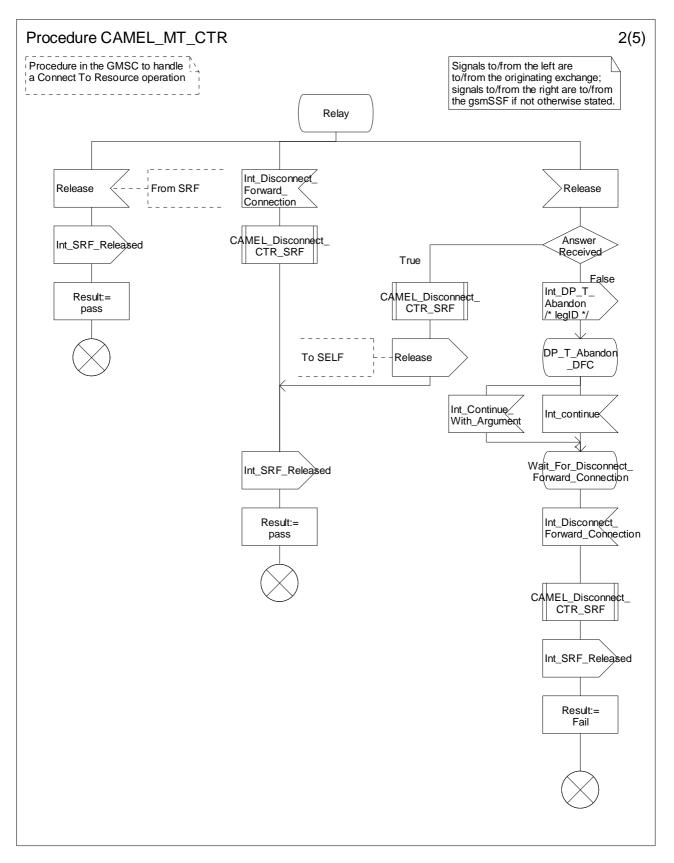


Figure 4.52-2: Procedure CAMEL_MT_CTR (sheet 2)

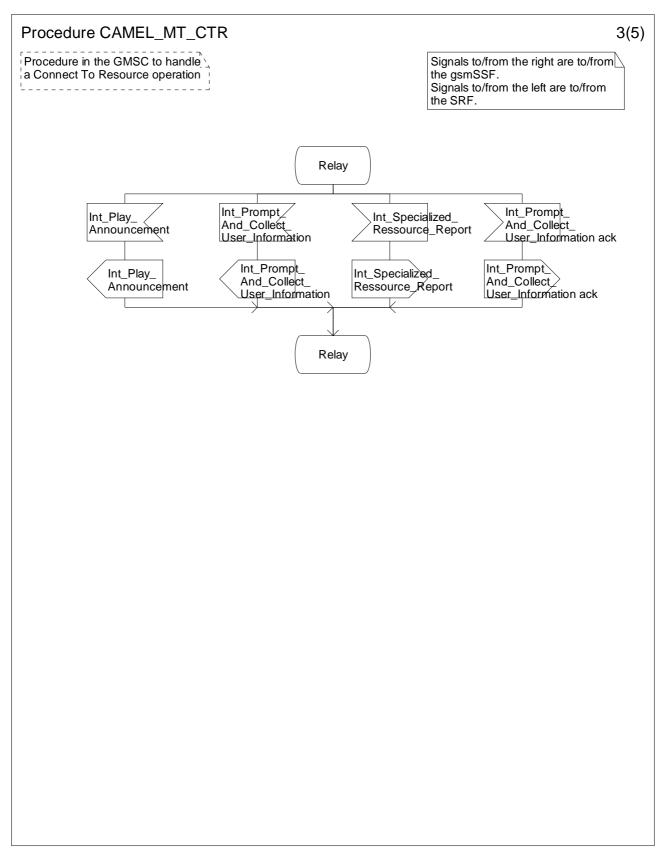


Figure 4.52-3: Procedure CAMEL_MT_CTR (sheet 3)

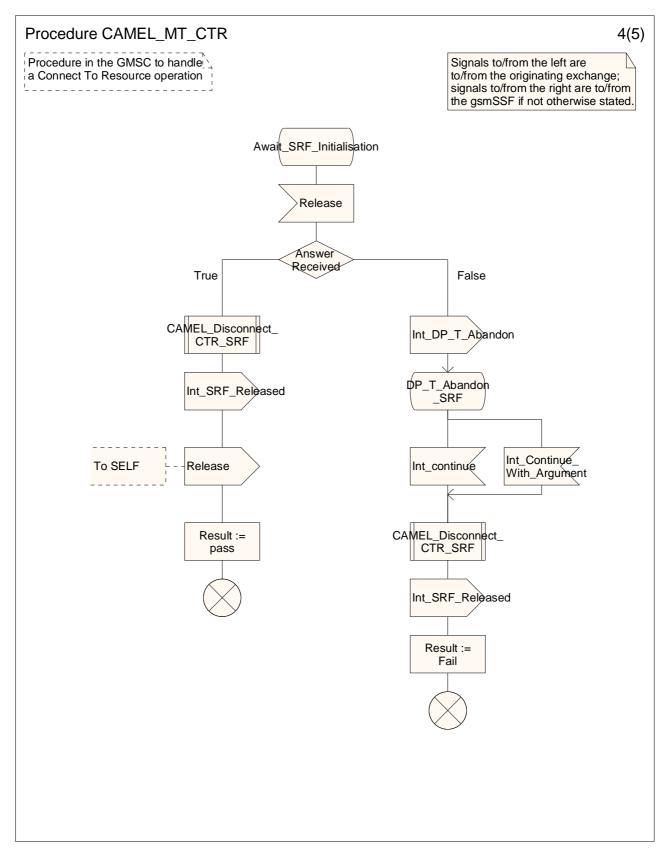


Figure 4.52-4: Procedure CAMEL_MT_CTR (sheet 4)

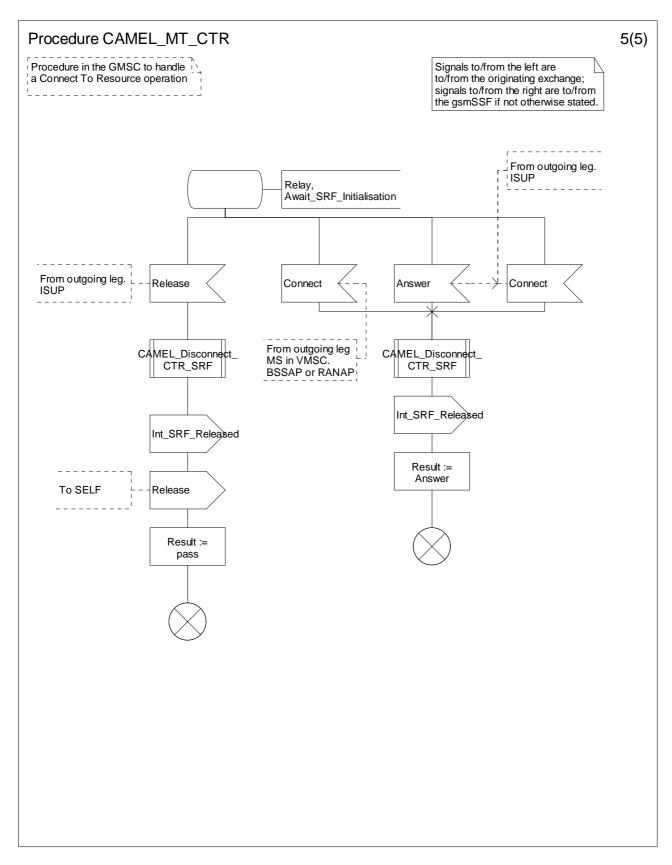


Figure 4.52-5: Procedure CAMEL_MT_CTR (sheet 5)

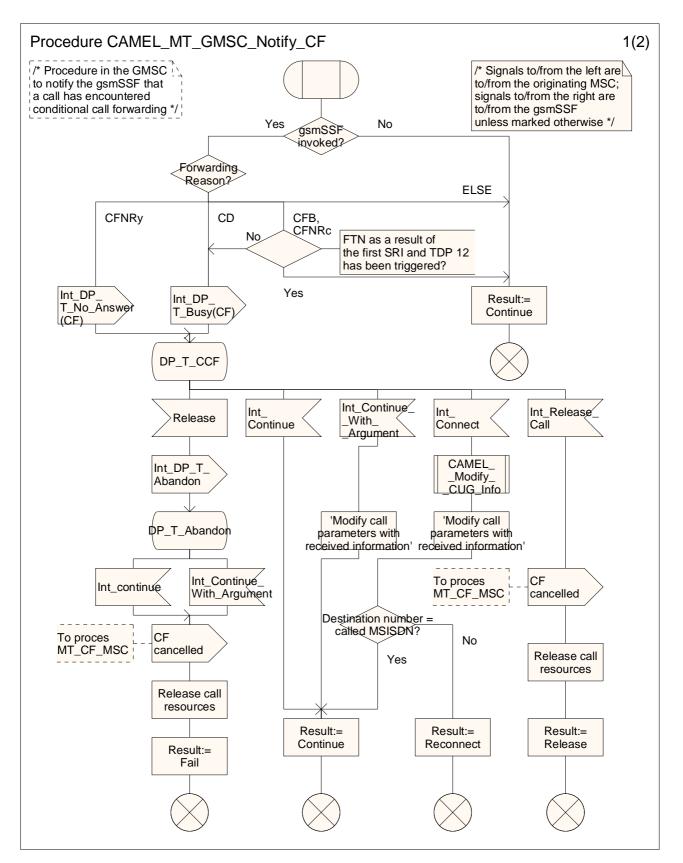


Figure 4.53-1: Procedure CAMEL_MT_GMSC_Notify_CF (sheet 1)

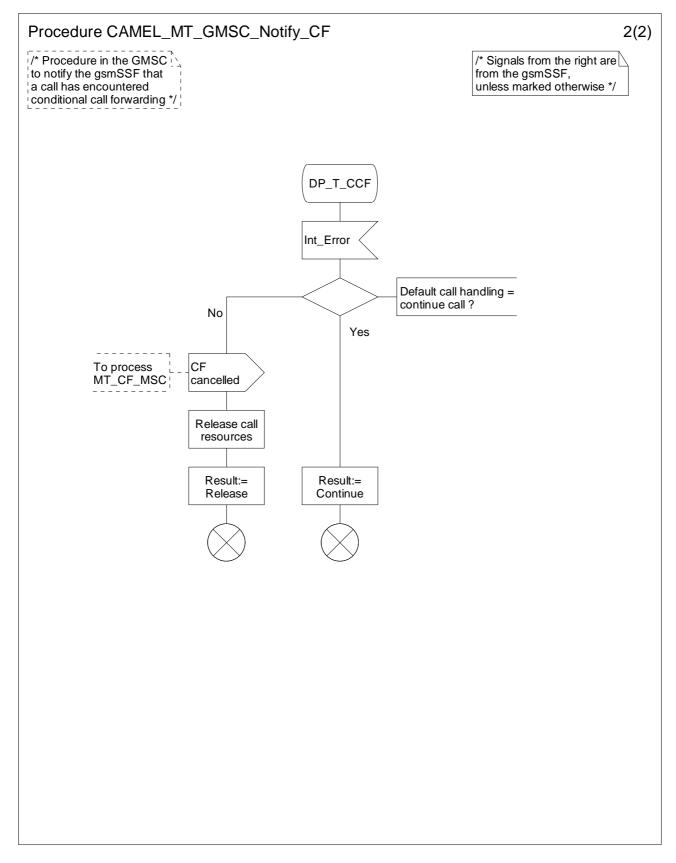


Figure 4.53-2: Procedure CAMEL_MT_GMSC_Notify_CF (sheet 2)

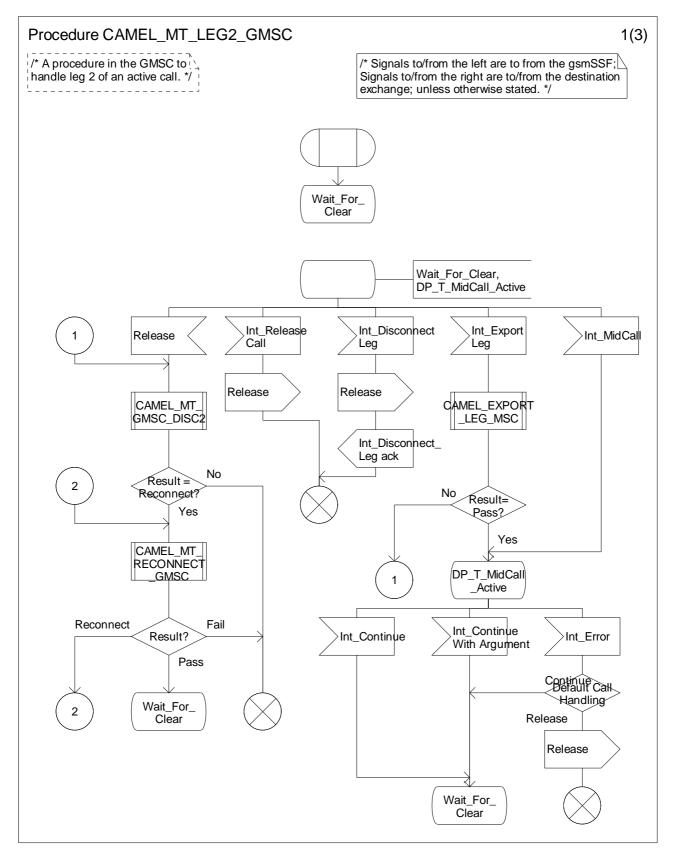


Figure 4.54-1: Procedure CAMEL_MT_LEG2_GMSC (sheet 1)

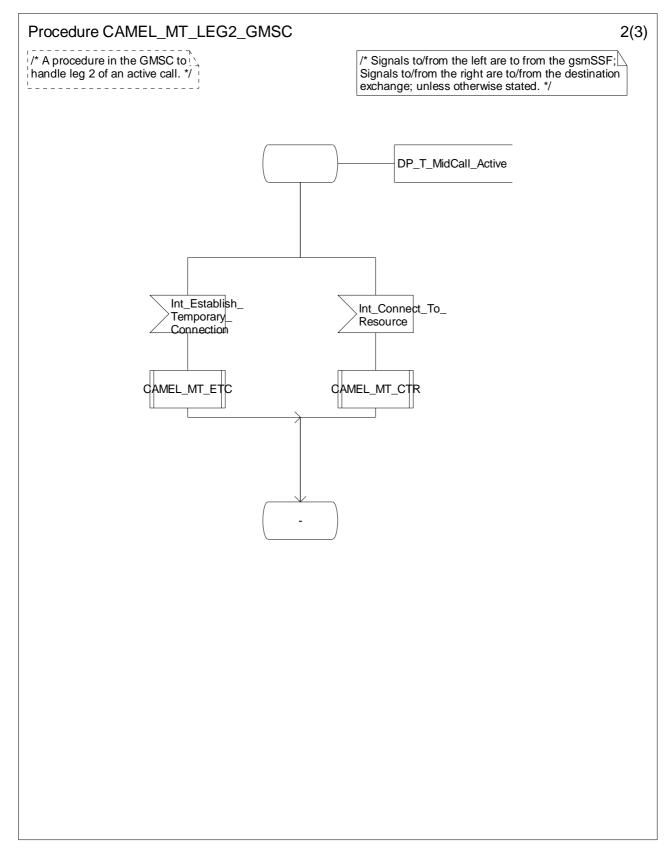


Figure 4.54-2: Procedure CAMEL_MT_LEG2_GMSC (sheet 2)

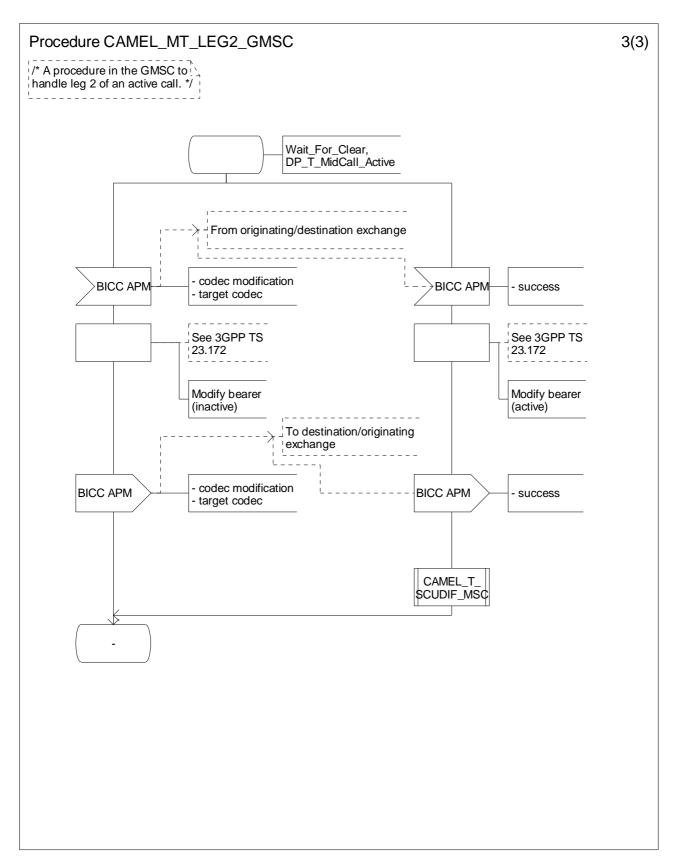


Figure 4.54-3: Procedure CAMEL_MT_LEG2_GMSC (sheet 3)

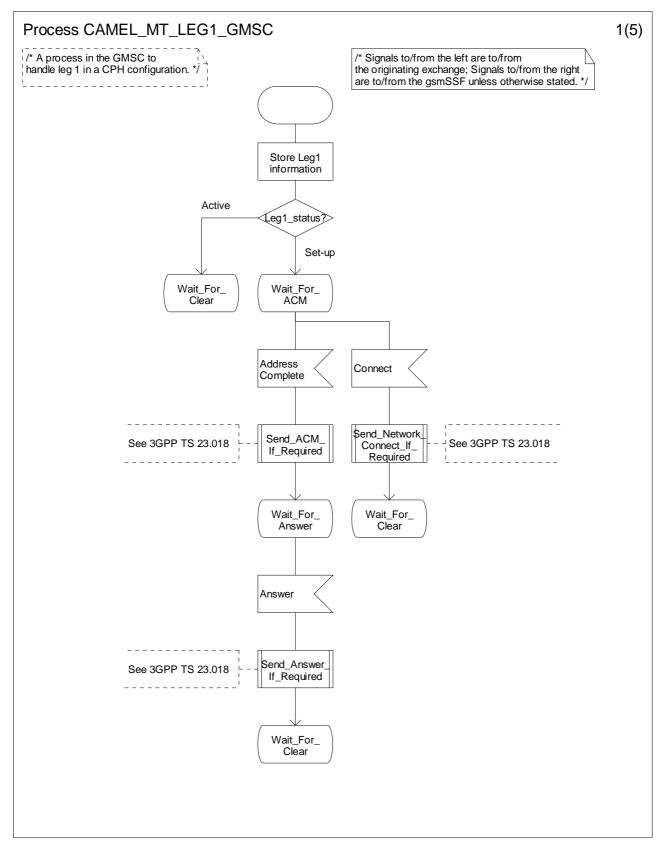


Figure 4.55-1: Process CAMEL_MT_LEG1_GMSC (sheet 1)

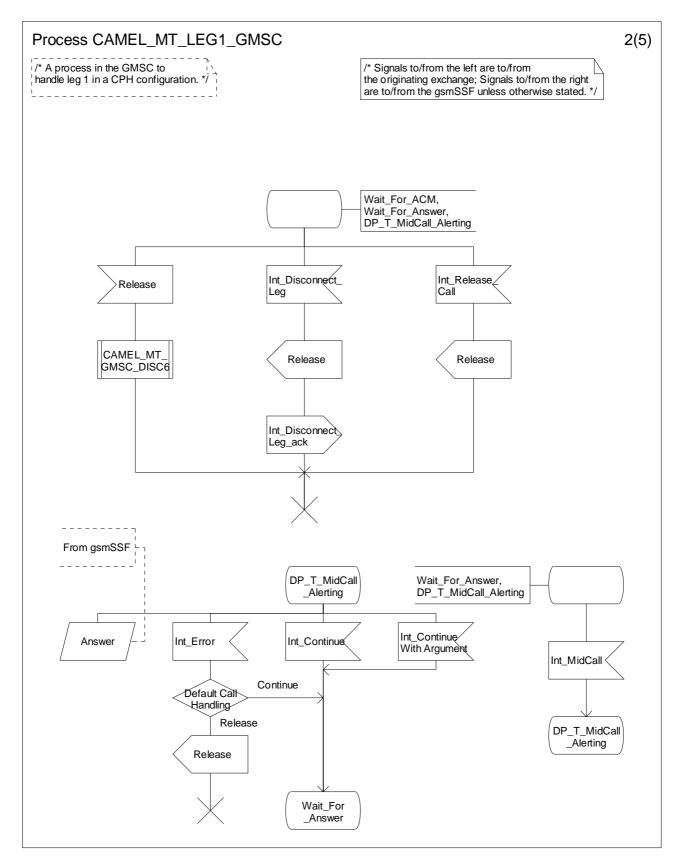


Figure 4.55-2: Process CAMEL_MT_LEG1_GMSC (sheet 2)

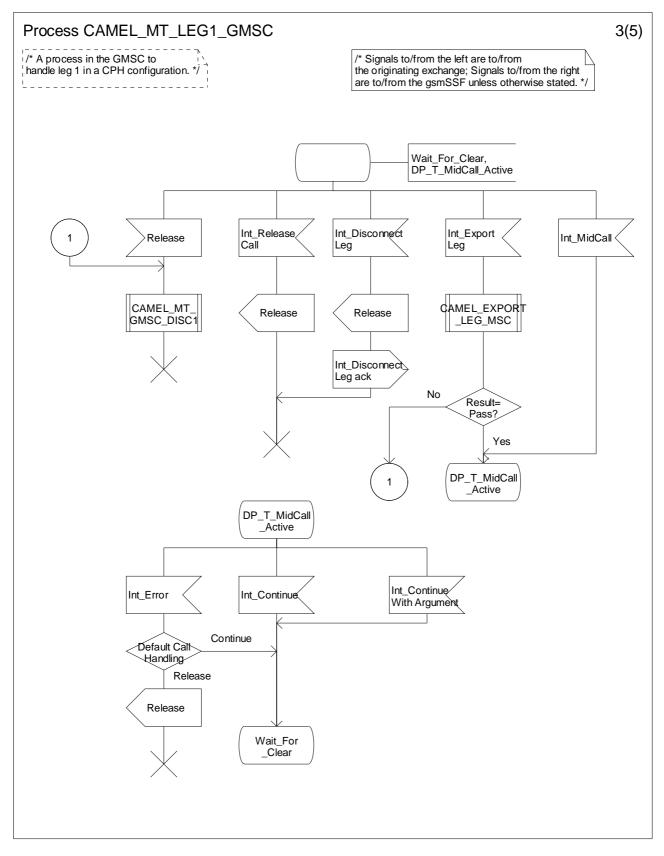


Figure 4.55-3: Process CAMEL_MT_LEG1_GMSC (sheet 3)

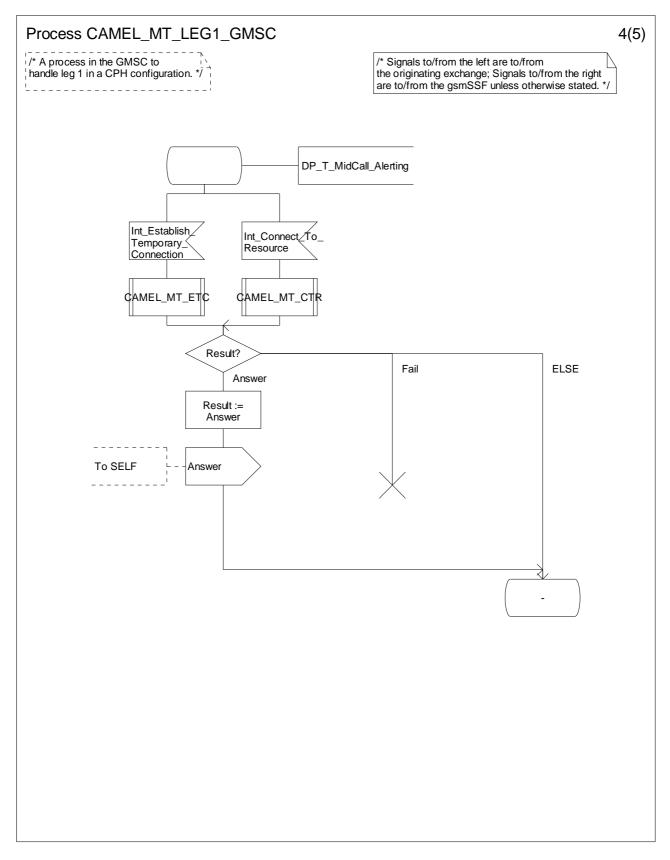


Figure 4.55-4: Process CAMEL_MT_LEG1_GMSC (sheet 4)

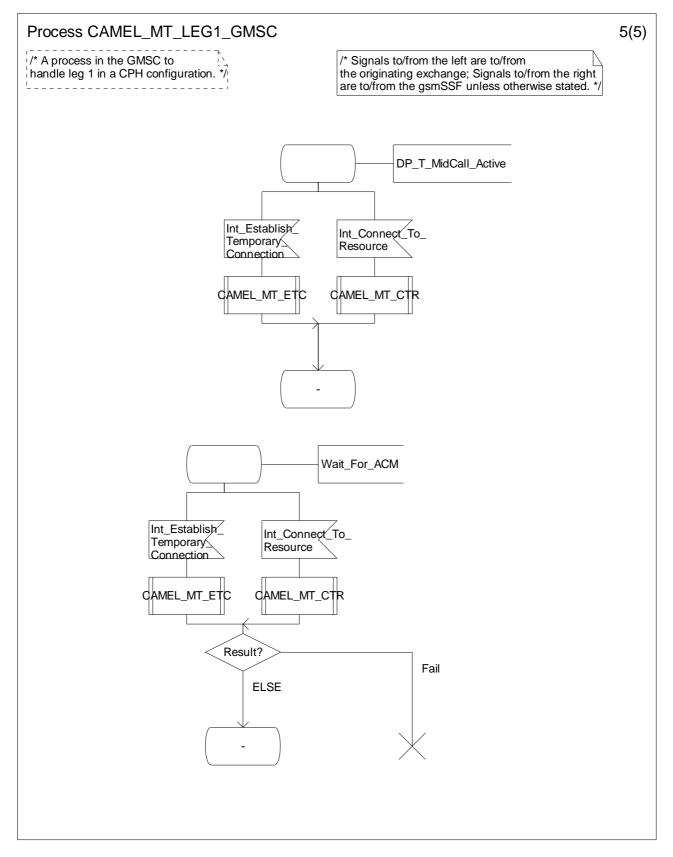


Figure 4.55-5: Process CAMEL_MT_LEG1_GMSC (sheet 5)

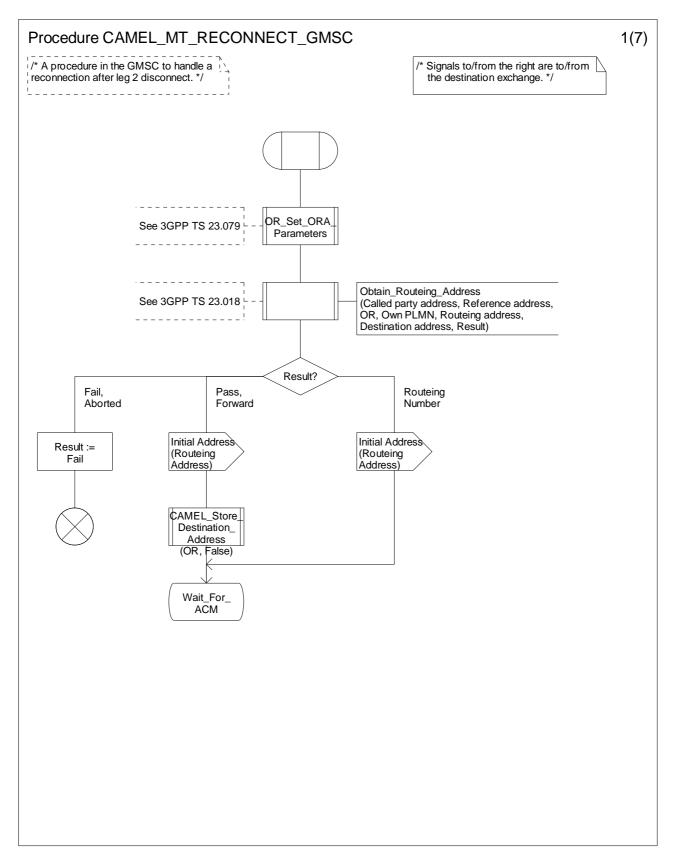


Figure 4.56-1: Procedure CAMEL_MT_RECONNECT_GMSC (sheet 1)

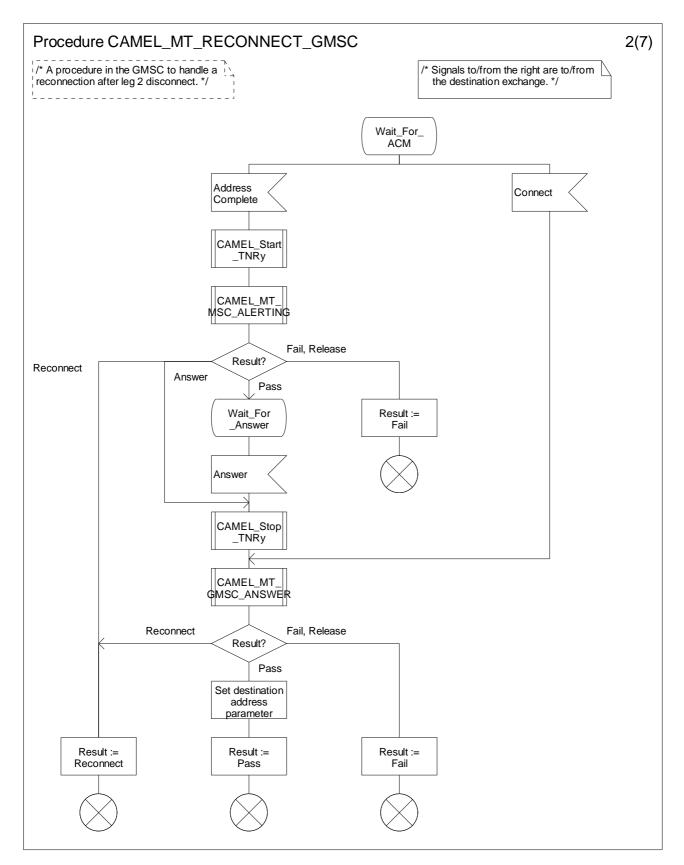


Figure 4.56-2: Procedure CAMEL_MT_RECONNECT_GMSC (sheet 2)

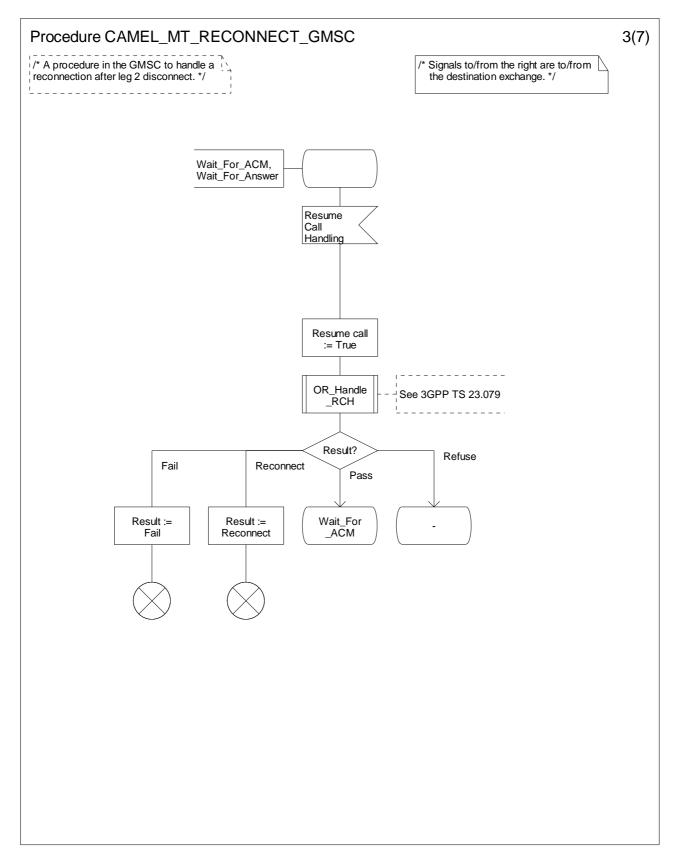


Figure 4.56-3: Procedure CAMEL_MT_RECONNECT_GMSC (sheet 3)

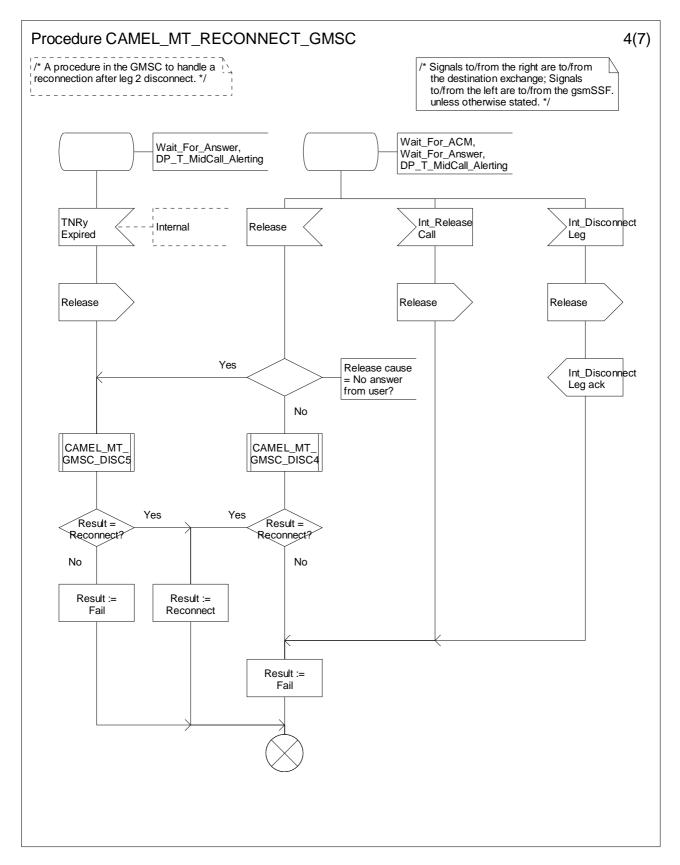


Figure 4.56-4: Procedure CAMEL_MT_RECONNECT_GMSC (sheet 4)

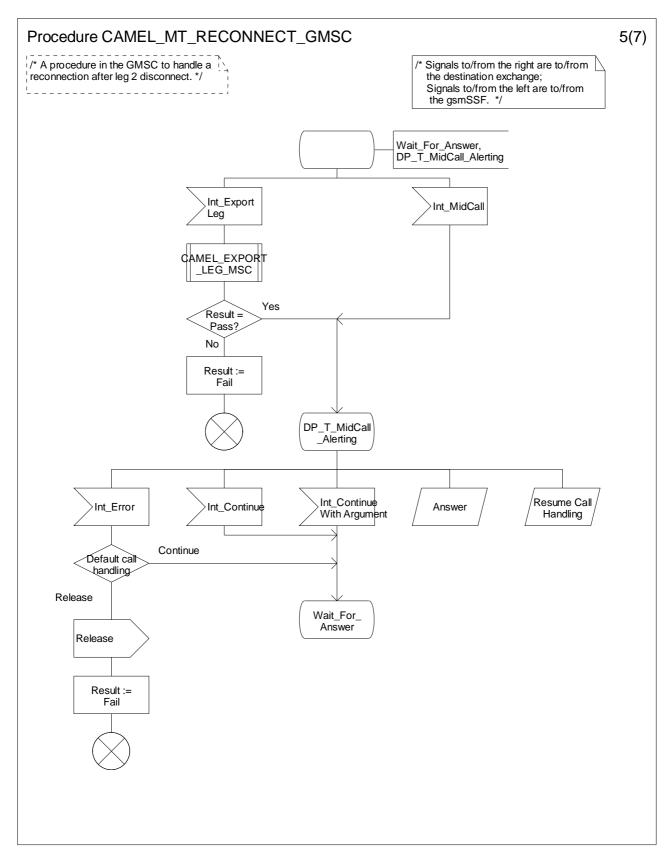


Figure 4.56-5: Procedure CAMEL_MT_RECONNECT_GMSC (sheet 5)

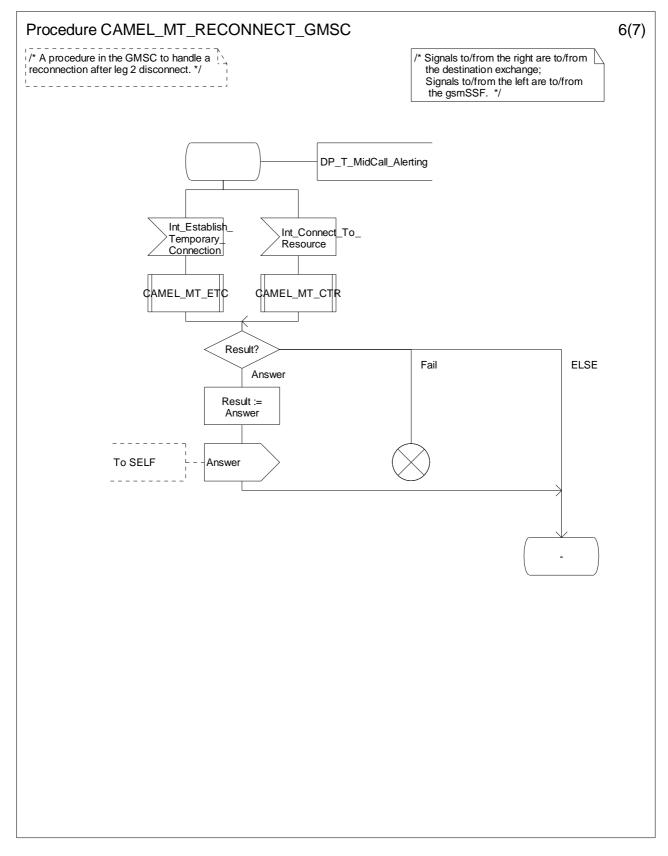


Figure 4.56-6: Procedure CAMEL_MT_RECONNECT_GMSC (sheet 6)

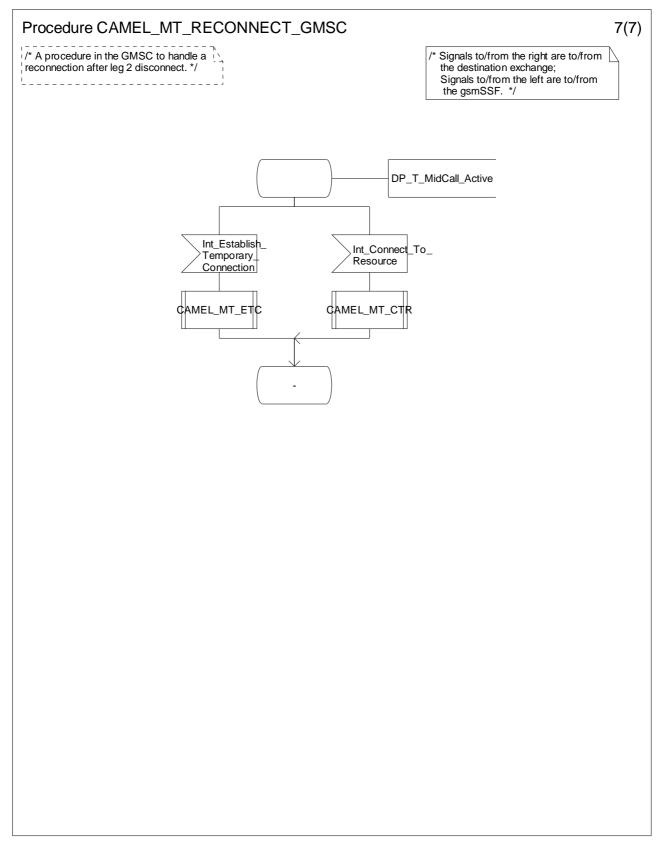


Figure 4.56-7: Procedure CAMEL_MT_RECONNECT_GMSC (sheet 7)

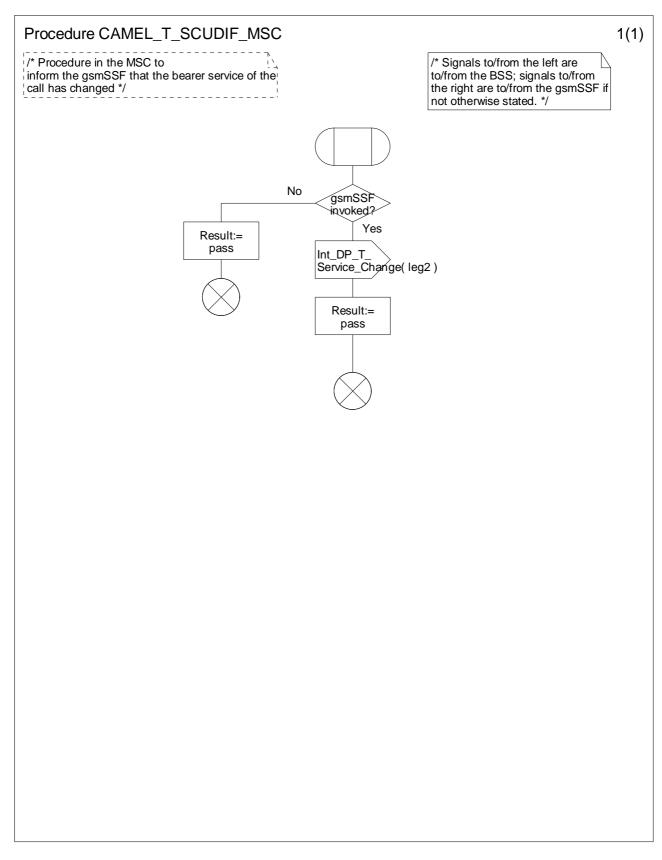


Figure 4.57-1: Procedure CAMEL_T_SCUDIF_MSC (sheet 1)

4.5.3.2 Retrieval of routeing information in the HLR

The functional behaviour of the HLR is specified in 3GPP TS 23.018 [12]. The procedures specific to CAMEL are specified in this subclause:

- Procedure CAMEL_HLR_INIT;
- Procedure CAMEL_CSI_Check_HLR;
- Procedure CAMEL_O_CSI_CHECK_HLR;
- Procedure CAMEL_D_CSI_CHECK_HLR;
- Procedure CAMEL_T_CSI_CHECK_HLR;
- Procedure CAMEL_CHECK_SII2_CDTI.

The procedure CAMEL_Provide_Subscriber_Info is specified in subclause 4.5.9.

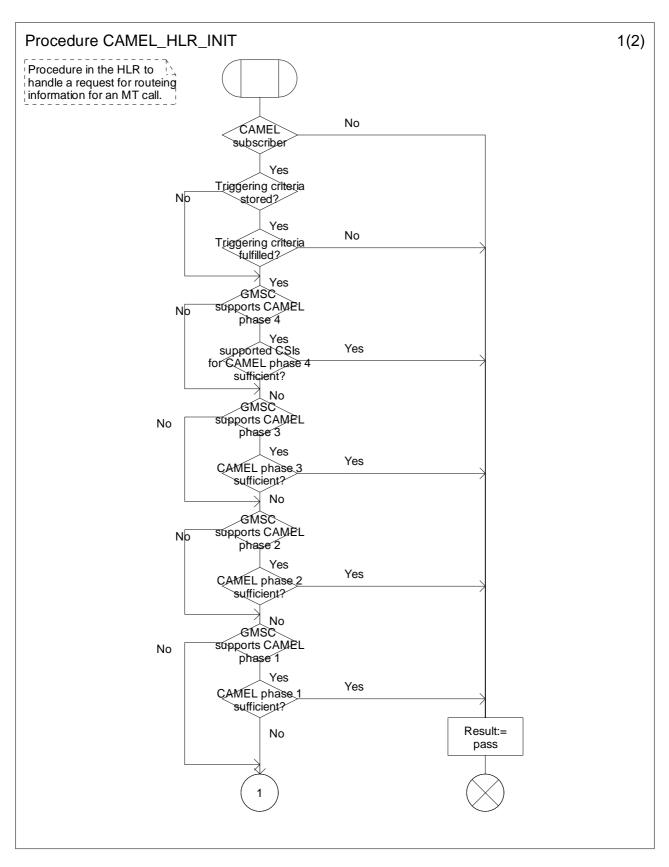


Figure 4.58-1: Procedure CAMEL_HLR_INIT (sheet 1)

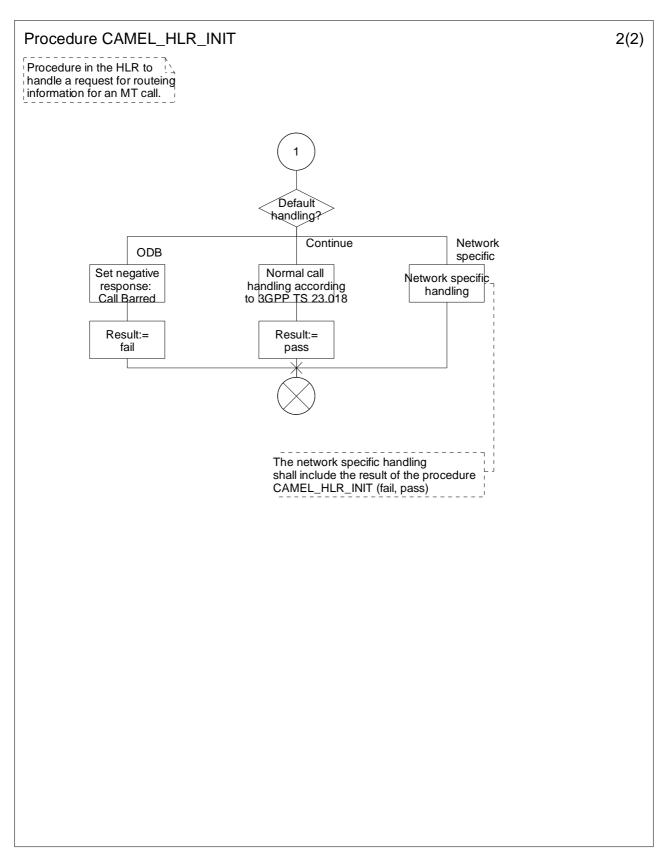


Figure 4.58-2: Procedure CAMEL_HLR_INIT (sheet 2)

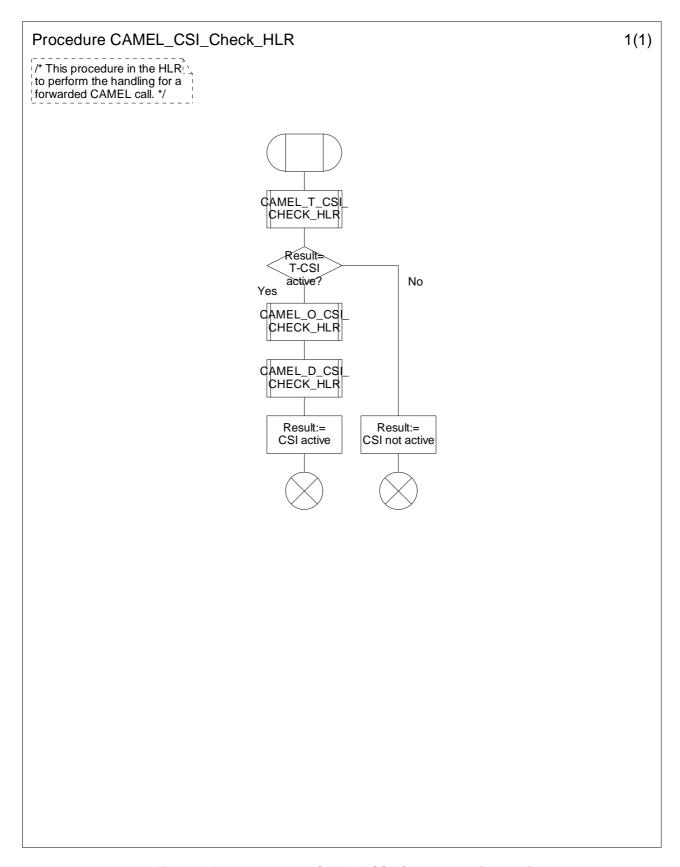


Figure 4.59-1: Procedure CAMEL_CSI_Check_HLR (sheet 1)

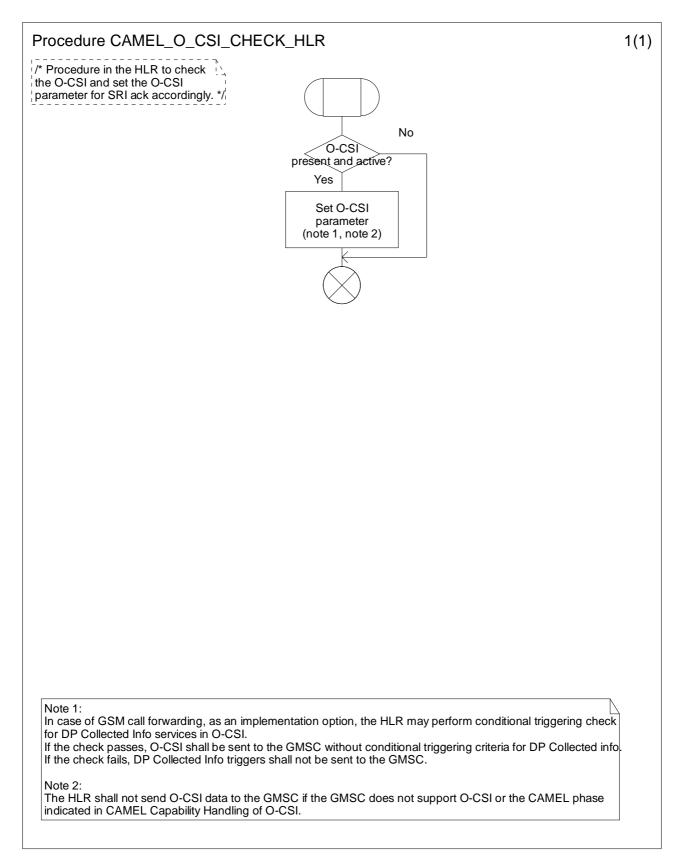


Figure 4.60-1: Procedure CAMEL_O_CSI_CHECK_HLR (sheet 1)

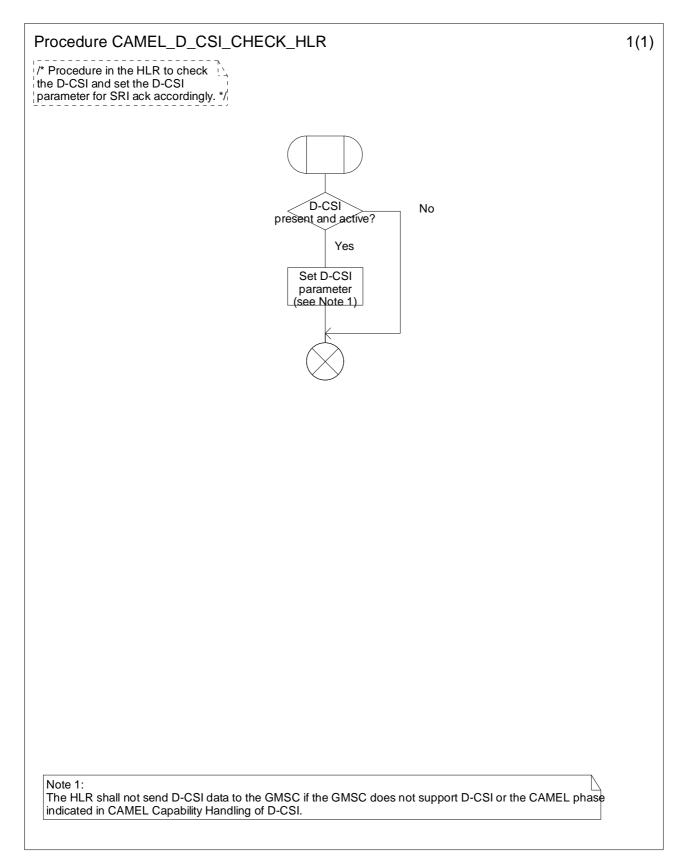


Figure 4.61-1: Procedure CAMEL_D_CSI_CHECK_HLR (sheet 1)

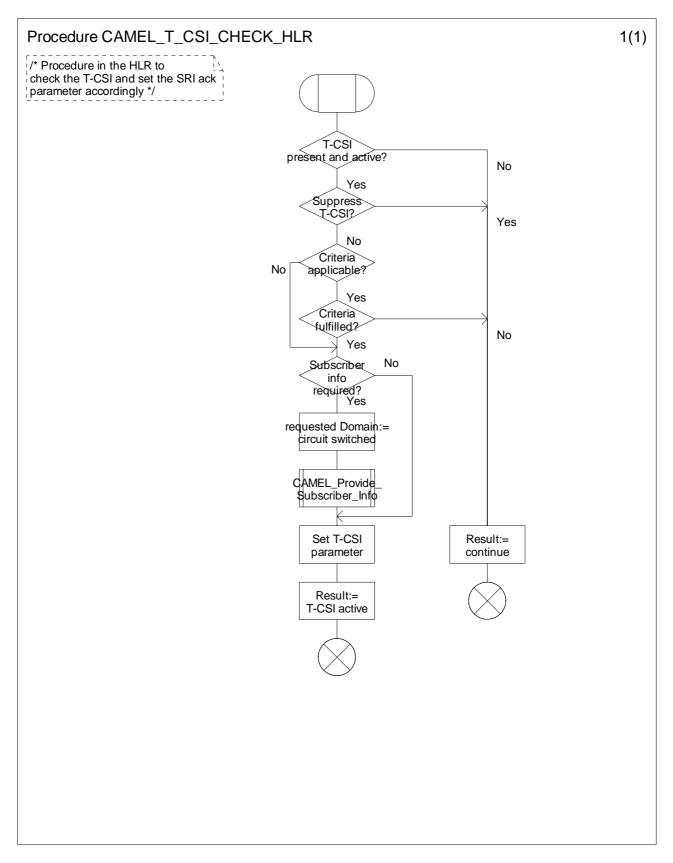


Figure 4.62-1: Procedure CAMEL_T_CSI_CHECK_HLR (sheet 1)

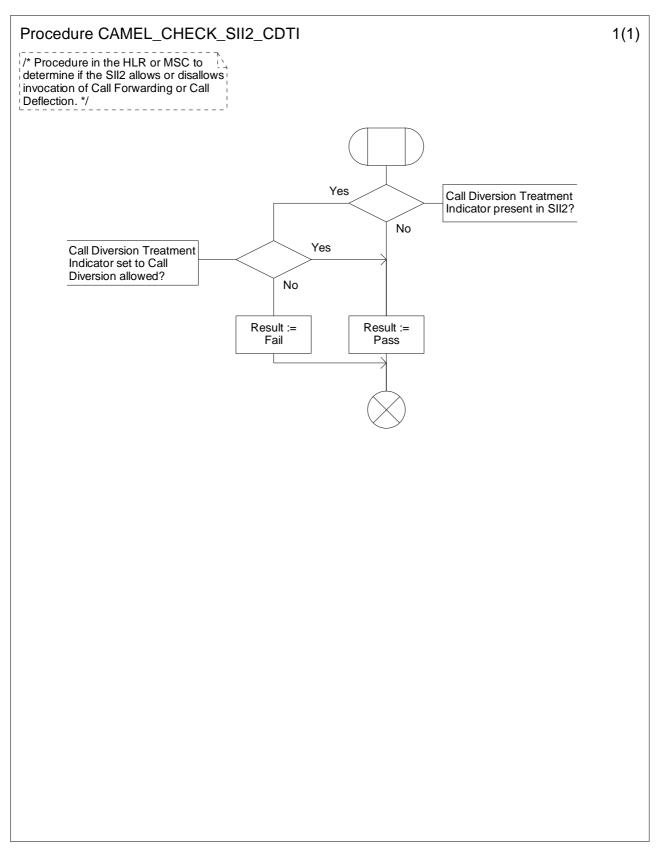


Figure 4.63-1: Procedure CAMEL_CHECK_SII2_CDTI (sheet 1)

4.5.3.3 Handling of provide roaming number request in the VLR

The functional behaviour of the VLR is specified in 3GPP TS 23.018 [12]. The procedure specific to CAMEL is specified in this subclause:

- Procedure CAMEL_SET_SOA.

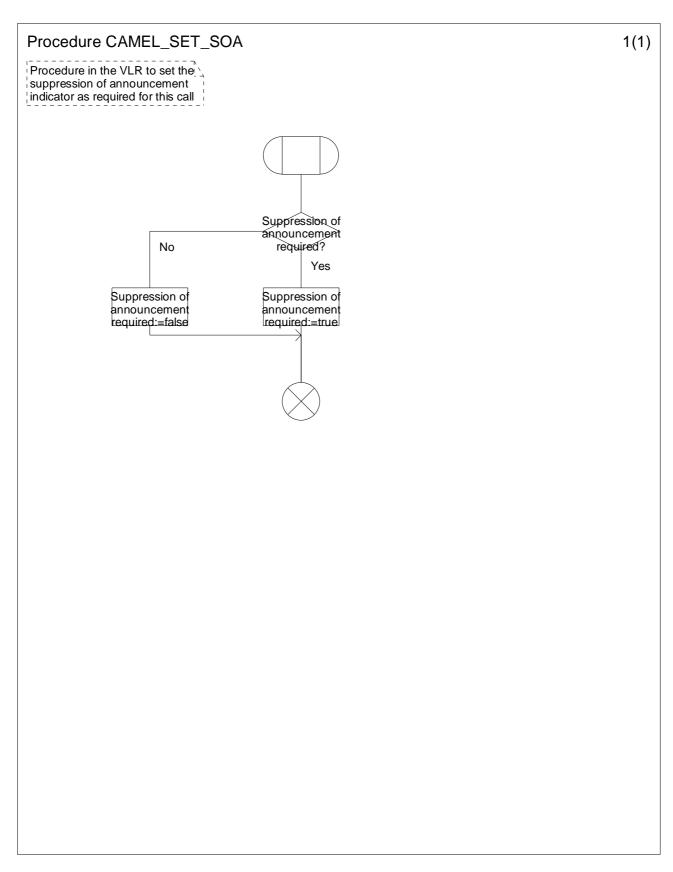


Figure 4.64-1: Procedure CAMEL_SET_SOA (sheet 1)

4.5.4 Handling of mobile terminating calls

4.5.4.1 Handling of mobile terminating calls in the terminating VMSC

The functional behaviour of the terminating VMSC is specified in 3GPP TS 23.018 [12].

The behaviour specific to CAMEL is:

- the inclusion of the O-CSI and/or D-CSI parameter in the Perform Call Forwarding information flow sent to the process MT_CF_MSC if O-CSI and/or D-CSI was received in the Send Info For Incoming Call ack information flow;
- the requirement to suppress the connection of announcements or tones if the VLR includes the suppression of announcements parameter in the Send Info For Incoming Call negative response information flow.

The processes and procedures specific to CAMEL are specified in this subclause:

- Procedure CAMEL_ICH_VLR;
- Procedure CAMEL_O_CSI_Check_VLR;
- Procedure CAMEL_D_CSI_Check_VLR;
- Procedure CAMEL_VT_CSI_Check_VLR;
- Procedure CAMEL_ICH_MSC_INIT;
- Procedure CAMEL_MT_VMSC_Notify_CF;
- Procedure CAMEL_ICH_LEG2_MSC;
- Procedure CAMEL_ICH_LEG2_CF_MSC;
- Process CAMEL_ICH_LEG1_MSC;
- Procedure CAMEL_ICH_RECONNECT_MSC;
- Process CAMEL_T_CHANGE_OF_POSITION_MSC.

The procedure CAMEL_ICH_LEG2_MSC supervises the terminating party only. The procedure CAMEL_ICH_LEG2_CF_MSC supervises the forwarded-to party only. The process CAMEL_ICH_LEG1_MSC supervises the originating party only. Hence, signals from the BSS are received by the procedure CAMEL_ICH_LEG2_MSC, signals from the destination exchange are received by the procedure CAMEL_ICH_LEG2_CF_MSC and signals from the originating exchange are received by the process CAMEL_ICH_LEG1_MSC.

4.5.4.1.1 Action of the VMSC in procedure CAMEL_MT_VMSC_Notify_CF

The Forwarding reason is taken from the Complete Call information flow from the VLR.

The Int_DP_T_No_Answer signal and Int_DP_T_Busy signal include a parameter to indicate that the call has encountered conditional call forwarding. The gsmSSF will transfer this parameter to the Event Report BCSM information flow which it sends to the gsmSCF.

4.5.4.1.2 Action of MSC on receipt of Int_Disconnect_Leg (Leg 2)

If the MSC receives Int_Disconnect_Leg (Leg 2) signal from the gsmSSF, in response to an Initial DP information flow, the MSC will continue the handling of the calling party (Leg1) without routeing the call to a destination.

4.5.4.1.3 Procedure CAMEL_ICH_LEG2_MSC

The Int_DTMF_Digit_Received information flow is received from an internal process in the MSC that receives DTMF signalling from the MS. The handling of the internal process that receives DTMF signalling is out of scope of the present document. The playing of the received DTMF tones to the other parties in the call segment is out of scope of the present document.

4.5.4.1.4 Process CAMEL_T_CHANGE_OF_POSITION_MSC

The signals HANDOVER COMPLETE and HANDOVER PERFORMED are specified in 3GPP TS 48.008 [39]. Signals RELOCATION REQUEST ACKNOWLEDGE, LOCATION REPORT and LOCATION REPORTING COMMAND are specified in 3GPP TS 25.413 [33].

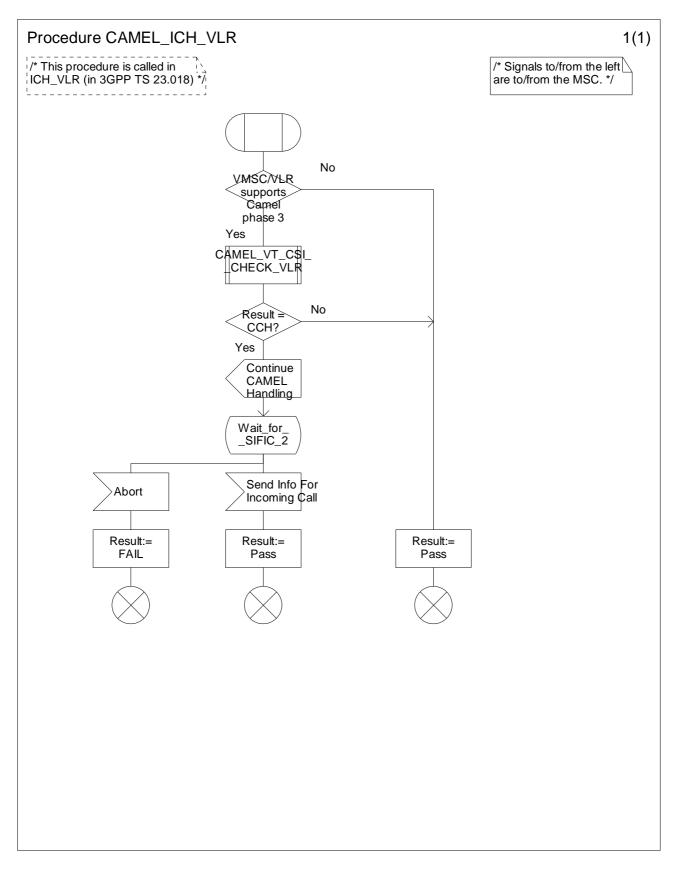


Figure 4.65-1: Procedure CAMEL_ICH_VLR (sheet 1)

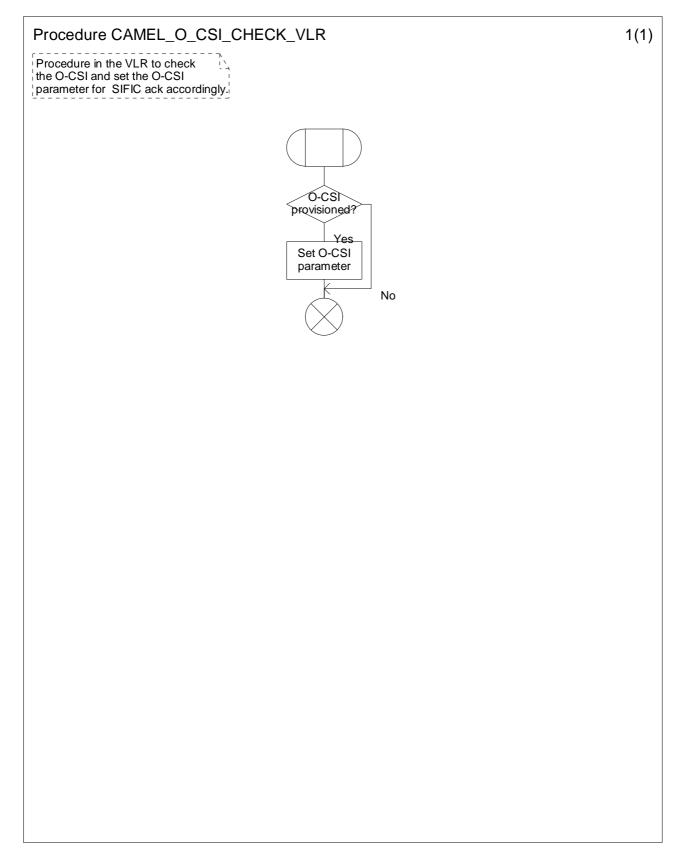


Figure 4.66-1: Procedure CAMEL_O_CSI_Check_VLR (sheet 1)

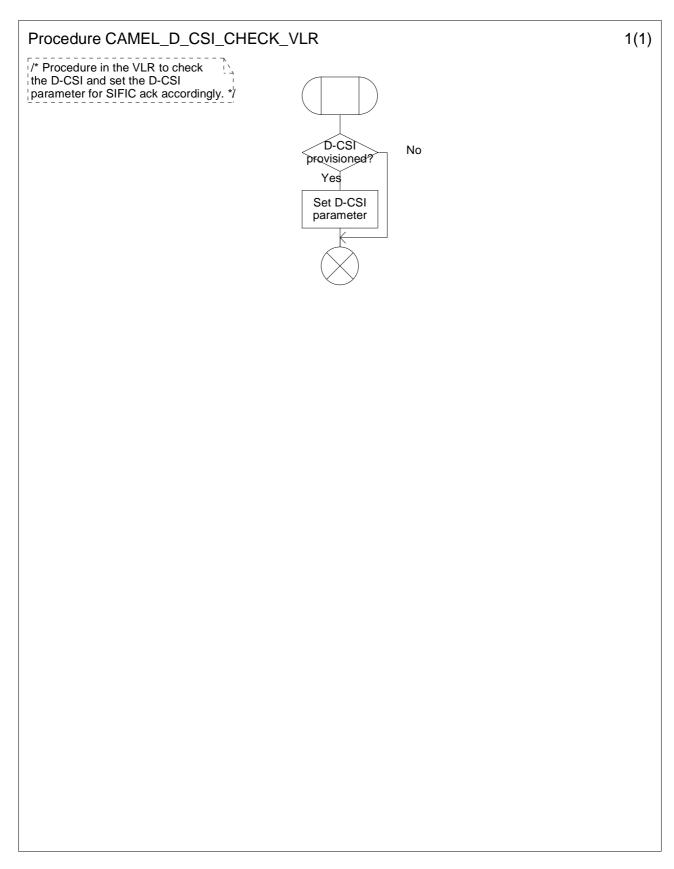


Figure 4.67-1: Procedure CAMEL_D_CSI_Check_VLR (sheet 1)

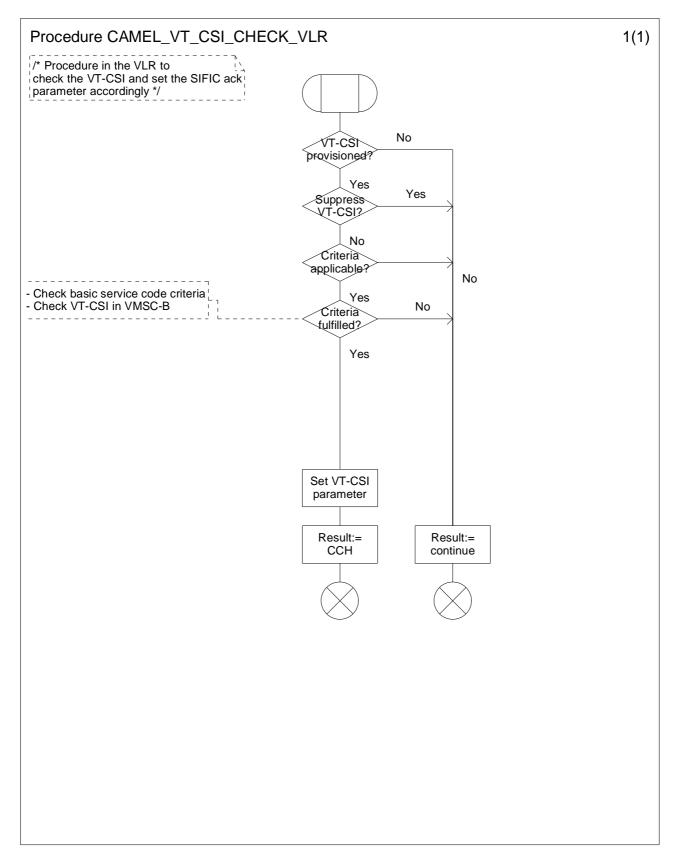


Figure 4.68-1: Procedure CAMEL_VT_CSI_Check_VLR (sheet 1)




Figure 4.69-1: Procedure CAMEL_ICH_MSC_INIT (sheet 1)

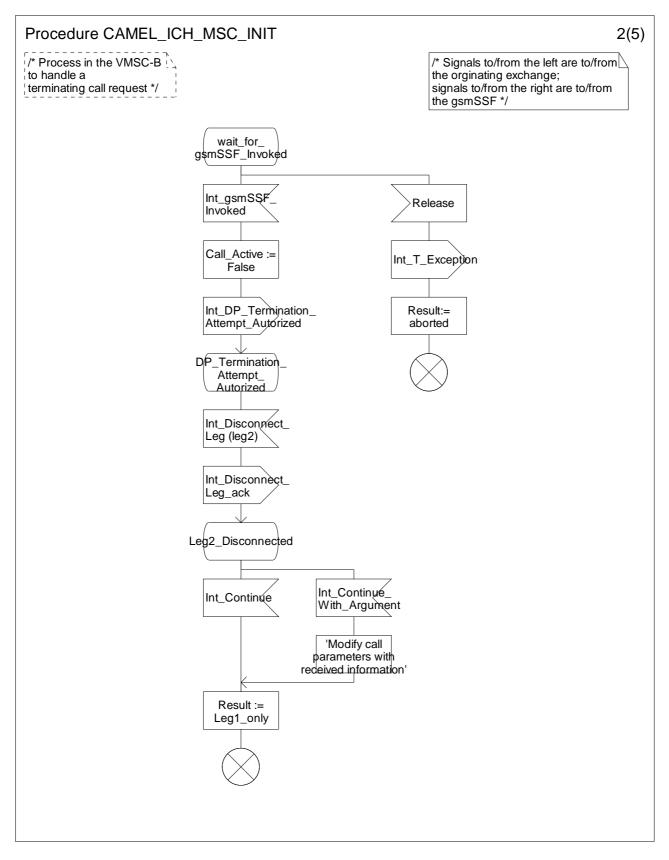


Figure 4.69-2: Procedure CAMEL_ICH_MSC_INIT (sheet 2)

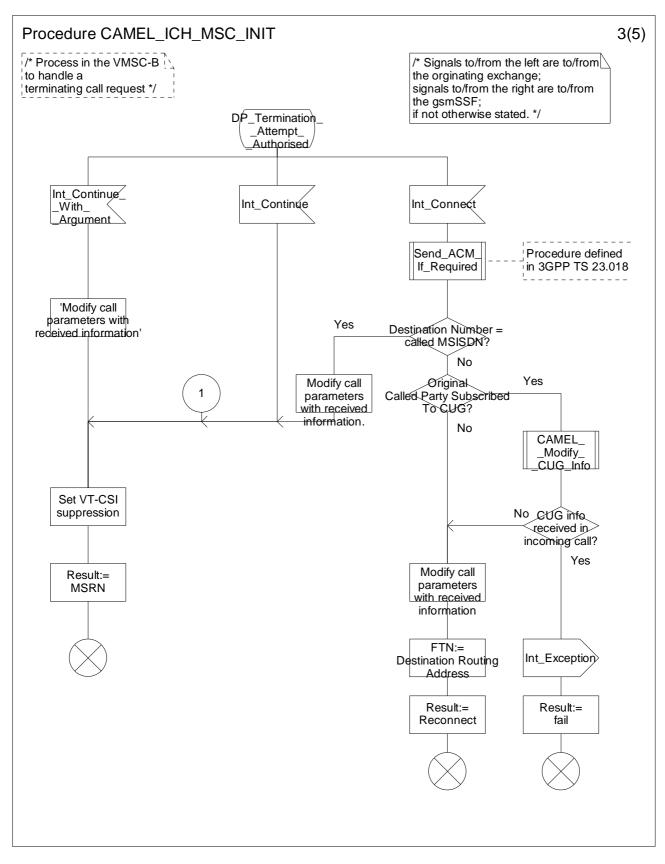


Figure 4.69-3: Procedure CAMEL_ICH_MSC_INIT (sheet 3)

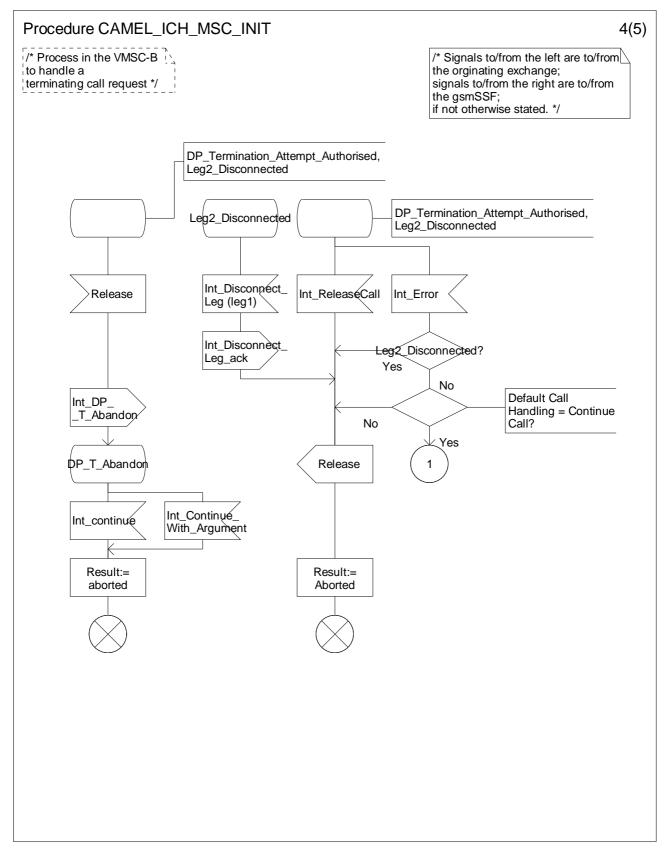


Figure 4.69-4: Procedure CAMEL_ICH_MSC_INIT (sheet 4)

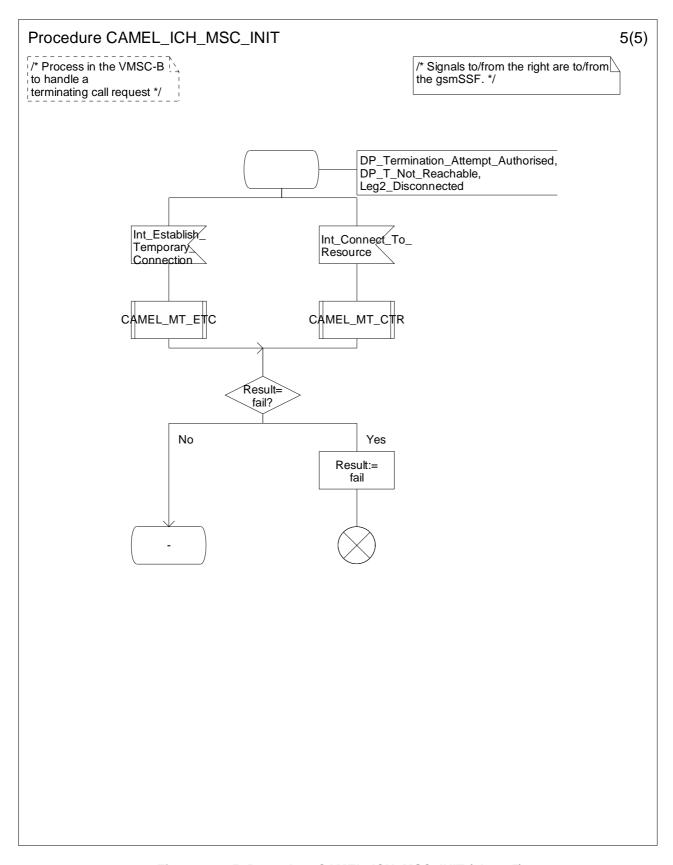


Figure 4.69-5: Procedure CAMEL_ICH_MSC_INIT (sheet 5)

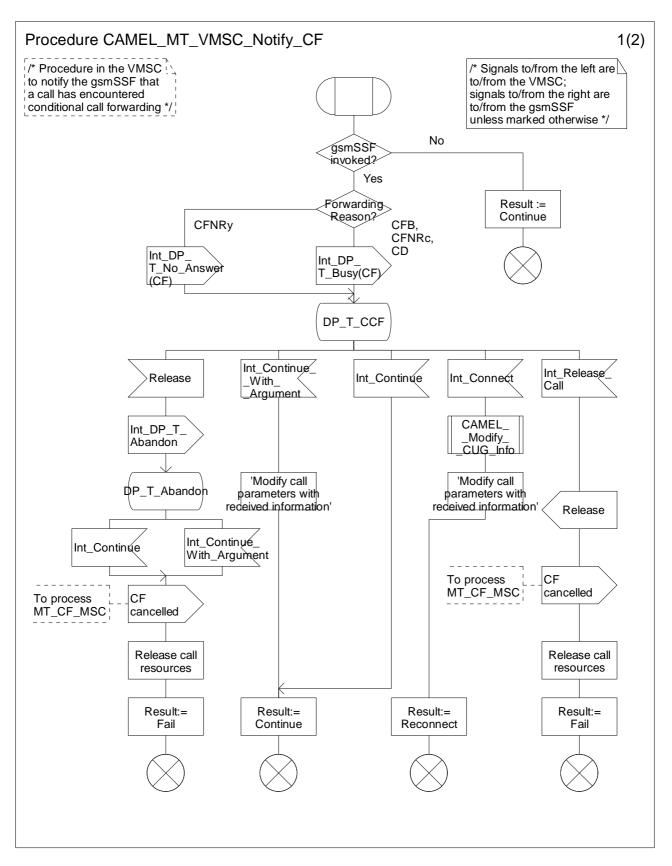


Figure 4.70-1: Procedure CAMEL_MT_VMSC_Notify_CF (sheet 1)

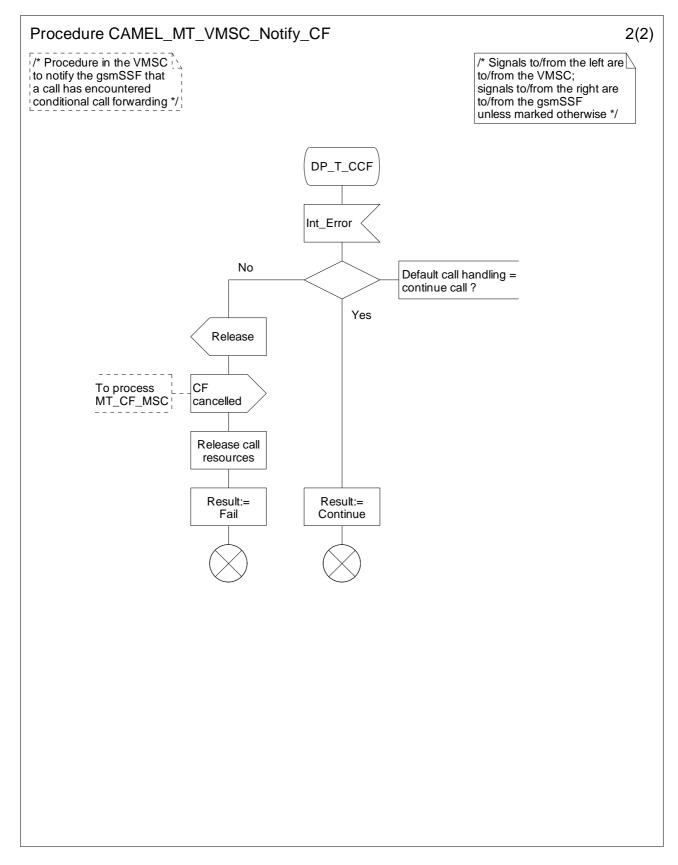


Figure 4.70-2: Procedure CAMEL_MT_VMSC_Notify_CF (sheet 2)

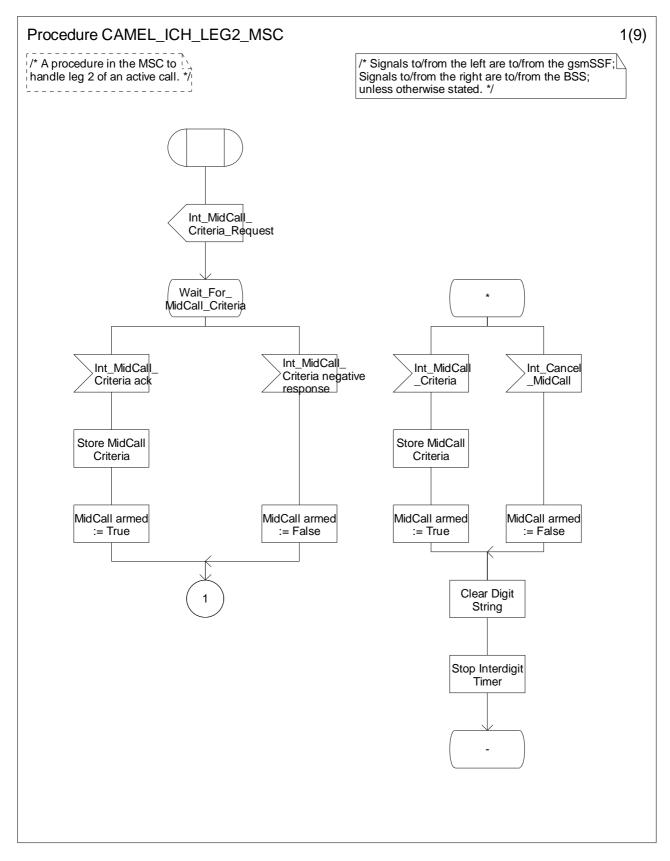


Figure 4.71-1: Procedure CAMEL_ICH_LEG2_MSC (sheet 1)

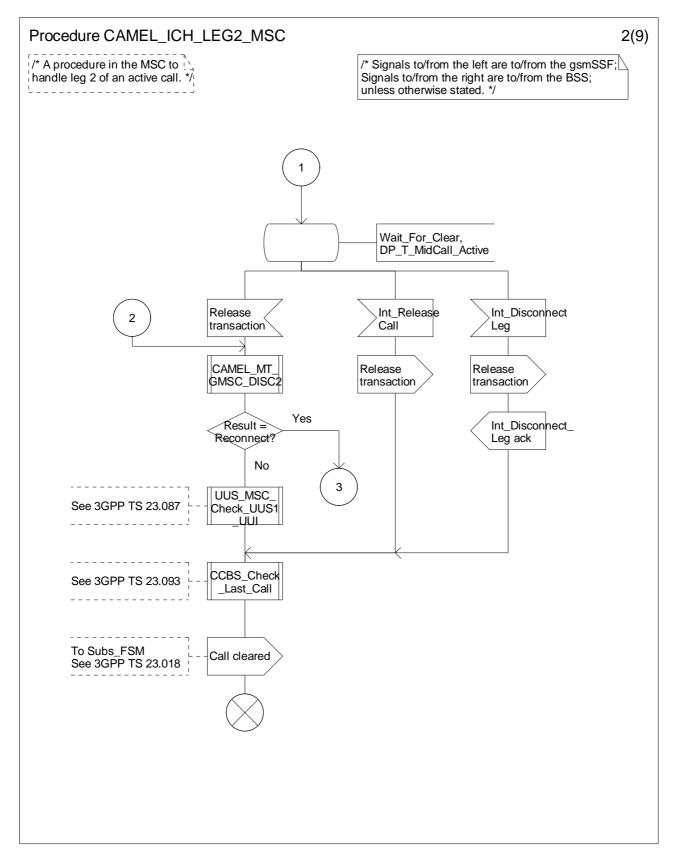


Figure 4.71-2: Procedure CAMEL_ICH_LEG2_MSC (sheet 2)

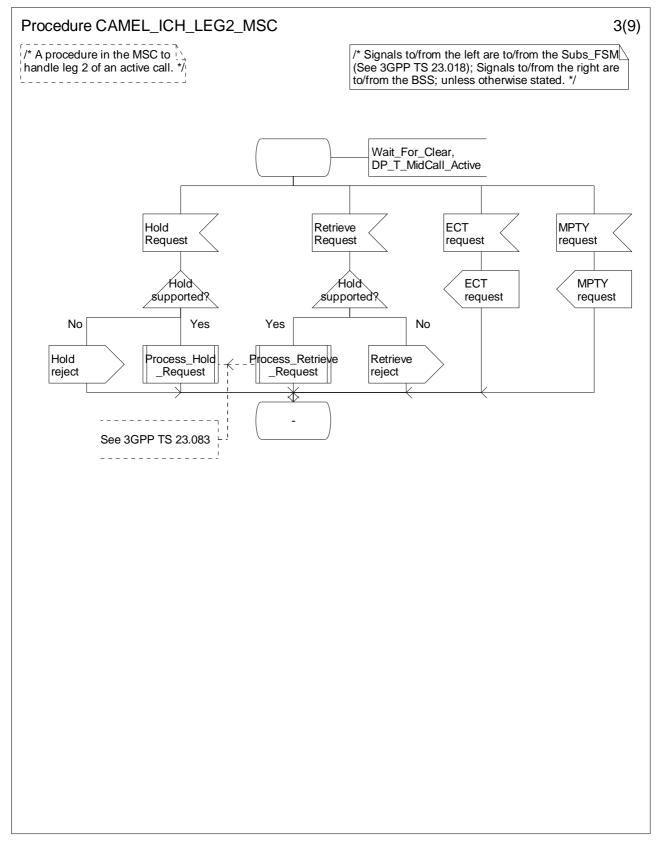


Figure 4.71-3: Procedure CAMEL_ICH_LEG2_MSC (sheet 3)

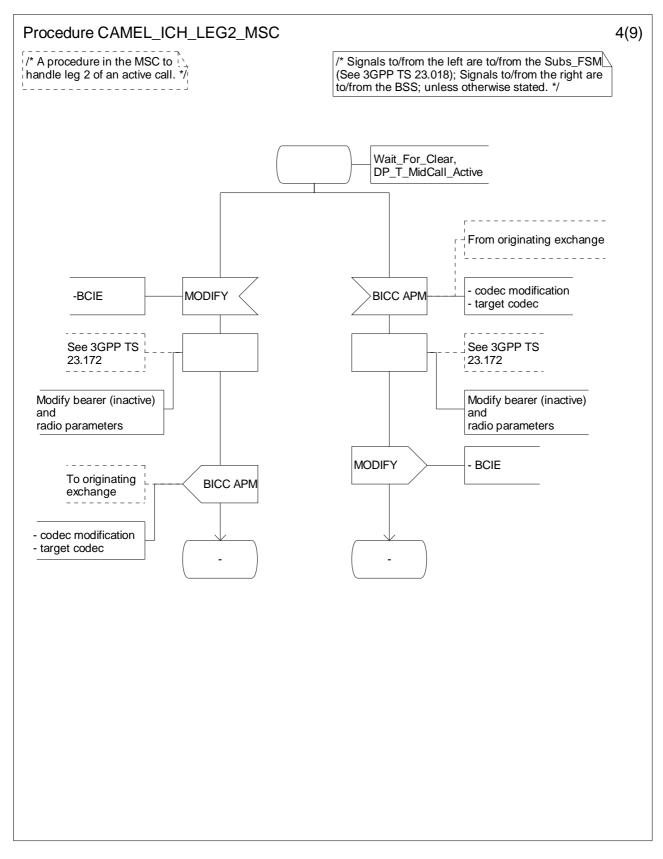


Figure 4.71-4: Procedure CAMEL_ICH_LEG2_MSC (sheet 4)

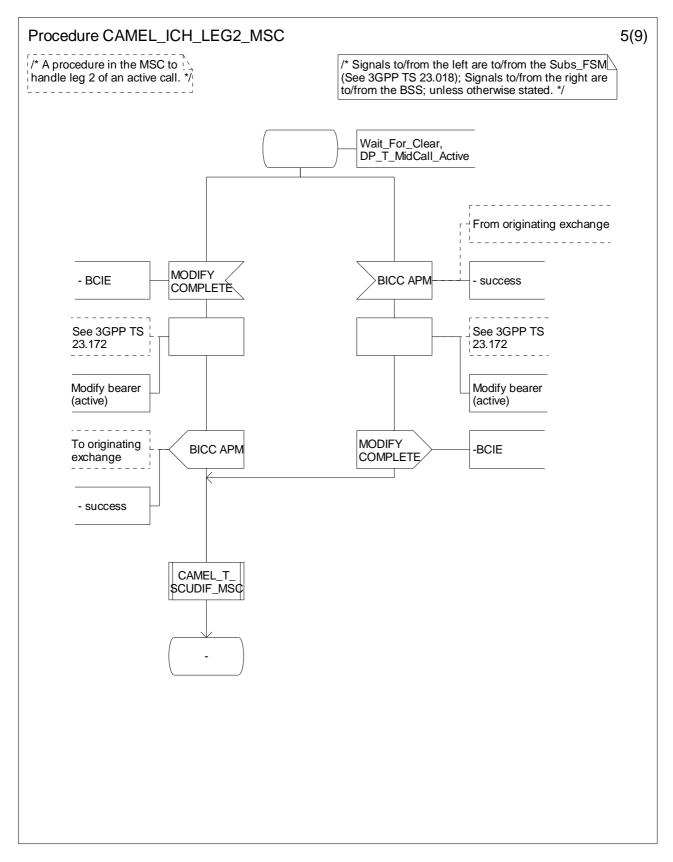


Figure 4.71-5: Procedure CAMEL_ICH_LEG2_MSC (sheet 5)

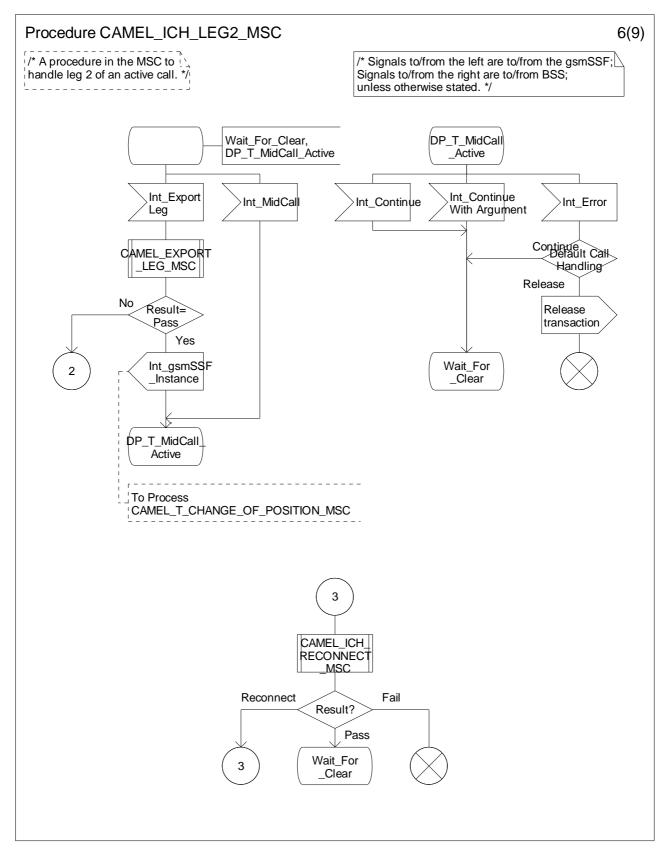


Figure 4.71-6: Procedure CAMEL_ICH_LEG2_MSC (sheet 6)

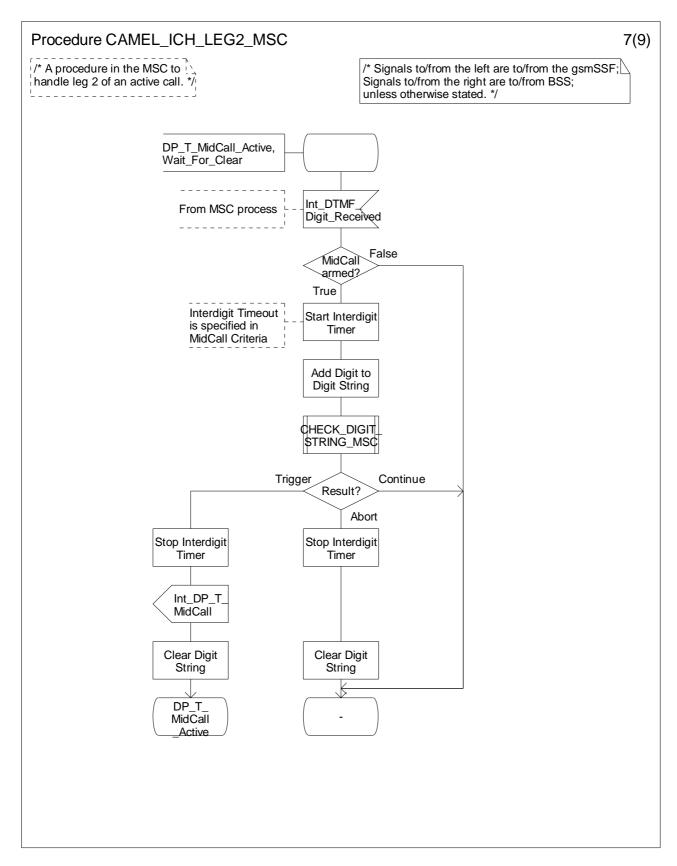


Figure 4.71-7: Procedure CAMEL_ICH_LEG2_MSC (sheet 7)

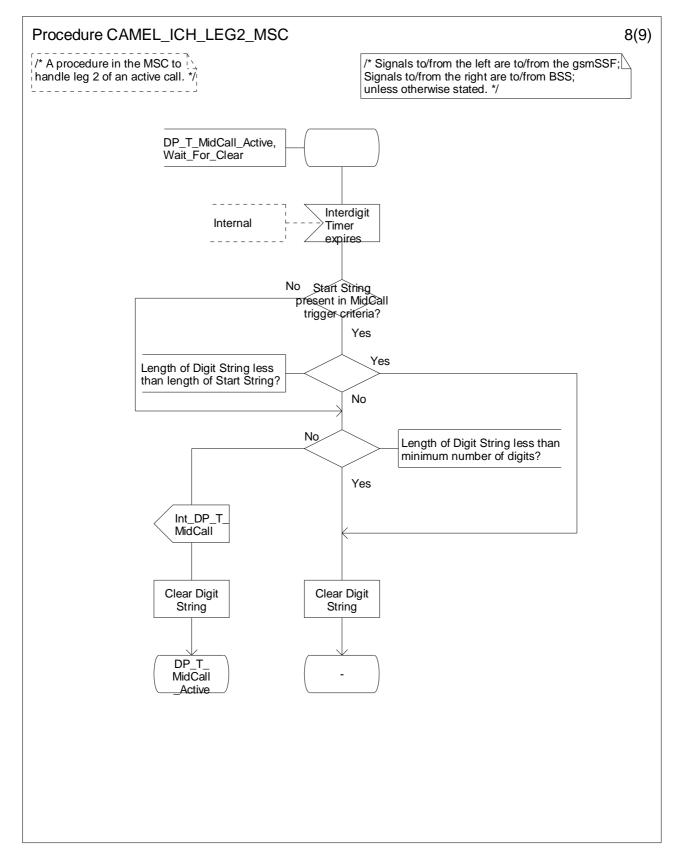


Figure 4.71-8: Procedure CAMEL_ICH_LEG2_MSC (sheet 8)

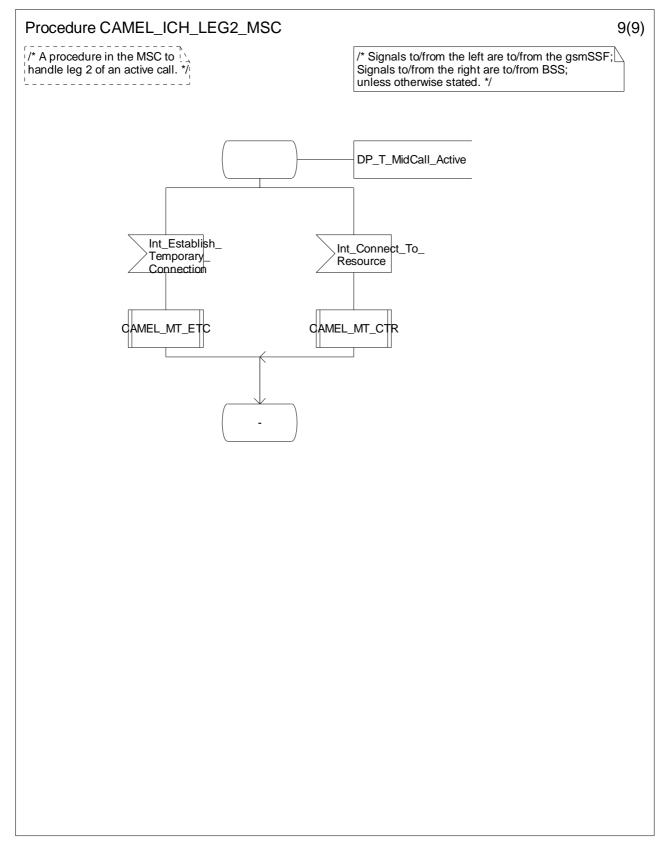


Figure 4.71-9: Procedure CAMEL_ICH_LEG2_MSC (sheet 9)

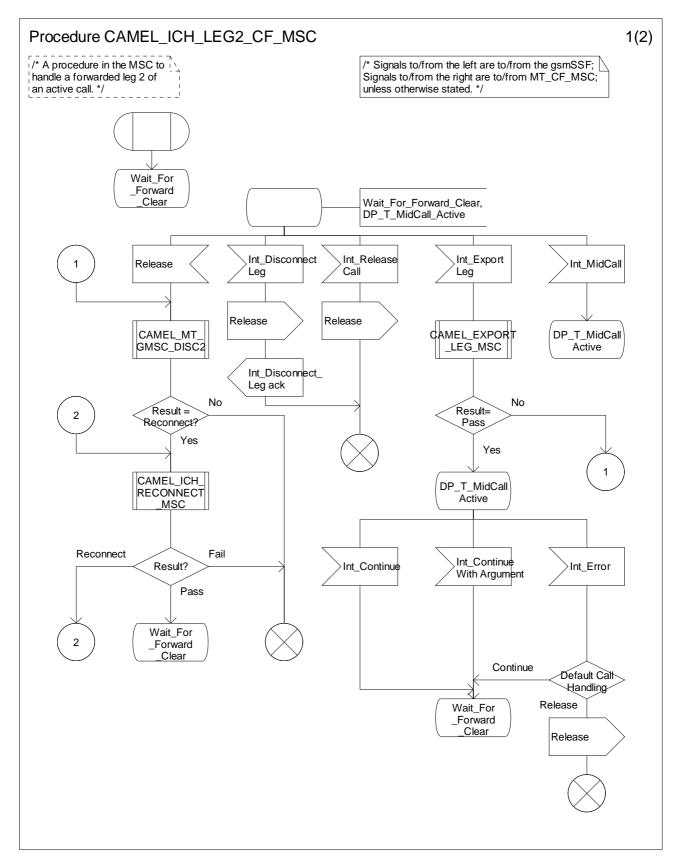


Figure 4.72-1: Process CAMEL_ICH_LEG2_CF_MSC (sheet 1)

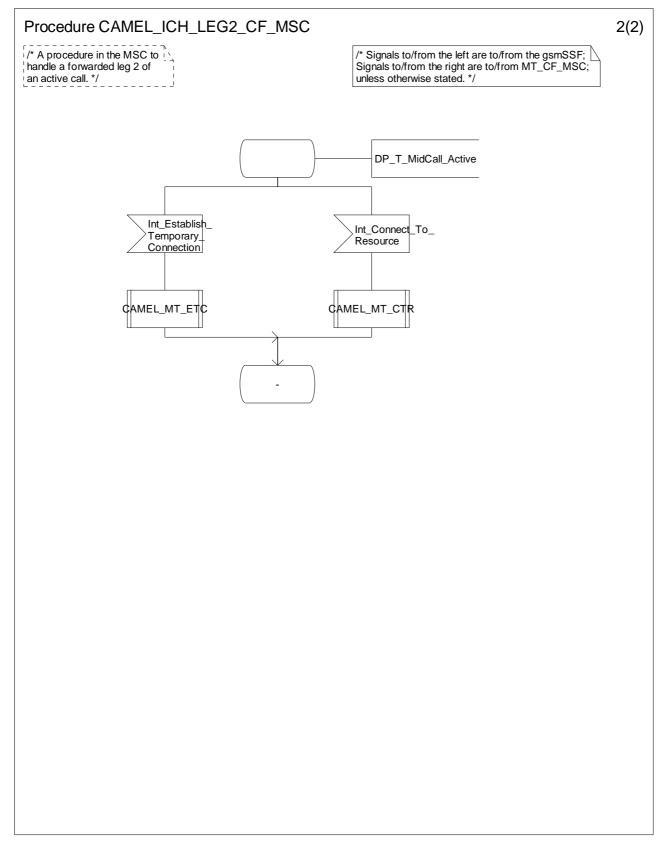


Figure 4.72-2: Process CAMEL_ICH_LEG2_CF_MSC (sheet 2)

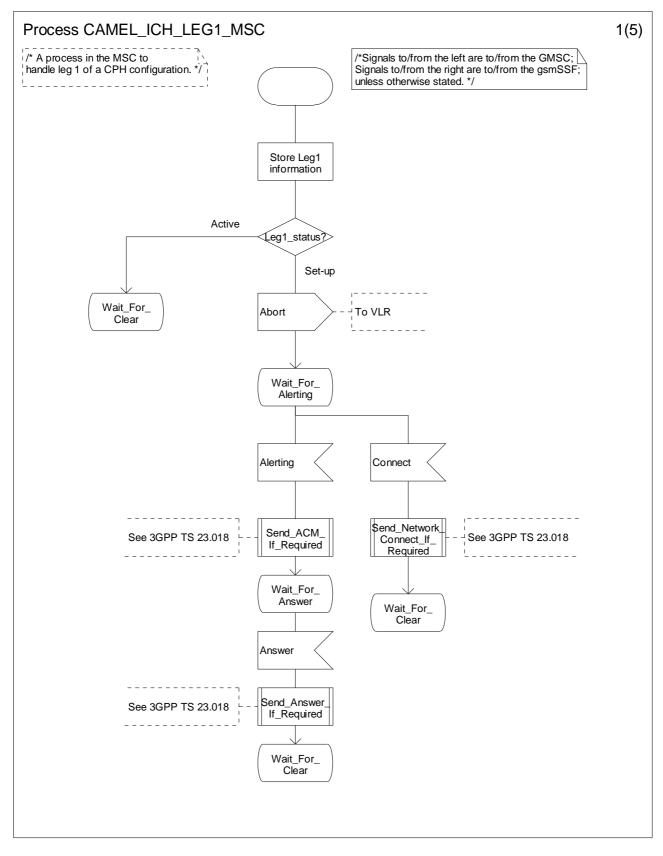


Figure 4.73-1: Process CAMEL_ICH_LEG1_MSC (sheet 1)

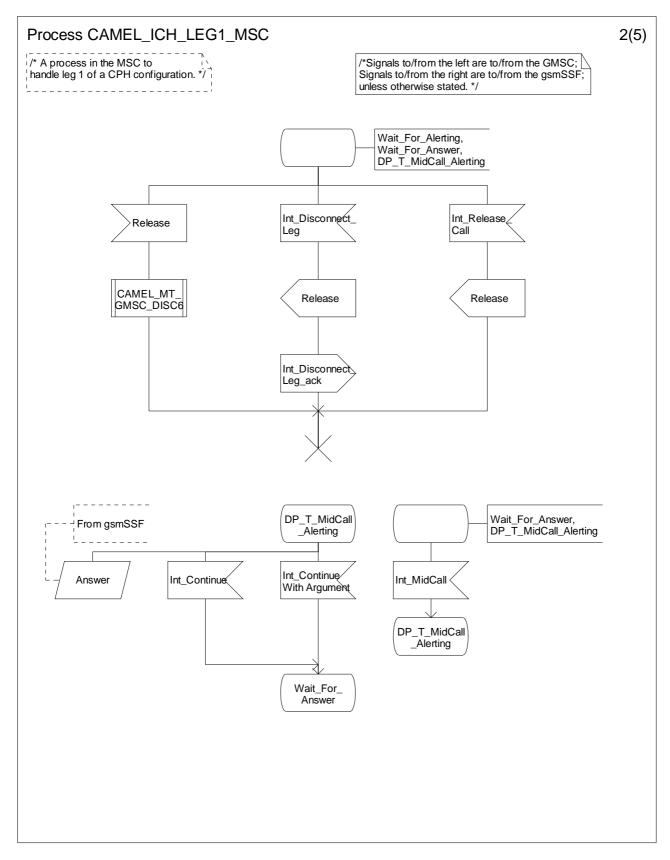


Figure 4.73-2: Process CAMEL_ICH_LEG1_MSC (sheet 2)

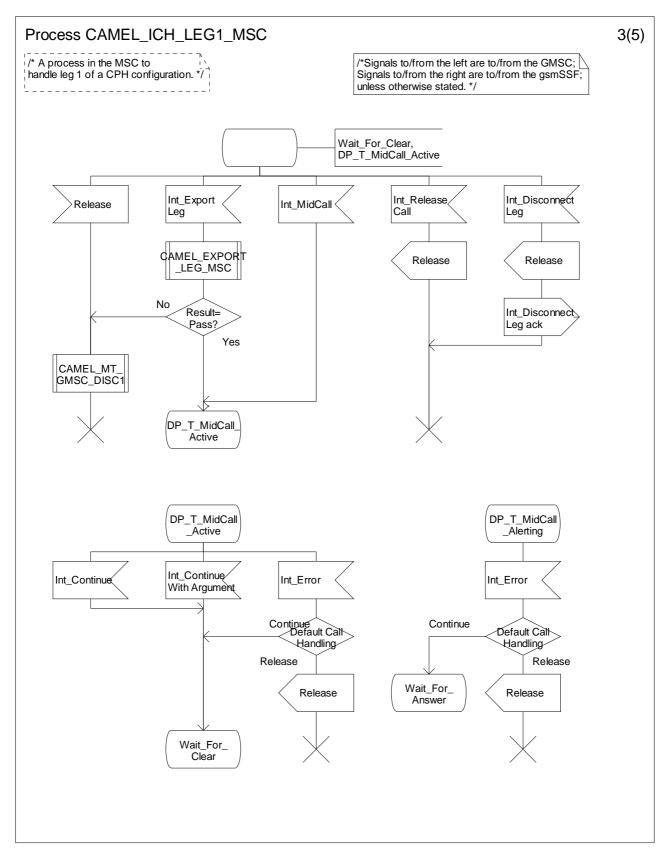


Figure 4.73-3: Process CAMEL_ICH_LEG1_MSC (sheet 3)

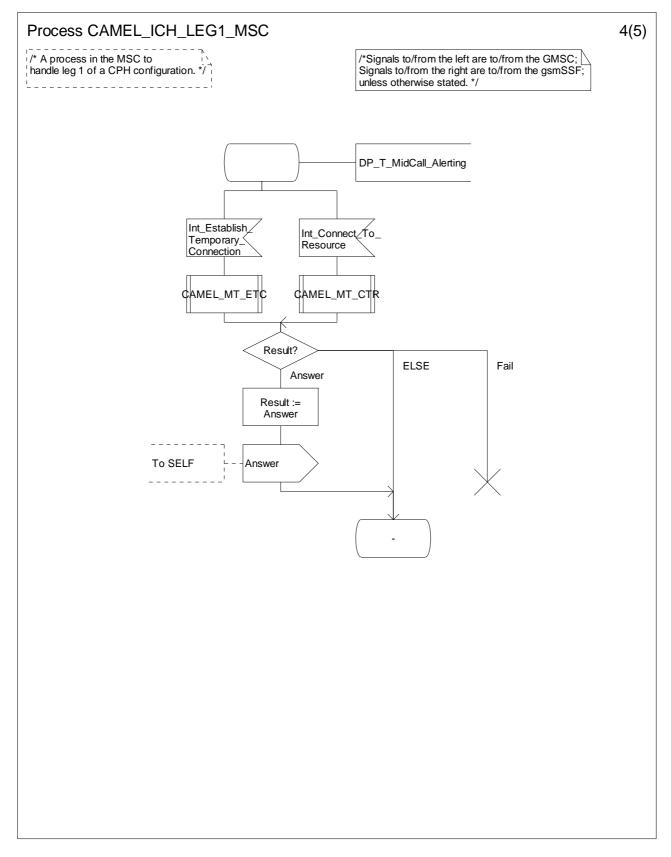


Figure 4.73-4: Process CAMEL_ICH_LEG1_MSC (sheet 4)

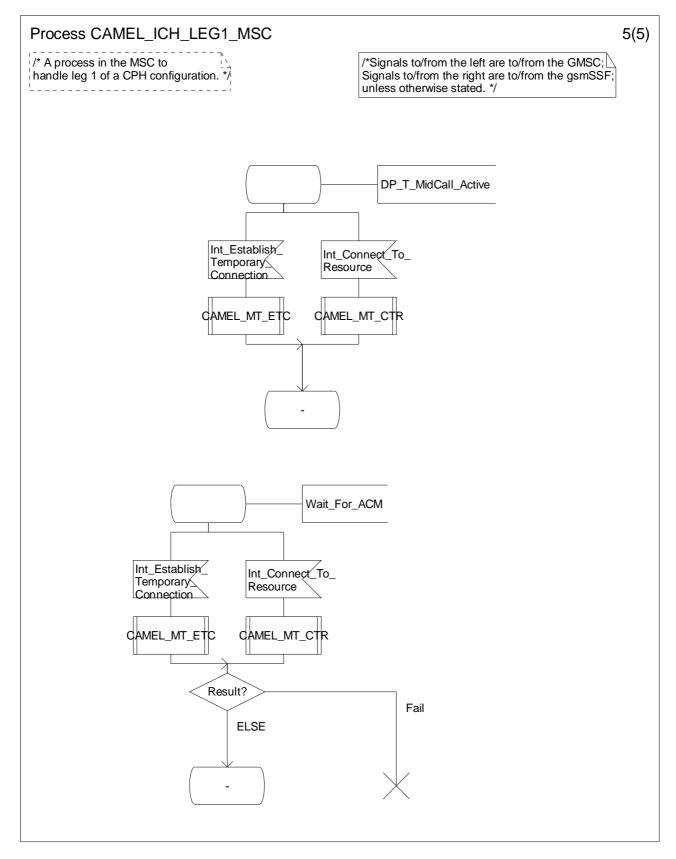


Figure 4.73-5: Process CAMEL_ICH_LEG1_MSC (sheet 5)

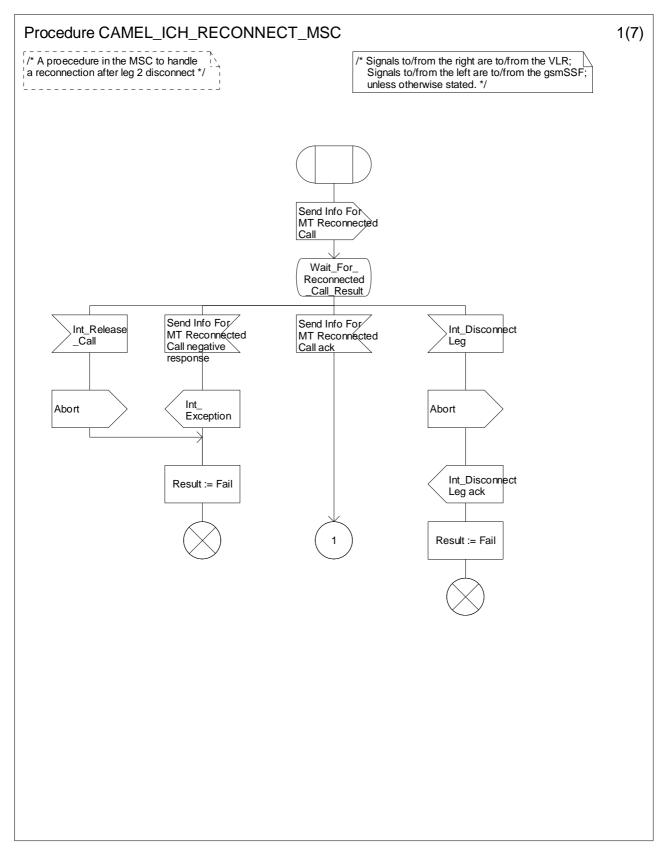


Figure 4.74-1: Procedure CAMEL_ICH_RECONNECT_MSC (sheet 1)

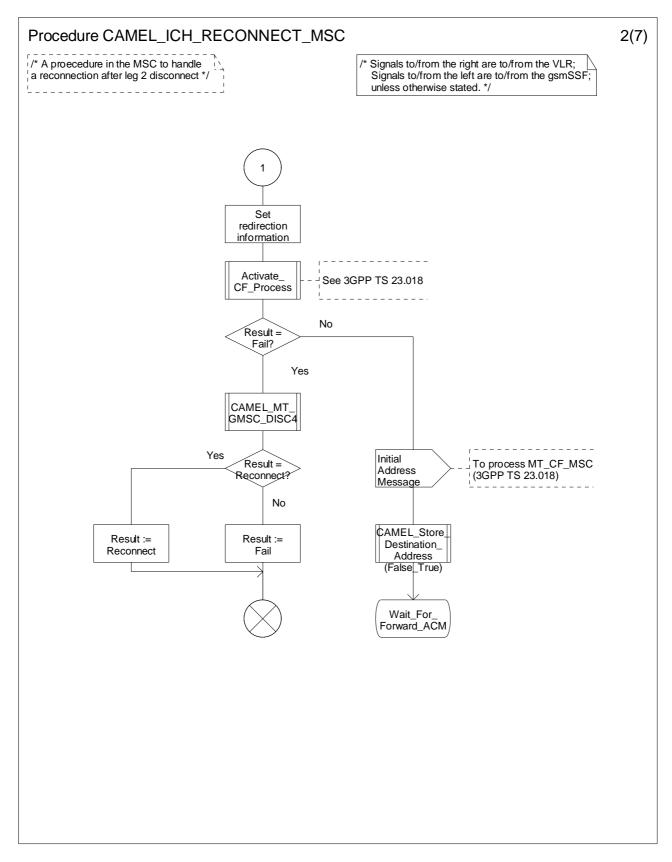


Figure 4.74-2: Procedure CAMEL_ICH_RECONNECT_MSC (sheet 2)

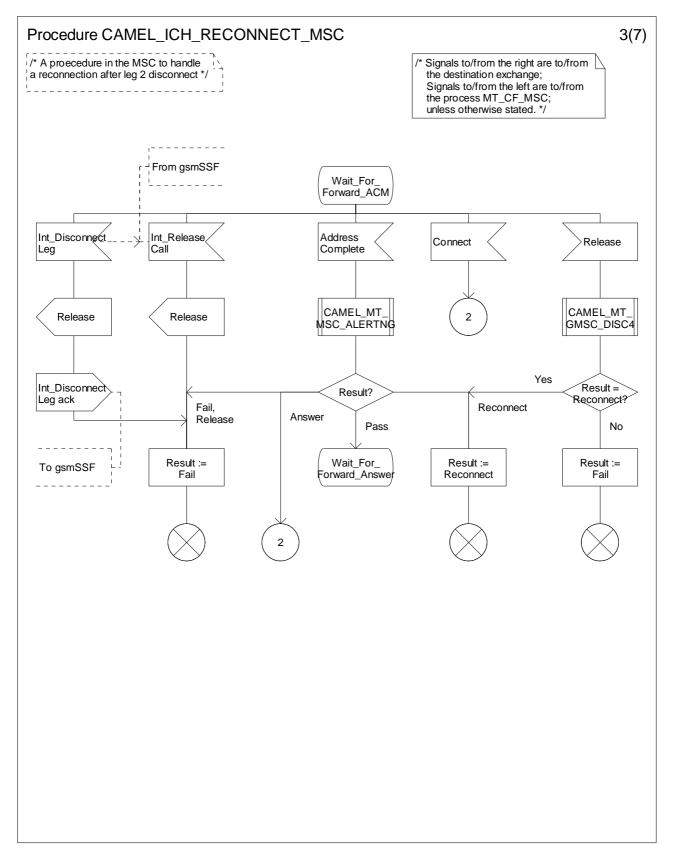


Figure 4.74-3: Procedure CAMEL_ICH_RECONNECT_MSC (sheet 3)

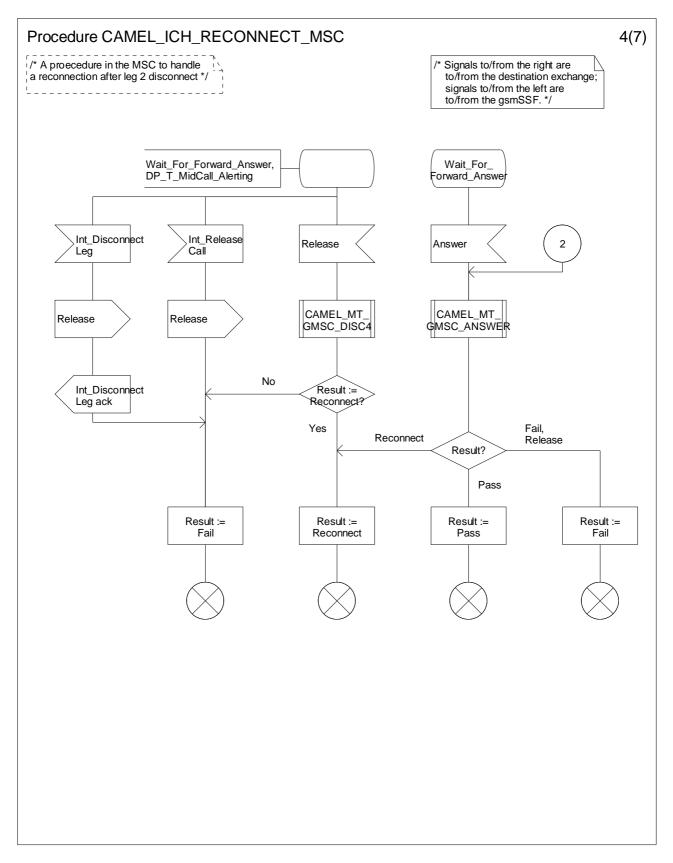


Figure 4.74-4: Procedure CAMEL_ICH_RECONNECT_MSC (sheet 4)

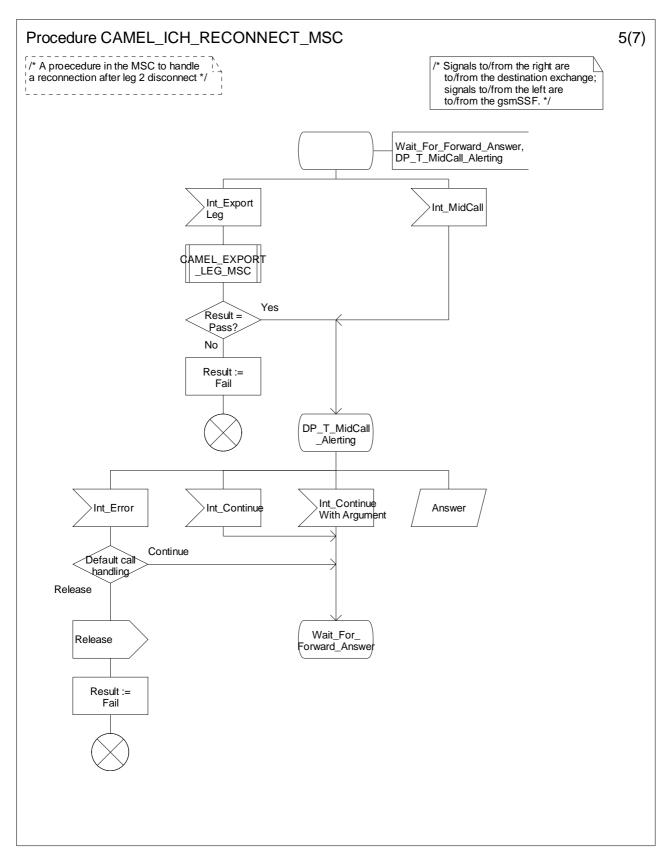


Figure 4.74-5: Procedure CAMEL_ICH_RECONNECT_MSC (sheet 5)

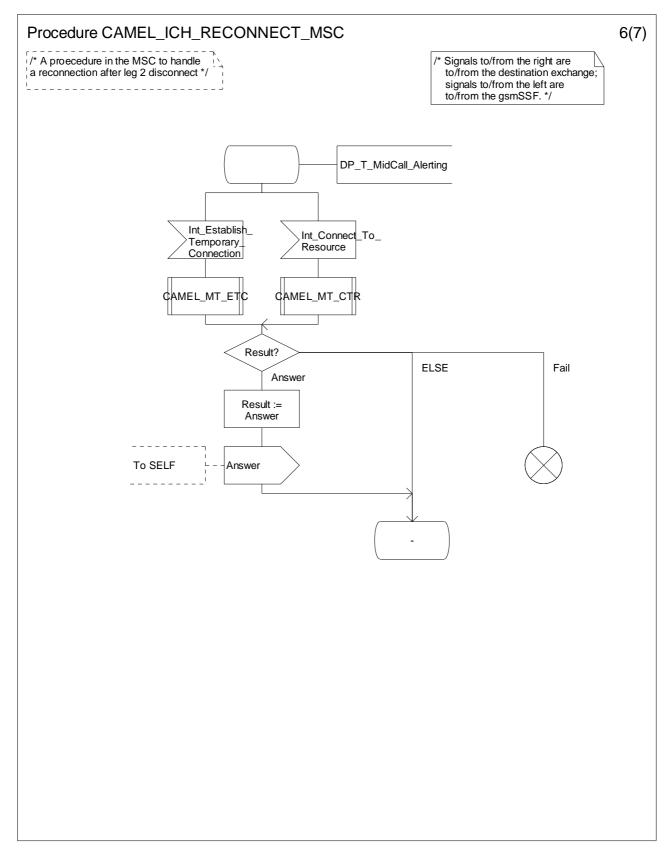


Figure 4.74-6: Procedure CAMEL_ICH_RECONNECT_MSC (sheet 6)

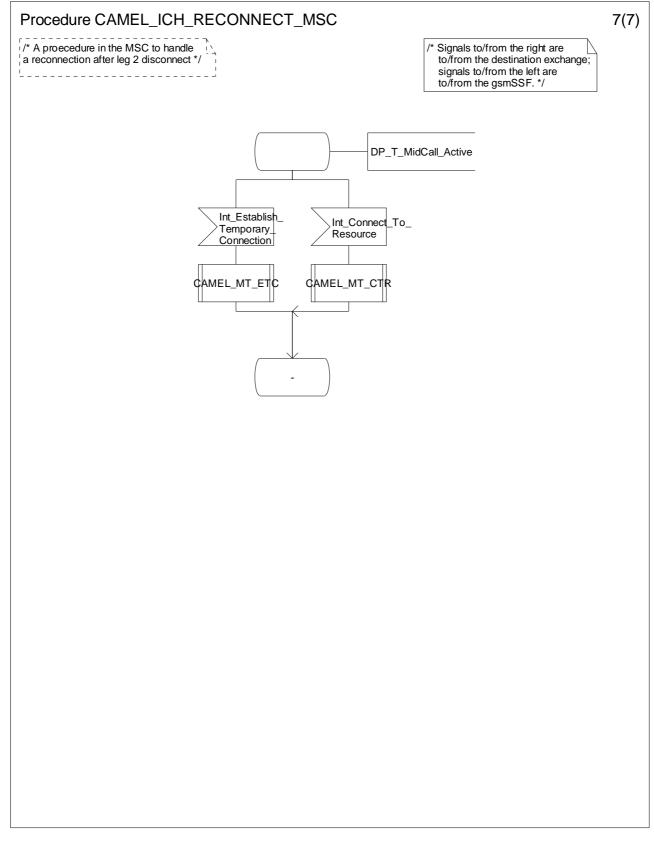


Figure 4.74-7: Procedure CAMEL_ICH_RECONNECT_MSC (sheet 7)

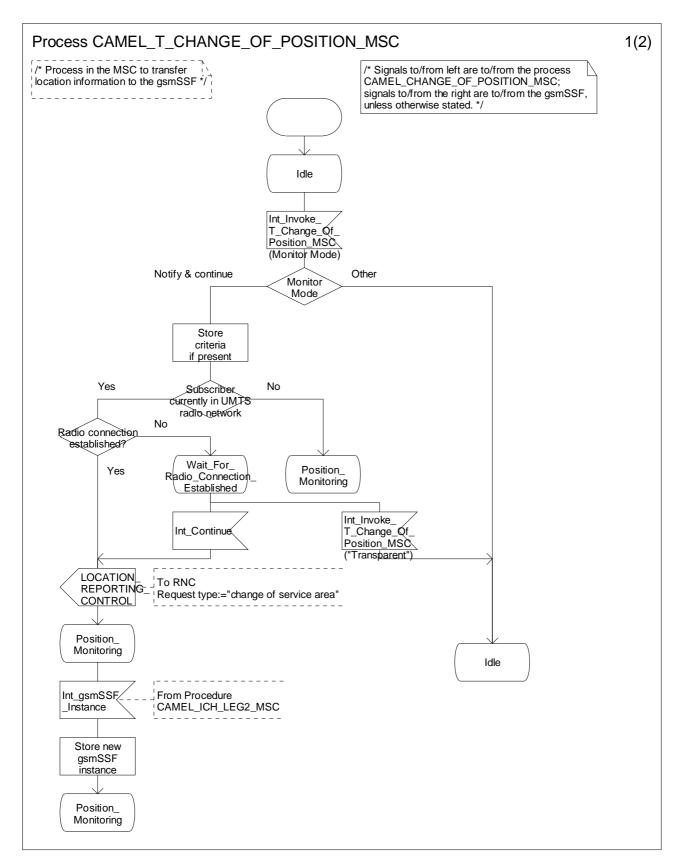


Figure 4.75-1: Process CAMEL_T_CHANGE_OF_POSITION_MSC (sheet 1)

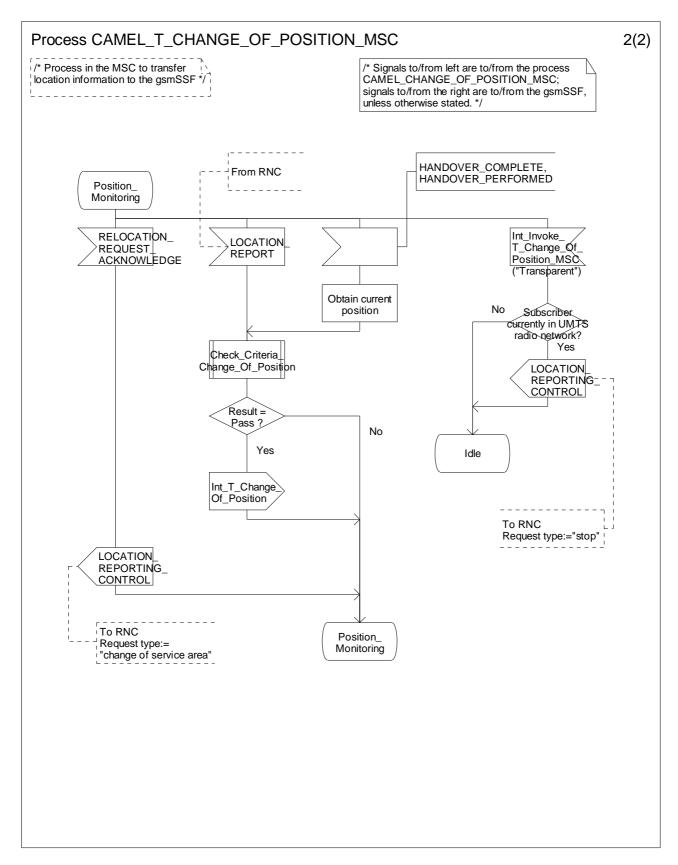


Figure 4.75-2: Procedure CAMEL_T_CHANGE_OF_POSITION_MSC (sheet 2)

4.5.4.2 Handling of mobile terminating calls in the VLR

The functional behaviour of the terminating VLR is specified in 3GPP TS 23.018 [12]. The process specific to CAMEL is specified in this subclause:

- Process Reconnected_MT_Call_VLR.

The behaviour specific to CAMEL is:

- the inclusion of the O-CSI and/or D-CSI parameter in the Send Info For Incoming Call ack information flow if the call is to be forwarded and O-CSI and/or D-CSI is included in the subscriber data for that subscriber in the VLR;
- the inclusion of the suppression of announcements parameter in the Send Info For Incoming Call negative response information flow if it was received in the Provide Roaming Number information flow from the HLR.

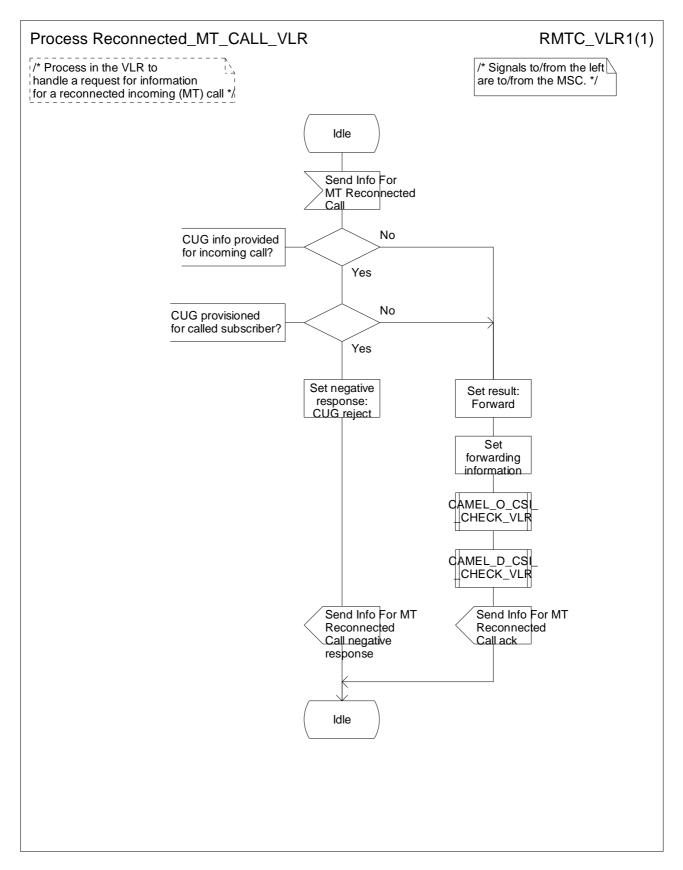


Figure 4.76-1: Process Reconnected_MT_Call_VLR (sheet 1)

4.5.5 Handling of forwarded calls

The handling of forwarded calls in the GMSC or the terminating VMSC is specified in 3GPP TS 23.018 [12]. The processes and procedures specific to CAMEL are specified in this subclause.

- Procedure CAMEL_Check_ORLCF_VMSC;
- Procedure CAMEL_CF_MSC_INIT;
- Procedure CAMEL_CF_MSC_ALERTING;
- Procedure CAMEL_CF_MSC_ANSWER;
- Procedure CAMEL_CF_ETC;
- Procedure CAMEL_CF_CTR;
- Procedure CAMEL_MT_CF_LEG1_MSC;
- Process CAMEL_MT_CF_LEG2_MSC;
- Procedure CAMEL_MF_RECONNECT_MSC.

The procedure CAMEL_MT_CF_LEG1_MSC supervises the originating party only. The process CAMEL_MT_CF_LEG2_MSC supervises the forwarding-to party only. Hence, signals from the originating exchange are received by the procedure CAMEL_MT_CF_LEG1_MSC and signals from the destination exchange are received by the process CAMEL_MT_CF_LEG2_MSC.

A mobile terminated call can be forwarded either in the GMSC (indicated by provision of Forwarded-To-Number from the HLR or gsmSCF) or in the MSC (indicated by provision of Forwarded-To-Number from the VLR).

4.5.5.1 Procedure CAMEL_CF_MSC_INIT: handling of Int_Continue_With_Argument

The received parameters are used to overwrite the corresponding ISUP parameters (for mapping see 3GPP TS 29.078 [36]). Call parameters which are not included in the Int_Continue_With_Argument signal are unchanged.

Signalling limitations or regulatory requirements may require the Calling Partys Category, Generic Number, Original Called Party Number and Redirecting Party ID to be ignored or modified.

4.5.5.2 Procedure CAMEL_CF_MSC_INIT: handling of Int_Connect

The received parameters are used to overwrite the corresponding ISUP parameters (for mapping see 3GPP TS 29.078 [36]. Call parameters which are not included in the Int_Connect signal are unchanged.

As a network operator option, loop prevention mechanisms may cause the redirection information to be ignored or modified (e.g., if the Redirection counter has been decreased).

Signalling limitations or regulatory requirements may require the Calling Partys Category, Generic Number, Original Called Party Number and Redirecting Party ID to be ignored or modified.

The network signalling system shall indicate that this is an internal network number.

4.5.5.3 Procedure CAMEL_CF_MSC_INIT: handling of Int_Disconnect_Leg (Leg 2)

If the MSC receives Int_Disconnect_Leg (Leg 2) signal from the gsmSSF, in response to an Initial DP information flow, the MSC will continue the handling of the calling party (Leg1) without routeing the call to a destination.

4.5.5.4 Action of the MSC in procedure CAMEL_CF_MSC_ANSWER

If the MSC received a destination address from the GMSC in the ISUP Answer or ISUP Connect Message then the MSC relays the destination address to the gsmSSF in the Int_DP_O_Answer signal.

4.5.5.5 Action of the MSC in procedure CAMEL_CF_ETC

In procedure CAMEL_CF_ETC (sheet 2) the GMSC or terminating VMSC will remain in the Wait_For_Assisting_Answer state until it receives an ISUP Answer Message (ANM) or timeout occurs. This is to ensure that a call record is always generated for every successful establishment of a temporary connection to a gsmSRF, especially in the case where the connection is between PLMNs.

NOTE: This means that it may not be possible to access an SRF which does not generate an ISUP Answer Message (ANM).

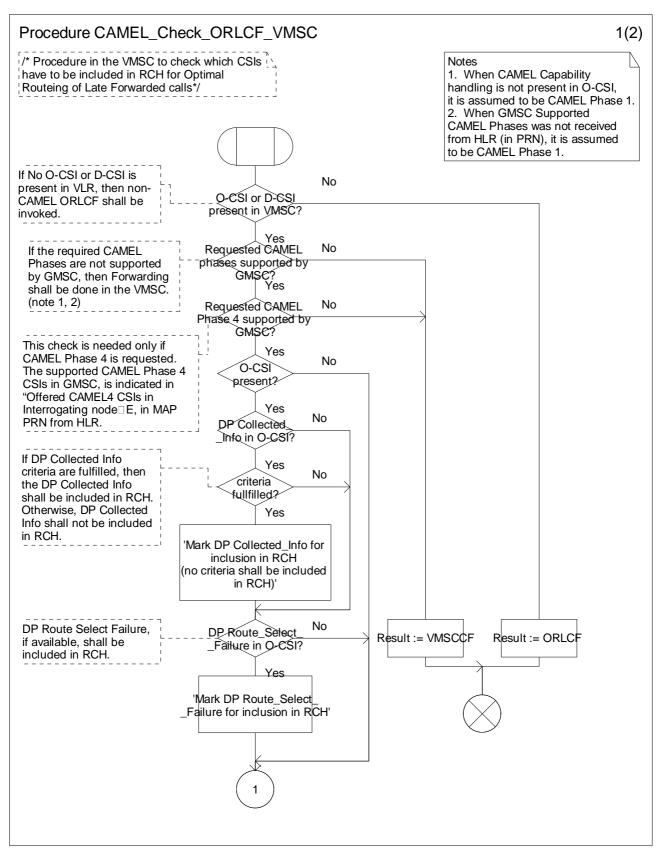


Figure 4.77-1: Procedure CAMEL_Check_ORLCF_VMSC (sheet 1)




Figure 4.77-2: Procedure CAMEL_Check_ORLCF_VMSC (sheet 2)

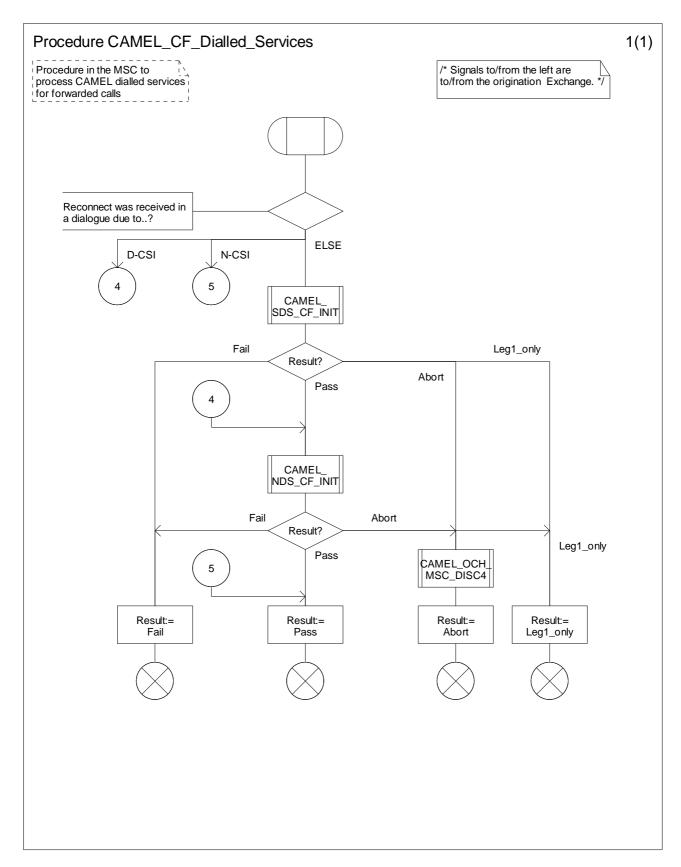


Figure 4.78-1: Procedure CAMEL_CF_Dialled_Services (sheet 1)

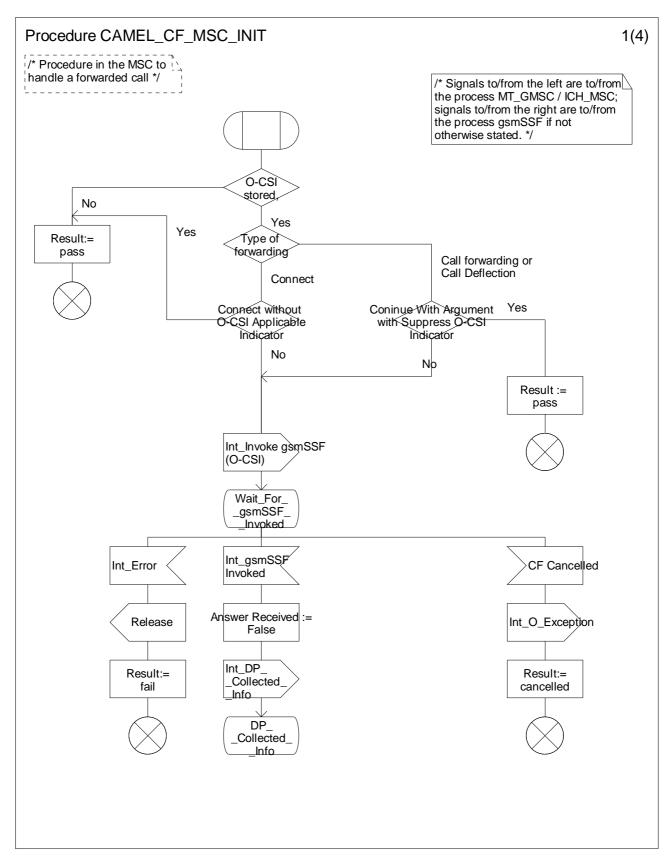


Figure 4.79-1: Procedure CAMEL_CF_MSC_INIT (sheet 1)

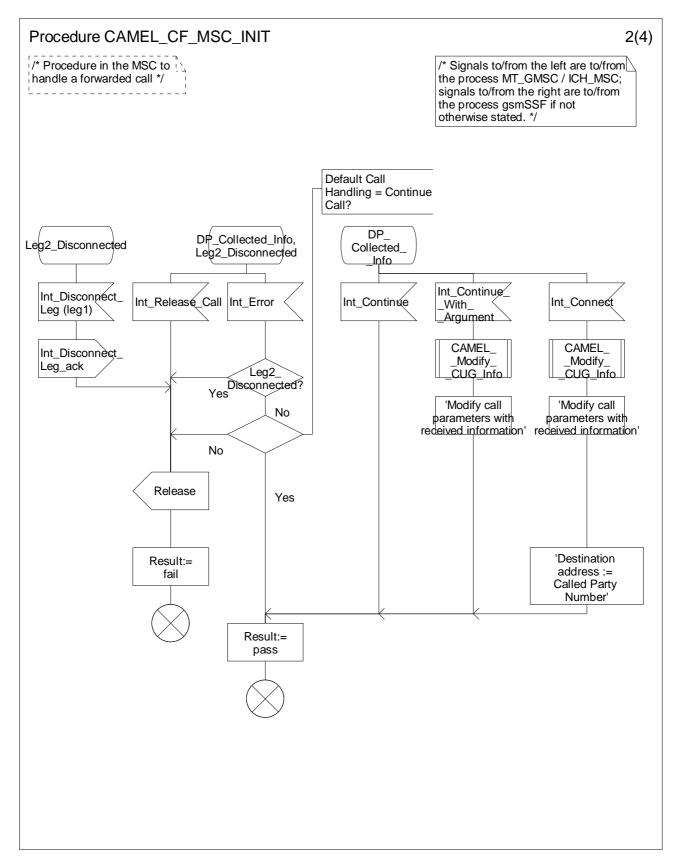


Figure 4.79-2: Procedure CAMEL_CF_MSC_INIT (sheet 2)

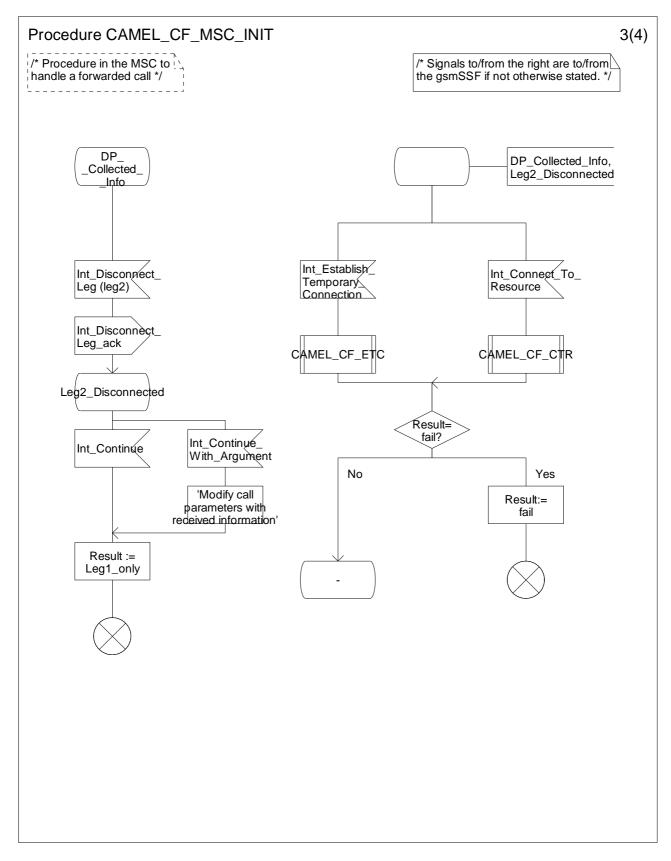


Figure 4.79-3: Procedure CAMEL_CF_MSC_INIT (sheet 3)

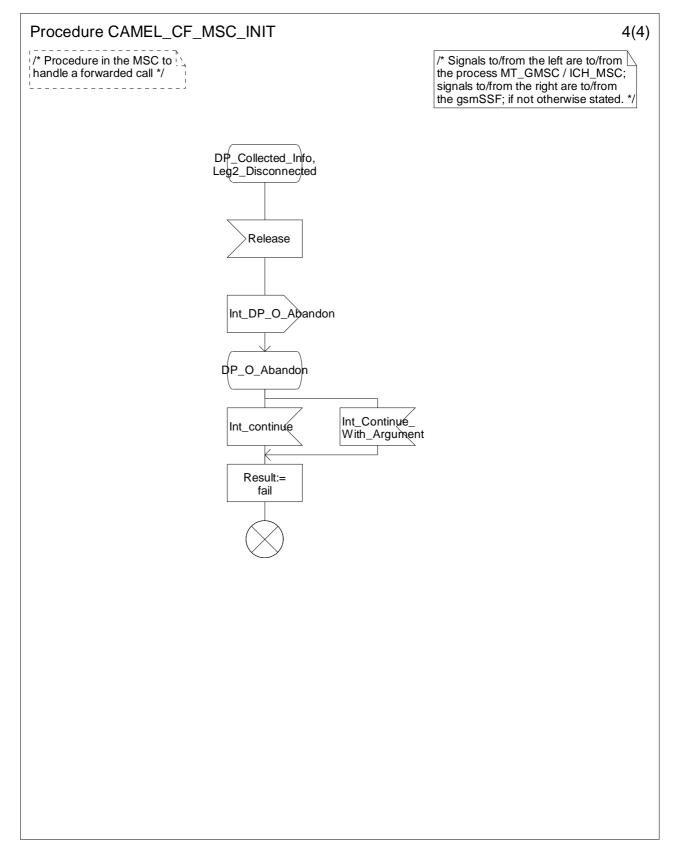


Figure 4.79-4: Procedure CAMEL_CF_MSC_INIT (sheet 4)

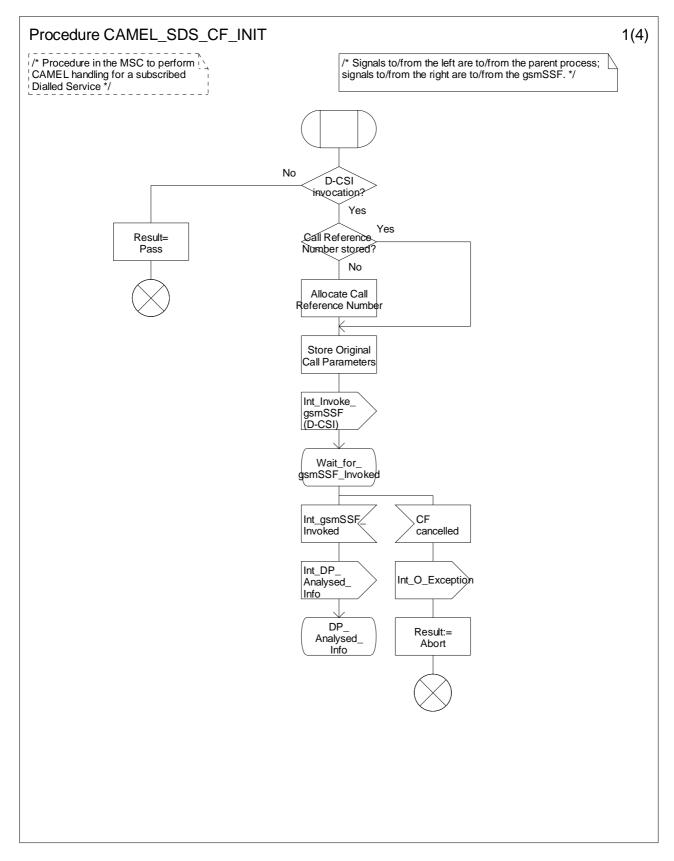


Figure 4.80-1: Procedure CAMEL_SDS_CF_INIT (sheet 1)

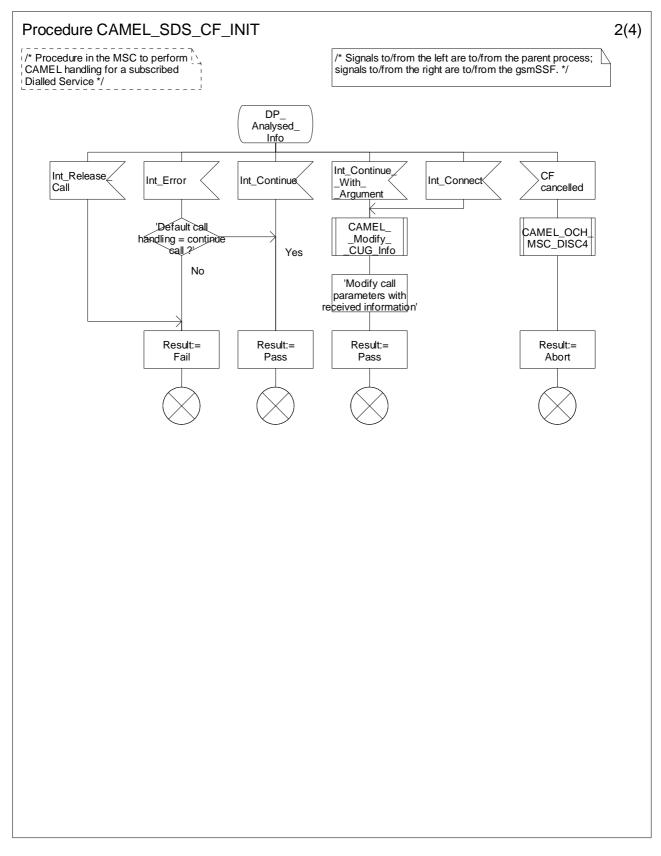


Figure 4.80-2: Procedure CAMEL_SDS_CF_INIT (sheet 2)

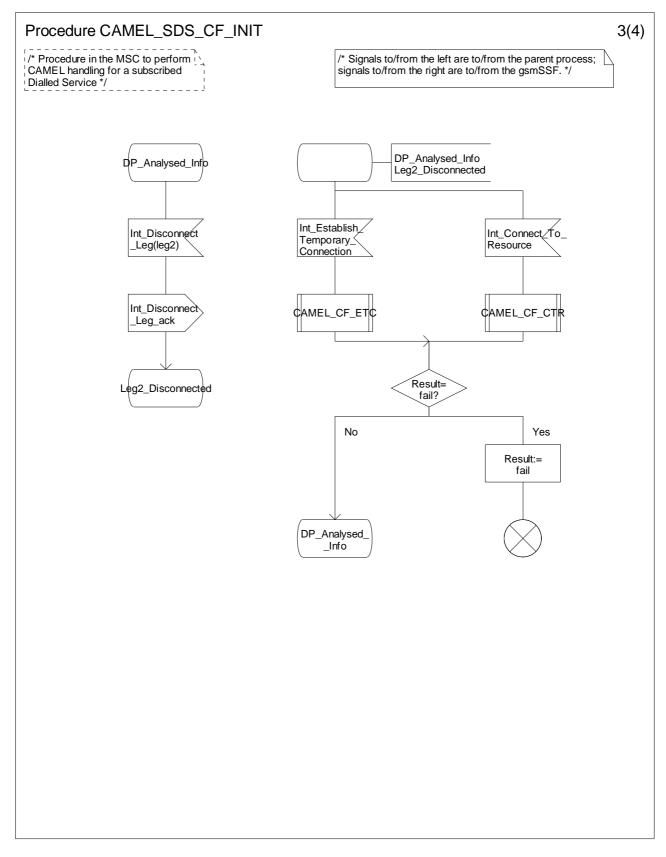


Figure 4.80-3: Procedure CAMEL_SDS_CF_INIT (sheet 3)

3GPP TS 23.078 version 8.0.0 Release 8

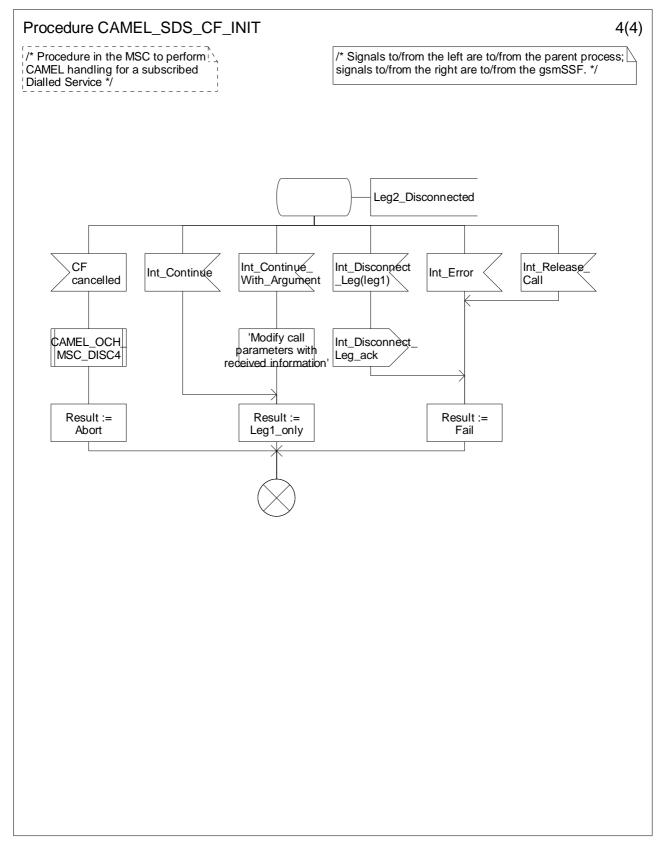


Figure 4.80-4: Procedure CAMEL_SDS_CF_INIT (sheet 4)

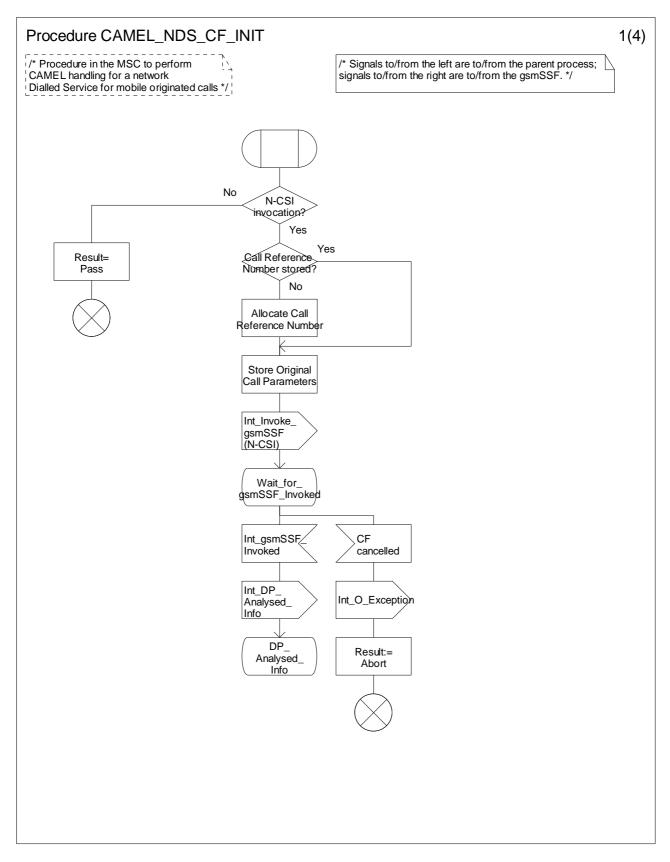


Figure 4.81-1: Procedure CAMEL_NDS_CF_INIT (sheet 1)

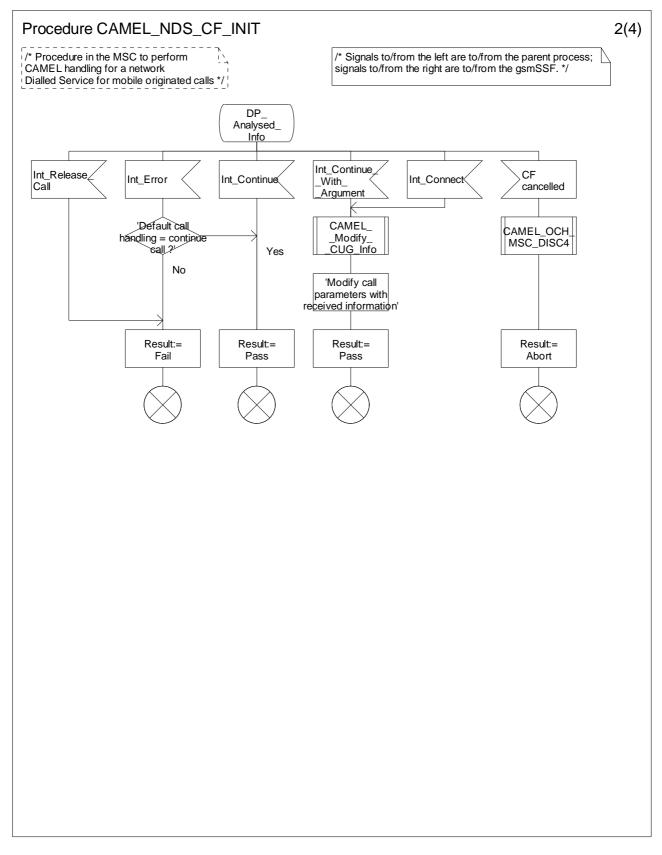


Figure 4.81-2: Procedure CAMEL_NDS_CF_INIT (sheet 2)

3GPP TS 23.078 version 8.0.0 Release 8

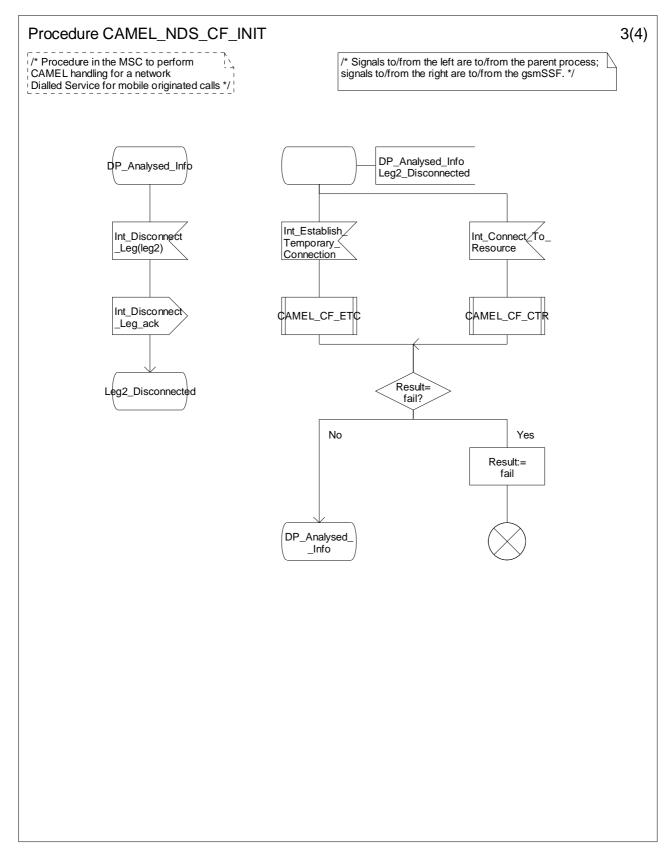


Figure 4.81-3: Procedure CAMEL_NDS_CF_INIT (sheet 3)

3GPP TS 23.078 version 8.0.0 Release 8

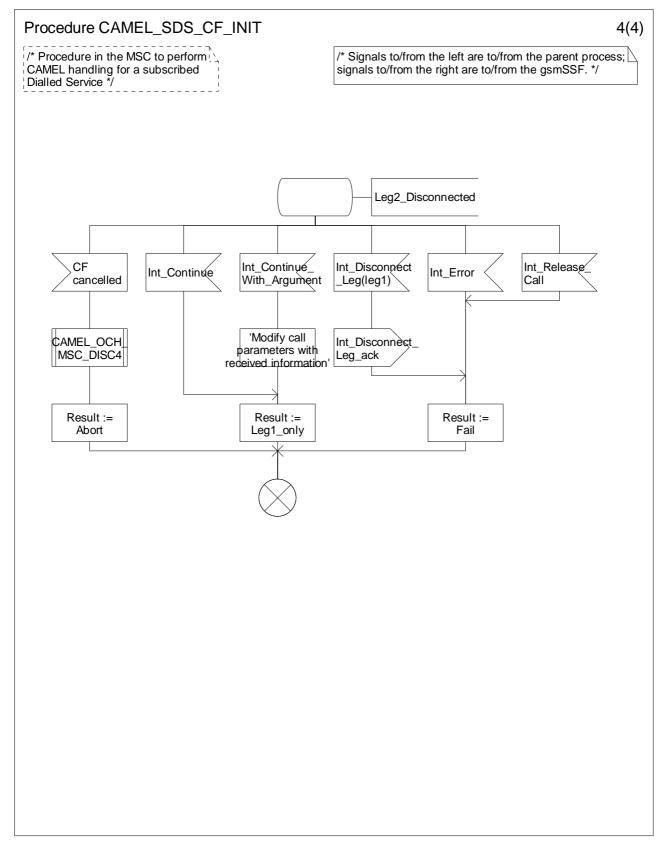


Figure 4.81-4: Procedure CAMEL_NDS_CF_INIT (sheet 4)

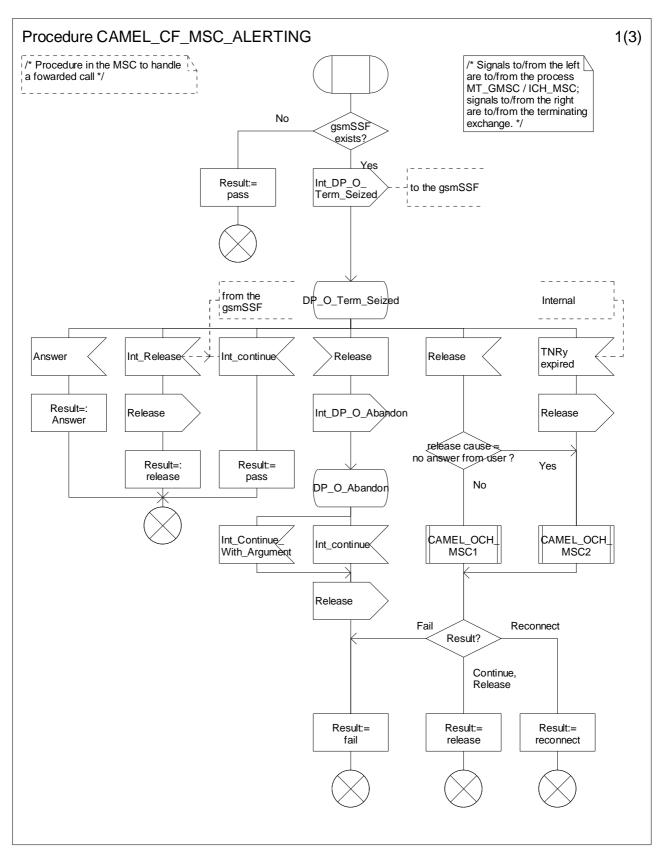


Figure 4.82-1: Procedure CAMEL_CF_MSC_ALERTING (sheet 1)

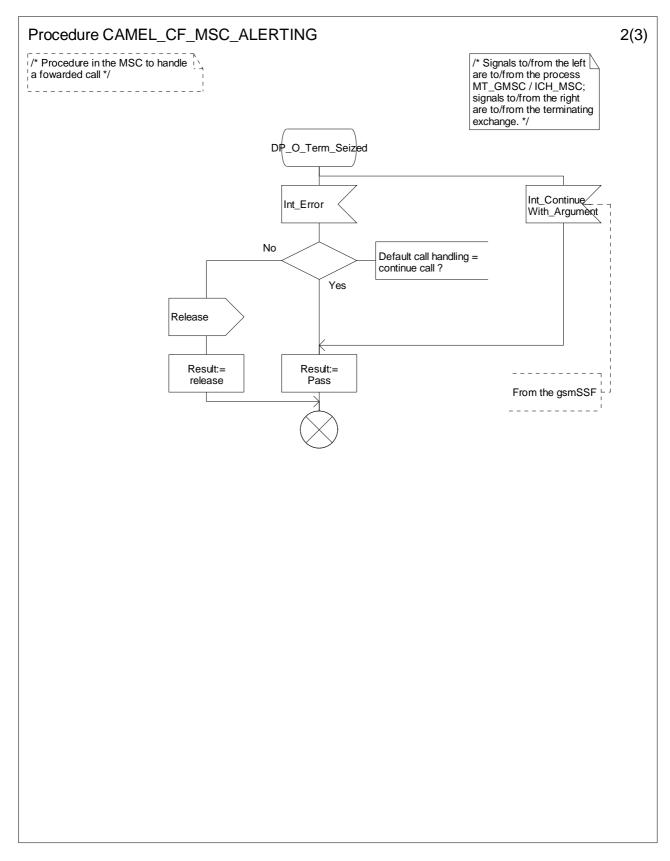


Figure 4.82-2: Procedure CAMEL_CF_MSC_ALERTING (sheet 2)

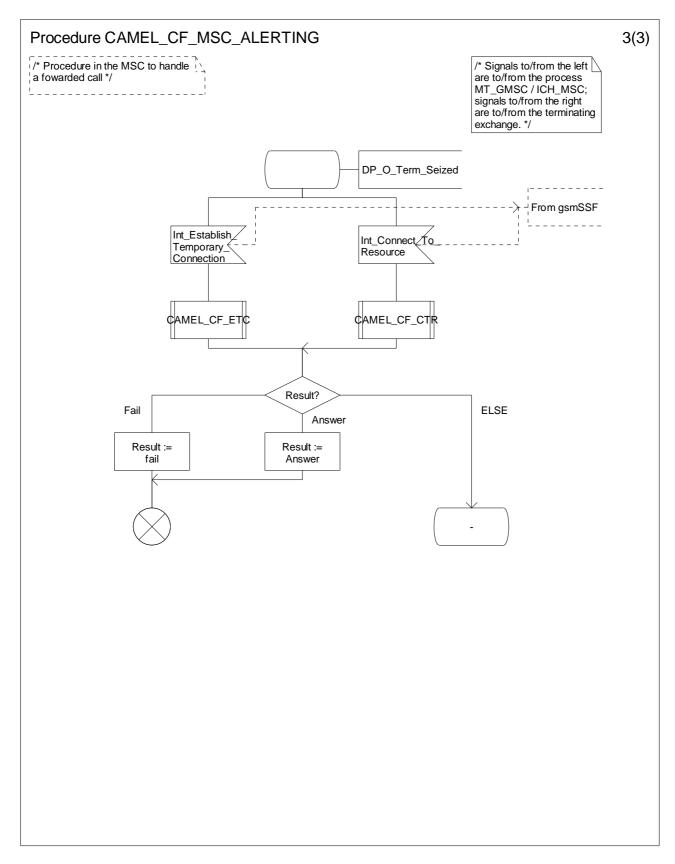


Figure 4.82-3: Procedure CAMEL_CF_MSC_ALERTING (sheet 3)

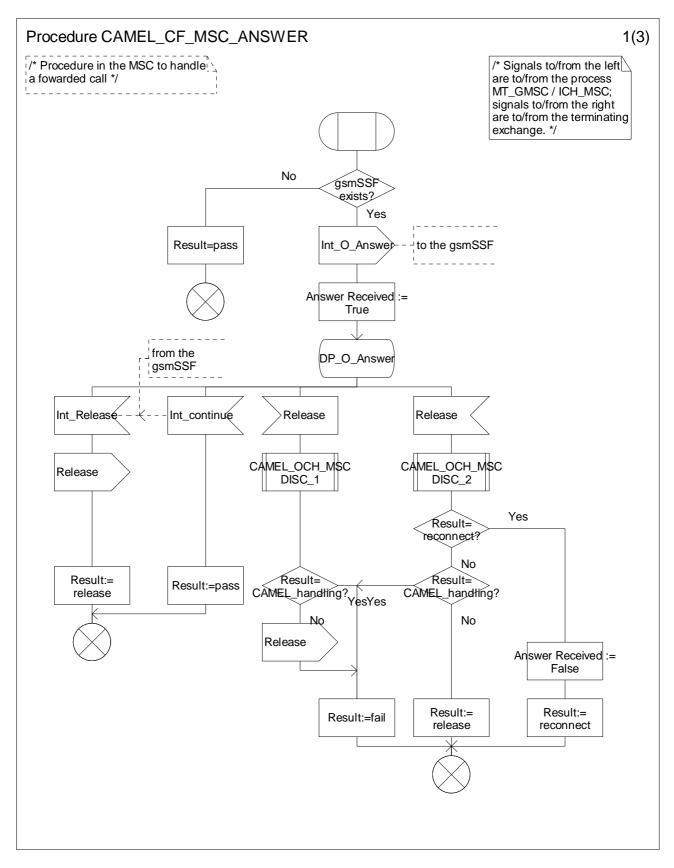


Figure 4.83-1: Procedure CAMEL_CF_MSC_ANSWER (sheet 1)

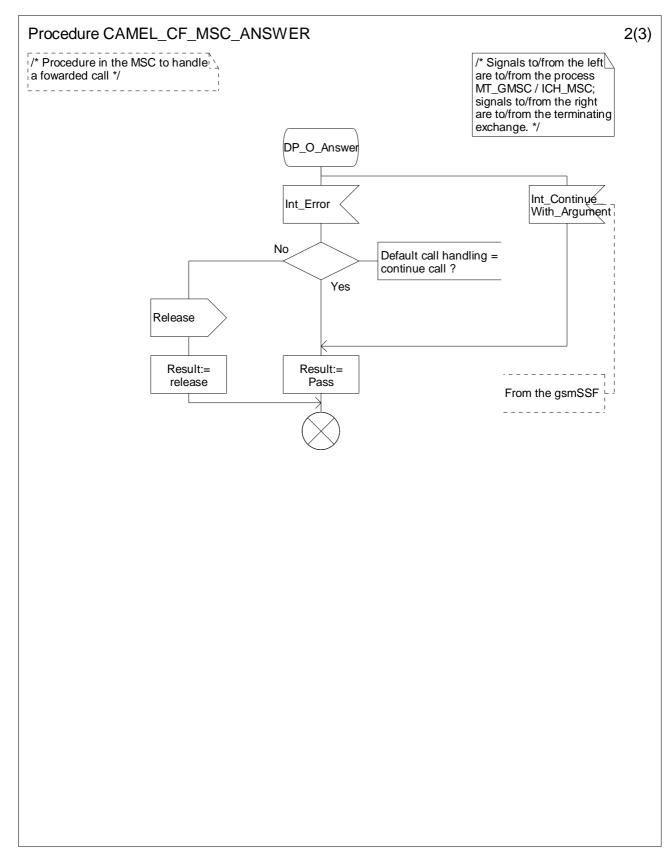


Figure 4.83-2: Procedure CAMEL_CF_MSC_ANSWER (sheet 2)

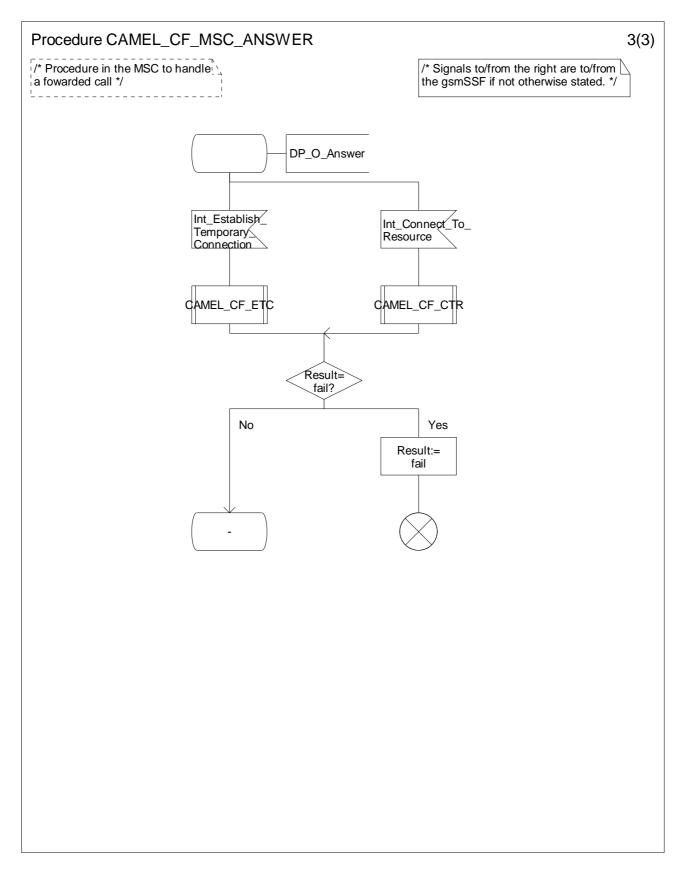


Figure 4.83-3: Procedure CAMEL_CF_MSC_ANSWER (sheet 3)

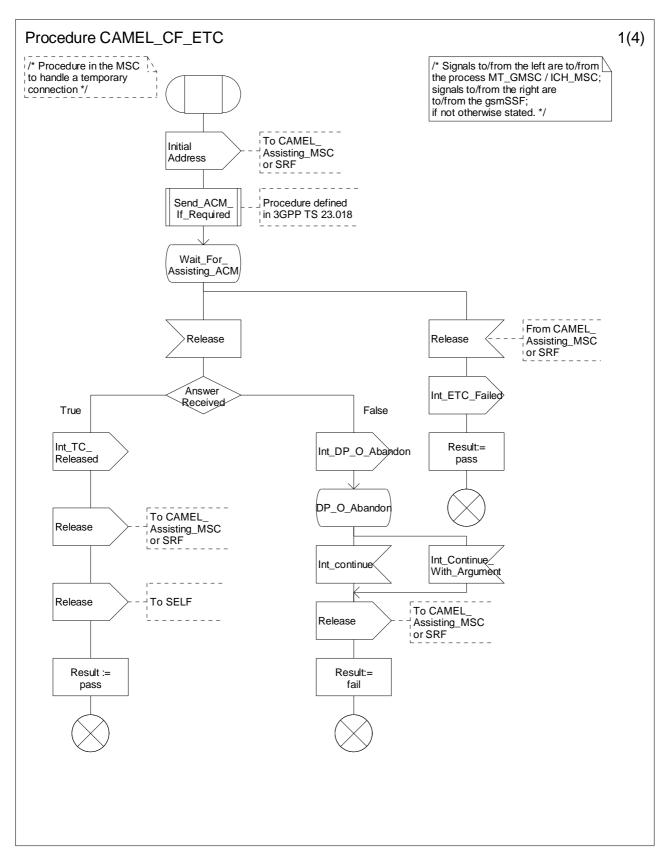


Figure 4.84-1: Procedure CAMEL_CF_ETC (sheet 1)

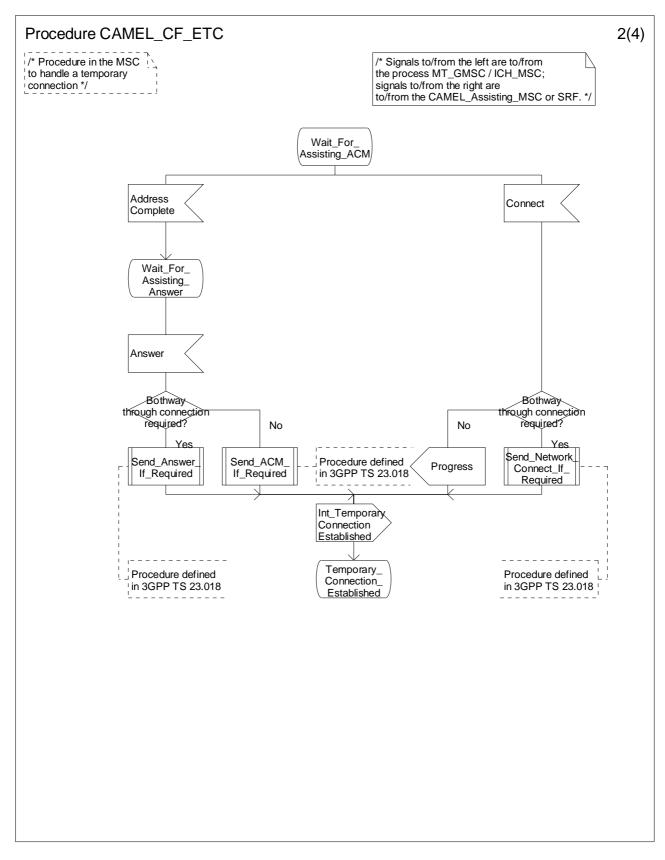


Figure 4.84-2: Procedure CAMEL_CF_ETC (sheet 2)

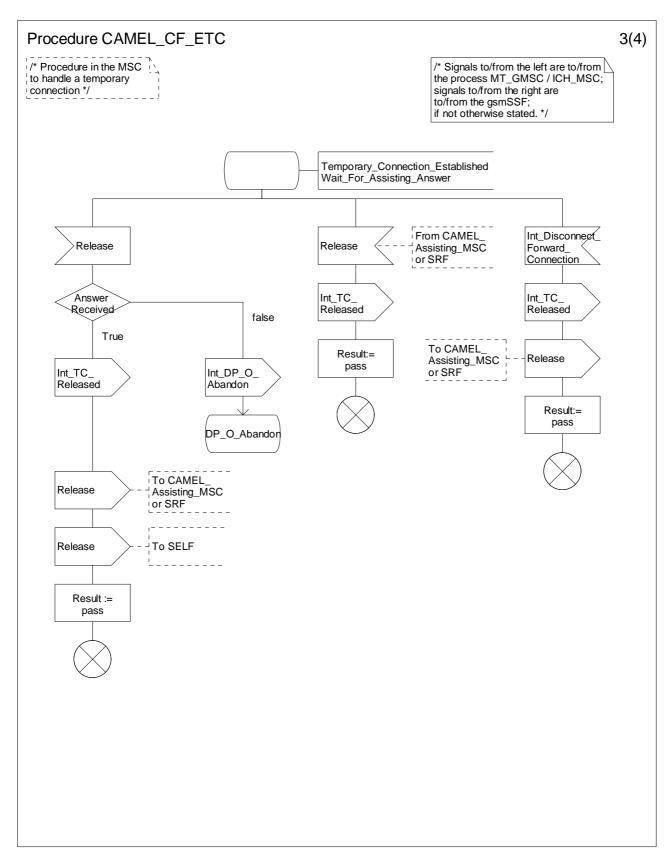


Figure 4.84-3: Procedure CAMEL_CF_ETC (sheet 3)

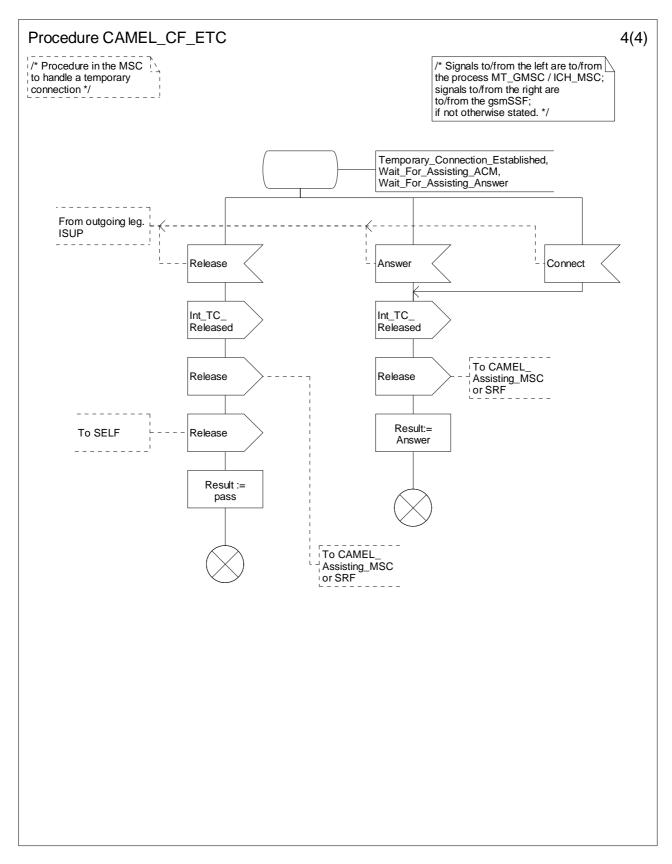


Figure 4.84-4: Procedure CAMEL_CF_ETC (sheet 4)

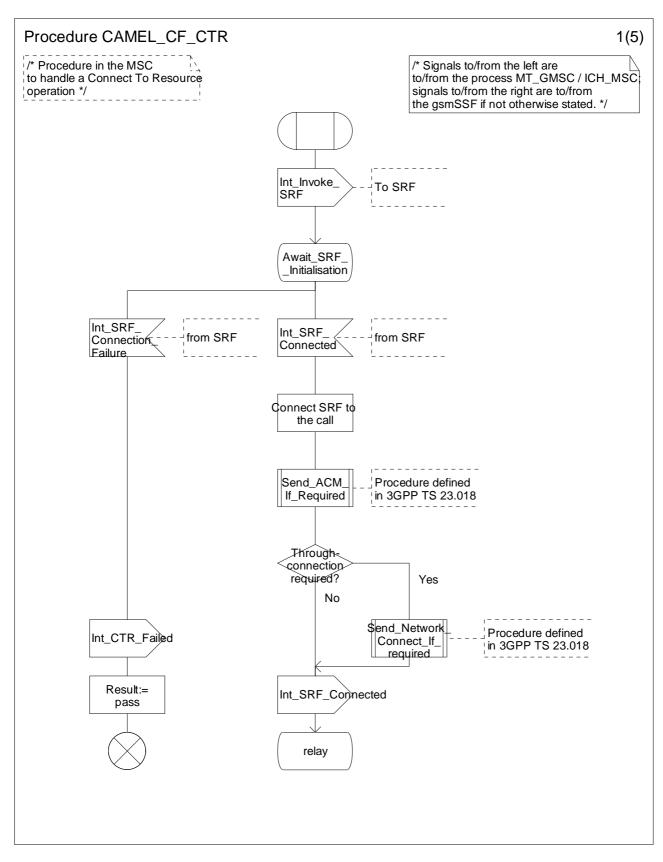


Figure 4.85-1: Procedure CAMEL_CF_CTR (sheet 1)

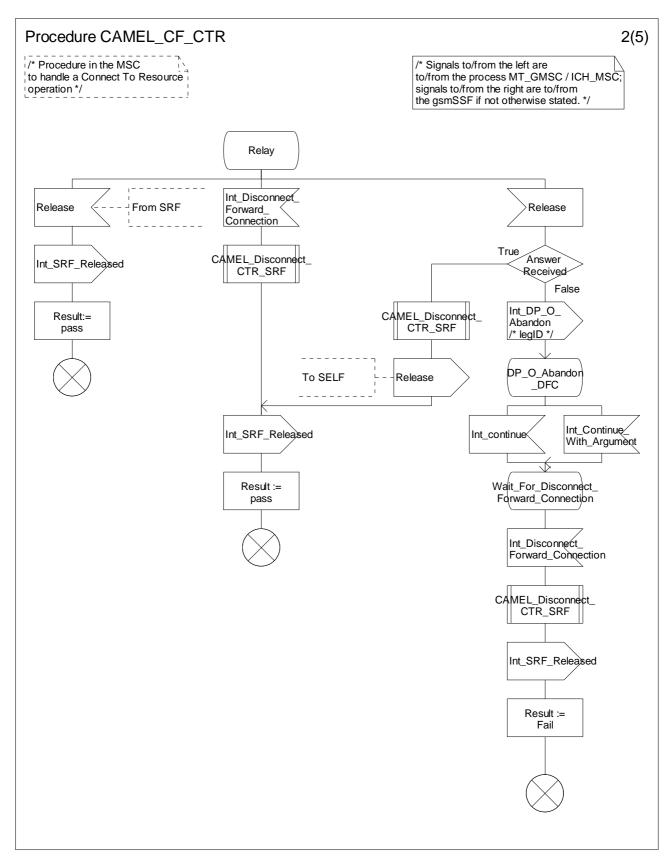


Figure 4.85-2: Procedure CAMEL_CF_CTR (sheet 2)

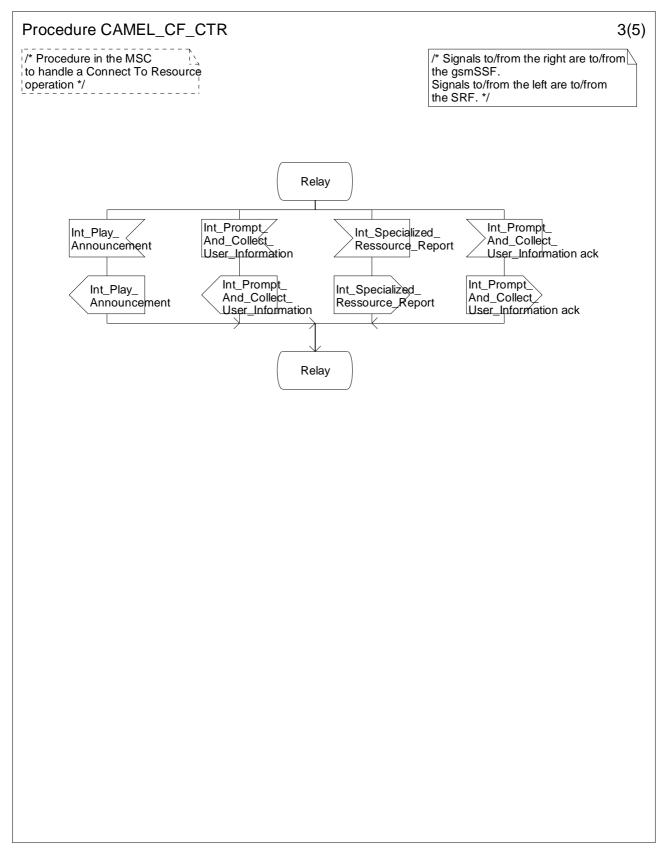


Figure 4.85-3: Procedure CAMEL_CF_CTR (sheet 3)

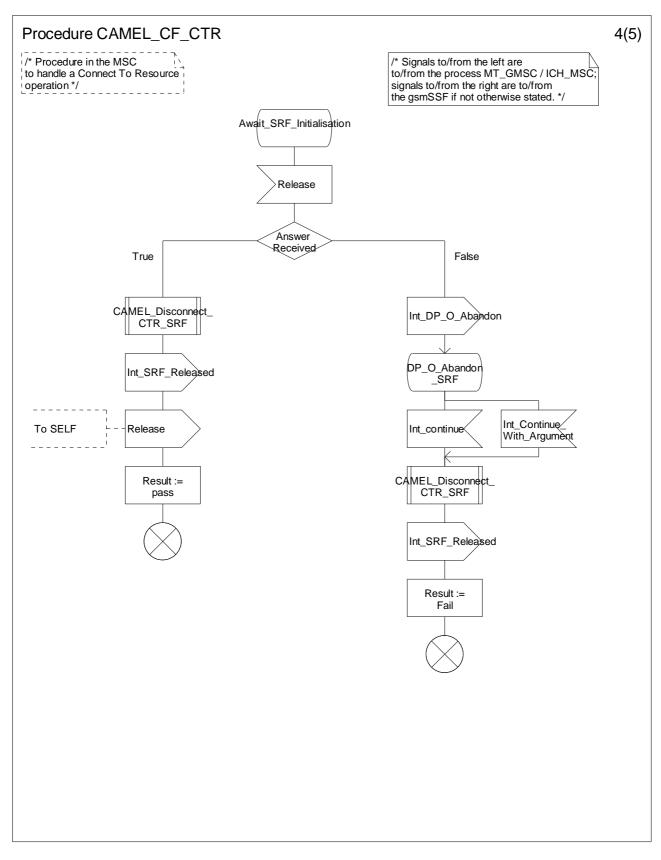


Figure 4.85-4: Procedure CAMEL_CF_CTR (sheet 4)

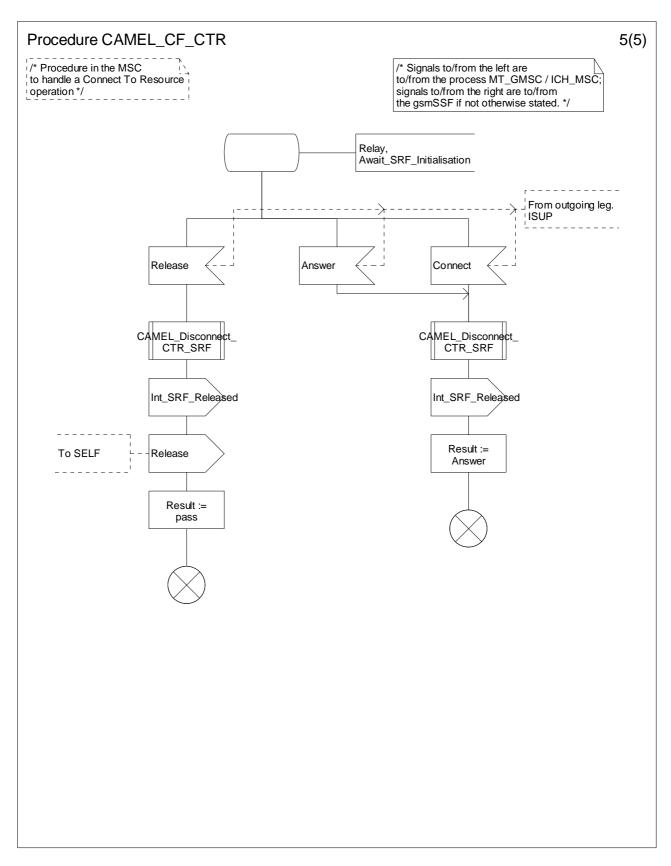


Figure 4.85-5: Procedure CAMEL_CF_CTR (sheet 5)

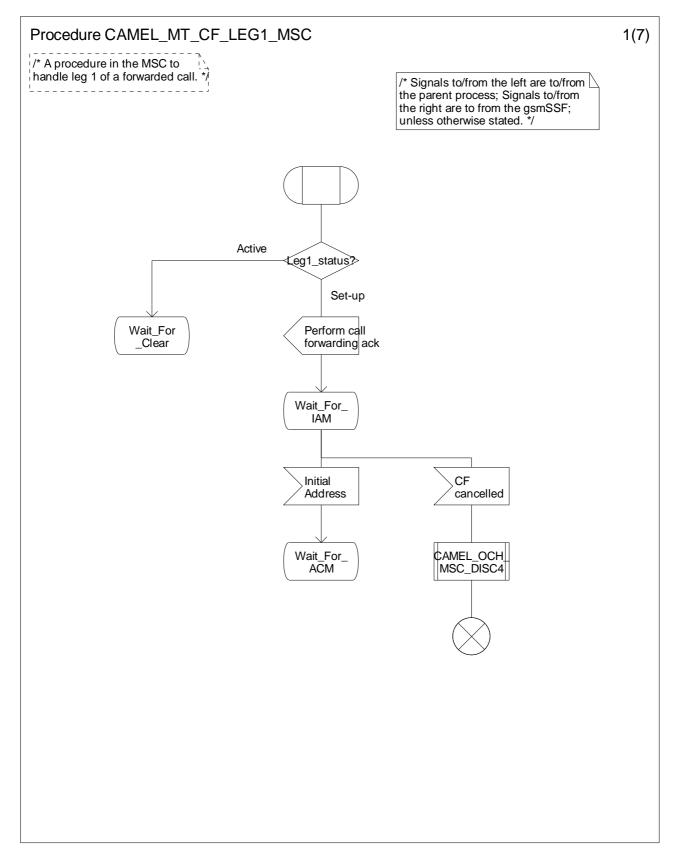


Figure 4.86-1: Procedure CAMEL_MT_CF_LEG1_MSC (sheet 1)

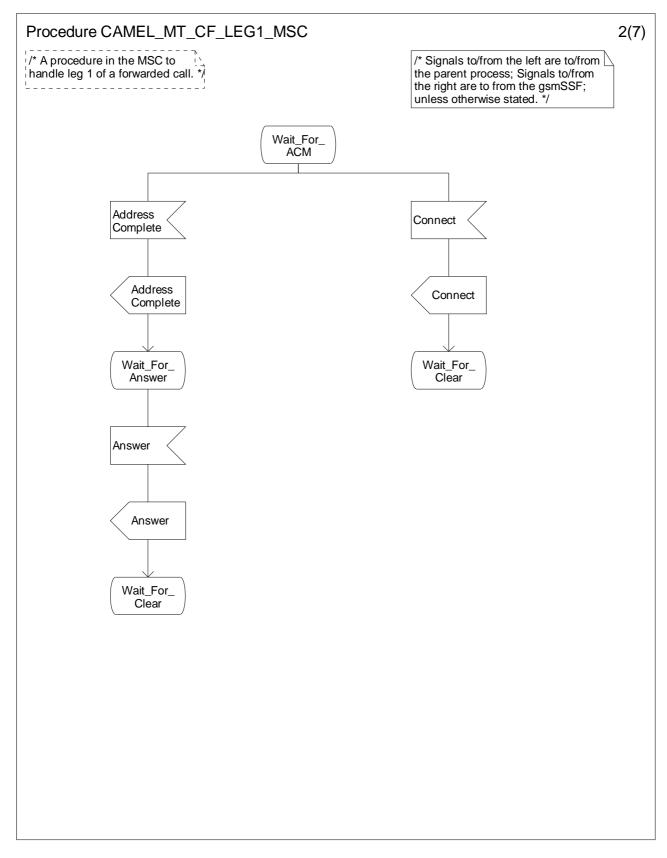


Figure 4.86-2: Procedure CAMEL_MT_CF_LEG1_MSC (sheet 2)

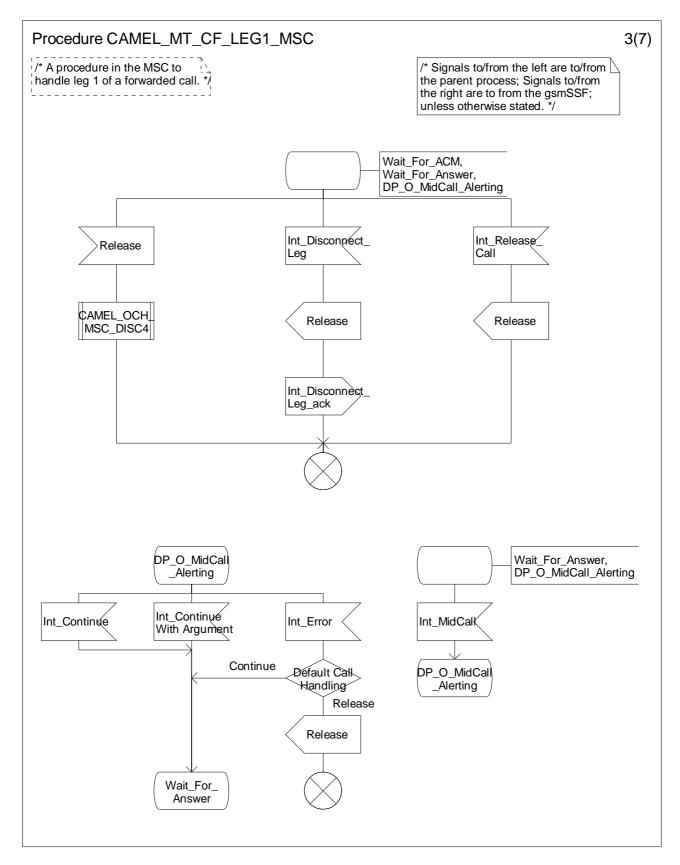


Figure 4.86-3: Procedure CAMEL_MT_CF_LEG1_MSC (sheet 3)

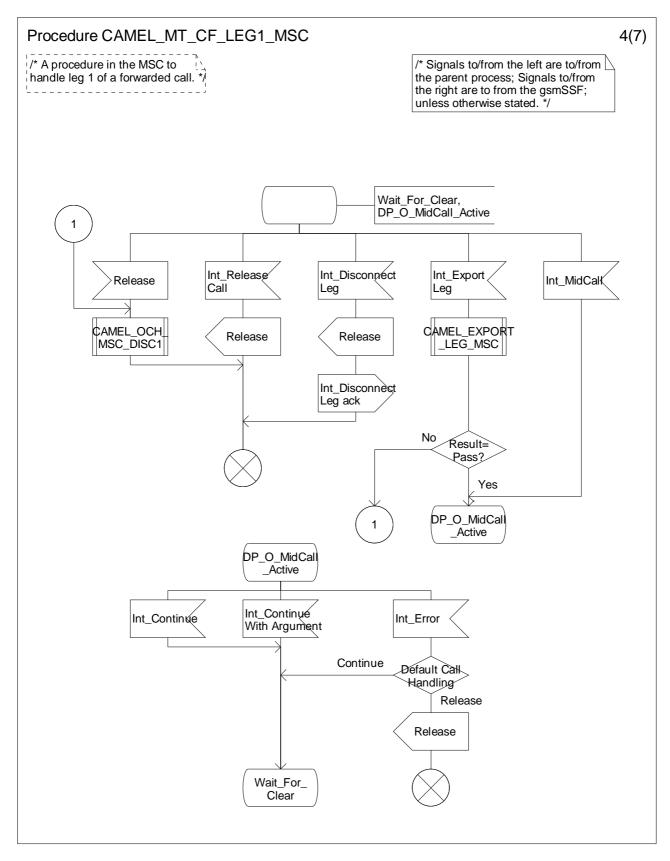


Figure 4.86-4: Procedure CAMEL_MT_CF_LEG1_MSC (sheet 4)

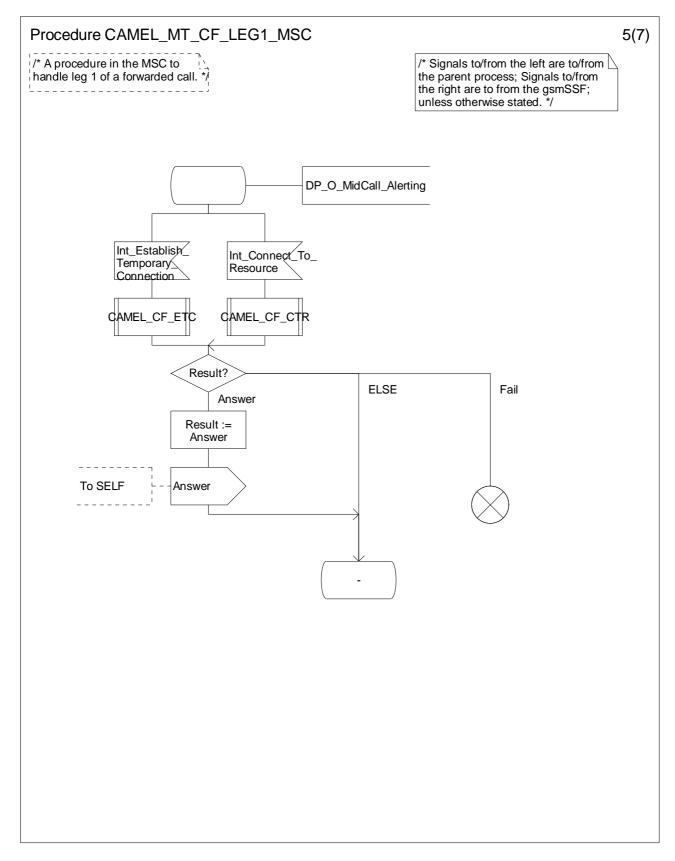


Figure 4.86-5: Procedure CAMEL_MT_CF_LEG1_MSC (sheet 5)

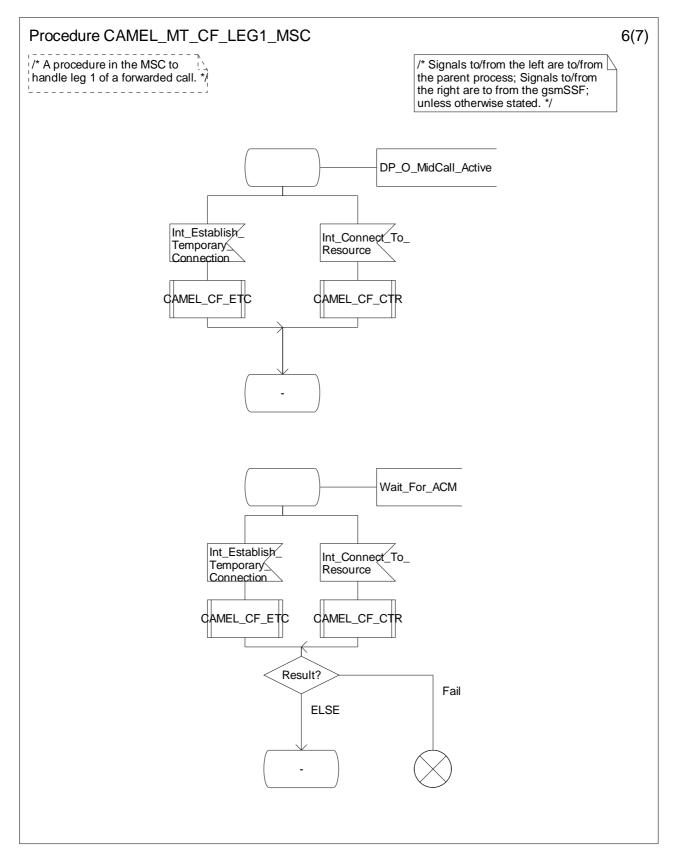


Figure 4.86-6: Procedure CAMEL_MT_CF_LEG1_MSC (sheet 6)

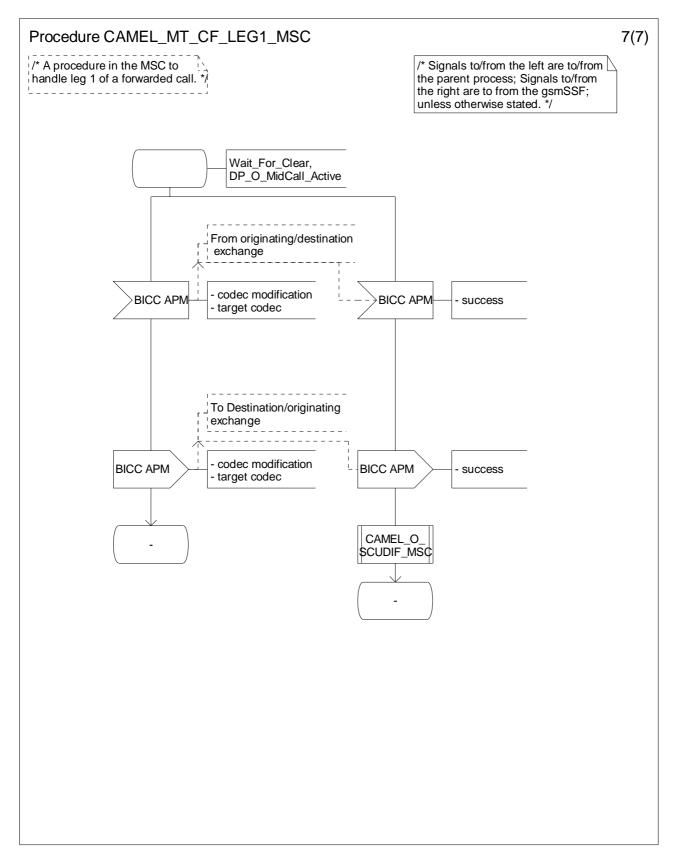


Figure 4.86-7: Procedure CAMEL_MT_CF_LEG1_MSC (sheet 7)

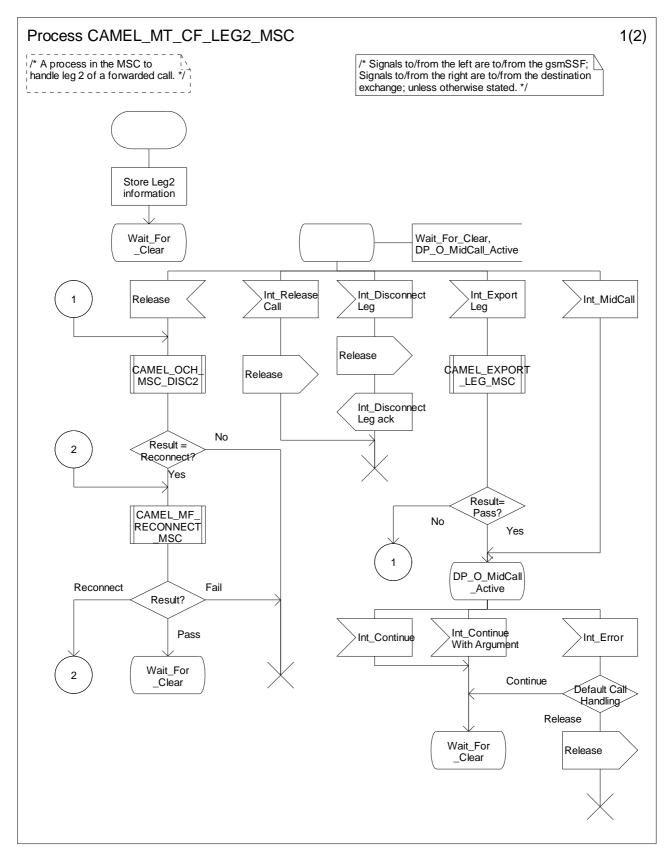


Figure 4.87-1: Process CAMEL_MT_CF_LEG2_MSC (sheet 1)

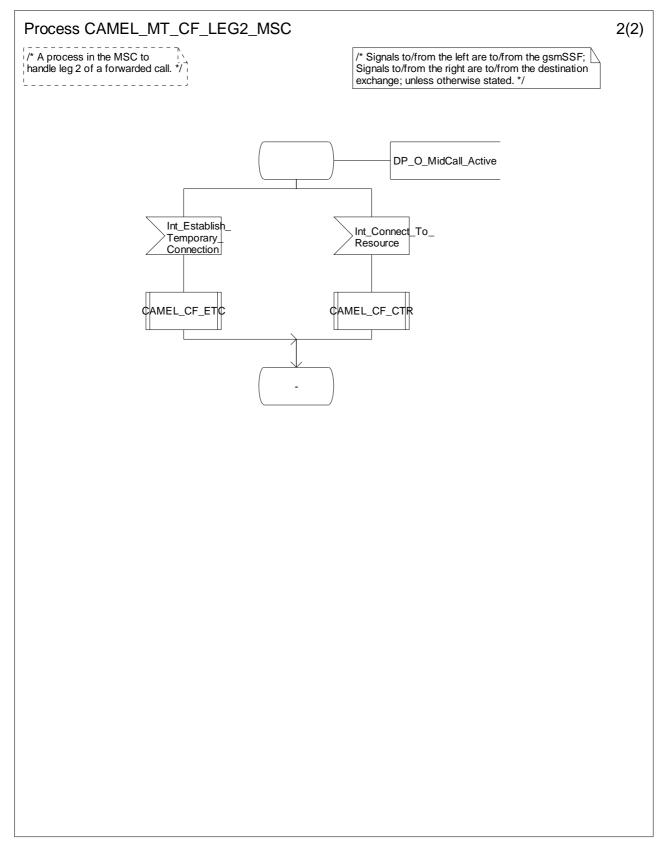


Figure 4.87-2: Process CAMEL_MT_CF_LEG2_MSC (sheet 2)

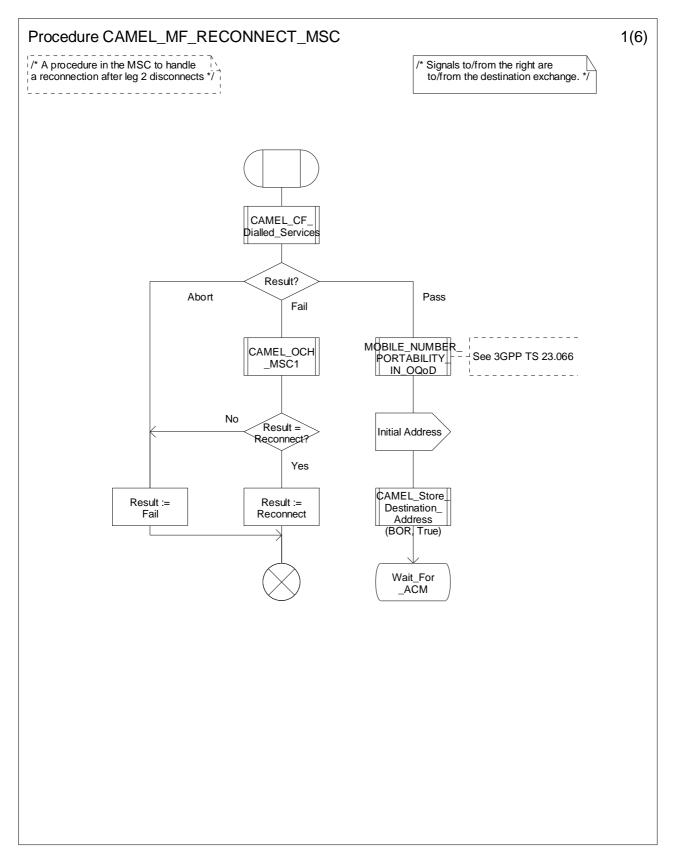


Figure 4.88-1: Procedure CAMEL_MF_RECONNECT_MSC (sheet 1)

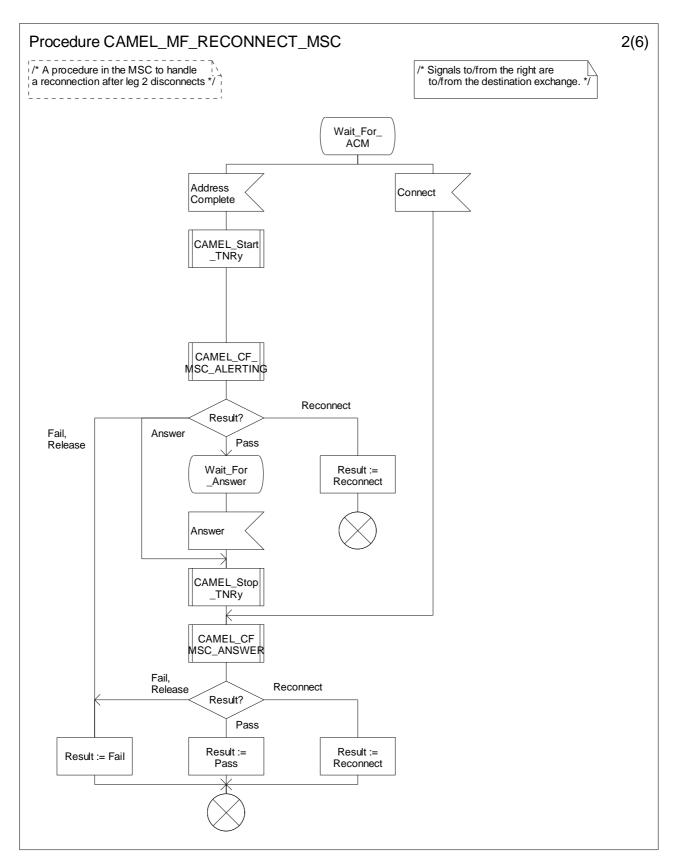


Figure 4.88-2: Procedure CAMEL_MF_RECONNECT_MSC (sheet 2)

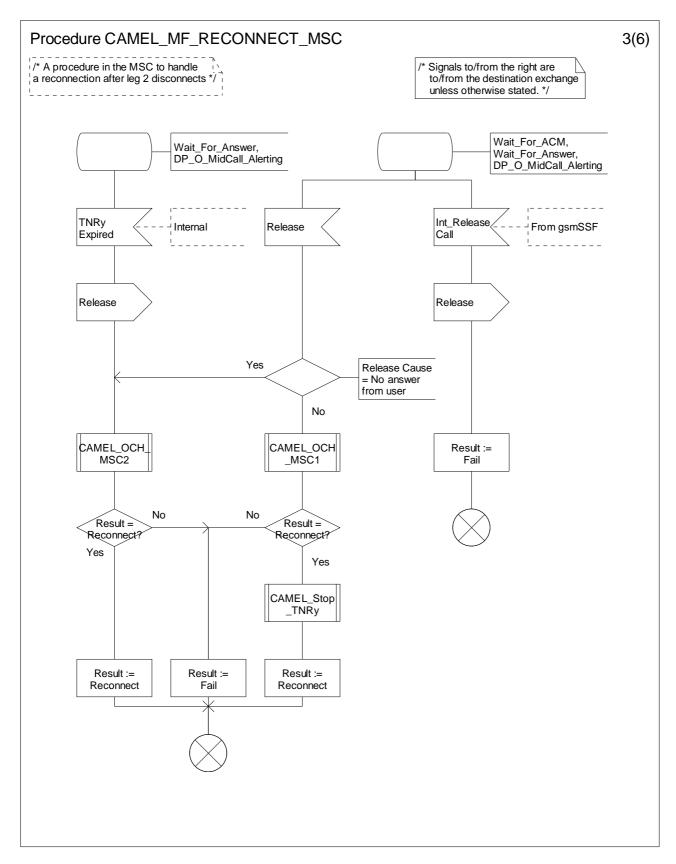


Figure 4.88-3: Procedure CAMEL_MF_RECONNECT_MSC (sheet 3)

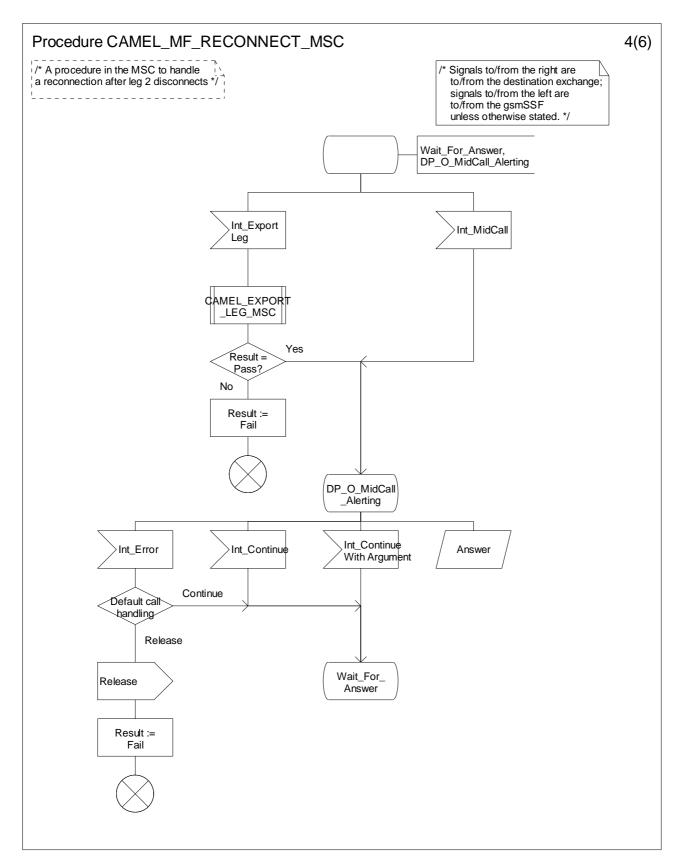


Figure 4.88-4: Procedure CAMEL_MF_RECONNECT_MSC (sheet 4)

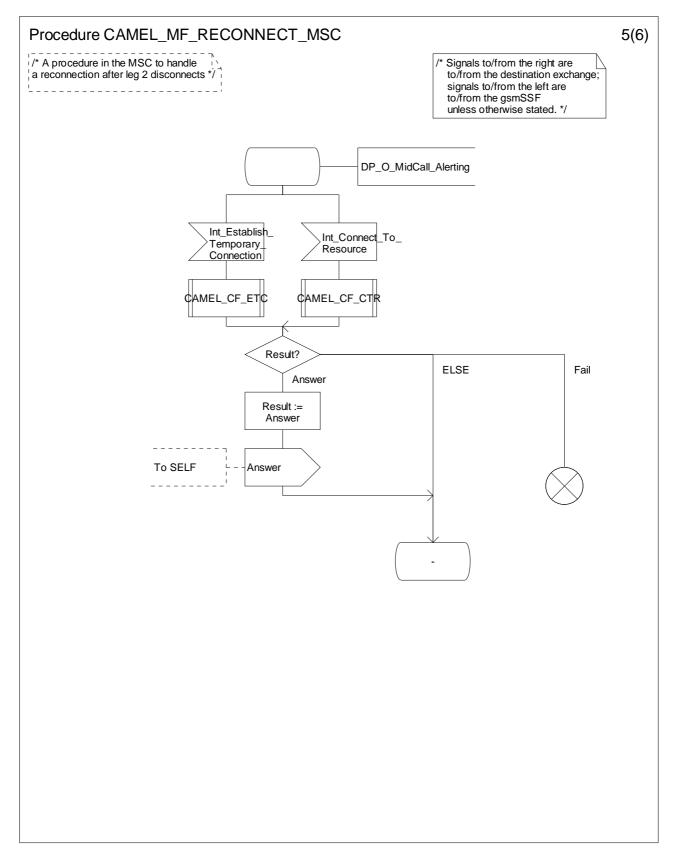


Figure 4.88-5: Procedure CAMEL_MF_RECONNECT_MSC (sheet 5)

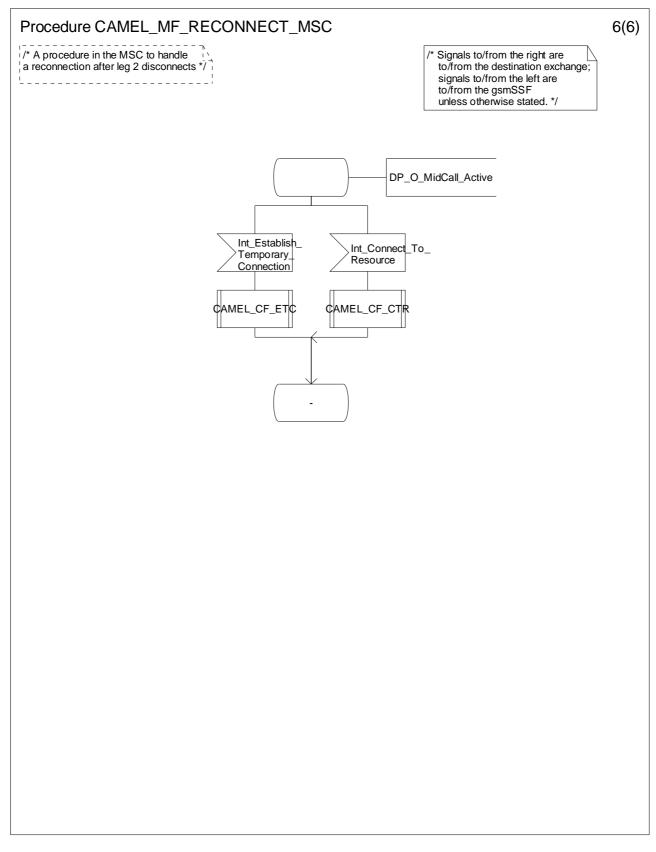


Figure 4.88-6: Procedure CAMEL_MF_RECONNECT_MSC (sheet 6)

4.5.6 Handling of gsmSCF initiated calls

4.5.6.1 Handling of gsmSCF initiated calls in the MSC

Handling of gsmSCF initiated calls in the MSC involves the following process and procedures:

- Process CAMEL_ICA_MSC;
- Procedure CAMEL_ICA_MSC_ALERTING;
- Procedure CAMEL_ICA_MSC_ANSWER;
- Procedure CAMEL_ICA_MSC1;
- Procedure CAMEL_ICA_MSC2;
- Procedure CAMEL_ICA_Dialled_Services.

The Process CAMEL_ ICA_MSC handles both gsmSCF initiated new calls and gsmSCF initiated new parties.

The following paragraphs give details on the behaviour of the MSC in the process CAMEL_ICA_MSC.

4.5.6.1.1 Actions of the MSC on receipt of Int_Error

The process CAMEL_ICA_MSC returns to idle.

4.5.6.1.2 Actions of the MSC on receipt of Int_Continue

The MSC continues processing without any modification of call parameters.

4.5.6.1.3 Actions of the MSC on receipt of Int_Continue_With_Argument

The MSC continues processing with modification of call parameters.

4.5.6.1.4 Actions of the MSC on receipt of Int_Disconnect_Leg

A Release is sent to the destination exchange if required. The release cause received in the Int_Disconnect_Leg signal is used. The process CAMEL_ICA_MSC returns to idle.

4.5.6.1.5 Actions of the MSC on receipt of Int_Release_Call

A Release is sent to the destination exchange if required. The release cause received in the Int_Release_Call signal is used. The MSC then releases all call resources and the process CAMEL_ICA_MSC returns to idle.

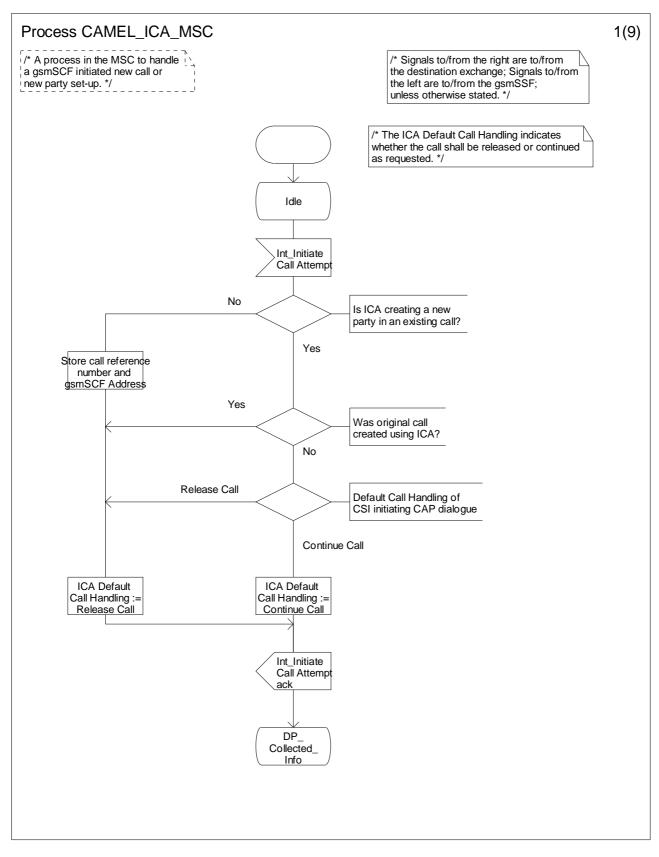


Figure 4.89-1: Process CAMEL_ICA_MSC (sheet 1)

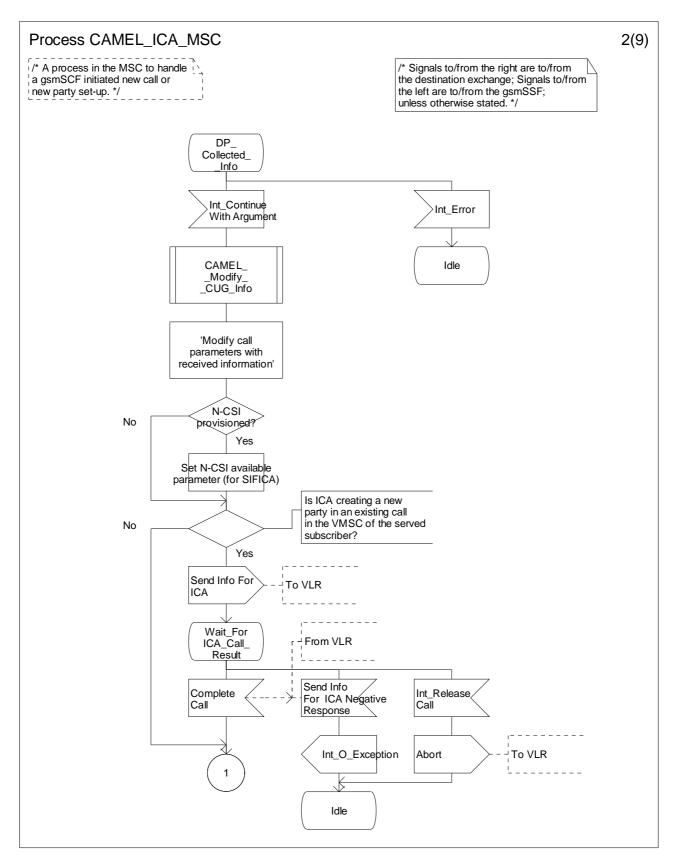


Figure 4.89-2: Process CAMEL_ICA_MSC (sheet 2)

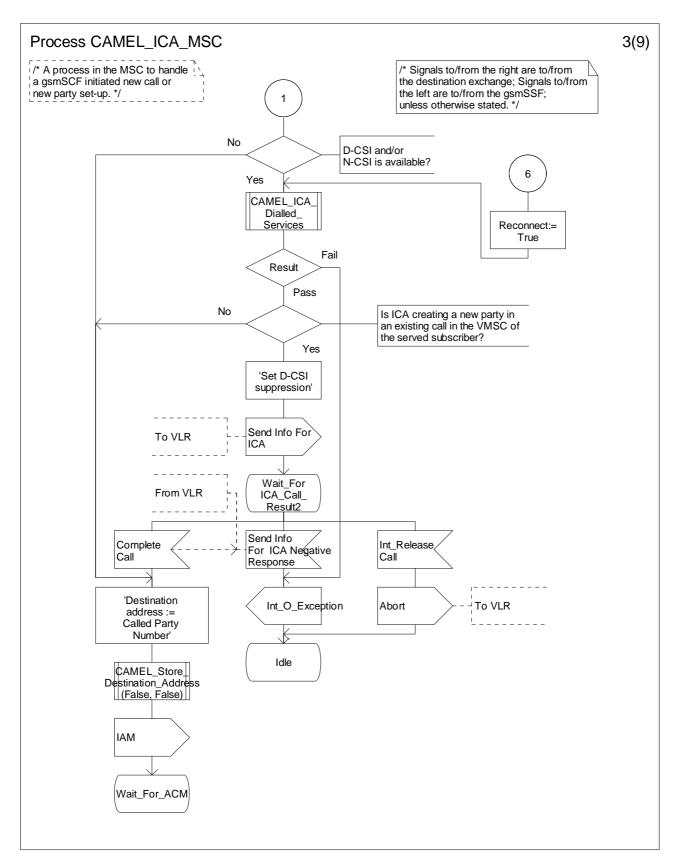


Figure 4.89-3: Process CAMEL_ICA_MSC (sheet 3)

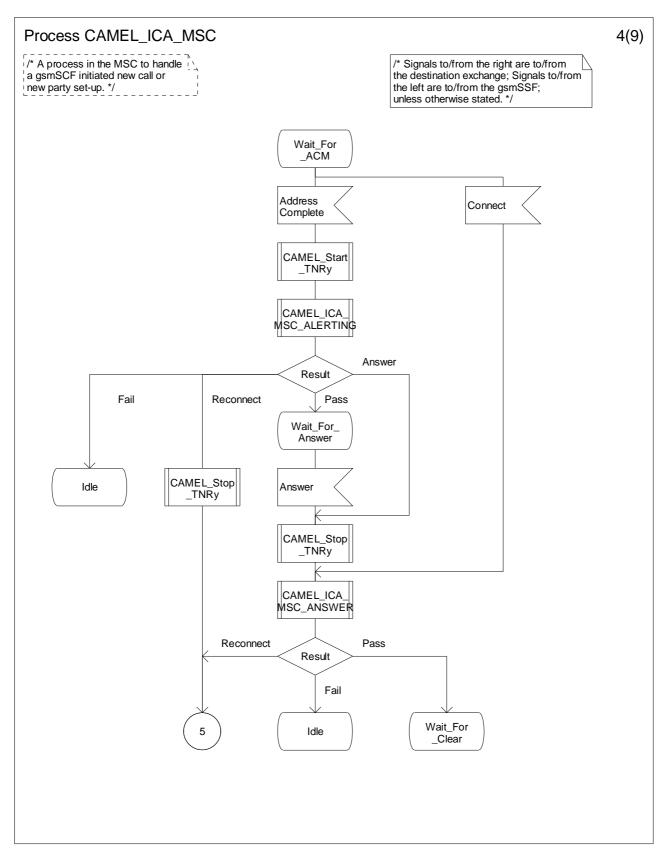


Figure 4.89-4: Process CAMEL_ICA_MSC (sheet 4)

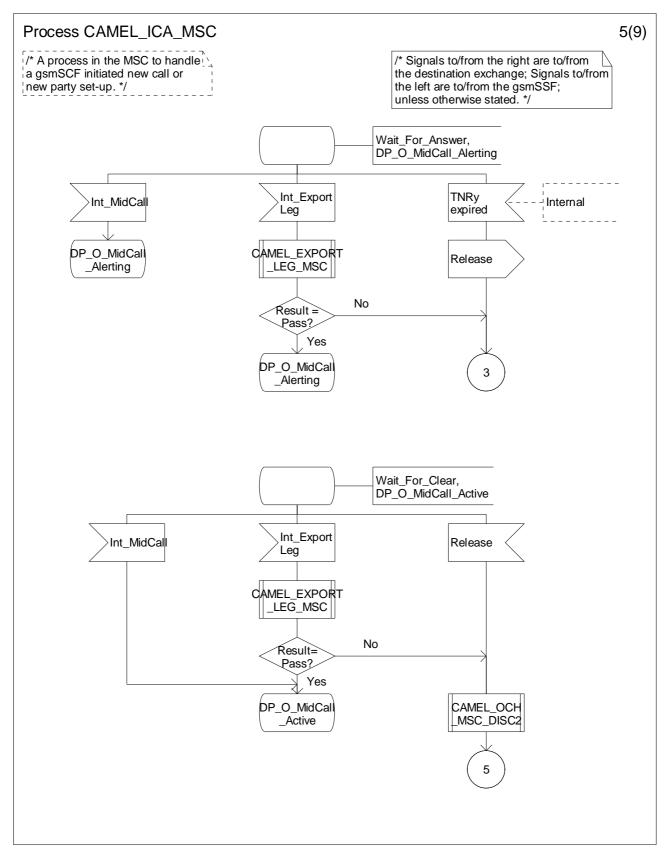


Figure 4.89-5: Process CAMEL_ICA_MSC (sheet 5)

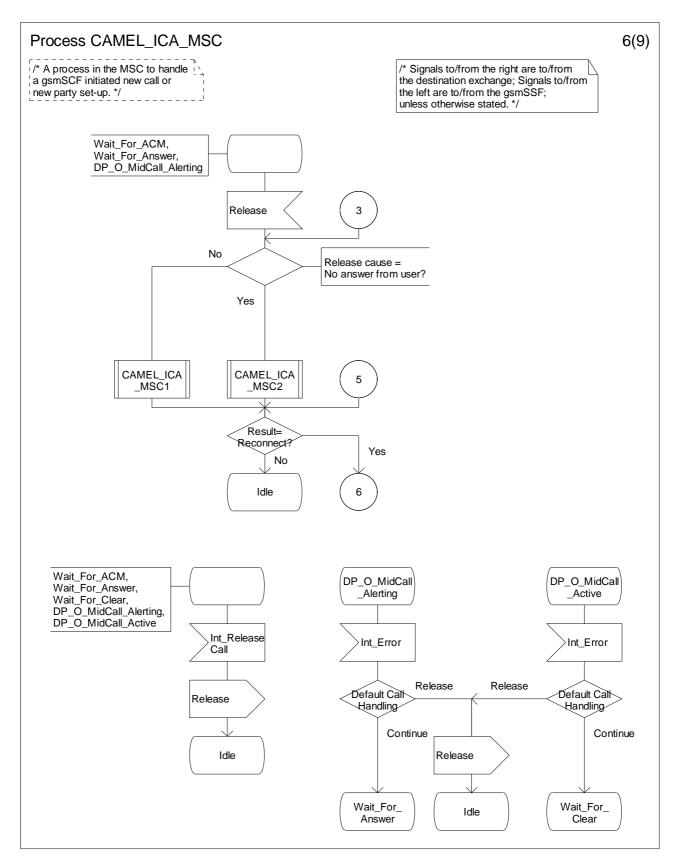


Figure 4.89-6: Process CAMEL_ICA_MSC (sheet 6)

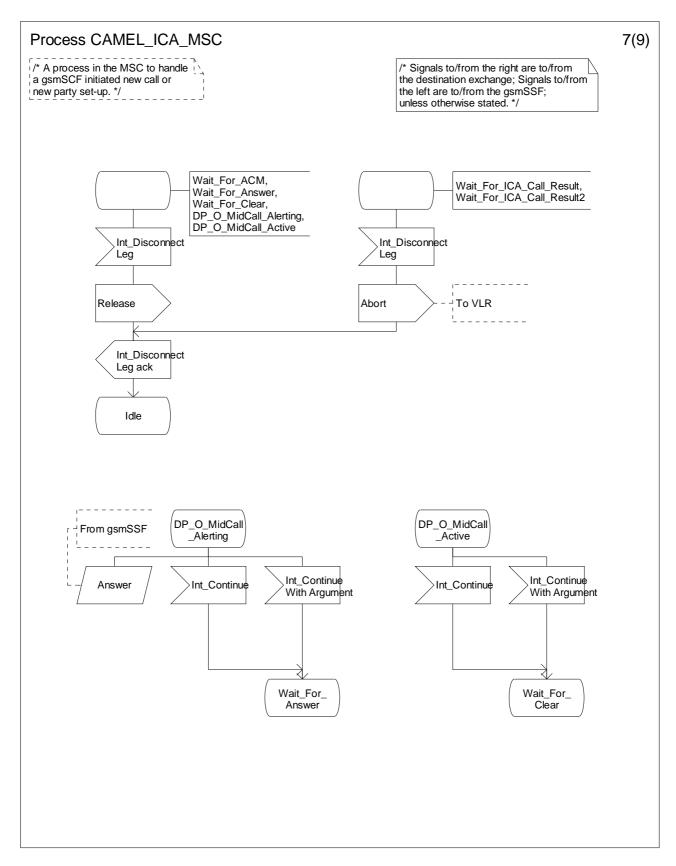


Figure 4.89-7: Process CAMEL_ICA_MSC (sheet 7)

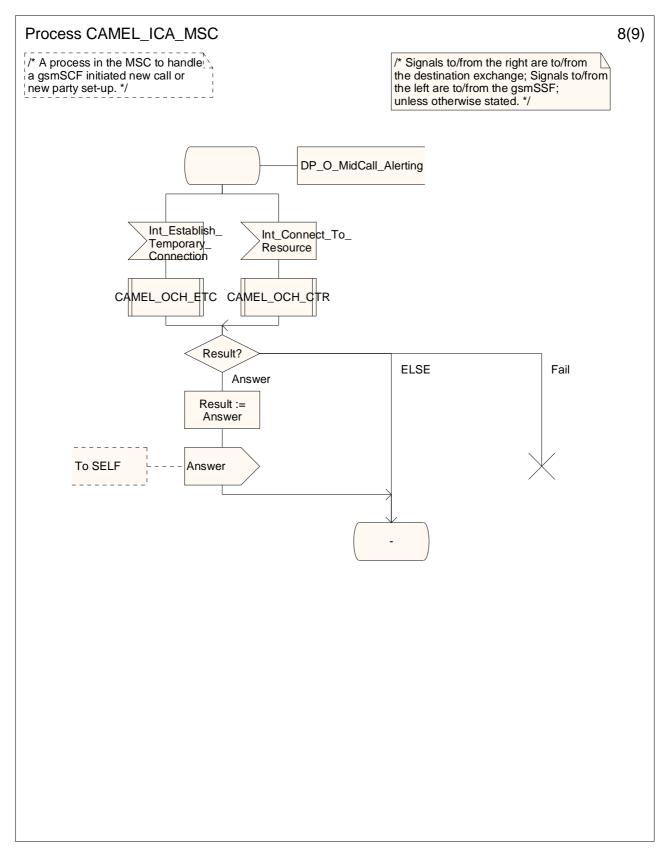


Figure 4.89-8: Process CAMEL_ICA_MSC (sheet 8)

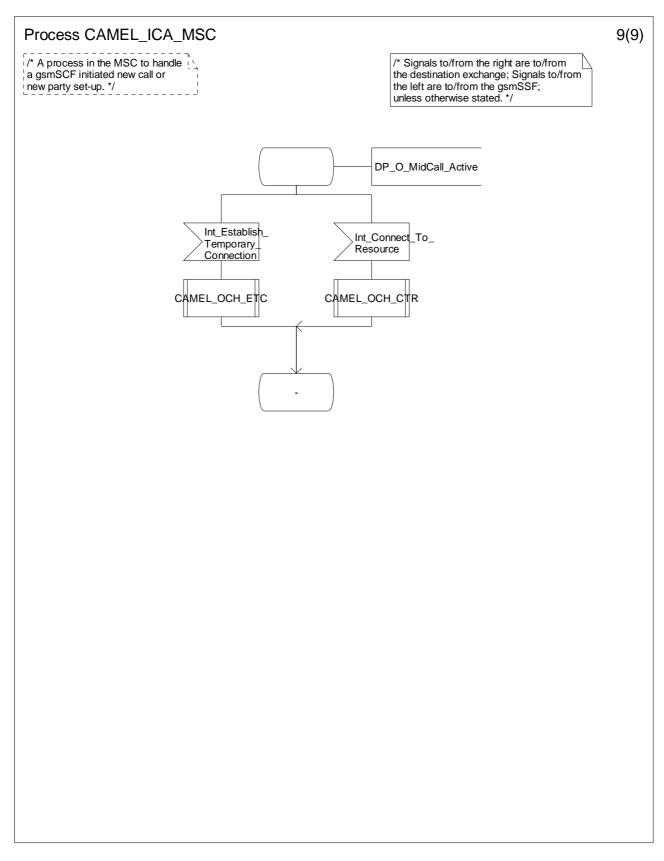


Figure 4.89-9: Process CAMEL_ICA_MSC (sheet 9)

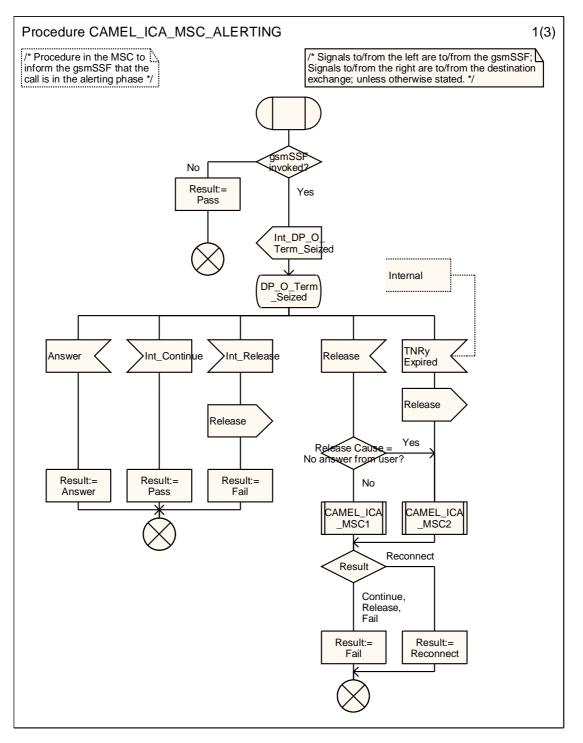


Figure 4.90-1: Procedure CAMEL_ICA_MSC_ALERTING (sheet 1)

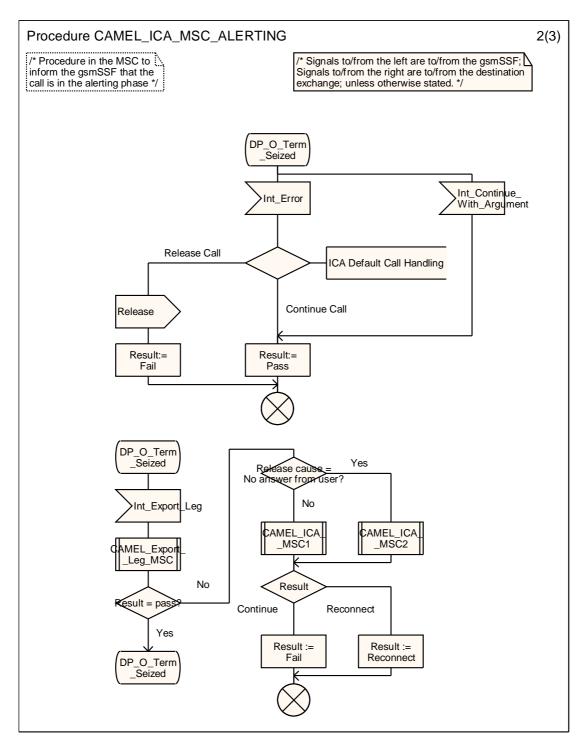


Figure 4.90-2: Process CAMEL_ICA_MSC_ALERTING (sheet 2)

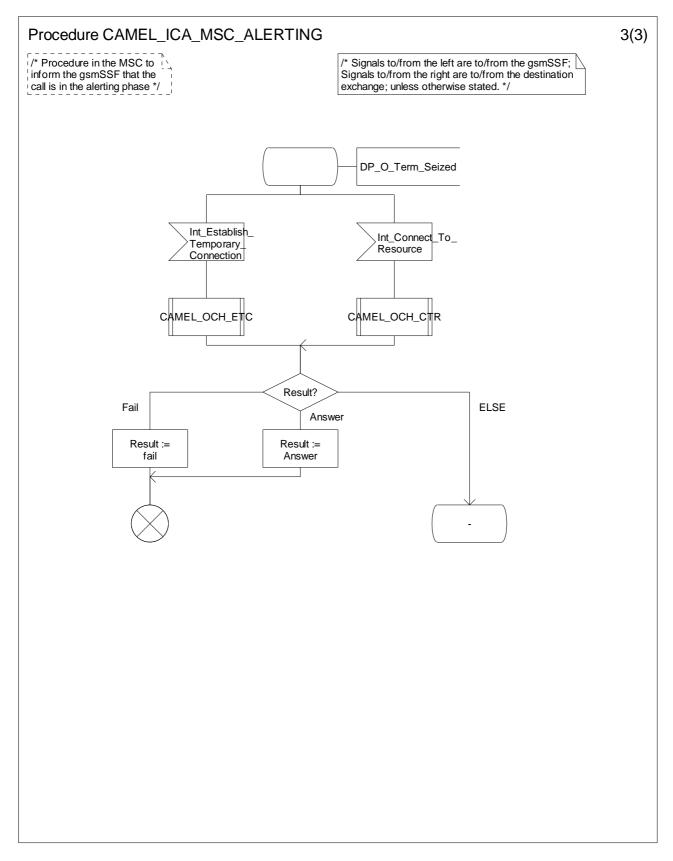


Figure 4.90-3: Process CAMEL_ICA_MSC_ALERTING (sheet 3)

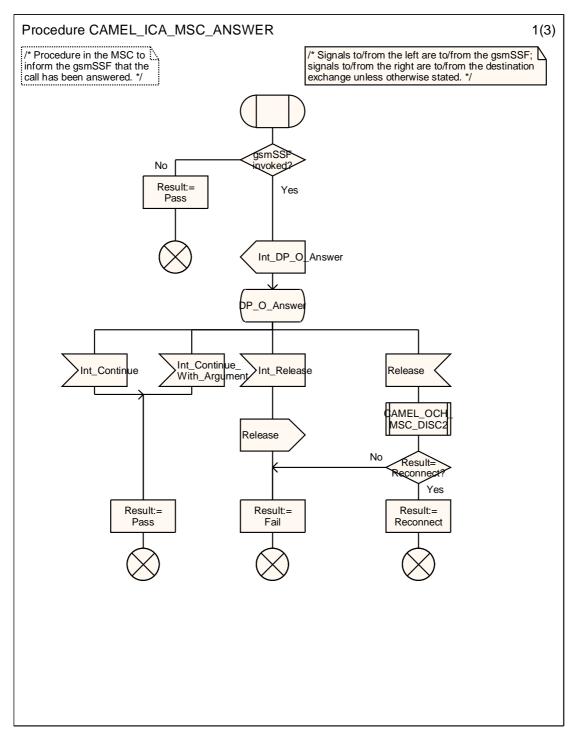


Figure 4.91-1: Procedure CAMEL_ICA_MSC_ANSWER (sheet 1)

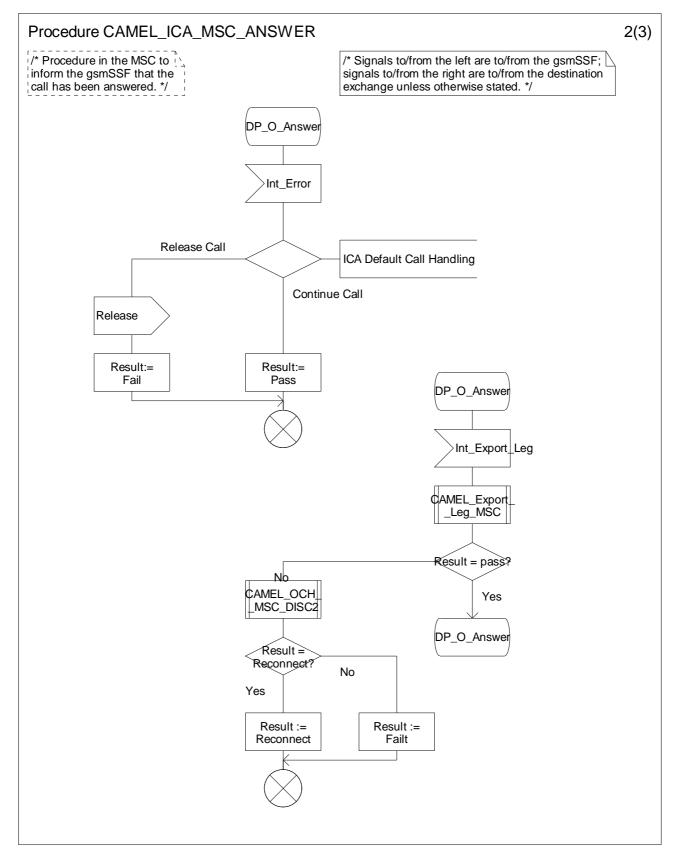


Figure 4.91-2: Process CAMEL_ICA_MSC_ANSWER (sheet 2)

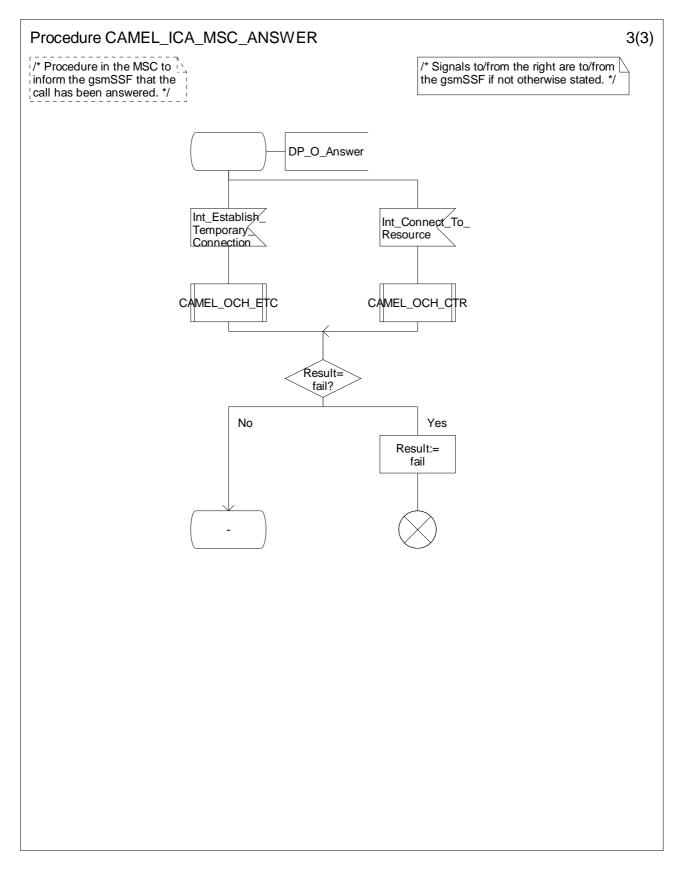


Figure 4.91-3: Process CAMEL_ICA_MSC_ANSWER (sheet 3)

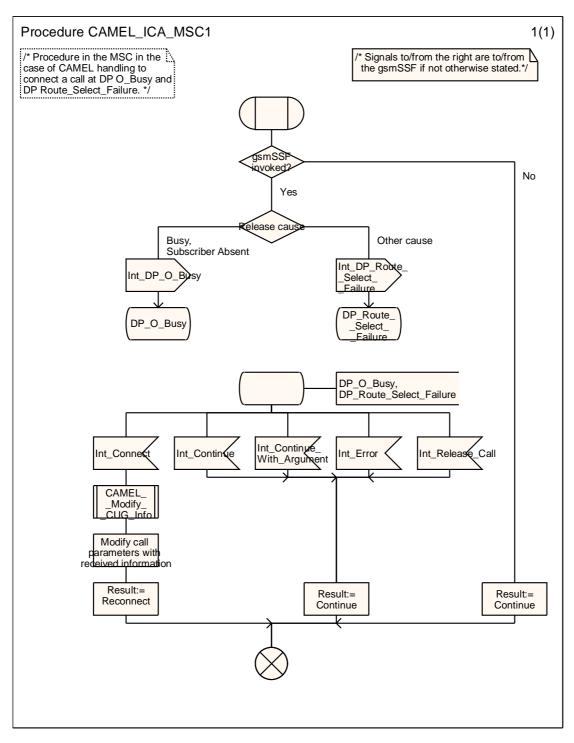


Figure 4.92-1: Procedure CAMEL_ICA_MSC1 (sheet 1)

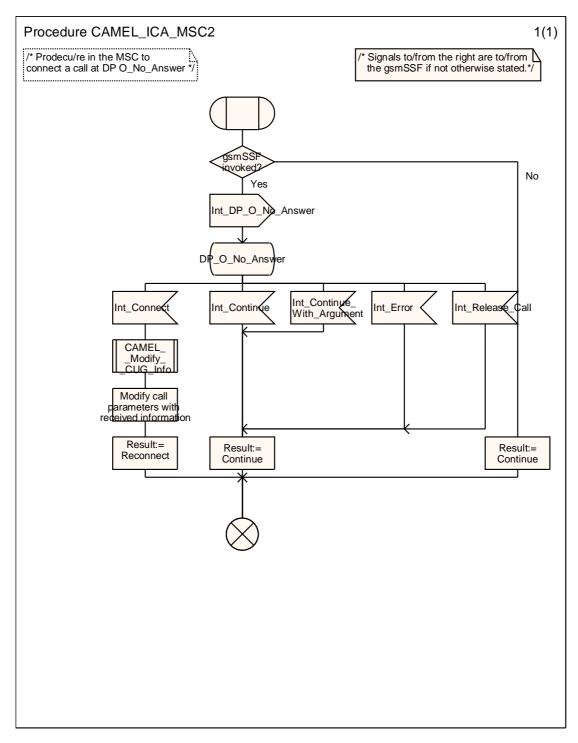


Figure 4.93-1: Procedure CAMEL_ICA_MSC2 (sheet 1)

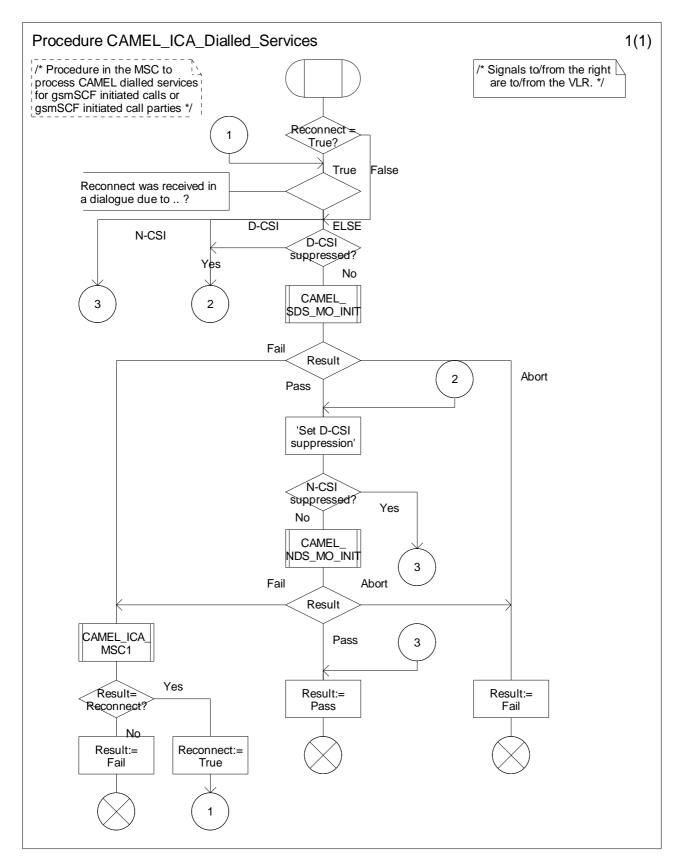


Figure 4.94-1: Procedure CAMEL_ICA_Dialled_Services (sheet 1)

4.5.6.2 Handling of gsmSCF initiated calls in the VLR

Handling of gsmSCF initiated calls in the VLR involves the following process and procedures:

- Process CAMEL_ICA_VLR.

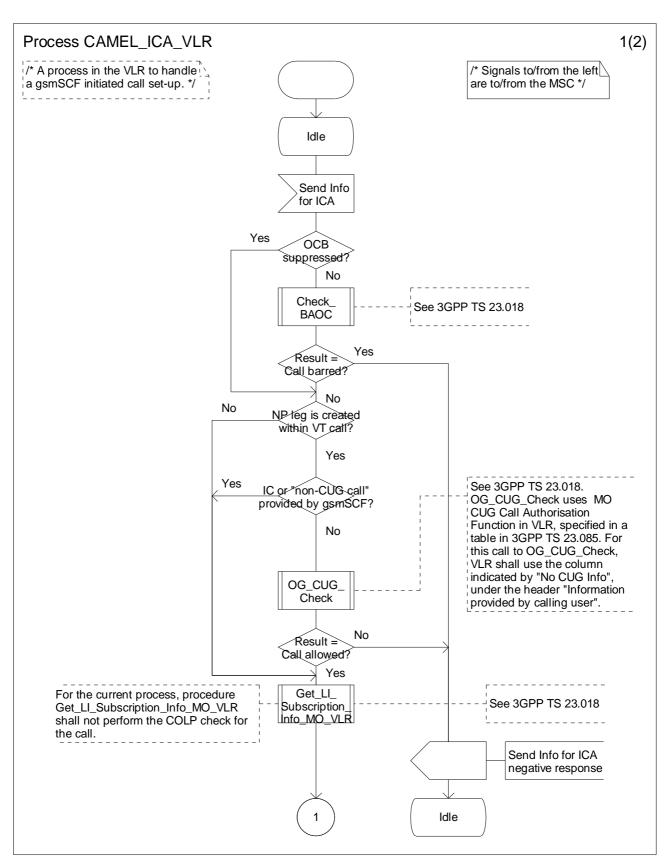


Figure 4.95-1: Process CAMEL_ICA_VLR (sheet 1)

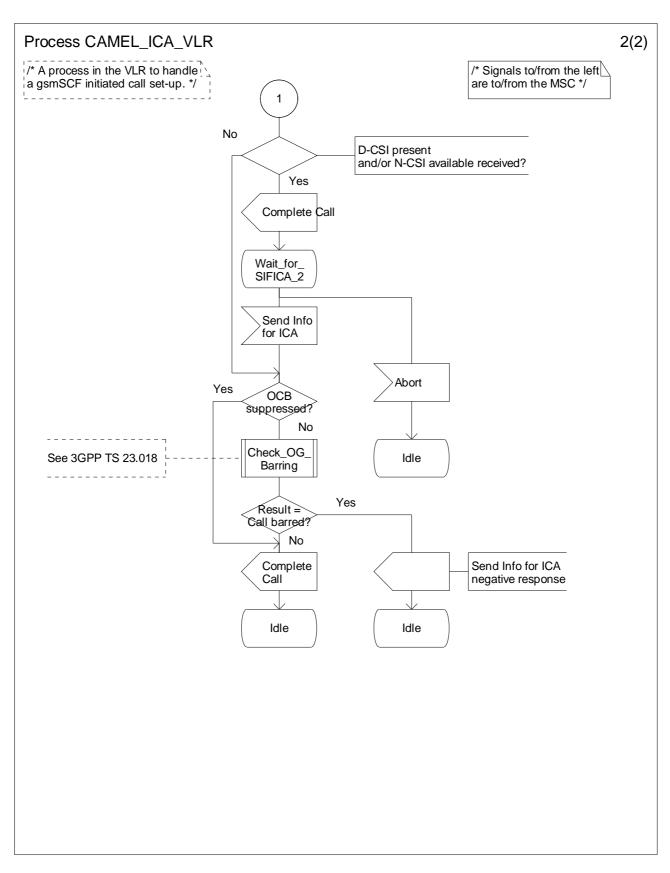


Figure 4.95-2: Process CAMEL_ICA_VLR (sheet 2)

4.5.7 Handling of mobile calls in the gsmSSF

Handling of mobile calls in the gsmSSF involves the following processes and procedures:

- Process CS_gsmSSF;
- Procedures and process Check_Criteria;
- Procedure Connect_To_Resource;
- Procedure Handle_AC;
- Procedure Handle_ACR;
- Procedure Handle_CIR;
- Procedure Handle_CIR_leg;
- Procedure Complete_FCI_record;
- Procedure Complete_all_FCI_records;
- Procedure Handle_SCI;
- Process CSA_gsmSSF;
- Procedure Handle_O_Answer;
- Procedure Handle_T_Answer.

The detailed error handling for the process CS_gsmSSF and the associated procedures is specified in 3GPP TS 29.078 ([36]).

4.5.7.1 Call duration control

4.5.7.1.1 Information flow for call duration control

The following diagram shows the handling of the different timers that are used in the process CS_gsmSSF and in the procedures Handle_AC, Handle_ACR, Handle_CIR. Timers Tssf, Tcp, Tsw, Tw and DELTA are defined in the process CS_gsmSSF.

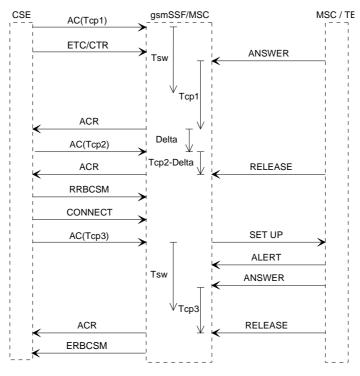


Figure 4.96: Information flow for call control duration

The following diagram shows an example of the handling of call duration control for CPH configurations.

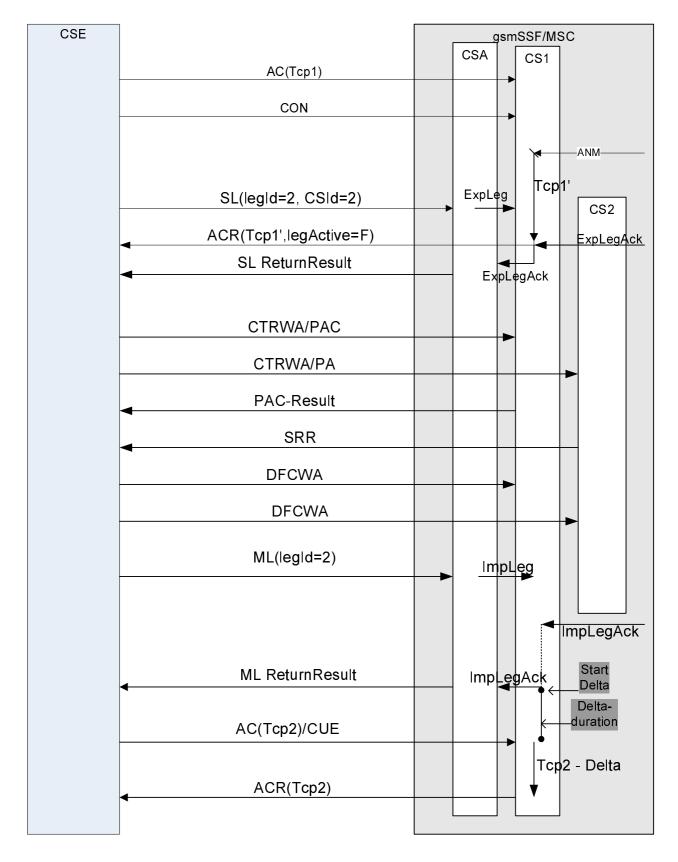


Figure 4.96a: Information flow for call control duration in CPH configurations

4.5.7.1.2 Audible indicators for call duration control

The gsmSCF may instruct the gsmSSF to play either a fixed sequence of tones or a variable sequence of tones with the Apply Charging information flow. The gsmSCF may also instruct the gsmSSF to play a variable sequence of tones with the Play Tone information flow.

For the case of the fixed sequence of tones, the gsmSSF shall play a single sequence of three tones. The duration of each of the tones shall be 200 milliseconds with an intertone interval of 200 milliseconds. This shall be played 30 seconds before the end of a call period. For the case of a variable sequence of tones, or a burst list, the gsmSCF shall indicate the number of tones per burst, the number of bursts to be played, the tone duration, interval between the tones and the interval between the bursts. In addition, the gsmSCF shall indicate in the Apply Charging information flow, the warning time before call period expiry at which the playing of the burst list shall start. Figure 4.97 provides a graphical representation of the variable burst list in the case where there are three tones per burst and three bursts in the burst list. The Warning Period in figure 4.97 applies to the Apply Charging information flow only.

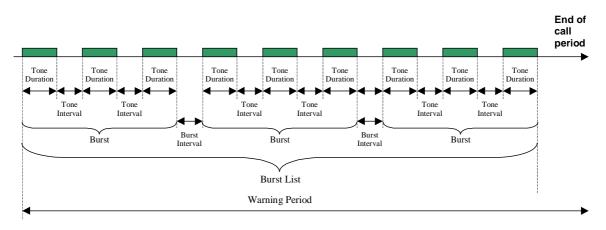


Figure 4.97: Representation of burst list

4.5.7.2 The gsmSCF control of e-values

4.5.7.2.1 Procedure Handle_SCI

There are independent Tariff Switch Timers for the control of the call duration Tsw(pty) and for the gsmSCF control of e-values Tsw(SCI). The gsmSCF control of e-values is via the Send Charging Information information flow.

The following terminology has been used for e-parameters:

- Applicable and in use. The set of e-parameters is currently applicable in the MSC and the set has been sent to the MS.
- Applicable but waiting. The set of e-parameters is currently applicable in the MSC but the set has not yet been sent to the MS.
- Applicable but not in use. The set of e-parameters is currently applicable in the MSC but it cannot be sent to the MS, e.g. because the Advice of Charge supplementary service is not subscribed.
- Stored. The set of e-parameters is not yet applicable. The stored set of e-parameters becomes applicable when a tariff switch occurs.

The table below defines the actions of the Procedure Handle_SCI.

Table 4.6: Handling of SCI in the gsmSSF

| received Tsw(SCI) | Primary dialogue (note 1) | | Secondary |
|-------------------|---------------------------------|------------------------------|-----------|
| and set of | no active call / SRF connection | active call / SRF connection | dialogue |

| | | Tsw(SCI) not | Tsw(SCI) | Tsw(SCI) not | Tsw(SCI) | |
|--------------------------|--------------|------------------------|--|---------------------------|-----------------------|-------------------|
| | | running and no | running and | running and no | running and | |
| | | e-parameters | e-parameters | e-parameters | e-parameters | |
| | | stored | stored | stored | stored | |
| | 1 set | send 1st set to | stop Tsw(SCI); | send 1st set to | stop Tsw(SCI); | send 1st set to |
| T (0.01) | | MSC | discard stored set; | MSC | discard stored | MSC |
| Tsw(SCI) | | | send 1st set to | | set; | |
| not received | | | MSC | | send 1st set to | |
| | | | | | MSC | |
| Tsw(SCI) not received | 2 sets | error | error | error | error | error |
| | 1 set | error | error | store 1st set; | stop Tsw(SCI); | error |
| | | | | start Tsw(SCI) | discard stored | |
| Tsw(SCI) | | | | | set; | |
| received | | | | | store 1st set; | |
| | | | | | start new | |
| | | | - (2.2.1) | | Tsw(SCI) | |
| Tsw(SCI) | 2 sets | send 1st set to | stop Tsw(SCI); | error | error | send 1st set to |
| received | | MSC, | discard stored set; | | | MSC; |
| | | store 2nd set; | send 1st set to | | | store 2nd set; |
| | | start Tsw(SCI) | MSC; store 2nd set; | | | start Tsw(SCI) |
| | | | start new | | | |
| | | | Tsw(SCI) | | | |
| NOTE 1 P | rimary dialo | oque: The primary d | lialogue is initiated du | e to TDP Collected Ju | ofo TDP Analysed | Information or |
| | | | P Terminating_Attemp | | | |
| | | | alysed_Information is | | | |
| | | to TDP Collected_ | | | | engenig |
| NOTE 2: S | econdary d | lialoque: The secon | dary dialogue is initiat | ed due to TDP Analy | sed Information. | |
| | | | connection" is true if t | | | (CSA) or if an |
| S | RF is conne | ected to a Call Segr | ment in this CSA. Inco | ming legs are active | after an answer is s | ent and before |
| th | ne leg begin | ns to release. Outgo | ing legs are active aft | er an answer is recei | ved and before the | leg is begins to |
| | elease. | | | | | |
| | | | parameters to the MS | C this will overwrite the | ne current set of e-p | parameters in the |
| | | rameters are applic | | | | |
| | | | d e-parameters to be | | the MS. The MSC | shall send these |
| | -parameters | s to the IVIS in a Cor | nnect message or in a | a Facility message. | | iouch choon |
| NOTE 6: S | econdary d | the primary dialogue | n only give e-parame e gsmSCF. After seco | eter(s)/TSW(SCI) when | they have not prev | tously been |
| | | | SCF shall not give fu | | | |
| | formation). | | | | | ond ging |
| | | | rvice subscription res | triction by a home net | twork operator. For | N-CSI, this is |
| | | | nt between the home | | | |
| | | ble within a home ne | | | | , |
| | | | closed then the store | d e-parameters given | by that dialogue ar | e discarded. Any |
| | | | also stopped when the | | | |
| | | | re not stored but whic | | | |
| | | | e but waiting, or applie | | | |
| | | | also valid after the gs | | | |
| | | | se new e-parameters | shall overwrite the a | pplicable e-paramet | ters given by the |
| | | AP dialogues. | | | | |
| | | | pplicable to VT calls. | O I | | |
| | | | ke care when using S | | | |
| | | | rsions of CAMEL. In s | | | |
| | | | in the primary dialog | ue is overwritten by a | aritt Switch timer (| (TSW(SCI)) |
| In | normation r | eceived in the seco | nuary dialogue. | | | |

4.5.7.2.2 Process Tsw_For_SCI

The process Tsw_For_SCI exists per call. That is there is one process instance per CSA. The Tariff Switch Timers for the gsmSCF control of e-values Tsw(SCI).

| Process Tsw_For_SCI | | 1(2) |
|--|--|------|
| | /* Signals to/from the left are to/from the MSC of the leg concerned (the CAMEL subscriber); signals to/from the right are to/from the process CS_gsmSSF of the leg concerned (the CAMEL subscriber. */ | |
| /* Timers used in the Tsw_For_CSI process: | | |
| Tsw(SCI): Timer for tariff switch for the gsmSCI At the expiration of this timer, a new tariff for t | F controlled e-values. he gsmSCF controlled e-values shall be started. | |
| The CS_gsmSSF related to leg of the CAMEL s in the procedure Handle_SCI). The timer Tsw(SCI) is stopped on release of the when the relationship to the gsmSCF is closed | e leg of the CAMEL subscriber or | |
| */ | | |
| Set Tir St Tsw | le her tart (SCI) with received value ming | |

Figure 4.98-1: Process Tsw_For_SCI (sheet 1)

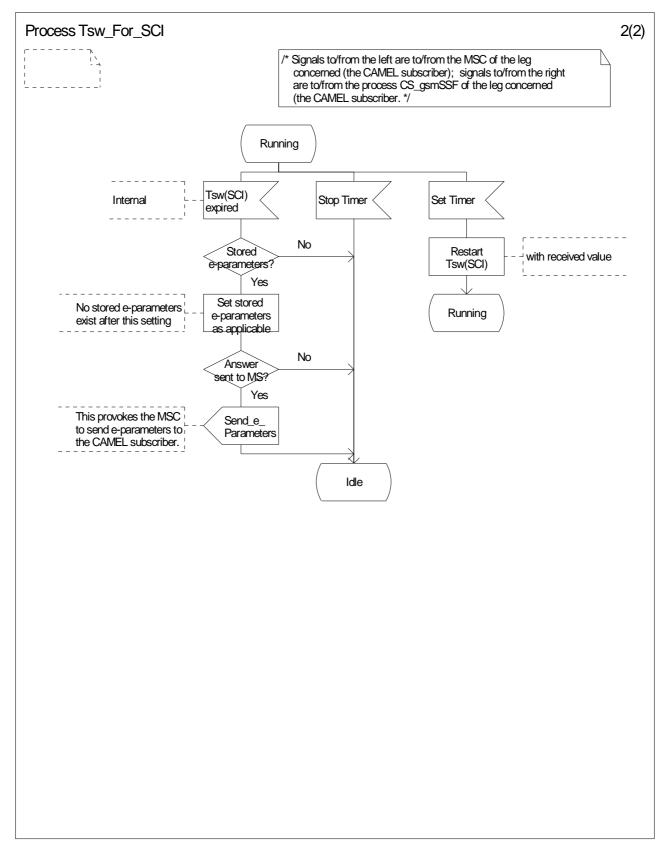


Figure 4.98-2: Process Tsw_For_SCI (sheet 2)

4.5.7.3 Behaviour of the gsmSSF in the process CS_gsmSSF

The following paragraphs give details on the behaviour of the gsmSSF in the process CS_gsmSSF.

4.5.7.3.1 Actions of the gsmSSF on receipt of CAP_Request_Report_BCSM_Event (in the state Waiting_For_Instructions)

The process CS_gsmSSF arms the requested EDP, if the arming rules are fulfilled and returns to the state Waiting_For_Instructions.

The gsmSCF may request EDPs for any one or more of Answer, Busy, No Answer, Abandon, Route Select Failure and Disconnect event for a party in the call.

4.5.7.3.2 Actions of the gsmSSF on receipt of CAP_Continue (in the state Waiting_For_Instructions)

An Int_Continue signal is sent to instruct the GMSC or MSC to continue the call set-up with the original call parameters.

4.5.7.3.3 Actions of the gsmSSF on receipt of CAP_Release_Call (in the state Monitoring)

When a control relationship exists between the gsmSCF and gsmSSF (at least one EDP-R is armed), the gsmSCF may spontaneously instruct the gsmSSF to release the call at any time using the Release Call information flow. The Release Call information flow shall not be sent from the gsmSCF if only monitor relationship exists between the gsmSSF and the gsmSCF.

4.5.7.3.4 Actions of the gsmSSF on receipt of Int_DP_T_Busy or Int_DP_T_No_Answer including the parameter Call Forwarded (in the state Monitoring)

If the handling of Int_DP_T_Busy signal or Int_DP_T_No_Answer signal including the parameter Call Forwarded leads to the gsmSSF sending a CAP_Event_Report_BCSM to the gsmSCF, the gsmSSF shall include the parameter Call Forwarded in the Event Specific Information BCSM.

4.5.7.4 Outstanding Request Counter and Rules for CAMEL

In the following the rules on handling of the 'outstanding requests' variables in the process CS_gsmSSF are given. They are storing the number of required resumptions.

- 1) There shall be one outstanding requests variable ORC_Leg (legID) per leg to handle TDP-R and EDP-R reports and ICA.
- 2) In addition there shall be one outstanding requests variable ORC_CS (CSID) per call segment to handle the CPH IFs.
- 3) A leg will only be resumed if the ORC_Leg (legID) variable for this leg and the ORC_CS (CSID) for the call segment containing the leg are 0.
- 4) Events that cause the suspension of the call processing are signalling events armed as TDP-Rs or EDP-Rs, or the processing of a CPH IF (Disconnect Leg, Split Leg or Move Leg) or Initiate Call Attempt sent by the gsmSCF.
 - a) For TDP-R or EDP-R events the number of required resumptions relative to the associated leg will be incremented by 1. For TDP-R, the associated leg is always leg 2.
 - b) For CPH IFs the number of required resumptions per call segment will be set to one if it is still 0. Otherwise the number of resumptions remains unchanged. For Split Leg the number of required resumptions for each of the source call segment and the target call segment will be set to one if it is still 0
 - c) For ICA the number of required resumptions relative to the associated leg will be set to 1.
- 5) In addition the CS_gsmSSF stores information about the events (DP with the associated leg, CPH) that require resumption and keep track of the order of events for TDP-Rs and EDP-Rs for each leg. The order of resumptions for a leg shall be the order in which the suspension events occured for that leg.

- 6) For DP event resumption Continue with Argument with legID or Continue are valid. If not otherwise stated below, for each received resumption the number of required resumption for that leg will be decremented by 1 if it was a valid resumption for the event that has to be handled first. Decrementing of the outstanding requests variables does not go below 0.
- 7) For CPH resumption Continue with Argument with CSID is valid. On receipt of the resumption the number of required resumptions for that call segment will be set to 0.
- 8) For ICA resumption Continue with Argument with LegId is valid. On receipt of the resumption the number of required resumptions for that Leg will be set to 0.
- 9) If Continue with Argument with neither LegID nor CSID is received, then the number of resumptions required for the leg that was reported will be decremented by 1. If reporting is performed on more than one leg, then the related leg will be selected following the sequence of the reporting.
- 10) If Continue is received, then the number of resumptions required for the leg that was reported will be decremented by 1. If reporting is performed on more than one leg, then the related leg will be selected following the sequence of the reporting.
- 11) The processing of a Connect with a LegID causes the number of required resumptions for that leg to be decremented by 1. The processing of a Connect without a LegID causes the number of resumptions for the LegID = 2 to be set to 0.
- 12) The processing of Tssf expiry and of TC Abort causes the number of resumptions required to be set to 0 and the call processing to be resumed. All stored resumption events are discarded.

13)On receipt of a Disconnect Leg the number of resumptions required for the corresponding leg is set to 0.

14) If Release Call is used, nothing needs to be resumed.

4.5.7.5 Process CS_gsmSSF and procedures

| Process CS_gsmSSF | 1(63) |
|--|-------|
| /* Invocation of CS_gsmSSF */ | |
| | |
| /* Timers used in the CS_gsmSSF process: | |
| Tssf: Application timer in the ssf. | |
| The following timers are applicable for call legs as well as for the connected SRF (srf ID). That is 'pty' may be a leg ID or an srf ID. Tcp(pty): Timer for call period. This timer measures the duration of a call period. Tsw(pty): Timer for tariff switch. At the expiration of this timer, a new tariff shall be started. Tw(pty): Warning timer. At the expiration of this timer, a warning tone shall be played to the CAMEL subscriber. For the New Call case (NC-call) the first party created shall receive the tone. DELTA(pty): time, measured in the CS_gsmSSF, elapsed | |
| (i) between the time an ApplyChargingReport operation is sent to the gsmSCF and the time an ApplyCharging operation is received from the gsmSCF for that pty. Or (ii) between the precautionary start of DELTA measurement and the time an ApplyCharging operation is received from the gsmSCF for that pty. | |
| Tccd(pty): Control of call duration timer. This timer supervises if after sending of ACR a new AC is received for that pty. Tccd has a value range of 1 to 20 seconds. | |
| Ranges for the default values for Tssf. - non user interaction Tssf timer value: 1 second to 20 seconds - user interaction Tssf timer value: 1 minute to 30 minutes */ | |
| | |
| | |
| | |
| | |
| | |
| | |
| | |
| | |
| | |
| | |

Figure 4.99-1: Process CS_gsmSSF (sheet 1)

| cess CS_gsmSSF | 2 |
|--|---------------------------------|
| rocation of CS_gsmSSF */ | |
| | |
| | |
| /* Decision box definitions (1) | 4 |
| 'armed TDPs for this CSI?' It is questioned whether or not the ongoing call can encounter further TDPs which are indicated in the current CSI. | |
| 'Call to be released?' It is checked whether or not the part of the call that is controlled by this CS_gsmSSF pro will be released immediately after CS_gsmSSF has responded; i.e. this part of the call w any signals further on to the CS_gsmSSF. */ | icess instance rill not send |
| | |
| /* Decision box definitions (2) The following decisions are used by procedures in CCF. | |
| 'gsmSSF invoked?' Is the CS_gsmSSF process in any state other than Idle? | |
| | |
| | |
| /* | <u> </u> |
| Note to the task box "Perform implicit disarming of DPs"; | |
| If DP O_Change_Of_Position and/or DP T_Change_Of_Position are disarmed by this ta | sk then |
| the CS_gsmSSF sends | |
| Int_Invoke_O_Change_Of_Position_MSC to the CAMEL_O_CHANGE_OF_POSITION_ | MSC and/or |
| Int_Invoke_T_Change_Of_Position_MSC to the CAMEL_T_CHANGE_OF_POSITION_ | MSC |
| with the parameter "Transparent, respectively. | |
| */ | |
| | |
| | |
| /* Information per each leg: | |
| The following information is present for each leg: | |
| - The timers applicable per leg: Tcp(pty), Tsw(pty), Tw(pty), DELTA(pty) and Tccd(pty). | |
| - AC(pty) pending | |
| - ACR(pty) sent | |
| - Call Information Request (legID) | |
| - Logical call record for FCI (legID) | |
| - ORC_Leg (legID) | |
| If a leg is split or moved into another call segment, then also the following information for together with this leg: | r this leg shall be mov |
| - Call Information Request (legID) | |
| - Logical call record for FCI (legID) | |
| - ORC_Leg (legID) | |
| */ | |
| | |
| | |
| | |
| | |
| | |
| | |
| | |

Figure 4.99-2: Process CS_gsmSSF (sheet 2)

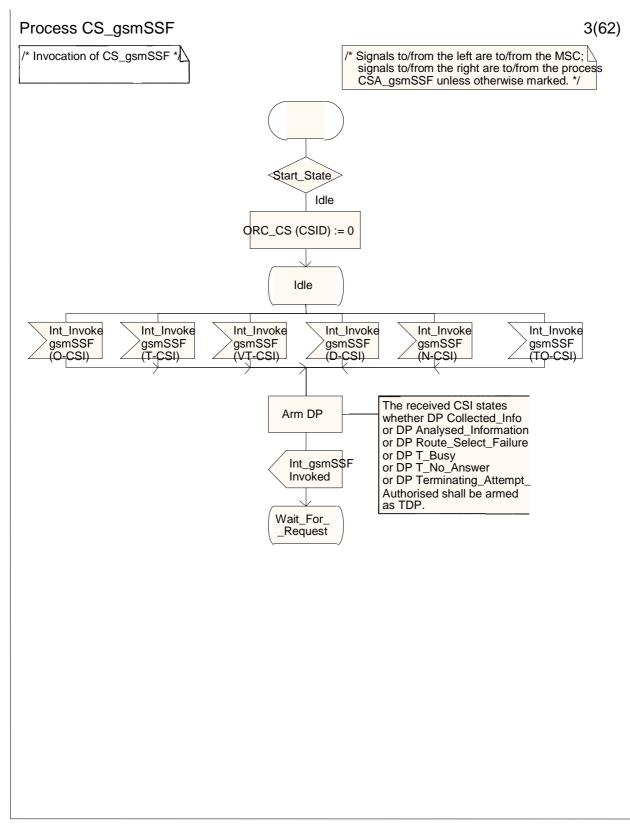


Figure 4.99-3: Process CS_gsmSSF (sheet 3)

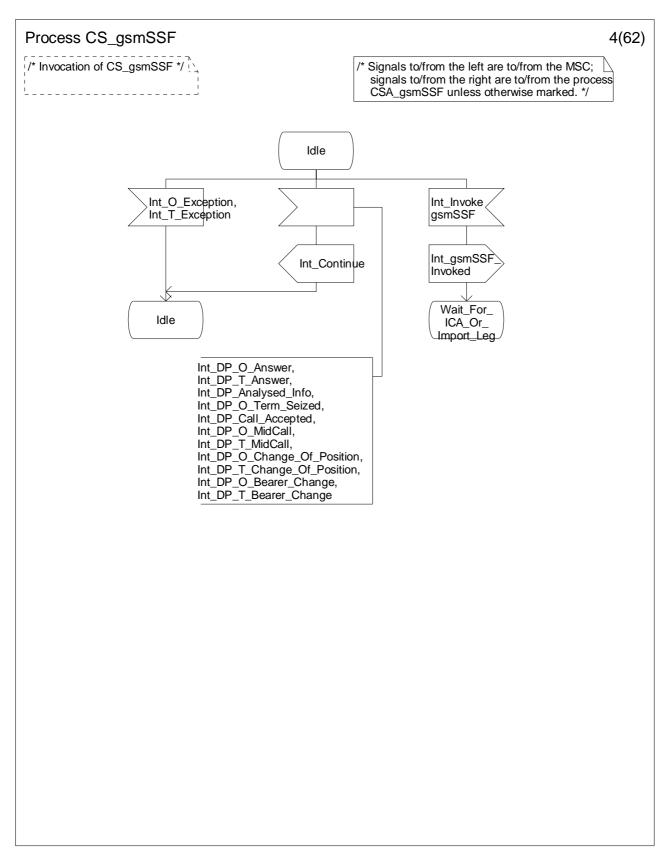


Figure 4.99-4: Process CS_gsmSSF (sheet 4)

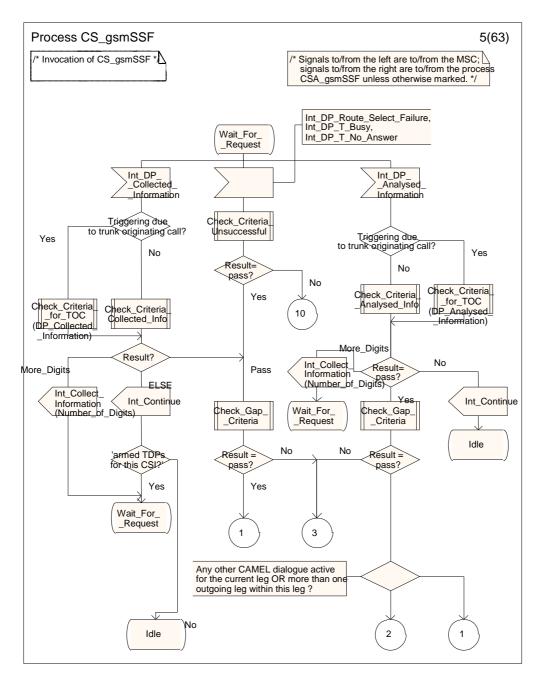


Figure 4.99-5: Process CS_gsmSSF (sheet 5)

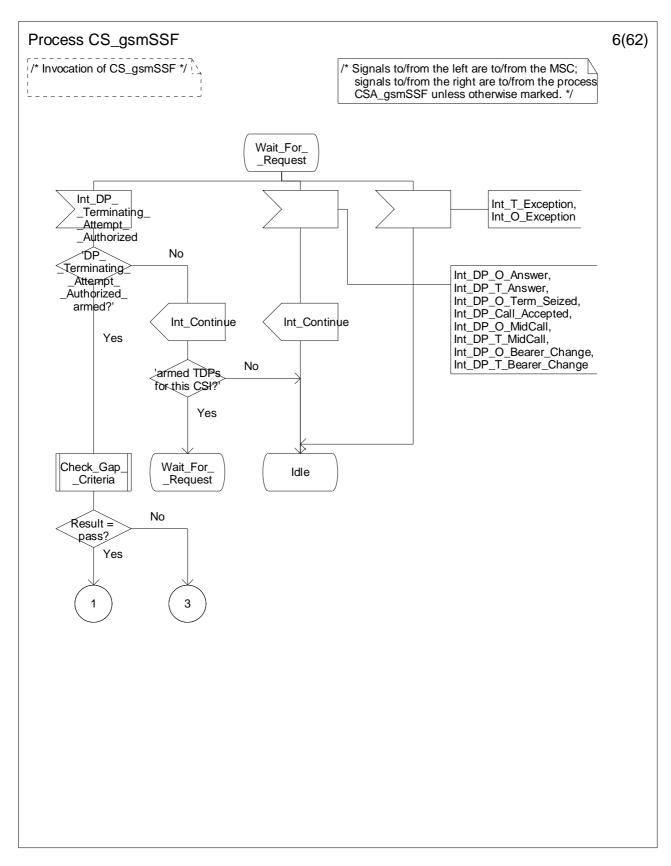


Figure 4.99-6: Process CS_gsmSSF (sheet 6)

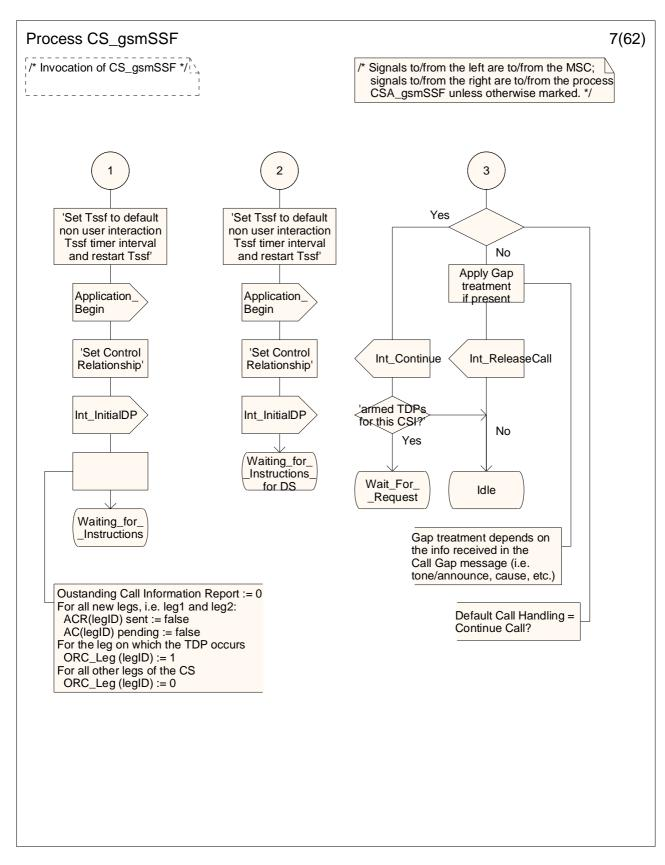


Figure 4.99-7: Process CS_gsmSSF (sheet 7)

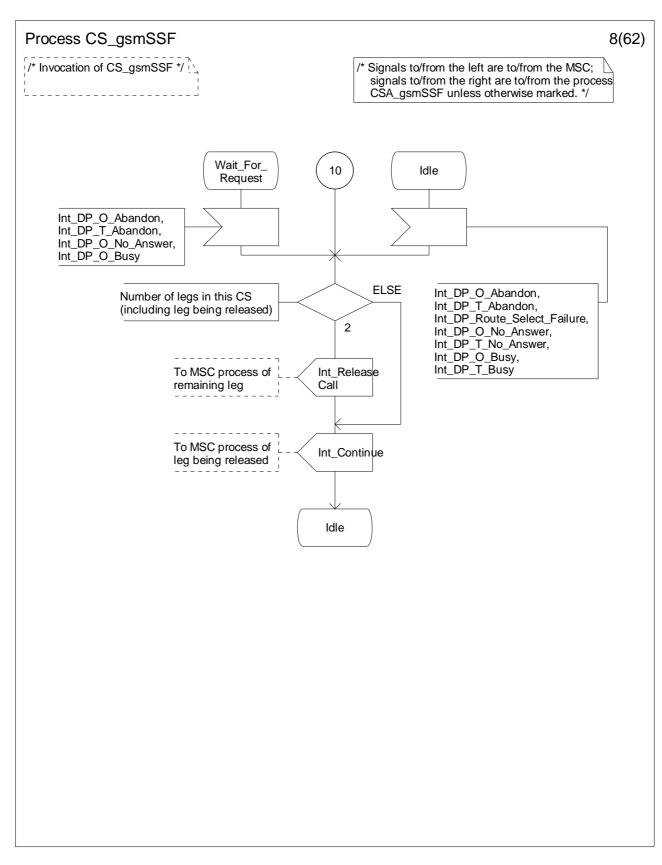


Figure 4.99-8: Process CS_gsmSSF (sheet 8)

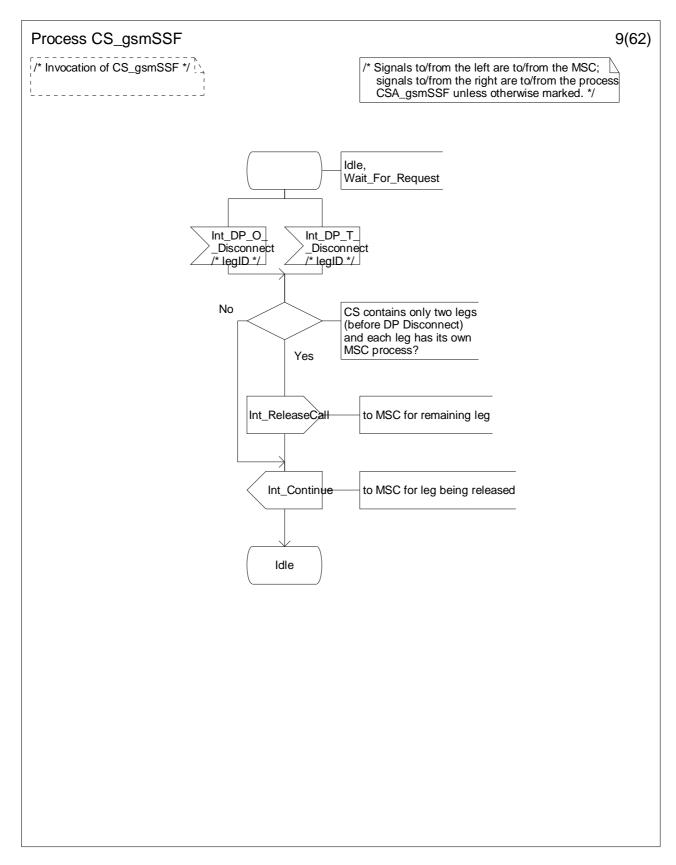


Figure 4.99-9: Process CS_gsmSSF (sheet 9)

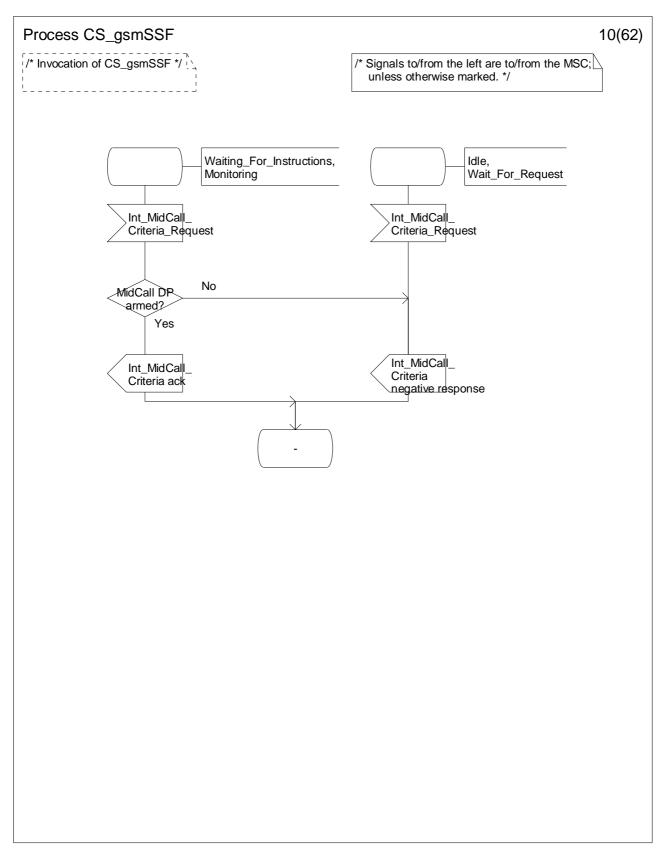


Figure 4.99-10: Process CS_gsmSSF (sheet 10)

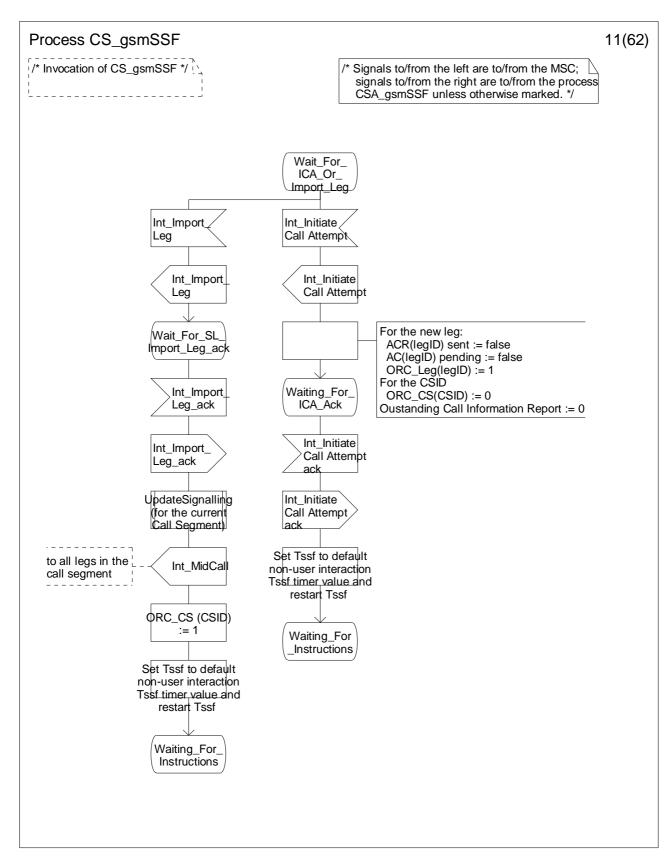


Figure 4.99-11: Process CS_gsmSSF (sheet 11)

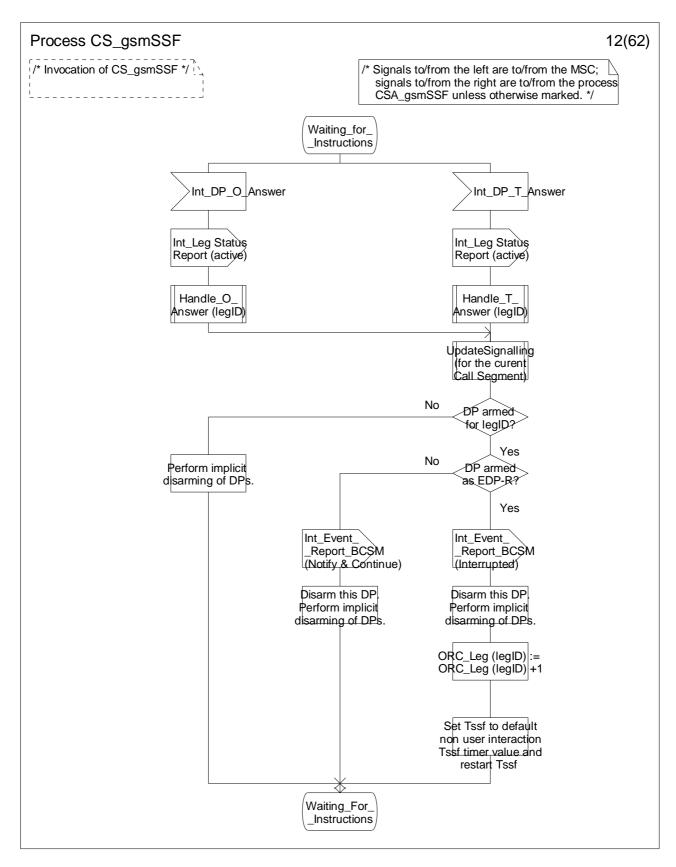


Figure 4.99-12: Process CS_gsmSSF (sheet 12)

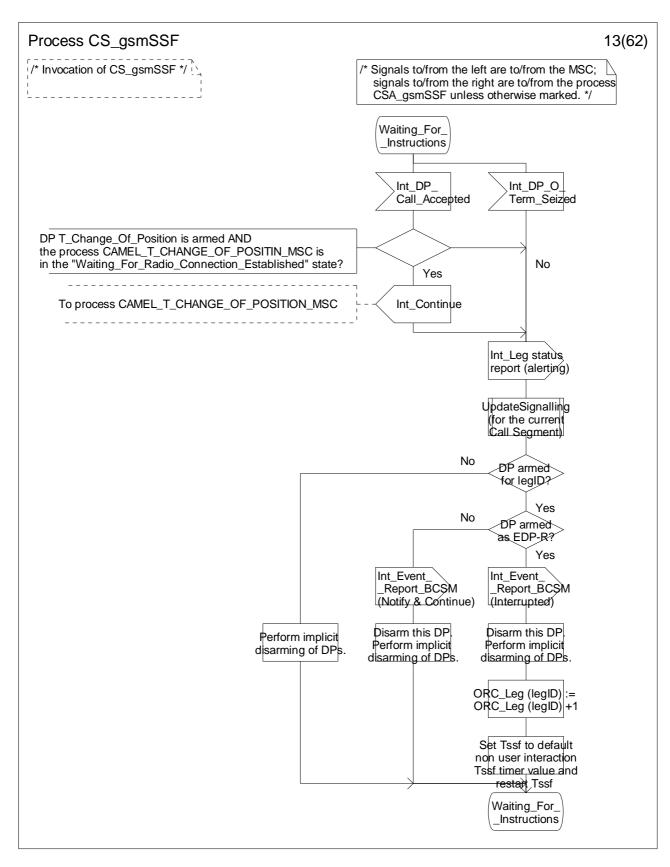


Figure 4.99-13: Process CS_gsmSSF (sheet 13)

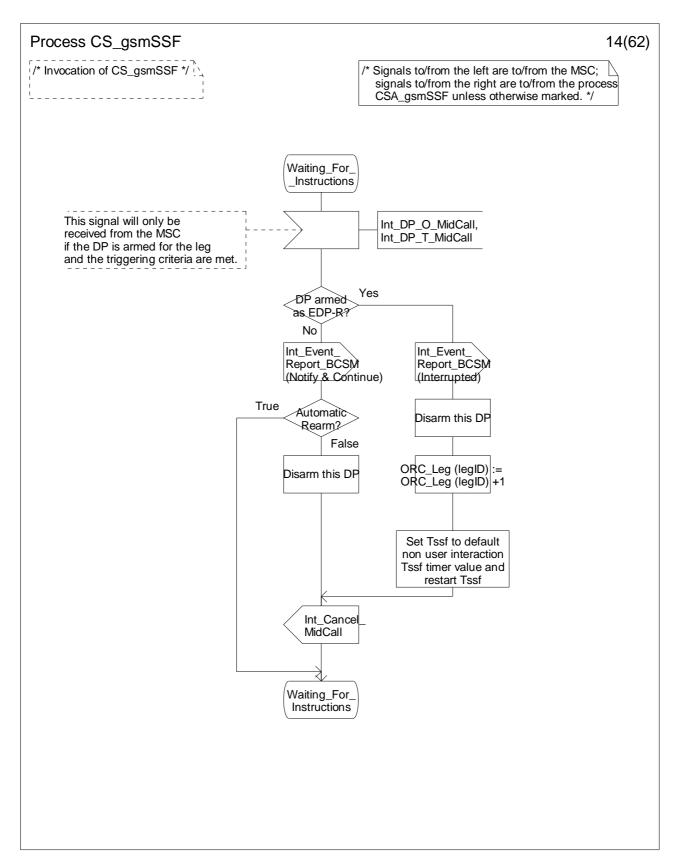


Figure 4.99-14: Process CS_gsmSSF (sheet 14)

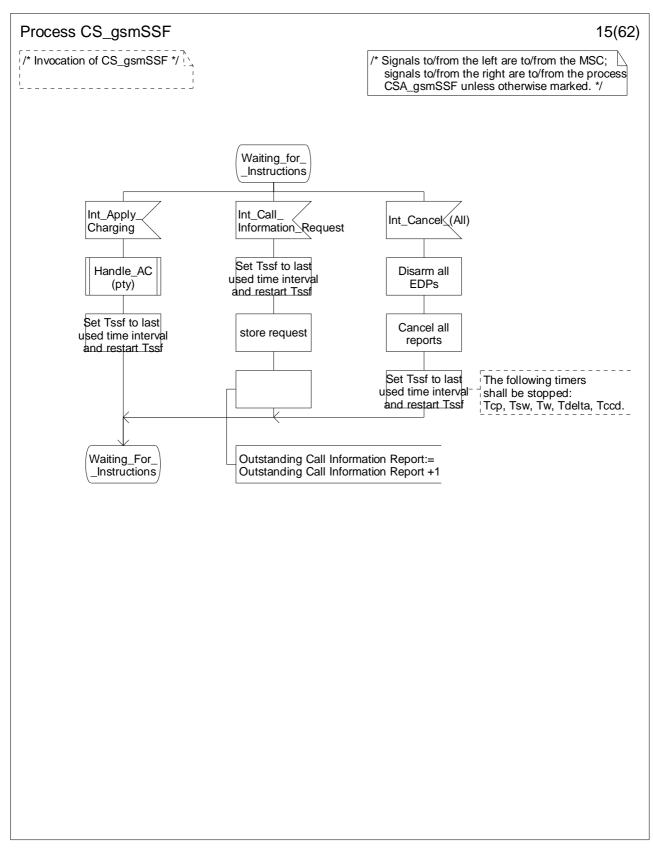


Figure 4.99-15: Process CS_gsmSSF (sheet 15)

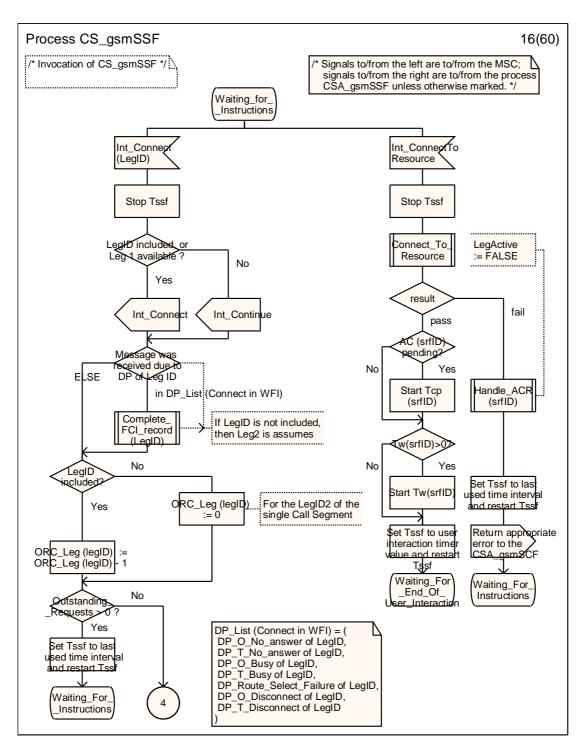


Figure 4.99-16: Process CS_gsmSSF (sheet 16)

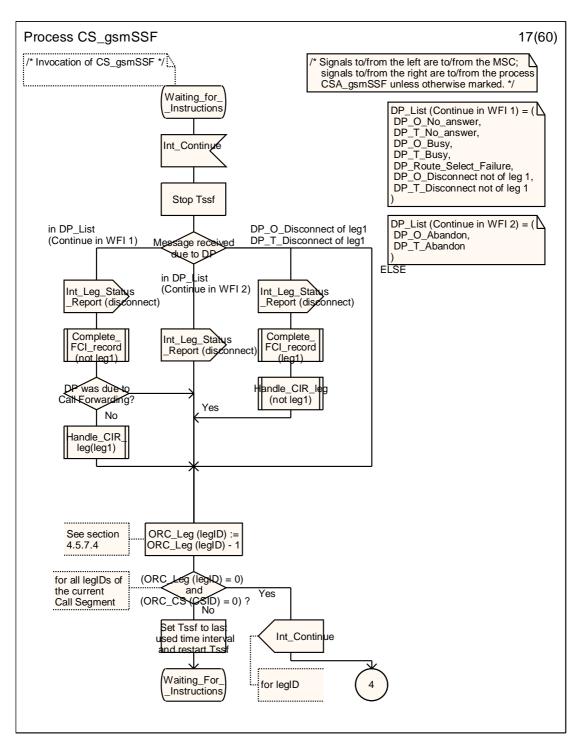


Figure 4.99-17: Process CS_gsmSSF (sheet 17)

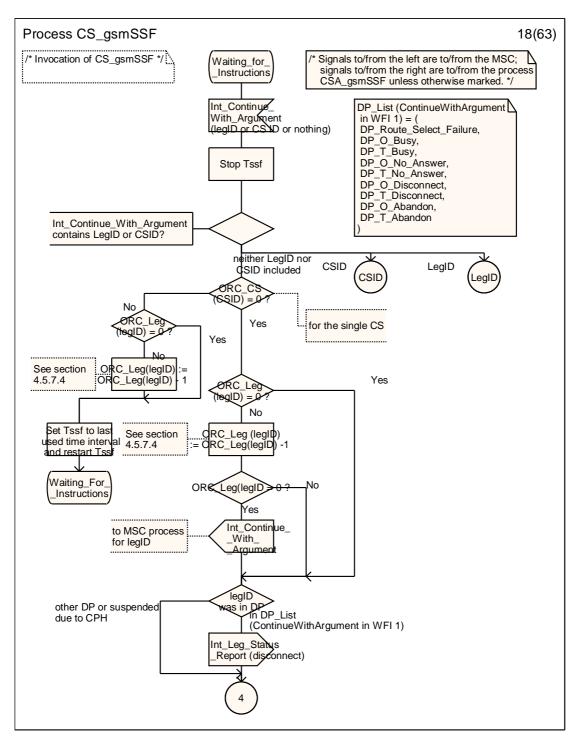


Figure 4.99-18: Process CS_gsmSSF (sheet 18)

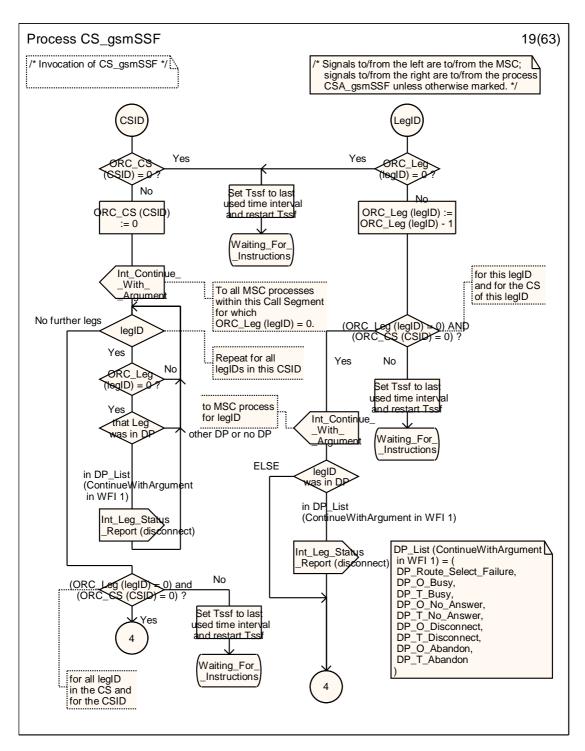


Figure 4.99-19: Process CS_gsmSSF (sheet 19)

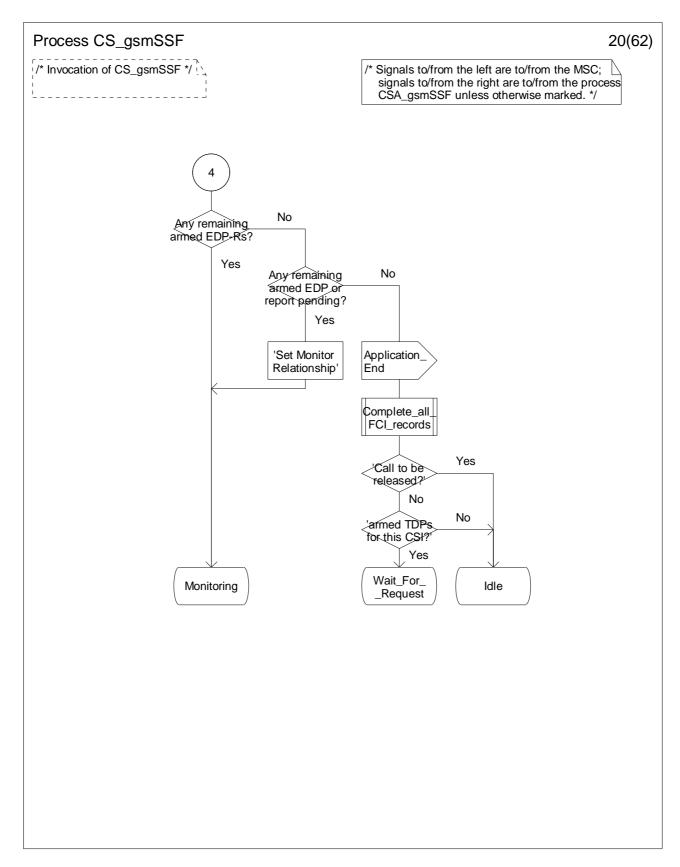


Figure 4.99-20: Process CS_gsmSSF (sheet 20)

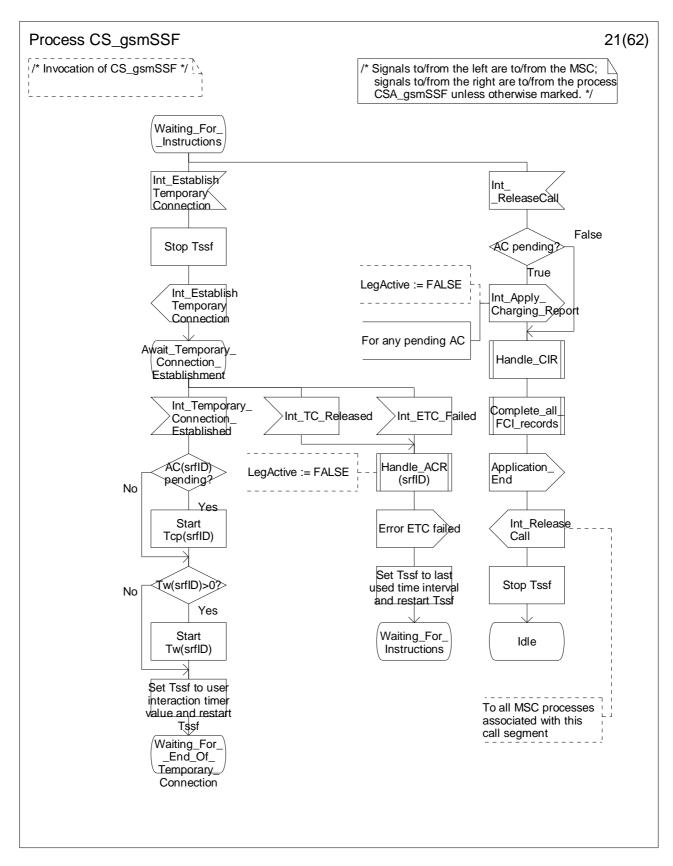


Figure 4.99-21: Process CS_gsmSSF (sheet 21)

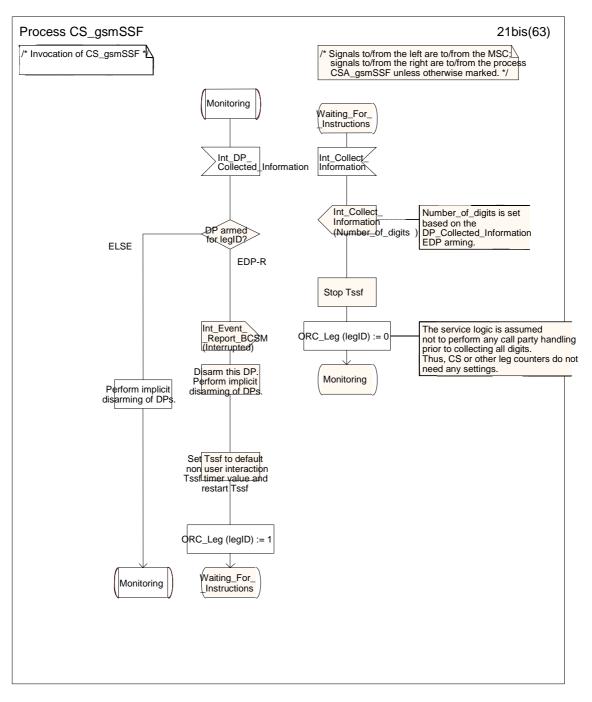


Figure 4.99-21A: Process CS_gsmSSF (sheet 21A)

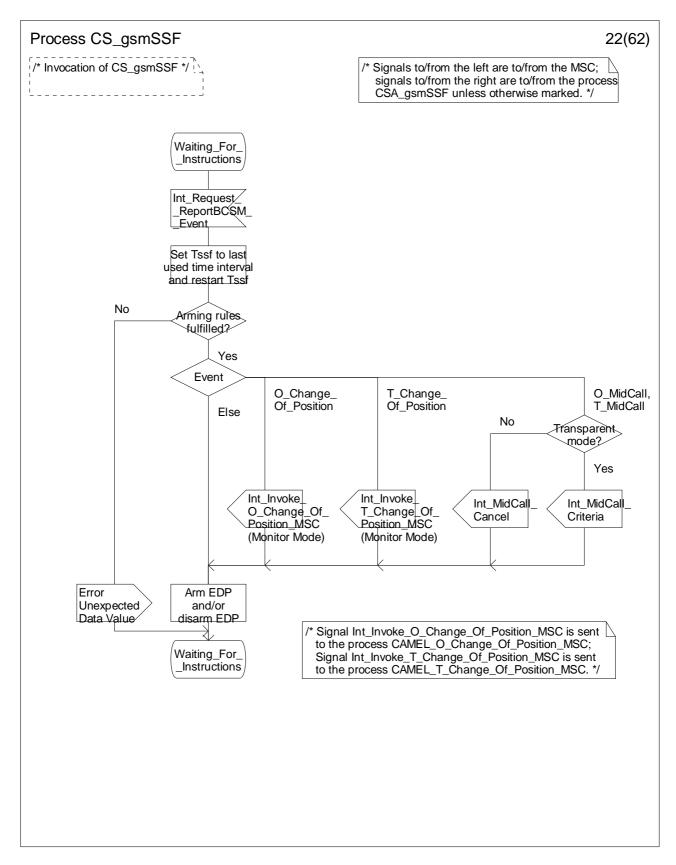


Figure 4.99-22: Process CS_gsmSSF (sheet 22)

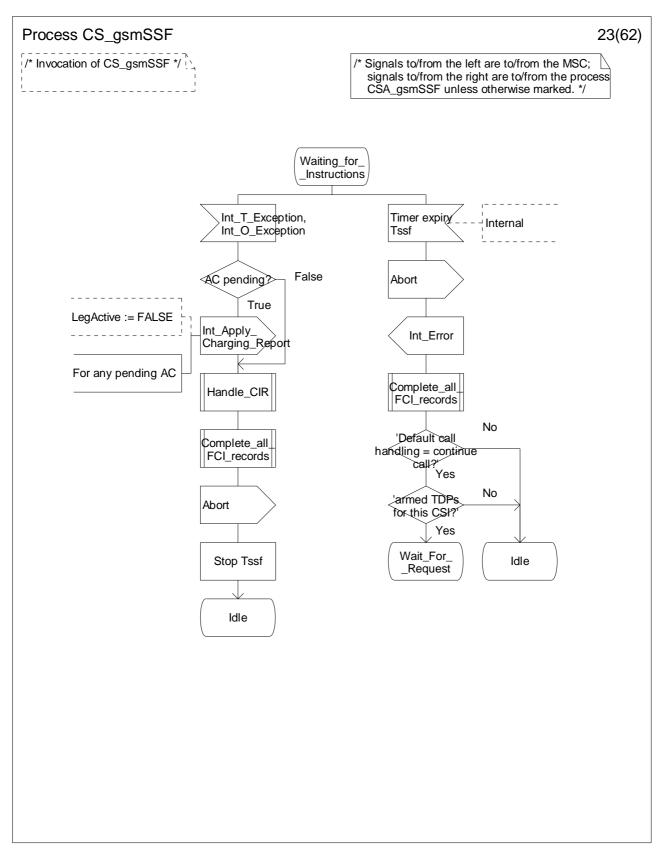


Figure 4.99-23: Process CS_gsmSSF (sheet 23)

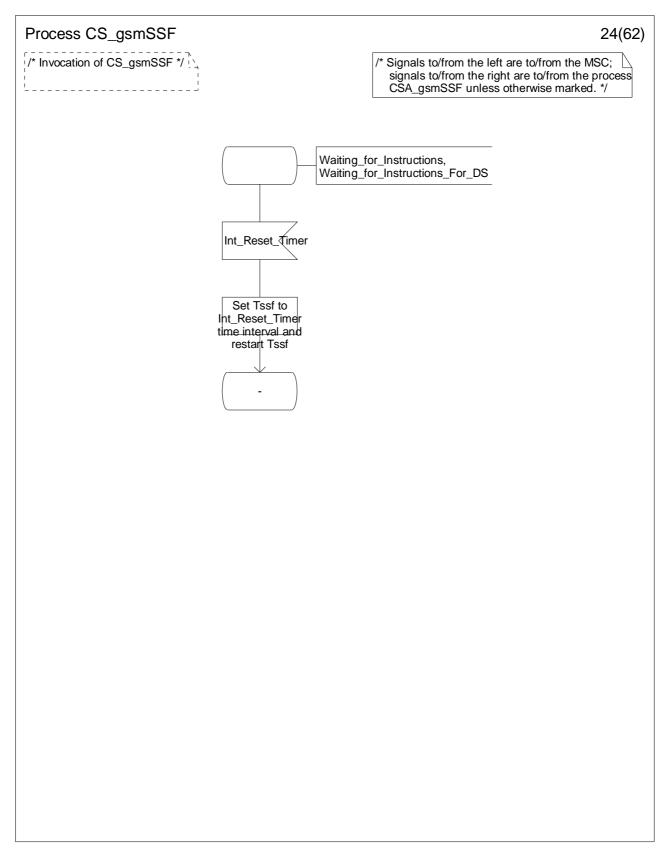


Figure 4.99-24: Process CS_gsmSSF (sheet 24)

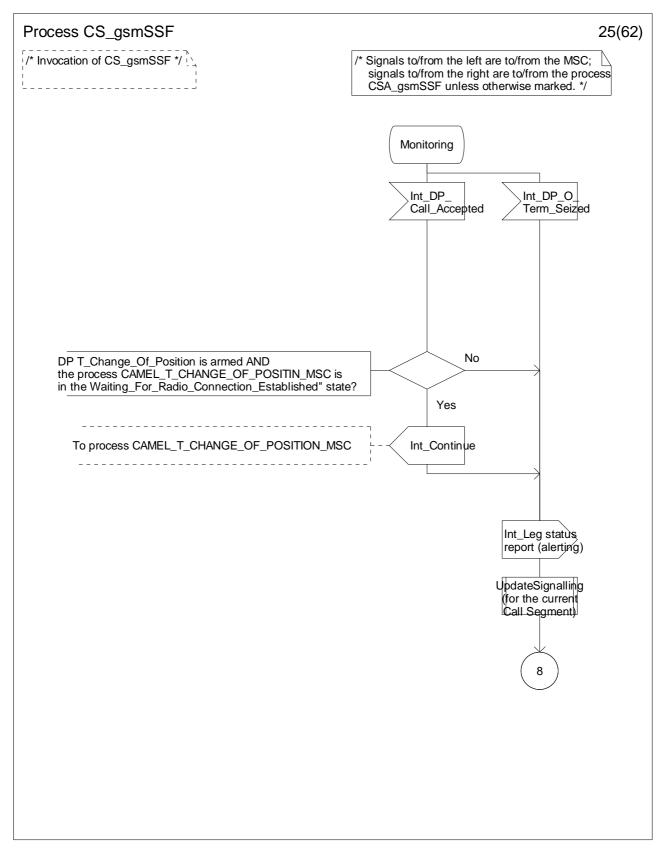


Figure 4.99-25: Process CS_gsmSSF (sheet 25)

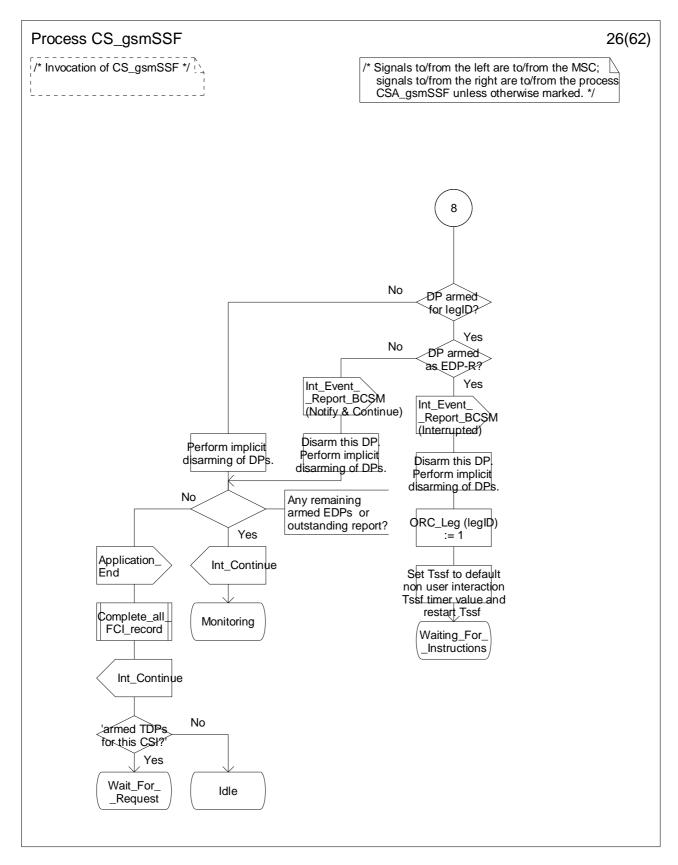


Figure 4.99-26: Process CS_gsmSSF (sheet 26)

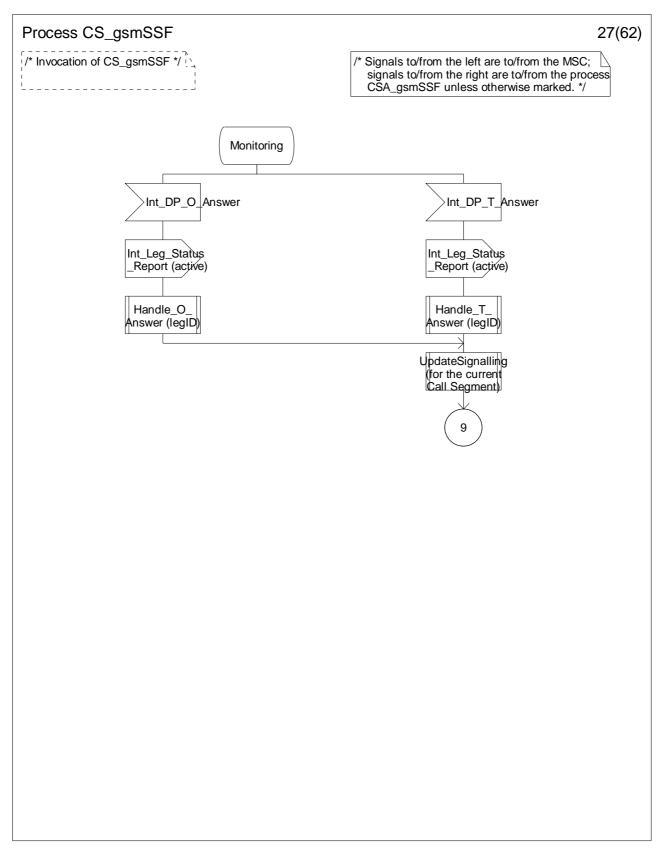


Figure 4.99-27: Process CS_gsmSSF (sheet 27)

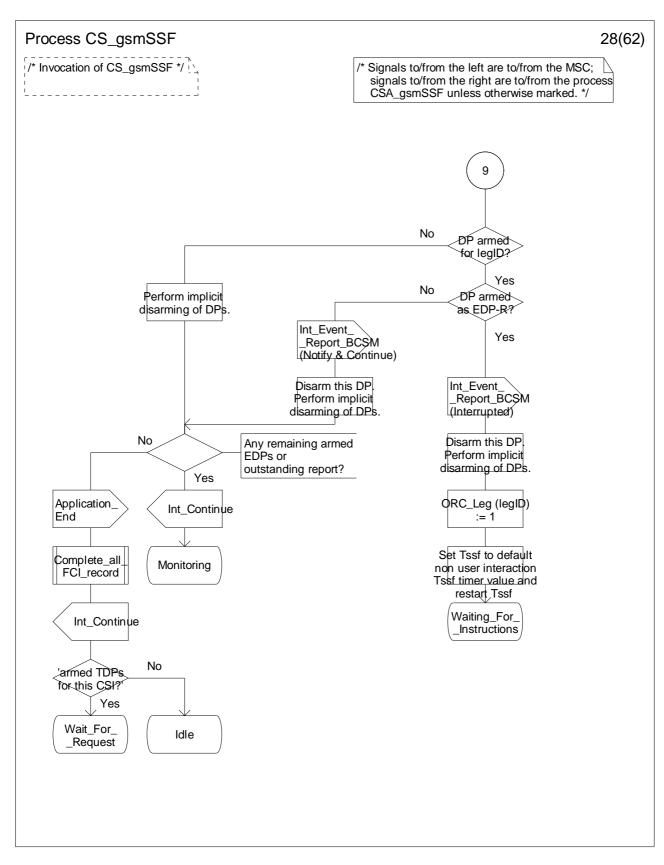


Figure 4.99-28: Process CS_gsmSSF (sheet 28)

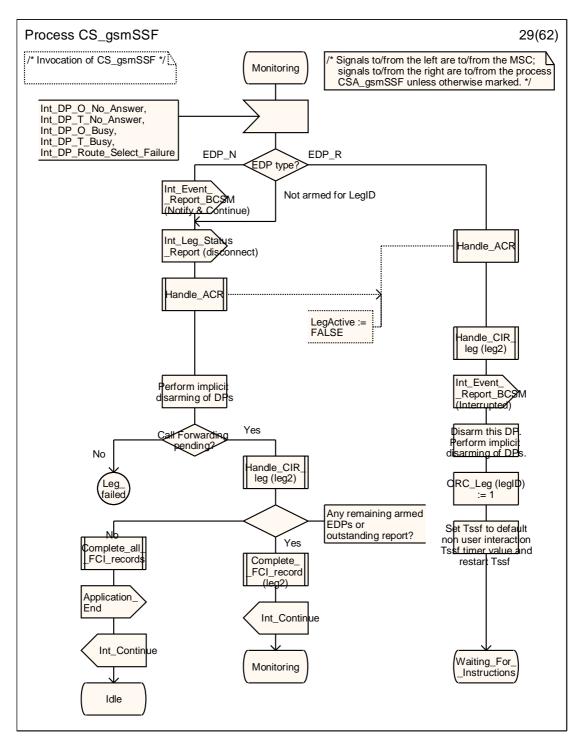


Figure 4.99-29: Process CS_gsmSSF (sheet 29)

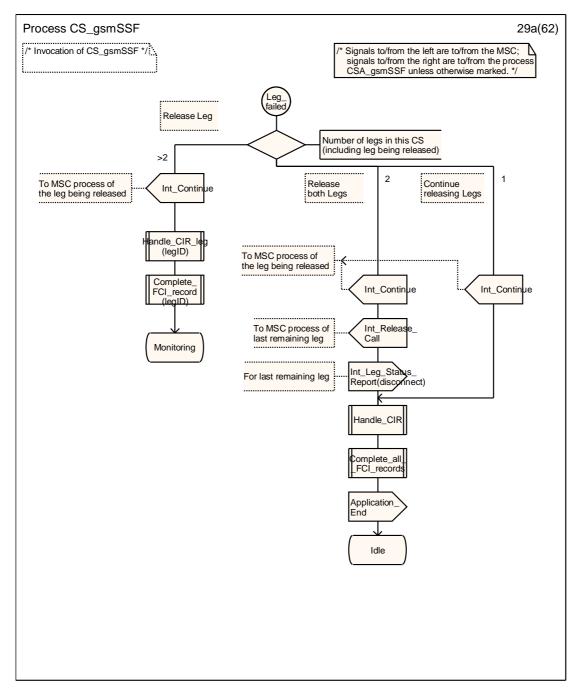


Figure 4.99-29a: Process CS_gsmSSF (sheet 29a)

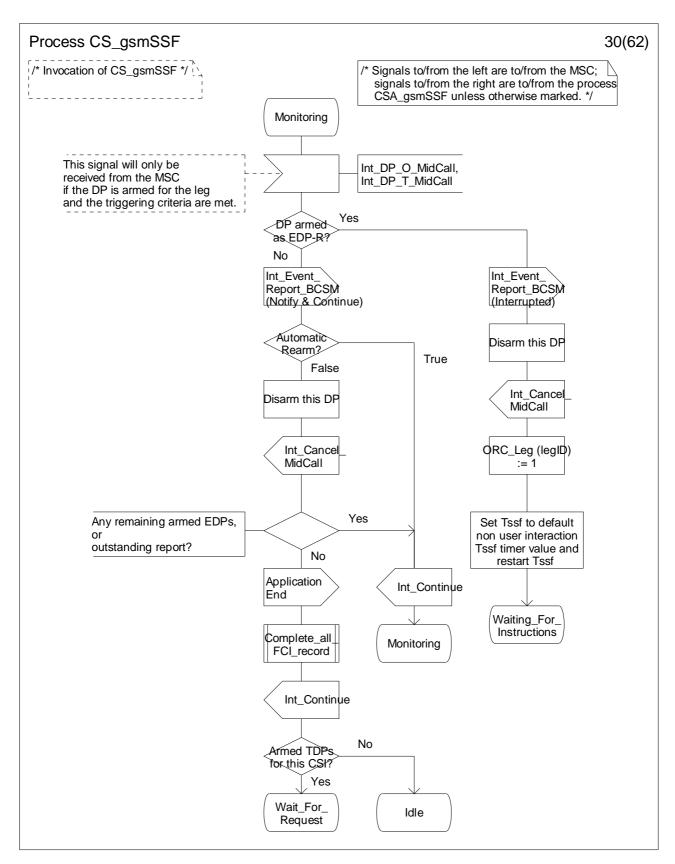


Figure 4.99-30: Process CS_gsmSSF (sheet 30)




Figure 4.99-31: Process CS_gsmSSF (sheet 31)

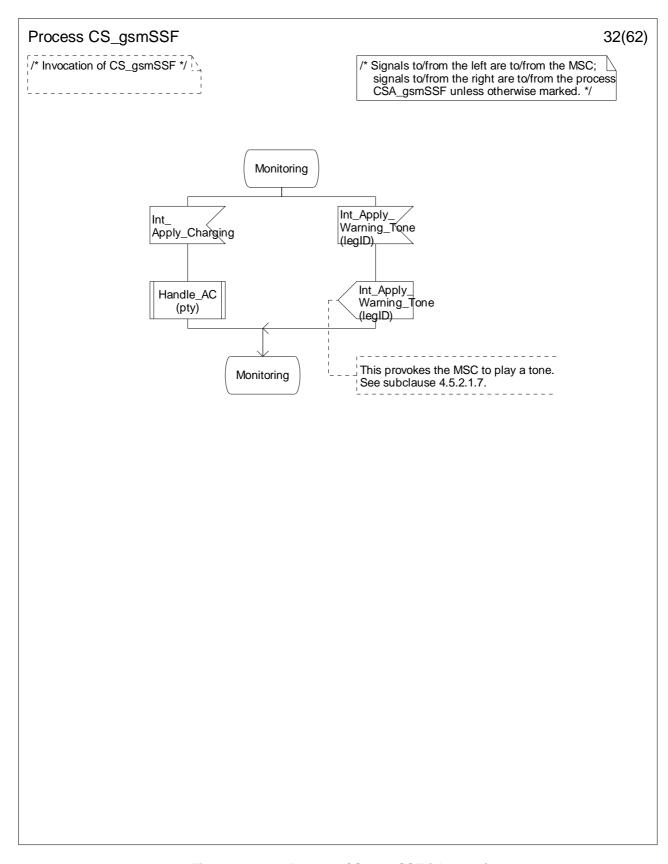


Figure 4.99-32: Process CS_gsmSSF (sheet 32)

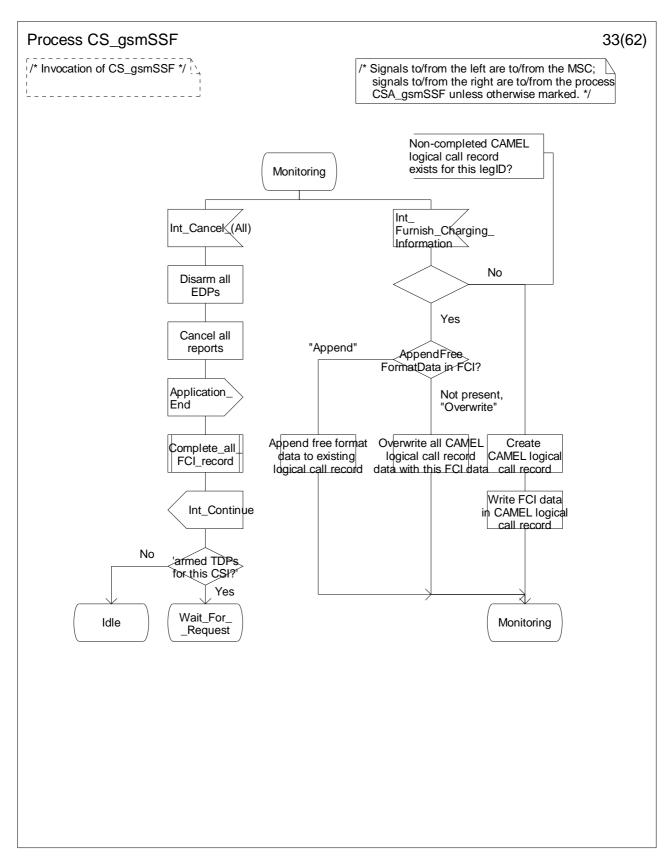


Figure 4.99-33: Process CS_gsmSSF (sheet 33)

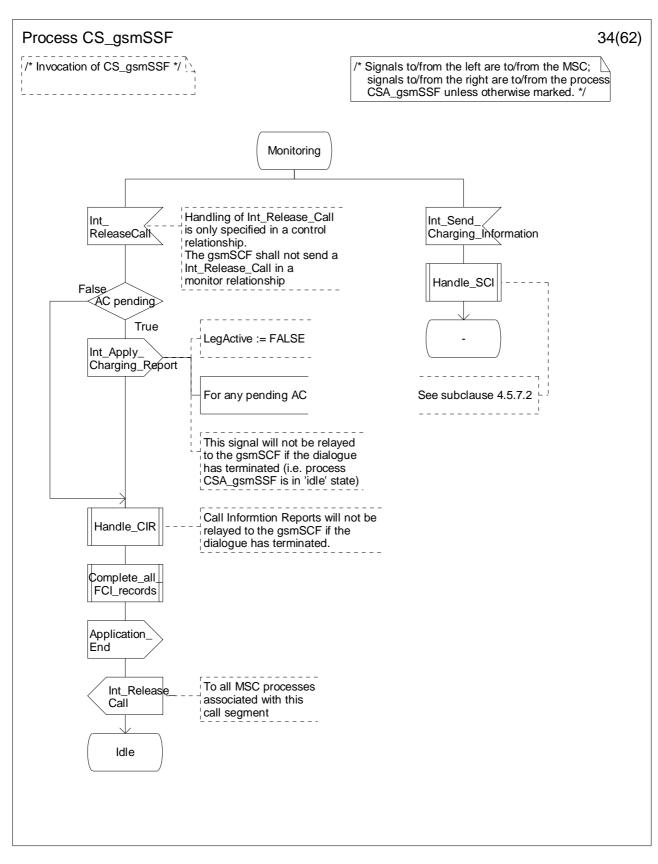


Figure 4.99-34: Process CS_gsmSSF (sheet 34)

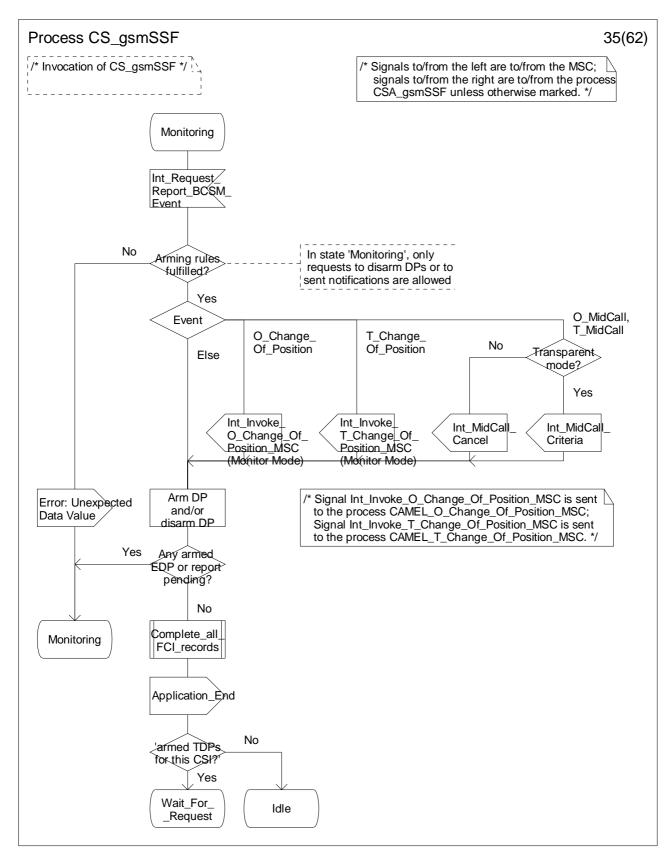


Figure 4.99-35: Process CS_gsmSSF (sheet 35)

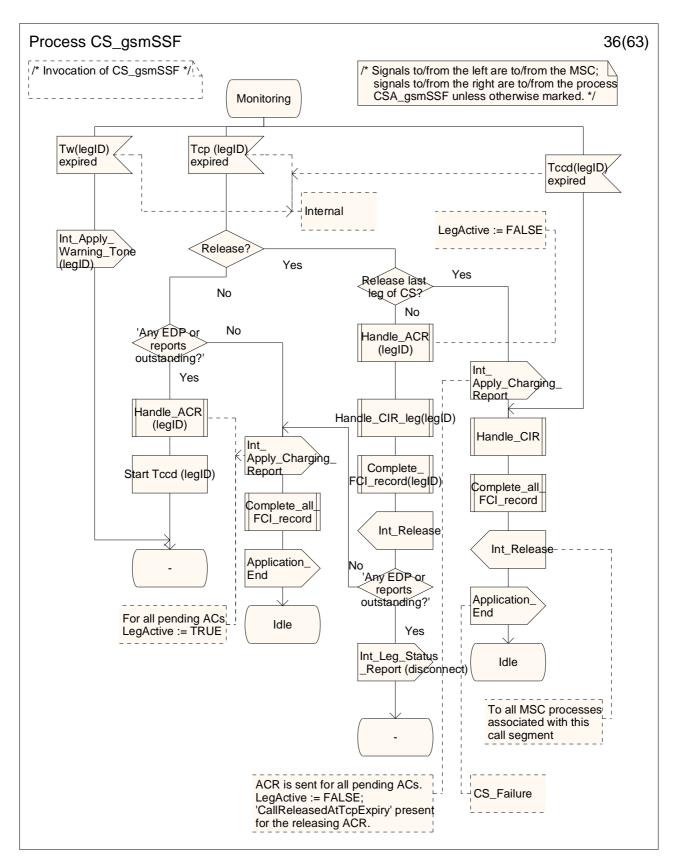


Figure 4.99-36: Process CS_gsmSSF (sheet 36)

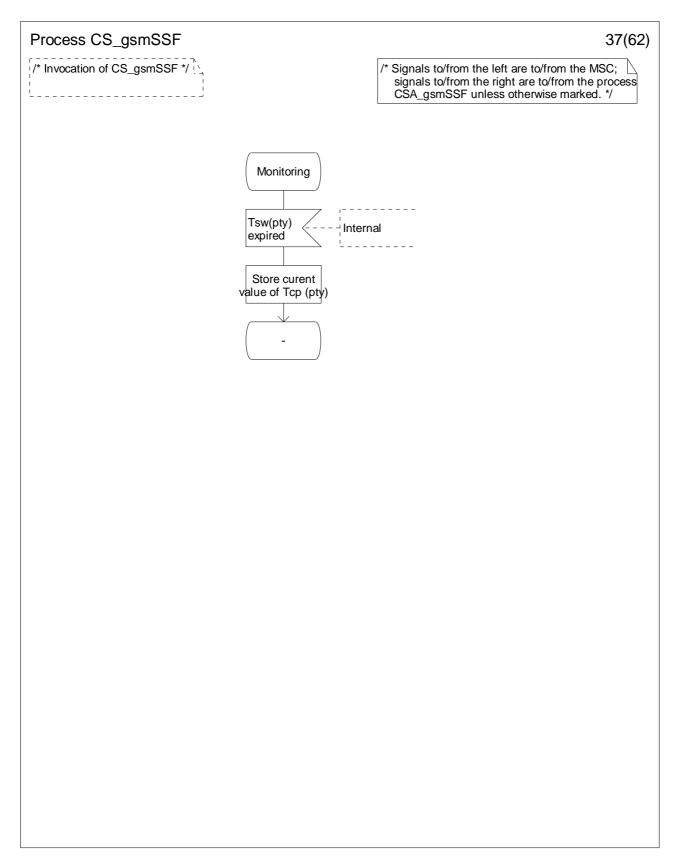


Figure 4.99-37: Process CS_gsmSSF (sheet 37)

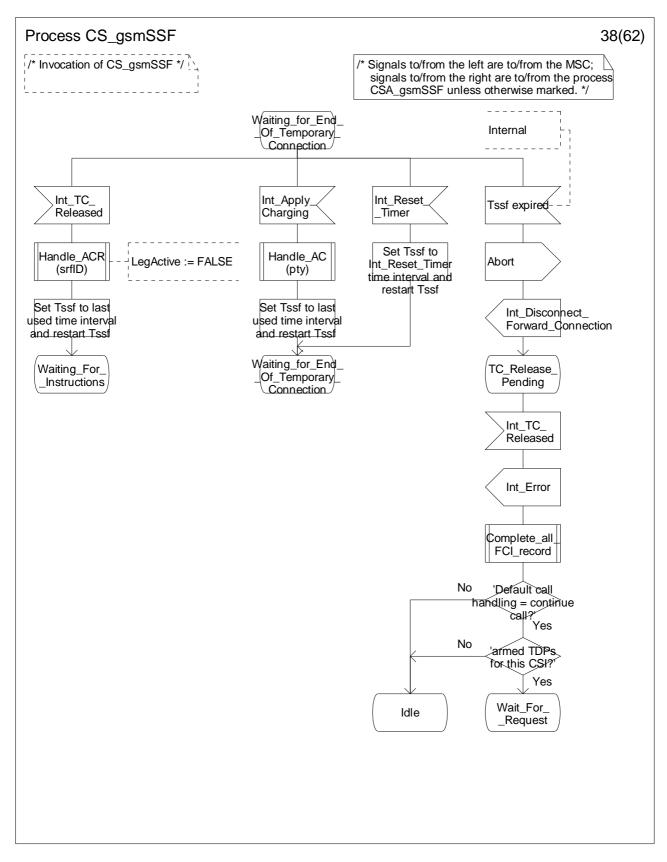


Figure 4.99-38: Process CS_gsmSSF (sheet 38)

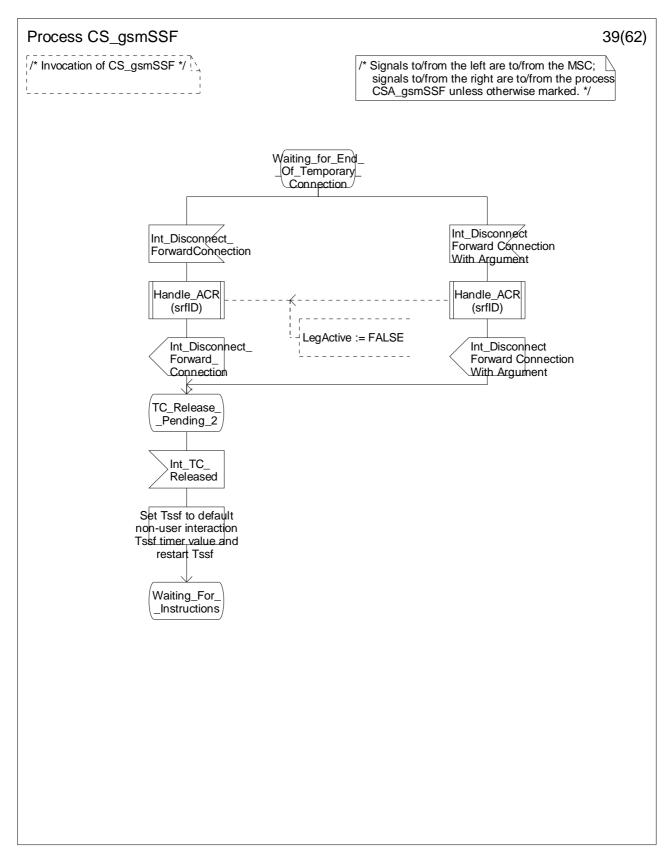


Figure 4.99-39: Process CS_gsmSSF (sheet 39)

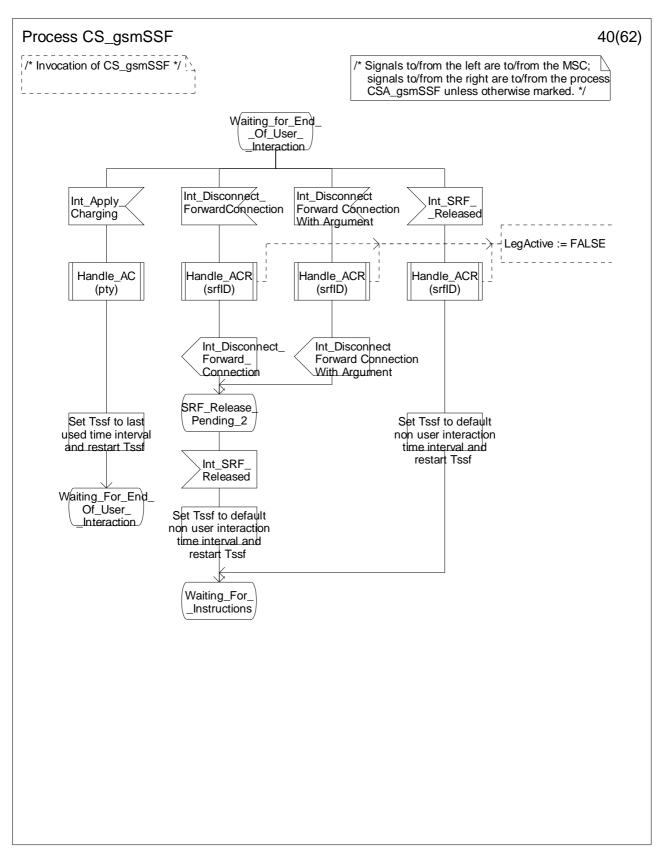


Figure 4.99-40: Process CS_gsmSSF (sheet 40)

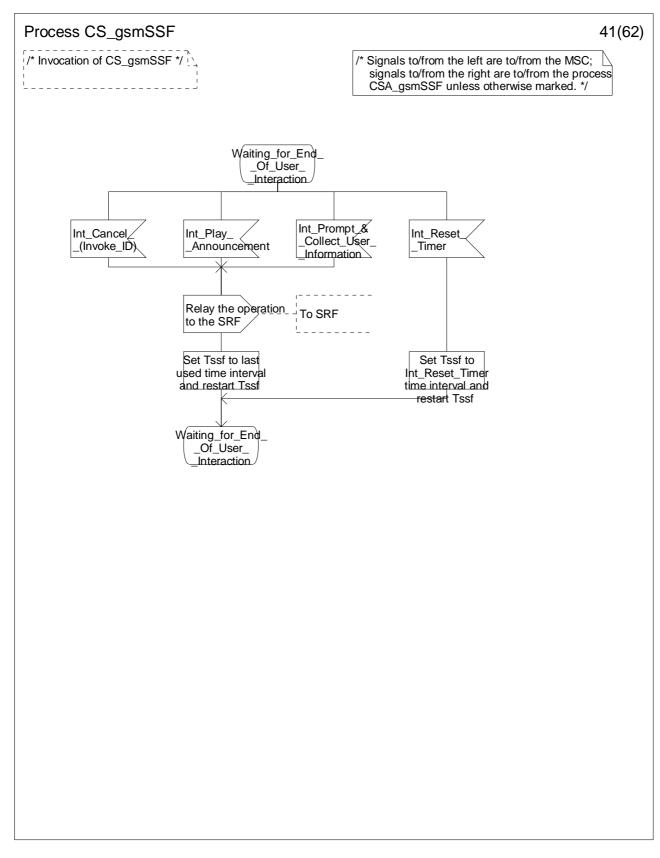


Figure 4.99-41: Process CS_gsmSSF (sheet 41)

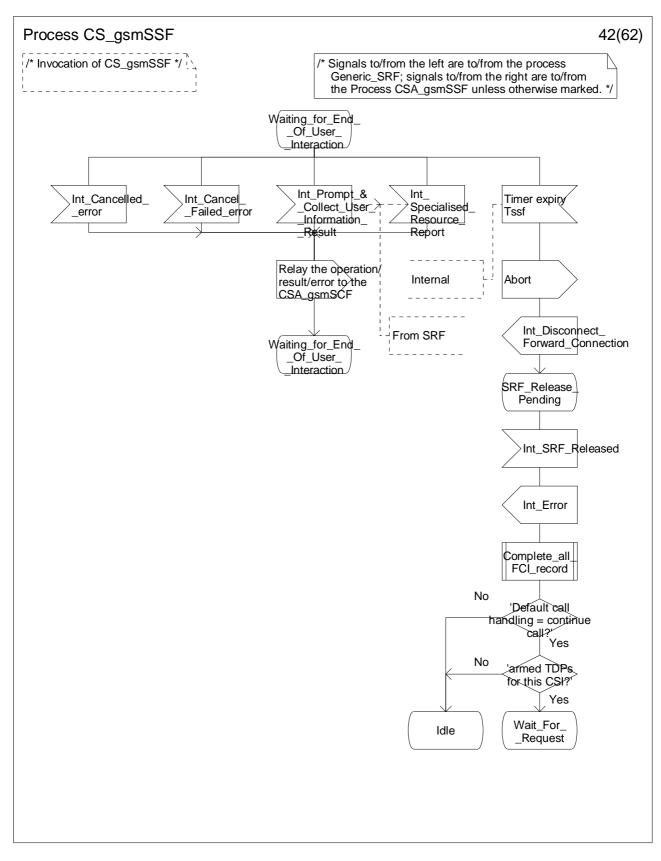


Figure 4.99-42: Process CS_gsmSSF (sheet 42)

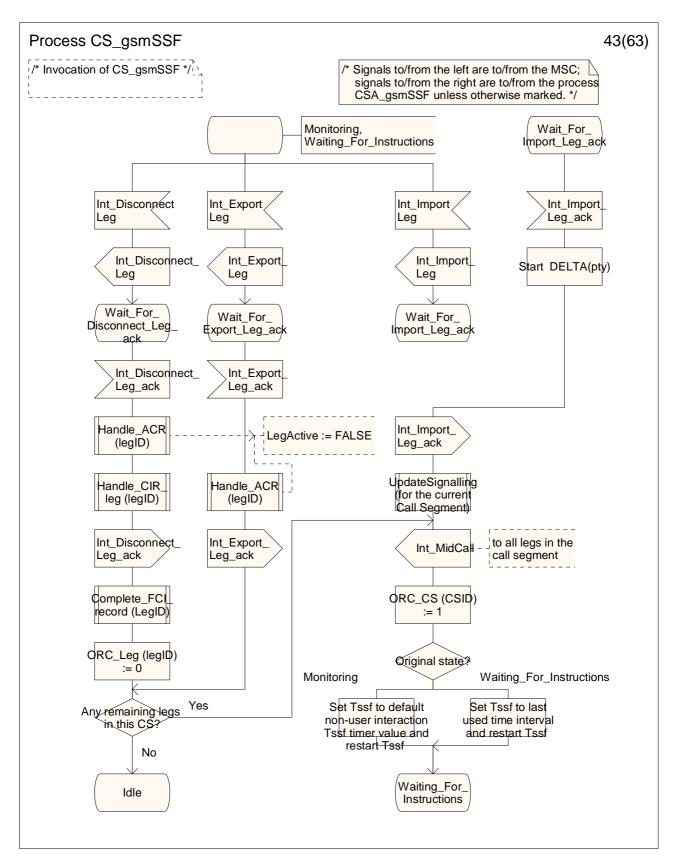


Figure 4.99-43: Process CS_gsmSSF (sheet 43)

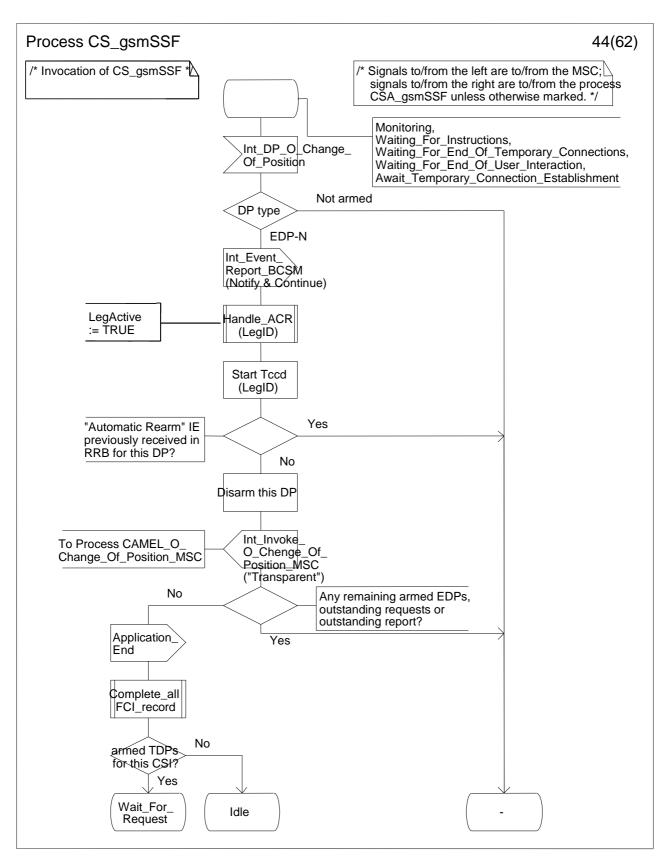


Figure 4.99-44: Process CS_gsmSSF (sheet 44)

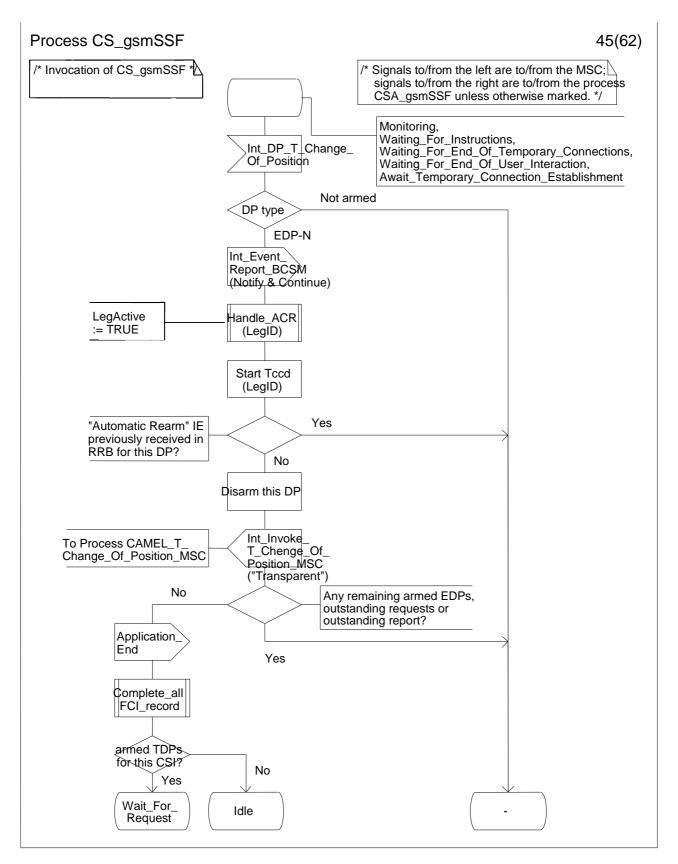


Figure 4.99-45: Process CS_gsmSSF (sheet 45)

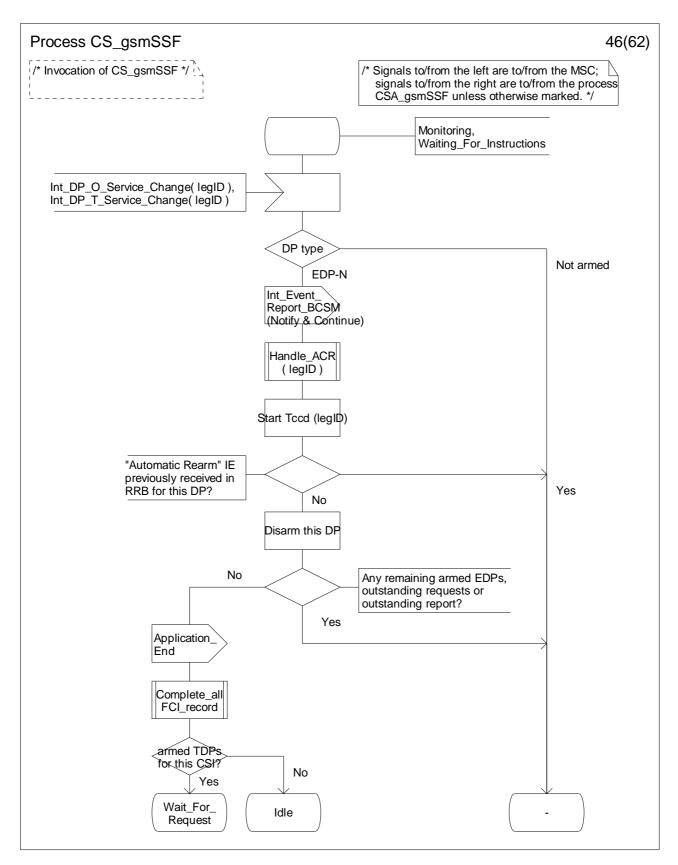


Figure 4.99-46: Process CS_gsmSSF (sheet 46)

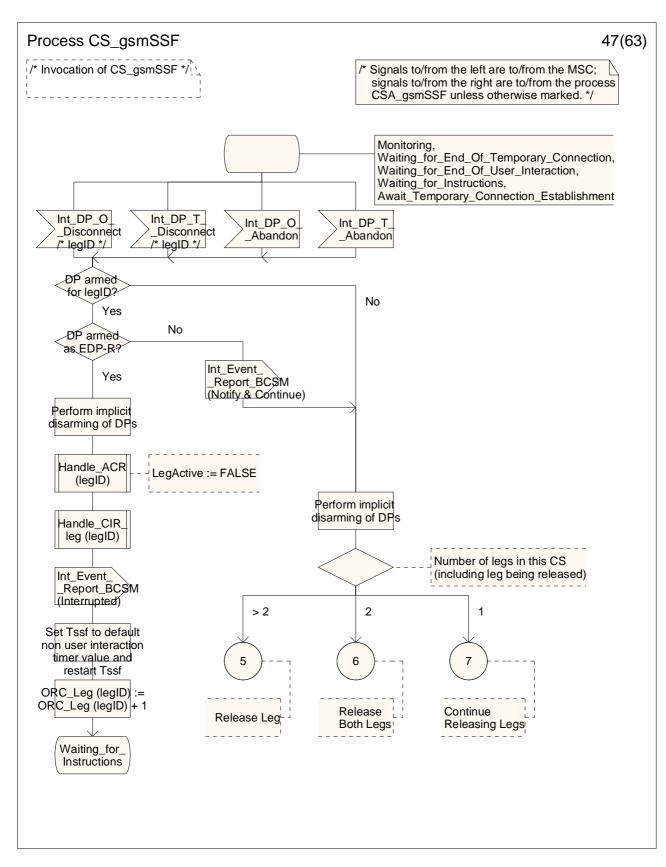


Figure 4.99-47: Process CS_gsmSSF (sheet 47)

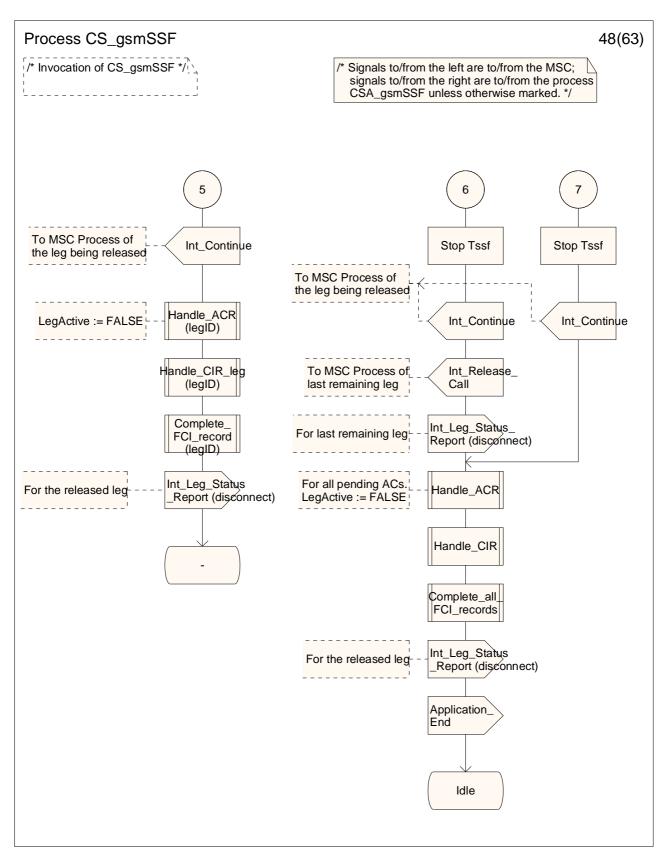


Figure 4.99-48: Process CS_gsmSSF (sheet 48)

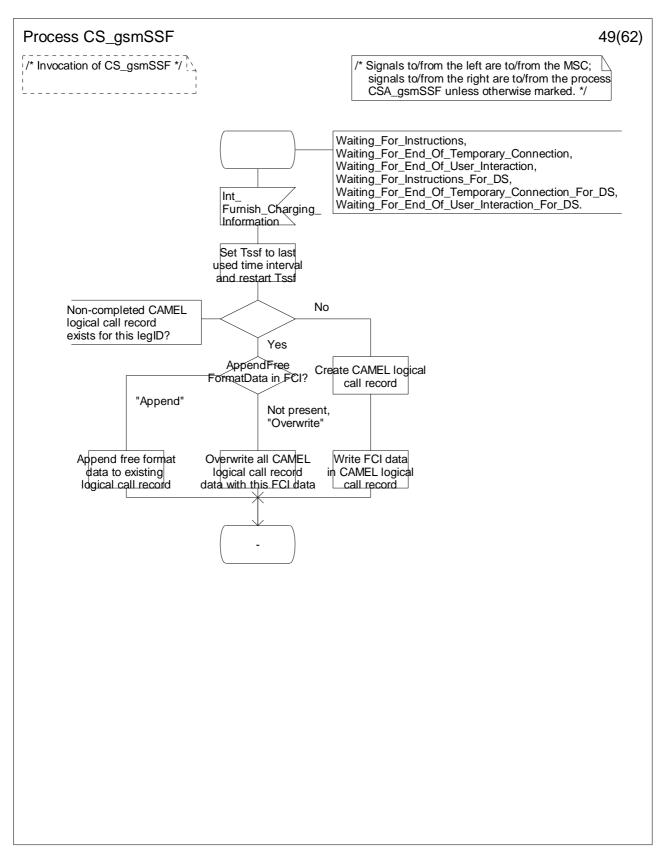


Figure 4.99-49: Process CS_gsmSSF (sheet 49)

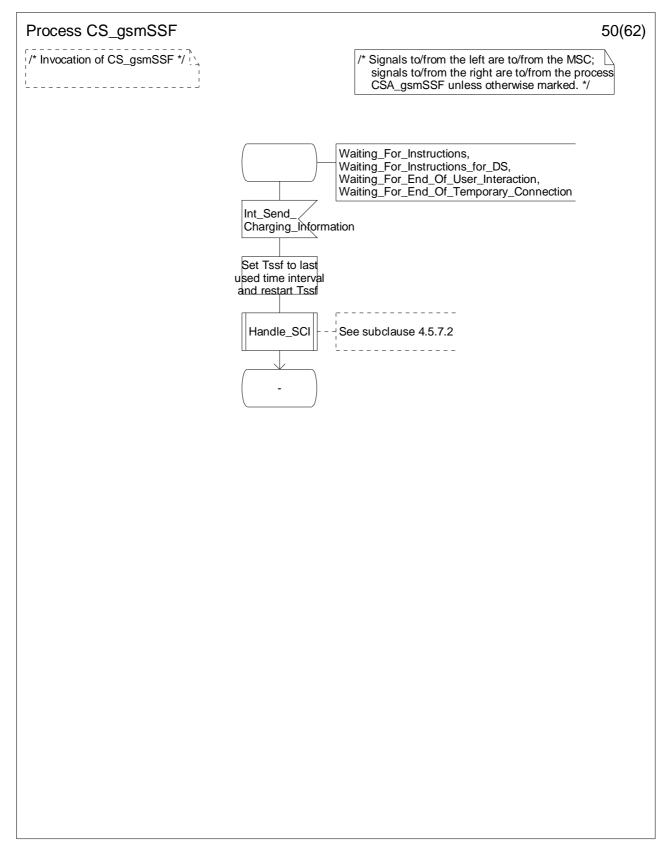


Figure 4.99-50: Process CS_gsmSSF (sheet 50)

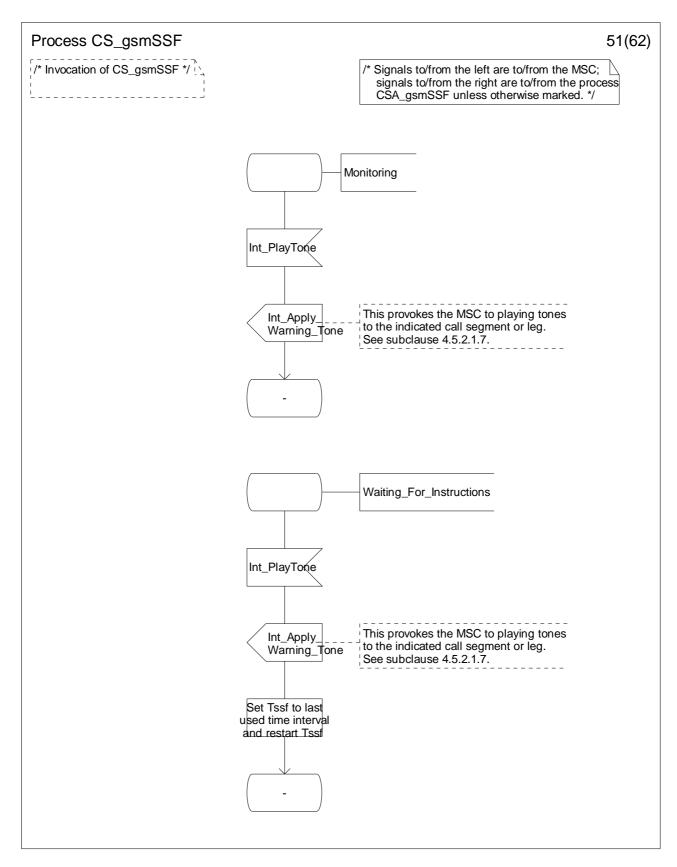


Figure 4.99-51: Process CS_gsmSSF (sheet 51)

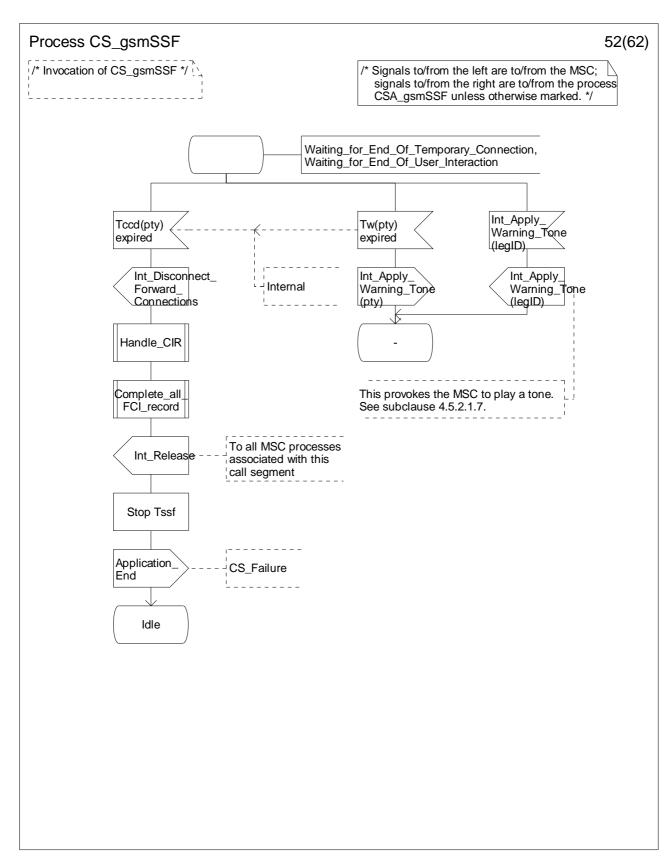


Figure 4.99-52: Process CS_gsmSSF (sheet 52)

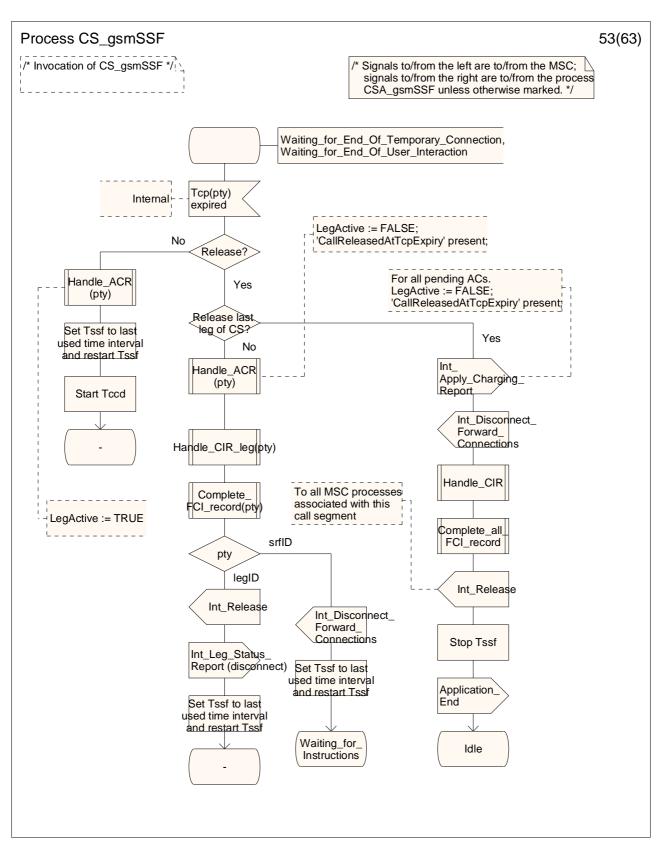


Figure 4.99-53: Process CS_gsmSSF (sheet 53)




Figure 4.99-54: Process CS_gsmSSF (sheet 54)

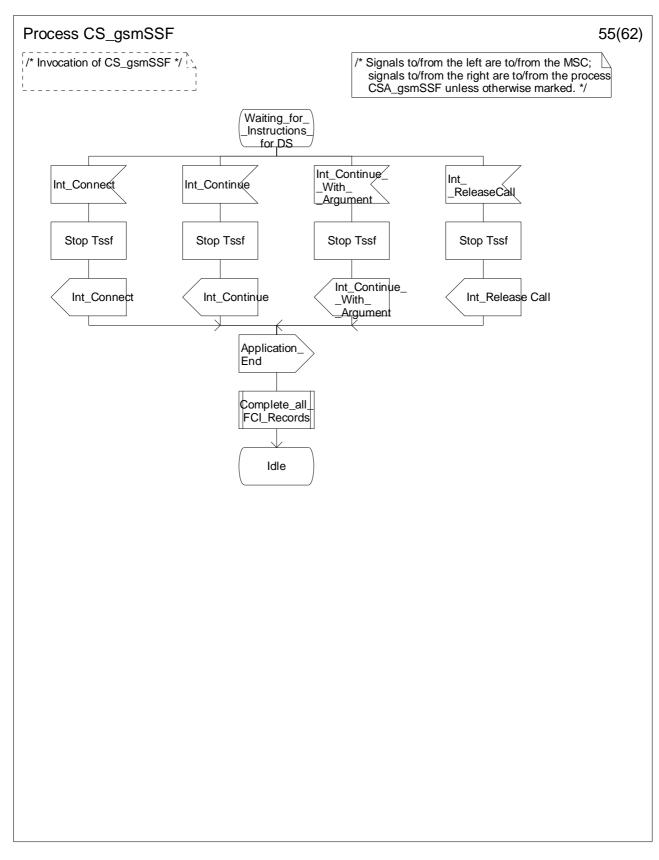


Figure 4.99-55: Process CS_gsmSSF (sheet 55)

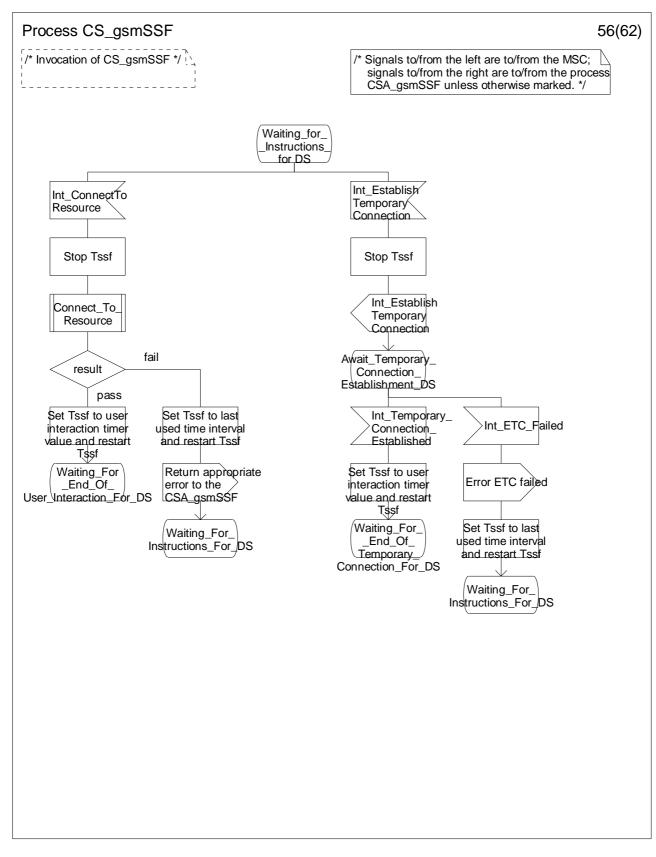


Figure 4.99-56: Process CS_gsmSSF (sheet 56)

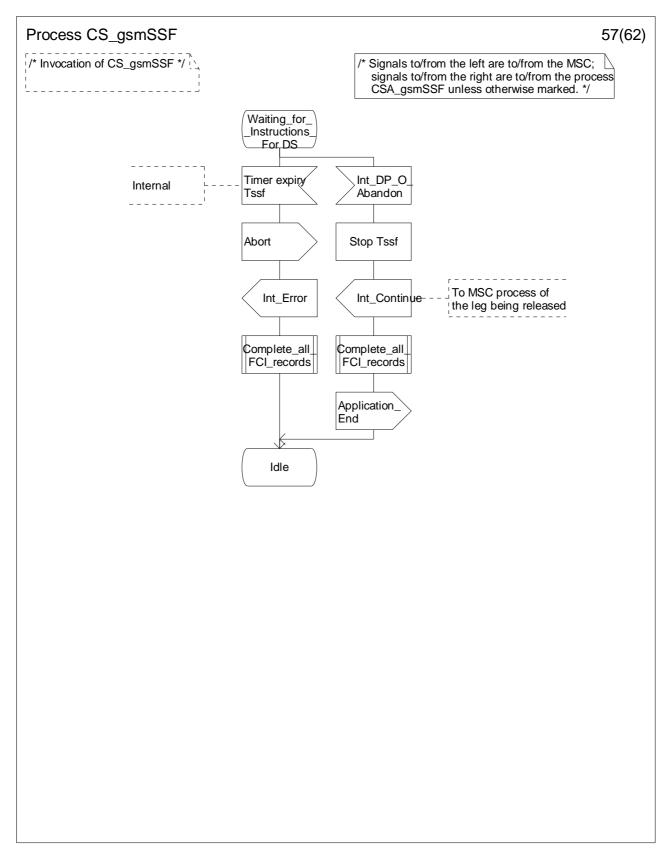


Figure 4.99-57: Process CS_gsmSSF (sheet 57)

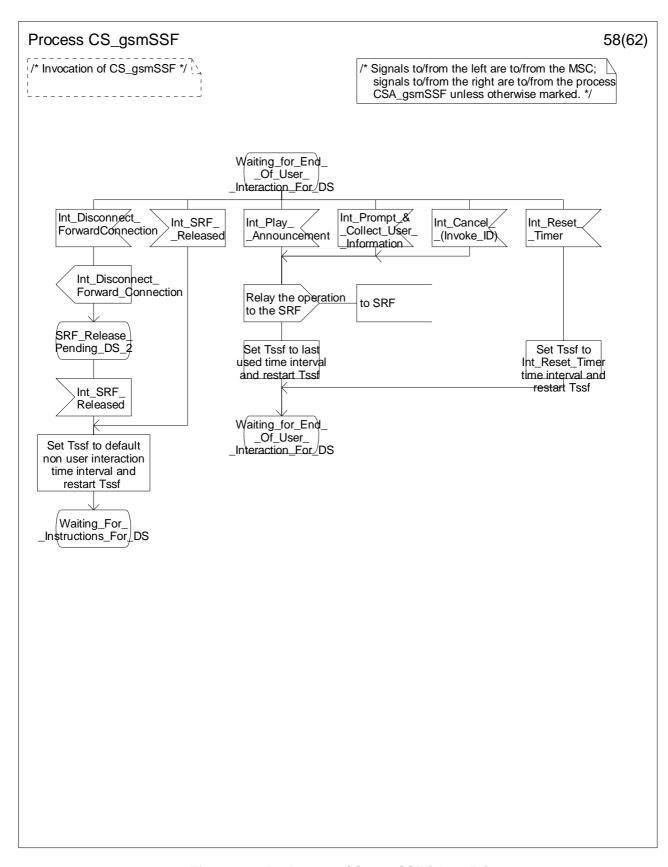


Figure 4.99-58: Process CS_gsmSSF (sheet 58)

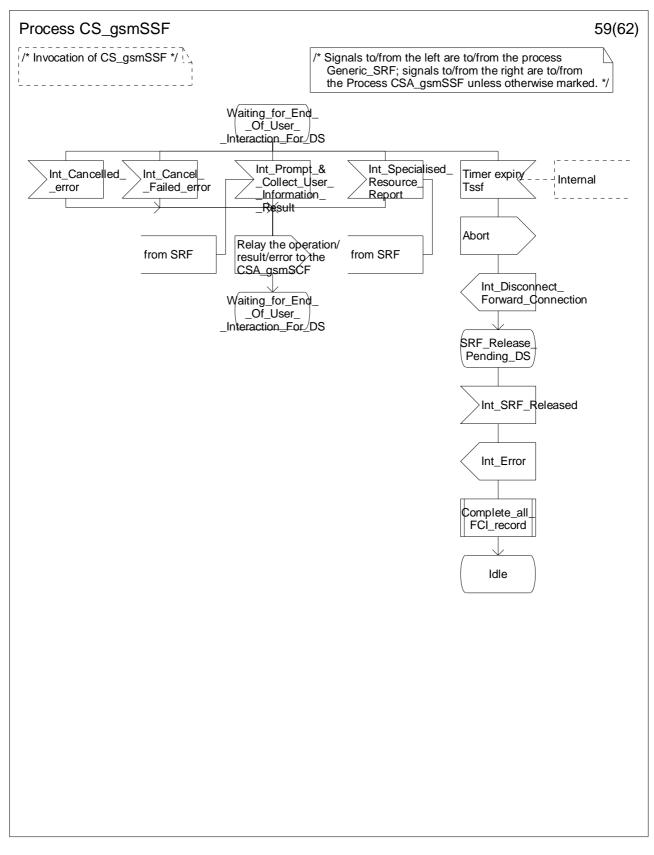


Figure 4.99-59: Process CS_gsmSSF (sheet 59)

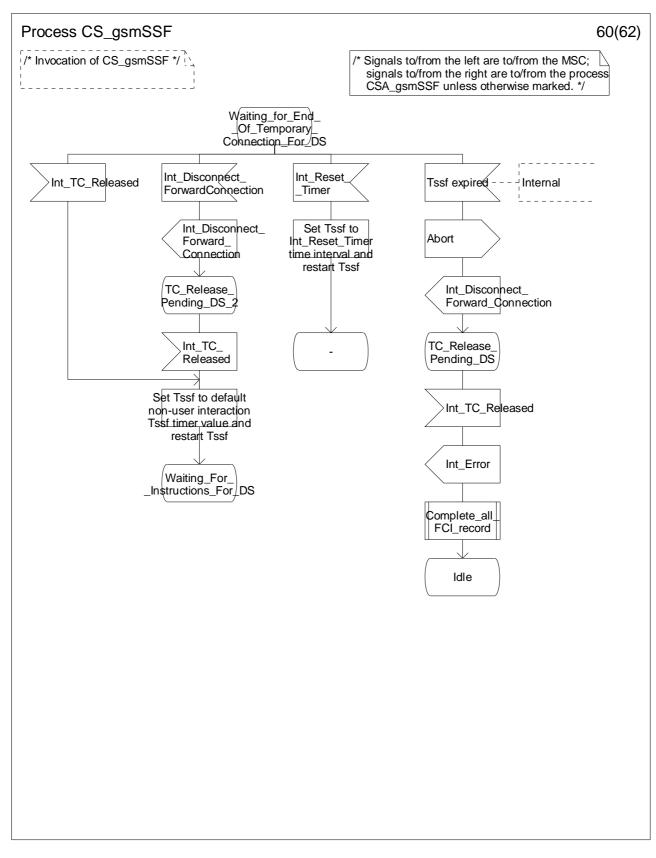


Figure 4.99-60: Process CS_gsmSSF (sheet 60)

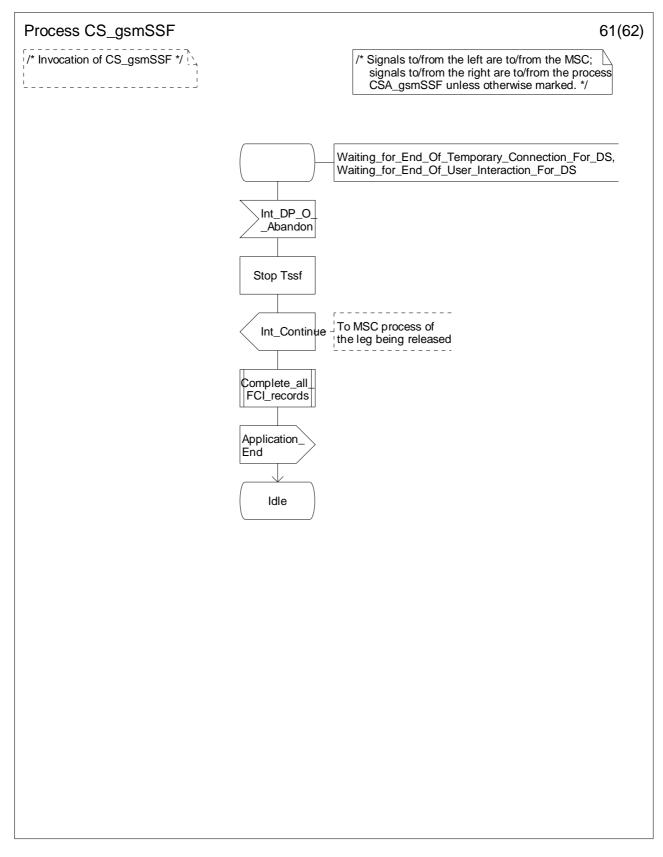


Figure 4.99-61: Process CS_gsmSSF (sheet 61)

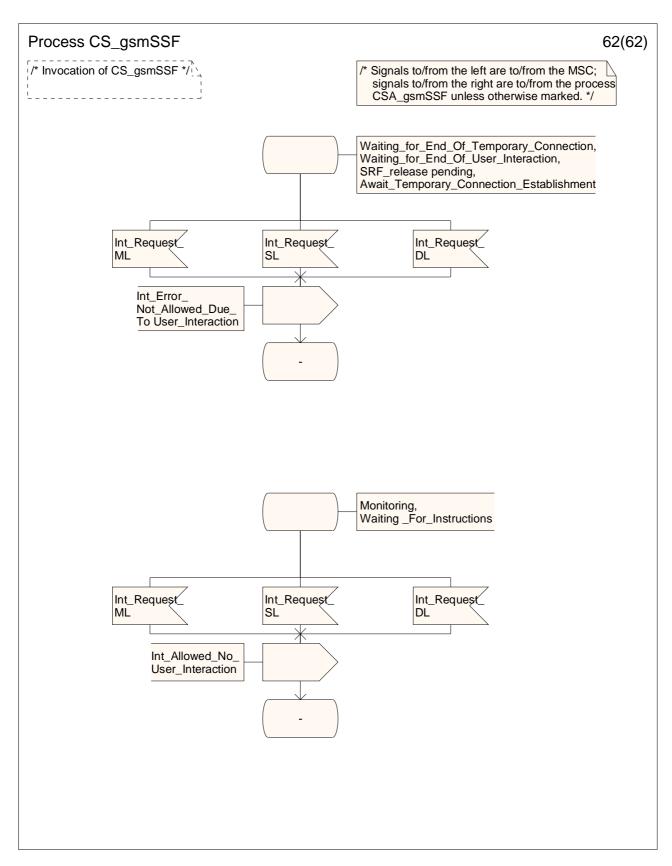


Figure 4.99-62: Process CS_gsmSSF (sheet 62)

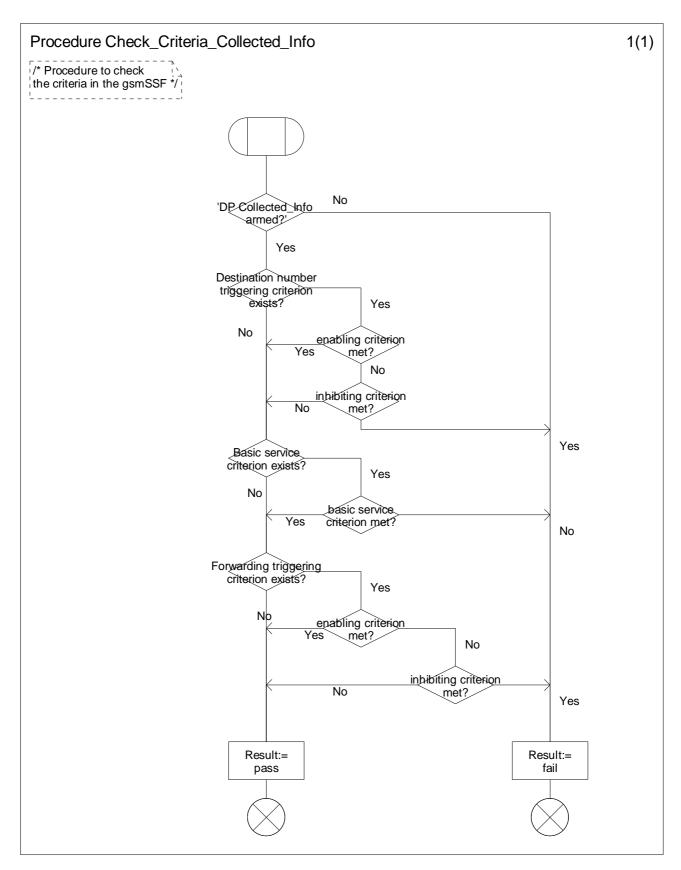


Figure 4.100-1: Procedure Check_Criteria_Collected_Info (sheet 1)

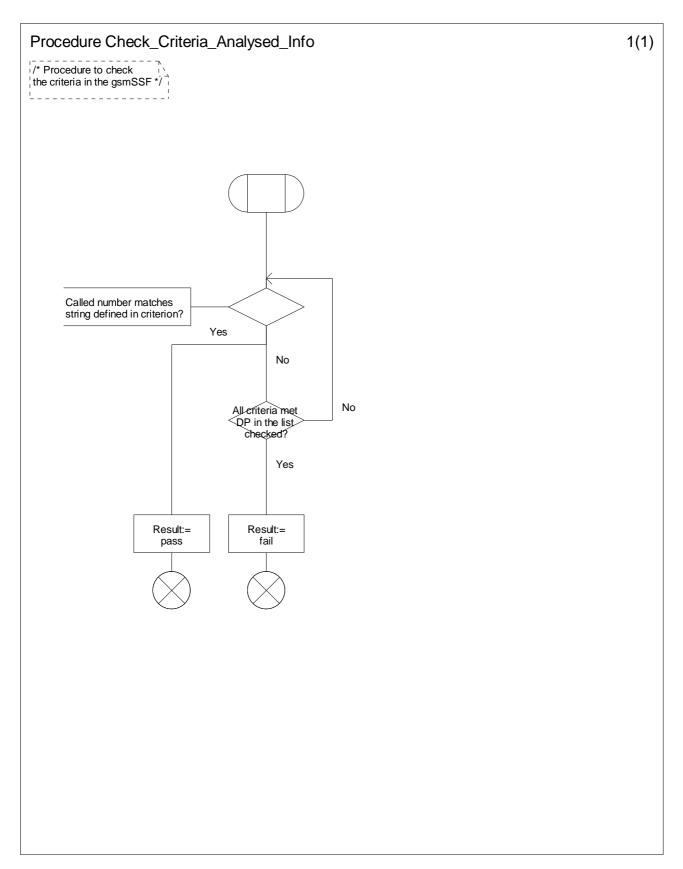


Figure 4.101-1: Procedure Check_Criteria_Analysed_Info (sheet 1)

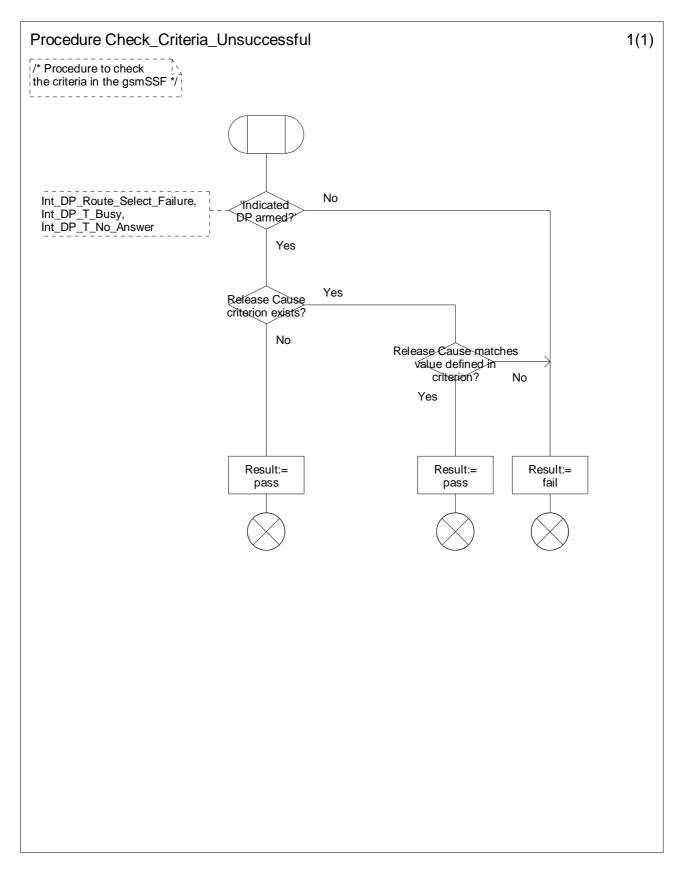


Figure 4.102-1: Procedure Check_Criteria_Unsuccessful (sheet 1)

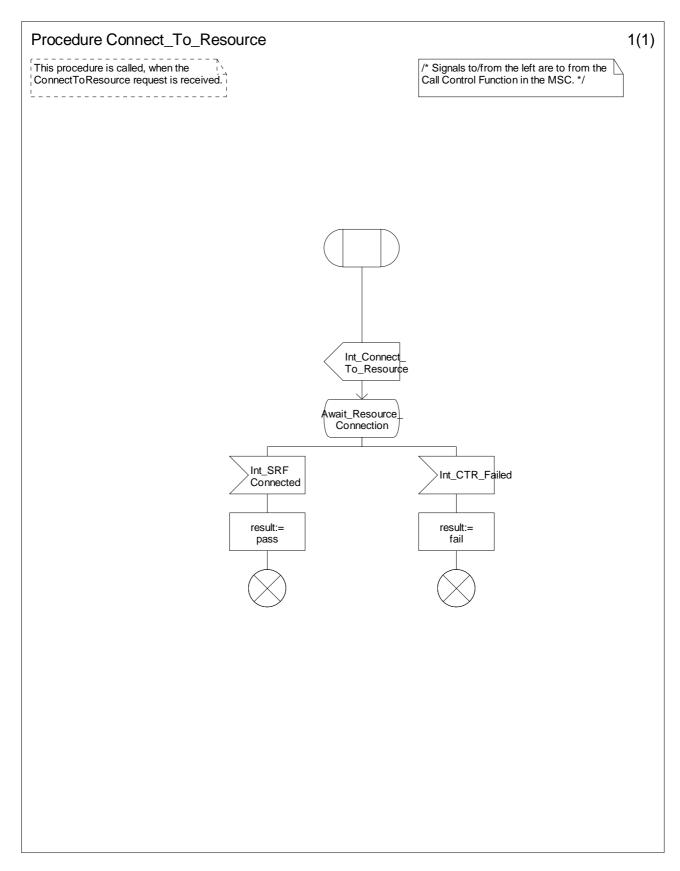


Figure 4.103-1: Procedure Connect_To_Resource (sheet 1)

3GPP TS 23.078 version 8.0.0 Release 8

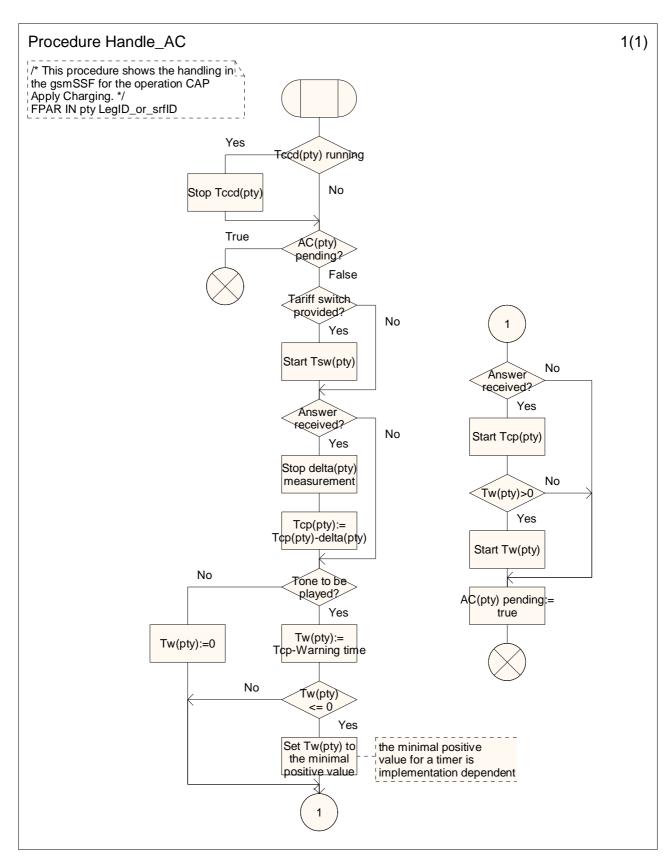


Figure 4.104-1: Procedure Handle_AC (sheet 1)

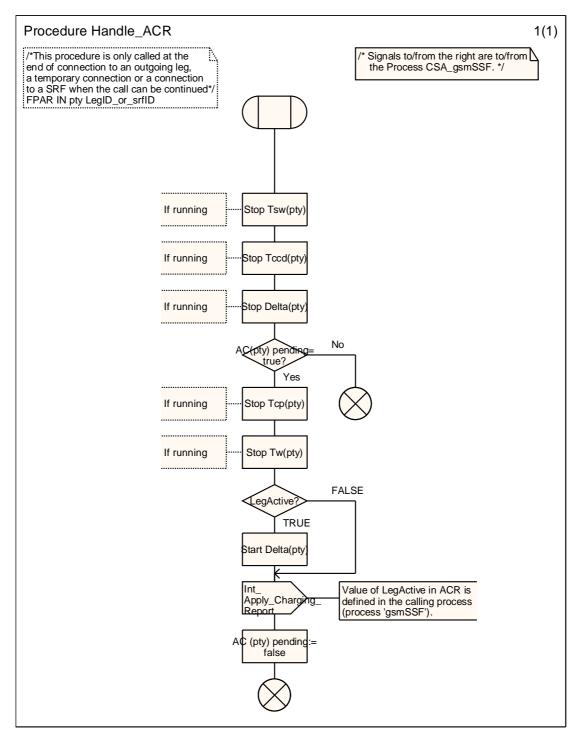


Figure 4.105-1: Procedure Handle_ACR (sheet 1)

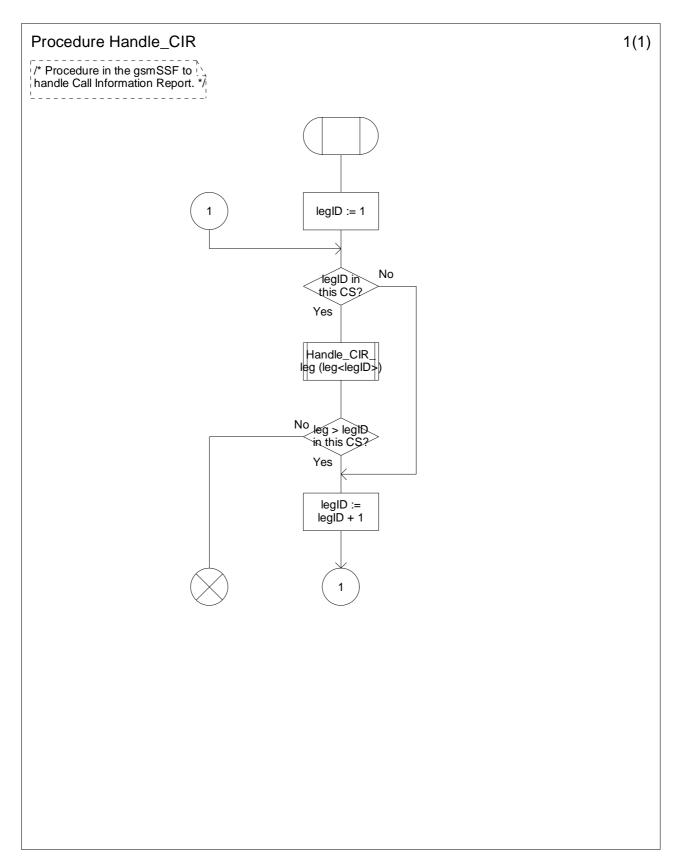


Figure 4.106-1: Procedure Handle_CIR (sheet 1)

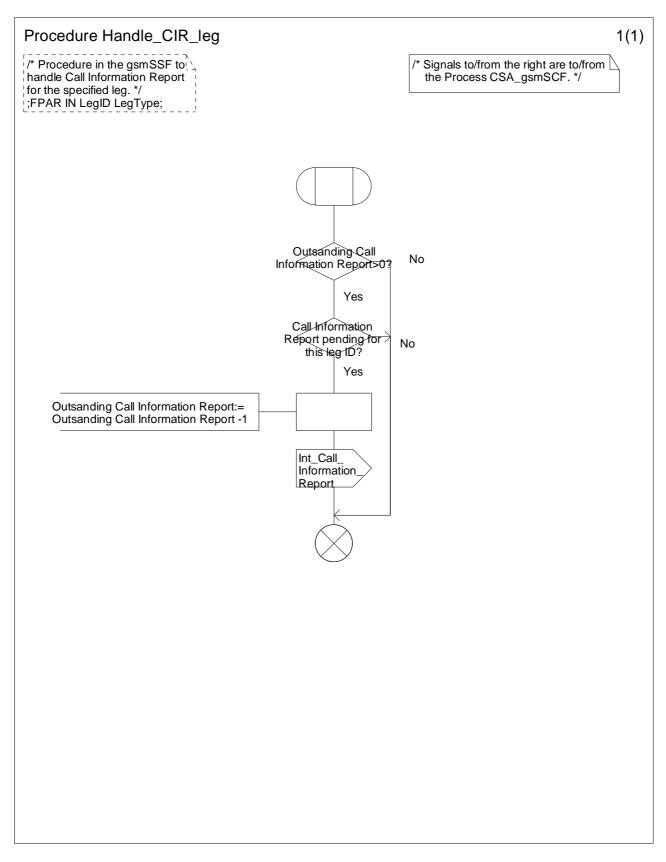


Figure 4.107-1: Procedure Handle_CIR_leg (sheet 1)

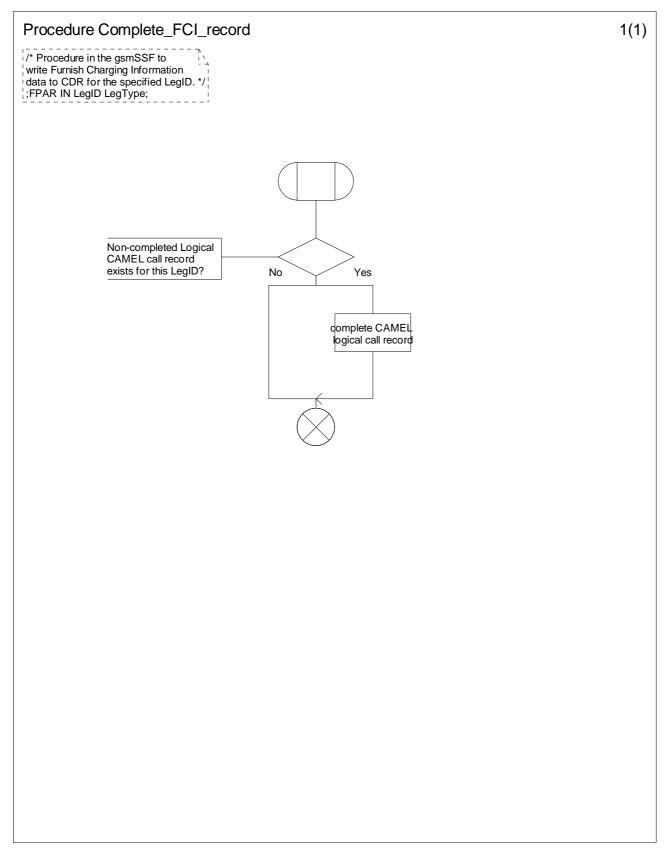


Figure 4.108-1: Procedure Complete_FCI_record (sheet 1)

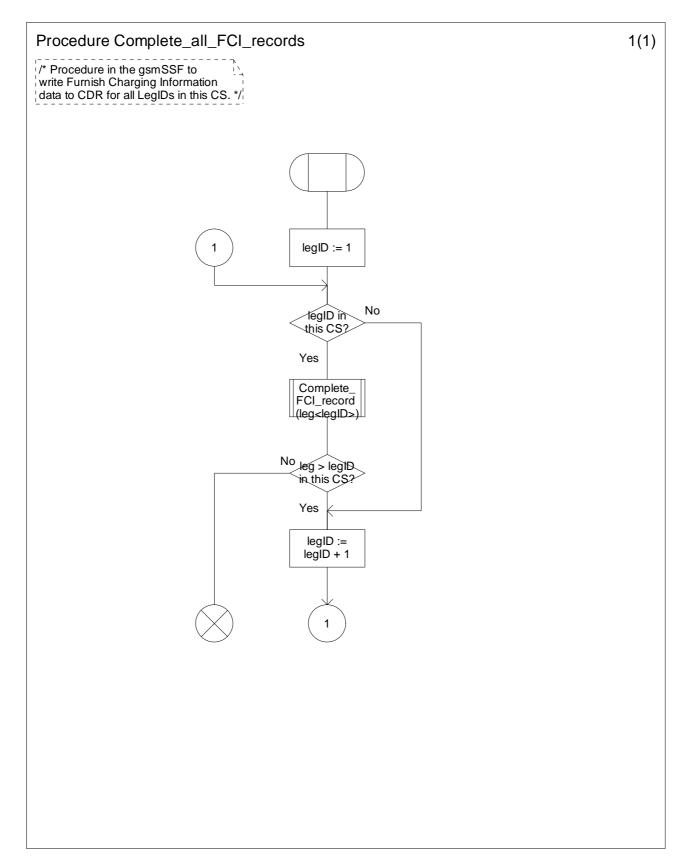


Figure 4.109-1: Procedure Complete_all_FCI_records (sheet 1)

3GPP TS 23.078 version 8.0.0 Release 8

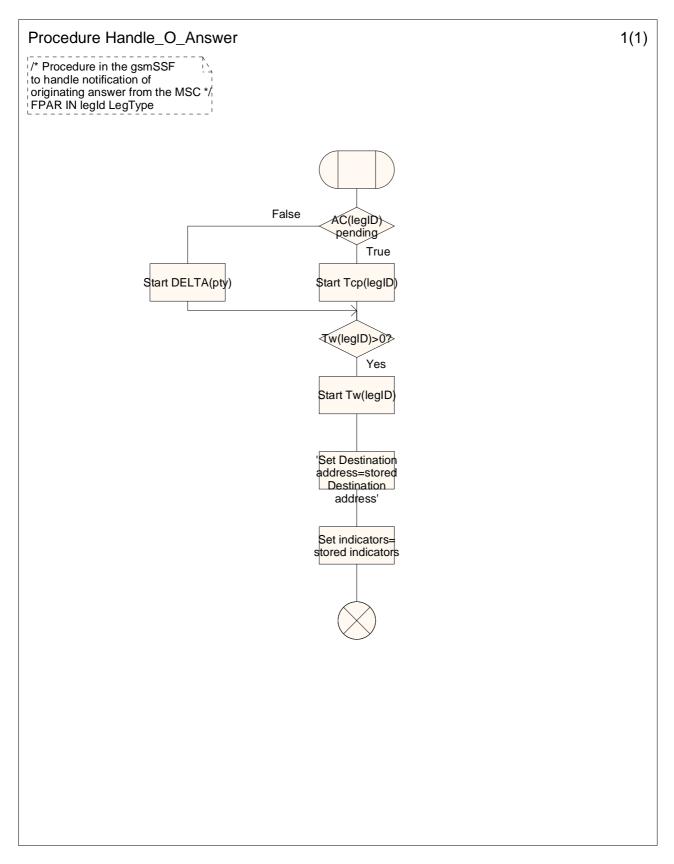


Figure 4.110-1: Procedure Handle_O_Answer (sheet 1)

3GPP TS 23.078 version 8.0.0 Release 8

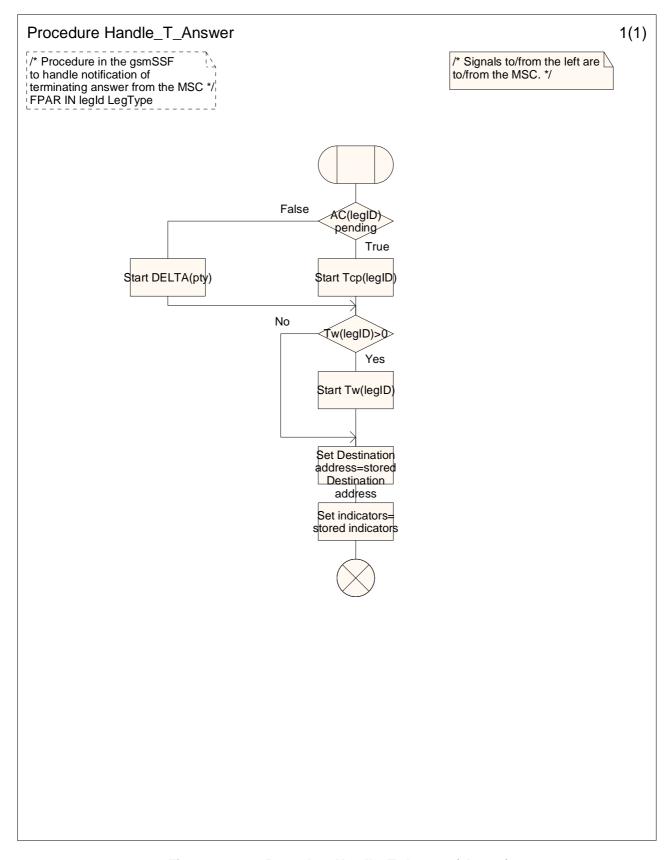


Figure 4.111-1: Procedure Handle_T_Answer (sheet 1)

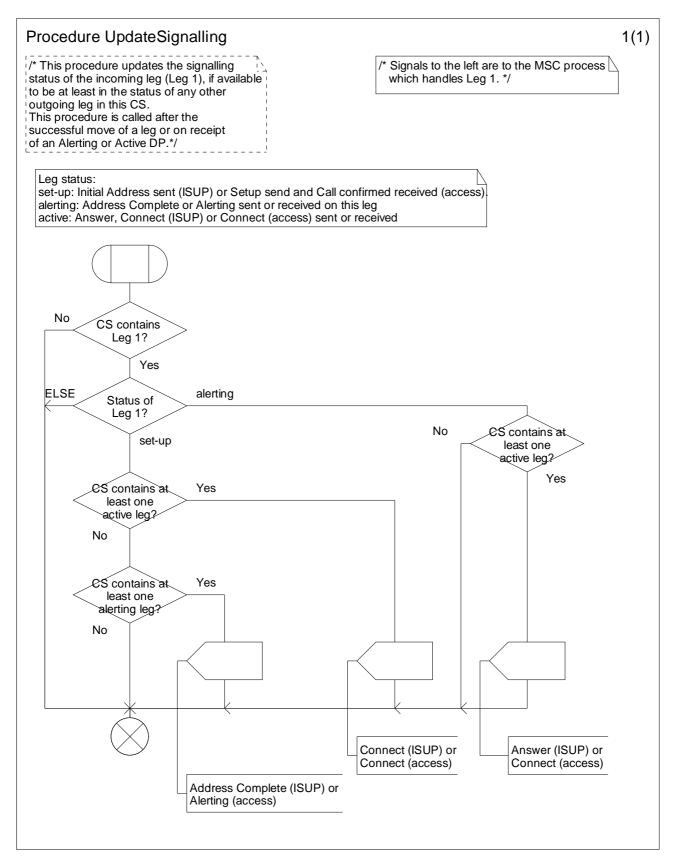


Figure 4.112-1: Procedure UpdateSignalling (sheet 1)

4.5.7.6 Process gsmSSF_SSME_FSM and procedures

One process is instantiated for each Call Gap information flow received from a gsmSCF.

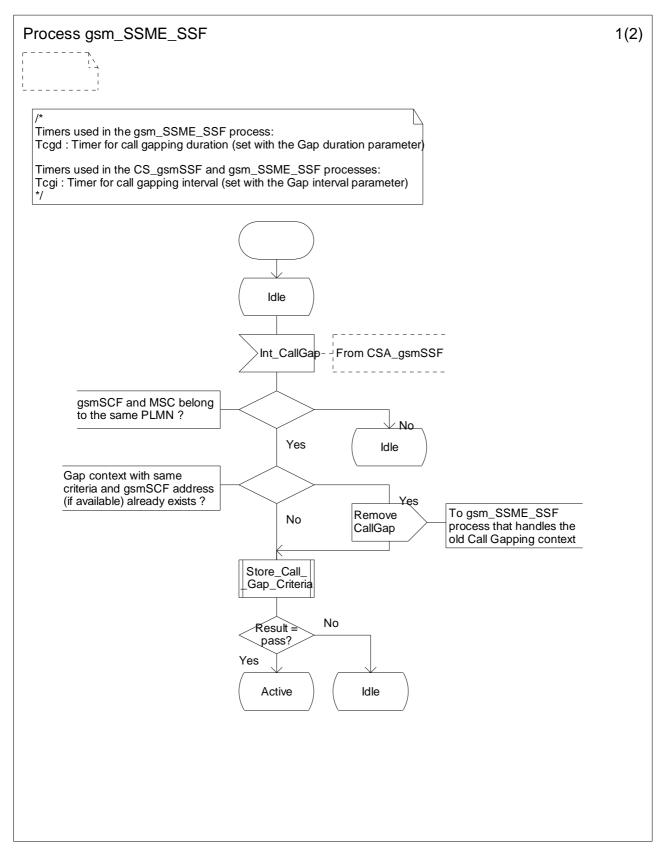


Figure 4.113-1: Process gsm_SSME_SSF (sheet 1)

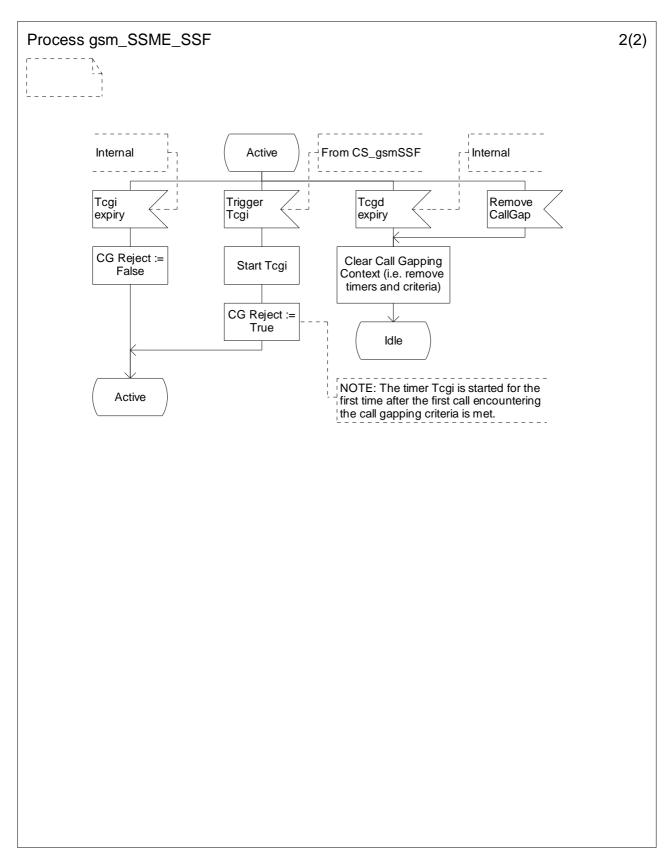
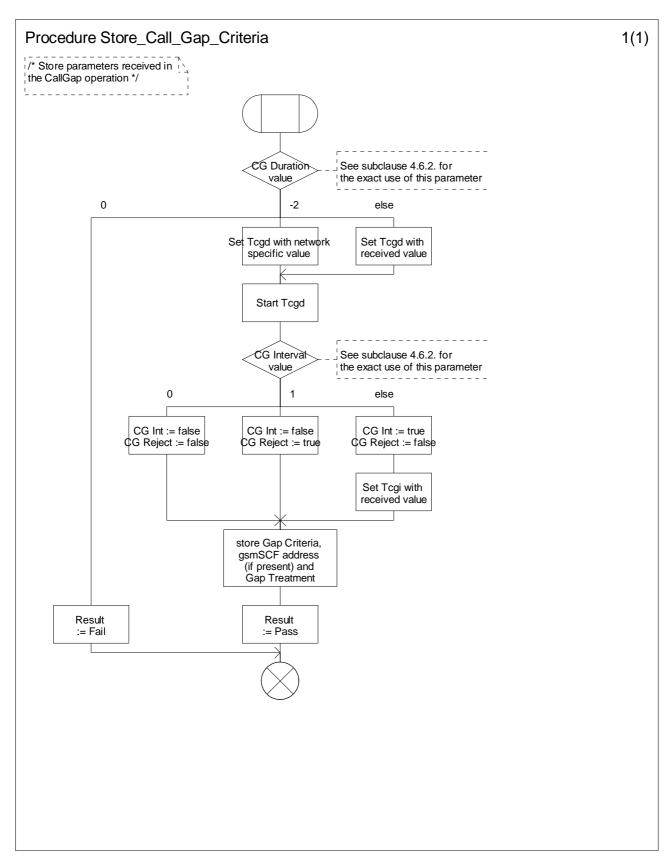


Figure 4.113-2: Process gsm_SSME_SSF (sheet 2)



NOTE: CG Int and CG Reject internal variables are initiated with False value. Figure 4.114-1: Procedure Store_Call_Gap_Criteria (sheet 1)

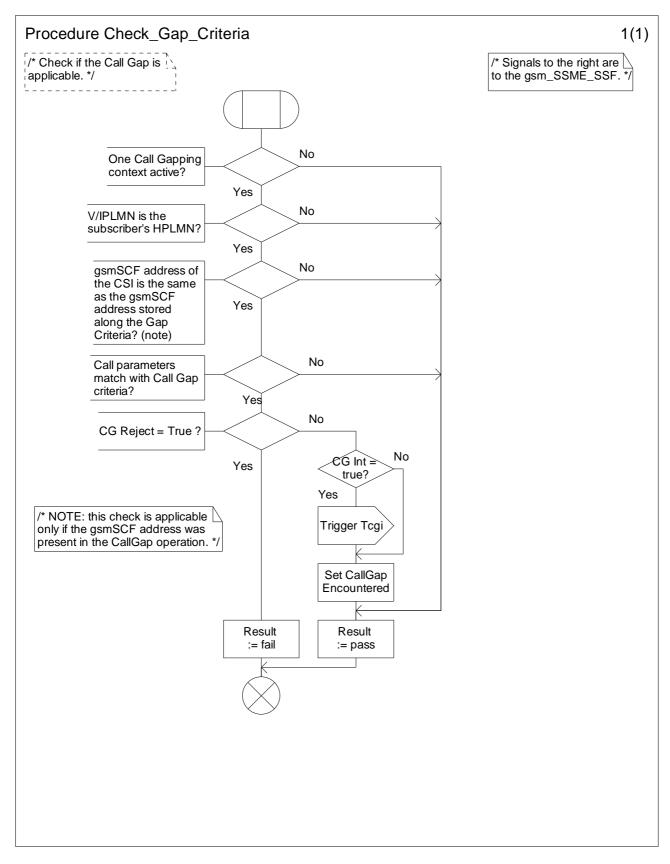


Figure 4.115-1: Procedure Check_Gap_Criteria (sheet 1)

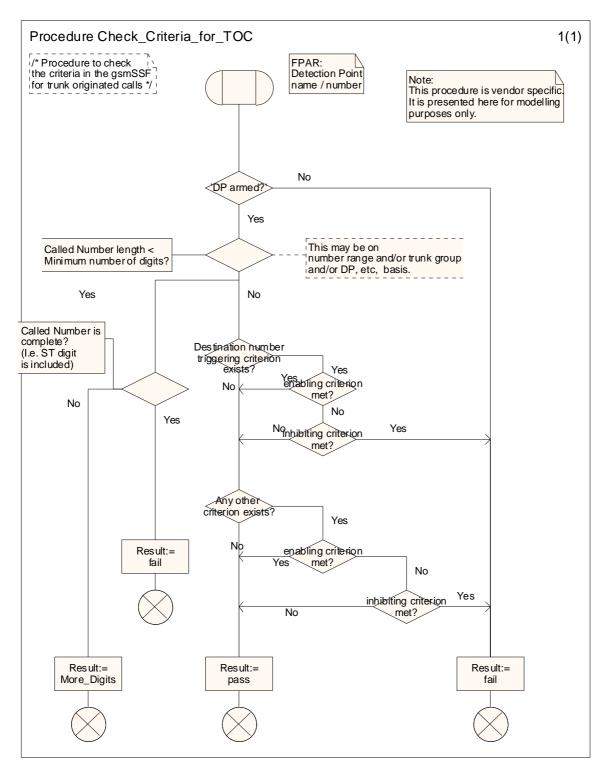


Figure 4.115A-1: Procedure Check_Criteria_for_TOC (sheet 1)

4.5.7.7 Process CSA_gsmSSF and procedures

The call gap information flow can only be received for an opened transaction between the CSA_gsmSSF and the gsmSCF.

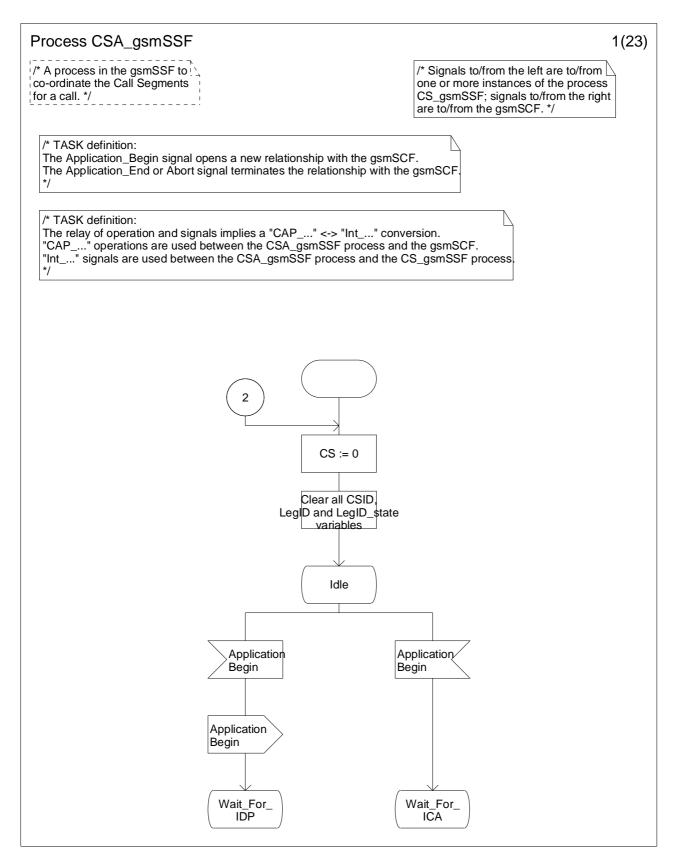


Figure 4.116-1: Process CSA_gsmSSF (sheet 1)

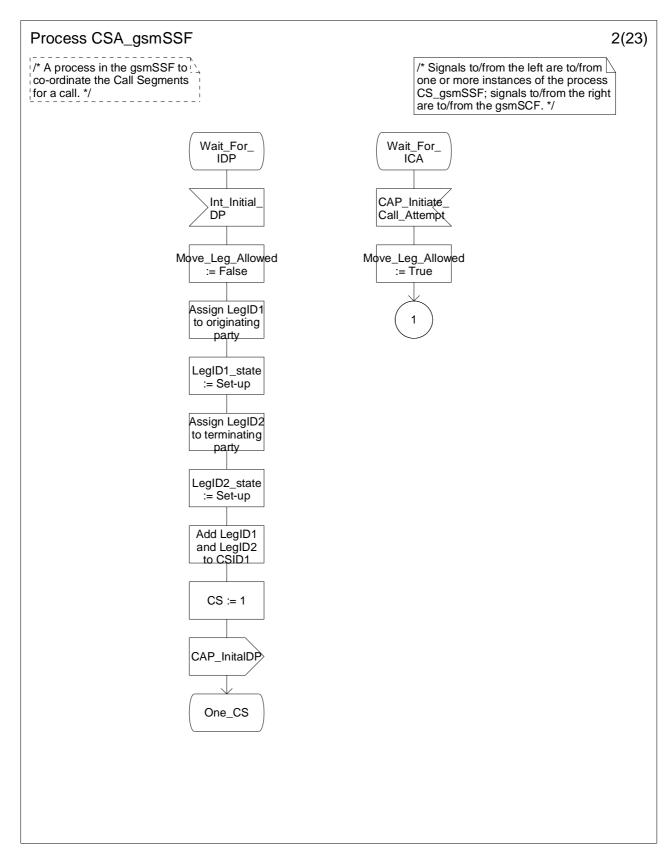


Figure 4.116-2: Process CSA_gsmSSF (sheet 2)

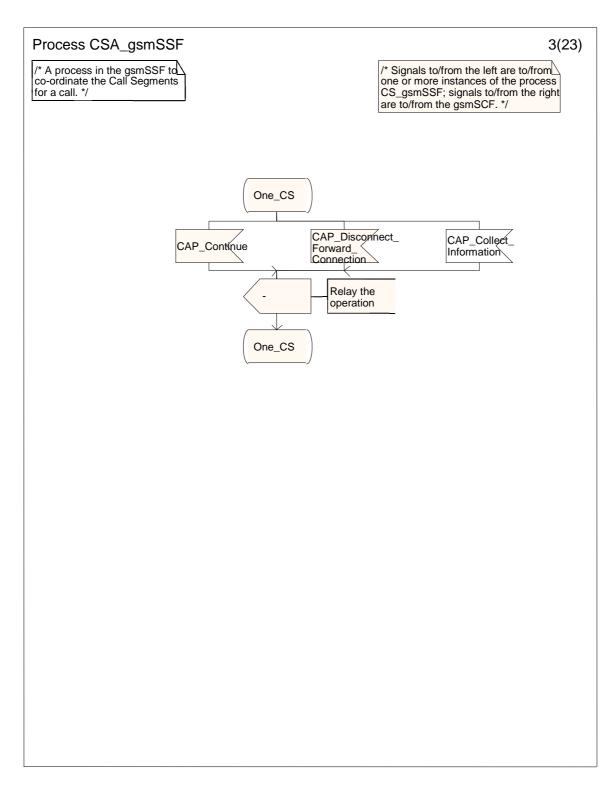


Figure 4.116-3: Process CSA_gsmSSF (sheet 3)

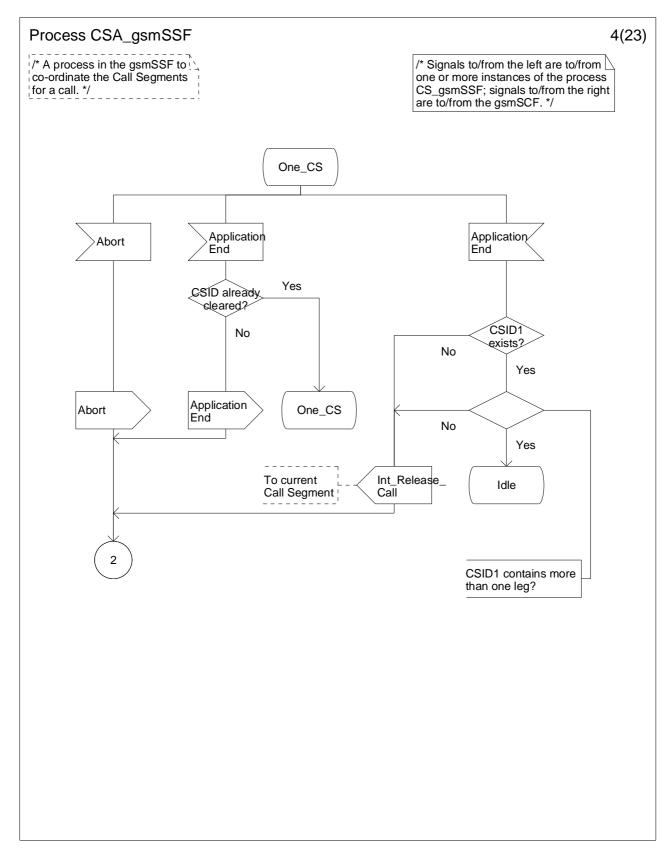


Figure 4.116-4: Process CSA_gsmSSF (sheet 4)

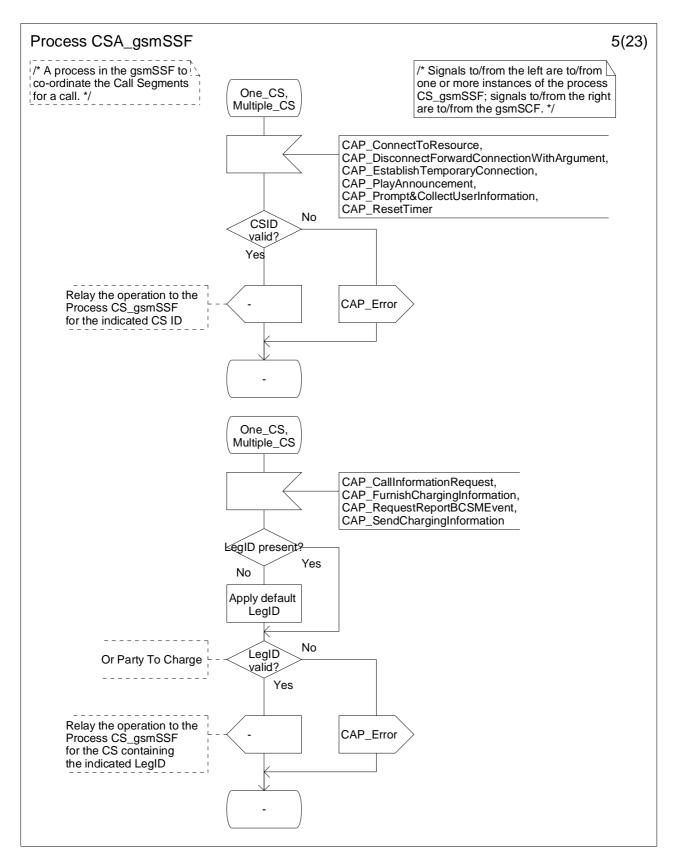


Figure 4.116-5: Process CSA_gsmSSF (sheet 5)

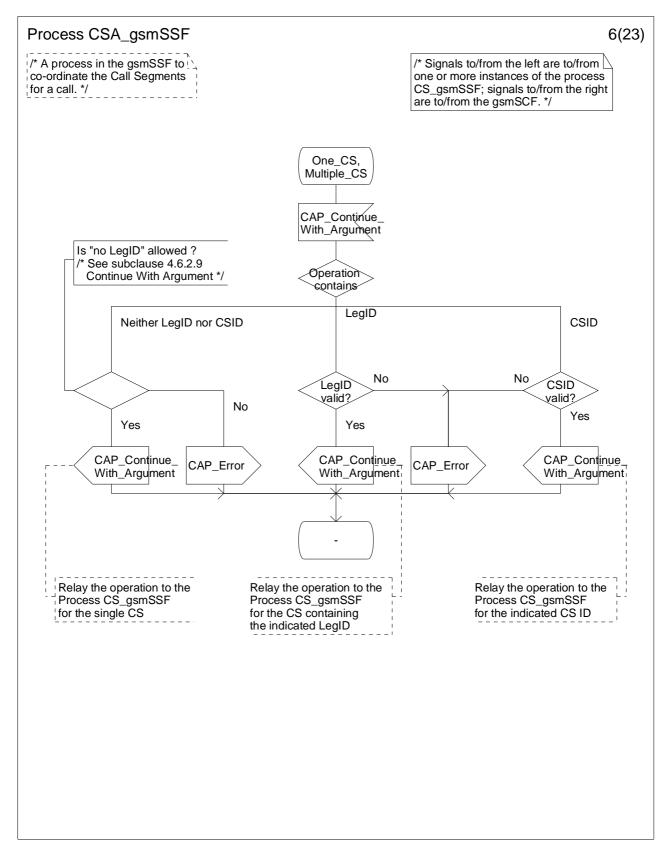


Figure 4.116-6: Process CSA_gsmSSF (sheet 6)

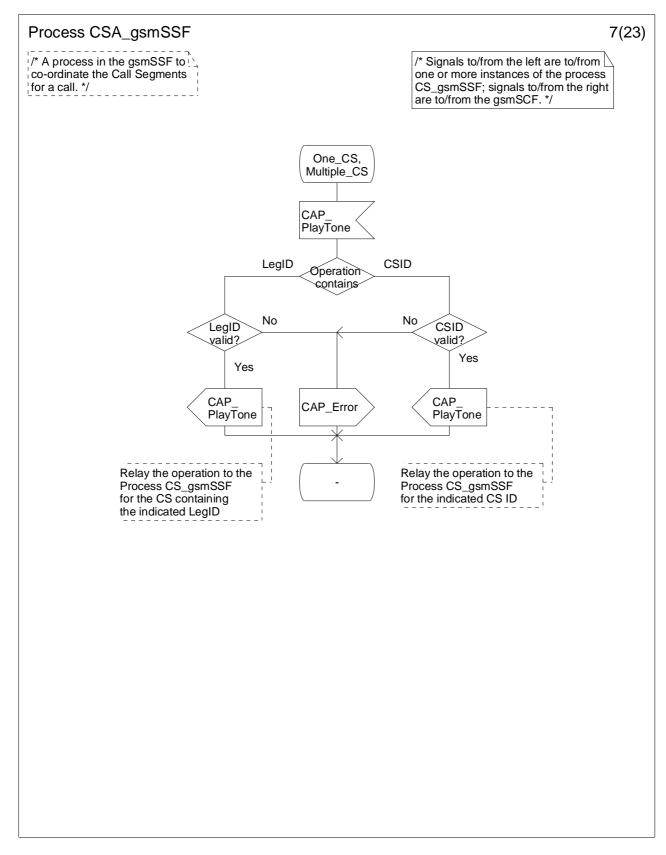


Figure 4.116-7: Process CSA_gsmSSF (sheet 7)

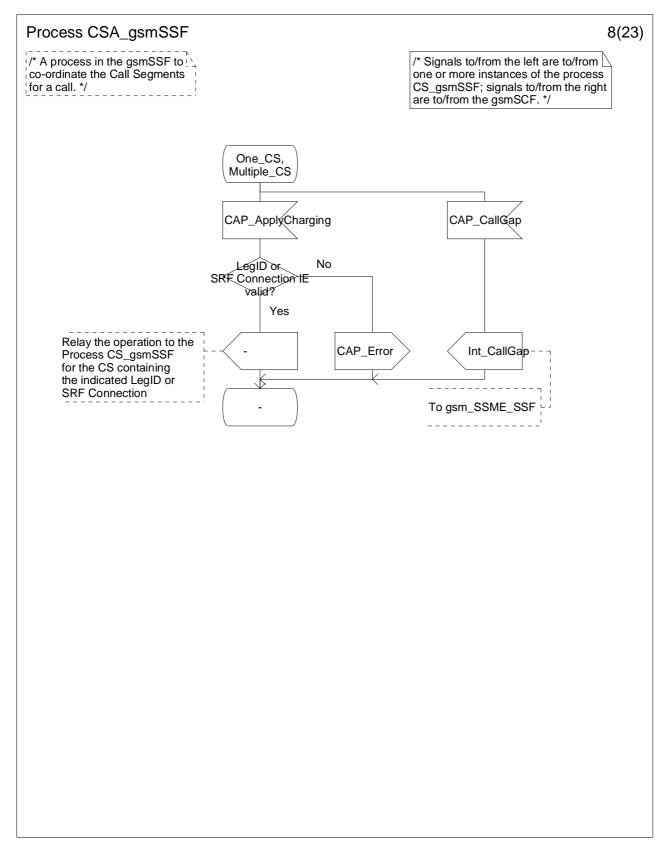


Figure 4.116-8: Process CSA_gsmSSF (sheet 8)

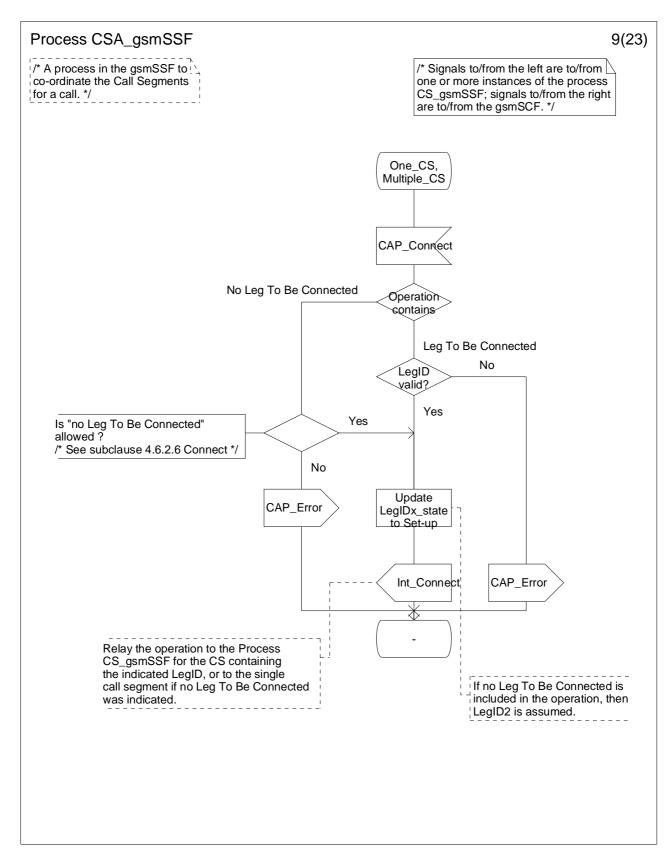


Figure 4.116-9: Process CSA_gsmSSF (sheet 9)

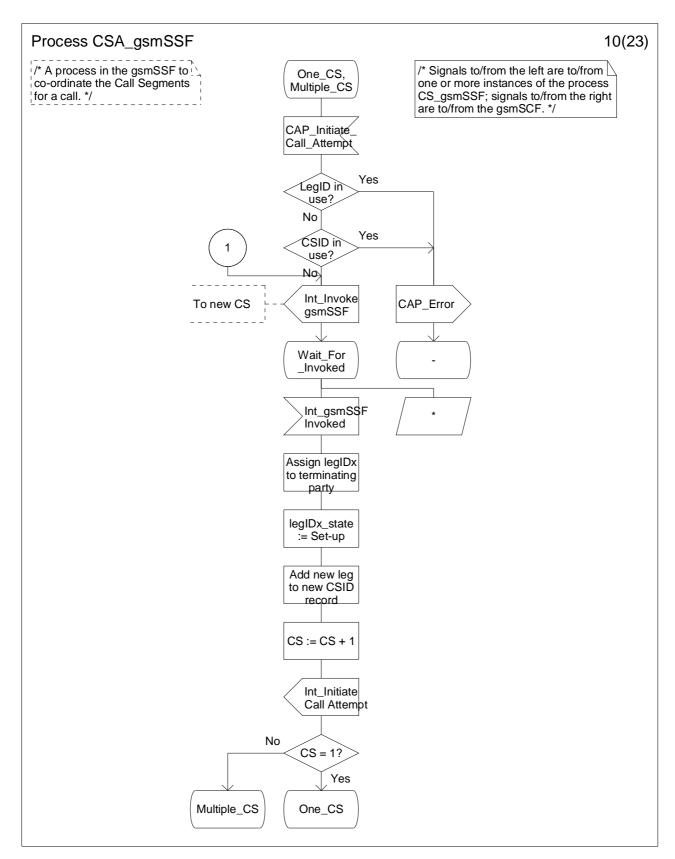


Figure 4.116-10: Process CSA_gsmSSF (sheet 10)

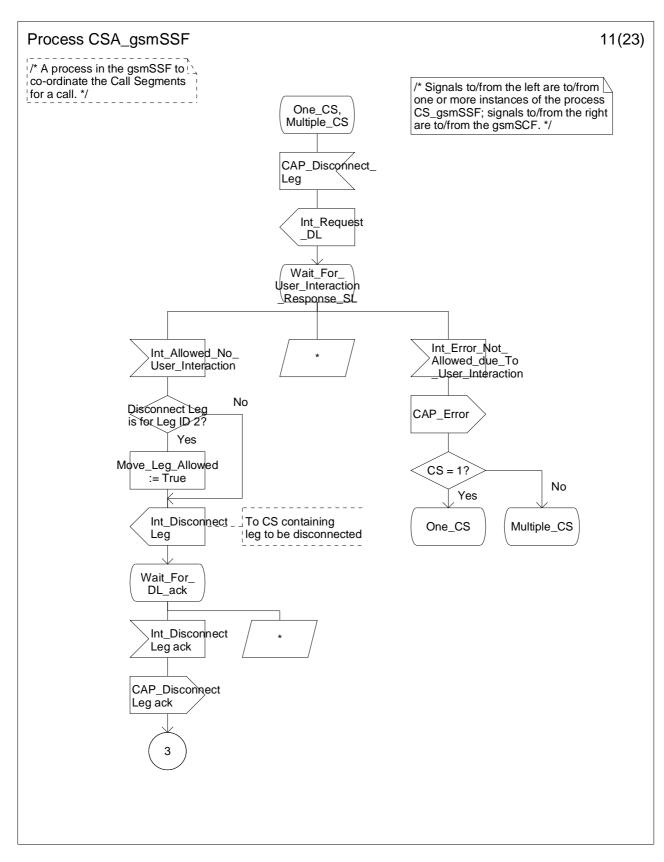


Figure 4.116-11: Process CSA_gsmSSF (sheet 11)

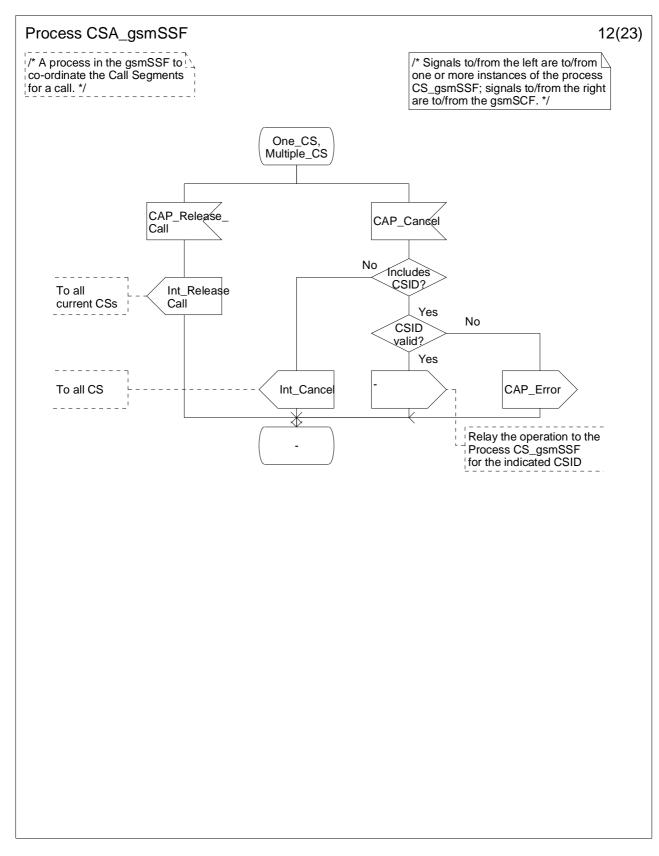


Figure 4.116-12: Process CSA_gsmSSF (sheet 12)

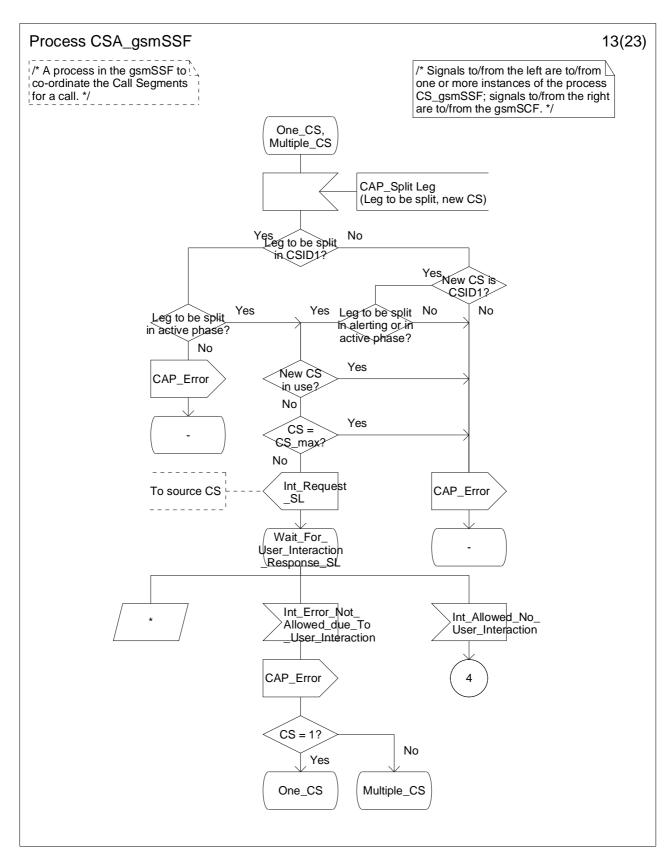


Figure 4.116-13: Process CSA_gsmSSF (sheet 13)

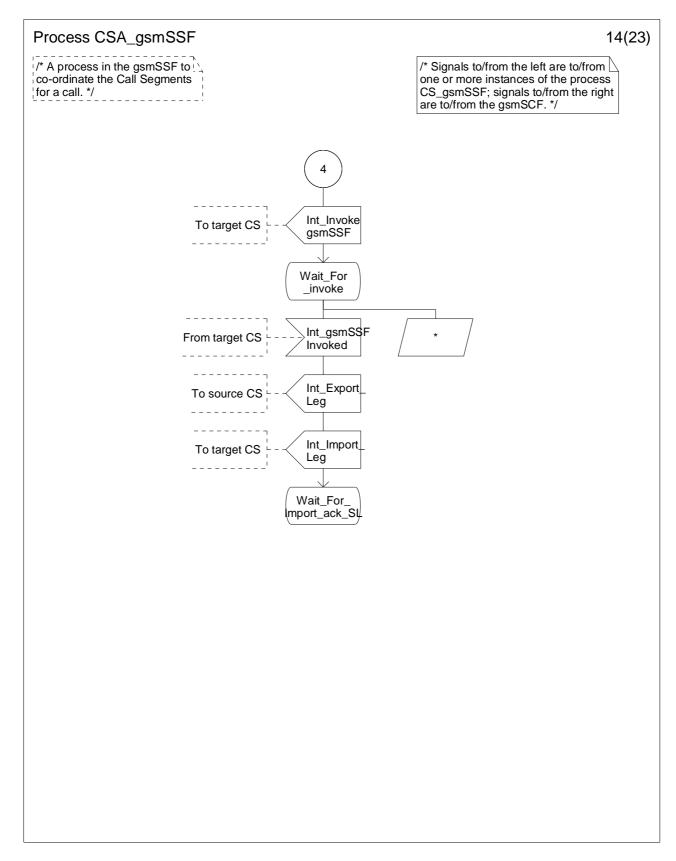


Figure 4.116-14: Process CSA_gsmSSF (sheet 14)

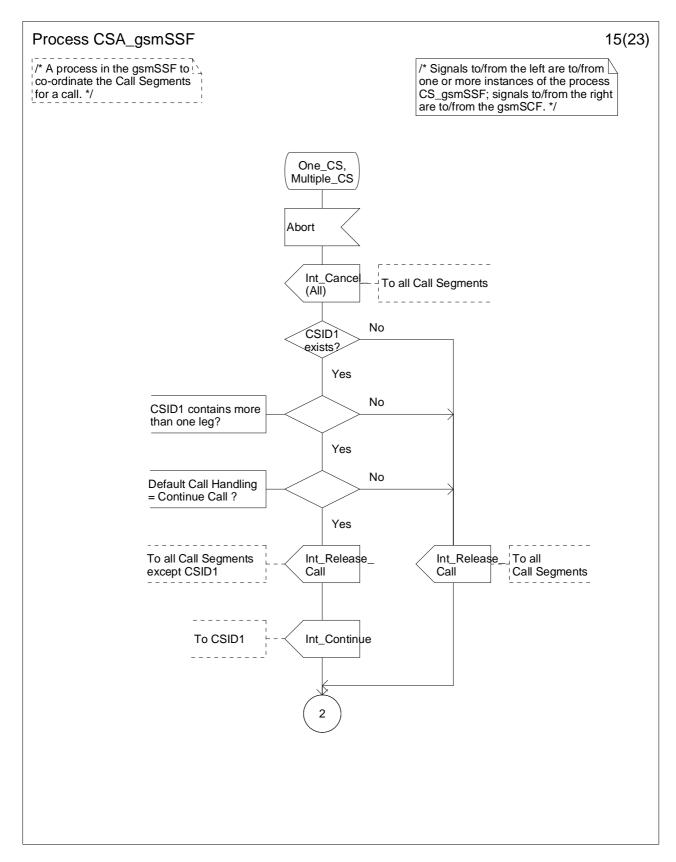


Figure 4.116-15: Process CSA_gsmSSF (sheet 15)

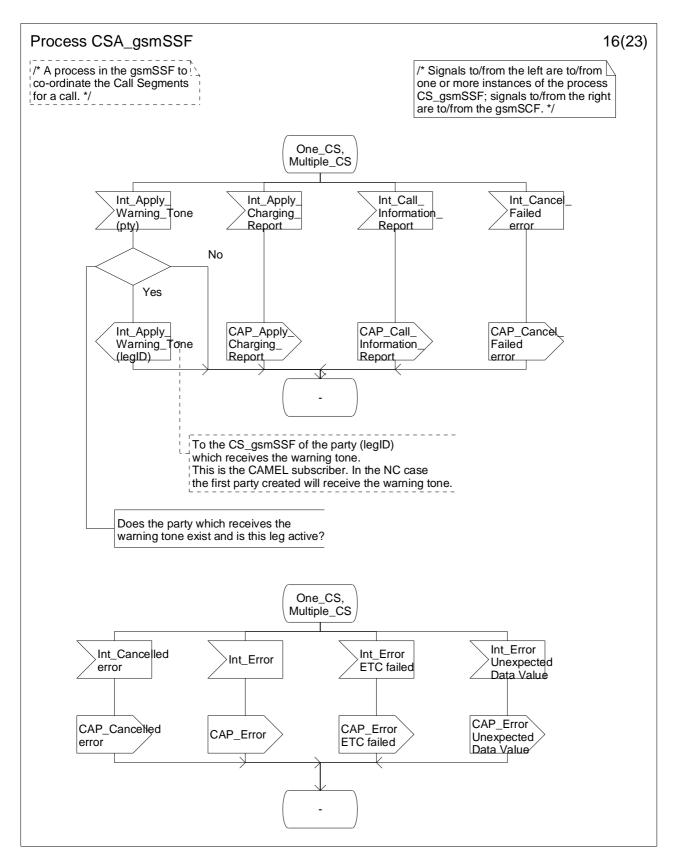


Figure 4.116-16: Process CSA_gsmSSF (sheet 16)

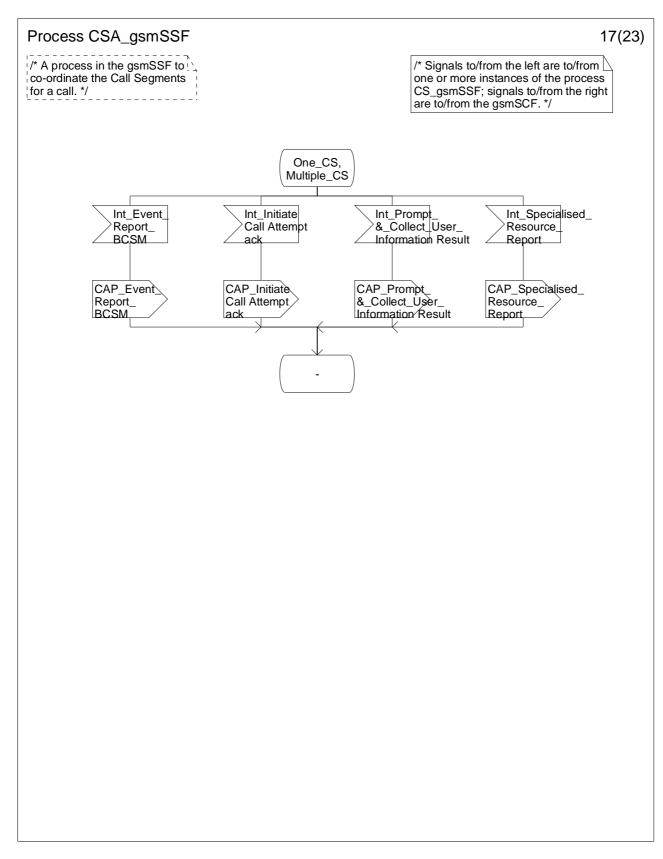


Figure 4.116-17: Process CSA_gsmSSF (sheet 17)

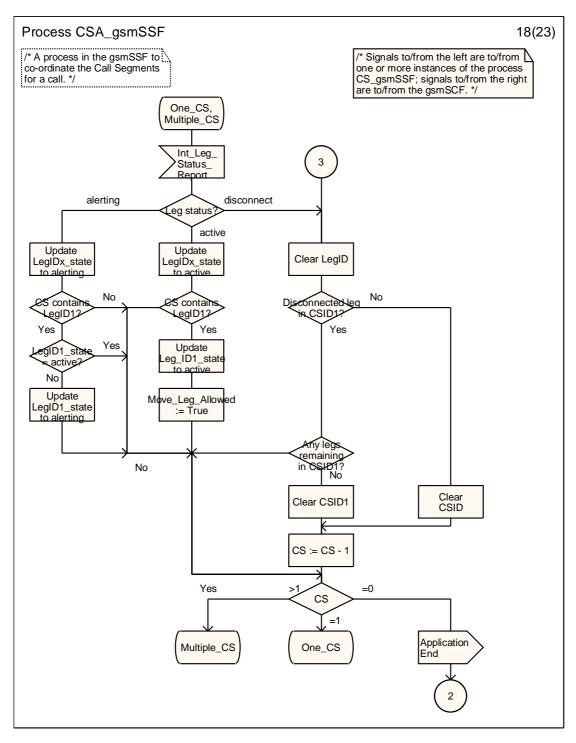


Figure 4.116-18: Process CSA_gsmSSF (sheet 18)

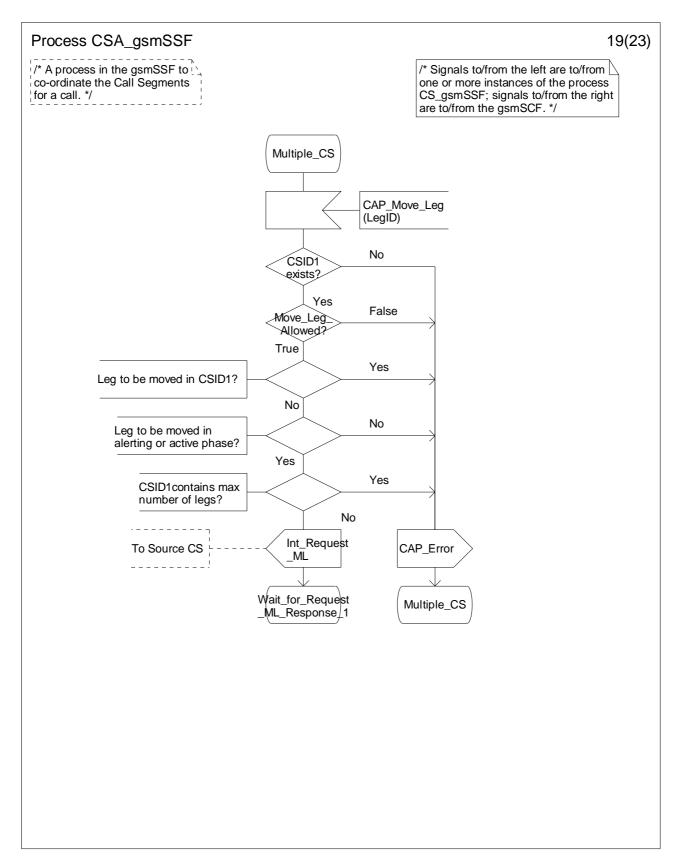


Figure 4.116-19: Process CSA_gsmSSF (sheet 19)

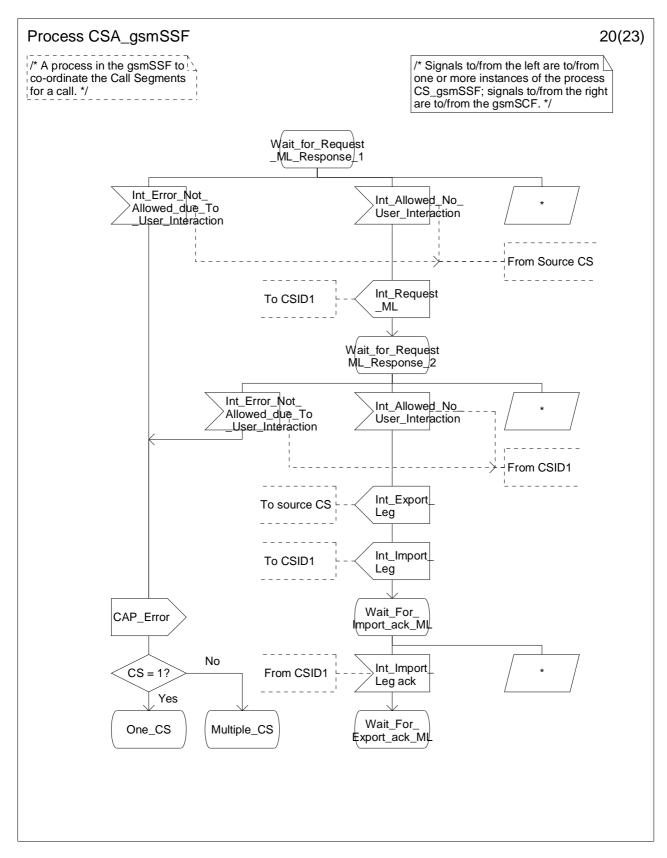


Figure 4.116-20: Process CSA_gsmSSF (sheet 20)

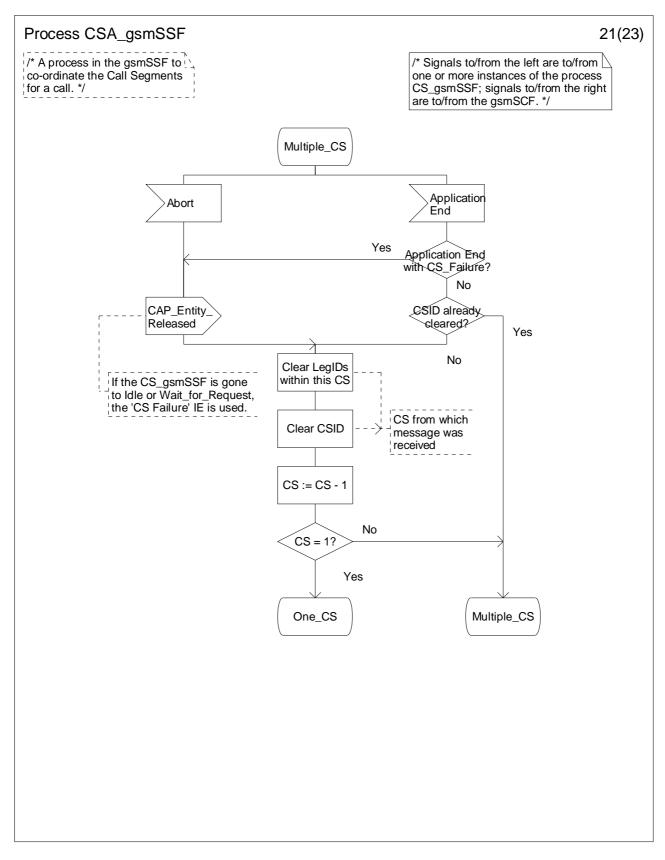


Figure 4.116-21: Process CSA_gsmSSF (sheet 21)

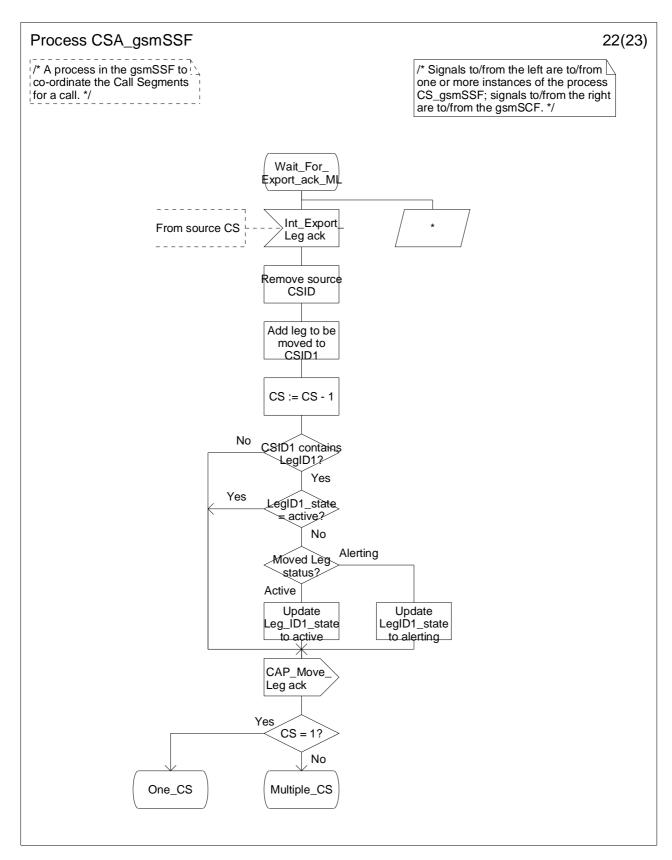


Figure 4.116-22: Process CSA_gsmSSF (sheet 22)

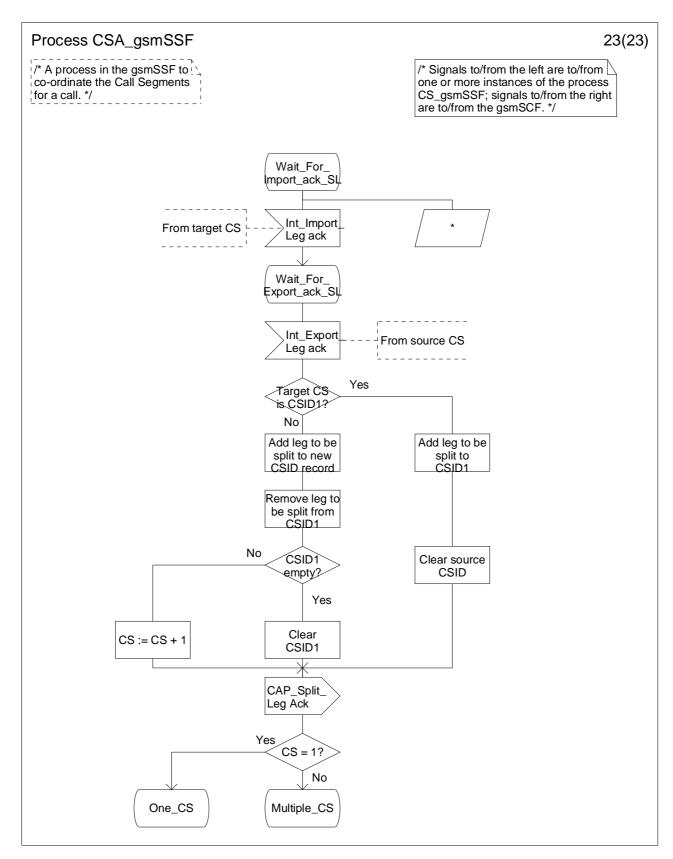


Figure 4.116-23: Process CSA_gsmSSF (sheet 23)

4.5.8 Assisting case

Assisting case involves the following processes:

- CAMEL_Assisting_MSC,
- Assisting_gsmSSF.

The detailed error handling for these 2 processes is specified in 3GPP TS 29.078 [36].

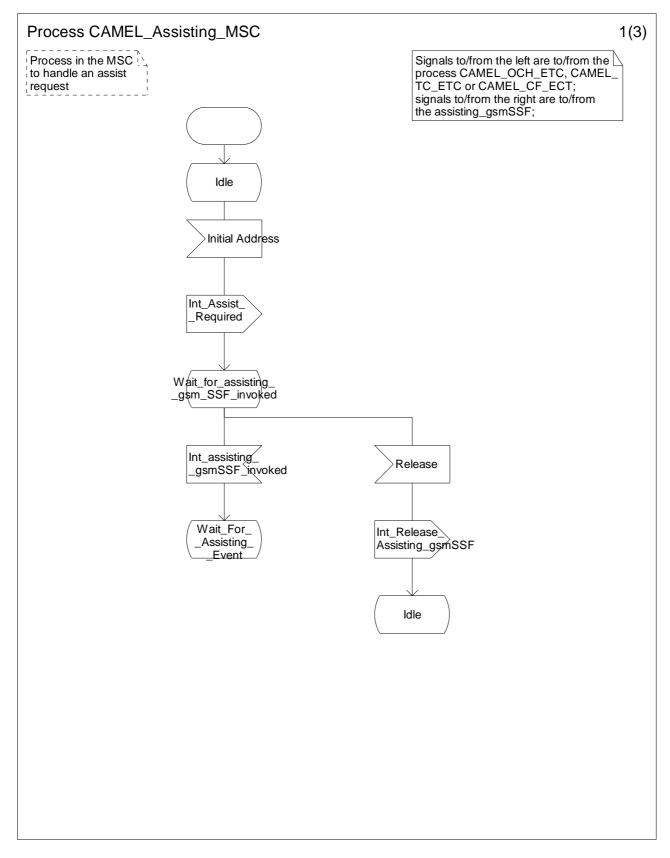


Figure 4.117-1: Process CAMEL_Assisting_MSC (sheet 1)

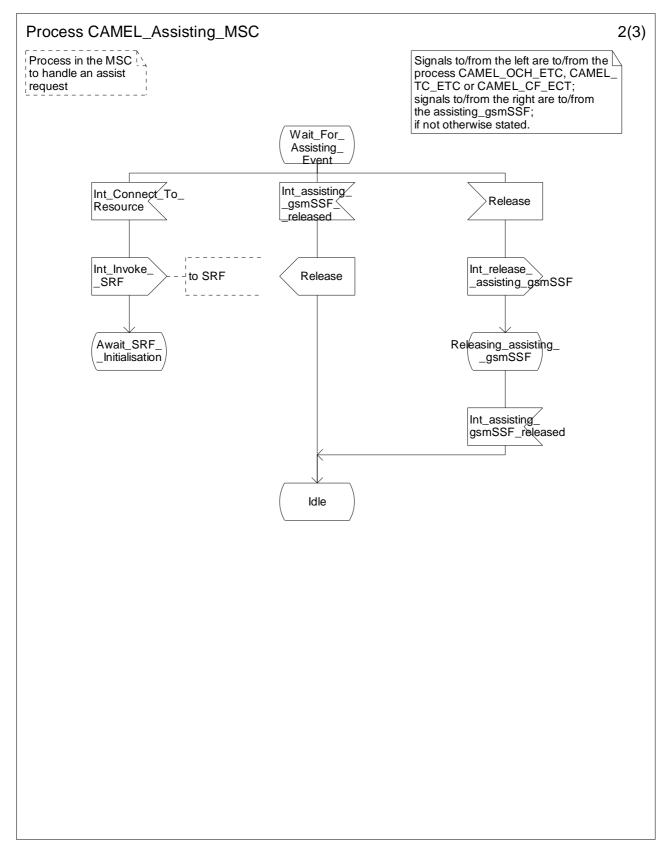


Figure 4.117-2: Process CAMEL_Assisting_MSC (sheet 2)

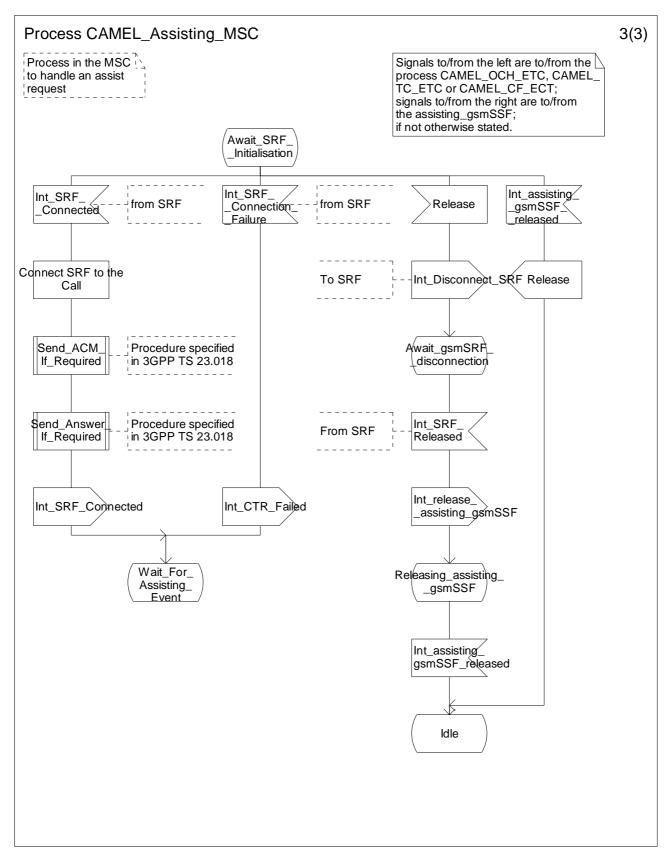


Figure 4.117-3: Process CAMEL_Assisting_MSC (sheet 3)

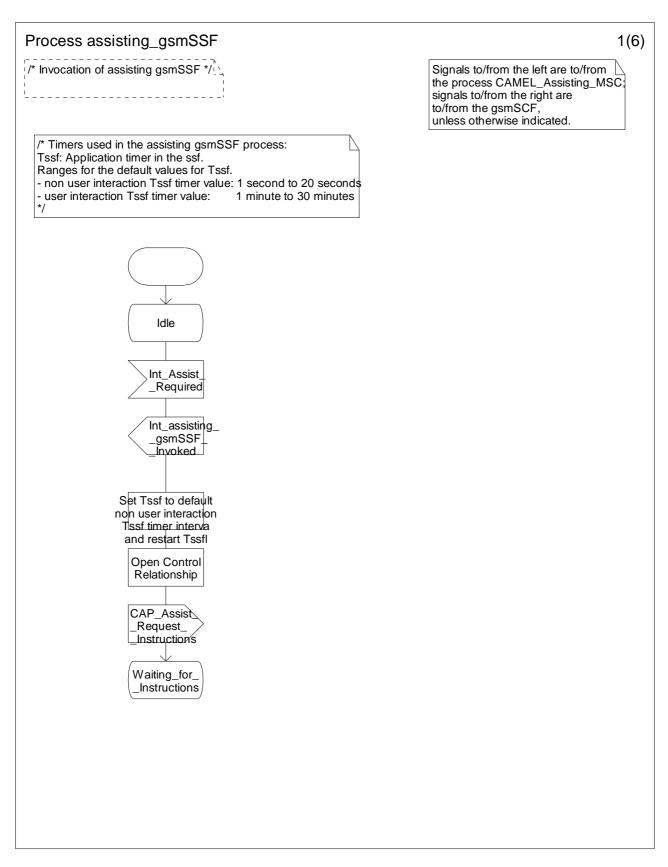


Figure 4.118-1: Process Assisting_gsmSSF (sheet 1)

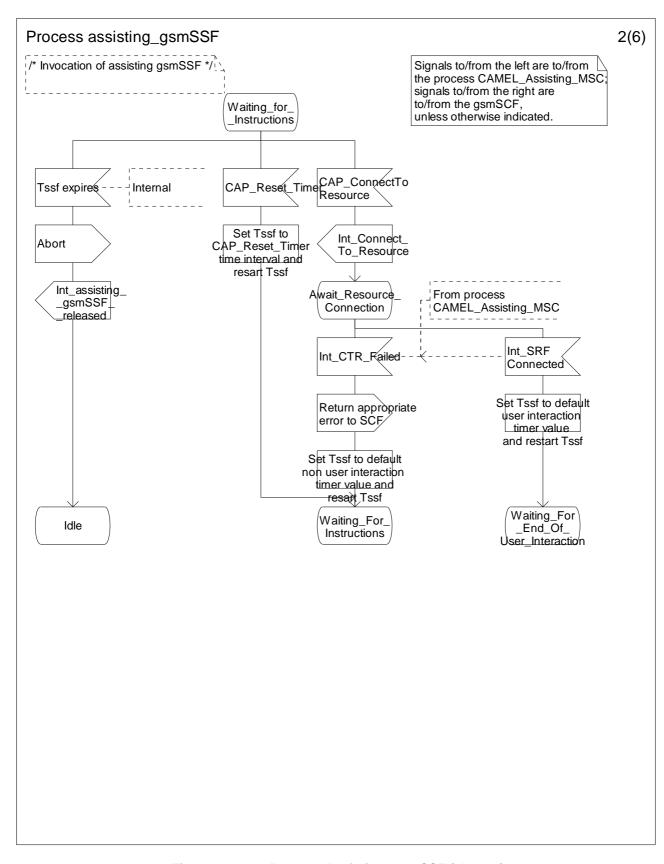


Figure 4.118-2: Process Assisting_gsmSSF (sheet 2)

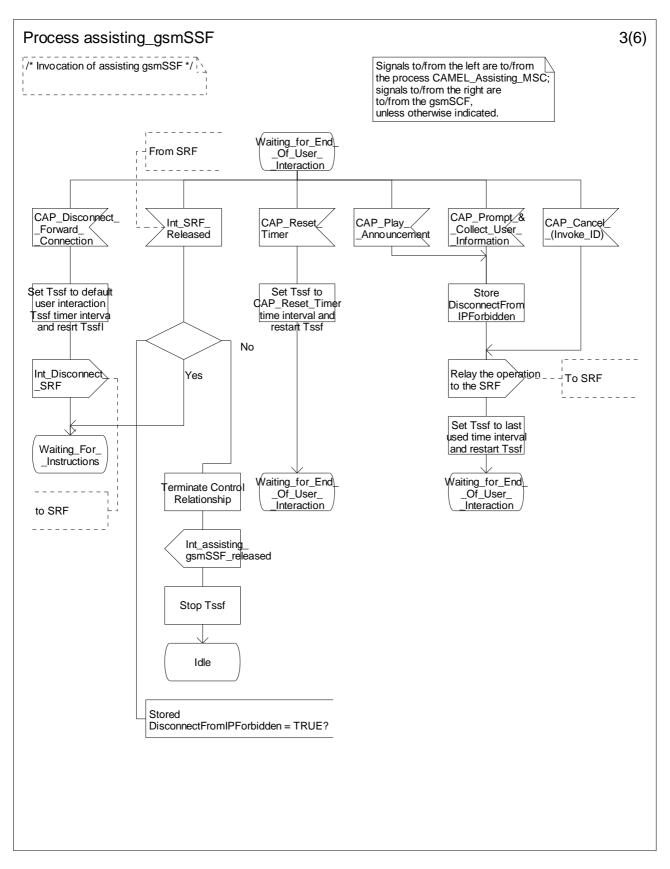


Figure 4.118-3: Process Assisting_gsmSSF (sheet 3)

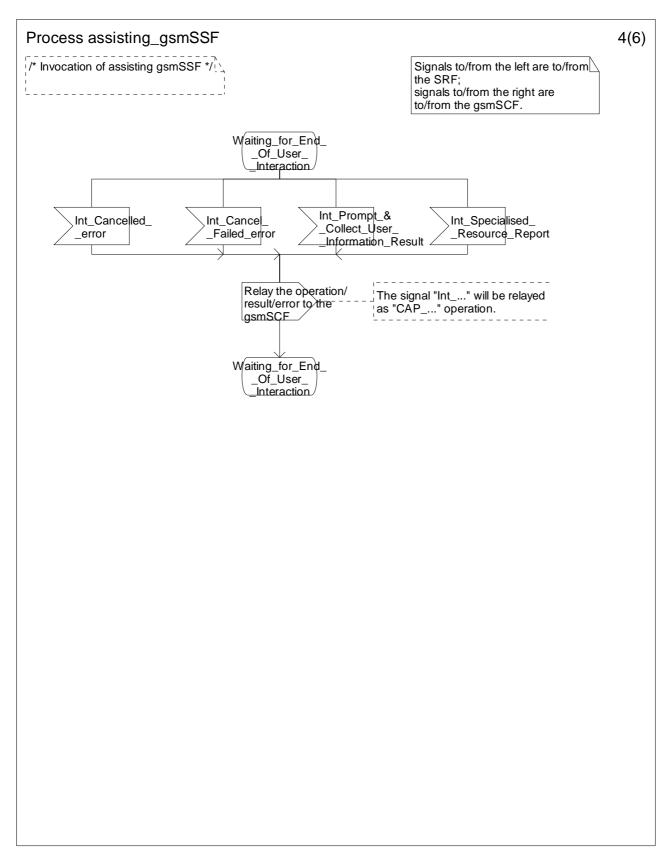


Figure 4.118-4: Process Assisting_gsmSSF (sheet 4)

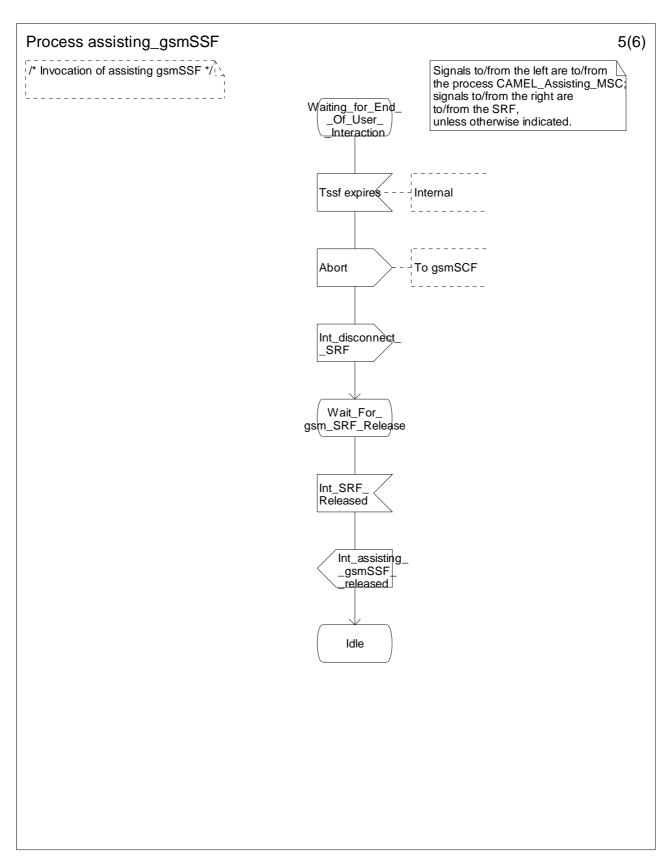


Figure 4.118-5: Process Assisting_gsmSSF (sheet 5)

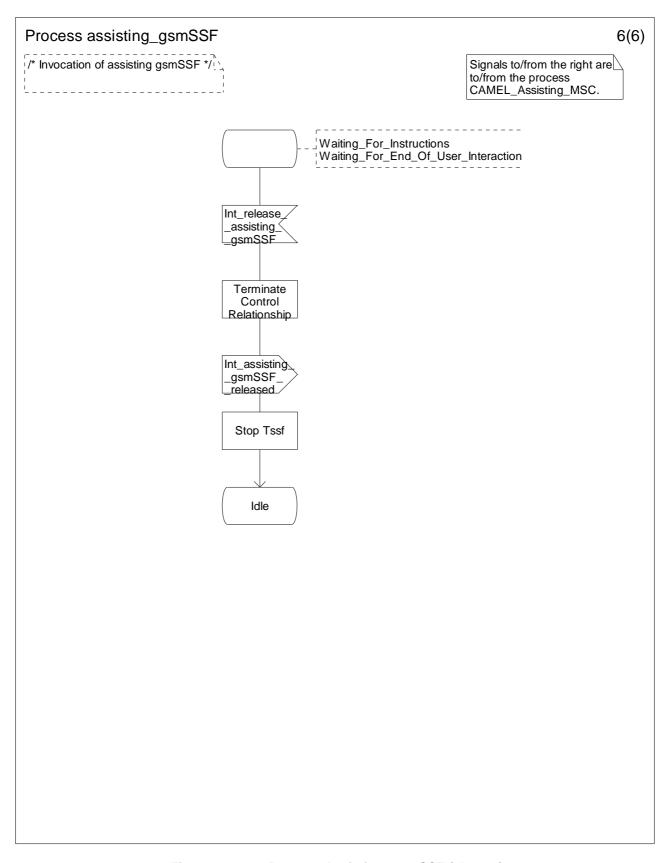


Figure 4.118-6: Process Assisting_gsmSSF (sheet 6)

4.5.9 Procedure CAMEL_Provide_Subscriber_Info

The procedure CAMEL_Provide_Subscriber_Info is called either during Retrieval of routeing information in the HLR or as a result of reception of the Any Time Interrogation information flow from the gsmSCF.

The HLR sends a Provide Subscriber Info information flow to the VLR or SGSN dependent on the setting of the parameter "requested domain" received from the calling process.

If the VLR or SGSN returns a Provide Subscriber Info ack information flow, then the HLR uses the received information to set the Subscriber Info to be returned to the calling process.

As a network option, the HLR may use the information received from the VLR, such as Cell Id, Location Area Id or Service Area Id, to derive the Location Number and/or Geographical Information. The HLR may use the information received from the SGSN, such as Cell Id, Location Area Id, Service Area Id or Routeing Area Identity, to derive the Location Number and/or Geographical Information. This mapping is network-specific and outside the scope of the present document.

NOTE: The handling in the VLR of Provide Subscriber Info is defined in 3GPP TS 23.018 [12]. The handling in the SGSN of Provide Subscriber Info is defined in clause 11.

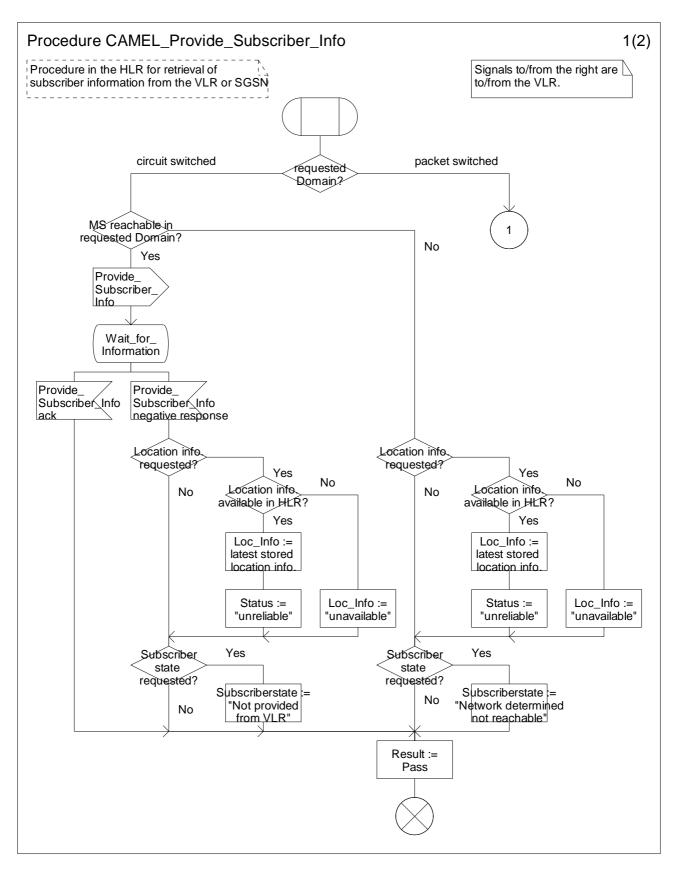


Figure 4.119-1: Procedure CAMEL_Provide_Subscriber_Info (sheet 1)

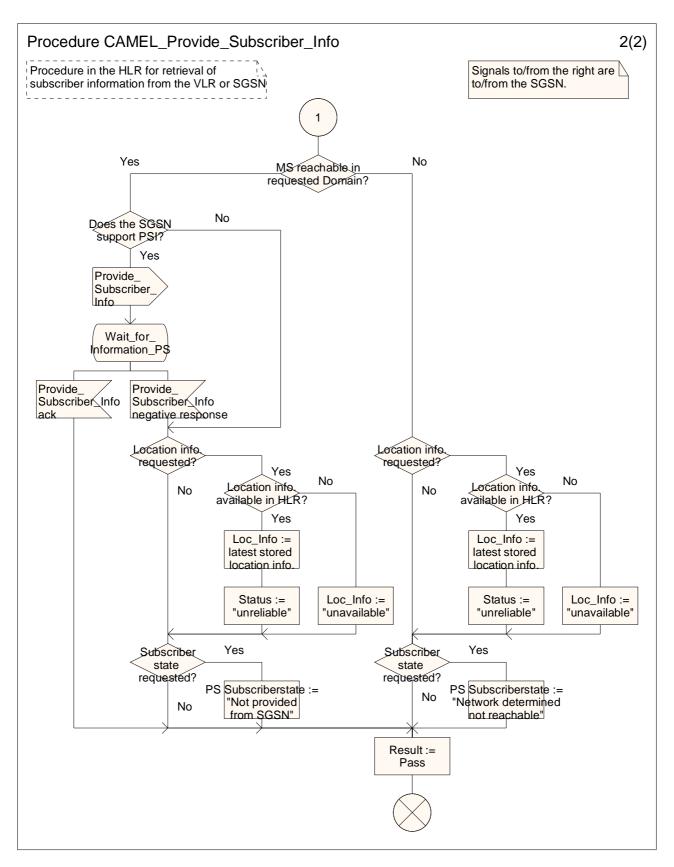


Figure 4.119-2: Procedure CAMEL_Provide_Subscriber_Info (sheet 2)

4.5.10 CAMEL specific handling of location updating and data restoration

When requesting a location update or data restoration the VLR shall indicate to the HLR which CAMEL phases it supports and which CAMEL phase 4 CSIs can be downloaded.

The HLR may then send CAMEL subscription data to the VLR or, if some different handling is required, data for substitute handling. The CAMEL subscription data sent by the HLR shall comply with the indication of supported CAMEL phases and supported CAMEL phase 4 CSIs as received from the VLR.

When the location update has been completed, the MSC/VLR in which the subscriber is registered after the location update shall check the M-CSI. If a Mobility Management notification to the gsmSCF is required for this subscriber, then the MSC/VLR shall send the notification to the gsmSCF.

Refer to subclause 9.2.1 for a description of M-CSI and the conditions under which a notification shall be sent.

4.5.11 Cross phase compatibility

To avoid a case by case fallback between the gsmSSF and the gsmSCF, the gsmSSF shall use the CAP phase corresponding to the CAMEL phase negotiated on the HLR-VLR interface when it opens a dialogue with the gsmSCF. The HLR-VLR negotiation of CAMEL phase is per subscriber.

4.5.12 Handling of North American Carrier Information

The following procedures apply only when the HPLMN of the CAMEL subscriber and either the VPLMN (for a mobile originated or forwarded call) or the IPLMN (for a mobile terminated call or forwarded call) are both North American. A gsmSCF may then provide the gsmSSF with any of the following North American (NA) carrier related information items.

- NA Carrier Information;
- NA Originating Line Information;
- NA Charge Number.

A gsmSSF shall use the received information items both to select any long distance carrier needed for the call and to provide certain information needed by this carrier. Any required information items not received shall be defaulted to those that would normally apply to the call in the absence of an interaction with a gsmSCF.

If any NA information item received from the gsmSCF is found to be invalid, the gsmSSF may either, as an operator option, release the call or behave as if the invalid information item had not been sent.

If the carrier specified in the Carrier parameter is not supported in the VPLMN or IPLMN, the gsmSSF may either, as an operator option, release the call or substitute for the unsupported carrier a preferred carrier of the VPLMN or IPLMN.

Support of the NA Originating Line Information and Charge Number parameters is an operator option in a VPLMN based on roaming agreements with the operators of other PLMNs, A gsmSSF may ignore these items when received from certain or all gsmSCFs located in other PLMNs and replace them with the corresponding default items for an MO, MF, MT or VT call.

4.5.13 Handling of trunk originated calls

The handling of trunk originated calls in the inter-connecting MSC is specified in 3GPP TS 23.018 [12] subclause 7.5. The processes and procedures specific to CAMEL are specified in this subclause.

- Procedure CAMEL_TOC_Dialled_Services;
- Procedure CAMEL_TOC_MSC_INIT;
- Procedure CAMEL_NDS_TOC_INIT;
- Procedure CAMEL_TOC_LEG1_MSC.

3GPP TS 23.078 version 8.0.0 Release 8

454

The procedure CAMEL_TOC_LEG1_MSC supervises the originating party only. The process CAMEL_MT_CF_LEG2_MSC supervises the called-to party only. Hence, signals from the originating exchange are received by the procedure CAMEL_TOC_LEG1_MSC and signals from the destination exchange are received by the process CAMEL_MT_CF_LEG2_MSC.

4.5.13.1 Procedure CAMEL_TOC_Dialled_Services

Void

4.5.13.2 Procedure CAMEL_TOC_MSC_INIT

Sheet 1: Decision "First procedure call": The procedure call formal parameter (FPAR) values "First" or "NotFirst" indicate whether the gsmSSF instance has been invoked for this call at the Collected_Information DP.

- First_ The gsmSSF has not been invoked.
- NotFirst: The gsmSSF has been invoked earlier and the gsmSSF is waiting for additional digits. The gsmSSF may not have triggered a CAP dialogue to gsmSCF.

4.5.13.3 Procedure CAMEL_NDS_TOC_INIT

Sheet 1: Decision "First procedure call": The procedure call formal parameter (FPAR) values "First" or "NotFirst" indicate whether the gsmSSF instance has been invoked for this call at Analysed_Information DP. The dialled services invoke a different instance of gsmSSF than at the Collected_Information DP.

- First_ The gsmSSF has not been invoked.
- NotFirst: The gsmSSF has been invoked earlier and the gsmSSF is waiting for additional digits. The gsmSSF may not have triggered a CAP dialogue to gsmSCF.

4.5.13.4 Procedure CAMEL_TOC_LEG1_MSC

Void

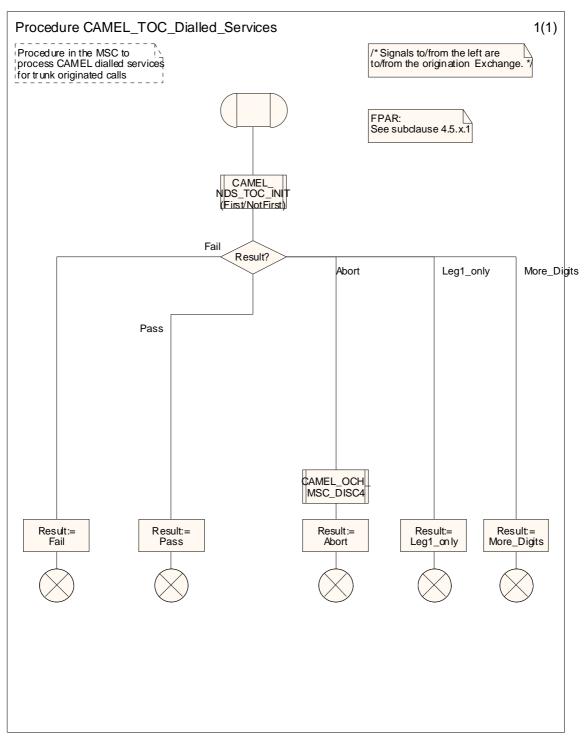


Figure 4.119A-1: Procedure CAMEL_TOC_Dialled_Services (sheet 1)

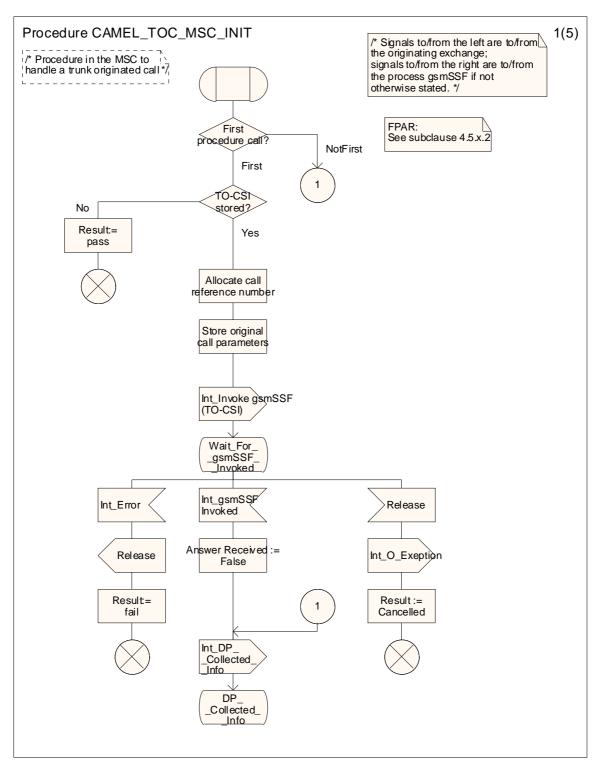


Figure 4.119B-1: Procedure CAMEL_TOC_MSC_INIT (sheet 1)

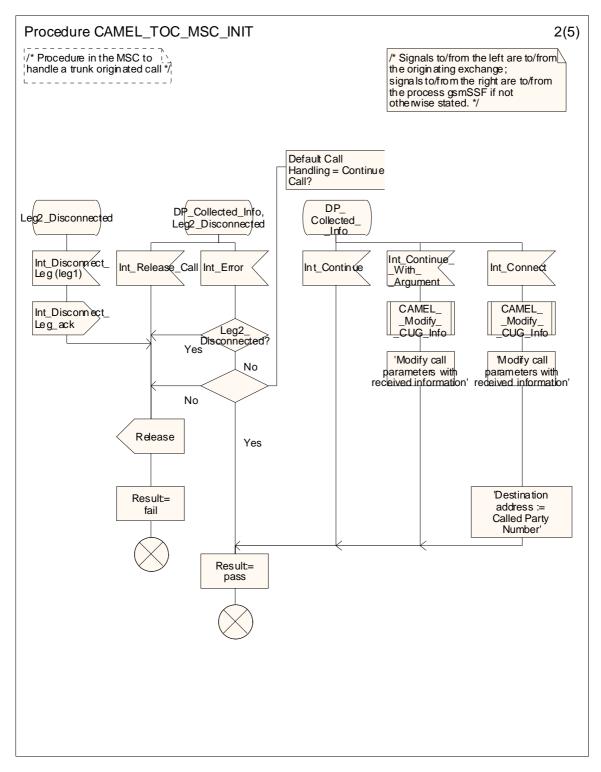


Figure 4.119B-2: Procedure CAMEL_TOC_MSC_INIT (sheet 2)

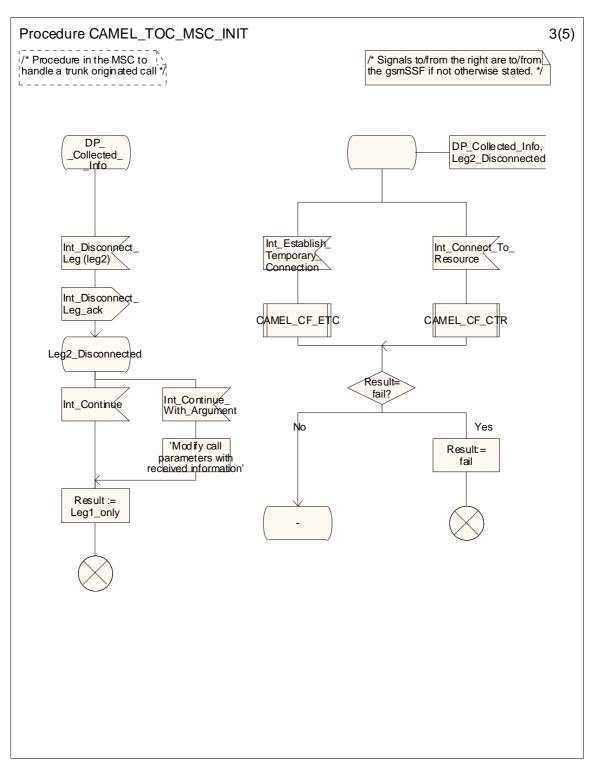


Figure 4.119B-3: Procedure CAMEL_TOC_MSC_INIT (sheet 3)

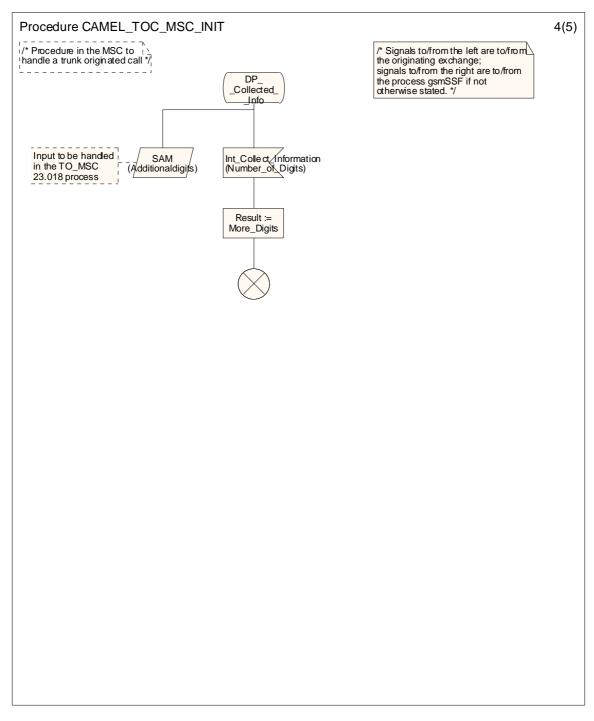


Figure 4.119B-4: Procedure CAMEL_TOC_MSC_INIT (sheet 4)

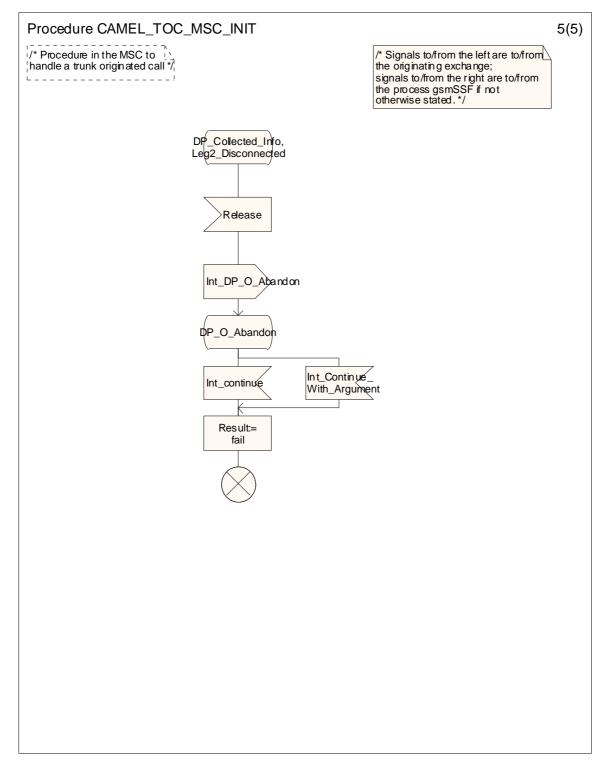


Figure 4.119B-5: Procedure CAMEL_TOC_MSC_INIT (sheet 5)

3GPP TS 23.078 version 8.0.0 Release 8

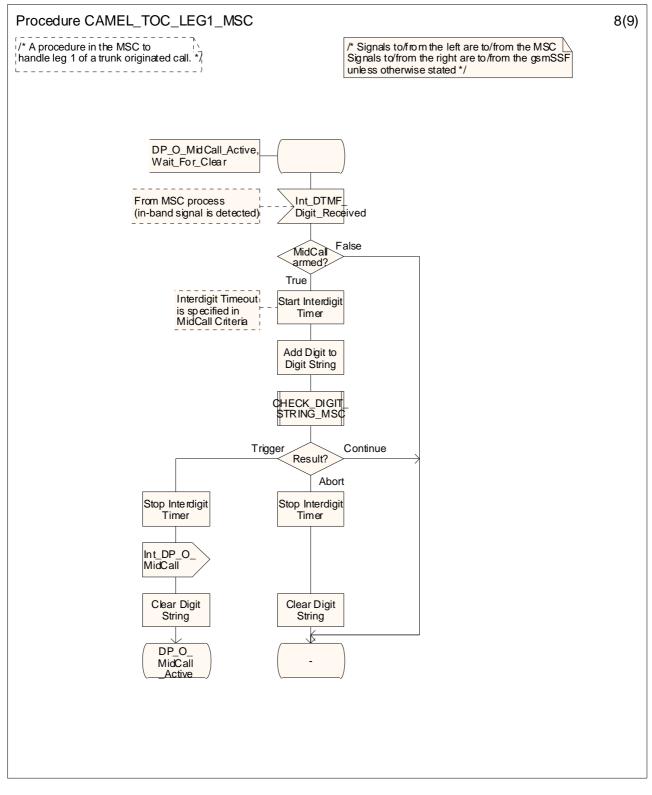


Figure 4.119B-6: Procedure CAMEL_TOC_MSC_INIT (sheet 6)

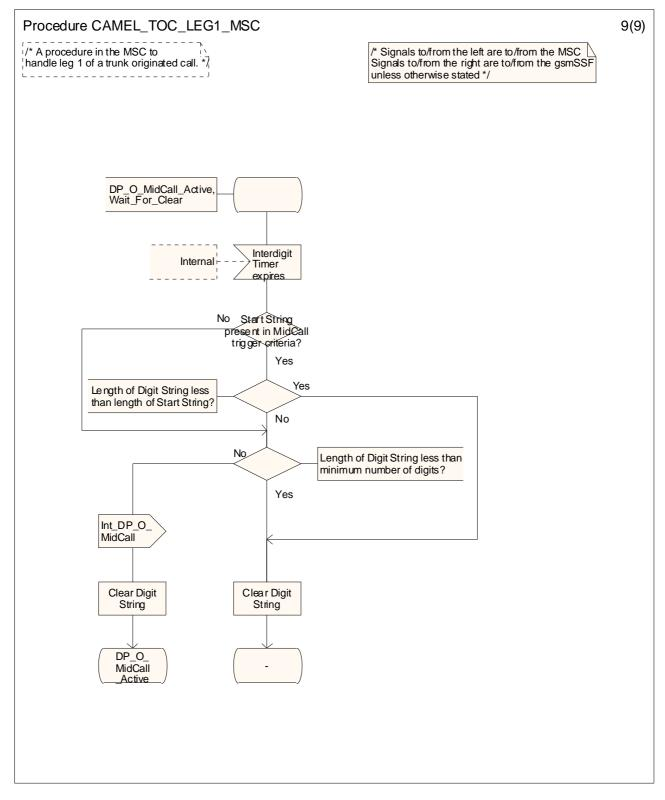


Figure 4.119B-7: Procedure CAMEL_TOC_MSC_INIT (sheet 7)

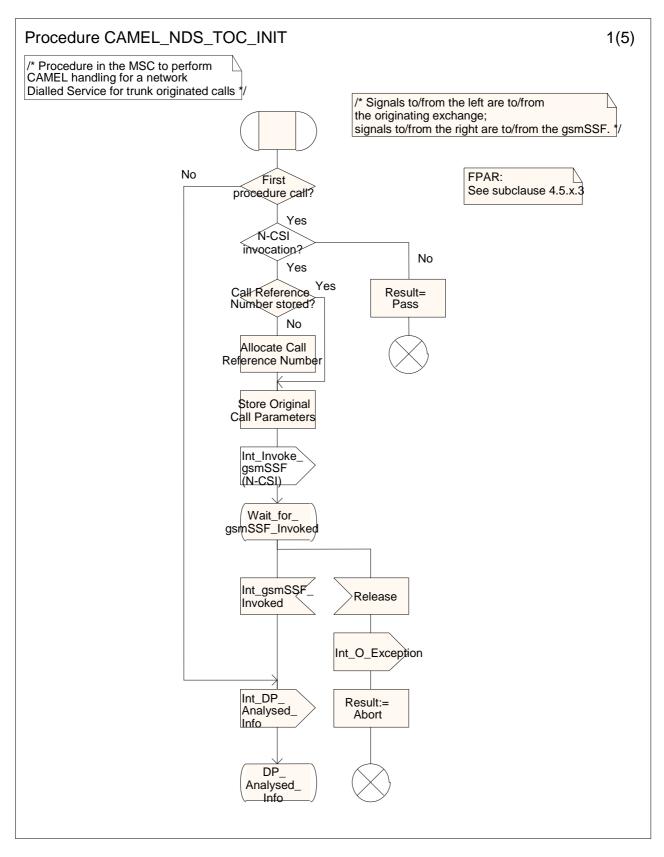


Figure 4.119C-1: Procedure CAMEL_NDS_TOC_INIT (sheet 1)

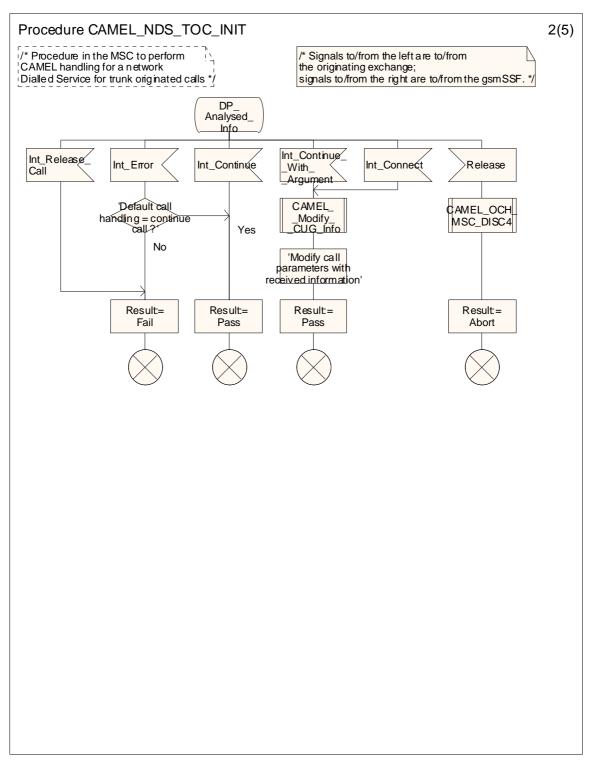


Figure 4.119C-2: Procedure CAMEL_NDS_TOC_INIT (sheet 2)

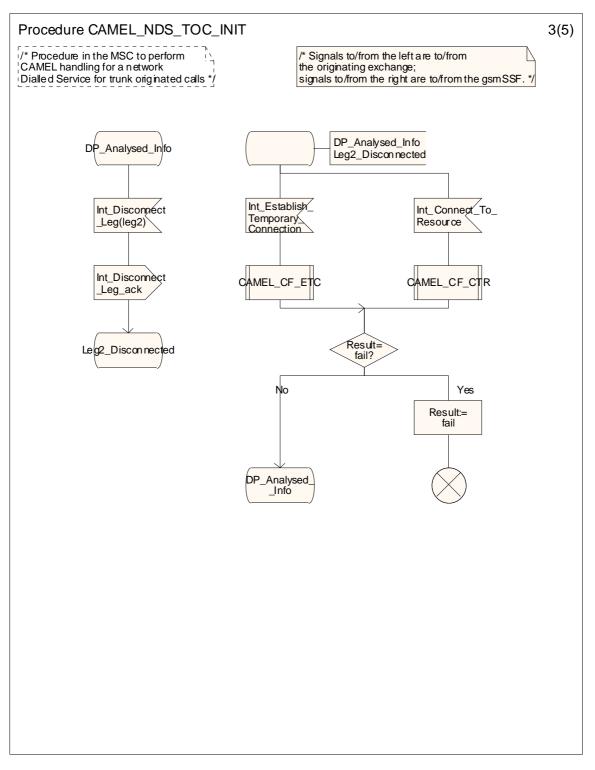


Figure 4.119C-3: Procedure CAMEL_NDS_TOC_INIT (sheet 3)

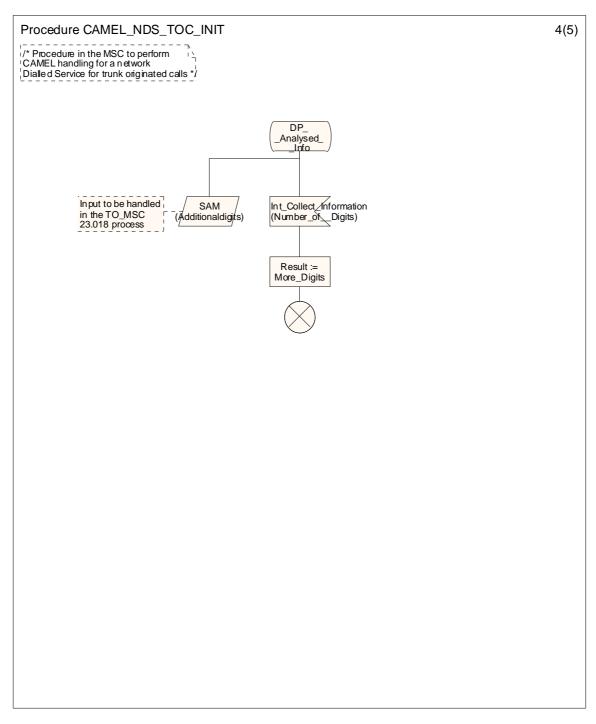


Figure 4.119C-4: Procedure CAMEL_NDS_TOC_INIT (sheet 4)

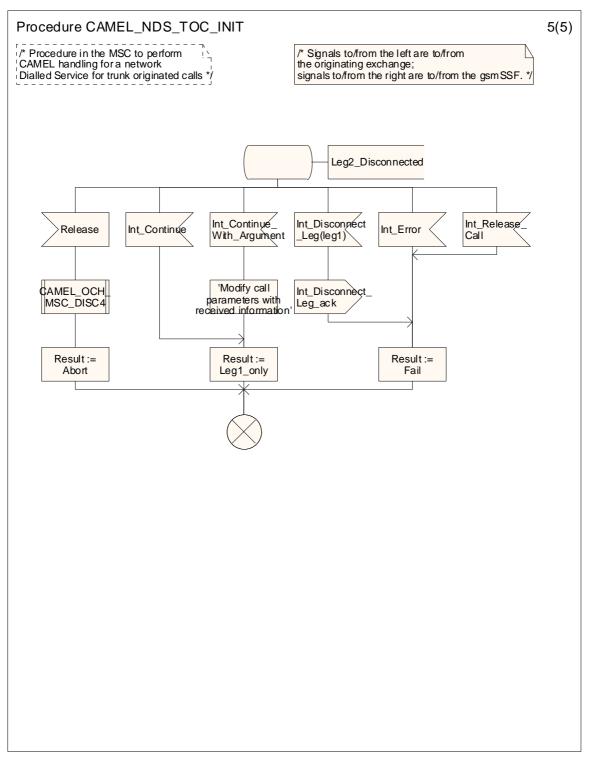


Figure 4.119C-5: Procedure CAMEL_NDS_TOC_INIT (sheet 5)

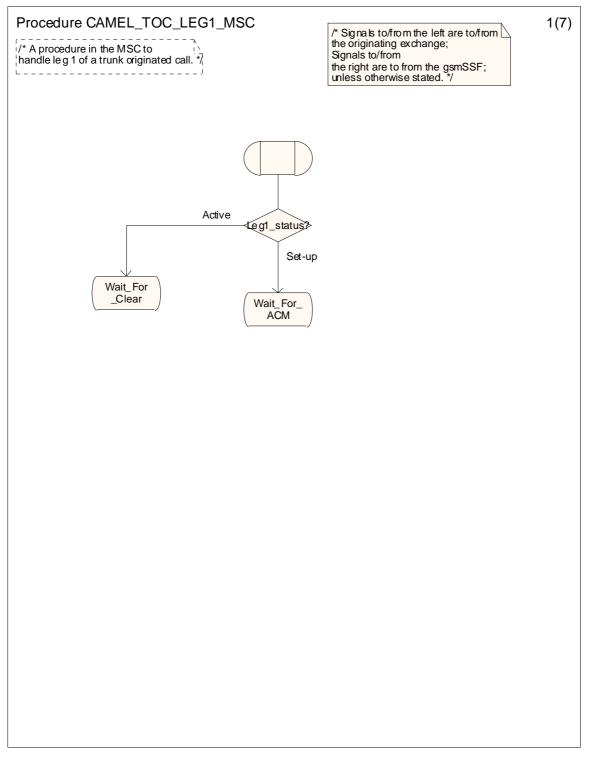


Figure 4.119D-1: Procedure CAMEL_TOC_LEG1_MSC (sheet 1)

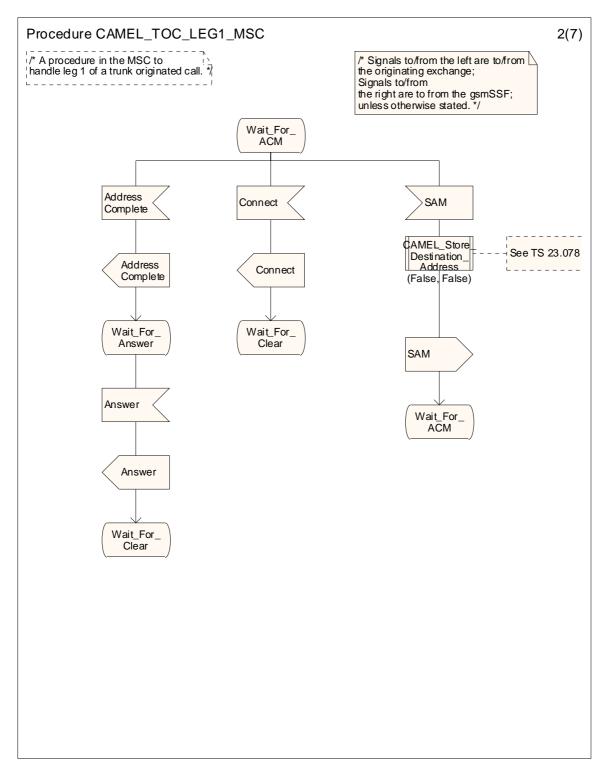


Figure 4.119D-2: Procedure CAMEL_TOC_LEG1_MSC (sheet 2)

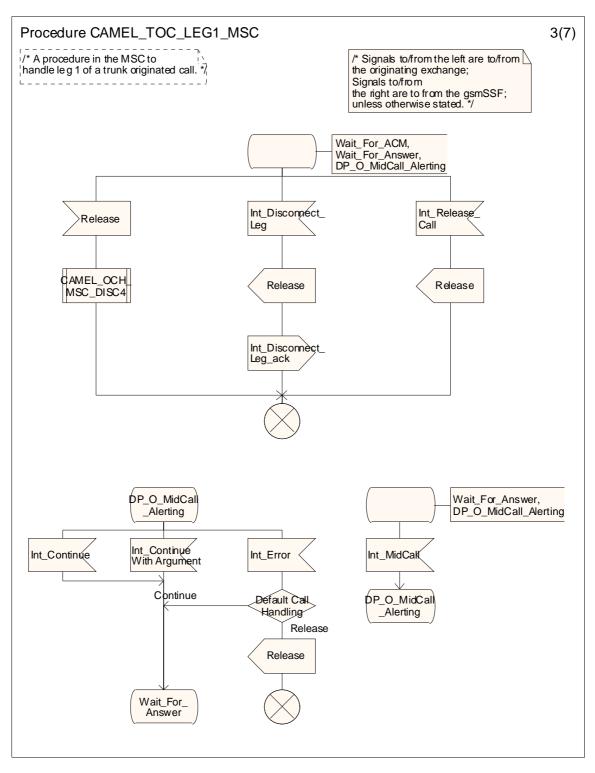


Figure 4.119D-3: Procedure CAMEL_TOC_LEG1_MSC (sheet 3)

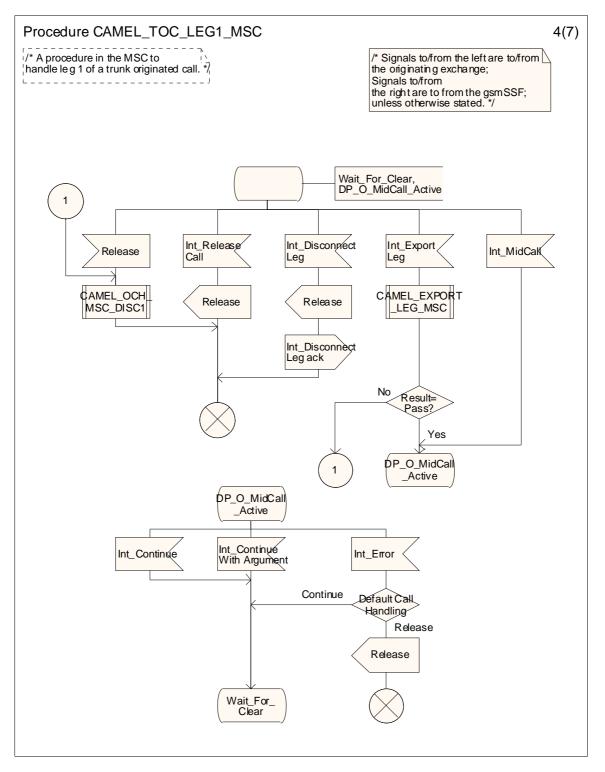


Figure 4.119D-4: Procedure CAMEL_TOC_LEG1_MSC (sheet 4)

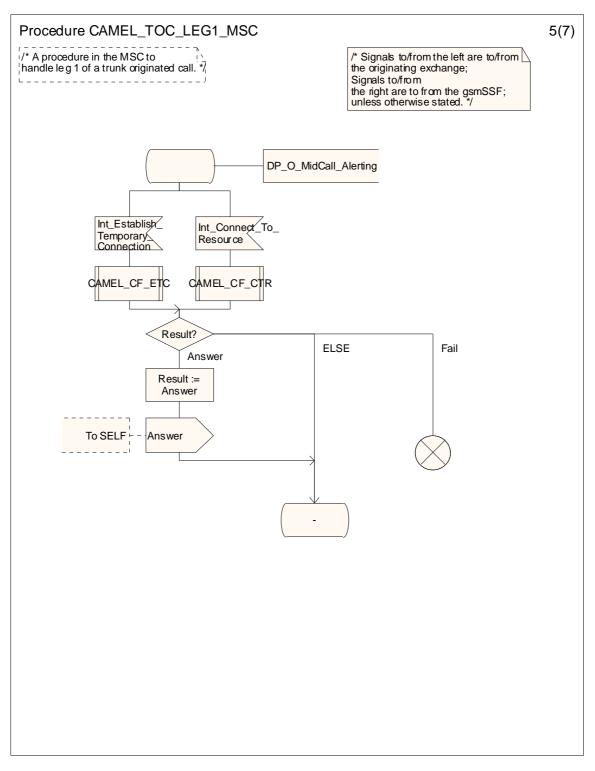


Figure 4.119D-5: Procedure CAMEL_TOC_LEG1_MSC (sheet 5)

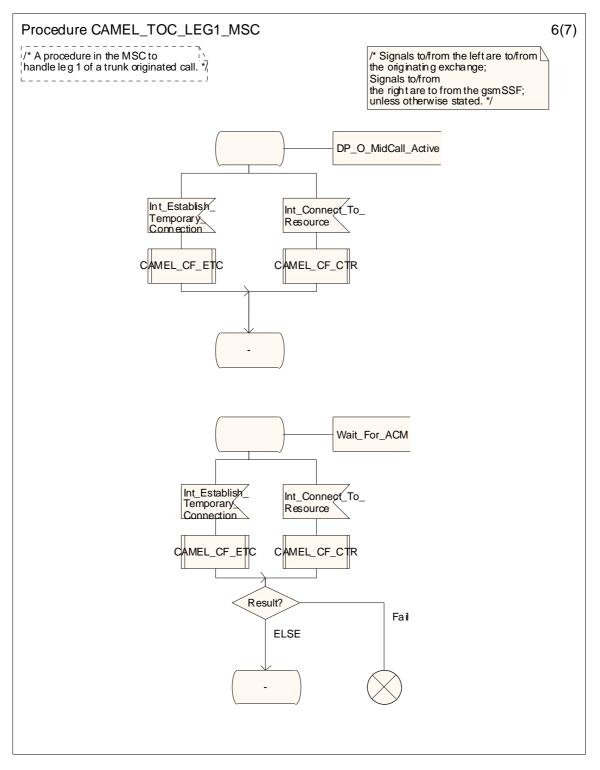


Figure 4.119D-6: Procedure CAMEL_TOC_LEG1_MSC (sheet 6)

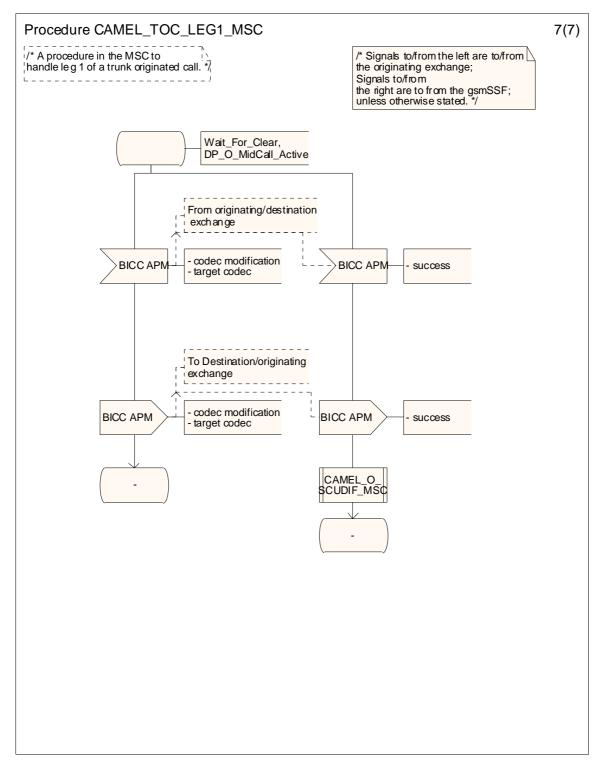


Figure 4.119D-7: Procedure CAMEL_TOC_LEG1_MSC (sheet 7)

4.6 Description of information flows

This clause contains the detailed description of the information flows used by CAMEL for Circuit Switched call control.

Each Information Element (IE) is marked as Mandatory (M), Conditional (C), Specific conditions (S), mutually Exclusive (E), Optional (O) or not applicable (-) for each different traffic case applicable to the following CSI:

- MO Mobile Originating call in the VMSC (O-CSI, D-CSI or N-CSI dialogue);

- MF Mobile Forwarded call in the VMSC or the GMSC as in figure 4.7 (O-CSI, D-CSI or N-CSI dialogue);
- MT Mobile Terminating call in the GMSC (T-CSI dialogue);
- VT Mobile Terminating call in the VMSC (VT-CSI dialogue);
- NC gsmSCF initiated new call;
- NP gsmSCF initiated new party in an existing call;
- TO Trunk Originating call in the MSC (TO-CSI or N-CSI dialogue).

If the IEs in one table apply in all the possible cases listed above or no distinction is needed, then the IEs are marked in the "Status" column.

An 'M' IE shall always be included for the corresponding traffic case. A 'C' IE shall be included if the sending entity has the necessary information to populate the IE. The conditions for the inclusion of an 'S' IE are shown in the 'Description' column of the definition table. When a set of 'E' IEs is shown in the definition of an Information Flow or compound IE, only one of those IEs may be included. An 'O' IE may be included or omitted as required by the service logic. A '-' IE shall always be omitted for the corresponding traffic case. This categorization is a functional classification, i.e. it defines the requirements for the stage 2 information. it is not a stage 3 classification to be used for the ASN.1 syntax of the protocol.

The distinction between MO, MF, MT, VT, NC, NP and TO calls is not applicable to all Information Flows.

The following principles apply for the handling of the IEs by the receiving entity:

- The gsmSSF shall functionally support all IEs which can be sent to it.
- The gsmSCF may silently discard any IE which it does not functionally support.
- The gsmSRF shall return an error if it does not functionally support an IE which it receives.
- The HLR may silently discard any IE which it does not functionally support.

Details of errors and exceptions to these rules are specified in are specified in 3GPP TS 29.078 [36].

4.6.1 gsmSSF to gsmSCF information flows

4.6.1.1 Activity Test ack

4.6.1.1.1 Description

This IF is the response to the Activity Test.

4.6.1.1.2 Information Elements

This IF contains no information elements.

4.6.1.2 Apply Charging Report

4.6.1.2.1 Description

This IF is used by the gsmSSF to report to the gsmSCF the information requested in the Apply Charging IF.

4.6.1.2.2 Information Elements

| Information element name | Status | Description |
|--------------------------|--------|---|
| Call Result | М | This IE contains the charging information provided by the gsmSSF. |

Call Result contains the following information elements:

| Information element name | Status | Description |
|-------------------------------|--------|--|
| Time Duration Charging Result | М | This IE is described in a table below. |
| | | |

Time Duration Charging Result contains the following information elements:

| Information element name | Status | Description | | | | |
|---------------------------------|--------|--|--|--|--|--|
| Time Information | М | This IE is described in a table below. | | | | |
| Party To Charge | М | This IE is received in the related Apply Charging IF to correlate the result to the request. This IE shall be a copy of the corresponding IE received in the Apply Charging IF. | | | | |
| ACh Charging Address | М | This IE identifies the call party to which the Apply Charging Report IF applies. This IE is described in a table below. | | | | |
| Leg Active | М | This IE indicates whether the call leg is active or not. When the ACR is sent because of a change in CPH configuration legActive=FALSE shall be used. | | | | |
| Call Leg Released At Tcp Expiry | S | This IE is an indication that the gsmSSF has released the call leg or the Temporary Connection or SRF Connection, due to Tcp expiry. It shall be present when Apply Charging Report is sent due to Tcp expiry and the gsmSSF has released the call leg or the Temporary Connection or SRF Connection (because 'Release If Duration Exceeded' was present in the Apply Charging IF). In all other cases, this IE shall be absent. | | | | |

Time Information contains the following information elements:

| Information element name | Status | Description |
|--------------------------|--------|--|
| Time If No Tariff Switch | S,E | This IE shall be present if no tariff switch has occurred since the reception of the first Apply Charging IF for the connection to the Called Party, the Temporary Connection, or the gsmSRF connection, otherwise it shall be absent. If Answer was detected for the connection to the Called Party, the Temporary Connection or the gsmSRF connection, then the elapsed time since detection of Answer shall be reported. For a change in a CPH configuration the particular time when the legs in a CS are connected shall be taken as Answer. If answer was not detected, it shall be set to "0". |
| Time If Tariff Switch | S,E | This IE shall be present if a tariff switch has occurred since the reception of the first Apply Charging IF for the connection to the Called Party, the Temporary Connection, or the gsmSRF connection, otherwise it shall be absent. |

ACh Charging Address contains the following information elements:

| Information element name | Status | Description | | | | |
|--------------------------|--------|---|--|--|--|--|
| Leg ID | E | This IE indicates that the Apply Charging Report IF applies to the specified | | | | |
| | | leg. | | | | |
| SRF Connection | E | This IE indicates that the Apply Charging Report IF applies to the Temporar Connection or SRF Connection | | | | |

4.6.1.3 Call Information Report

4.6.1.3.1 Description

This IF is used to send specific call information for a single call party to the gsmSCF as requested by the gsmSCF in a previous Call Information Request IF.

4.6.1.3.2 Information Elements

| Information element name | Status | Description |
|----------------------------|--------|---|
| Requested Information List | М | This IE specifies the requested information. |
| Leg ID | М | This IE indicates the party in the call for which information shall be collected. |

4.6.1.4 Disconnect Leg ack

4.6.1.4.1 Description

This IF is the successful response to the Disconnect Leg IF.

4.6.1.4.2 Information Elements

This IF contains no information elements.

4.6.1.5 Entity Released

4.6.1.5.1 Description

This IF is used to inform the gsmSCF about the release of a logical entity (CS or BCSM) caused by exception or errors. It is sent by the CSA FSM if this information cannot be conveyed within an TC_ABORT or TC_END because the TC dialogue has to be kept because of other existing logical entities (CS or BCSM) in this CSA which are not affected by this error/exception. This IF is not sent if the last CS was released.

The IF Entity Released is not used if the release of the entity can be reported through other IFs, e.g. Event Report BCSM, Call Information Report.

4.6.1.5.2 Information Elements

| Information element name | Status | Description |
|--------------------------|--------|---|
| CS Failure | Е | This IE indicates that an CS has been released. |
| BCSM Failure | E | This IE indicates that a leg has been released. |

CS Failure contains the following information elements:

| Information element name | Status | Description |
|--------------------------|--------|--|
| Call Segment ID | М | This IE identifies the released CS. |
| Cause | | This IE indicates the cause for releasing the CS. The Cause may be used by the gsmSCF to decide how to continue the call handling. |

BCSM Failure contains the following information elements:

| Information element name | Status | Description | | | | | | |
|--------------------------|--------|--|--|--|--|--|--|--|
| Leg ID | Μ | This IE identifies the released leg. | | | | | | |
| Cause | | This IE indicates the cause for releasing the leg. The cause may be used by the gsmSCF to decide handling. | | | | | | |

4.6.1.6 Event Report BCSM

4.6.1.6.1 Description

This IF is used to notify the gsmSCF of a call-related event (i.e. BCSM events as answer and disconnect) previously requested by the gsmSCF in a Request Report BCSM Event IF.

4.6.1.6.2 Information Elements

| Information element | MO | MF | MT | VT | NC | NP | ТО | Description |
|---------------------|----|----|----|----|----|----|----|--|
| name | | | | | | | | |
| Event Type BCSM | Μ | Μ | Μ | Μ | Μ | Μ | М | This IE specifies the type of event that is reported. |
| Event Specific | С | С | С | С | С | С | С | This IE indicates the call related information specific to the |
| Information BCSM | | | | | | | | event. |
| Leg ID | Μ | Μ | Μ | Μ | Μ | Μ | М | This IE indicates the party in the call for which the event is |
| - | | | | | | | | reported. |

| Information element name | MO | MF | МТ | VT | NC | NP | то | Description |
|--------------------------|----|----|----|----|----|----|----|--------------------------------|
| Misc Call Info | Μ | Μ | Μ | Μ | Μ | Μ | М | This IE indicates the DP type. |

If the Event Type BCSM IE contains either O_Answer or T_Answer, then the Event Specific Information BCSM IE contains the following information elements:

| Information element name | MO | MF | МТ | VT | NC | NP | то | Description |
|-----------------------------|----|----|----|----|----|----|----|--|
| Destination Address | М | Μ | М | М | М | Μ | М | This IE specifies the destination address for the call leg. The <i>NatureOfAddress indicator</i> may contain a national- specific value. For some national-specific <i>NatureOfAddress indicator</i> values the length of the digit part of destination address may be zero. |
| OR | - | С | С | - | - | - | - | This IE indicates that the call was subject to basic Optimal Routeing as specified in 3GPP TS 23.079 [19]. |
| Forwarded Call | - | М | С | С | - | - | - | This IE indicates that the call has been subject to a Call Forwarding supplementary service. |
| Charge Indicator | S | S | S | S | S | S | S | This IE specifies the value which will be stored in the Call Data Record. See ITU-T Recommendation Q.763 [43]. |
| Ext-Basic Service Code | S | S | S | S | - | - | S | This IE is used for SCUDIF calls. It indicates the type of basic service, i.e. teleservice or bearer service. It indicates the service active at answer for the SCUDIF call (as defined in 3GPP TS 23.172 [27]). |
| Ext-Basic Service Code 2 | S | S | S | S | - | - | S | This IE is used for SCUDIF calls. It indicates the type of basic service, i.e. teleservice or bearer service. It indicates the service which is not active at answer for the SCUDIF call (as defined in 3GPP TS 23.172 [27]). It shall be present if the negotiation of the SCUDIF services resulted in both basic services for the SCUDIF call. Otherwise shall be absent. |

If the Event Type BCSM IE contains either O_Mid_Call or T_Mid_Call, then the Event Specific Information BCSM IE contains the following information element:

| Information element name | МО | MF | МТ | VT | NC | NP | то | Description |
|--------------------------|----|----|----|----|----|----|----|--|
| Midcall Info | Μ | - | - | Μ | - | - | Μ | This IE is described in a table below. |

MidCall Info contains the following information elements:

| Information element name | MO | MF | MT | VT | NC | NP | то | Description |
|--------------------------|-----|----|----|-----|----|----|----|--|
| DTMF Digits Completed | S,E | - | - | S,E | - | - | | This IE contains the detected mid-call digits. This IE shall be present when triggering takes place after the minimum number of digits has been detected. |
| DTMF Digits Timeout | S,E | - | - | S,E | - | - | | This IE contains the detected mid-call digits. This IE shall be present when triggering takes place before the minimum number of digits has been detected. |

If the Event Type BCSM IE contains one of Route_Select_Failure, O_Busy, O_Disconnect or T_Disconnect, then the Event Specific Information BCSM IE contains the following information element:

| Information element name | MO | MF | MT | VT | NC | NP | то | Description |
|--------------------------|----|----|----|----|----|----|----|------------------------------|
| Cause | С | С | С | С | С | С | С | This IE indicates the cause. |

If the Event Type BCSM IE contains T_Busy, then the Event Specific Information BCSM IE contains the following information elements:

| Information element name | MO | MF | MT | VT | NC | NP | Description |
|-------------------------------|----|----|----|----|----|----|--|
| Cause | - | - | С | С | - | - | This IE indicates the cause. |
| Call forwarded | - | - | C | C | - | - | This IE indicates that the call may be forwarded by the appropriate Call Forwarding supplementary service or Call Deflection supplementary service. If T_Busy is reported from the GMSC, then this IE shall be present in the following cases: - The event is triggered by the reception of an FTN in the 2 nd Send Routeing Info ack from the HLR; - The event is triggered by the reception of the Resume Call Handling information flow from the VMSC. If T_Busy is reported from the VMSC, then this IE shall be present in the following cases: - The event is triggered by the invocation of conditional call forwarding (Busy or Not_Reachable); - The event notification is triggered by the invocation of Call Deflection. |
| Route Not permitted | - | - | S | - | - | - | This IE indicates that the further call setup will not take place in this GMSC due to the rules of basic optimal routeing. See 3GPP TS 23.079 [19]. |
| Forwarding Destination Number | - | - | С | С | - | - | This IE contains the Forwarded-to-Number or the Deflected-to-Number. It shall be present if the Call Forwarded IE is present. Otherwise, it shall be absent. |

If the Event Type BCSM IE contains T_No_Answer, then the Event Specific Information BCSM IE contains the following information elements:

| Information element name | MO | MF | MT | VT | NC | NP | Description |
|-------------------------------|----|----|----|----|----|----|--|
| Call Forwarded | - | - | C | C | - | - | This IE indicates that the call may be forwarded by the appropriate Call Forwarding supplementary service. If T_No_Answer is reported from the GMSC, then this IE shall be present in the following cases: - The event is triggered by the reception of the Resume Call Handling information flow from the VMSC. If the T_No_Answer is reported from the VMSC, then this IE shall be present in the following cases: - The event is triggered by the invocation of conditional call forwarding (No_Answer). |
| Forwarding Destination Number | - | - | С | С | - | - | This IE contains the Forwarded-to-Number or the Deflected-to-Number. It shall be present if the Call Forwarded IE is present. Otherwise, it shall be absent. |

If the Event Type BCSM IE contains Call_Accepted or O_Term_Seized, then the Event Specific Information BCSM IE contains the following information elements:

| Information element name | MO | MF | MT | VT | NC | NP | то | Description |
|--------------------------|----|----|----|----|----|----|----|---|
| Location Information | С | - | - | С | - | - | - | See subclause 4.6.1.8 with VLR Number IE as "- (not applicable)". |

NOTE If gsmSCF does not arm DP O_Change_Of_Position, then the Location Information reported at DP O_Term_Seized may be the same as the Location Information reported at DP Collected_Information, even when the subscriber has changed location between DP Collected Information and DP O_Term_Seized.

If the Event Type BCSM IE contains O_Change_Of_Position or T_Change_Of_Position, then the Event Specific Information BCSM IE contains the following information elements:

| Information element name | MO | MF | MT | VT | NC | NP | Description |
|--------------------------|----|----|----|----|----|----|--|
| Location Information | С | - | - | С | - | - | See subclause 4.6.1.8 with VLR Number IE as "- (not applicable)". |
| Met DP Criteria List | S | - | - | S | - | - | This IE is described in a table below. It carries the list of criteria that were triggered and met for the reporting of the change of position event. It shall be present if change of position control info was received in the request. |

Met DP Criteria List contains a list of up to 10 instances of the following information element:

| Information element name | MO | MF | MT | VT | NC | NP | Description |
|--------------------------|----|----|----|----|----|----|---|
| Met DP Criterion | М | - | - | М | - | | Each Met DP Criterion IE is one of the 6 possibilities indicated in the table below. If multiple instances of the Met DP Criterion IE have the same value, this is not an error. |

Each instance of the Met DP Criterion IE contains one of the following information elements:

| Information element name | MO | MF | MT | VT | NC | NP | Description |
|--------------------------|----|----|----|----|----|----|--|
| Cell Global ID | E | - | - | E | - | - | This IE indicates that the mobile station performed handover across the boundary of the cell specified in this IE. Furthermore it indicates whether the handover was into or out of the cell. |
| Service Area ID | E | - | - | E | - | - | This IE indicates that the mobile station performed handover across the boundary of the service area specified in this IE. Furthermore it indicates whether the handover was into or out of the service area. |
| Location Area ID | E | - | - | E | - | - | This IE indicates that the mobile station performed handover across the boundary of the location area specified in this IE. Furthermore it indicates whether the handover was into or out of the location area. |
| Inter-System Handover | E | - | - | E | - | - | This IE indicates that the mobile station performed inter-system handover. Furthermore it indicates whether the handover was from GSM to UMTS or from UMTS to GSM. |
| Inter-PLMN Handover | E | - | - | E | - | - | This IE indicates that the mobile station performed inter-PLMN handover. |
| Inter-MSC Handover | E | - | - | E | - | - | This IE indicates that the mobile station performed inter-MSC handover. |

If the Event Type BCSM IE contains O_Abandon, then the Event Specific Information BCSM IE contains the following information elements:

| Information element name | MO | MF | МТ | VT | NC | NP | то | Description |
|-----------------------------|----|----|----|----|----|----|----|---|
| Route Not Permitted | - | S | - | 1 | I | - | - | This IE indicates that the further call setup will not take |

| Information element name | MO | MF | MT | VT | NC | NP | то | Description |
|--------------------------|----|----|----|----|----|----|----|--|
| | | | | | | | | place in this MSC due to the rules of basic optimal routeing. See 3GPP TS 23.079 [19]. |

If the Event Type BCSM IE contains one of O_Service_Change or T_Service_Change, then the Event Specific Information BCSM IE contains the following information elements:

| Information element | MO | MF | МТ | VT | NC | NP | то | Description |
|----------------------|----|----|----|----|----|----|----|--|
| name | | | | | | | | |
| Ext-Basic Service | Μ | Μ | Μ | Μ | - | - | М | This IE indicates the new basic service code after a |
| Code | | | | | | | | successful bearer service modification. |
| Nature of Service | С | С | С | С | - | - | С | This IE indicates the nature of the service change (User |
| Change | | | | | | | | initiated service change or network initiated service |
| | | | | | | | | change). Shall be present if available. |
| Initiator of Service | Μ | Μ | Μ | Μ | - | - | М | This IE indicates the initiator of the service change (A |
| Change | | | | | | | | side or B side) |

If the Event Type BCSM IE contains O_No_Answer, then the Event Specific Information BCSM IE is not included.

If the Event Type BCSM IE contains Collected_Info, then the Event Specific Information BCSM IE contains the following information elements:

| Information element | ТО | Description |
|---------------------|----|---|
| name | | |
| Called Party Number | M | The contents of the Called Party Number parameter are as follows: Nature of address indicator – set to the same value as the Called Party Number parameter sent in InitialDP: Numbering plan indicator – set to the same value as the Called Party Number parameter sent in InitialDP; Address signals: If 'N' relevant digits, or more, have been collected and the end of pulsing signal (ST) has not been received, then all relevant digits shall be reported plus a filler digit, if necessary (note 1) If the end of pulsing signal (ST) has been received then all relevant digits shall be reported, plus the end of pulsing signal and a filler digit, if necessary (note 1) If the inter-digit timer expires in the MSC then all relevant digits shall be reported plus a filler digit, if necessary (notes 1 & 2). Note 1: The relevant digits are the digits originally reported in InitialDP plus any additional relevant digits collected as a result of the CollectInformation operation(s). Note 2: If the inter-digit timer expires before any additional relevant digits have been collected then the digits reported are the same as those previously reported in InitialDP or EventReportBCSM. Note 3: Some dialled digits may not be relevant for reporting. Relevant digits are determined by operator defined rules in the MSC, e.g. operator specific service selection information may not be reported. The MSC/ gsmSSF compares 'N' against the digits to be reported. |

4.6.1.7 Initiate Call Attempt ack

4.6.1.7.1 Description

This IF is the successful response to the Initiate Call Attempt IF.

4.6.1.7.2 Information Elements

| Information element name | NC | NP | Description |
|--------------------------|----|----|---|
| Supported CAMEL Phases | М | Μ | This IE indicates the CAMEL Phases supported. |

| Information element name | NC | NP | Description |
|--------------------------------|----|----|--|
| Offered CAMEL4 Functionalities | М | Μ | This IE is described in subclause 4.6.1.8. |
| | | | This IE indicates the CAMEL phase 4 functionalities offered. |

4.6.1.8 Initial DP

4.6.1.8.1 Description

This IF is generated by the gsmSSF when a trigger is detected at a DP in the BCSM, to request instructions from the gsmSCF.

4.6.1.8.2 Information Elements

(Note: IEs in the NC columns in this IF may need further study.)

| Information element name | MO | MF | MT | VT | NC | NP | то | Description |
|------------------------------------|----|----|----|----|----|----|----|---|
| Additional Calling Party Number | С | С | С | С | - | С | С | This IE contains the calling party number provided by the access signalling system of the calling user or received from the gsmSCF due to the previous CAMEL processing. |
| Called Party Number | C | Μ | Μ | Μ | | Μ | М | This IE contains the number used to identify the called party in the forward direction. For MO and MF calls this IE is used in the case of TDP Route_Select_Failure (this is the destination number used to route the call) and in the case of TDP Busy and TDP No Reply (this is the MSISDN when the destination number used for the call is an MSRN, or in the case of unsuccessful call establishment received from the HLR via the MAP interface, otherwise it is the number used to route the call). For VT calls when there is no forwarding pending this is the MSISDN received in the Provide Roaming Number; if the MSISDN received in the Provide Roaming Number; if the MSISDN is not available, the basic MSISDN is used. For the MT and VT call case when there is call forwarding or call deflection pending, this is the MSISDN, i.e. not the forwarded-to or deflected-to number. If the Initial DP IF is sent at TDP Route_Select_Failure or TDP Analysed_Information then the <i>NatureOfAddress indicator</i> may contain a national-specific value. For some national-specific <i>NatureOfAddress indicator</i> values the length of the digit part of the destination address may be zero. For TO calls this IE is used to identify the called party in the forward direction. It is used in the case of TDP Collected_Information and TDP Analysed_Information. The number contained in this IE shall be the relevant digits, for reporting purposes, of the number received in the telephony signalling system call establishment message (e.g. ISUP IAM). The number may or may not include the end of pulsing signal (ST). |

| Information element name | MO | MF | МТ | VT | NC | NP | то | Description |
|---|--------|--------|--------|--------|----|----|--------|--|
| Called Party BCD Number | С | - | - | - | - | - | - | This IE contains the number used to identify the called party in the forward direction. It is used for an MO call in all cases except in the case of TDP Route_Select_Failure. For the TDP Collected_Information, the number contained in this IE shall be identical to the number received over the access network. It may e.g. include service selection information, such as * and # digits, or carrier selection information dialled by the subscriber. For the TDP Analysed_Information, the number contained in this IE shall be the dialled number received over the network access or received from a gsmSCF in a Connect IF, Service selection information, such as * and # digits may be present (see subclause 4.2.1.2.2); carrier selection information dialled by the subscriber is not present. |
| Calling Party Number | М | С | С | С | - | С | С | This IE carries the calling party number to identify the calling party or the origin of the call. |
| Calling Partys Category | М | С | С | С | - | С | С | This IE indicates the type of calling party (e.g., operator, pay phone, ordinary subscriber). |
| CallGap Encountered | С | С | С | С | - | С | С | This IE indicates the type of gapping which has been applied to the related call. This IE shall be present only if a call gapping context is applicable to the Initial DP IF. |
| Call Reference Number | М | М | М | M | - | М | Μ | This IE may be used by the gsmSCF for inclusion in a network optional gsmSCF call record. It has to be coupled with the identity of the MSC which allocated it in order to define unambiguously the identity of the call. For MO calls, the call reference number is set by the serving VMSC and included in the MO call record. For MT calls, the call reference number is set by the GMSC and included in the RCF call record in the GMSC and in the MT call record in the terminating MSC. For VT calls, the call reference number is set by the GMSC and included in the RCF call record in the GMSC and in the MT call record in the terminating MSC. For VT calls, the call reference number is set by the GMSC and included in the RCF call record in the GMSC and in the MT call record in the terminating MSC. For MF calls, the call reference number is set by the GMSC and included in the CF record in the forwarding MSC. For the setting of the Call Reference Number for NP calls, see the corresponding call case above (MO, MT, VT or MF). For TO calls, the call reference number is set by the inter-connecting MSC. |
| Cause | C | С | С | С | - | - | - | This IE indicates the cause specific to the armed BCSM DP event. This IE is applicable to DP Route_Select_Failure and DP T_Busy. The cause may be used by the gsmSCF to decide how to continue the call handling. |
| Event Type BCSM | М | М | М | М | - | М | М | This IE indicates the armed BCSM DP event, resulting in the Initial DP IF. For the TO traffic case this will be 'CollectedInformation' or 'AnalysedInformation'. |
| IMSI | М | М | М | М | - | S | - | This IE identifies the mobile subscriber. For the NP case, the IMSI is mandatory if the new party is initiated in an MO, MF, MT, or VT call, otherwise it shall be absent. |
| IP SSP Capabilities | С | С | С | С | - | С | С | This IE indicates which SRF resources are supported within the gsmSSF and are available. If this IE is absent, it indicates that no gsmSRF is attached and available. |
| Location Information Location Number | M M | - C | C C | M C | - | - | - C | This IE is described in a table below. For mobile originated calls this IE represents the location of the calling party. For all other call scenarios |
| | | | | | | | | this IE contains the location number received in the incoming ISUP signalling. |

| Information element name | MO | MF | МТ | VT | NC | NP | то | Description |
|--|--------|--------|--------|--------|----|--------|--------|---|
| MSC Address | Μ | Μ | Μ | Μ | - | Μ | Μ | For MO calls, the MSC Address carries the international E.164 address of the serving VMSC. For MT calls, the MSC Address carries the international E.164 address of the GMSC. For VT calls, the MSC Address carries the international E.164 address of the serving VMSC. For MF calls, the MSC Address carries the international E.164 address of the forwarding MSC. For NP case, see the corresponding call case above (MO, MT, VT or MF). For TO calls, the MSC Address carries the international E.164 address of the inter-connecting MSC. |
| GMSC Address | - | М | - | М | - | S | - | For MF calls, the GMSC Address carries the international E.164 address of the GMSC. For VT calls, the GMSC Address carries the international E.164 address of the GMSC. For NP calls, the GMSC Address is mandatory if the new party is initiated in an MF call or in a VT call, otherwise it shall be absent. The GMSC Address carries the international E.164 address of the GMSC. |
| Carrier | S | S | S | S | - | S | S | This IE is described in a table below. This IE may be present when the VPLMN and the HPLMN of the subscriber are both North American. For MO calls, this IE shall identify any carrier that was explicitly selected by the calling subscriber. If no carrier was explicitly selected, this IE shall contain the calling subscriber's subscribed carrier. For MT and VT calls, the IE shall contain the carrier subscribed to by the called subscriber. For MF calls, the IE shall contain the carrier subscribed to by the called subscriber. For TO calls, the IE shall contain the carrier subscribed to by the forwarding subscriber. For TO calls, this IE shall identify any carrier that was explicitly selected by the calling party or redirecting party, as received from the telephony signalling system (e.g. ISUP IAM). |
| Original Called Party ID | С | С | С | С | - | - | С | This IE carries the dialled digits if the call has met call forwarding on the route to the gsmSSF. This IE shall also be sent if it was received from the gsmSCF due to previous CAMEL processing. |
| Redirecting Party ID | С | С | С | С | - | - | С | This IE indicates the directory number the call was redirected from. This IE shall also be sent if it was received from the gsmSCF due to previous CAMEL processing. |
| Redirection Information Service Key | C M | C M | C M | C M | - | - M | C M | This IE contains forwarding related information, such as the redirection counter. This IE indicates to the gsmSCF the requested CAMEL |
| | | | | | | | | Service. It is used to address the required application within the gsmSCF. |
| Subscriber State | - | - | С | С | - | - | - | This IE indicates the status of the MS. The states are: CAMEL Busy: The MS is engaged on a transaction for a mobile originating or terminated circuit-switched call. Network Determined Not Reachable: The network can determine from its internal data that the MS is not reachable. Assumed Idle: The state of the MS is neither "CAMEL Busy" nor "Network Determined Not Reachable". Not provided from VLR. |
| Time And Timezone | М | М | М | М | - | М | М | This IE contains the time that the gsmSSF was triggered, and the time zone in which gsmSSF resides. |

| Information element name | MO | MF | МТ | VT | NC | NP | то | Description |
|---------------------------------------|--------|----|----|----|----|--------|----|---|
| Call Forwarding SS Pending | - | - | С | С | - | - | - | If the Initial DP IF is sent from the GMSC, then this IE shall be present in the following cases: - The GMSC has received an FTN in the 1st Send Routeing Info ack IF from the HLR. - The GMSC has received an FTN in the 2nd Send Routeing Info ack IF from the HLR and no relationship with the gsmSCF exists at that moment. - The GMSC has received the Resume Call Handling IF from the VMSC and no relationship with the gsmSCF exists at that moment. If the Initial DP IF is sent from the VMSC, then this IE shall be present in the following cases: - Conditional call forwarding is invoked and no relationship with the gsmSCF exists at that moment. - Call Deflection is invoked and no relationship with the gsmSCF exists at that moment. |
| Forwarding Destination Number | - | - | С | С | - | - | - | This IE contains the Forwarded-to-Number or the Deflected-to-Number. It shall be present if the Call Forwarding SS Pending IE is present, otherwise it shall be absent. |
| Service Interaction Indicators Two | С | С | С | С | - | С | С | The IE is described in a table below. This IE is present if it is received in the ISUP message or due to previous CAMEL processing. |
| CUG Index CUG Interlock Code | C C | C | C | C | - | C C | C | See 3GPP TS 23.085 [22] for details of this IE. This IE shall be set according to 3GPP TS 23.085 [22] unless modified by the gsmSCF via the Connect or Continue With Argument IFs. |
| Outgoing Access Indicator | С | С | С | С | - | С | С | This IE shall be set according to the 3GPP TS 23.085 [22] unless modified by the gsmSCF via the Connect or Continue With Argument IFs. |
| MS Classmark 2 | С | - | - | - | - | - | - | This IE contains the MS classmark 2, which is sent by the MS when it requests access to setup the MO call or responds to paging in the CS domain. |
| IMEI (with software version) | С | - | - | - | - | - | - | This IE contains the IMEISV (as defined in 3GPP TS 23.003 [7]) of the ME in use by the served subscriber. |
| Supported CAMEL Phases | М | М | М | М | М | М | М | This IE indicates the CAMEL Phases supported by the GMSC or the VMSC. |
| Offered CAMEL4 Functionalities | Μ | М | М | Μ | Μ | Μ | М | This IE is described in a table below. This IE indicates the CAMEL phase 4 functionalities offered by the GMSC or the VMSC. |
| Bearer Capability | М | С | С | С | - | С | С | This IE indicates the bearer capability connection to the user. For a SCUDIF call (as defined in 3GPP TS 23.172 [27] this IE indicates the Bearer Capability of the preferred service. |
| Bearer Capability 2 | С | С | С | С | - | - | С | This IE indicates the bearer capability of the less preferred service for a SCUDIF call. |
| Ext-Basic Service Code | С | С | С | С | - | С | С | This IE indicates the basic service, i.e. teleservice or bearer service. For a SCUDIF call this IE indicates the basic service of the preferred service |
| Ext-Basic Service Code 2 | С | С | С | С | - | - | С | This IE indicates the basic service of the less preferred service for a SCUDIF call. |
| High Layer Compatibility | С | С | С | С | - | С | С | This IE indicates the high layer compatibility, which will be used to determine the ISDN-teleservice of a connected ISDN terminal. For a SCUDIF call this IE indicates the high layer compatibility of the preferred service. |
| High Layer Compatibility 2 | С | С | С | С | - | С | С | This IE indicates the high layer compatibility of the less preferred service for a SCUDIF call. |
| Low Layer Compatibility | С | С | С | С | - | С | С | This IE indicates the low layer compatibility, which will be used to determine the ISDN bearer capability of a connected ISDN terminal. For a SCUDIF call this IE indicates the Low Layer Compatibility of the preferred service. |

| Information element name | МО | MF | МТ | VT | NC | NP | то | Description |
|---|----|----|----|----|----|----|----|---|
| Low Layer Compatibility 2 | С | С | С | С | - | С | С | This IE indicates the low layer compatibility of the less preferred service for a SCUDIF call. |
| Enhanced Dialled Services Allowed | S | S | - | - | S | S | S | This IE indicates that the gsmSCF may use the Enhanced Dialled Services (EDS). This IE shall be included if and only if all of following four conditions are fulfilled: - this IF is sent due to triggering on DP Analysed_Information; and - the EDS functionality is offered for this call (as indicated in the Offered CAMEL4 Functionalities); and - there is no more than one outgoing leg within this call; and - there is no other CAMEL dialogue active for the leg for which this IF is sent. |
| User-to-User Service activation request | 0 | 0 | 0 | 0 | - | - | 0 | This IE may be sent if it is received in a call control message. See 3GPP TS 23.087 [45], 3GPP TS 24.008 [30], and ETSI EN 300 356-1 [40] for details of this IE. |
| User-to-User Information | 0 | 0 | 0 | 0 | - | - | 0 | This IE may be sent if it is received in a call control message. See 3GPP TS 23.087 [45], 3GPP TS 24.008 [30], and ETSI EN 300 356-1 [40] for details of this IE. |
| Collect Information Allowed | - | - | - | - | - | - | S | This IE indicates whether the gsmSCF is allowed to use Collect Information for the armed BCSM DP event. This IE shall only be included when the armed BCSM DP event is 'CollectedInformation' or 'AnalysedInformation'. Note: This IE shall only be included for the 'AnalysedInformation' BCSM DP event if the 'Enhanced Dialled Services Allowed' IE is also present. |

Offered CAMEL4 Functionalities contains the following information elements:

| Information element name | Status | Description |
|---------------------------------|--------|---|
| Initiate Call Attempt | S | This IE indicates that the gsmSCF may send to the gsmSSF the Initiate Call Attempt IF. |
| Split Leg | S | This IE indicates that the gsmSCF may send to the gsmSSF the Split Leg IF. |
| Move Leg | S | This IE indicates that the gsmSCF may send to the gsmSSF the Move Leg IF. |
| Disconnect Leg | S | This IE indicates that the gsmSCF may send to the gsmSSF the Disconnect Leg IF. |
| Entity Released | S | This IE indicates that the gsmSSF will send to the gsmSCF the Entity Released IF, when appropriate. |
| DFC With Argument | S | This IE indicates that the gsmSCF may send to the gsmSSF the Disconnect Forward Connection With Argument IF. |
| Play Tone | S | This IE indicates that the gsmSCF may send to the gsmSSF the Play Tone IF. |
| DTMF Mid Call | S | This IE indicates that the gsmSCF may instruct the gsmSSF to arm the O_MidCall or T_MidCall DP. The gsmSCF may instruct the gsmSSF to automatically re-arm the DP, when encountered. |
| Charging Indicator | S | This IE indicates that the Charge Indicator IE may be present in the Event Report BCSM IF reporting the O_Answer or T_Answer DP. |
| Alerting DP | S | This IE indicates that the gsmSCF may instruct the gsmSSF to arm the O_Term_Seized or Call_Accepted DP. |
| Location At Alerting | S | This IE indicates that the Location Information IE shall be present (if available) in the Event Report BCSM IF reporting the O_Term_Seized or Call_Accepted DP. |
| Change Of Position DP | S | This IE indicates that the gsmSCF may instruct the gsmSSF to arm the O_Change_Of_Position or T_Change_Of_Position DPs. The gsmSCF may instruct the gsmSSF to automatically re-arm the DP, when encountered. |
| OR Interactions | S | This IE indicates that the gsmSCF may send to the gsmSSF the Basic OR Interrogation Requested IE in the Connect or Continue With Argument IF. This IE indicates that the Route Not Permitted IE may be present in the Event Report BCSM IF reporting the O_Abandon DP. |
| Warning Tone Enhancements | S | This IE indicates that the gsmSCF may send to the gsmSSF the Burstlist IE (within the Audible Indicator IE) in an Apply Charging IF. |
| CF Enhancements | S | This IE indicates that the Forwarding Destination Number IE may be present in the Event Report BCSM IF reporting the T_Busy or T_No_Answer DP. |
| Criteria for Change Of Position | S | This IE indicates that the gsmSCF may send to the gsmSSF in the Request |

| Information element name | Status | Description |
|-----------------------------|--------|--|
| DP | | Report BCSM Event IF criteria for reporting the report of |
| | | O_Change_Of_Position or T_Change_Of_Position. |
| Subscribed Enhanced Dialled | S | This IE indicates that Subscribed Enhanced Dialled Services is offered. |
| Services | | |
| Serving Network Enhanced | S | This IE indicates that Serving Network Enhanced Dialled Services is offered. |
| Dialled Services | | |
| Service Change DP | S | This IE indicates that the gsmSCF may instruct the gsmSSF to arm the |
| | | O_Service_Change or T_Service_Change DPs. The gsmSCF may instruct the |
| | | gsmSSF to automatically re-arm the DP, when encountered. |
| Collect Information | S | This IE indicates that the gsmSCF may instruct the gsmSSF to arm the |
| | | CollectedInfo EDP and order the MSC to collect a specific number of additional |
| | | dialled digits. |

Location Information is defined in 3GPP TS 23.018 [12]. The following differences apply:

| Information element name | MO | MF | MT | VT | NC | NP | Description |
|-----------------------------|-----|----|-----|-----|----|----|--|
| Location Number | - | - | С | С | - | - | See 3GPP TS 23.018 [12]. |
| Service area ID | C,E | - | C,E | C,E | - | - | See 3GPP TS 23.018 [12]. |
| Cell ID | C,E | - | C,E | C,E | - | - | See 3GPP TS 23.018 [12]. |
| Geographical information | С | - | С | С | - | - | See 3GPP TS 23.018 [12]. |
| Geodetic information | С | - | С | С | - | - | See 3GPP TS 23.018 [12]. |
| VLR number | М | - | С | М | - | - | See 3GPP TS 23.018 [12]. |
| Age Of location information | М | - | С | С | - | - | See 3GPP TS 23.018 [12]. |
| Current Location Retrieved | - | - | - | - | - | - | Not applicable |
| Location area ID | C,E | - | C,E | C,E | - | - | See 3GPP TS 23.003 [7]. |
| Selected LSA Identity | S | - | S | S | - | - | This IE indicates the LSA identity associated with the current position of the MS. It shall be present if the LSA ID in the subscriber data matches the LSA ID of the current cell. In the case of multiple matches the LSA ID with the highest priority shall be present. See 3GPP TS 23.073 [18]. This IE shall be present if available and SoLSA is supported, otherwise it shall be absent. |

Carrier contains the following information elements:

| Information element | MO | MF | MT | VT | NC | NP | то | Description |
|------------------------|----|----|----|----|----|----|----|--|
| name | | | | | | | | |
| Carrier Identification | М | М | М | М | - | М | М | This IE uniquely identifies a North American long distance carrier. |
| Carrier Selection | М | М | М | М | - | М | М | This IE indicates the way the carrier was selected, i.e.: |
| information | | | | | | | | - subscribed |

Service Interaction Indicators Two contains the following information elements:

| Information element | MO | MF | MT | VT | NC | NP | то | Description |
|-----------------------|----|----|----|----|----|----|----|---|
| name | | | | | | | | |
| Forward Service | С | С | С | С | - | С | С | This IE is described in a table below. |
| Interaction Indicator | | | | | | | | |
| HOLD Treatment | С | - | - | С | - | С | - | This IE indicates whether the CAMEL subscriber can |
| Indicator | | | | | | | | invoke HOLD for the call. |
| CW Treatment | С | - | - | С | - | С | - | This IE indicates whether CW can be applied for a call to |
| Indicator | | | | | | | | the CAMEL subscriber whilst this call is ongoing. |
| ECT Treatment | С | - | - | С | - | С | - | This IE indicates whether the call leg can become part of |
| Indicator | | | | | | | | an ECT call initiated by the CAMEL subscriber. |

Forward Service Interaction Indicator contains the following information elements:

| Information element | MO | MF | MT | VT | NC | NP | то | Description |
|---------------------------------------|----|----|----|----|----|----|----|--|
| name | | | | | | | | |
| Conference Treatment Indicator | С | С | С | С | - | С | | This IE indicates whether the call leg can become part of a MPTY call initiated by the called subscriber. |
| Call Diversion Treatment Indicator | С | С | С | С | - | С | | This IE indicates whether the call can be forwarded using the Call Forwarding or Call Deflection supplementary services. |

4.6.1.9 Move Leg ack

4.6.1.9.1 Description

This IF is the successful response to the Move Leg IF.

4.6.1.9.2 Information Elements

This IF contains no information elements.

4.6.1.10 Split Leg ack

4.6.1.10.1 Description

This IF is the successful response to the Split Leg IF.

4.6.1.10.2 Information Elements

This IF contains no information elements.

4.6.2 gsmSCF to gsmSSF information flows

4.6.2.1 Activity Test

4.6.2.1.1 Description

This IF is used to check for the continued existence of a relationship between the gsmSCF and gsmSSF. If the relationship is still in existence, then the gsmSSF will respond. If no reply is received, then the gsmSCF will assume that the gsmSSF has failed in some way and will take appropriate action.

4.6.2.1.2 Information Elements

This IF contains no information elements.

4.6.2.2 Apply Charging

4.6.2.2.1 Description

This IF is used to instruct the gsmSSF to apply charging mechanisms to control the call duration.

4.6.2.2.2 Information Elements

| Information element | MO | MF | MT | VT | NC | NP | то | Description |
|---|----|----|----|----|----|----|----|---|
| name | | | | | | | | |
| ACh Billing Charging Characteristics | М | Μ | М | Μ | М | Μ | | This IE specifies the charging related information to be provided by the gsmSSF and the conditions on which this information has to be provided back to the gsmSCF. |
| Party To Charge | М | М | М | М | М | М | Μ | This IE shall be reflected in the corresponding IE of the Apply Charging Report IF. This IE has no effect on the |

| Information element name | MO | MF | МТ | VT | NC | NP | то | Description |
|--------------------------|----|----|----|----|----|----|----|--|
| | | | | | | | | charging procedures in the MSC. |
| ACh Charging Address | М | Μ | М | Μ | М | М | | This IE identifies the call party to which the Apply Charging IF applies. This IE is described in a table below. |

ACh Billing Charging Characteristics contains the following information element:

| Information element name | MO | MF | MT | VT | NC | NP | то | Description |
|---------------------------|----|----|----|----|----|----|----|--|
| Time Duration Charging | М | М | М | М | М | М | М | This IE is described in a table below. |

Time Duration Charging contains the following information elements:

| Information element name | MO | MF | МТ | VT | NC | NP | то | Description |
|---------------------------------|----|----|----|----|----|----|----|--|
| Max Call Period Duration | М | М | М | Μ | М | М | М | This IE indicates the maximum call period duration timer. |
| Tariff Switch Interval | 0 | 0 | 0 | 0 | 0 | 0 | 0 | This IE indicates the tariff switch time until the next tariff switch applies for this call leg. |
| Release If Duration Exceeded | 0 | 0 | 0 | 0 | 0 | 0 | 0 | This IE indicates that the call leg, SRF connection or Temporary connection shall be released when the Max call Period Duration expires. The cause used in the Release IF shall be "normal unspecified". The default handling is to continue the call. |
| Audible Indicator | 0 | - | 0 | 0 | 0 | 0 | 0 | This IE is described in a table below. |

Audible Indicator IE contains the following information elements:

| Information element | MO | MF | MT | VT | NC | NP | ТО | Description |
|---------------------|----|----|----|----|----|----|----|---|
| name | | | | | | | | |
| Tone | E | - | E | E | E | E | E | This IE indicates that a fixed sequence of tones shall be played to the CAMEL subscriber. In the NC case, the first party created will receive the warning tone. In the TO case the calling party will receive the warning tone. If present, this IE indicates that 30 seconds before the Max Call Period Duration timer expires, a fixed sequence of tones consisting of 3 tones of 900 Hz, with a 200 milliseconds tone duration and a 200 milliseconds intertone duration shall be played. |
| Burstlist | E | - | E | E | E | E | E | This IE is described in the table below. This IE indicates a variable sequence of bursts that shall be played during the call period to the CAMEL subscriber. In the NC case, the first party created will receive the warning tone. In the TO case the calling party will receive the warning tone. |

Burstlist IE contains the following information elements:

| Information element name | Status | Description |
|--------------------------|--------|--|
| Warning Period | М | This IE indicates the time, before the Max Call Period Duration timer expires, when the Play Burst List IE shall start. |
| Number Of Bursts | М | This IE indicates the number of bursts to be played. There may be up to three bursts. |
| Burst Interval | Μ | This IE indicates the time interval between successive bursts. |
| Number Of Tones In Burst | М | This IE indicates the number of tones to be played in each burst. There may be up to three tones per burst. The tone is fixed to 900 Hz. |
| Tone Duration | Μ | This IE indicates the duration of a tone in a burst. |
| Tone Interval | М | This IE indicates the time interval between successive tones in a burst. |

3GPP TS 23.078 version 8.0.0 Release 8

490

NOTE Service logic designers should note that the total duration of the Burst List should not exceed the WarningPeriod IE, otherwise an incomplete Burst List will be played to the served party.

ACh Charging Address contains the following information elements:

| Information element name | MO | MF | МТ | VT | NC | NP | то | Description |
|--------------------------|----|----|----|----|----|----|----|---|
| Leg ID | E | E | E | E | E | E | E | This IE indicates that the Apply Charging IF applies to the specified leg. |
| SRF Connection | E | E | E | E | E | E | E | This IE indicates that the Apply Charging IF applies to the Temporary Connection or SRF Connection |

4.6.2.3 Call Gap

4.6.2.3.1 Description

This IF is used to activate/modify/remove a call gap mechanism in the gsmSSF. The call gap mechanism is used to reduce the rate at which specific service requests are sent to a gsmSCF.

A Call Gap IF can only be sent on an opened dialogue between a gsmSCF and a gsmSSF.

It is possible to have several call gapping conditions applicable to the same gsmSSF (i.e. each conditions was activated for a defined Service (identified by the service Key) by a defined gsmSCF (identified by the gsmSCF address).

| Information element name | Status | Description |
|--------------------------|--------|---|
| Gap Criteria | М | This IE specifies the criteria for a call to be subject to call gapping. |
| Gap Indicators | М | This IE indicates the gapping characteristics. |
| Control Type | 0 | This IE indicates the reason for activating call gapping. The value "gsmSCF Overloaded" indicates that an automatic congestion detection and control mechanism in the gsmSCF has detected a congestion situation. The value "Manually Initiated" indicates that the service and/or network/service management centre has detected a congestion situation, or any other situation that requires manually initiated controls. The Control Type "Manually Initiated" will have priority over a "gsmSCF Overloaded" call gap. Note that Non-IN controlled traffic control mechanism can also apply to an exchange with the gsmSSF functionality. As the non-IN controlled traffic control is within the MSC, this traffic control has implicit priority over the IN controlled traffic control. The non-IN controlled traffic control may also have some influence on the IN call. Therefore it is recommended to take measures to coordinate several traffic control mechanisms. The non-IN controlled traffic control and co-ordination of several traffic control mechanisms are out of the scope of the present document. |
| Gap Treatment | 0 | This IE indicates how calls that were rejected due to the call gapping condition and have Default Call Handling as "Release Call" shall be treated. |

Gap Criteria contains one of the following information elements:

| Information element name | Status | Description |
|--------------------------|--------|--|
| Basic Gap Criteria | O,E | This IE is a choice of various basic criteria. |
| Compound Gap Criteria | O,E | This IE is a choice of various criteria including a gsmSCF ID. |

Compound Gap Criteria contains the following information elements:

| Information element name | Status | Description |
|--------------------------|--------|--|
| Basic Gap Criteria | М | This IE is a choice of various criteria. |
| gsmSCF ID | 0 | This IE contains the address of the gsmSCF which initiated the Call Gapping. |

| Information element name | Status | Description |
|-----------------------------|--------|--|
| Called Address | O,E | This IE contains a string of digits. For each call attempt where the leading digits of the dialled number match this specific value, the call gapping treatment shall be applied to the call. |
| Service | O,E | This IE contains a service key value. For each call attempt where the service key match this specific value, the call gapping treatment shall be applied to the call. |
| Called Address And Service | O,E | This IE contains a specific string of digits and a service key value. For each call attempt where the leading digits of the dialled number and the service key of a call match these specific values, the call gapping treatment shall be applied to the call. |
| Calling Address And Service | O,E | This IE contains a specific string of digits and a service key value. For each call attempt where the leading digits of the calling party number and the service key match these specific values, the call gapping treatment shall be applied to the call. |

Basic Gap Criteria contains one of the following information elements:

Gap Indicators contains the following information elements:

| Information element name | Status | Description |
|--------------------------|--------|---|
| Duration | М | This IE specifies the total time interval during which call gapping for the |
| | | specified gap criteria will be active. |
| | | A duration of 0 indicates that gapping is to be removed. |
| | | A duration of -2 indicates a network specific duration. |
| | | Other values indicate the duration in seconds. |
| Interval | М | This IE specifies the minimum time between calls being allowed through. An interval of 0 indicates that calls meeting the gap criteria are not to be |
| | | rejected. |
| | | An interval of -1 indicates that all calls meeting the gap criteria are to be |
| | | rejected. |
| | | Other values indicate the interval in milliseconds. |

Gap Treatment contains one of the following elements:

| Information element name | Status | Description | | | |
|--------------------------|--------|--|--|--|--|
| Information To Send | O,E | This IE indicates an announcement or a tone to be sent to the calling party. At | | | |
| | | the tone or announcement, the call shall be released. | | | |
| Release Cause | O,E | If the call is to be released, this IE indicates the specific cause value to be sent | | | |
| | | in the Release IF. See ETSI EN 300 356-1 [40] for the coding. | | | |

Information To Send contains one of the following elements:

| Information element name | Status | Description |
|--------------------------|--------|---|
| In-band Info | O,E | This IE specifies the in-band information to be sent. |
| Tone | O,E | This IE specifies a tone to be sent to the end-user. |

In-band Info contains the following information elements:

| Information element name | Status | Description | | | | |
|--------------------------|--------|--|--|--|--|--|
| Message ID | М | This IE is described in a table below. | | | | |
| | | This IE indicates the message(s) to be sent. | | | | |
| Message Duration | 0 | This parameter indicates the maximum time in seconds that the message shall be played/repeated. ZERO indicates endless repetition. | | | | |

Message Id contains the following element:

| Information element name | Status | Description |
|--------------------------|--------|--|
| Elementary Message ID | 0 | This IE indicates a single announcement. |

4.6.2.4 Call Information Request

4.6.2.4.1 Description

This IF is used to request the gsmSSF to record specific information about a single call party and report it to the gsmSCF (with a Call Information Report IF).

4.6.2.4.2 Information Elements

| Information element name | Status | Description | | | | | |
|---------------------------------|--------|--|--|--|--|--|--|
| Requested Information Type List | М | This IE is described in a table below. This IE specifies a list of specific items of information which are requested. | | | | | |
| Leg ID | Μ | This IE indicates the party in the call for which the information shall be collected. | | | | | |

Requested Information Type List contains the following information elements:

| Information element name | Status | Description |
|-----------------------------|--------|---|
| Call Attempt Elapsed Time | 0 | This IE indicates that the Call Attempt Elapsed Time is requested in the Call Information Report. Call Attempt Elapsed Time is the duration between the end of the CAMEL processing initiating call setup (Connect, Continue or Continue With Argument IF) and the received answer indication from the called party side. For the Calling Party, the value of Call Attempt Elapsed Time in the Call Information Report shall be set to 0. |
| Call Stop Time | 0 | This IE indicates that the Call Stop Time is requested in the Call Information Report. Call Stop Time is the time stamp when the connection is released. |
| Call Connected Elapsed Time | 0 | This IE indicates that the Call Connected Elapsed Time is requested in the Call Information Report. Call Connected Elapsed Time is the duration between the received answer indication from the called party side and the release of the connection. For a Calling Party, it indicates the duration between the sending of the Initial DP IF and the release of that party. |
| Release Cause | 0 | This IE indicates that the Release Cause for the call party is requested in the Call Information Report. |

4.6.2.5 Cancel

4.6.2.5.1 Description

This IF is used by the gsmSCF to request the gsmSSF to cancel all EDPs and reports.

4.6.2.5.2 Information Elements

| Information element name | Status | atus Description | | | | | | |
|--------------------------|--------|---|--|--|--|--|--|--|
| All Requests | М | This IE indicates that all active requests for the Event Report BCSM, Apply | | | | | | |
| | | Charging Report and Call Information Report IFs shall be cancelled. | | | | | | |

4.6.2.5A Collect Information

4.6.2.5A.1 Description

This IF is used to instruct the gsmSSF to collect additional dialled digits from the calling party and report them to the gsmSCF. The use of this operation is only appropriate for a call which has not yet left the set-up phase.

NOTE: It is advisable to avoid the use of gsmSCF-initiated user interaction while additional digits are being collected. Interaction with a Specialised Resource Function (SRF) may result in an ACM being sent to the originating node which will prevent any further dialled digits being sent.

NOTE: If the gsmSCF sends CAP Connect before the dialling is complete then no further digits can be collected from the calling party.

4.6.2.5A.2 Information Elements

This IF contains no information elements.

4.6.2.6 Connect

4.6.2.6.1 Description

This IF is used to request the gsmSSF to perform the call processing actions to route a call to a specific destination. To do so, the gsmSSF may use destination information from the calling party and existing call set-up information depending on the information provided by the gsmSCF.

The gsmSCF shall not send this IF when there is a CSA with a single call segment which includes only leg 1.

4.6.2.6.2 Information Elements

| Information element | MO | MF | МТ | VT | NC | NP | то | Description |
|------------------------------------|----|----|----|----|----|----|----|---|
| name | | | | | | | | |
| Alerting Pattern | - | - | 0 | 0 | - | - | - | This IE indicates the kind of Alerting Pattern to be applied. |
| Calling Partys Category | 0 | 0 | 0 | 0 | 0 | 0 | 0 | This IE indicates the type of calling party (e.g., operator, pay phone, ordinary subscriber). |
| Destination Routing Address | М | М | М | Μ | М | Μ | Μ | This IE contains the called party number towards which the call is to be routed. The NatureOfAddress indicator may contain a national- specific value. For some national-specific <i>NatureOfAddress indicator</i> values the length of the digit part of the destination address may be zero. The gsmSCF may use national-specific <i>NatureOfAddress</i> <i>indicator</i> values of the gsmSSF country. |
| Generic Number | 0 | 0 | 0 | 0 | 0 | 0 | 0 | This IE contains the generic number. Its used to convey the additional calling party number, which e.g. could be used to modify the calling line ID presented to the called user. |
| Carrier | 0 | 0 | 0 | 0 | 0 | 0 | 0 | This IE is described in a table below. |
| NA Originating Line Information | 0 | 0 | 0 | 0 | 0 | 0 | 0 | This IE identifies the type of number in the Charge Number (e.g. subscriber versus PLMN operator number). |
| Charge Number | 0 | 0 | 0 | 0 | 0 | 0 | 0 | This IE identifies the chargeable number for the usage of a North American carrier. |
| O-CSI Applicable | - | - | 0 | 0 | - | - | - | This IE indicates that the O-CSI, if present shall be applied on the outgoing leg. |
| Suppress N-CSI | - | - | - | - | - | - | 0 | This IE indicates that N-CSI, if present, shall be suppressed for the trunk originated call. |
| Original Called Party ID | 0 | 0 | 0 | 0 | 0 | 0 | 0 | This IE carries the dialled digits if the call has met call forwarding on route to the gsmSSF or is forwarded by the gsmSCF. |
| Leg To Be Connected | S | S | S | S | S | S | S | This IE indicates the leg to which the Connect IF applies. The gsmSCF shall include this IE if: The CSA has more than one call segment, or The CSA has a single call segment, which contains: one leg, which is not leg 2; or two legs, which are not leg 1 and leg 2, or more than two legs. Otherwise this IE may be present or absent as required by the service logic. This IE shall not indicate leg1. |
| Redirecting Party ID | 0 | 0 | 0 | 0 | 0 | 0 | 0 | This IE indicates the directory number the call was redirected from. |

| Information element | MO | MF | МТ | VT | NC | NP | то | Description |
|---------------------------------------|----|----|----|----|----|----|----|---|
| name | | | | | | | | |
| Redirection Information | 0 | 0 | 0 | 0 | 0 | 0 | 0 | This IE contains forwarding related information, such as redirecting counter. |
| Suppression Of Announcements | - | - | 0 | 0 | 0 | 0 | - | This IE indicates that announcements or tones generated as a result of unsuccessful call establishment shall be suppressed. |
| Service Interaction Indicators Two | 0 | 0 | 0 | 0 | 0 | 0 | 0 | This IE is described in a table below. |
| CUG Interlock Code | 0 | 0 | 0 | 0 | 0 | 0 | 0 | See 3GPP TS 23.085 [22] for details of this IE. |
| Outgoing Access Indicator | 0 | 0 | 0 | 0 | 0 | 0 | 0 | See 3GPP TS 23.085 [22] for details of this IE. |
| Basic OR interrogation requested | 0 | 0 | - | - | 0 | 0 | 0 | This IE indicates that a Basic Optimal Routeing interrogation is requested for the call. If Basic Optimal Routeing is successful, this will be reported to the gsmSCF in the Answer event report. This IE shall be ignored if the VMSC associated with the gsmSSF does not support Basic Optimal Routeing. This IE shall be ignored if it is received in a gsmSSF which is handling the MF call case in the GMSC function of the forwarding subscriber. |

Carrier contains the following information elements:

| Information element | MO | MF | MT | VT | NC | NP | то | Description |
|----------------------------------|----|----|----|----|----|----|----|---|
| name | | | | | | | | |
| Carrier Identification Code | М | М | М | М | М | М | М | This IE uniquely identifies a North American long distance carrier. |
| Carrier Selection Information | М | Μ | М | Μ | М | М | М | This IE indicates the way the carrier was selected e.g.: - dialled; - subscribed. |

Service Interaction Indicators Two contains the following information elements:

| Information element | MO | MF | MT | VT | NC | NP | то | Description |
|---|----|----|----|----|----|----|----|--|
| name | | | | | | | | |
| Forward Service Interaction Indicator | 0 | 0 | 0 | 0 | 0 | 0 | 0 | This IE is described in a table below. |
| Backward Service Interaction Indicator | 0 | 0 | 0 | 0 | - | - | 0 | This IE is described in a table below. |
| HOLD Treatment Indicator | 0 | - | - | 0 | - | - | - | This IE allows the gsmSCF to disallow the invocation of HOLD by the CAMEL subscriber. |
| CW Treatment Indicator | 0 | - | - | 0 | - | - | - | This IE allows the gsmSCF to disallow the invocation of CW for a call to the CAMEL subscriber whilst this call is ongoing. |
| ECT Treatment Indicator | 0 | - | - | 0 | - | - | - | This IE allows the gsmSCF to disallow the call leg to become part of an ECT call initiated by the CAMEL subscriber. |
| Connected number treatment indicator | 0 | 0 | 0 | 0 | - | - | 0 | This IE indicates the treatment of the connected number at the originating side. |
| Non-CUG Call | 0 | 0 | 0 | 0 | 0 | 0 | 0 | This IE indicates that no parameters for CUG should be used for the call (i.e. the call should be a non-CUG call). Shall be absent if one or more of CUG Interlock Code and Outgoing Access Indicator is present in the IF. |

Forward Service Interaction Indicator contains the following information elements:

| Information element name | MO | MF | МТ | VT | NC | NP | то | Description |
|---------------------------------------|----|----|----|----|----|----|----|---|
| Conference Treatment Indicator | 0 | 0 | 0 | 0 | 0 | - | 0 | This IE allows the gsmSCF to disallow the call leg to become part of a MPTY call initiated by the CAMEL subscriber. |
| Call Diversion Treatment Indicator | 0 | 0 | 0 | 0 | 0 | - | 0 | This IE allows the gsmSCF to disallow the Call Forwarding or Call Deflection supplementary services |

| Information element name | MO | MF | MT | VT | NC | NP | то | Description |
|--|----|----|----|----|----|----|----|--|
| | | | | | | | | for this call. |
| Calling Party Restriction Indicator | 0 | 0 | 0 | 0 | 0 | 0 | | This IE allows the gsmSCF to mark the CLI as Restricted for the call. |

Backward Service Interaction Indicator contains the following information elements:

| Information element | MO | MF | МТ | VT | NC | NP | то | Description |
|--|----|----|----|----|----|----|----|---|
| name | | | | | | | | |
| Conference Treatment Indicator | 0 | 0 | 0 | 0 | - | 0 | | This IE allows the gsmSCF to disallow the call leg to become part of a MPTY call initiated by the calling subscriber. |
| Call Completion Treatment Indicator | 0 | 0 | 0 | 0 | - | 0 | | This IE allows the gsmSCF to disallow a CCBS request to be made for the call. See also 3GPP TS 23.093 [26] for description. |

4.6.2.7 Connect To Resource

4.6.2.7.1 Description

This IF is used to connect a call from the gsmSSF to a gsmSRF.

4.6.2.7.2 Information Elements

| Information element name | Status | Description |
|---------------------------------------|--------|---|
| Resource Address | М | This IE indicates the address of the gsmSRF to which the connection shall be established. It is described in a table below. |
| Service Interaction Indicators Two | 0 | This IE indicates whether or not a bothway through connection is required between the call segment and the calling party. When there is no calling party connected to the call segment, then the gsmSSF shall ignore this IE, if received. The handling when this IE is not present is defined in ETSI EN 301 070-1 ([41]). |
| Call Segment ID | М | This IE indicates the call segment to be connected to the resource. The subsequent user interaction shall apply to all parties connected to the call segment. |

Resource Address contains the following information elements:

| Information element name | Status | Description |
|--------------------------|--------|--|
| IP Routing Address | E | This IE indicates the routeing address to set up a connection between the call segment and the gsmSRF. |
| None | E | This IE indicates that the call segment shall be connected to a predefined gsmSRF. |

4.6.2.8 Continue

4.6.2.8.1 Description

This IF requests the gsmSSF to proceed with call processing at the DP at which it previously suspended call processing to await gsmSCF instructions. The gsmSSF completes DP processing, and continues basic call processing (i.e. proceeds to the next point in call in the BCSM) without substituting new data from the gsmSCF.

The gsmSCF may send this operation only when there is a CSA with a single call segment which includes:

- only leg 1, or
- only leg 2, or
- leg 1 and leg 2 but no other legs.

4.6.2.8.2 Information Elements

This IF contains no information elements.

4.6.2.9 Continue With Argument

4.6.2.9.1 Description

This IF requests the gsmSSF to continue the call processing with modified information at the DP at which it previously suspended call processing to await gsmSCF instructions or to continue call processing after a Call Party Handling IF was received. The gsmSSF completes DP processing if necessary, and continues basic call processing (i.e. proceeds to the next point in call in the BCSM) with the modified call setup information as received from the gsmSCF.

This IF may also be used to continue call processing after an Initiate Call Attempt IF and Call Party Handling IF.

The gsmSCF can send modified call information at DP Collected_Info and at DP Analysed_Info, as listed in the MO and MF columns in subclause 4.6.2.9.2.

The gsmSCF can send modified call information at DP Termination_Attempt_Authorised, as listed in the MT and VT columns in subclause 4.6.2.9.2.

The gsmSCF can send modified call information immediately after sending an Initiate Call Attempt IF, as listed in the NC and NP columns in subclause 4.6.2.9.2.

The gsmSCF can send modified call information at DP Collected_Info and at DP_Analysed_Info, as listed in the TO column in subclause 4.6.2.9.2.

In all other cases, Continue With Argument shall contain no other IE than Leg ID or Call Segment ID.

When this IF is used to resume the processing of an Initiate Call Attempt IF, then a Leg ID shall be included and Call Segment ID shall be absent.

When this IF is used to resume the processing of a Call Party Handling IF, then a Call Segment ID shall be included and Leg ID shall be absent.

When this IF is used to resume processing after an EDP-R or TDP-R, then a Leg ID shall be included and Call Segment ID shall be absent. The following exception exists: if this IF is used to resume processing after an EDP-R or TDP-R in one of the following scenarios:

- the CSA has one Call Segment only, which includes leg 1 only;
- the CSA has one Call Segment only, which includes leg 2 only;
- the CSA has one Call Segment only, which includes leg 1 and leg 2, but no other legs;

then, the Leg ID may be present or absent, as required by the Service Logic.

| Information element | MO | MF | МТ | VT | NC | NP | то | Description |
|------------------------------------|----|----|----|----|----|----|----|--|
| name | | | | | | | | |
| Alerting Pattern | - | I | 0 | 0 | 0 | - | I | This IE indicates the kind of Alerting Pattern to be applied. |
| Calling Partys | 0 | 0 | 0 | 0 | 0 | 0 | 0 | This IE indicates the type of calling party (e.g., operator, |
| Category | | | | | | | | pay phone, ordinary subscriber). |
| Generic Number | 0 | 0 | 0 | 0 | 0 | 0 | 0 | This IE contains the generic number. It is used to convey the additional calling party number, which e.g. could be used to modify the calling line ID presented to the called user. |
| Carrier | 0 | 0 | 0 | 0 | 0 | 0 | 0 | This IE is described in a table below. |
| NA Originating Line Information | 0 | 0 | 0 | 0 | 0 | 0 | 0 | This IE identifies the type of number in the Charge Number (e.g. subscriber versus PLMN operator number). |
| Charge Number | 0 | 0 | 0 | 0 | 0 | 0 | 0 | This IE identifies the chargeable number for the usage of a North American carrier. |

4.6.2.9.2 Information Elements

| Information element name | MO | MF | МТ | VT | NC | NP | то | Description |
|---------------------------------------|-----|-----|-----|-----|-----|-----|-----|---|
| Suppression Of Announcements | - | - | 0 | 0 | 0 | 0 | - | This IE indicates that announcements or tones generated as a result of unsuccessful call establishment shall be suppressed. |
| Service Interaction Indicators Two | 0 | 0 | 0 | 0 | 0 | 0 | 0 | This IE is described in a table below. |
| CUG Interlock Code | 0 | 0 | - | - | 0 | 0 | 0 | See 3GPP TS 23.085 [22] for details of this IE. |
| Outgoing Access Indicator | 0 | 0 | - | - | 0 | 0 | 0 | See 3GPP TS 23.085 [22] for details of this IE. |
| Basic OR Interrogation Requested | 0 | 0 | - | - | 0 | O,S | 0 | This IE indicates that a Basic Optimal Routeing interrogation is requested for the call. If Basic Optimal Routeing is successful, this will be reported to the gsmSCF in the Answer event report. This IE shall be ignored if the VMSC associated with the gsmSSF does not support Basic Optimal Routeing. This IE shall be ignored if it is received in a gsmSSF which is handling the MF call case in the GMSC function of the forwarding subscriber. For an NP call leg, this IE can only be included if the original call was an MO or NC call. |
| Leg ID | O,E | This IE indicates the party for which call processing is to be resumed. |
| Call Segment ID | O,E | O,E | O,E | - | O,E | O,E | O,E | This IE indicates the call segment for which call processing is to be resumed. |
| Suppress O-CSI | - | - | 0 | 0 | - | - | - | This IE indicates that O-CSI shall be suppressed for the forwarding leg or deflecting leg. |
| Suppress D-CSI | - | - | - | - | - | 0 | - | This IE indicates that D-CSI shall be suppressed for the new call leg. This IE can only be included if this IE is sent to the VMSC or GMSC of the CAMEL subscriber. |
| Suppress N-CSI | - | - | - | - | 0 | 0 | 0 | This IE indicates that N-CSI shall be suppressed for the new call leg or trunk originated call. |
| Suppress Outgoing Call Barring | - | - | - | - | - | 0 | - | This IE indicates that Outgoing Call Barrings for the created leg shall be suppressed. This IE can only be included if the Initiate Call Attempt IF is sent to the VMSC of the CAMEL subscriber. |

Carrier contains the following information elements:

| Information element | MO | MF | MT | VT | NC | NP | ТО | Description |
|------------------------|----|----|----|----|----|----|----|--|
| name | | | | | | | | |
| Carrier Identification | М | М | М | М | М | М | М | This IE uniquely identifies a North American long distance |
| Code | | | | | | | | carrier. |
| Carrier Selection | Μ | Μ | Μ | Μ | Μ | Μ | М | This IE indicates the way the carrier was selected, i.e.: |
| Information | | | | | | | | - dialled |
| | | | | | | | | - subscribed |

Service Interaction Indicators Two contains the following information elements:

| Information element | MO | MF | MT | VT | NC | NP | то | Description |
|---|----|----|----|----|----|----|----|--|
| name | | | | | | | | |
| Forward Service Interaction Indicator | 0 | 0 | 0 | 0 | 0 | 0 | 0 | This IE is described in a table below. |
| Backward Service Interaction Indicator | 0 | 0 | 0 | 0 | - | - | 0 | This IE is described in a table below. |
| HOLD Treatment Indicator | 0 | - | - | 0 | - | - | - | This IE allows the gsmSCF to disallow the invocation of HOLD by the CAMEL subscriber. |
| CW Treatment Indicator | 0 | - | - | 0 | - | - | - | This IE allows the gsmSCF to disallow the invocation of CW for a call to the CAMEL subscriber whilst this call is ongoing. |
| ECT Treatment Indicator | 0 | - | - | 0 | - | - | - | This IE allows the gsmSCF to disallow the call leg to become part of an ECT call initiated by the CAMEL subscriber. |
| Connected Number Treatment Indicator | 0 | 0 | 0 | 0 | - | - | - | This IE indicates the treatment of the connected number at the originating side. |

| Information element name | MO | MF | MT | VT | NC | NP | то | Description |
|--------------------------|----|----|----|----|----|----|----|---|
| Non-CUG Call | 0 | 0 | - | - | - | 0 | | This IE indicates that no parameters for CUG should be used for the call (i.e. the call should be a non-CUG call). This IE shall be absent if one or more of CUG Interlock Code and Outgoing Access Indicator are present in the IF. |

Forward Service Interaction Indicator contains the following information elements:

| Information element | MO | MF | МТ | VT | NC | NP | то | Description |
|--|----|----|----|----|----|----|----|--|
| name | | | | | | | | |
| Conference Treatment Indicator | 0 | 0 | 0 | 0 | 0 | 0 | | This IE indicates whether the call leg can become part of a MPTY call initiated by the called subscriber. |
| Call Diversion Treatment Indicator | 0 | 0 | 0 | 0 | 0 | 0 | | This IE indicates whether the call can be forwarded using the Call Forwarding or Call Deflection supplementary services. |
| Calling Party Restriction Indicator | 0 | 0 | 0 | 0 | 0 | 0 | | This IE allows the gsmSCF to mark the CLI as Restricted for the call. |

Backward Service Interaction Indicator contains the following information elements:

| Information element | MO | MF | MT | VT | NC | NP | ТО | Description |
|----------------------|----|----|----|----|----|----|----|---|
| name | | | | | | | | |
| Conference Treatment | 0 | 0 | 0 | 0 | - | - | 0 | This IE indicates if the call leg can become part of a |
| Indicator | | | | | | | | MPTY call initiated by the calling subscriber. |
| Call Completion | 0 | 0 | 0 | 0 | - | - | | This IE indicates whether a CCBS request can be made |
| Treatment Indicator | | | | | | | | for the call. See also 3GPP TS 23.093 [26] for description. |

4.6.2.10 Disconnect Forward Connection

4.6.2.10.1 Description

This IF is used:

- to disconnect a connection with a gsmSRF previously established with a Connect To Resource IF;
- to disconnect an initiating gsmSSF from an assisting gsmSSF and its associated gsmSRF. The IF is sent to the initiating gsmSSF.

4.6.2.10.2 Information Elements

This IF contains no information elements.

4.6.2.11 Disconnect Forward Connection With Argument

4.6.2.11.1 Description

This IF is used in the following two cases:

- 1) To clear a connection to a gsmSRF: This IF is used to explicitly disconnect a connection to a resource (gsmSRF) established previously with a Connect To Resource or an Establish Temporary Connection IF. It is used for a forward disconnection from the gsmSSF.
- 2) To clear a connection to an assisting SSF: This IF is sent to the non-assisting SSF of a pair of SSFs involved in an assist procedure. It is used to disconnect the temporary connection between the initiating SSF and the assisting SSF.

4.6.2.11.2 Information Elements

Information element name Status

Description

| Call Segment ID | М | This IE indicates the call segment in the call to be disconnected from the |
|-----------------|---|--|
| | | resource or the temporary connection. |

4.6.2.12 Disconnect Leg

4.6.2.12.1 Description

This IF is used to request the gsmSSF to release a specific leg associated with the call at any phase. All other legs in this call are retained. If the last leg of the call segment is disconnected, then the call segment is deleted.

4.6.2.12.2 Information Elements

| Information element name | Status | Description |
|--------------------------|--------|--|
| Leg To Be Released | Μ | This IE indicates the party in the call to be released. |
| Release Cause | | This IE indicates to the gsmSSF the reason for releasing the identified party. This may be used by the MSC or GMSC for generating specific tones to the party to be released or to fill in the "cause" IE in the Release IF. |

4.6.2.13 Establish Temporary Connection

4.6.2.13.1 Description

This IF is used to create a connection between an initiating gsmSSF and an assisting gsmSSF as a part of the assist procedure. It can also be used to create a connection between a gsmSSF and a gsmSRF.

4.6.2.13.2 Information Elements

| Information element name | Status | Description |
|---------------------------------------|--------|---|
| Assisting SSP IP Routing Address | М | This IE indicates the destination address of the gsmSRF or assisting gsmSSF for the assist procedure. As a network operator option, the Assisting gsmSSF IP Routing Address may contain embedded within it, a "Correlation ID" and "gsmSCF ID", but only if "Correlation ID" and "gsmSCF ID" are not specified separately. |
| Correlation ID | 0 | This IE is used for: the correlation of dialogues from the initiating gsmSSF-> gsmSCF with dialogues from gsmSRF -> gsmSCF; the correlation of dialogues from the initiating gsmSSF-> gsmSCF with dialogues from assisting gsmSSF -> gsmSCF. |
| Carrier | 0 | This IE is described in a table below. |
| NA Originating Line Information | 0 | This IE identifies the type of number in the Charge Number (e.g. subscriber versus PLMN operator number). |
| Charge Number | 0 | This IE identifies the chargeable number for the usage of a North American carrier. |
| gsmSCF ID | 0 | This IE indicates the gsmSCF identifier. |
| Service Interaction Indicators Two | 0 | This IE indicates whether or not a bothway through connection is required between the call segment and the calling party. When there is no calling party connected to the call segment, then the gsmSSF shall ignore this IE, if received. The handling when this IE is not present is defined in ETSI EN 301 070-1 [41]. |
| Call Segment ID | М | This IE indicates the call segment to be connected to the resource. The subsequent user interaction shall apply to all parties connected to the call segment. |
| Original Called Party ID | 0 | This IE may be used to identify the original called party. If present, it shall be included in the ISUP IAM for the Temporary Connection. Support of this IE in the gsmSSF is an implementation option. |
| Calling Party Number | 0 | This IE may be used to identify the calling party. If present, it shall be included in the ISUP IAM for the Temporary Connection. Support of this IE in the gsmSSF is an implementation option. |

Carrier contains the following information elements:

| Information element name | Status | Description |
|-------------------------------|--------|---|
| Carrier Identification Code | М | This IE uniquely identifies a North American long distance carrier. |
| Carrier Selection Information | М | This IE indicates the way the carrier was selected, i.e.: |
| | | - dialled; |
| | | - subscribed. |

4.6.2.14 Furnish Charging Information

4.6.2.14.1 Description

This IF is used to request the gsmSSF to include call related information in the CAMEL specific logical call record. The logical call record is created when the Furnish Charging Information IF is received and a logical call record for that leg does not exist. For modelling purposes the logical call record is buffered in the gsmSSF. The gsmSSF completes logical call records as defined in the SDLs. Once the logical call record is completed, then the free format data are moved to the corresponding CDR and the logical call record is deleted.

The gsmSCF can send multiple concatenated Furnish Charging Information IFs per leg for completion. The total maximum of free format data is 160 octets per leg. The 160 octets may be sent in one or more FCI IFs. If there are incomplete free format data and new Furnish Charging Information IF(s) is/are received to overwrite the non-complete data, then the non-complete data are discarded and the gsmSCF can send another 160 octets per leg. The SDLs of the present document define when logical call records are completed. After the completion the gsmSCF can send another 160 octets of the free format data in one or more Furnish Charging Information IFs for the called leg.

4.6.2.14.2 Information Elements

| Information element name | Status | Description |
|--------------------------|--------|--|
| FCI Billing Charging | М | This IE is described in a table below. |
| Characteristics | | |

FCI Billing Charging Characteristics contains the following information element:

| Information element name | Status | Description |
|--------------------------|--------|--|
| FCIBCCCAMEL Sequence 1 | М | This IE is described in a table below. |

FCIBCCCAMEL Sequence 1 contains the following information elements:

| Information element name | Status | Description |
|--------------------------|--------|--|
| Free Format Data | Μ | This IE contains the free format data to be inserted in the CAMEL logical call |
| | | record. |
| Party To Charge | М | This IE indicates the party for whom a CAMEL logical call record will be |
| | | created. |
| Append Free Format Data | 0 | This IE indicates that the gsmSSF shall append the free format data to the |
| | | logical call record. |
| | | - If this IE is present and indicates "Append", the gsmSSF shall append the |
| | | free format data received in this IF to the free format data already present in |
| | | the logical call record for that leg of the call. |
| | | If this IE is absent or indicates "Overwrite", then the gsmSSF shall |
| | | overwrite all free format data already present in the logical call record for that |
| | | leg of the call, by the free format data received in this IF. |
| | | If no logical call record exists for that leg of the call, then the gsmSSF shall |
| | | ignore this IE. |

4.6.2.15 Initiate Call Attempt

4.6.2.15.1 Description

This IF is used to request the gsmSSF to create a new party in an existing call (NP), or to create a completely new call (NC). The created leg is an originating call. The address information provided by the gsmSCF is used.

4.6.2.15.2 Information Elements

| Information element name | NC | NP | Description |
|------------------------------|----|----|--|
| Destination Routeing Address | М | Μ | This IE contains the called party number towards which the call is to be |
| | | | routed. |
| | | | For calls to an MS this can e.g. be (but shall not be limited to) the |
| | | | MSISDN (for routeing via a GMSC) or the MSRN received from the HLR |
| | | | (for routeing direct to the VMSC). |
| Calling Party Number | М | - | This IE identifies which number shall be regarded as the calling party for |
| | | | the created call. |
| Leg To Be Created | Μ | Μ | This IE indicates the legID to be assigned to the newly created party. The |
| | | | leg ID shall be 3 or higher. |
| New Call Segment | М | Μ | This IE indicates the CS ID to be assigned to the newly created call |
| - | | | segment. |
| Call Reference Number | М | - | This IE may be used by the gsmSCF for inclusion in a network optional |
| | | | gsmSCF call record. The call reference number is included by the MSC |
| | | | in the call record. |
| gsmSCF Address | М | - | This IE contains the address of the gsmSCF which initiated the new call. |
| - | | | This IE is required for a unique Call Reference. |
| Suppress T-CSI | 0 | 0 | This IE indicates that T-CSI shall be suppressed on the terminating leg. |

4.6.2.16 Move Leg

4.6.2.16.1 Description

This IF requests the gsmSSF to move a leg to CSID1. After the move the source call segment is deleted.

In moving the specified leg, the conditions of the leg: the armed EDPs, the Stored e-parameters, the Non-completed CAMEL logical call records, and the Call Information Report pending, are also applied for the same leg after the move.

4.6.2.16.2 Information Elements

| Information element name | Status | Description |
|--------------------------|--------|--|
| Leg ID To Move | М | This IE indicates the leg that shall be moved. |

4.6.2.17 Play Tone

4.6.2.17.1 Description

This IF is used to play a variable sequence of tones to a particular leg or call segment using the MSC's tone generator. Refer to subclause 4.5.7.1.2 for a graphical representation of the variable sequence of tones.

In order to avoid tone bursts being played in close succession to the same party or group of parties, the gsmSCF is responsible for careful use of this IF especially when warning tones have been scheduled using the Apply Charging IF.

4.6.4.17.2 Information Elements

| Information element name | Status | Description |
|--------------------------|--------|--|
| Leg or Call Segment | М | This IE is described in a table below. |
| | | This IE indicates the leg or call segment. |
| Burst List | М | This IE is described in a table below. |
| | | This IE indicates a variable sequence of bursts. |

Leg or Call Segment contains the following information elements:

| Information element name | Status | Description |
|--------------------------|--------|--|
| Call Segment ID | E | This IE indicates the call segment to which tones shall be played. |
| Leg ID | E | This IE indicates the leg to which tones shall be played. |

Burst List contains the following information elements:

| Information element name | Status | Description |
|--------------------------|--------|---|
| Number of bursts | М | This IE indicates the number of bursts to be played. There may be up to three |
| | | bursts. |
| Burst interval | М | This IE indicates the time interval between successive bursts. |
| Number of tones in burst | М | This IE indicates the number of tones to be played in each burst. There may |
| | | be up to three tones per burst. The tone is fixed to 900 Hz. |
| Tone Duration | М | This IE indicates the duration of each tone in a burst. |
| Tone Interval | М | This IE indicates the time interval between successive tones in a burst. |

4.6.2.18 Release Call

4.6.2.18.1 Description

This IF is used by the gsmSCF to tear down an existing call at any phase of the call for all parties involved in the call.

4.6.2.18.2 Information Elements

| Information element name | Status | Description |
|--------------------------|--------|---|
| Release Cause | | This IE indicates the Release Cause for the call. This may be used by the MSC or GMSC for generating specific tones to the different parties in the call or to fill in the "cause" in the Release IF. |

4.6.2.19 Request Report BCSM Event

4.6.2.19.1 Description

This IF is used to request the gsmSSF to monitor for a call-related event, then send a notification back to the gsmSCF when the event is detected (see Event Report BCSM).

4.6.2.19.2 Information Elements

| Information element name | MO | MF | MT | VT | NC | NP | то | Description |
|--------------------------|----|----|----|----|----|----|----|--|
| BCSM Event | М | М | М | М | М | М | | This IE specifies the event or events for which a report is requested. |

| Information element name | MO | MF | МТ | VT | NC | NP | то | Description |
|--------------------------|----|----|----|----|----|----|----|---|
| Event type | М | М | М | М | М | М | М | This IE specifies the type of event for which a report is requested. |
| Leg ID | С | С | С | С | С | Μ | С | This IE indicates the party in the call for which the event shall be armed or disarmed. |
| Monitor Mode | М | Μ | М | Μ | М | Μ | Μ | If this IE is "interrupted" then the event shall be reported as a request, if this IE is "notify and continue" then the event shall be reported as a notification, if this IE is "transparent" then the event shall not be reported. |
| DP Specific Criteria | 0 | 0 | 0 | 0 | 0 | 0 | 0 | This IE is described in a table below. |
| Automatic Rearm | 0 | 0 | 0 | 0 | - | - | 0 | This IE indicates that the detection point shall be automatically rearmed by the gsmSSF when it is encountered. This IE may be present only if the Event Type is O_Mid_Call, T_Mid_Call, O_Change_Of_Position, T_Change_Of_Position, O_Service_Change or T_Service_Change and the Monitor Mode is "notify and continue". The MF and MT cases apply for O_Service_Change or T_Service_Change DPs only. The TO case applies for O_Mid_Call and O_Service_Change DPs only. |

BCSM Event contains the following information elements:

DP Specific Criteria contains the following information elements:

| Information element name | MO | MF | МТ | VT | NC | NP | то | Description | |
|---|----|----|----|----|----|----|----|--|--|
| Application Timer | 0 | 0 | 0 | 0 | 0 | 0 | 0 | This IE carries additional timer duration information (timer values for No_Answer event) required for arming the No_Answer EDPs in the gsmSSF. The TNRy timer (value defined between 10 seconds and 40 seconds) shall be shorter than the network no answer timer. | |
| Mid Call Control Info | 0 | - | - | 0 | - | - | 0 | This IE is described in a table below. This IE carries the criterion for the detection and reporting of the mid-call event. If this IE is absent, then mid-call triggering shall take place when the first digit has been entered by the user. | |
| Change of Position Control Info | 0 | - | - | 0 | - | - | - | This IE is described in a table below. It carries the list of criteria for the reporting of the change of position event. If the DP Specific Criteria IE is absent, then the criteria for any change of position shall be regarded as fulfilled. | |
| Number of Digits | - | - | - | - | - | - | 0 | This IE indicates the number of additional digits requested by the gsmSCF to be collected by the gsmSSF before the CollectedInfo event is reported, excluding the digits reported already. It excludes the end of pulsing signal (ST) | |
| Inter Digit Timeout | - | - | - | - | - | - | 0 | This IE carries additional timer duration information required for arming the CollectedInfo event in the gsmSSF. The IE indicates the maximum duration allowed between receipt of successive digits from the calling party. The Inter Digit timer value shall be shorter than the network inter-digit timer. The MSC/ gsmSSF shall use the network inter-digit timer duration as the default duration. If one or more CollectInformation operations are received in a call then the latest received value overwrites the previous value. If the latest CollectInformation does not include this IE then the previous value applies. | |
| NOTE If a Request Report BCSM Event information flow overwrites previous Request Report BCSM Event information flow which contained Application Timer IE for No_Answer DP, the behaviour of the gsmSSF is | | | | | | | | | |
| predictable. | | | | | | | | | |

Mid Call Control Info contains the following information elements:

| Information element name | MO | MF | МТ | VT | NC | NP | то | Description |
|------------------------------|----|----|----|----|----|----|----|---|
| Minimum Number Of Digits | М | - | - | M | - | - | М | This IE indicates the minimum number of digits to be collected. The value of this IE includes the length of the Start digit string, if present, and the length of the End of reply digit string, if present. |
| Maximum Number Of Digits | М | - | - | Μ | - | - | Μ | This IE indicates the maximum number of digits to be collected. The value of this IE includes the length of the Start digit string, if present, and the length of the End of reply digit string, if present. If triggering takes place due to the detection of the maximum number of digits and the End of reply digit string, if present, is partially detected, then the partially detected End of reply digit string shall be included in the digit string to be reported to the gsmSCF. |
| End of Reply Digit String | 0 | - | - | 0 | - | - | 0 | This IE, if present, indicates the digit string that denotes the end of the digits to be collected. If triggering takes place due to the detection of the End of reply digit string, then this string shall be included in the digit string to be reported to the gsmSCF. If the interdigit timeout expires when the Start Digit String, if present, is complete and the Minimum Number Of Digits has been detected and the End Digit String, if present, has been partially detected then triggering shall take place. The partially detected End Of Reply Digit String shall be included in the string to be reported to the gsmSCF. |
| Cancel Digit String | 0 | - | - | 0 | - | - | 0 | This IE, if present, indicates the digit string that indicates that the input shall be erased and that digit collection, including the start digit string, if present, shall start afresh. |
| Start Digit String | 0 | - | - | 0 | - | - | 0 | This IE, if present, indicates the digit string that denotes the start of the digits to be collected. If this IE is absent, then the first digit entered forms part of the digits to be collected. When triggering takes place, then the Start digit string shall be included in the digit string to be reported to the gsmSCF. |
| Inter Digit Timeout | М | - | - | Μ | - | - | Μ | This IE indicates the maximum duration allowed between receipt of successive digits from the MS. For the TO case, this IE indicates the maximum duration allowed between receipt of successive digits from the calling party. |

Change of Position Control Info contains a list of up to 10 instances of the following information element:

| Information element name | MO | MF | MT | VT | NC | NP | Description |
|--------------------------|----|----|----|----|----|----|--|
| Change Of Location | M | - | - | М | - | | Each Change Of Location IE is one of the 6 possibilities indicated in the table below. If multiple instances of the Change Of Location IE have the same value, this is not an error. |

Each instance of the Change Of Location IE contains one of the following information elements:

| Information element name | MO | MF | MT | VT | NC | NP | Description |
|--------------------------|-----|----|----|-----|----|----|--|
| Cell Global ID | O,E | - | - | O,E | - | - | This IE indicates that the criteria are fulfilled if the mobile station performs handover across the boundary of the cell specified in this IE, i.e. handover into or out of the cell. |
| Service Area ID | O,E | - | - | O,E | - | - | This IE indicates that the criteria are fulfilled if the mobile station performs handover across the boundary of the service area specified in this IE, i.e. handover into or out of the service area. |
| Location Area ID | O,E | - | - | O,E | - | - | This IE indicates that the criteria are fulfilled if the mobile station performs handover across the boundary of the location area specified in this IE, i.e. handover into or out of the location area. |
| Inter-System Handover | O,E | - | - | O,E | - | - | This IE indicates that the criteria are fulfilled if the mobile station performs inter-system handover. |
| Inter-PLMN Handover | O,E | - | - | O,E | - | - | This IE indicates that the criteria are fulfilled if the mobile station performs inter-PLMN handover. |
| Inter-MSC Handover | O,E | - | - | O,E | - | - | This IE indicates that the criteria are fulfilled if the mobile station performs inter-MSC handover. |

4.6.2.20 Reset Timer

4.6.2.20.1 Description

This IF is used to reset a timer.

4.6.2.20.2 Information Elements

| Information element name | Status | Description |
|--------------------------|--------|---|
| Timer Value | М | This IE specifies the value to which the indicated timer shall be set. |
| Timer ID | 0 | This IE indicates which timer shall be reset. It shall be set to 'Tssf'. |
| Call Segment ID | М | This IE indicates for which Call Segment in the gsmSSF the timer shall be |
| | | reset. |

4.6.2.21 Send Charging Information

4.6.2.21.1 Description

This IF is used to send e-parameters from the gsmSCF to the gsmSSF. If Charge Advice Information (CAI) is received from the gsmSCF, it shall replace the CAI which would be generated by the MSC and inhibit any further generation of CAI by the MSC. Further processing of the CAI by the MSC shall be in accordance with the Advice of Charge supplementary service. If the subscriber is not provisioned with the Advice of Charge supplementary service or if the VPLMN does not support this service, then no e-parameters shall be sent to the MS and no error due to this fact shall be sent back to the gsmSCF.

The IF is only used in the MO case or in the VT case.

NOTE: If CAI is received from the gsmSCF after charge information has been generated by the MSC and sent to the MS, the behaviour of the service may be unpredictable or incorrect; the service designer should therefore ensure that the first set of CAI is sent to the gsmSSF before charge information is sent to the MS.

4.6.2.21.2 Information Elements

| Information element name | MO | MF | MT | VT | NC | NP | Description |
|--------------------------|----|----|----|----|----|----|--|
| SCI Billing Charging | Μ | - | - | Μ | - | - | This IE defines the Advice Of Charge related |
| Characteristics | | | | | | | information to be provided to the Mobile |
| | | | | | | | Station. |
| Leg ID | Μ | - | - | Μ | - | - | This IE indicates the leg to which the |
| | | | | | | | charging information shall be sent. |

SCI Billing Charging Characteristics contains the following information elements:

| Information element name | MO | MF | MT | VT | NC | NP | Description |
|--------------------------|-----|----|----|-----|----|----|--|
| AoC After Answer | S,E | - | - | S,E | - | - | This IE is described in a table below. This IE is present after an Answer event has been detected from the called party, the current connected SRF or the temporary connection. |
| AoC Before Answer | S,E | - | - | S,E | - | - | This IE is described in a table below. This IE is present before an Answer event has been detected from the called party, the current connected SRF or the temporary connection. |

AoC Before Answer contains the following information elements:

| Information element name | MO | MF | MT | VT | NC | NP | Description |
|--------------------------|----|----|----|----|----|----|---|
| AoC Initial | М | - | - | М | - | - | This IE contains CAI elements as defined in 3GPP TS 22.024 [3]. |
| AoC Subsequent | 0 | - | - | 0 | - | - | This IE is described in a table below. |

AoC Subsequent contains the following information elements:

| Information element name | MO | MF | MT | VT | NC | NP | Description |
|--------------------------|----|----|----|----|----|----|--|
| CAI Elements | М | - | - | М | - | - | This IE contains CAI elements as defined in 3GPP TS 22.024 [3]. |
| Tariff Switch Interval | 0 | - | - | 0 | - | - | This IE indicates the tariff switch time until the next tariff switch applies. |

AoC After Answer contains the following information elements:

| Information element name | MO | MF | MT | VT | NC | NP | Description |
|--------------------------|----|----|----|----|----|----|--|
| CAI Elements | М | - | - | М | - | - | This IE contains CAI elements as defined in 3GPP TS 22.024 [3]. |
| Tariff Switch Interval | 0 | - | - | 0 | - | - | This IE indicates the tariff switch time until the next tariff switch applies. |

4.6.2.22 Split Leg

4.6.2.22.1 Description

This IF is used to request the gsmSSF to separate a leg from CSID1 and move it to a new call segment.

If CSID1 does not exist, then this IF is used to request the gsmSSF to move a leg into a newly created CSID1.

In splitting the specified leg, the conditions of the leg: the armed EDPs, the Stored e-parameters, the Non-completed CAMEL logical call records, and the Call Information Report pending, are also applied for the same leg after split.

4.6.2.22.2 Information Elements

| Information element name | Status | Description |
|--------------------------|--------|-------------|

| Leg To Be Split | М | This IE indicates the leg in the call to be split. |
|------------------|---|---|
| New Call Segment | М | This IE indicates the Call Segment ID to be assigned to the new call segment. |

4.6.3 Optional (Service logic dependent) gsmSCF to gsmSRF information flows

4.6.3.1 Activity Test

4.6.3.1.1 Description

This IF is used to check for the continued existence of a relationship between the gsmSCF and gsmSRF. If the relationship is still in existence, then the gsmSRF will respond. If no reply is received, then the gsmSCF will assume that the gsmSRF has failed in some way and will take the appropriate action.

4.6.3.1.2 Information Elements

This IF contains no information elements.

4.6.3.2 Cancel

4.6.3.2.1 Description

This IF is used by the gsmSCF to request the gsmSRF to cancel a correlated previous IF.

4.6.3.2.2 Information Elements

| Information element name | Status | Description |
|--------------------------|--------|---|
| Invoke ID | E | This IE specifies the IF to be cancelled. This IE may be used when the Cancel IF is used in a single call segment CSA or when the Cancel IF is sent by the gsmSCF to an Intelligent Peripheral. |
| Call Segment To Cancel | E | This IE may be used when the Cancel IF is used in a single call segment CSA or in a multi call segment CSA. This IE is described in a table below. This IE shall not be used when the Cancel IF is sent by the gsmSCF to an Intelligent Peripheral. |

Call Segment To Cancel contains the following information elements:

| Information element name | Status | Description |
|--------------------------|--------|--|
| Invoke ID | М | This IE specifies the IF to be cancelled. |
| Call Segment ID | М | This IE specifies to which call segment the cancellation of the user interaction IF shall apply. |

4.6.3.3 Play Announcement

4.6.3.3.1 Description

This IF is used for inband interaction.

4.6.3.3.2 Information Elements

| Information element name | Status | Description |
|---|--------|--|
| Information To Send | М | This IE is described in a table below. |
| Disconnect From IP Forbidden | М | This IE indicates whether or not the gsmSRF may be disconnected from the user when all information has been sent. |
| Request Announcement Complete Notification | М | This IE indicates whether or not a Specialized Resource Report shall be sent to the gsmSCF when all information has been sent. |

| Information element name | Status | Description |
|------------------------------|--------|---|
| Request Announcement Started | М | This IE indicates whether or not a Specialized Resource Report shall be sent |
| Notification | | to the gsmSCF when the first announcement or tone starts. |
| Call Segment ID | S | This IE indicates the call segment to which the user interaction shall apply. |
| | | This IE shall be absent if this IF is sent by the gsmSCF to an Intelligent |
| | | Peripheral. |

Information To Send contains the following information elements:

| Information element name | Status | Description |
|--------------------------|--------|--|
| Inband Info | Е | This IE is described in a table below. |
| Tone | Е | This IE is described in a table below. |

Inband Info contains the following information elements:

| Information element name | Status | Description |
|--------------------------|--------|--|
| Message ID | М | This IE is described in a table below. |
| Number Of Repetitions | М | This IE indicates the maximum number of times the message shall be sent to the end-user. |
| Duration | 0 | This IE indicates the maximum duration time in seconds that the message shall be played/repeated. Zero indicates endless repetition. |
| Interval | 0 | This IE indicates the time interval in seconds between two repetitions. |

Message ID contains the following information elements:

| Information element name | Status | Description |
|--------------------------|--------|--|
| Elementary Message ID | E | This IE indicates a single announcement |
| Text | E | This IE indicates a text to be sent. The text shall be transformed to inband information (speech) by the gsmSRF. |
| Elementary Message IDs | E | This IE indicates a sequence of announcements |
| Variable Message | E | This IE indicates an announcement with one or more variable parts. |

Tone contains the following information elements:

| Information element name | Status | Description |
|--------------------------|--------|---|
| Tone ID | М | This IE indicates the tone to be sent. |
| Duration | 0 | This IE indicates the maximum duration in seconds that the message shall be played/repeated. Zero indicates endless repetition. |

4.6.3.4 Prompt And Collect User Information

4.6.3.4.1 Description

This IF is used to interact with a call party in order to collect information.

4.6.3.4.2 Information Elements

| Information element name | Status | Description |
|---|--------|--|
| Collected Info | М | This IE is described in a table below. |
| Information To Send | 0 | This IE is described in subclause 4.6.3.3.2. This IE indicates an announcement or a tone to be sent to the end user by the gsmSRF. |
| Disconnect From IP Forbidden | М | This IE indicates whether the gsmSRF may be disconnected from the user when all information has been sent. |
| Request Announcement Started Notification | М | This IE indicates whether or not a Specialized Resource Report shall be sent to the gsmSCF when the first announcement or tone starts. |
| Call Segment ID | S | This IE indicates the call segment to which the user interaction shall apply. This IE shall be absent if this IF is sent by the gsmSCF to an Intelligent Peripheral. |

Collected Info contains the following information element:

| Information element name | Status | Description |
|--------------------------|--------|--|
| Collected Digits | М | This IE is described in a table below. |

Collected Digits contains the following information elements:

| Information element name | Status | Description |
|--------------------------|--------|--|
| Minimum Number Of Digits | М | This IE indicates the minimum number of valid digits to be collected. The value of this IE includes the length of the Start digit string, if present, and the length of the End of reply digit string, if present. |
| Maximum Number Of Digits | М | This IE specifies the maximum number of valid digits to be collected. The value of this IE includes the length of the Start digit string, if present, and the length of the End of reply digit string, if present. |
| End Of Reply Digit | 0 | This IE indicates the digit(s) used to signal the end of input. |
| Cancel Digit | 0 | If this IE is present then the cancel digit can be entered by the user to request a possible retry. |
| Start Digit | 0 | If this IE is present then the start digit(s) indicates the start of the valid digits to be collected. |
| First Digit Time Out | 0 | If this IE is present then the first digit shall be received before the expiration of the first digit timer expiration. |
| Inter Digit Time Out | 0 | If this IE is present then any subsequent valid or invalid digit shall be received by the gsmSRF before the inter digit timer expires. |
| Error Treatment | 0 | This IE indicates what specific action shall be taken by the gsmSRF in the event of error conditions occurring. |
| Interruptable Ann Ind | 0 | If this IE is set to TRUE (default value) then the announcement is interrupted after the first valid or invalid digit received by the gsmSRF. If this IE is present and explicitly set to FALSE then the announcement will not be interrupted after the first digit is received by the gsmSRF. |
| Voice Information | 0 | If this IE is set to FALSE (default value) then all valid or invalid digits are entered by DTMF. If this IE is set to TRUE then the calling user is required to provide all valid or invalid information by speech. |
| Voice Back | 0 | If this IE is set to FALSE (default value) then no voice back information is given by the gsmSRF. If this IE is set to TRUE then the valid input digits received by the gsmSRF will be announced back to the calling user immediately after the end of input is received. |

4.6.4 gsmSRF to gsmSCF information flows

- 4.6.4.1 Activity Test ack
- 4.6.4.1.1 Description

This IF is the response to the Activity Test.

4.6.4.1.2 Information Elements

This IF contains no information elements.

4.6.4.2 Assist Request Instructions

4.6.4.2.1 Description

This IF is sent to the gsmSCF by a gsmSSF which is acting as the assisting gsmSSF or by a gsmSRF.

4.6.4.2.2 Information Elements

| Information element name Status | Description |
|---------------------------------|-------------|
|---------------------------------|-------------|

| Information element name | Status | Description |
|--------------------------|--------|--|
| Correlation ID | | This IE is used to associate the Assist Request Instructions IF from an assisting gsmSSF or by a gsmSRF with the Initial DP IF from the initiating gsmSSF. |
| IP SSP Capabilities | М | This IE indicates which SRF resources are attached, available and supported within the MSC where the gsmSSF resides or the IP in which the gsmSRF resides. |

4.6.4.3 Prompt And Collect User Information ack

4.6.4.3.1 Description

This IF is used by the gsmSRF to indicate the result of a Prompt And Collect User Information IF.

4.6.4.3.2 Information Elements

| Information element name | Status | Description |
|--------------------------|--------|--|
| Digits Response | С | This IE indicates the digit sequence received from the end user. |

4.6.4.4 Specialized Resource Report

4.6.4.4.1 Description

This IF is used when a Specialized Resource Report was requested in a Play Announcement IF or in a Prompt and Collect User Information IF.

4.6.4.4.2 Information Elements

| Information element name | Status | Description |
|----------------------------|--------|--|
| All Announcements Complete | E | This IE indicates that all the announcements and tones are complete. |
| First Announcement Started | E | This IE indicates that the first announcement or tone has started. |

4.6.5 gsmSCF to Assisting SSF information flows

4.6.5.1 Activity Test

4.6.5.1.1 Description

This IF is used to check for the continued existence of a relationship between the gsmSCF and assistSSF. If the relationship is still in existence, then the assistSSF will respond. If no reply is received, then the gsmSCF will assume that the assistSSF has failed in some way and will take the appropriate action.

4.6.5.1.2 Information Elements

This IF contains no information elements.

4.6.5.2 Cancel

4.6.5.2.1 Description

This IF is used by the gsmSCF to request the assisting gsmSSF to cancel a correlated previous IF.

4.6.5.2.2 Information Elements

Information element name Status

Description

| Information element name | Status | Description |
|--------------------------|--------|---|
| Invoke ID | М | This IE specifies the IF to be cancelled. |

4.6.5.3 Connect To Resource

4.6.5.3.1 Description

This IF is described in subclause 4.6.2.7. The following difference applies:

- The Call Segment ID information element is not used.

4.6.5.4 Disconnect Forward Connection

4.6.5.4.1 Description

This IF is used to disconnect a connection with a gsmSRF previously established with a Connect To Resource IF.

4.6.5.4.2 Information Elements

This IF contains no information elements.

4.6.5.5 Play Announcement

4.6.5.5.1 Description

This IF is described in subclause 4.6.3.3. The following difference applies:

- The Call Segment ID information element is not used.

4.6.5.6 Prompt And Collect User Information

4.6.5.6.1 Description

This IF is described in subclause 4.6.3.4. The following difference applies:

- The Call Segment ID information element is not used.

4.6.5.7 Reset Timer

4.6.5.7.1 Description

This IF is described in subclause 4.6.2.20. The following difference applies:

- The Call Segment ID information element is not used.

4.6.6 Assisting SSF to gsmSCF information flows

- 4.6.6.1 Activity Test ack
- 4.6.6.1.1 Description

This IF is the response to the Activity Test.

4.6.6.1.2 Information Elements

This IF contains no information elements.

4.6.6.2 Assist Request Instructions

4.6.6.2.1 Description

This IF is described in subclause 4.6.4.2.

4.6.6.3 Prompt And Collect User Information ack (received information)

4.6.6.3.1 Description

This IF is described in subclause 4.6.4.3.

4.6.6.4 Specialized Resource Report

4.6.6.4.1 Description

This IF is described in subclause 4.6.4.4.

4.6.7 HLR to VLR information flows

4.6.7.1 Delete Subscriber Data

4.6.7.1.1 Description

This IF is used by an HLR to delete CAMEL subscription data from a VLR. It is specified in 3GPP TS 29.002 [34].

4.6.7.1.2 Information Elements

The Delete Subscriber Data IF contains the following CAMEL specific information elements:

| Information element name | Status | Description |
|--------------------------|--------|---|
| CAMEL Subscription Info | O,E | This IE identifies that all CSIs shall be deleted from the subscriber data in the |
| Withdraw | | VLR. |
| Specific CSI Withdraw | O,E | This IE indicates that one or more specific elements of CAMEL Subscription Info shall be deleted from the VLR. The specific elements of CAMEL Subscription Info which may be deleted are: O-CSI with TDP criteria for O-CSI; TIF-CSI; D-CSI; VT-CSI with TDP criteria for VT-CSI. This IE should not be present when CAMEL Subscription Info Withdraw is present. |

4.6.7.2 Insert Subscriber Data

4.6.7.2.1 Description

This IF is used by an HLR to update a VLR with certain subscriber data. This IF is specified in 3GPP TS 29.002 [34].

4.6.7.2.2 Information Elements

Insert Subscriber Data contains the following CAMEL specific information elements for circuit switched call control:

| Information element name | Status | Description |
|--------------------------|--------|---|
| O-CSI | 0 | This IE is described in a table below. |
| | | This IE identifies the subscriber as having originating CAMEL services. |
| D-CSI | 0 | This IE is described in a table below. |
| | | This IE identifies the subscriber as having originating CAMEL dialled services. |

| Information element name | Status | Description |
|--------------------------|--------|--|
| VT-CSI | | This IE is described in a table below. This IE identifies the subscriber as having terminating CAMEL services in the VMSC. |
| TIF-CSI | 0 | See 3GPP TS 23.072 [16]. |

O-CSI contains the following information elements:

| Information element name | Status | Description |
|---------------------------|--------|--|
| gsmSCF Address | М | This IE is described in subclause 4.3.1 |
| Service Key | М | This IE is described in subclause 4.3.1. |
| Default Call Handling | М | This IE is described in subclause 4.3.1. |
| TDP List | М | This IE is described in subclause 4.3.1. |
| DP Criteria | 0 | This IE is described in subclause 4.3.1. |
| CAMEL Capability Handling | С | This IE is described in subclause 4.3.1. If this IE is absent, this indicates that |
| | | CAMEL phase 1 support is requested. |

D-CSI contains the following information elements:

| Information element name | Status | Description |
|---------------------------|--------|--|
| gsmSCF Address | Μ | This IE is described in subclause 4.3.2. |
| Service Key | М | This IE is described in subclause 4.3.2. |
| Default Call Handling | Μ | This IE is described in subclause 4.3.2. |
| DP Criteria | Μ | This IE is described in subclause 4.3.2. |
| CAMEL Capability Handling | М | This IE is described in subclause 4.3.2. The CAMEL Capability Handling shall indicate CAMEL phase 3 or higher. |

VT-CSI contains the following information elements:

| Information element name | Status | Description |
|---------------------------|--------|--|
| gsmSCF Address | М | This IE is described in subclause 4.3.6. |
| Service Key | Μ | This IE is described in subclause 4.3.6. |
| Default Call Handling | М | This IE is described in subclause 4.3.6. |
| TDP List | М | This IE is described in subclause 4.3.6. |
| DP Criteria | 0 | This IE is described in subclause 4.3.6. |
| CAMEL Capability Handling | М | This IE is described in subclause 4.3.6. The CAMEL Capability Handling shall indicate CAMEL phase 3 or higher. |

4.6.7.3 Provide Subscriber Info

4.6.7.3.1 Description

This IF is described in TS 23.018 [12]; it is used by the HLR to request information (any one or more of subscriber state, subscriber location, IMEI & software version and MS classmark information for the CS domain) from the VLR at any time.

4.6.7.4 Provide Roaming Number

4.6.7.4.1 Description

This IF is specified in 3GPP TS 23.018 [12]; it is used by the HLR to request a roaming number from the VLR.

4.6.7.4.2 Information Elements

Provide Roaming Number contains the following CAMEL specific information elements:

Information element name Status Description

| Information element name | Status | Description |
|---|--------|---|
| Suppression Of Announcements | S | This IE indicates that announcements or tones generated as a result of unsuccessful call establishment shall be suppressed. It shall be present if the HLR received it in the Send Routeing Info IF. |
| Call Reference Number | М | This IE carries the Call Reference Number provided by the GMSC or the gsmSCF in the Send Routeing Info IF. |
| GMSC Or gsmSCF Address | М | This IE is the E.164 address of the GMSC for an MT call or the E.164 address of the gsmSCF for a gsmSCF initiated call. |
| Alerting Pattern | S | This IE indicates the kind of Alerting Pattern to be applied. It shall be present if the HLR received it from the GMSC or the gsmSCF in the Send Routeing Info IF. |
| Supported CAMEL Phases in Interrogating Node | S | This IE indicates the CAMEL Phases supported in the GMSC or the gsmSCF. It shall be present if the HLR received it from the GMSC or the gsmSCF in the Send Routeing Info. |
| Offered CAMEL4 CSIs in Interrogating Node | S | This IE indicates the CAMEL phase 4 CSIs offered in the GMSC or the gsmSCF. It shall be present if the HLR received it from the GMSC or the gsmSCF in the Send Routeing Info. This IE is described in a table below. |
| Suppress VT-CSI | S | This IE indicates that VT-CSI shall be suppressed for the called party. This IE shall be present if the HLR received it in the Send Routeing Info IF. |
| OR not Supported In GMSC | S | This IE indicates that the VMSC should not attempt to invoke Optimal Routeing of late call forwarding. It shall be present if this IF was triggered by a Send Routeing IF for a gsmSCF initiated call. |

Offered CAMEL4 CSIs in Interrogating Node contains the following information elements:

| Information element name | Status | Description |
|--------------------------|--------|--|
| O-CSI | S | This IE indicates the offer of CAMEL phase 4 O-CSI. It shall be present if the |
| | | HLR received it from the GMSC or the gsmSCF in the Send Routeing Info. |
| D-CSI | | This IE indicates the offer of CAMEL phase 4 D-CSI. It shall be present if the |
| | | HLR received it from the GMSC or the gsmSCF in the Send Routeing Info. |
| T-CSI | S | This IE indicates the offer of CAMEL phase 4 T-CSI. It shall be present if the |
| | | HLR received it from the GMSC or the gsmSCF in the Send Routeing Info. |

4.6.8 VLR to HLR information flows

4.6.8.1 Insert Subscriber Data ack

4.6.8.1.1 Description

This IF is used by the VLR to indicate to the HLR the result of the Insert Subscriber Data IF. It is specified in 3GPP TS 29.002 [34].

4.6.8.1.2 Information Elements

Insert Subscriber Data ack contains the following CAMEL specific information elements:

| Information element name | Status | Description |
|--------------------------|--------|---|
| Supported CAMEL Phases | S | This IE identifies which CAMEL phases are supported by the VMSC/VLR. It shall be present when a CSI has been included in the Insert Subscriber Data IF. |
| Offered CAMEL4 CSIs | | This IE indicates the CAMEL phase 4 CSIs offered in the VMSC/VLR. It shall be present if a CSI has been included in the Insert Subscriber Data IF and the "Supported CAMEL Phases" IE indicates support of CAMEL phase 4. |

Offered CAMEL4 CSIs contains the following information elements:

| Information element name | Status | Description |
|--------------------------|--------|--|
| O-CSI | S | This IE indicates the offer of CAMEL phase 4 O-CSI. |
| D-CSI | S | This IE indicates the offer of CAMEL phase 4 D-CSI. |
| VT-CSI | S | This IE indicates the offer of CAMEL phase 4 VT-CSI. |

| Information element name | Status | Description |
|--------------------------|--------|--|
| MT-SMS-CSI | S | This IE indicates the offer of CAMEL phase 4 MT-SMS-CSI. |

4.6.8.2 Provide Subscriber Info ack

4.6.8.2.1 Description

This IF is described in TS 23.018 [12]; it is used by the VLR to provide the requested information to the HLR.

4.6.8.3 Update Location

4.6.8.3.1 Description

This IF is used by the VLR to provide information about supported CAMEL phases to the HLR.

4.6.8.3.2 Information Elements

Update Location contains the following CAMEL specific information element:

| Information element name | Status | Description |
|--------------------------|--------|---|
| Supported CAMEL Phases | S | This IE indicates which phases of CAMEL are supported. It shall be present if |
| | | a CAMEL phase higher than phase 1 is supported. Otherwise may be absent. |
| Offered CAMEL4 CSIs | S | This IE indicates the CAMEL phase 4 CSIs offered in the VMSC/VLR. It shall |
| | | be present if the "Supported CAMEL Phases" IE indicates support of CAMEL phase 4. |

Offered CAMEL4 CSIs contains the following information elements:

| Information element name | Status | Description |
|--------------------------|--------|--|
| O-CSI | S | This IE indicates the offer of CAMEL phase 4 O-CSI. |
| D-CSI | S | This IE indicates the offer of CAMEL phase 4 D-CSI. |
| VT-CSI | S | This IE indicates the offer of CAMEL phase 4 VT-CSI. |
| MT-SMS-CSI | S | This IE indicates the offer of CAMEL phase 4 MT-SMS-CSI. |

4.6.8.4 Restore Data

4.6.8.4.1 Description

This IF is used by the VLR to provide the information about supported CAMEL phases to the HLR.

4.6.8.4.2 Information Elements

Restore Data contains the following CAMEL specific information element:

| Information element name | Status | Description |
|--------------------------|--------|---|
| Supported CAMEL Phases | S | This IE indicates which phases of CAMEL are supported. It shall be present if |
| | | a CAMEL phase higher than phase 1 is supported. Otherwise may be absent. |
| Offered CAMEL4 CSIs | S | This IE indicates the CAMEL phase 4 CSIs offered in the VMSC/VLR. It shall |
| | | be present if the "Supported CAMEL Phases" IE indicates support of CAMEL |
| | | phase 4. |

Offered CAMEL4 CSIs contains the following information elements:

| Information element name | Status | Description |
|--------------------------|--------|---|
| O-CSI | s | This IE indicates the offer of CAMEL phase 4 O-CSI |
| D-CSI | S | This IE indicates the offer of CAMEL phase 4 D-CSI |
| VT-CSI | S | This IE indicates the offer of CAMEL phase 4 VT-CSI |

| Information element name | Status | Description |
|--------------------------|--------|---|
| MT-SMS-CSI | S | This IE indicates the offer of CAMEL phase 4 MT-SMS-CSI |

4.6.9 HLR to GMSC information flows

4.6.9.1 Send Routeing Info ack

4.6.9.1.1 Description

This IF is specified in 3GPP TS 23.018 [12]; it is used by the HLR to transfer the requested routeing information to the GMSC.

4.6.9.1.2 Information Elements

Send Routeing Info ack contains the following CAMEL specific information elements:

| Information element name | Status | Description |
|-----------------------------|--------|---|
| Location Information | С | This IE indicates the location of the served subscriber. |
| O-CSI | S | O-CSI is defined in subclause 4.3.1. |
| | | This IE identifies the subscriber as having originating CAMEL services. It shall be present if O-CSI is active, and CFU or CFNRc has been invoked, or |
| | | if both O-CSI and T-CSI are active. |
| D-CSI | S | D-CSI is defined in subclause 4.3.2. |
| | | This IE identifies the subscriber as having originating CAMEL dialled services. |
| | | It shall be present if D-CSI is active, and CFU or CFNRc has been invoked, or if both D-CSI and T-CSI are active. |
| Subscriber State | С | This IE indicates the state of the MS. The possible values of the IE are: |
| | | CAMEL Busy: The VLR has indicated that the MS is engaged in a transaction for a mobile originating or terminated circuit-switched call. |
| | | - Network Determined Not Reachable: The HLR or VLR has indicated that |
| | | the network can determine from its internal data that the MS is not reachable. |
| | | - Assumed Idle: The VLR has indicated that the state of the MS is neither |
| | | "CAMEL Busy" nor "Network Determined Not Reachable". |
| | | Not Provided From VLR: The VLR did not provide any information on |
| | | subscriber state even though it was requested. |
| T-CSI | S | This IE is described in a table below. |
| | | This IE identifies the subscriber as having terminating CAMEL services. |
| | | It shall be present if T-CSI is active and no Suppress T-CSI indicator is present in the Send Routeing Info IF. |
| Basic Service Code | С | This IE indicates the type of basic service, i.e. teleservice or bearer service. |
| CUG Subscription Flag | S | This IE indicates if the called party has a CUG subscription. It shall be present |
| | - | only if the T-CSI is active and included in the Send Routing Information ack IF. |
| Supported CAMEL Phases In | S | This IE indicates the supported CAMEL phases of the VLR. It shall be present |
| VMSC | | if known by the HLR, otherwise it shall be absent. |
| Offered CAMEL4 CSIs In VMSC | S | This IE indicates the CAMEL phase 4 CSIs offered in the VMSC. It shall be |
| | | present if known by the HLR, otherwise it shall be absent. |
| VMSC Address | М | This IE indicates the E.164 address of the VMSC in whose area the B |
| | | subscriber is currently registered. |

Location Information is defined in 3GPP TS 23.018 [12]. The following differences apply:

| Information element name | Status | Description |
|----------------------------|--------|---|
| Service area ID | C,E | See 3GPP TS 23.018 [12]. |
| Cell ID | C,E | See 3GPP TS 23.018 [12]. |
| VLR Number | С | See 3GPP TS 23.018 [12]. The HLR shall include the internally stored VLR |
| | | Number. |
| Current Location Retrieved | - | Not applicable |
| Location area ID | C,E | See 3GPP TS 23.003 [7]. |
| Selected LSA Identity | | This IE indicates the LSA identity associated with the current position of the MS. Shall be present if the LSA ID in the subscriber data matches the LSA ID |
| | | of the current cell. If there are multiple matches the LSA ID with the highest priority shall be sent. See 3GPP TS 23.073 [18]. |

| Information element name | Status | Description |
|---------------------------|--------|--|
| gsmSCF Address | Μ | This IE is described in subclause 4.3.5. |
| Service Key | М | This IE is described in subclause 4.3.5. |
| Default Call Handling | Μ | This IE is described in subclause 4.3.5. |
| TDP List | М | This IE is described in subclause 4.3.5. |
| DP Criteria | S | This IE is described in subclause 4.3.5. The HLR shall send only the criteria associated with DP T_Busy or DP T_No_Answer, if available. |
| CAMEL Capability Handling | С | This IE is described in subclause 4.3.5. If this IE is absent then this indicates that CAMEL phase 1 support is requested. |

T-CSI contains the following information elements:

Offered CAMEL4 CSIs In VMSC contains the following information elements:

| Information element name | Status | Description |
|--------------------------|--------|---|
| O-CSI | S | This IE indicates the offer of CAMEL phase 4 O-CSI. It shall be present if |
| | | known by the HLR, otherwise it shall be absent. |
| D-CSI | S | This IE indicates the offer of CAMEL phase 4 D-CSI. It shall be present if |
| | | known by the HLR, otherwise it shall be absent. |
| VT-CSI | S | This IE indicates the offer of CAMEL phase 4 VT-CSI. It shall be present if |
| | | known by the HLR, otherwise it shall be absent. |
| MT-SMS-CSI | S | This IE indicates the offer of CAMEL phase 4 MT-SMS-CSI. It shall be |
| | | present if known by the HLR, otherwise it shall be absent. |

4.6.10 GMSC to HLR information flows

4.6.10.1 Send Routeing Info

4.6.10.1.1 Description

This IF is described in 3GPP TS 23.018 [12]; it is used to request information from the HLR to route an MT call.

4.6.10.1.2 Information Elements

Send Routeing Info contains the following CAMEL specific information elements:

| Information element name | Status | Description |
|---------------------------------------|--------|---|
| Alerting Pattern | S | This IE indicates the kind of Alerting Pattern to be applied. It shall be present if it was received from the gsmSCF or set by the gsmSSF. |
| Suppression Of Announcement | S | This IE indicates that announcements or tones generated as a result of unsuccessful call setup shall be suppressed. It shall be present in the interrogation if available, i.e. when it has been received from the gsmSCF. |
| Suppress T-CSI | S | This IE indicates that T-CSI shall be suppressed. It shall always be present in the second interrogation or if it was received from the gsmSCF due to an Initiate Call Attempt IF. |
| Supported CAMEL Phases | М | This IE lists the supported CAMEL phases in the GMSC. |
| Offered CAMEL4 CSIs | М | This IE indicates the CAMEL phase 4 CSIs offered in the GMSC. This IE is described in a table below. |
| Call Reference Number | М | This IE carries the Call Reference Number allocated for the call by the GMSC. It shall be allocated once per call and present in both first and second interrogations. |
| GMSC Address | М | This IE is the E.164 address of the GMSC. |
| Call Diversion Treatment Indicator | S | This IE indicates whether or not the call can be forwarded using the Call Forwarding or Call Deflection supplementary services. It shall be present if it was received within Forward Service Interaction Indicator in Service Interaction Indicators Two from the ISUP Initial Address Message or previous CAMEL processing. |

Offered CAMEL4 CSIs contains the following information elements:

| Information element name | Status | Description |
|--------------------------|--------|---|
| O-CSI | S | This IE indicates the offer of CAMEL phase 4 O-CSI. |
| D-CSI | S | This IE indicates the offer of CAMEL phase 4 D-CSI. |
| T-CSI | S | This IE indicates the offer of CAMEL phase 4 T-CSI. |

4.6.11 VMSC to GMSC information flows

4.6.11.1 Resume Call Handling

4.6.11.1.1 Description

This IF is described in 3GPP TS 23.079 [19], it is used to request the GMSC to take over handling the call so that it can be forwarded from the GMSC.

4.6.11.1.2 Information Elements

Resume Call Handling contains the following CAMEL specific information elements:

| Information element name | Status | Description |
|--------------------------|--------|--|
| O-CSI | S | This IE indicates that CAMEL handling applies for an optimally routed late forwarded call. |
| | | This IE shall be present if CAMEL handling applies; otherwise it shall be absent. |
| | | Trigger criteria for DP Collected_Information, if present, shall be omitted from this IF. |
| | | Trigger criteria for DP Route_Select_Failure, if present, shall be included in this IF. |
| D-CSI | S | This IE indicates that CAMEL handling applies for an optimally routed late forwarded call. |
| | | This IE shall be present if CAMEL handling applies; otherwise it shall be absent. |

4.6.12 MSC to VLR information flows

4.6.12.1 Send Info For ICA

4.6.12.1.1 Description

This IF is used to request the VLR to provide information to handle an outgoing call leg created by the gsmSCF.

4.6.12.1.2 Information Elements

| Information element name | NP | Description | |
|--------------------------------|----|--|--|
| Called Number | Μ | This IE indicates the E.164 number of the call leg destination. | |
| IMSI | Μ | This IE is the IMSI of the served CAMEL subscriber. | |
| CUG Index | С | For the definition of this IE, see 3GPP TS 23.085 [22]. | |
| Suppress Preferential CUG | С | For the definition of this IE, see 3GPP TS 23.085 [22]. | |
| Suppress CUG Outgoing | С | For the definition of this IE, see 3GPP TS 23.085 [22]. | |
| Access | | | |
| Suppress Outgoing Call Barring | С | This IE indicates that outgoing call barrings shall be suppressed for the call leg. | |
| Suppress D-CSI | S | This IE indicates that D-CSI shall be suppressed. It shall always be present in the second interrogation. | |
| N-CSI Available | | This IE indicates that N-CSI is available in MSC. It shall be present in the first interrogation if N-CSI is available in the MSC. | |
| Non-CUG Call | | This IE indicates that no parameters for CUG should be used for the call. It shall be present if received from gsmSCF. | |
| CUG Interlock Code | S | For the definition of this IE, see 3GPP TS 23.085 [22]. It shall be present if | |

| Information element name | NP | Description |
|--------------------------|----|--|
| | | received from gsmSCF. |
| Outgoing Access | | For the definition of this IE, see 3GPP TS 23.085 [22]. It shall be present if received from gsmSCF. |

4.6.12.2 Send Info For Incoming Call

4.6.12.2.1 Description

This IF is described in 3GPP TS 23.018 [12]; it is used to request the VLR to provide information to handle an incoming call.

4.6.12.2.2 Information Elements

Send Info For Incoming Call contains the following CAMEL specific information elements:

| Information element name | Status | Description |
|--------------------------|--------|--|
| Suppress VT-CSI | S | This IE indicates that VT-CSI shall be suppressed. It shall never be present in |
| | | the first interrogation; it shall always be present in the second interrogation. |
| Call Diversion Treatment | S | This IE indicates whether or not the call can be forwarded using the Call |
| Indicator | | Forwarding or Call Deflection supplementary services. It shall be present if |
| | | received within the Forward Service Interaction Indicator in the Service |
| | | Interaction Indicators Two from the IAM or previous CAMEL processing. |

4.6.12.3 Send Info For MT Reconnected Call

4.6.12.3.1 Description

This IF is used to request the VLR to provide information to handle a reconnected MT call.

4.6.12.3.2 Information Elements

| Information element name | Required | Description |
|--------------------------|----------|---------------------------------------|
| Called Number | М | E.164 number of the call destination. |

4.6.12.4 Send Info For Outgoing Call

4.6.12.4.1 Description

This IF is described in 3GPP TS 23.018 [12]; it is used to request the VLR to provide information to handle an outgoing call.

4.6.12.4.2 Information Elements

Send Info For Outgoing Call contains the following CAMEL specific information elements:

| Information element name | Status | Description |
|--------------------------|--------|--|
| Suppress O-CSI | S | This IE indicates that O-CSI shall be suppressed. It shall always be present in the second interrogation. |
| Suppress D-CSI | S | This IE indicates that D-CSI shall be suppressed. It shall always be present in the second interrogation. |
| N-CSI Available | S | This IE indicates that N-CSI is available in MSC. It shall be present in the first interrogation if N-CSI is available in the MSC. |

4.6.12.5 Send Info For Reconnected Call

4.6.12.5.1 Description

This IF is used to request the VLR to provide information to handle a reconnected MO call.

4.6.12.5.2 Information Elements

| Information element name | Status | Description |
|---------------------------------|--------|---|
| Called Number | М | This IE indicates the E.164 number of the call destination. |
| Bearer Service | S,E | This IE indicates the bearer service required for the MO call, derived from the CS bearer capability information received in the setup request from the MS. One of bearer service or teleservice shall be present. |
| Teleservice | S,E | This IE indicates the teleservice required for the MO call, derived from the CS bearer capability information received in the setup request from the MS or from the emergency setup request from the MS. One of bearer service or teleservice shall be present. |
| CUG Index | S | For the definition of this IE, see 3GPP TS 23.085 [22]. It shall be present if it was received in the setup request from the MS. |
| Suppress Preferential CUG | S | For the definition of this IE, see 3GPP TS 23.085 [22]. It shall be present if it was received in the setup request from the MS. |
| Suppress CUG Outgoing Access | S | For the definition of this IE, see 3GPP TS 23.085 [22]. It shall be present if it was received in the setup request from the MS. |
| Suppress O-CSI | S | This IE indicates that O-CSI shall be suppressed. It shall always be present in the second interrogation. |

4.6.13 VLR to MSC information flows

4.6.13.1 Complete Call

4.6.13.1.1 Description

This IF is described in 3GPP TS 23.018 [12]; it is used to instruct the MSC to continue the connection of a call.

4.6.13.1.2 Information Elements

Complete Call contains the following CAMEL specific information elements:

| Information element name | MO | MF | МТ | VT | NC | NP | Description |
|--------------------------|----|----|----|----|----|----|---|
| O-CSI | S | - | - | - | - | - | This IE indicates that CAMEL handling applies for an MO call. It shall be present in the response to the first interrogation for an MO call if CAMEL handling applies; otherwise it shall be absent. It shall be absent from the response to the second interrogation for an MO call. |
| D-CSI | С | - | - | - | - | С | This IE identifies the subscriber as having originating CAMEL dialled services. |
| Call Reference Number | - | - | - | М | - | - | This IE carries the Call Reference Number provided by the HLR in the Provide Roaming Number IF. |
| GMSC Address | - | - | - | М | - | - | This IE is the E.164 address of the GMSC. |

4.6.13.2 Continue CAMEL Handling

4.6.13.2.1 Description

This IF is used to instruct the MSC to continue the CAMEL specific handling.

| Information element name | Status | Description | |
|--------------------------|--------|---|--|
| VT-CSI | М | This IE identifies the subscriber as having terminating CAMEL services in the VMSC. | |
| IMSI | М | This IE contains the IMSI of the B subscriber. | |
| MSISDN | S | This IE contains the E.164 number of the B subscriber. It will be used to create the redirecting number presented to the C subscriber. It shall be present if the call is to be forwarded or if it has been provided by the HLR in the Provide Roaming Number IF, otherwise it shall be absent. | |
| CUG Interlock | S | For the definition of this IE, see 3GPP TS 23.085 [22]. It shall be present if the VLR has determined that the forwarded call is to be treated as a CUG call in accordance with the rules in 3GPP TS 23.085 [22], otherwise it shall be absent. | |
| CUG Outgoing Access | S | For the definition of this IE, see 3GPP TS 23.085 [22]. It shall be present if the VLR has determined that the forwarded call is to be treated as a CUG call with outgoing access in accordance with the rules in 3GPP TS 23.085 [22], otherwise it shall be absent. | |
| Location Information | S | This IE contains the information to define the location of the MS: see definition in 3GPP TS 23.018 [12]. It shall be present if location information was requested and is available; otherwise it shall be absent. | |
| GMSC-Address | М | This IE is the E.164 address of the GMSC which was received in the Provide Roaming Number. | |
| Call Reference Number | М | This IE carries the Call Reference Number provided by the HLR in the Provide Roaming Number IF. | |
| ExtBasic Service Code | М | This IE indicates the type of basic service, i.e. teleservice or bearer service. | |
| Subscriber State | М | This IE indicates the status of the MS. The states are: CAMELBusy: The MS is engaged on a transaction for a mobile originating or terminated circuit-switched call. NetworkDeterminedNotReachable: The network can determine from its internal data that the MS is not reachable. AssumedIdle: The state of the MS is neither "CAMELBusy" nor "NetworkDeterminedNotReachable". | |

4.6.13.2.2 Information Elements

4.6.13.3 Process Call Waiting

4.6.13.3.1 Description

This IF is described in 3GPP TS 23.018 [12]; it is used to instruct the MSC to continue the connection of a waiting call.

4.6.13.3.2 Information Elements

Process Call Waiting contains the following CAMEL specific information elements:

| Information element name | Status | Description |
|--------------------------|--------|---|
| Call Reference Number | М | This IE carries the Call Reference Number provided by the HLR in the Provide Roaming Number IF. |
| GMSC Address | М | This IE is the E.164 address of the GMSC. |

4.6.13.4 Send Info For ICA negative response

4.6.13.4.1 Description

This IF is used to indicate that the outgoing call leg for which the MSC requested subscription information shall not be connected.

4.6.13.4.2 Information Elements

The negative response information elements can take the following values:

- Bearer service not provisioned;
- Call barred (Operator determined barring);
- Call barred (Supplementary service barring);
- CUG reject (Inconsistent access information index incompatible with basic service);
- CUG reject (Inconsistent access information no CUG selected);
- CUG reject (Outgoing calls barred within the CUG);
- CUG reject (Unknown CUG index);
- Teleservice not provisioned.

4.6.13.5 Send Info For Incoming Call ack

4.6.13.5.1 Description

This IF is described in 3GPP TS 23.018 [12]; it is used to indicate that the incoming call for which the MSC requested subscription information shall be forwarded.

4.6.13.5.1 Information Elements

Send Info For Incoming Call ack contains the following CAMEL specific information elements:

| Information element name | Status | Description | |
|-----------------------------|--------|--|--|
| O-CSI | S | This IE indicates that originating CAMEL service handling applies for a forwarded call. It shall be present if originating CAMEL service handling applies; otherwise it shall be absent. | |
| D-CSI | S | This IE indicates that originating CAMEL dialled service handling applies for a forwarded call. It shall be present if originating CAMEL dialled service handling applies; otherwise it shall be absent. | |
| Suppression Of Announcement | S | This IE indicates that announcements or tones generated when the call i forwarded shall be suppressed. It shall be present if it was received in the Provide Roaming Number for this call. | |
| Call Reference Number | М | This IE carries the Call Reference Number provided by the HLR in the Provide Roaming Number IF. | |
| GMSC Address | Μ | This IE is the E.164 address of the GMSC. | |
| Supported CAMEL Phases | S | This IE lists the supported CAMEL phases in the GMSC. It shall be present if the VLR received it from the HLR in the Provide Roaming Number. | |

4.6.13.6 Send Info For Incoming Call negative response

4.6.13.6.1 Description

This IF is described in 3GPP TS 23.018 [12]; it is used to indicate that the incoming call for which the MSC requested subscription information shall not be connected.

4.6.13.6.2 Information Elements

Send Info For Incoming Call negative response contains the following CAMEL specific information element which may be attached as an IE to any of the negative response values defined in 3GPP TS 23.018 [12]:

| Information element name Status | Descri | ption |
|---------------------------------|--------|-------|
|---------------------------------|--------|-------|

| Information element name | Status | Description |
|-----------------------------|--------|---|
| Suppression Of Announcement | | This IE indicates that announcements or tones generated as a result of unsuccessful call establishment shall be suppressed. It shall be present if it was received in the Provide Roaming Number for this call. |

4.6.13.7 Send Info For MT Reconnected Call ack

4.6.13.7.1 Description

This IF is used to instruct the MSC to continue the connection of a reconnected MT call.

4.6.13.7.2 Information Elements

| Information element name | Required | Description |
|--------------------------|----------|---|
| O-CSI | S | This IE indicates that originating CAMEL service handling applies for |
| | | the reconnected call. |
| | | It shall be present if originating CAMEL service handling applies; |
| | | otherwise it shall be absent. |
| D-CSI | S | This IE indicates that originating CAMEL dialled service handling |
| | | applies for the reconnected call. |
| | | It shall be present if originating CAMEL dialled service handling |
| | | applies; otherwise it shall be absent. |

4.6.13.8 Send Info For MT Reconnected Call negative response

4.6.13.8.1 Description

This IF is used to indicate that the reconnected MT call for which the MSC requested subscription information shall not be connected.

4.6.13.8.2 Information Elements

The negative response information element can take the following value:

- CUG reject

4.6.13.9 Send Info For Reconnected Call ack

4.6.13.9.1 Description

This IF is used to instruct the MSC to continue the connection of a reconnected MO call.

4.6.13.9.2 Information Elements

Send Info For Reconnected Call ack does not contain any information elements.

4.6.13.10 Send Info For Reconnected Call negative response

4.6.13.10.1 Description

This IF is used to indicate that the reconnected MO call for which the MSC requested subscription information shall not be connected.

4.6.13.10.2 Information Elements

The negative response information element can take the following value:

- Call barred (Operator determined barring);
- Call barred (Supplementary service barring).

4.6.14 Internal MSC information flows

4.6.14.1 Perform Call Forwarding ack

4.6.14.1.1 Description

This IF is defined in 3GPP TS 23.018 [12]; it is used to inform the MSC that Call Forwarding is taking place.

4.6.14.1.2 Information Elements

Perform Call Forwarding ack is defined in 3GPP TS 23.018 [12]. The following differences apply:

| Information element name | Status | Description |
|--------------------------|--------|--|
| Forwarded-to Number | | If the Forwarded-to Number is not available due to CAMEL handling (a Disconnect Leg IF has been received for Leg 2), then the MSC shall populate this parameter with a dummy number. |

4.6.15 gsmSCF to HLR information flows

4.6.15.1 Send Routeing Info

4.6.15.1.1 Description

This IF is defined in 3GPP TS 23.018 [12] and subclause 4.6.10.1; it is used to request information from the HLR to route a gsmSCF initiated call.

Refer to 3GPP TS 29.007 [35] for the usage of ISDN BC, ISDN LLC, ISDN HLC and MSISDN for the selection of the PLMN Basic Service.

4.6.15.1.2 Information Elements

Send Routeing Info from the gsmSCF contains the following information elements:

| Information element name | Status | Description |
|-----------------------------|--------|--|
| MSISDN | М | This IE indicates the MSISDN of the called subscriber. |
| Alerting Pattern | 0 | This IE indicates the kind of Alerting Pattern to be applied. |
| CUG Interlock | 0 | For the definition of this IE, see 3GPP TS 23.085 [22]. |
| CUG Outgoing Access | 0 | For the definition of this IE, see 3GPP TS 23.085 [22]. |
| Suppression Of Announcement | 0 | This IE indicates that announcements or tones generated as a result of |
| | | unsuccessful call establishment shall be suppressed. |
| Suppress T-CSI | М | This IE indicates that CAMEL subscription information should not be returned |
| | | in the first Send Routeing Info ack (to avoid the need for a second |
| | | interrogation). |
| Supported CAMEL Phases | М | This IE indicates the CAMEL Phases supported by the gsmSCF. |
| Offered CAMEL4 CSIs | S | This IE indicates the CAMEL phase 4 CSIs offered by the gsmSCF. This IE |
| | | shall be present when the Supported CAMEL Phases IE indicates support of |
| | | CAMEL Phase 4. |
| | | This IE is described in a table below. |
| Call Reference Number | М | This IE carries the Call Reference Number allocated for the call by the |
| | | gsmSCF. |
| GMSC Or gsmSCF Address | М | This IE is the E.164 address of the gsmSCF. |
| Call Diversion Treatment | 0 | This IE indicates whether or not the call is allowed to be forwarded on behalf |
| Indicator | | of the called party using the Call Forwarding supplementary service. |
| Pre-paging Supported | S | This IE shall be present if the gsmSCF supports pre-paging, otherwise it shall |
| | | be absent. |
| Interrogation Type | М | This IE shall contain the value "Basic Call". |

| Information element name | Status | Description |
|--------------------------------|--------|--|
| Long FTN Supported | 0 | This IE indicates that the gsmSCF supports Long Forwarded to Numbers. |
| gsmSCF Initiated Call | М | This IE indicates that the IF was originated by a gsmSCF. |
| Suppress Incoming Call Barring | 0 | This IE indicates that Incoming Call Barrings shall be suppressed for the called |
| | | party. |
| Suppress VT-CSI | 0 | This IE indicates that VT-CSI shall be suppressed. |
| ISDN BC | 0 | ISDN bearer capability. See 3GPP TS 23.018 [12]. |
| ISDN LLC | 0 | ISDN lower layer compatibility. See 3GPP TS 23.018 [12]. |
| ISDN HLC | 0 | ISDN higher layer compatibility. See 3GPP TS 23.018 [12]. |
| Suppress MT SS | 0 | This IE indicates the MT supplementary services that shall be suppressed for |
| | | the called party. |

Offered CAMEL4 CSIs contains the following information elements:

| Information element name | Status | Description |
|--------------------------|--------|---|
| O-CSI | S | This IE indicates the offer of CAMEL phase 4 O-CSI. |
| D-CSI | S | This IE indicates the offer of CAMEL phase 4 D-CSI. |
| T-CSI | S | This IE indicates the offer of CAMEL phase 4 T-CSI. |

4.6.16 HLR to gsmSCF information flows

4.6.16.1 Send Routeing Info ack

4.6.16.1.1 Description

This IF is described in subclause 4.6.9.1; it is used by the HLR to transfer the requested routeing information to the gsmSCF.

4.6.16.2 Send Routeing Info negative response

4.6.16.2.1 Description

This IF is described in 3GPP TS 23.018 [12]; it is used by the HLR to indicate that the routeing information is not available.

4.7 Interaction with supplementary services

When the gsmSCF initiates a call to a subscriber, the gsmSCF can indicate to the HLR the MT supplementary services that shall be suppressed for this call.

4.7.1 Line identification

For a call subject to CAMEL control, the gsmSCF shall have the option to send the Calling Party Restriction Indicator to the gsmSSF. This information element will be sent to the MSC and shall indicate whether the CLI Presentation Indicator present in the Calling Party Number shall be set by CAMEL action to Restricted.

4.7.2 Call forwarding services

4.7.2.1 Registration of Call Forwarding

The functional behaviour for the registration of the Call Forwarding supplementary service is defined in 3GPP TS 23.082 [20]. The procedure specific to CAMEL is defined in this subclause:

- CAMEL_Check_CF_Interaction.

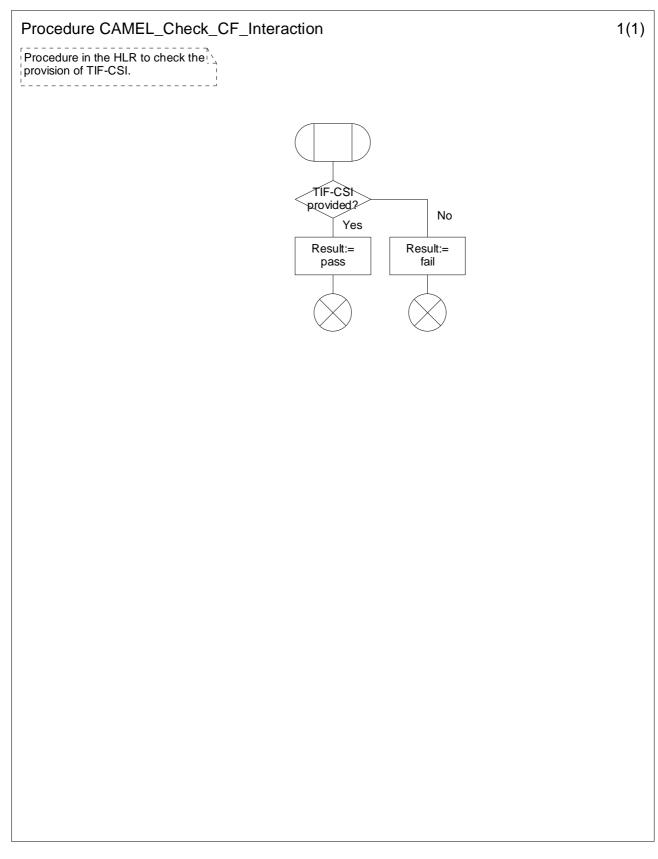


Figure 4.120-1: Procedure CAMEL_Check_CF_Interaction (sheet 1)

4.7.2.2 Invocation of Call Forwarding

The functional behaviour for the invocation of the Call Forwarding supplementary service is defined in 3GPP TS 23.018 [12] and 3GPP TS 23.082 [20]. The following additional requirements apply.

When Call Forwarding is invoked for a CAMEL subscriber with O-CSI, the gsmSSF shall send the FTN to the gsmSCF in the format in which it was received from the HLR. When Call Forwarding is invoked for a CAMEL subscriber with D-CSI or if an N-CSI is present in the forwarding MSC, then the FTN shall be treated as defined in subclause 4.2.1.2.2.

If the Service Interaction Indicators Two parameter was included in the Initial Address Message, the Continue With Argument information flow or the Connect message, the appropriate indicator shall be applied for the forwarded call.

An HLR shall not send an FTN which is not in international format to a GMSC which does not support CAMEL phase 2, i.e. if the HLR is handling a request from a GMSC for routeing information and the forwarded-to number is registered in a format other than international, the service logic in the HLR shall behave as if the call forwarding is provisioned but not registered.

4.7.2.3 Invocation of Call Deflection

The functional behaviour for the invocation of the Call Deflection supplementary service is defined in 3GPP TS 23.018 [12] and 3GPP TS 23.072 [16]. The following additional requirements apply.

When Call Deflection is invoked by a CAMEL subscriber with O-CSI, the gsmSSF shall send the DTN to the gsmSCF in the format in which it was received from the MS. When Call Deflection is invoked by a CAMEL subscriber with D-CSI or if a N-CSI is present in the VMSC, then the DTN shall be treated as defined in subclause 4.2.1.2.2.

If the Service Interaction Indicators Two parameter was included in the Initial Address Message, the Continue With Argument information flow or the Connect information flow, the appropriate indicator shall be applied for the deflected call.

4.7.3 Call Barring services

When a CAMEL subscriber with O-CSI and TIF-CSI attempts to activate a conditional call barring service (BOIC,BOIC-exHC), the HLR shall not check the interactions with call forwarding.

When the gsmSCF initiates a call to a subscriber, the gsmSCF can indicate to the HLR that incoming call barrings shall be suppressed for this call.

When the gsmSCF creates an additional call leg in an existing call, the gsmSCF can indicate to the VLR (via the gsmSSF and MSC) that outgoing call barrings shall be suppressed for this call leg.

4.7.4 Closed User Group

For a CUG subscriber with CAMEL services:

- The HLR shall store (and transfer to the VLR) the necessary subscriber data to ensure that the served subscriber is not unnecessarily prevented by CUG constraints from originating calls.
- The HLR shall store the necessary subscriber data to ensure that the served subscriber is not unnecessarily prevented by CUG constraints from receiving calls.

For an MO, MF or TO call, the CUG information for that call shall be sent to the gsmSCF in the Initial DP information flow.

If the gsmSCF returns a Continue information flow, the call shall continue with the original CUG information unchanged.

If the gsmSCF returns a Connect or Continue With Argument information flow, the CUG handling in table 4.7 applies.

Table 4.7: CUG handling on receipt of Connect or Continue With Argument for an MO, MF or TO call

| CUG parameters in information flow | Handling |
|---------------------------------------|--|
| Non-CUG call (note 1) | Remove CUG information for the call and continue as a non-CUG call |
| CUG information (note 2) | Call shall continue with modified CUG information |
| No CUG information | Call shall continue with original CUG information |

| CUG parameters in information flow | Handling | |
|--|----------|--|
| NOTE 1: Received in Service Interaction Indicators Two IE. | | |
| NOTE 2: CUG information consists of at least one of CUG Interlock Code and | | |
| Outgoing Access Indicator. | | |

For an MT call which is to be routed to the terminating subscriber, the CUG information shall be extracted from the Send Routeing Information ack and sent to the gsmSCF in the Initial DP, but the gsmSCF shall not have the ability to change the CUG information for the call.

For an VT call which is to be routed to the terminating subscriber, the CUG information shall be extracted from the incoming ISUP IAM and sent to the gsmSCF in the Initial DP, but the gsmSCF shall not have the ability to change the CUG information for the call.

For an MT or VT call which is subject to CAMEL forwarding, the gsmSCF shall return a Connect information flow and the CUG handling in table 4.7 applies.

5 USSD to/from gsmSCF

5.1 Architecture

5.1.1 Functional Entities used for CAMEL

This subclause describes the functional architecture needed to support CAMEL handling of USSD to/from gsmSCF. The functional model of USSD in an HLR that supports CAMEL is shown in figure 5.1. The phase 2 USSD handler is defined in 3GPP TS 23.090 [24]. Phase 1 USSD information flows may be relayed from the HLR to the gsmSCF. CAMEL introduces a "CAMEL USSD application" which is invoked by the USSD handler. The CAMEL USSD functional entities and application behaviour is specified in this subclause.

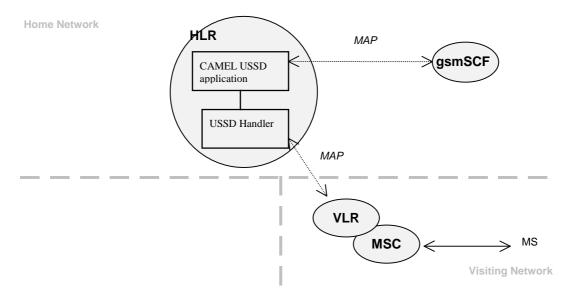


Figure 5.1: Handling of USSD to and from a CAMEL subscriber

HLR: The HLR stores for subscribers requiring CAMEL support the information relevant to the current subscription regarding U-CSI. The UG-CSI is stored as global data applicable to all subscribers. The U-CSI and the UG-CSI are stored in the HLR only.

gsmSCF: see subclause 3.1.

5.1.2 Interfaces defined for CAMEL

This subclause describes the different interfaces applicable to CAMEL. It specifies on a high level the functions specific to CAMEL.

5.1.2.1 gsmSCF - HLR interface

This interface is used for USSD information flows, both for gsmSCF-initiated dialogues and MS-initiated dialogues (relayed via HLR). It is a network operator option whether to support or not USSD information flows on this interface.

5.2 Description of CAMEL Subscriber Data

5.2.1 USSD CAMEL Subscription Information (U-CSI)

The subscription information specified in this subclause is for information only.

This subclause defines the contents of the USSD CAMEL Subscription Information (U-CSI). The U-CSI consists of a list of pairs of the following two parameters.

5.2.1.1 Service Code

Service code for a specific application in a gsmSCF which interacts with the user by USSD.

5.2.1.2 gsmSCF address

Address to be used to access the gsmSCF for a particular subscriber and a particular service code. The address shall be an E.164 number to be used for routeing.

5.3 Content of the USSD General CAMEL Service Information (UG-CSI)

The service information specified in this subclause is for information only.

This subclause defines the contents of the USSD General CAMEL Service Information (UG-CSI). The allocation of the UG-CSI is independent from a particular subscriber.

The UG-CSI consists of a list of pairs of the following two parameters.

5.3.1 Service Code

Service code for a specific application in a gsmSCF which interacts with the user by USSD.

5.3.2 gsmSCF address

Address to be used to access the gsmSCF for a particular service code. The address shall be an E.164 number to be used for routeing.

5.4 Procedures

5.4.1 MS Initiated USSD

For the behaviour of the USSD handler in HLR when receiving a MS initiated USSD see 3GPP TS 23.090 [24].

When the USSD handler has determined that the service code present in the received USSD does not indicate that an USSD application in the HLR shall be invoked it shall route the USSD to the USSD application specific for CAMEL, i.e. the CAMEL USSD application.

The procedure at the CAMEL USSD application at the HLR is implementation dependent. The following text describes a recommended procedure.

The CAMEL USSD application shall check the U-CSI data assigned to the specific subscriber. If the service code is present in the U-CSI the USSD is routed to the gsmSCF given by the gsmSCF address stored against the service code in the U-CSI.

If the service code is not present in the U-CSI (or the subscriber does not have U-CSI defined) then the CAMEL USSD application shall check the UG-CSI data assigned to the HLR. If the service code is present in the UG-CSI then the USSD is routed to the gsmSCF given by the gsmSCF address stored against the service code in the UG-CSI.

If the service code is not present in U-CSI or UG-CSI an error (unknown application) is returned to the USSD handler.

5.4.2 gsmSCF Initiated USSD

The HLR may at any time receive a USSD information flow from the gsmSCF. If the subscriber can be contacted, the HLR shall set up a transaction to the VLR and forward the information flow unchanged. Any further information exchange between the gsmSCF and MSC shall be transparent to the VLR and the HLR. When one transaction is released, the HLR shall release the other. If an error is received from the MSC, the VLR shall release the transaction to the HLR and the HLR shall release the transaction to the gsmSCF.

5.5 Description of information flows

This subclause contains the detailed description of the information flows used by CAMEL for USSD handling.

Each Information Element (IE) is marked as Mandatory (M), Conditional (C), Specific conditions (S) or Optional (O) in the "Status" column.

An 'M' IE shall always be included. A 'C' IE shall be included if the sending entity has the necessary information to populate the IE. The conditions for the inclusion of an 'S' IE are shown in the 'Description' column of the definition table. An 'O' IE may be included or omitted as required by the service logic. This categorization is a functional classification, i.e. it defines the requirements for the stage 2 information. It is not a stage 3 classification to be used for the ASN.1 syntax of the protocol.

The following principles apply for the handling of the IEs by the receiving entity:

- The gsmSCF may silently discard any IE which it does not functionally support.
- The HLR shall return an error if it does not functionally support an IE which it receives.

Details of errors and exceptions to these rules are specified in are specified in 3GPP TS 29.002 [34].

5.5.1 gsmSCF to HLR information flows

5.5.1.1 Unstructured SS Request

5.5.1.1.1 Description

This IF is used for the gsmSCF to request data from the MS via the HLR.

5.5.1.1.2 Information Elements

| Information element name | Status | Description |
|--------------------------|--------|--|
| USSD String | М | This IE contains the string that will be sent to the MS. |
| Data Coding Scheme | М | This IE indicates the characteristics of the USSD string. |
| IMSI | S,E | This IE identifies the subscriber for which the information is requested. It shall be present if this IF is the first IF in a USSD dialogue, otherwise it shall be absent. |
| MSISDN | S,E | This IE identifies the subscriber for which the information is requested. It shall be present if this IF is the first IF in a USSD dialogue, otherwise it shall be absent. |

| Information element name | Status | Description |
|--------------------------|--------|---|
| Alerting Pattern | 0 | This IE indicates an alerting pattern to be sent to the MS. |

5.5.1.2 Unstructured SS Notify

5.5.1.2.1 Description

This IF is used for the gsmSCF to send data to the MS via the HLR.

5.5.1.2.2 Information Elements

| Information element name | Status | Description |
|--------------------------|--------|--|
| USSD String | М | This IE contains the string that will be sent to the MS. |
| Data Coding Scheme | Μ | This IE indicates the characteristics of the USSD string. |
| IMSI | S,E | This IE identifies the subscriber for which the information is requested. It shall be present if this IF is the first IF in a USSD dialogue, otherwise it shall be absent. |
| MSISDN | S,E | This IE identifies the subscriber for which the information is requested. It shall be present if this IF is the first IF in a USSD dialogue, otherwise it shall be absent. |
| Alerting Pattern | 0 | This IE indicates an alerting pattern to be sent to the MS. |

5.5.1.3 Process Unstructured SS Data ack

5.5.1.3.1 Description

This IF is used for the gsmSCF to send the response to the MS via the HLR for the MS initiated IF.

5.5.1.3.2 Information Elements

The following information element is required:

| Information element name | Status | Description |
|--------------------------|--------|--|
| SS User Data | С | This IE contains the string that will be sent to the MS. |

5.5.1.4 Process Unstructured SS Request ack

5.5.1.4.1 Description

This IF is used for the gsmSCF to send the response to the MS via the HLR for the MS initiated IF.

5.5.1.4.2 Information Elements

| Information element name | Status | Description |
|--------------------------|--------|---|
| USSD String | S | This IE contains the string that will be sent to the MS. It shall be present if the |
| | | Data Coding Scheme is present; otherwise it shall be absent. |
| Data Coding Scheme | S | This IE indicates the characteristics of the USSD string. It shall be present if |
| | | the Data Coding Scheme is present; otherwise it shall be absent. |

5.5.2 HLR to gsmSCF information flows

5.5.2.1 Unstructured SS Request ack

5.5.2.1.1 Description

This IF is used for the MS to send to the gsmSCF via the HLR for the gsmSCF initiated IF.

5.5.2.1.2 Information Elements

| Information element name | Status | Description |
|--------------------------|--------|---|
| USSD String | С | This IE contains the string that will be sent to the gsmSCF. It shall be present |
| | | if the Data Coding Scheme is present; otherwise it shall be absent. |
| Data Coding Scheme | С | This IE indicates the characteristics of the USSD string. It shall be present if the Data Coding Scheme is present; otherwise it shall be absent. |

5.5.2.2 Unstructured SS Notify ack

5.5.2.2.1 Description

This IF is used for the MS to via the HLR acknowledge to the gsmSCF that the notification was received.

5.5.2.2.2 Information Elements

This IE contains no information element.

5.5.2.3 Process Unstructured SS Data

5.5.2.3.1 Description

This IF is used for the MS to request data from gsmSCF via the HLR.

5.5.2.3.2 Information Elements

| Information element name | Status | Description | |
|--------------------------|--------|--|--|
| SS User Data | М | This IE contains the string that was received from the MS. | |

5.5.2.4 Process Unstructured SS Request

5.5.2.4.1 Description

This IF is used for the MS to request data from the gsmSCF via the HLR.

5.5.2.4.2 Information Elements

| Information element name | Status | Description |
|---------------------------|--------|--|
| USSD String | М | This IE contains the string that will be sent to the gsmSCF, including the |
| - | | Service Code. |
| Data Coding Scheme | М | This IE indicates the characteristics of the USSD string |
| IMSI | М | This IE identifies the subscriber. |
| MSISDN | S | This IE contains the basic MSISDN of the subscriber who has requested the |
| | | USSD IF. This IE is used as an operator option. |
| Originating Entity Number | Μ | This IE identifies the functional entity initiating the information flow. |
| | | In this case, this shall be the address of the HLR. |

5.5.2.5 Begin Subscriber Activity

5.5.2.5.1 Description

This IF is used by the HLR to start subscriber activity towards the gsmSCF for USSD purposes.

5.5.2.5.2 Information Elements

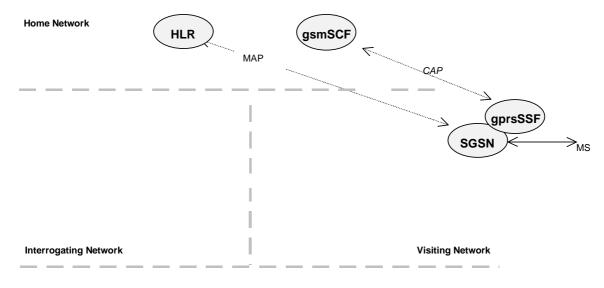
| Information element name | Status | Description |
|---------------------------|--------|---|
| IMSI | М | This IE identifies the subscriber. |
| Originating Entity Number | | This IE identifies the functional entity initiating the subscriber activity. In this case, this shall be the address of the HLR. |

6 GPRS interworking

6.1 Architecture

6.1.1 Functional Entities used for CAMEL

This subclause describes the functional architecture needed to support GPRS interworking for CAMEL. Figure 6.1 shows the functional entities involved in a GPRS session requiring CAMEL support. The architecture is applicable to the third phase of CAMEL or higher.



Home/Interrogating/Visiting Network

Figure 6.1: Functional architecture for support of CAMEL

HLR: For subscribers requiring CAMEL support, the HLR stores the information relevant to the current subscription GPRS-CSI.

SGSN: When processing GPRS Attach requests or Inter-SGSN Routeing Area Updates for subscribers requiring CAMEL support, the SGSN receives a GPRS-CSI from the HLR, indicating the SGSN to request instructions from the gprsSSF. The SGSN monitors on request the GPRS events and informs the gprsSSF of these events during processing, enabling the gprsSSF to control the execution of the GPRS session or individual PDP contexts in the SGSN.

gprsSSF: see subclause 3.1.

gsmSCF: see subclause 3.1.

6.1.2 Interfaces defined for CAMEL

6.1.2.1 SGSN - gprsSSF interface

This is an internal interface. The interface is described in the present document to make it easier to understand the handling of DPs (arming/disarming of DPs, DP processing etc.).

6.1.2.2 gprsSSF - gsmSCF interface

This interface is used by the gsmSCF to control a GPRS session or individual PDP Context in a certain gprsSSF. GPRS dialogues between the gprsSSF and the gsmSCF on this interface are opened as a result of the gprsSSF sending a request for instructions to the gsmSCF. A GPRS dialogue is composed of a sequence of TC dialogues linked together by the same reference. The GPRS dialogue handler allows the TC dialogue handling.

6.1.2.3 HLR - SGSN interface

This interface is used to send CAMEL related subscriber data to a visited GPRS network, e.g. GPRS-CSI.

6.2 Detection Points (DPs)

6.2.1 Definition and description

GPRS events may be made visible to the gsmSCF. The DPs are the points in association at which these events are detected. The DPs for GPRS Session and PDP Context are described in subclause 6.4.2 and subclause 6.4.3.

A DP can be armed in order to notify the gsmSCF that the GPRS event was encountered, and to allow the gsmSCF to influence subsequent handling of the GPRS Session, or the PDP Context. If the DP is not armed, the processing entity continues the processing without gsmSCF involvement at this DP.

Three different types of DPs are identified:

- Trigger Detection Point-Request (TDP-R): This detection point is statically armed and may initiate a CAMEL control relationship. This CAMEL control relationship is within a new GPRS dialogue. When the GPRS event is encountered and reported, processing is suspended.
- Event Detection Point- Request (EDP-R): This detection point is dynamically armed within the context of a CAMEL control relationship. When the GPRS event is encountered, and reported, processing is suspended and the gprsSSF waits for instructions from the gsmSCF.
- Event Detection Point-Notification (EDP-N): This detection point is dynamically armed within the context of a CAMEL control relationship. When the GPRS event is encountered and reported, processing is not suspended.

Arming/disarming mechanism:

A DP may be statically armed or dynamically armed. The following arming rules apply:

- DPs for GPRS Session and PDP Context are statically armed as a result of the GPRS-CSI analysis in the SGSN.
- DPs may be dynamically armed by the gsmSCF within the context of a CAMEL control relationship. In scenario 1 which is described in the subclause 6.4.4.1, PDP context related DPs may be armed as generic DP or as non-generic DP.

The following disarming rules apply:

- A statically armed DP is disarmed when the GPRS-CSI is withdrawn in the HLR. Only TDP-Rs can be disarmed using this mechanism.
- If the GPRS Session is released, then all EDPs related to the GPRS Session are disarmed.
- If a PDP context is released, then all non-generically armed EDPs related to that PDP context are disarmed.

- If a non-generically armed EDP is met, then EDPs for the GPRS Session or that PDP Context are disarmed, in accordance with the implicit disarming rule (see subclause 6.4.6).
- Armed EDPs may be explicitly disarmed by the gsmSCF by means of the Request Report BCSM Event information flow.

6.2.2 Relationship, DP processing rules and GPRS dialogue

A relationship between the State Models (in the gprsSSF) and the gsmSCF for the purpose of operator specific service processing is considered to be a CAMEL relationship. There are two types of CAMEL relationships: monitor relationship and control relationship.

- A CAMEL control relationship: the gsmSCF is able to influence the GPRS Session/PDP Context via the relationship for the given state model.
- A CAMEL monitor relationship: the gsmSCF is not able to influence the GPRS Session/PDP Context via the relationship for the given state model.

A control relationship persists as long as there is one or more EDP-R armed for this instance of the state model, or if the gprsSSF is in the state Waiting For Instruction for this instance of state model.

A control relationship changes to a monitor relationship if the conditions for a control relationship are no longer fulfilled and one or more EDP-N is armed or one or more Apply Charging Report GPRS is outstanding for this instance of the state model. If no EDP-Ns are armed and no Apply Charging Reports GPRS are outstanding for this instance of the state model, the relationship terminates.

A GPRS dialogue exists between gprsSSF and gsmSCF if at least one of the following conditions is fulfilled:

- There is at least one EDP armed,
- At least one report is pending,
- gprsSSF is in state Waiting_For_Instructions.

6.3 Description of CAMEL Subscriber Data

6.3.1 GPRS CAMEL Subscription Information (GPRS-CSI)

This subclause defines the contents of the GPRS CAMEL Subscription Information.

6.3.1.1 gsmSCF Address

Address to be used to access the gsmSCF for a particular subscriber. The address shall be an E.164 number to be used for routeing.

6.3.1.2 Service Key

The Service Key identifies to the gsmSCF the service logic that shall apply.

6.3.1.3 Default GPRS Handling

The Default GPRS Handling indicates whether the GPRS session or PDP context shall be released or continued as requested in case of error in the gprsSSF to gsmSCF dialogue.

6.3.1.4 TDP List

The TDP List indicates on which detection point triggering shall take place.

6.3.1.5 CAMEL Capability Handling

CAMEL Capability Handling indicates the phase of CAMEL which is asked by the gsmSCF for the service.

6.3.1.6 CSI state

The CSI state indicates whether the GPRS-CSI is active or not.

6.3.1.7 Notification flag

The notification flag indicates whether the change of the GPRS-CSI shall trigger Notification on Change of Subscriber Data or not.

6.3.2 gsmSCF address list for CSI

The gsmSCF address list contains a list of gsmSCF addresses to which Notification on Change of Subscriber Data is to be sent. This list is common to all CSI.

6.4 Description of CAMEL State Models

GPRS can support multiple PDP contexts simultaneously for an attached subscriber, requiring the behaviour of a GPRS session to be modelled by two state models, one for the attach/detach procedures (GPRS Attach/Detach State Model) and the other for modelling individual PDP Contexts (GPRS PDP Context State Model).

6.4.1 General Handling

The GPRS State Model is used to describe the actions in an SGSN during processing of a GPRS session or PDP Contexts.

The GPRS State Model identifies the points in basic GPRS processing when Operator Specific Service (OSS) logic instances (accessed through the gsmSCF) are permitted to interact with basic GPRS control capabilities.

Figure 6.2shows the components that have been identified to describe a GPRS State Model.

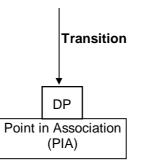
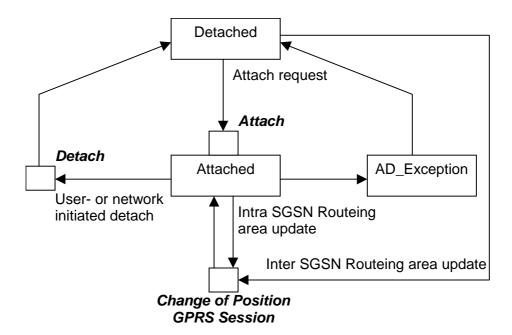


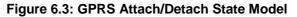
Figure 6.2: GPRS State Model Components

6.4.2 GPRS Attach/Detach State Model

The GPRS Attach/Detach State Model is used to model the behaviour of the GPRS attach/detach procedures.

When encountering a DP the Attach/Detach State Model processing is suspended at the DP and the SGSN indicates this to the gprsSSF which determines what action, if any, shall be taken in case the DP is armed.





| CAMEL Detection Point | DP Type | Description | | |
|--|--|--|--|--|
| DP Attach | TDP-R | A request to attach is received. | | |
| DP Change of Position GPRS Session | TDP-R ¹⁾ , EDP-N | Routeing Area Update is accepted. | | |
| DP Detach EDP-N, EDP- | | A detach request is received either from the MS, the SGSN or a 'Cancel Location' received from HLR or Inter SGSN Routeing update occurred in the old SGSN. | | |
| (provided that this DF Change of Position G | is statically armed in PRS Session is repo | nted as TDP-R in the case of Inter-SGSN Routeing Area Update n GPRS-CSI). orted as EDP-N in the case of Intra-SGSN Routeing Area Update ed by the Service Logic). | | |

6.4.2.1 Description of the Attach/Detach model (PIAs)

This subclause describes the model for the attach and detach a GPRS session in the SGSN. For each PIA a description can be found of the entry events, actions and exit events.

6.4.2.1.1 Detached

Entry events:

- Detach (user or network initiated) and clearing of a previous GPRS session.
- Processing of exceptional conditions.

Actions:

- Interface is idled.
- Attach request is received from MS containing the IMSI/P-TMSI and the type of attach requested and, the identity of the MS is established (IMSI) (DP Attach), or Inter-SGSN Routeing Area Update Request is accepted (DP Change of Position GPRS Session).
- Information being analyzed, e.g. GPRS-CSI is analyzed.

Exit events:

- GPRS-CSI is analyzed (DP Attach or DP Change of Position GPRS Session).

6.4.2.1.2 Attached

Entry events:

- GPRS-CSI is analyzed (DP Attach).

Actions:

- MM contexts are established at the MS and the SGSN.

Exit events:

- A GPRS Detach request is received from the MS or from the network (DP Detach).
- Intra-SGSN Routeing Area Update is accepted (DP Change of Position GPRS Session).
- An exception is encountered.

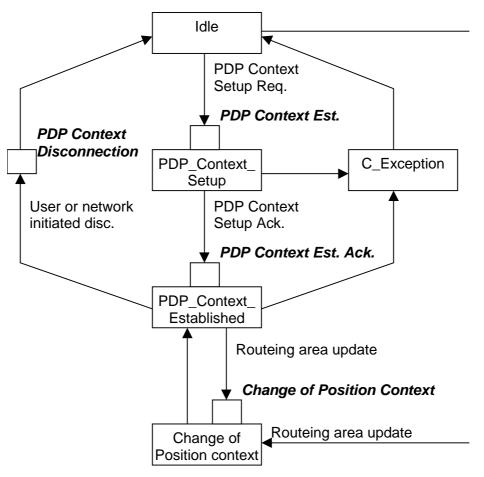
The GPRS Attach/Detach State Model shall only have one or more GPRS PDP Context State Models associated with it when in the Attached state. A GPRS PDP Context State Model cannot exist without its associated GPRS Attach/Detach State Model being in the Attached state. Closure of the GPRS Attach/Detach State Model via a detach will result in the idling of all associated GPRS PDP Context State Models and the release of the associated GPRS PDP Contexts.

It shall not be necessary to trigger a relationship from the GPRS Attach/Detach State Model to the gsmSCF in order for triggering to occur in an associated GPRS PDP Context State Model. However, in this latter case a GPRS Attach/Detach State Model shall still exist at the SGSN. This is so that CSE-initiated detach events sent within a given GPRS PDP Context relationship shall result in the GPRS Attach/Detach State Model transiting to the Detached state. As noted above, in this state no PDP Contexts can exist and so all associated GPRS PDP Context State Models will transit to state Idle.

6.4.3 GPRS PDP Context State Model

The GPRS PDP Context State Model is used to model the behaviour for the GPRS PDP Context procedures. There is one PDP Context State Model per GPRS PDP context.

When encountering a DP the PDP Context State Model processing is suspended at the DP and the SGSN indicates this to the gprsSSF which determines what action, if any, shall be taken in case the DP is armed.



| Figure 6.4: | GPRS | PDP | Context | State | Model |
|--------------|-------|-----|---------|--------|--------|
| 1 iyure 0.4. | GEINO | ΓυΓ | CONCEAL | Juaite | WIUUEI |

| CAMEL Detection Point | DP Type | Description | | | |
|---|---|--|--|--|--|
| DP PDP Context Establishment | TDP-R ¹⁾ , EDP-R, EDP-N | Activate PDP Context request is received from the MS. | | | |
| DP PDP Context Establishment Acknowledgement | TDP-R ²⁾ , EDP-R, EDP-N | Create PDP Context response is received from the GGSN. | | | |
| DP PDP Context Disconnection | EDP-N, EDP-R | Deactivate PDP Context Request is received from the MS, Delete PDP Context request is received from the GGSN. Inter SGSN Routeing update occurred in old SGSN. | | | |
| DP Change of Position Context TDP-R ³⁾ , EDP-N, Routeing Area Update is accepted. EDP-R | | | | | |
| GPRS-CSI) if there is reported as EDP-R or | IOTE 1: The PDP Context Establishment shall be reported as TDP-R (provided that this DP is statically armed in GPRS-CSI) if there is no relationship with the gsmSCF. If there is a relationship with the gsmSCF it shall be reported as EDP-R or EDP-N if armed so. | | | | |
| statically armed in GP | IOTE 2: The PDP Context Establishment Acknowledgement shall be reported as TDP-R (provided that this DP is statically armed in GPRS-CSI) if there is no relationship with gsmSCF. If there is a relationship with the gsmSCF, it shall be reported as EDP-R or EDP-N if armed so. | | | | |
| that this DP is statical Change of Position Co (provided that this DP Change of Position Co | o | | | | |

6.4.3.1 Description of the PDP Context model (PIAs)

This subclause describes the model for PDP Context State Model in the SGSN. For each PIA a description can be found of the entry events, actions and exit events.

6.4.3.1.1 Idle

Entry events:

- Deactivation (user or network initiated) and clearing of a previous PDP Context.
- Processing of exceptional conditions.

Actions:

- Interface is idled.
- Activate PDP Context request is received from MS (containing NSAPI, PDP Type, PDP Address, Access Point Name, QoS Requested, PDP Configuration Options), or Inter-SGSN Routeing Area Update is accepted (DP Change of Position Context).
- Information being analyzed, e.g. GPRS-CSI is analyzed.

Exit events:

- GPRS-CSI is analyzed (DP PDP Context Establishment or DP Change of Position Context, new SGSN).

6.4.3.1.2 PDP Context Setup

Entry events:

- GPRS-CSI is analyzed (DP PDP Context Establishment).

Actions:

- APN and GGSN selection procedure is performed for a primary PDP context as specified in Annex A of 3GPP TS 23.060 [15]. APN and GGSN selection procedure is not performed for a secondary PDP context.
- Access Point Name is verified against the subscription. If the gsmSCF has provided an Access Point Name then the Access Point Name provided by the gsmSCF is checked against the subscription. For details refer to 3GPP TS 23.060 [15] Annex A.
- The operator determined barring category "Barring of all Packet Oriented Services " is checked and invoked if necessary.
- The operator determined barring category "Barring of Packet Oriented Services from access points that are within the HPLMN whilst the subscriber is roaming in a VPLMN" is checked and invoked if necessary.
- The operator determined barring category "Barring of Packet Oriented Services from access points that are within the roamed to VPLMN" is checked and invoked if necessary.
- The SGSN ensures that an already active PDP context is not reactivated.
- GGSN address is derived from the Access Point Name by interrogation of a DNS. The Access Point Name consists of a Network Identifier and an Operator Identifier.
- Create PDP Context Request is sent to the GGSN.

Exit events:

- Create PDP Context Response is received from the GGSN (DP PDP Context Establishment Acknowledgement).
- An exception is encountered.

6.4.3.1.3 PDP Context Established

Entry events:

- GPRS-CSI is analyzed (DP PDP Context Establishment Acknowledgement or DP Change of Position Context).

Actions:

- PDP context is established at the MS and the SGSN.

Exit events:

- Deactivation of the PDP Context is received from the MS or the GGSN, or is due to an inter SGSN routing area update (DP PDP Context Disconnection, old SGSN).
- Intra-SGSN Routeing Area Update Request is received from the MS (DP Change of Position Context).
- Inter-SGSN Routeing Area Update (DP Change of Position Context, new SGSN).
- An exception is encountered.

6.4.3.1.4 Change of Position Context

Entry events:

- Inter SGSN Routing Area update accepted (new SGSN).
- Intra SGSN Routeing Area update request received from the MS.

Actions:

- PDP Context (containing NSAPI, PDP Type, PDP Address, Access Point Name, QoS Requested, PDP Configuration Options) is reestablished in case of Inter-SGSN Routeing Area update accepted (new SGSN).
- Intra SGSN Routeing Area updated.

Exit events:

- reestablishement of the PDP context at the new SGSN and return to PDP context established in case of inter SGSN Routeing Area update accepted in new SGSN (PIA PDP context established).
- Routeing Area update completed in case of intra SGSN Routeing Area update (PIA PDP context established).

6.4.4 GPRS CAMEL Scenarios

Two different scenarios are applicable for CAMEL control of GPRS.

Scenario 1:

Scenario 1 allows CAMEL control of the GPRS session and of multiple PDP contexts related to this session within a single GPRS dialogue.

Scenario 2:

Scenario 2 allows CAMEL control of single PDP contexts. Multiple PDP contexts are controlled in this scenario via multiple GPRS dialogues.

Scenario 1 and scenario 2 are mutually exclusive, i.e. it is not possible to use both for one GPRS session at the same time in one SGSN. A GPRS session is involved in GPRS CAMEL at one moment in time either by using scenario 1 or by using possible multiple instances of scenario 2. GPRS sessions in different SGSNs are independent from a CAMEL perspective.

6.4.4.1 GPRS CAMEL Scenario 1

Scenario 1 allows CAMEL control of the GPRS session and of multiple PDP contexts related to this session within a single GPRS dialogue (Session dialogue).

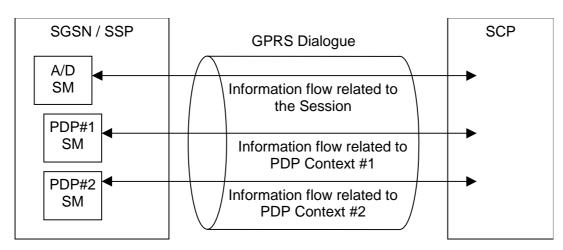


Figure 6.5: GPRS CAMEL Scenario 1

A GPRS dialogue in scenario 1 always consists of one GPRS Attach/Detach State Model and optionally of additional multiple GPRS PDP Context State Models related to the Attach/Detach State Model for the GPRS session. There is at most one GPRS Attach/Detach State Model per non idle GPRS session in one SGSN and at most one PDP Context State Model per active GPRS PDP context in one SGSN. The various PDP Context State Models are treated independently of each other.

The GPRS dialogue and the relationship between the GPRS Attach/Detach State Model and the gsmSCF are always initiated using the TDPs of the GPRS Attach/Detach State Model.

The gsmSCf requests further control or monitoring of individual GPRS PDP contexts using the Request Report GPRS Event information flow. To be informed about new individual PDP contexts the gsmSCF arms the DP 'PDP Context Establishment' or the DP 'PDP Context Establishment Acknowledgement' generically, i.e. without a PDP ID, as an EDP. To be informed about the handed over PDP contexts the gsmSCF arms the DP 'Change of Position Context' generically as an EDP-N or EDP-R.

Each GPRS PDP context is identified by a PDP ID. The PDP ID is assigned by the SGSN during PDP context establishment. The PDP ID is unique within one GPRS dialogue. The Request Report GPRS Event information flows to control new or handed over PDP contexts do not include a PDP ID. There is no 'PDP ID' related to the GPRS Attach/Detach State Model.

The PDP Id is reported to the gsmSCF in the first event notification for that PDP context.

6.4.4.2 GPRS CAMEL Scenario 2

Scenario 2 allows CAMEL control of single PDP contexts. Multiple PDP contexts are controlled in this scenario via multiple GPRS dialogues (PDP Context dialogues).

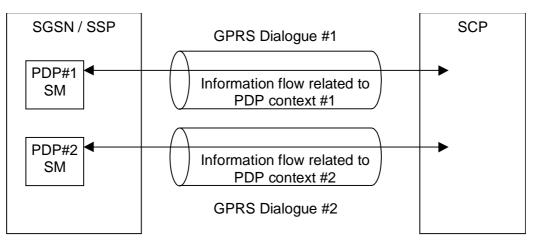


Figure 6.6: GPRS CAMEL Scenario 2

A GPRS dialogue in scenario 2 consists of a single GPRS PDP Context State Model. There is no GPRS Attach/Detach State Model involved in this scenario. There is at most one PDP Context State Model per active GPRS PDP context in one SGSN.

There might be multiple GPRS dialogues in scenarios 2 for one GPRS session, each of the dialogues controlling a single GPRS PDP context. The various GPRS dialogues are independent of each other.

The GPRS dialogue and the relationship between the GPRS PDP Context State Model and the gsmSCF are always initiated using the TDPs for the GPRS PDP Context State Model.

Control of further individual GPRS PDP contexts in the same GPRS dialogue as in scenario 1 is not possible. There are no PDP IDs in this scenario.

6.4.5 SGSN Routeing Area Update

6.4.5.1 Intra-SGSN Routeing Area Update

Intra-SGSN Routeing Area Update will be detected via the DP 'Change of Position GPRS Session' for the session using the GPRS Attach/Detach State Model and via the DPs 'Change of Position Context' for the individual PDP contexts using the GPRS PDP Context State Models.

It will be reported via an EDP-N if the necessary EDP-N is armed.

6.4.5.2 Inter-SGSN Routeing Area Update

Inter-SGSN Routeing Area Update from the old SGSN to the new SGSN will be detected via the DP 'Change of Position GPRS Session' for the session using the GPRS Attach/Detach State Model and via the DPs 'Change of Position Context' using the GPRS PDP Context State Models for the individual PDP contexts which have been handed over.

Scenario 1:

Inter-SGSN Routeing Area Update from the old SGSN to the new SGSN will be detected in the new SGSN via the DP 'Change of Position GPRS Session' for the session using the GPRS Attach/Detach State Model and in the new SGSN via the DPs 'Change of Position Context' using the GPRS PDP Context State Models for the individual PDP contexts which have been handed over.

In this scenario the DP 'Change of Position GPRS Session' is armed as a TDP-R. If the Routeing Area Update is accepted the gprsSSF reports this TDP-R to the gsmSCF using the Initial DP GPRS information flow. To be informed about new PDP contexts the gsmSCF arms the DP 'PDP Context Establishment' or the DP 'PDP Context Establishment Acknowledgement' generically as EDP-R or EDP-N. The DPs 'Change of Position Context' for the PDP contexts which have been handed over will be reported with all necessary information to the gsmSCF when the gprsSSF is continued, i.e. it is not longer waiting for instructions. Contexts which are not continued in the new SGSN are not reported. The EDPs for new PDP contexts are reported as usual.

The Detach in the old SGSN is reported to the gsmSCF, provided this event is armed. All outstanding reports in the old SGSN are sent to the gsmSCF and all open CDRs are closed.

Scenario 2:

Inter-SGSN Routeing Area Update from the old SGSN to the new SGSN will be detected in the new SGSN via the DPs 'Change of Position Context' using the GPRS PDP Context State Models for the individual PDP contexts which have been handed over.

In this scenario the DP 'Change of Position Context' is armed as TDP-R. If the Routeing Area Update is accepted the gprsSSF reports these TDP-Rs PDP contexts which have been handed over to the gsmSCF using the Initial DP GPRS information flows in multiple GPRS dialogues.

The PDP Context Disconnection in the old SGSN is reported to the gsmSCF, provided this event is armed. All outstanding reports in the old SGSN are sent to the gsmSCF and the open CDR is closed.

6.4.6 Rules for Implicit Disarming of Detection Points

The two tables below give the rules for implicit disarming of event detection points.

Implicit EDP disarming rules are specified for the Attach/Detach State Model and PDP Context State Model. The tables specify which EDP's shall be disarmed (i.e. MonitorMode set to Transparent) if/when each EDP is encountered, irrespective of the EDP's MonitorMode (Transparent, NotifyAndContinue, or Request).

EDPs which are armed generically for GPRS PDP Context State Models shall only be implicitly disarmed at the end of the GPRS dialogue. Explicit disarming is possible.

When EDP's are armed with MonitorMode 'Request' (EDP-Rs) are encountered, any implicit EDP disarming shall take place before reporting the EDP and transiting the gprsSSF to the WFI state (if not already suspended in the WFI state).

The table entry 'X' means that if one DP occurs (independently of arming and reporting to the gsmSCF) the marked one is implicitly disarmed. It shall be possible to rearm explicitly an implicitly disarmed DP.

Table 6.3: Implicit disarming rules for Scenario 1 (the rules apply for non-generically armed DPs)

| Encountered DP | Implicit disarmed DPs | | | | | |
|---|------------------------------------|----------------------------|--------|---------------------------|--|---------------------------|
| | Change of Position GPRS Session | Change of Position Context | Detach | PDP Context Establishment | PDP Context Establishment Acknowledgement | PDP Context Disconnection |
| Change of Position GPRS Session | | | | | | |
| Change of Position Context | | | | | | |
| Detach | Х | Х | Х | Х | Х | Х |
| PDP Context Establishment | | | | | | |
| PDP Context Establishment Acknowledgement | | | | | Х | |
| PDP Context Disconnection | | Х | | | Х | Х |

Table 6.4: Implicit disarming rules for Scenario 2 (the rules apply for non-generically armed DPs)

| Encountered DP | Implicit disarmed DPs | | | | |
|---|----------------------------|--|---------------------------|--|--|
| | Change of Position Context | PDP Context Establishment Acknowledgement | PDP Context Disconnection | | |
| PDP Context Establishment Acknowledgement | | X | | | |
| PDP Context Disconnection | Х | Х | Х | | |
| Change of Position Context | | | | | |

6.5 Procedures for CAMEL GPRS

6.5.1 Overall SDL Architecture

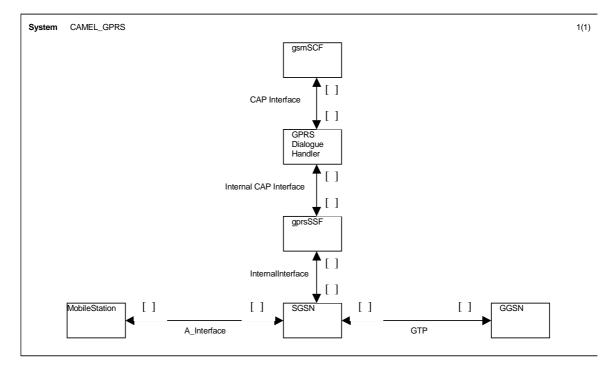


Figure 6.7: Architecture for CAMEL/GPRS interworking

6.5.2 Handling GPRS in the SGSN

The functional behaviour of the SGSN is specified in 3GPP TS 23.060 [15]. The procedures specific to CAMEL are specified in this subclause:

- Procedure CAMEL_GPRS_Attach;
- Procedure CAMEL_GPRS_Detach;
- Procedure CAMEL_GPRS_Routeing_Area_Update_Session;
- Procedure CAMEL_GPRS_Routeing_Area_Update_Context;
- Procedure CAMEL_GPRS_PDP_Context_Establishment;
- Procedure CAMEL_GPRS_Create_PDP_Context_Establishment_Acknowledgement;
- Procedure CAMEL_GPRS_Change_Of_QoS;
- Procedure CAMEL_GPRS_PDP_Context_Disconnection.

6.5.2.1 Actions of the SGSN on receipt of Int_Error

The SGSN checks the default GPRS Handling parameter in GPRS-CSI.

If the default GPRS handling is release, a Detach indication is sent to the MS. The SGSN then releases all resources and the invoked CAMEL procedure ends.

If the default GPRS handling is continue, the SGSN continues processing without CAMEL support.

6.5.2.2 Actions of the SGSN on receipt of Int_Continue

The SGSN continues processing without any modification of GPRS parameters.

6.5.2.3 Handling of GPRS Attach/Detach

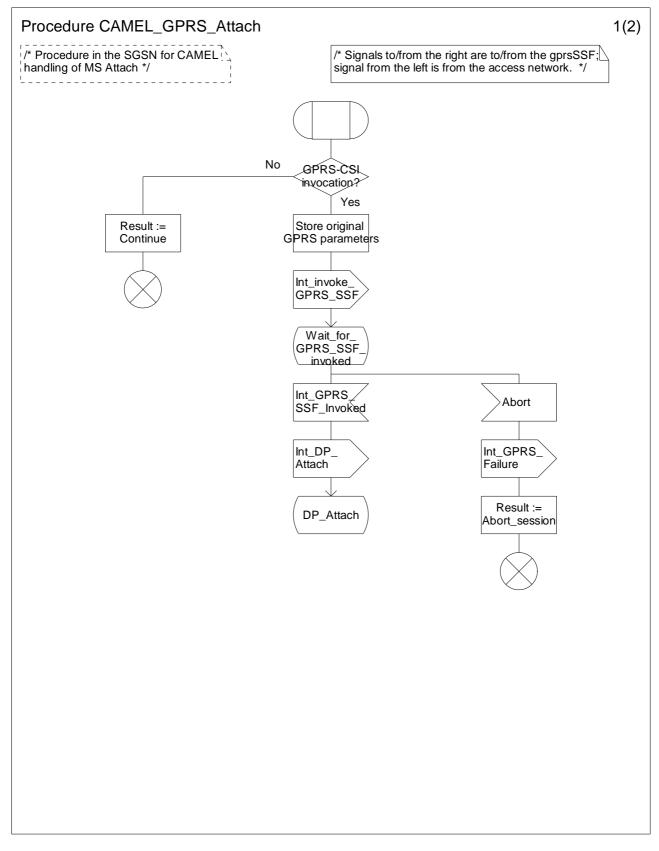


Figure 6.8-1: Procedure CAMEL_GPRS_Attach (sheet 1)

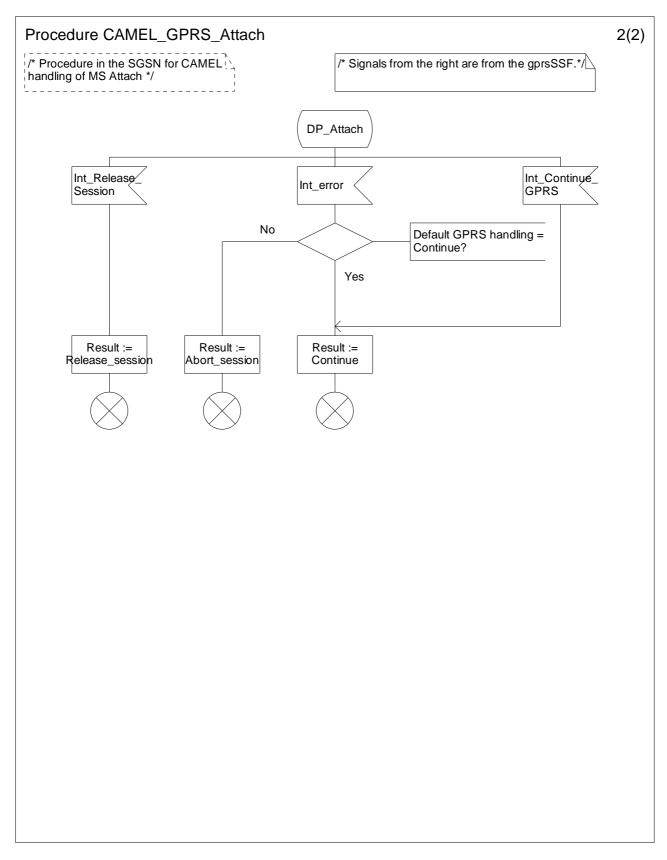


Figure 6.8-2: Procedure CAMEL_GPRS_Attach (sheet 2)

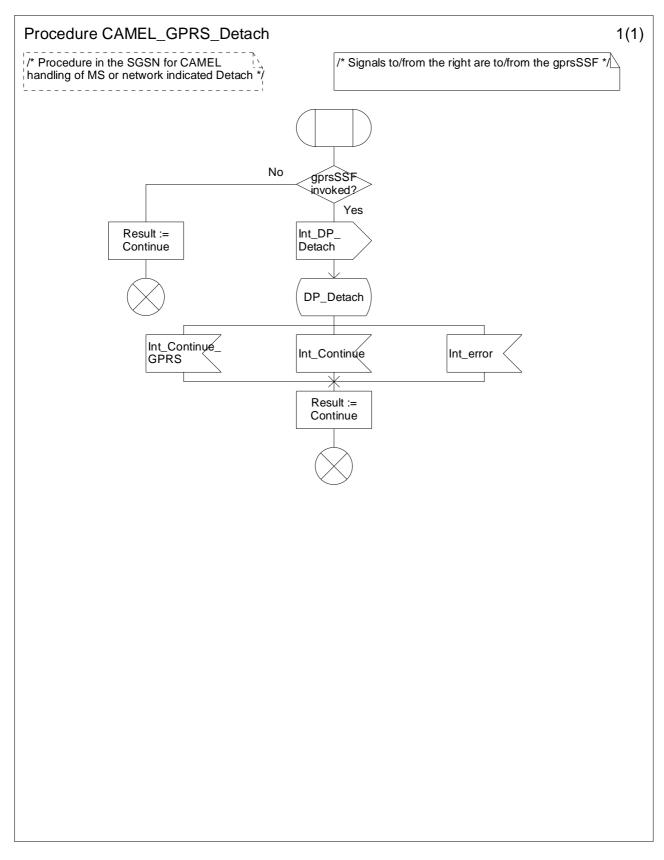


Figure 6.9-1: Procedure CAMEL_GPRS_Detach (sheet 1)

6.5.2.4 Handling of GPRS Routeing Area Update

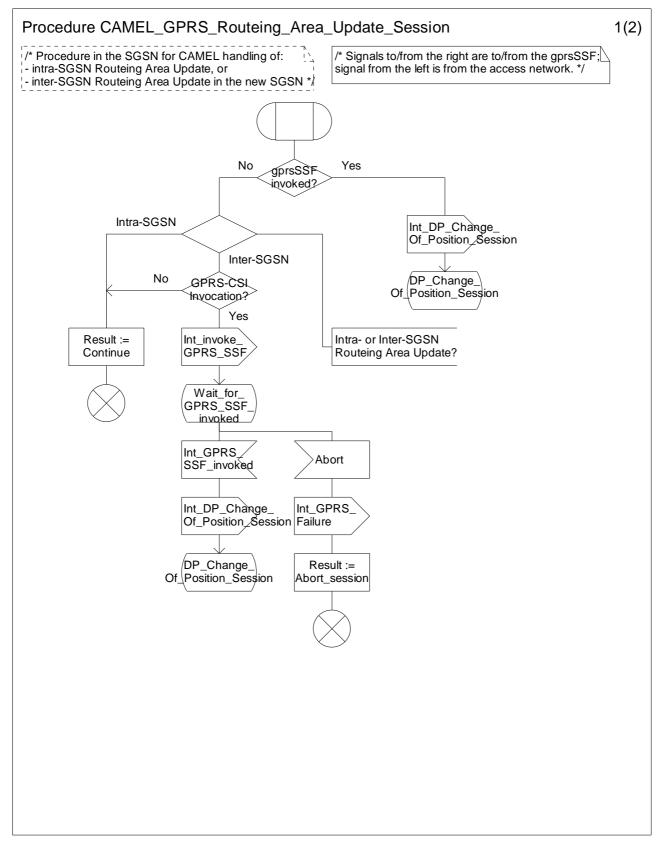


Figure 6.10-1: Procedure CAMEL_GPRS_Routeing_Area_Update_Session (sheet 1)

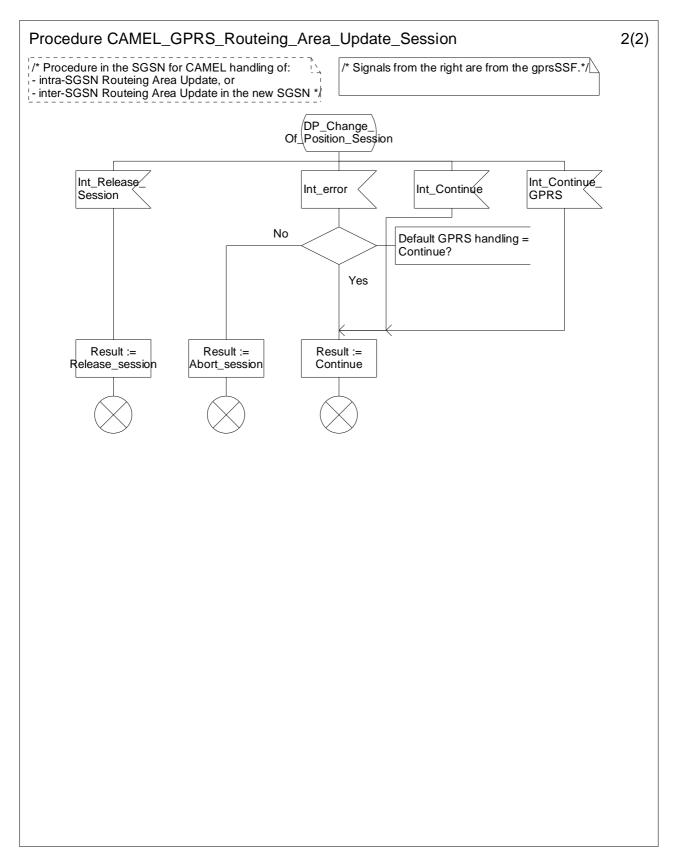


Figure 6.10-2: Procedure CAMEL_GPRS_Routeing_Area_Update_Session (sheet 2)

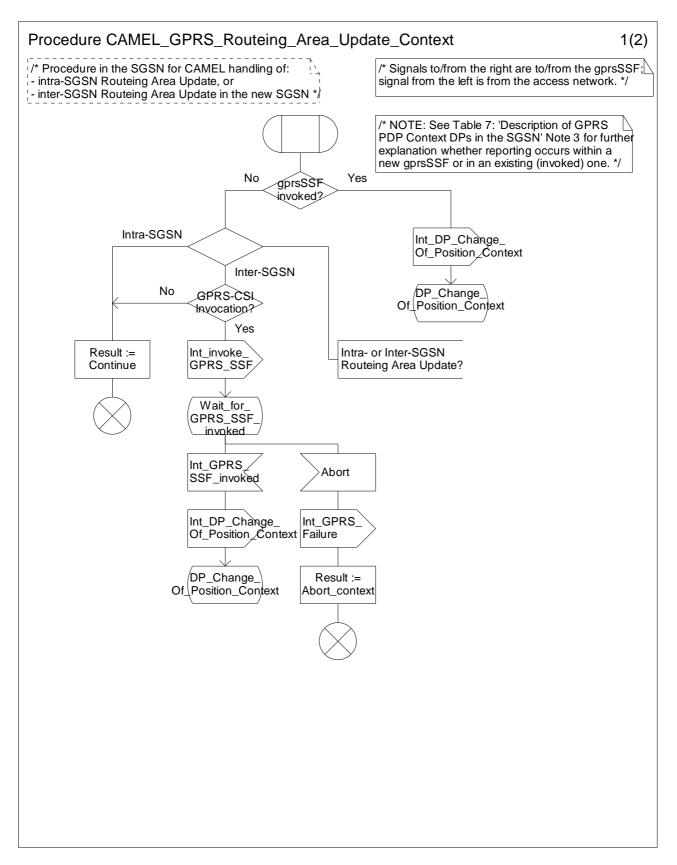


Figure 6.11-1: Procedure CAMEL_GPRS_Routeing_Area_Update_Context (sheet 1)

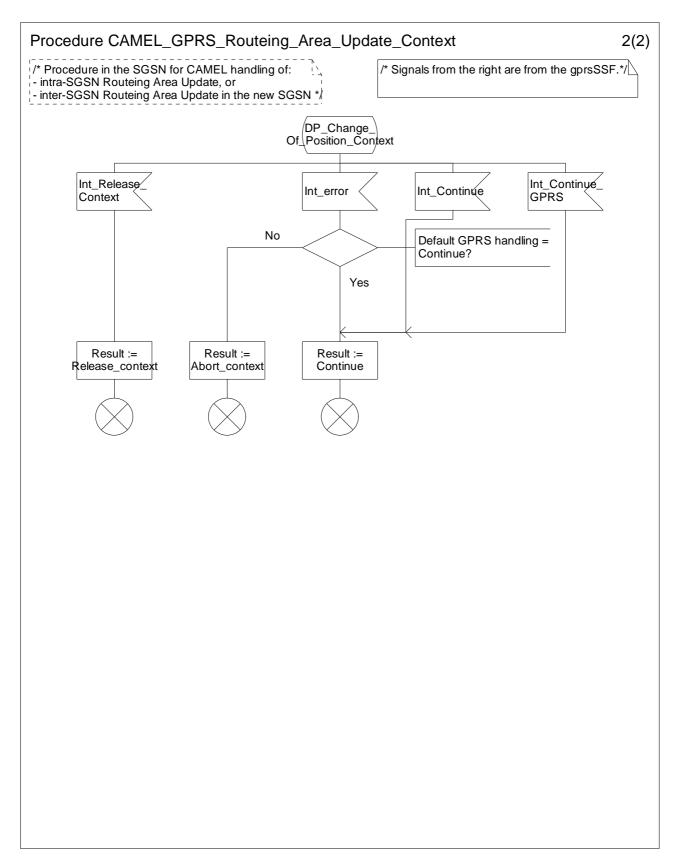


Figure 6.11-2: Procedure CAMEL_GPRS_Routeing_Area_Update_Context (sheet 2)

6.5.2.5 Handling of PDP Context establishment and deactivation

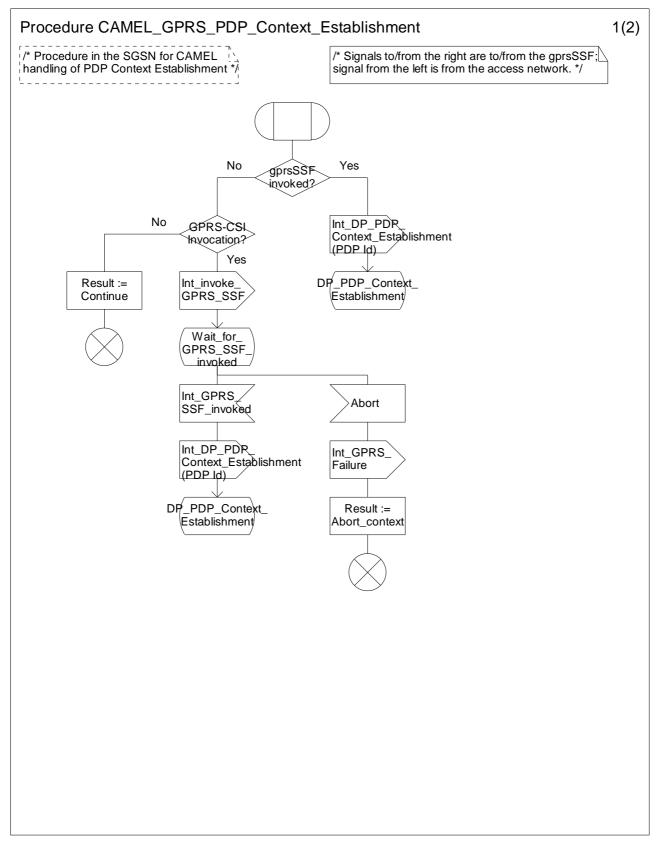


Figure 6.12-1: Procedure CAMEL_GPRS_PDP_Context_Establishment (sheet 1)

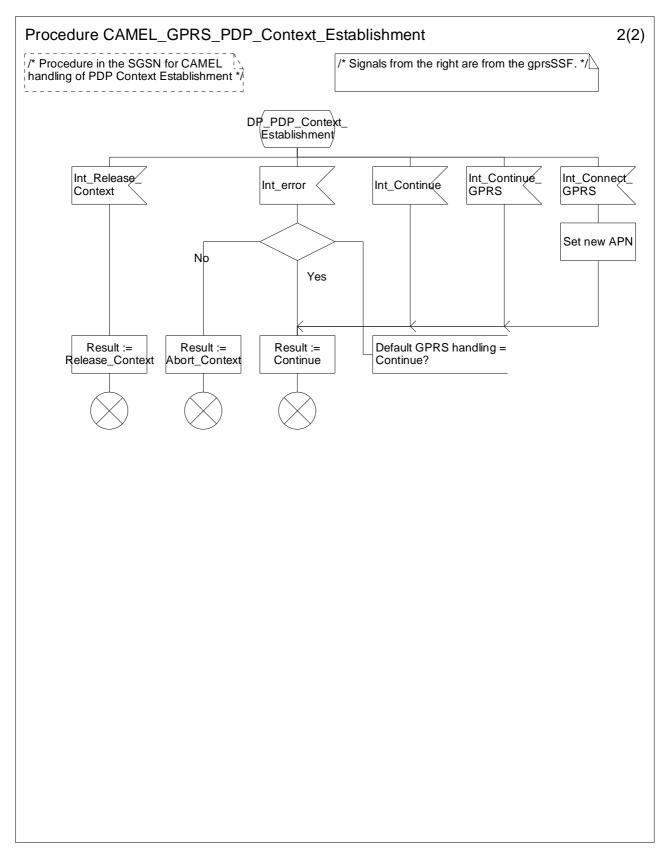


Figure 6.12-2: Procedure CAMEL_GPRS_PDP_Context_Establishment (sheet 2)

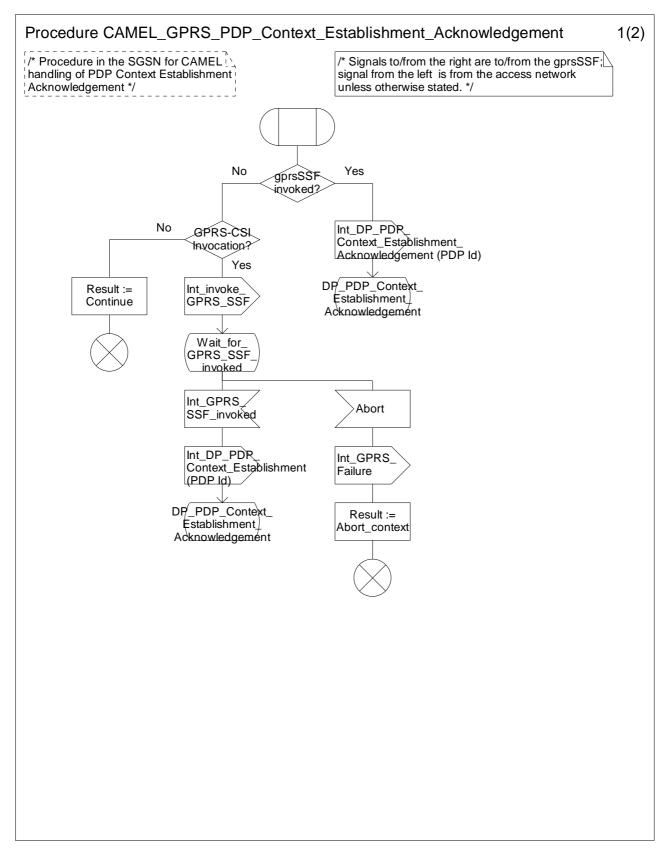


Figure 6.13-1: Procedure CAMEL_GPRS_PDP_Context_Establishment_Acknowledgement (sheet 1)

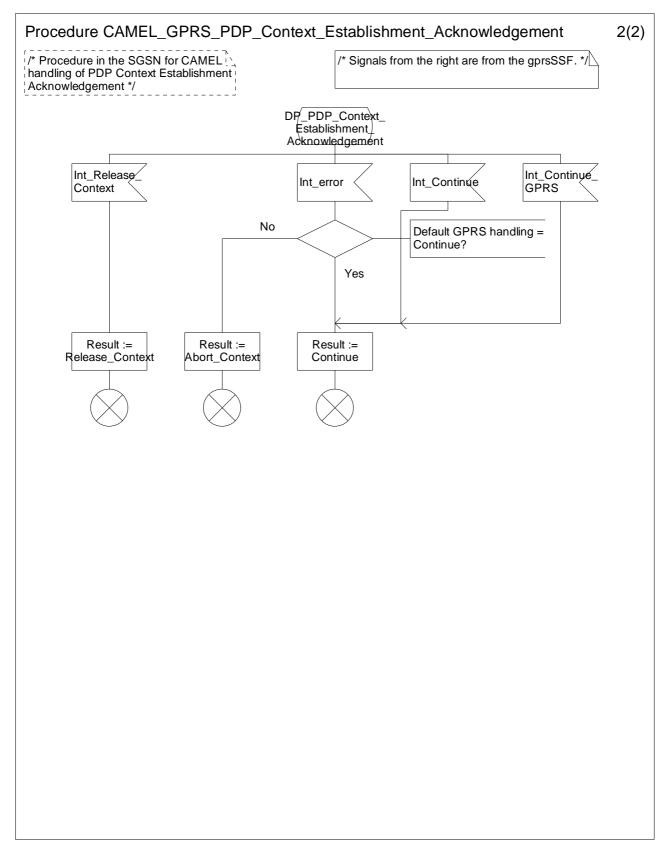


Figure 6.13-2: Procedure CAMEL_GPRS_PDP_Context_Establishment_Acknowledgement (sheet 2)

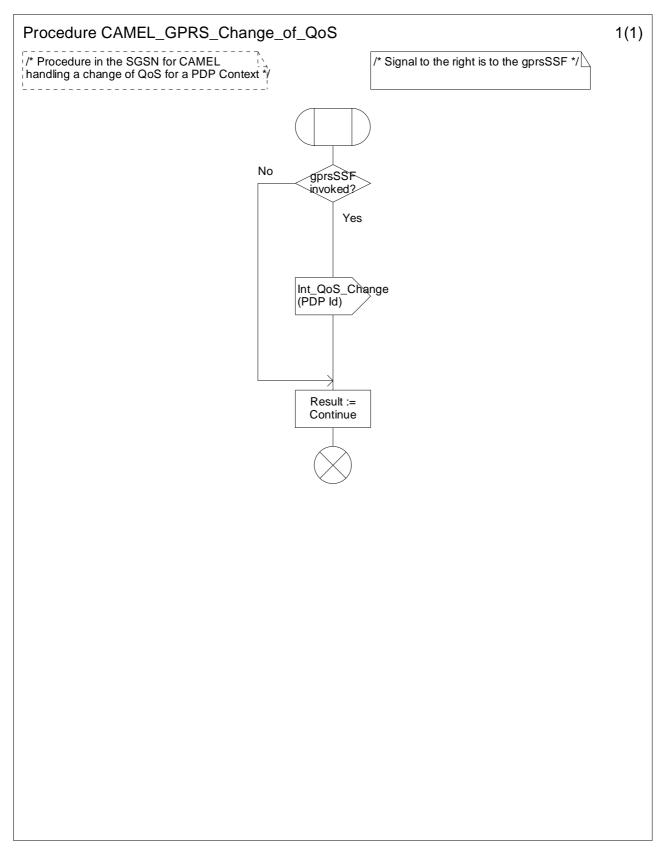


Figure 6.14-1: Procedure CAMEL_GPRS_Change_Of_QoS (sheet 1)

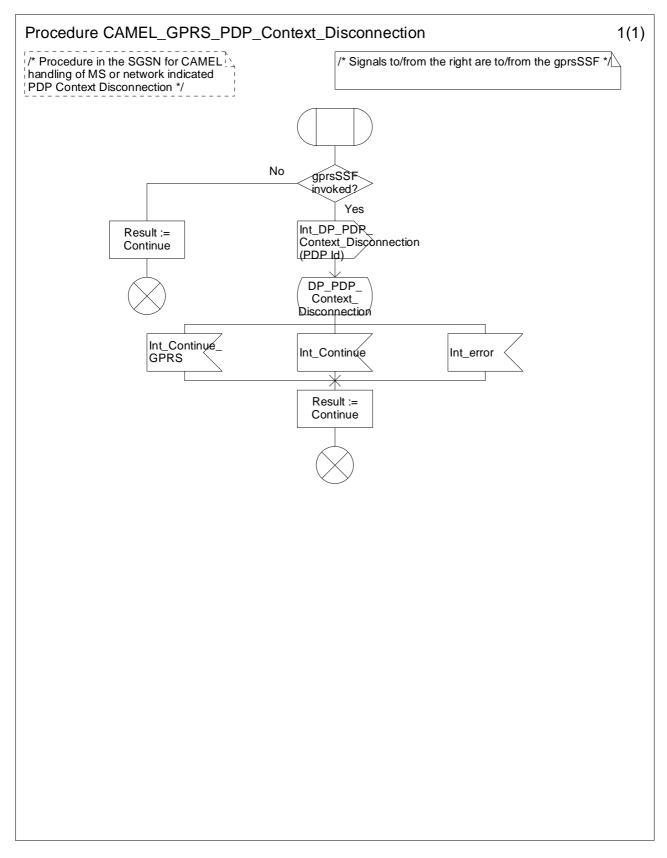


Figure 6.15-1: Procedure CAMEL_GPRS_PDP_Context_Disconnection (sheet 1)

6.5.3 Handling GPRS in the gprsSSF

6.5.3.1 Process GPRS_SSF

A relationship exists between the gsmSCF and the Attach/Detach State Model and/or between the gsmSCF and every PDP Context State Model. The relationship may be in controlling or monitoring mode. When a Continue GPRS, Connect GPRS or Request Report GPRS Event information flow is received, then the relationship between the gsmSCF and the Attach/Detach State Model, and between the gsmSCF and a PDP Context State Model may be downgraded from controlling to monitoring.

When Tssf expires, the CAMEL procedures that are waiting for an instruction from the gsmSCF shall receive an Int_Error signal. The Default GPRS Handling parameter determines the subsequent action of those CAMEL procedures.

If the Default GPRS Handling parameter is set to 'Release', then:

- if the GPRS Dialogue is controlling a GPRS Session, then the gprsSSF shall release the entire GPRS Session;
- if the GPRS Dialogue is controlling a single PDP Context, then the gprsSSF shall release the PDP Context.

The task box 'Open GPRS Dialogue' comprises all the tasks that are required for starting a GPRS dialogue. This includes, amongst others, the allocation of a GPRS Reference Number and the allocation of resources. The task box 'Terminate GPRS Dialogue' comprises all the tasks that are required for closing a GPRS dialogue.

6.5.3.2 Process GPRS_Dialogue_Handler

When process gprsSSF sends a TC_End request primitive to process GPRS_Dialogue_Handler, then the corresponding TC_End TC Message shall be sent to the gsmSCF only when the following conditions have been fulfilled:

- The gprsSSF has processed all information flows that the gprsSSF has received from the gsmSCF.
- No information flows remain to be sent from the gprsSSF to the gsmSCF.
- The gprsSSF is not waiting for a Result or Error component for any information flows that the gprsSSF has sent to the gsmSCF.

6.5.3.3 Procedure Handle_AC_GPRS

Procedure Handle_AC_GPRS is called from process gprsSSF with the following input parameters:

- 'Session'. The Apply Charging GPRS procedure shall be executed for the Session
- 'PDP Id'. The Apply Charging GPRS procedure shall be executed for the indicated PDP Context.

Sheet 3 in procedure Handle_AC_GPRS contains a check for the PDP Context duration (Tcp(PDP Id)) and PDP Context volume (Vc(PDP Id)). If the PDP Context delta timer (Dcp(PDP Id)) is equal to or larger than the duration threshold received in the Apply Charging GPRS operation or the PDP Context delta counter (Dc(PDP Id)) is equal to or larger than the volume threshold received in the Apply Charging GPRS operation, then the gprsSSF shall generate an internal signal to trigger the sending of an Apply Charging Report GPRS.

If a QoS change has occurred prior to receiving Apply Charging GPRS but after the sending Apply Charging Report GPRS, then the gprsSSF shall generate an internal signal to trigger the sending of an Apply Charging Report GPRS, including the negotiated QoS.

6.5.3.4 Procedure Handle_ACR_GPRS

Procedure Handle_ACR_GPRS is called from process gprsSSF with the following input parameters:

- 'Session'. The Apply Charging Report GPRS procedure shall be executed for the Session. This procedure checks if a Session Period report is pending and if so, sends this report to the gsmSCF.

- 'PDP Id'. The Apply Charging Report GPRS procedure shall be executed for the indicated PDP Context. This procedure checks if a Context Volume report is pending and if so, sends this report to the gsmSCF. The procedure then checks if a Context Period is pending and if so, sends this report to the gsmSCF.
- 'Session + PDPs'. The Apply Charging Report GPRS procedure shall be executed for the Session and all PDP Contexts. The sequence of checking the reports shall be as follows:
 - 1) The procedure checks the pending Volume and Period reports for each PDP Context.
 - 2) The procedure then checks the pending Period report for the Session.

When a PDP Context Volume counter or PDP context Period timer expires or an Apply Charging GPRS is received when QoS change report is pending, then the procedure Apply Charging Report GPRS procedure is called with the PDP Id as input parameter. The procedure will then check both reports for that PDP Context.

6.5.3.5 Procedure Complete_FCI_Record_GPRS

Procedure Complete_FCI_Record_GPRS is called from process gprsSSF with the following input parameters:

- 'Session'. The Complete_FCI_Record_GPRS procedure shall be executed for the Session.
- 'PDP Id'. The Complete_FCI_Record_GPRS procedure shall be executed for the indicated PDP Context.
- 'Session + PDPs'. The Complete_FCI_Record_GPRS procedure shall be executed for the Session and all PDP Contexts.

6.5.3.6 Procedure Handle_SCI_GPRS

For terminology see subclause 4.5.7.2.1.

The gsmSCF may send e-parameters to the Session and to individual PDP Contexts.

When e-parameters are sent for the Session, the SGSN will forward these e-parameters directly to the Mobile Station.

When e-parameters are sent for a PDP Context and that PDP Context is not yet acknowledged (= active), then the SGSN shall retain these parameters (pending parameters). These parameters will be sent to the Mobile Station when the PDP Context is acknowledged.

The gsmSCF may send two sets of e-parameters and a Tariff Switch for the Session or a PDP Context. The first set of e-parameters shall be sent to the SGSN and the second set of e-parameters shall be stored. This second set of e-parameters shall be sent to the SGSN when the tariff switch expires.

When the Tariff Switch for the Session expires, then the stored e-parameters for the Session shall be sent to the SGSN.

When the Tariff Switch for a PDP Context expires before that PDP Context is acknowledged, then the pending e-parameters for that PDP Context shall be replaced by the stored e-parameters for that PDP Context.

The stored e-parameters for that PDP Context shall be discarded.

When the Tariff Switch for a PDP Context expires after that PDP Context has been acknowledged, then the stored e-parameters for that PDP Context shall be sent to the SGSN.

6.5.3.6.1 Handling of SCI_GPRS for the Session

- 1) Precondition: no Tsw running for the Session:
 - if 1 set of e-parameters received --> send e-parameters to the SGSN;
 - if 2 sets of e-parameters received --> error;
 - if 1 set of e-parameters and Tariff Switch received --> error;
 - if 2 sets of e-parameters and Tariff Switch received --> send 1st set of e-parameters to the SGSN/start Tsw (Session)/store 2nd set of e-parameters.

- 2) Precondition: Tsw running for the Session and no e-parameters stored for the Session:
 - if 1 set of e-parameters received --> error;
 - if 2 sets of e-parameters received --> send 1st set of e-parameters to the SGSN/store 2nd set of e-parameters;
 - if 1 set of e-parameters and Tariff Switch received --> error;
 - if 2 sets of e-parameters and Tariff Switch received --> error.
- 3) Precondition: Tsw running for the Session and e-parameters stored for the Session:
 - if 1 set of e-parameters received --> error;
 - if 2 sets of e-parameters received --> error;
 - if 1 set of e-parameters and Tariff Switch received --> error;
 - if 2 sets of e-parameters and Tariff Switch received --> error.

6.5.3.6.2 Handling of SCI_GPRS for a PDP Context

- 1) Precondition: before a PDP Context Establishment Acknowledgement event is detected and no Tsw running for this PDP Context:
 - if 1 set of e-parameters received --> send e-parameters to the SGSN;
 - if 2 sets of e-parameters received --> error;
 - if 1 set of e-parameters and Tariff Switch received --> error;
 - if 2 sets of e-parameters and Tariff Switch received --> send 1st set of e-parameters to the SGSN/start Tsw(PDP Id)/store 2nd set of e-parameters;
- 2) Precondition: before a PDP Context Establishment Acknowledgement event is detected and Tsw running for this PDP Context and no e-parameters stored for this PDP Context:
 - if 1 set of e-parameters received --> error;
 - if 2 sets of e-parameters received --> send 1st set of e-parameters to the SGSN/store 2nd set of e-parameters;
 - if 1 set of e-parameters and Tariff Switch received --> error;
 - if 2 sets of e-parameters and Tariff Switch received --> error.
- Precondition: before a PDP Context Establishment Acknowledgement event is detected and Tsw running for this PDP Context and e-parameters stored for this PDP Context:
 - if 1 set of e-parameters received --> error;
 - if 2 sets of e-parameters received --> error;
 - if 1 set of e-parameters and Tariff Switch received --> error;
 - if 2 sets of e-parameters and Tariff Switch received --> error.
- 4) Precondition: after a PDP Context Establishment Acknowledgement event is detected and no Tsw running for this PDP Context:
 - if 1 set of e-parameters received --> send e-parameters to the SGSN;
 - if 2 sets of e-parameters received --> error;
 - if 1 set of e-parameters and Tariff Switch received --> start Tsw(PDP Id)/store e-parameters;
 - if 2 sets of e-parameters and Tariff Switch received --> send 1st set of e-parameters to the SGSN/start Tsw(PDP Id)/store 2nd set of e-parameters.

5) Precondition: after a PDP Context Establishment Acknowledgement event is detected and Tsw running for this PDP Context and no e-parameters stored for this PDP Context;

if 1 set of e-parameters received --> store e-parameters;

if 2 sets of e-parameters received --> send 1st set of e-parameters to the SGSN/store 2nd set of e-parameters;

if 1 set of e-parameters and Tariff Switch received --> error;

- if 2 sets of e-parameters and Tariff Switch received --> error.
- 6) Precondition: after a PDP Context Establishment Acknowledgement event is detected and Tsw running for this PDP Context and e-parameters stored for this PDP Context:
 - if 1 set of e-parameters received --> error;
 - if 2 sets of e-parameters received --> error;
 - if 1 set of e-parameters and Tariff Switch received --> error;
 - if 2 sets of e-parameters and Tariff Switch received --> error.

6.5.3.7 Procedure Handle_PDP_Acknowledgement

Procedure Handle_PDP_Acknowledgement is called when an event occurs that may signal the activation (= Acknowledgement) of a PDP Context. The event signal is passed on to the Handle_PDP_Acknowledgement procedure.

6.5.3.8 GPRS duration and volume control

- 6.5.3.8.1 Examples of information flows for GPRS session and PDP context control
 - CSE

gprsSSF/SGSN



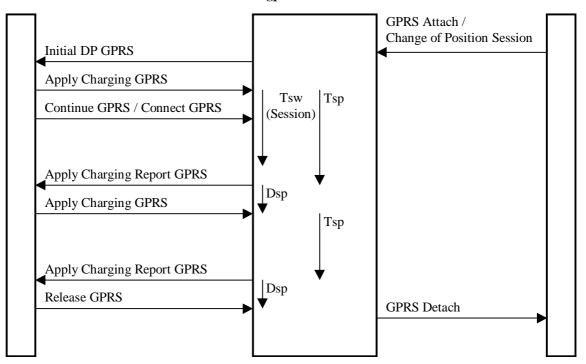


Figure 6.16-1: Example of information flows for GPRS session duration at GPRS attach and change of position session

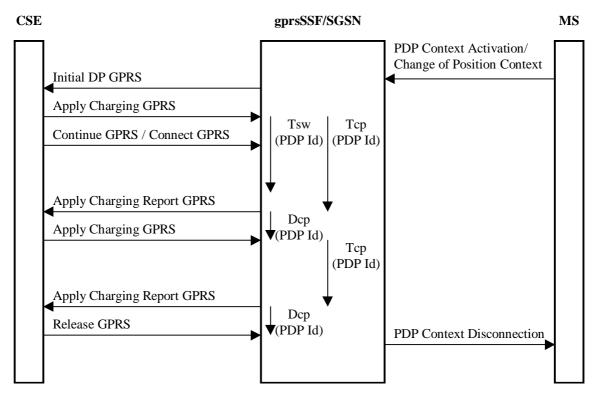


Figure 6.16-2: Example of information flows for PDP context duration control at context activation and change of position context

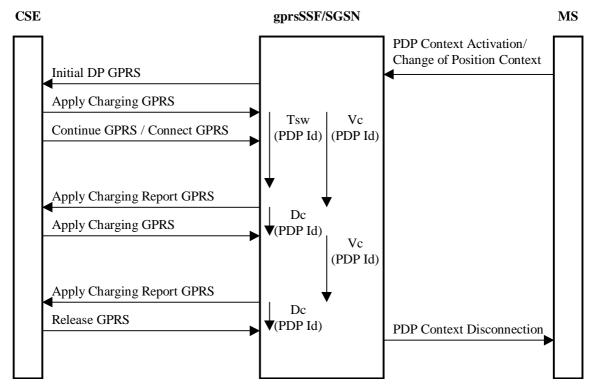
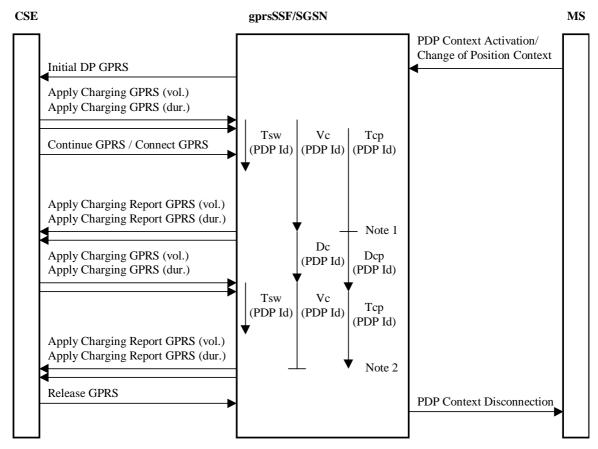


Figure 6.16-3: Example of information flows for PDP context volume control at context activation and change of position context



Note1: Vc threshold reached, Tcp is stopped. Note2: Tcp time out, Vc is stopped.

Figure 6.16-4: Example of information flows for PDP context volume and duration control at context activation and change of position context

These figures 6.16-1 to 6.16-4 show examples of handling of the timers that are used in the process gprsSSF and in the procedures Handle_AC_GPRS and Handle_ACR_GPRS.

Duration timers (Tsp for the GPRS session and one Tcp for each PDP context) are used if the charging is on duration of the GPRS session or a PDP context.

Tariff Switch Timers (Tsw(Session) for the GPRS session and one Tsw(PDP Id) for each PDP context) define the start point of a new Tariff. Tsw(Session) is used for charging on duration. Tsw(PDP Id) is used for both methods of charging: duration charging and volume charging. If a PDP context is charged on duration and volume, only one Tsw(PDP Id) timer will be accepted from the gsmSCF for that PDP context.

Delta timers measure the response time of the gsmSCF after an Apply Charging Report GPRS information flow:

- Dsp for the GPRS session; this delta timer is used for GPRS session period timing.
- Dcp for each PDP context; these delta timers are used for PDP context period timing.
- Dc for each PDP context; these delta counters are used for PDP context volume counting.

After the sending of Apply Charging Report GPRS, the gsmSCF may reply either with:

- Apply Charging GPRS, if the gsmSCF sends a new duration because of the expiration of the previous period or because of QOS change.
- Release GPRS, if the gsmSCF decides to release the GPRS session or PDP context.

For a more detailed example of the handling of the Apply Charging GPRS and Apply Charging Report GPRS information flows, see Annex A.

6.5.3.8.2 TC guard timer

6.5.3.8.2.1 General

When the gprsSSF sends an Apply Charging Report GPRS information flow to the gsmSCF, with SessionActive or ContextActive variable set to TRUE, then the gprsSSF shall start the TC guard timer. The gprsSSF shall also mark for the Session or PDP Context for which the Apply Charging Report GPRS was sent, that a corresponding Apply Charging GPRS information flow from the gsmSCF is expected.

When the gprsSSF receives an Apply Charging GPRS information flow or a Release GPRS information flow, then the 'Waiting-for-AC' marking(s) for the Session or PDP Context shall be removed. The gprsSSF shall then check if the TC guard timer shall be stopped (task box 'Check TC guard timer'). The TC guard timer shall be stopped if there are no more Apply Charging GPRS information flows expected for the Session and all PDP Contexts.

When an event occurs that results in the termination of a PDP Context, then the 'Waiting-for-AC' markings for that PDP Context shall be removed. The gprsSSF shall then check if the TC guard timer shall be stopped (task box 'Check TC guard timer'). The TC guard timer shall be stopped if there are no more Apply Charging GPRS information flows expected for the Session and all PDP Contexts.

When the TC guard timer expires in state Monitoring, then the gprsSSF shall close the TC dialogue, provided that all conditions for closing the TC dialogue are fulfilled, i.e. there are no information flow results expected from the gsmSCF, no information flows or errors to be sent to the gsmSCF and no information flows from the gsmSCF received and waiting to be processed.

When the TC guard timer expires in state Waiting_for_Instructions, then no action shall be taken.

Service Designers should note that there may be additional timer(s) in the gprsSSF to supervise the response from the gsmSCF on the Apply Charging Report GPRS procedure. As a result of this, if the gsmSCF does not send an Apply Charging GPRS, Release GPRS or Cancel GPRS in response to an Apply Charging Report GPRS when the gprsSSF is awaiting such response, then service behaviour may be unpredictable.

6.5.3.8.2.2 Check TC guard timer

This clause describes the actions to be taken in the task box 'Check TC guard timer'.

The tasks to be executed in the 'Check TC guard timer' box depend on the event that resulted in execution of the task box.

6.5.3.8.2.2.1 Apply Charging GPRS

If 'Check guard timer' is executed as a result of an Apply Charging GPRS information flow from the gsmSCF, then the appropriate 'Waiting-for-AC' marker shall be removed, depending on the information received in the Apply Charging GPRS information flow:

- if the Apply Charging GPRS information flow carries a Session Time threshold, then the Session-Period 'Waiting-for-AC' marker shall be removed.
- if the Apply Charging GPRS information flow carries a PDP Context Volume threshold, then the PDP Context-Volume 'Waiting-for-AC' marker shall be removed.
- if the Apply Charging GPRS information flow carries a PDP Context Time threshold, then the PDP Context Period 'Waiting-for-AC' marker shall be removed.

The gprsSSF then checks if there is any 'Waiting-for-AC' marker for the Session or any PDP Context. If there is no 'Waiting-for-AC' marker remaining, then the TC guard timer shall be stopped.

6.5.3.8.2.2.2 Release GPRS

If 'Check TC guard timer' is executed as a result of a Release GPRS information flow from the gsmSCF, then the appropriate 'Waiting-for-AC' markers shall be removed, depending on the information received in the Release GPRS information flow:

- if the Release GPRS information flow is for the Session, then the Session 'Waiting-for-AC' markers shall be removed.

- if the Release GPRS information flow is for the PDP Context, then the PDP Context 'Waiting-for-AC' markers shall be removed.

The gprsSSF then checks if there is any 'Waiting-for-AC' marker for the Session or any PDP Context. If there is no 'Waiting-for-AC' marker remaining, then the TC guard timer shall be stopped.

6.5.3.8.2.2.3 PDP Context Disconnect

If 'Check TC guard timer' is executed as a result of a PDP Context Disconnect signal from the SGSN, then the 'Waiting-for-AC' markers for that PDP Context shall be removed.

The gprsSSF then checks if there is any 'Waiting-for-AC' marker for the Session or any PDP Context. If there is no 'Waiting-for-AC' marker remaining, then the TC guard timer shall be stopped.

6.5.3.9 SDL diagrams for process GPRS_SSF and procedures

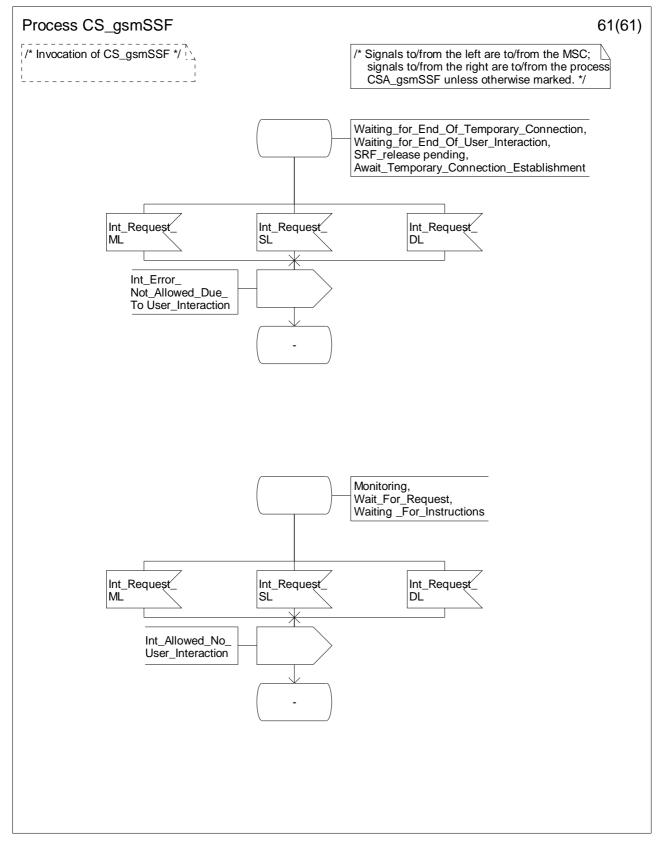


Figure 6.17-1: Process GPRS_SSF (sheet 1)

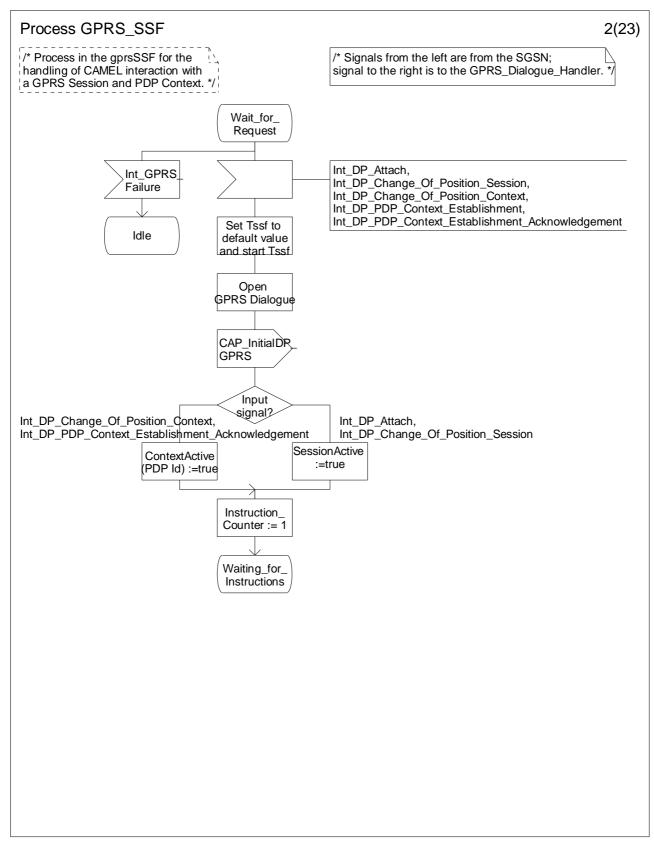


Figure 6.17-2: Process GPRS_SSF (sheet 2)

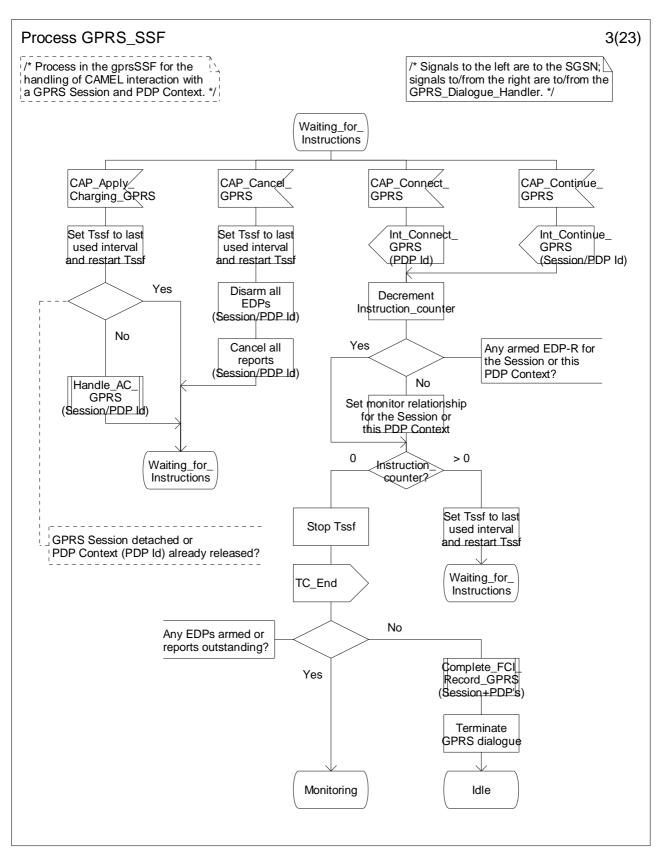


Figure 6.17-3: Process GPRS_SSF (sheet 3)

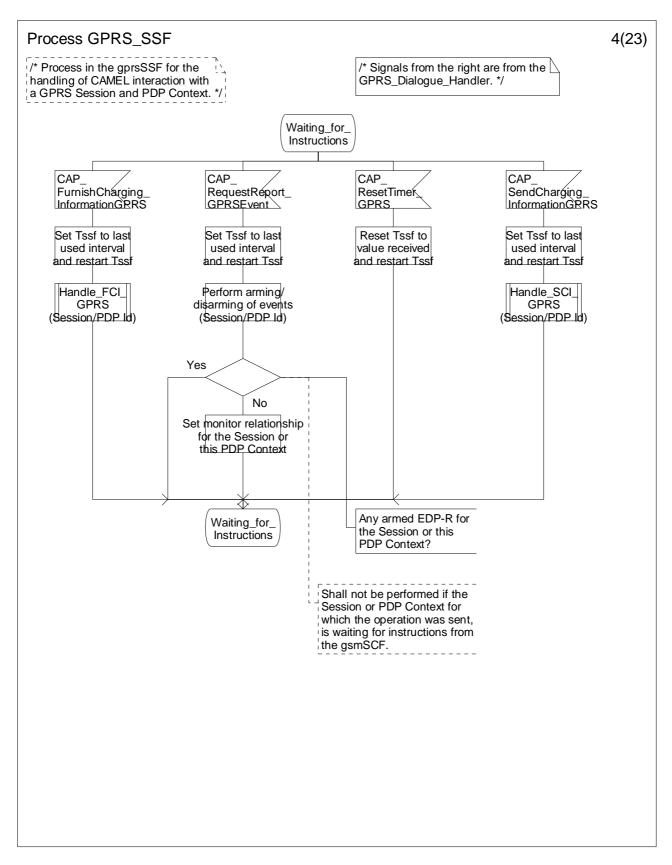


Figure 6.17-4: Process GPRS_SSF (sheet 4)

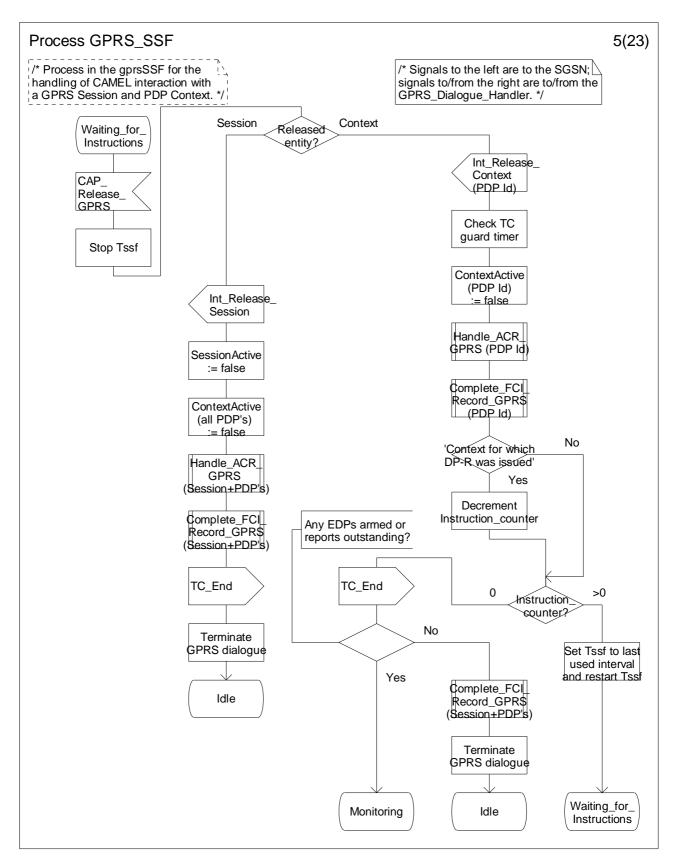


Figure 6.17-5: Process GPRS_SSF (sheet 5)

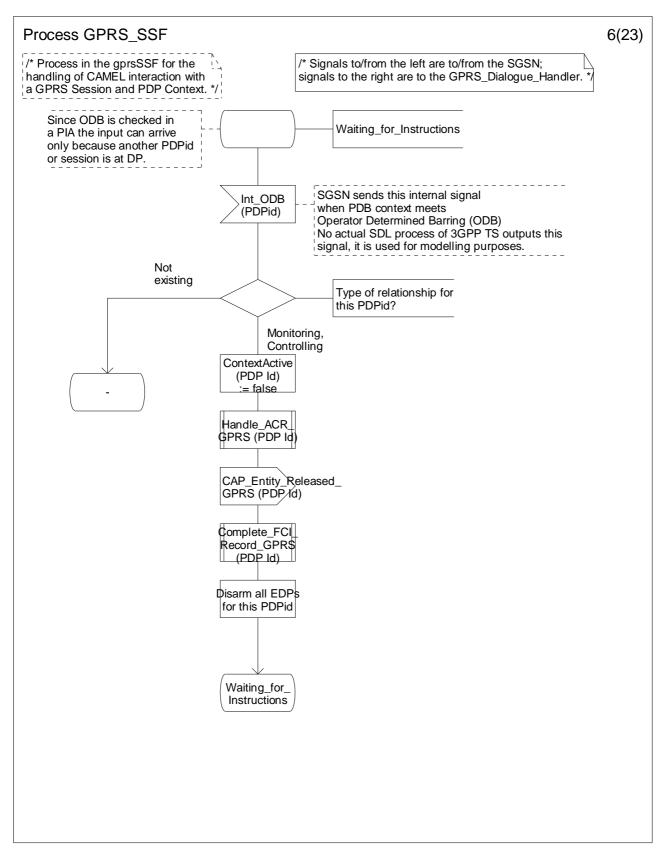


Figure 6.17-6: Process GPRS_SSF (sheet 6)

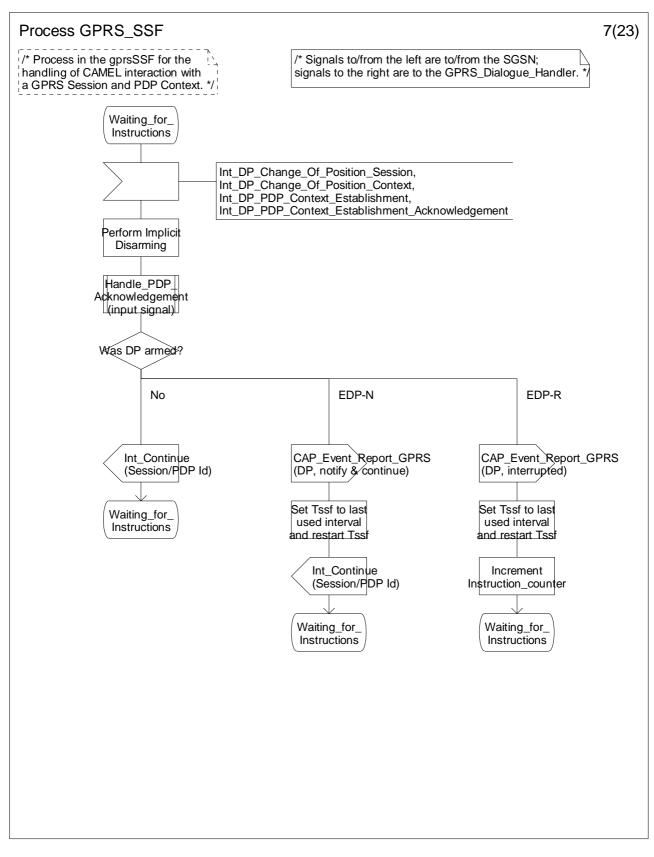


Figure 6.17-7: Process GPRS_SSF (sheet 7)

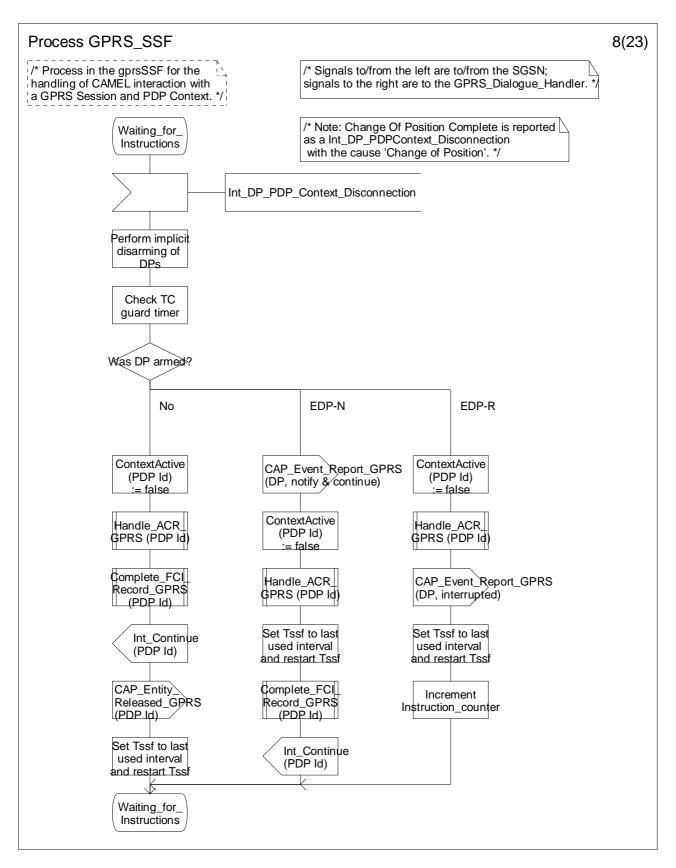


Figure 6.17-8: Process GPRS_SSF (sheet 8)

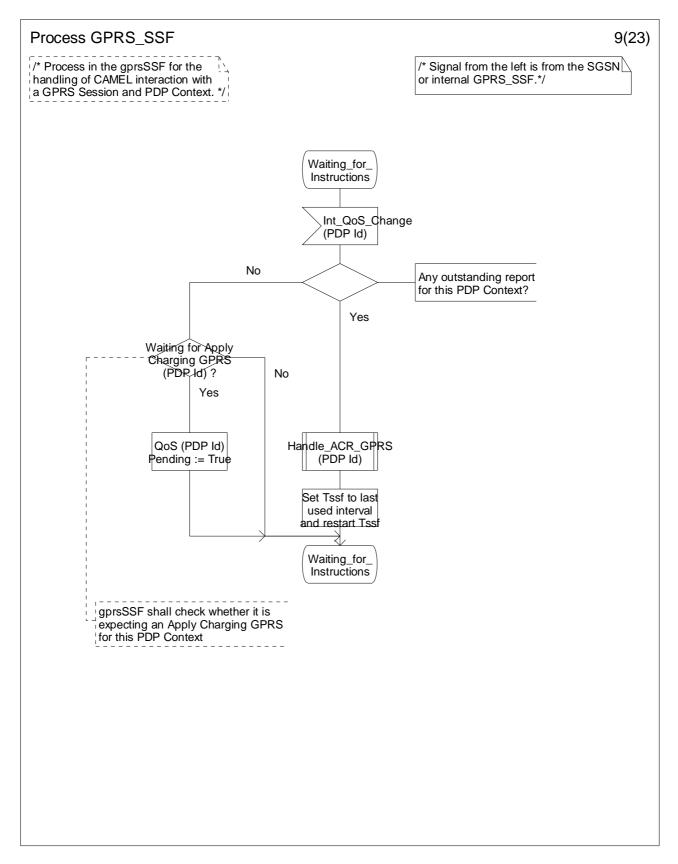


Figure 6.17-9: Process GPRS_SSF (sheet 9)

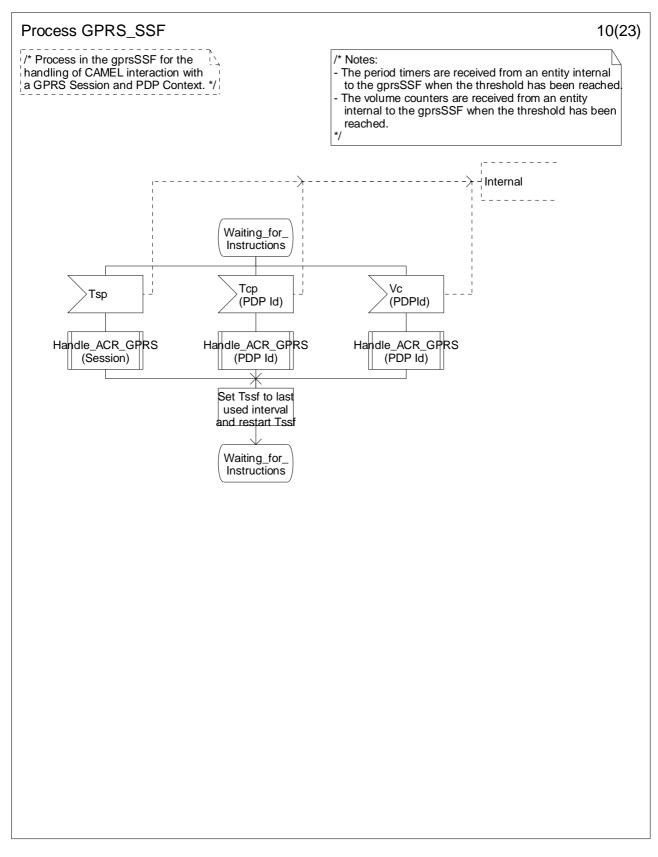


Figure 6.17-10: Process GPRS_SSF (sheet 10)

578

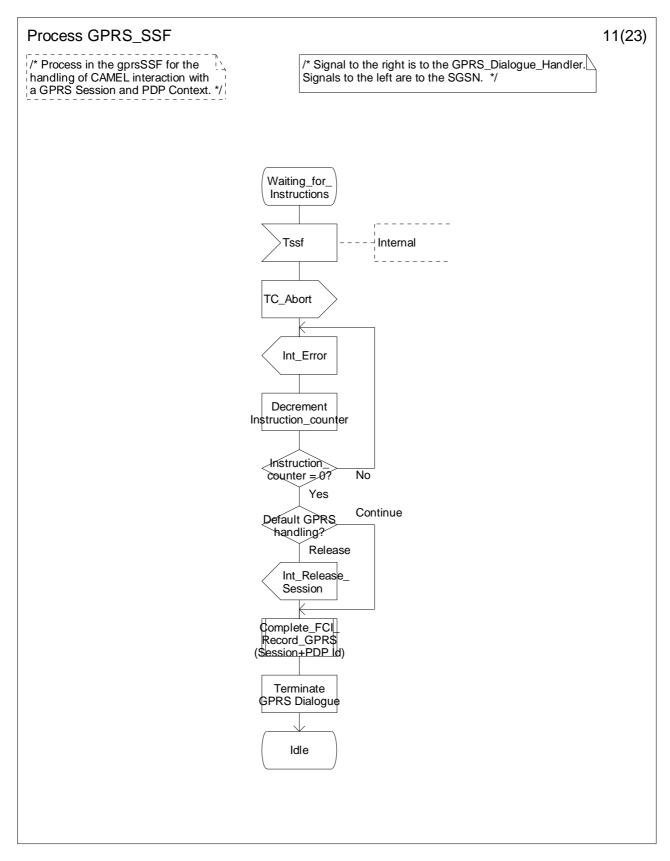


Figure 6.17-11: Process GPRS_SSF (sheet 11)

ETSI

579




Figure 6.17-12: Process GPRS_SSF (sheet 12)

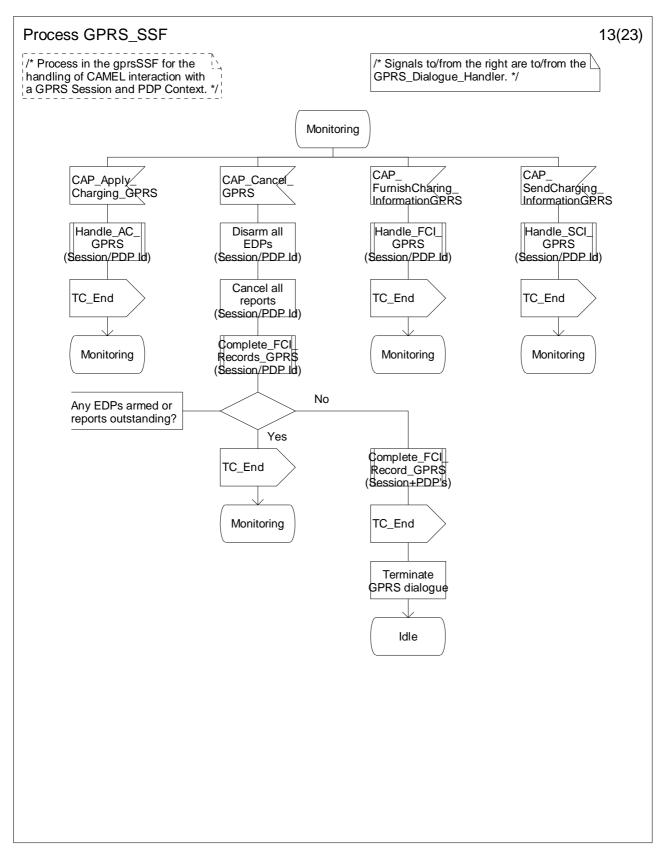


Figure 6.17-13: Process GPRS_SSF (sheet 13)

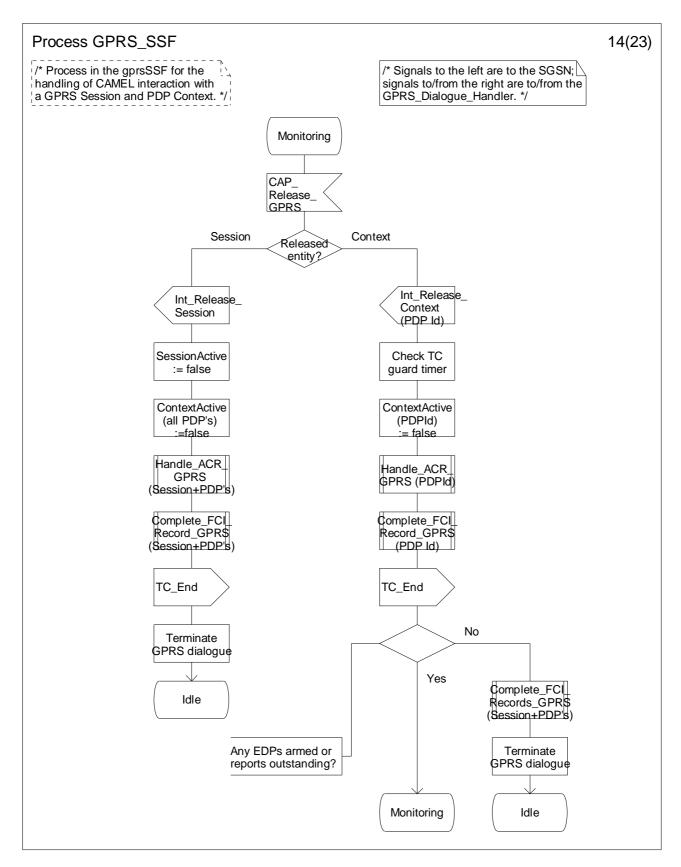


Figure 6.17-14: Process GPRS_SSF (sheet 14)

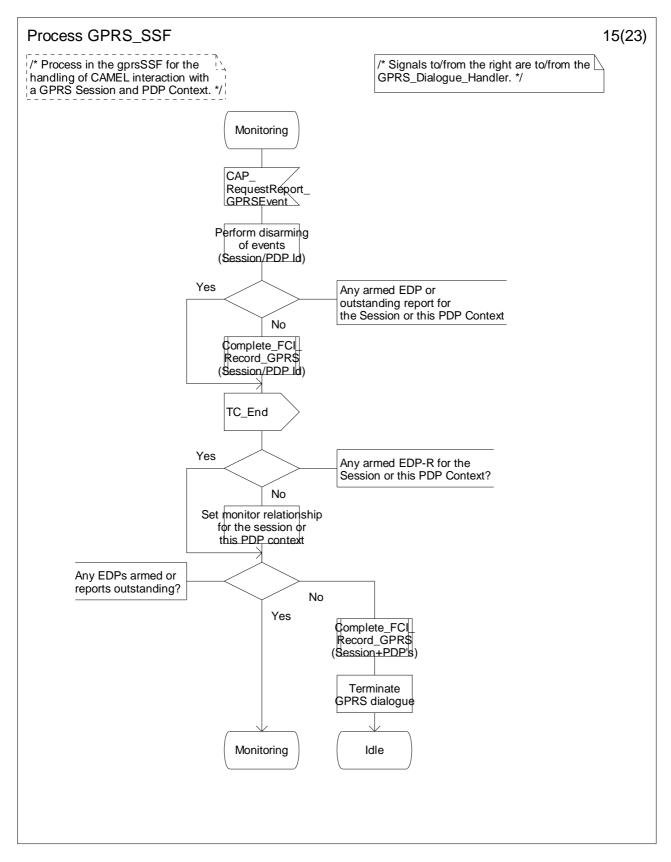


Figure 6.17-15: Process GPRS_SSF (sheet 15)

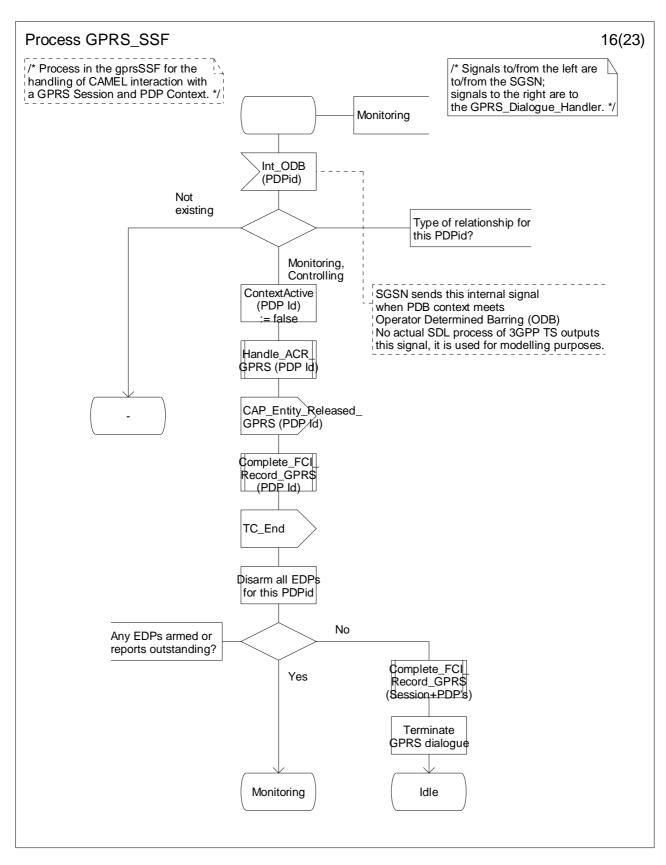


Figure 6.17-16: Process GPRS_SSF (sheet 16)

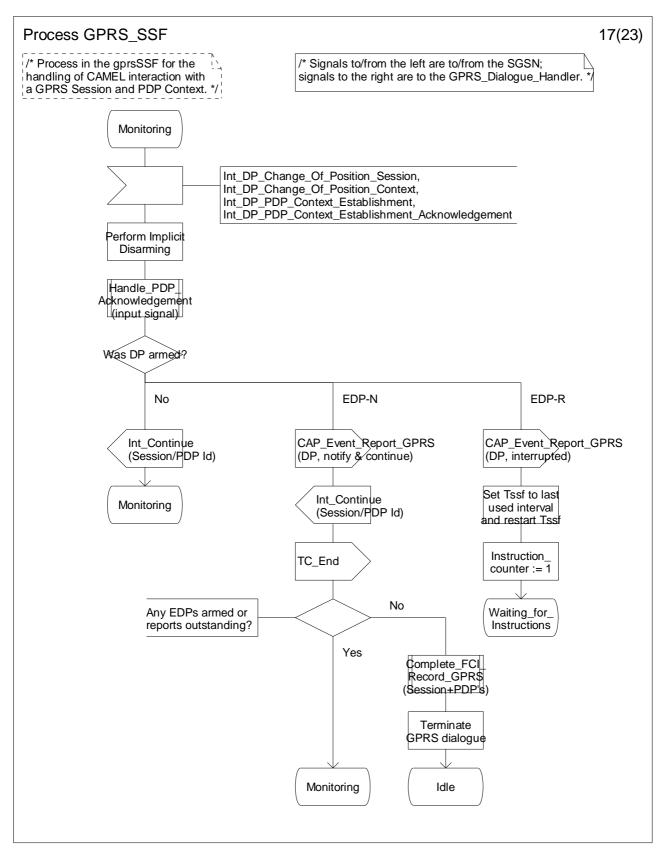


Figure 6.17-17: Process GPRS_SSF (sheet 17)

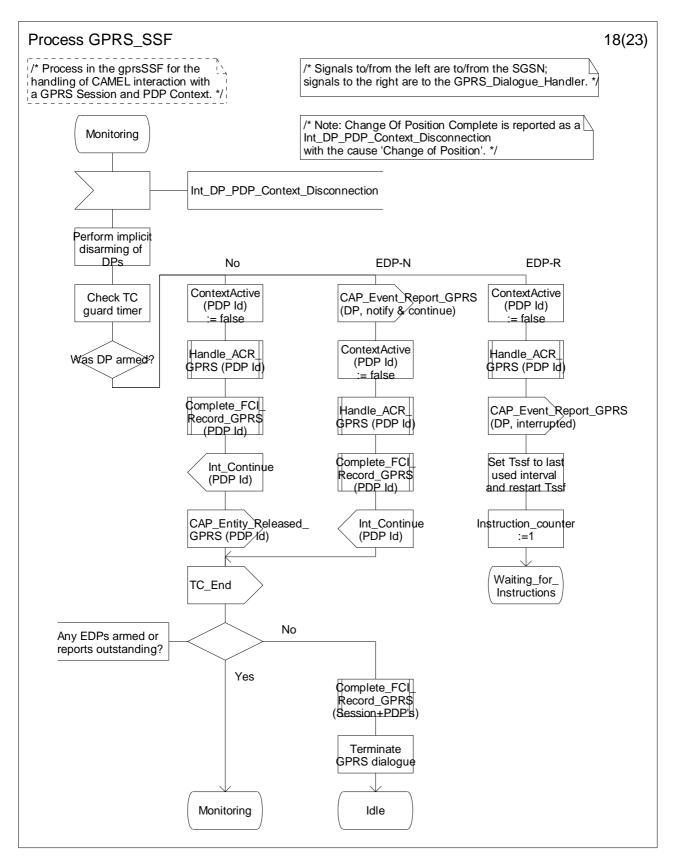


Figure 6.17-18: Process GPRS_SSF (sheet 18)

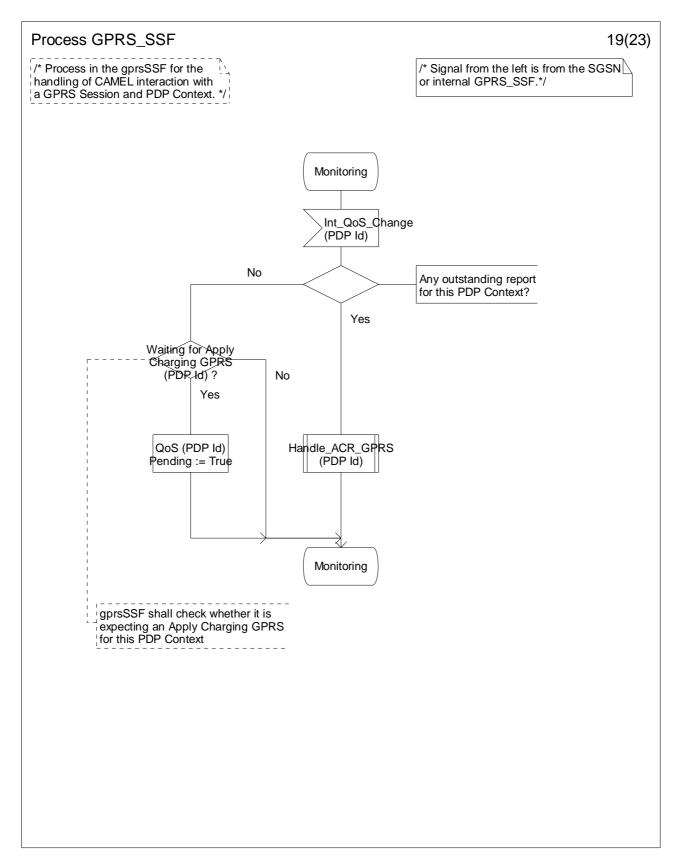


Figure 6.17-19: Process GPRS_SSF (sheet 19)

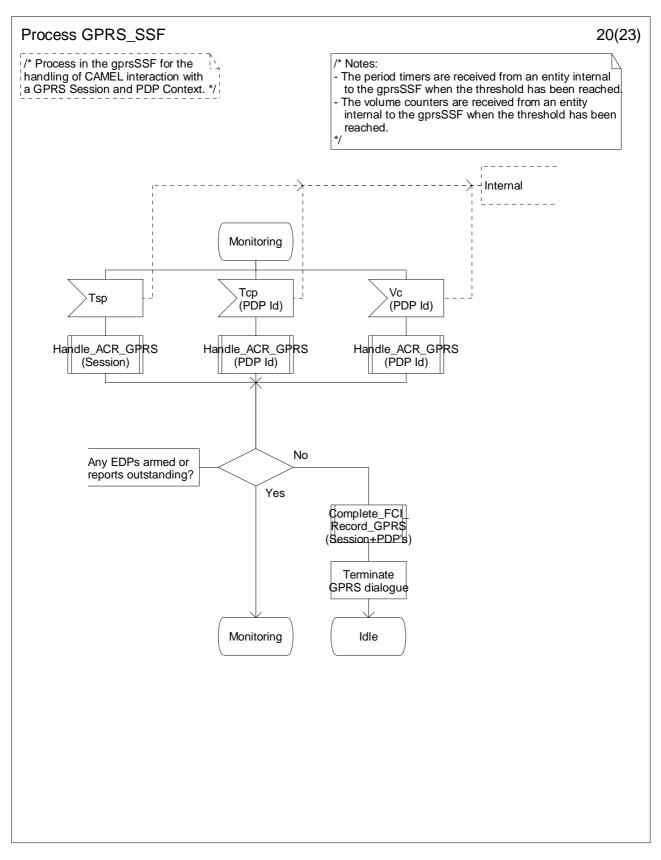


Figure 6.17-20: Process GPRS_SSF (sheet 20)




Figure 6.17-21: Process GPRS_SSF (sheet 21)

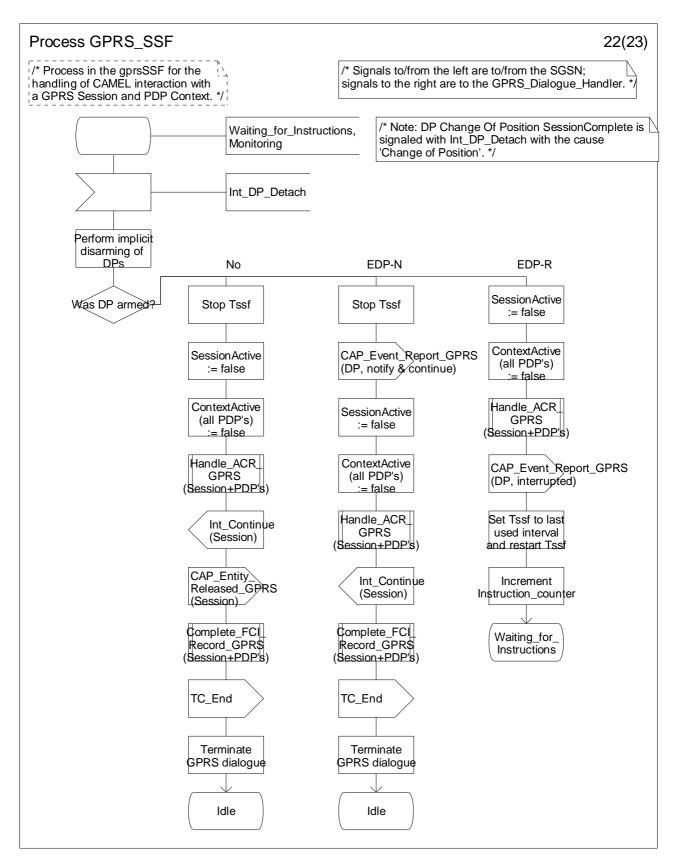


Figure 6.17-22: Process GPRS_SSF (sheet 22)

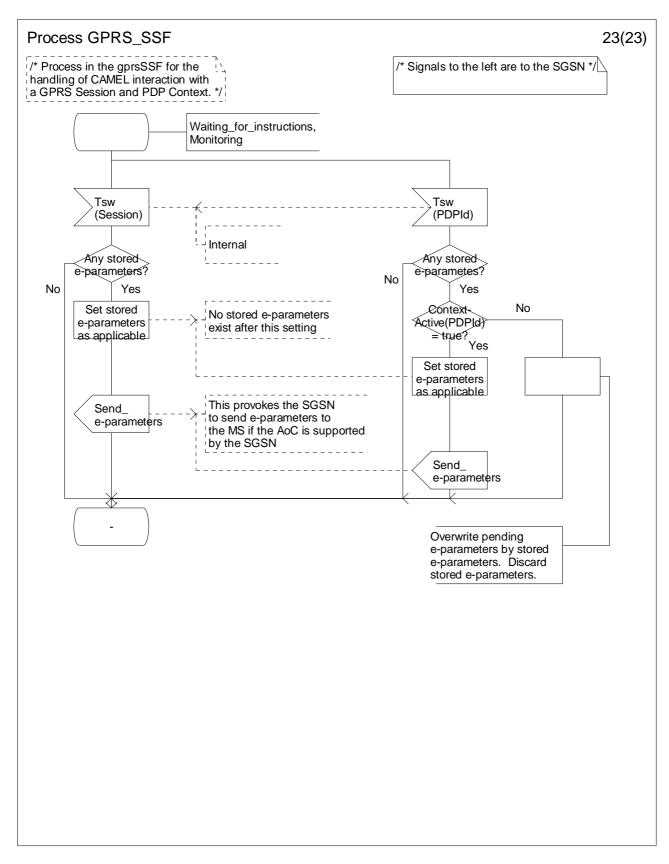


Figure 6.17-23: Process GPRS_SSF (sheet 23)

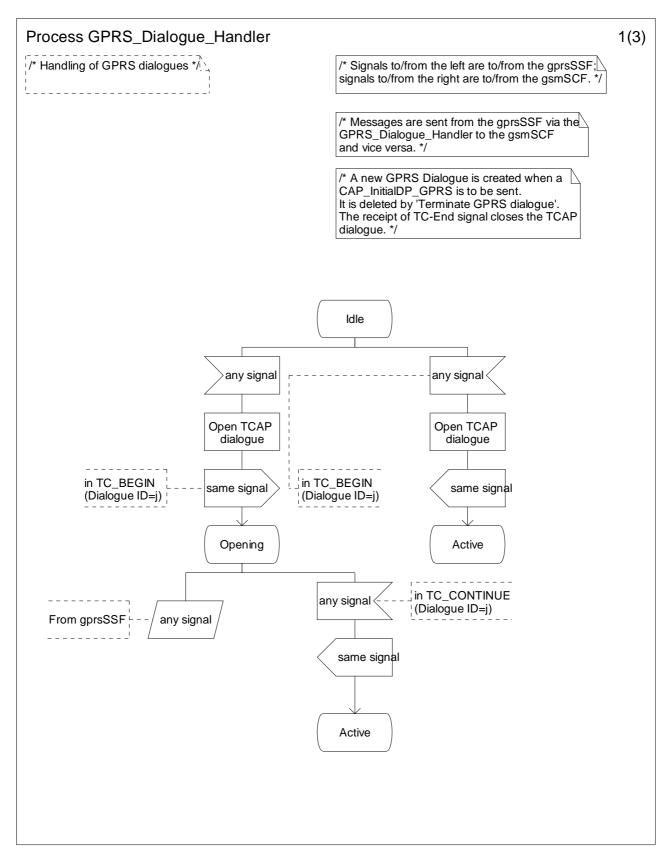


Figure 6.18-1: Process GPRS_Dialogue_Handler (sheet 1)

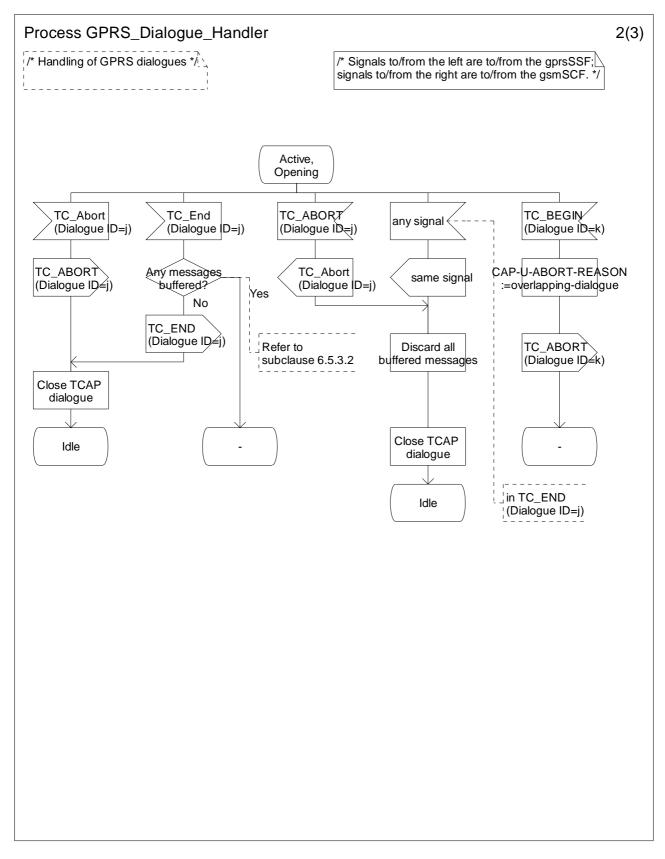


Figure 6.18-2: Process GPRS_Dialogue_Handler (sheet 2)

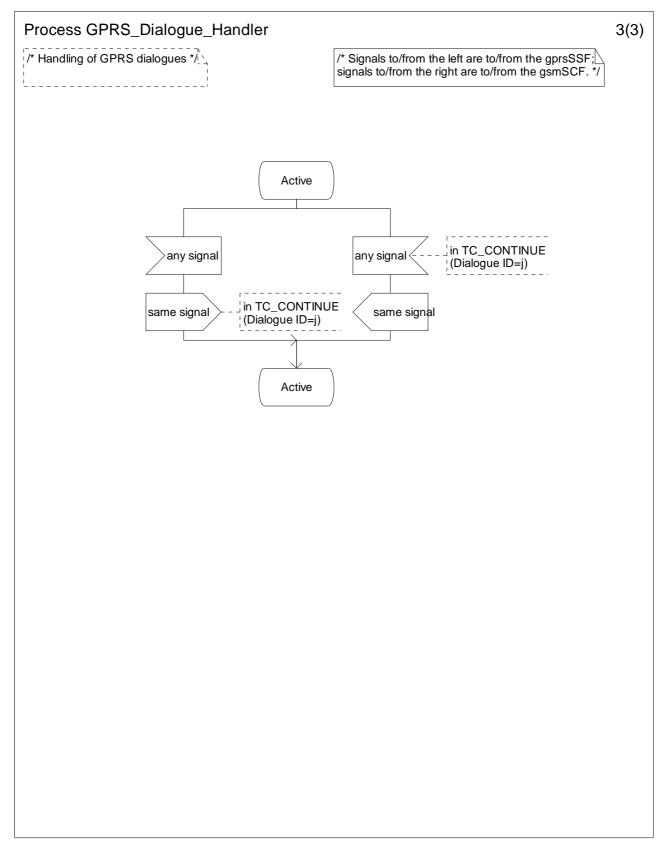


Figure 6.18-3: Process GPRS_Dialogue_Handler (sheet 3)

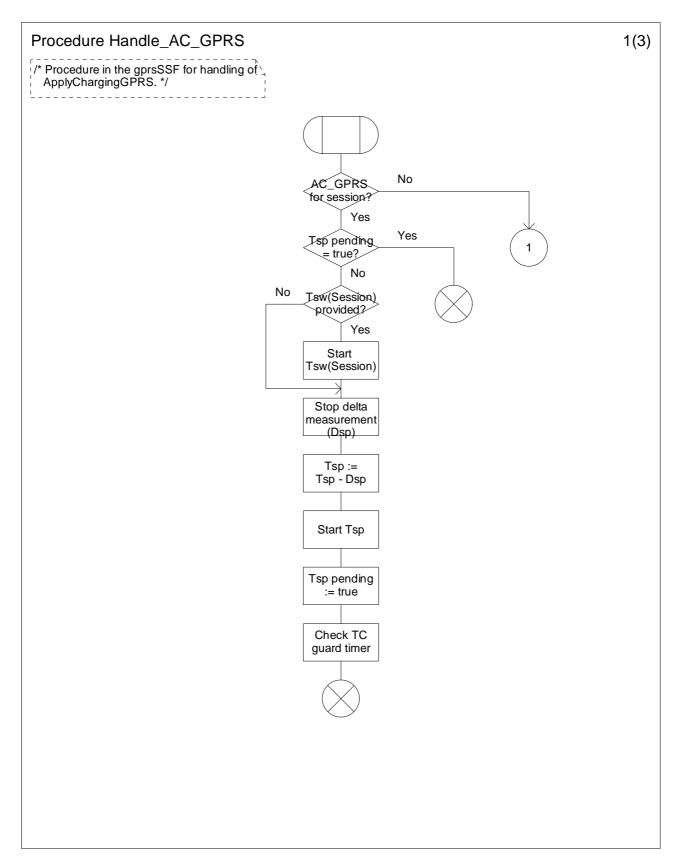


Figure 6.19-1: Procedure Handle_AC_GPRS (sheet 1)

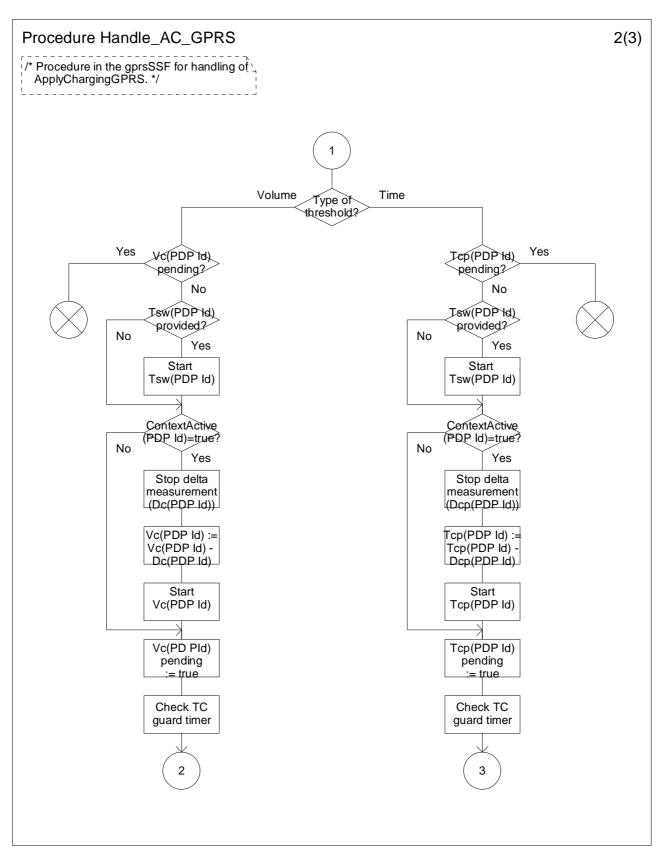


Figure 6.19-2: Procedure Handle_AC_GPRS (sheet 2)

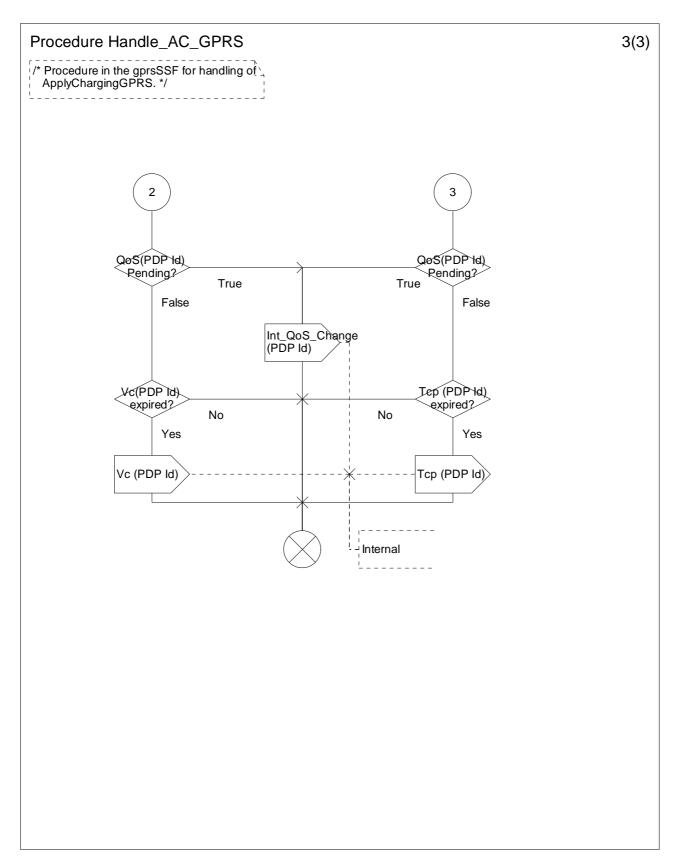


Figure 6.19-3: Procedure Handle_AC_GPRS (sheet 3)

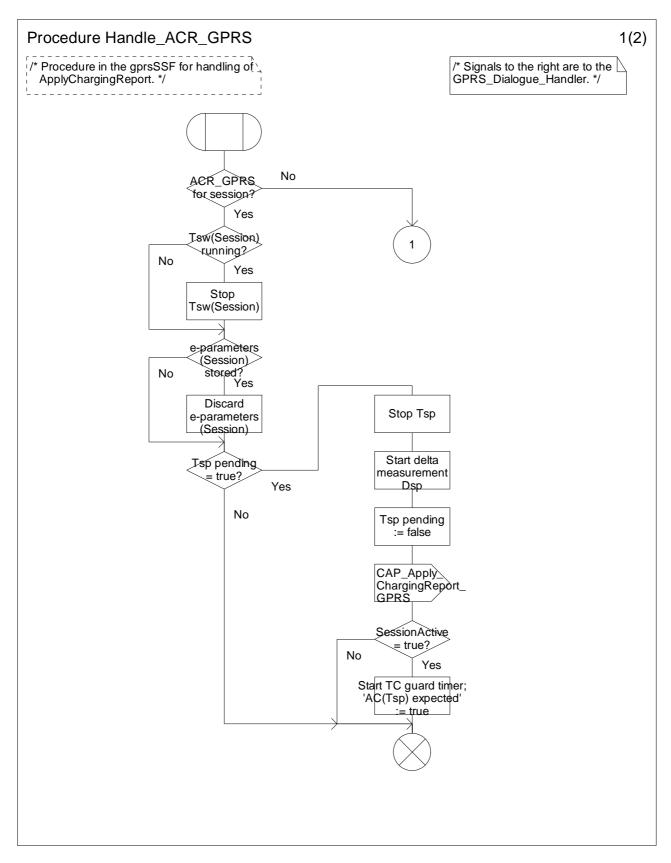


Figure 6.20-1: Procedure Handle_ACR_GPRS (sheet 1)

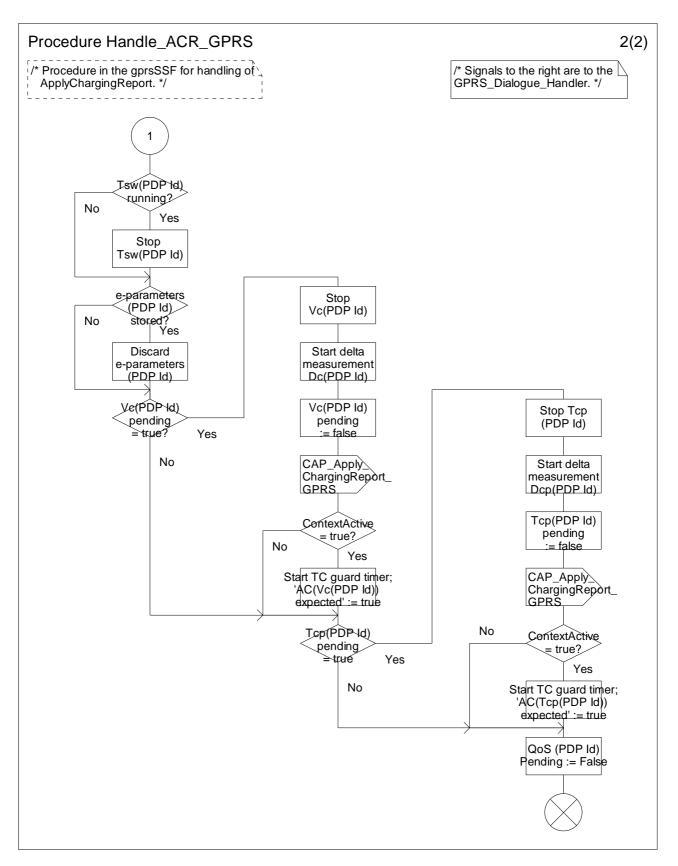


Figure 6.20-2: Procedure Handle_ACR_GPRS (sheet 2)

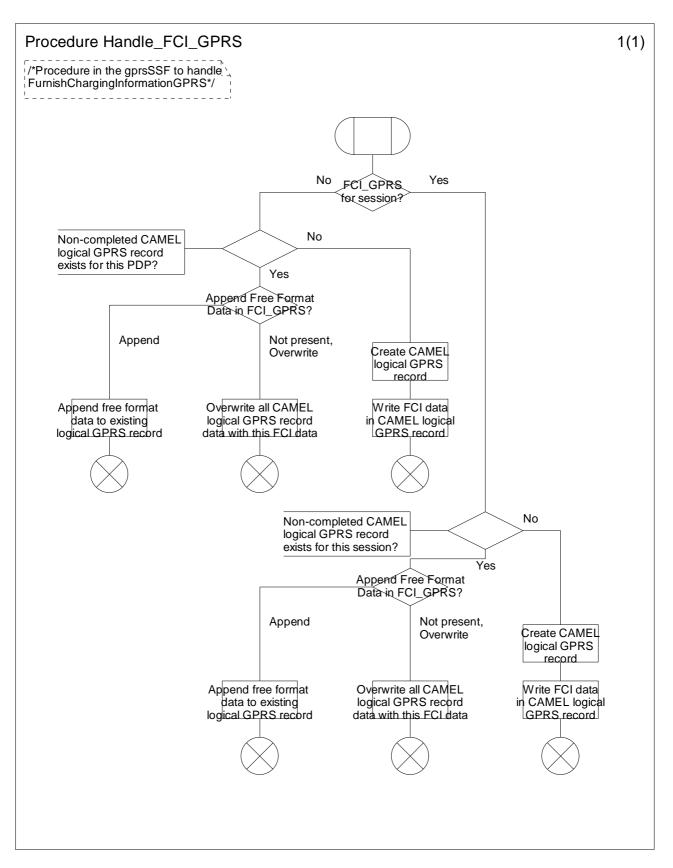


Figure 6.21-1: Procedure Handle_FCI_GPRS (sheet 1)

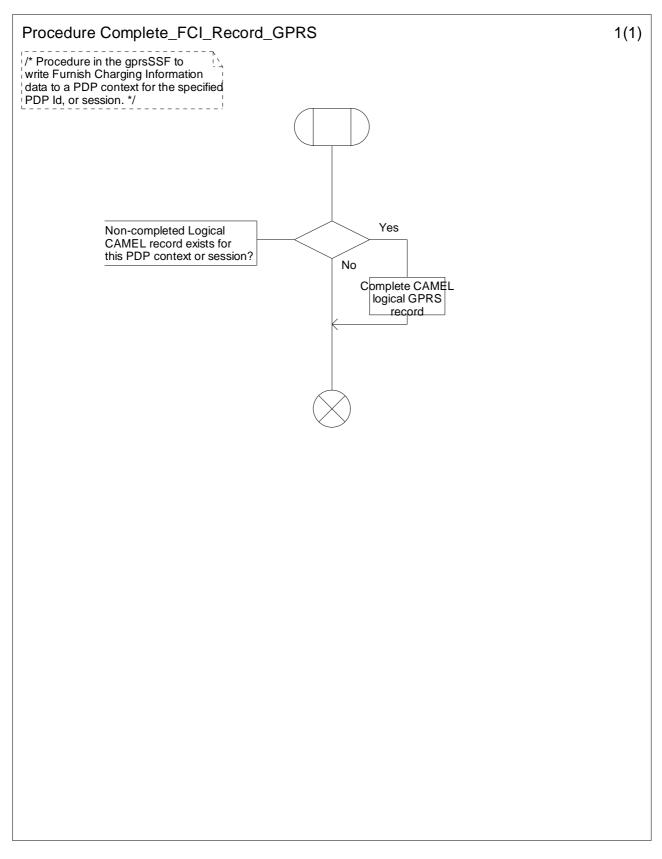


Figure 6.22-1: Procedure Complete_FCI_Record_GPRS (sheet 1)

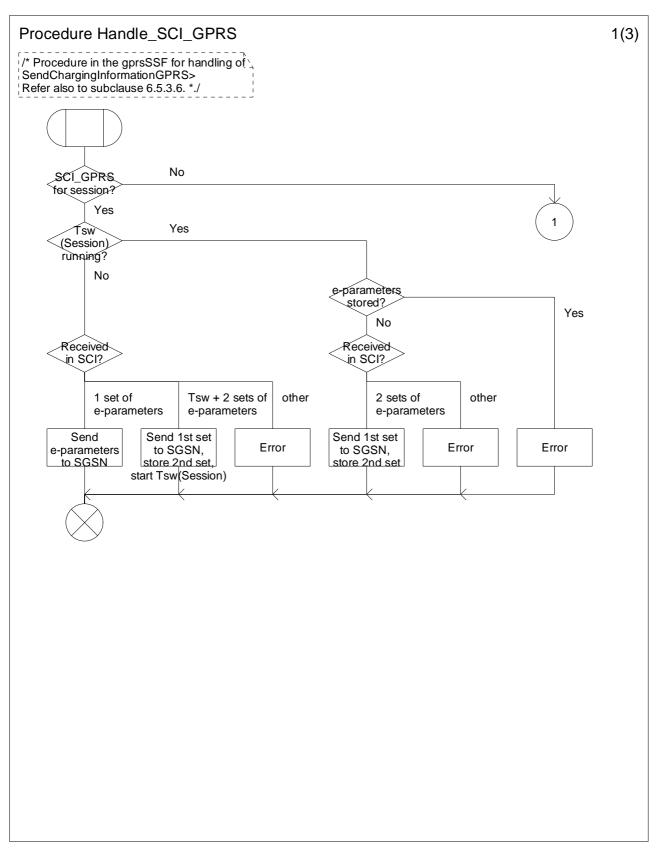


Figure 6.23-1: Procedure Handle_SCI_GPRS (sheet 1)

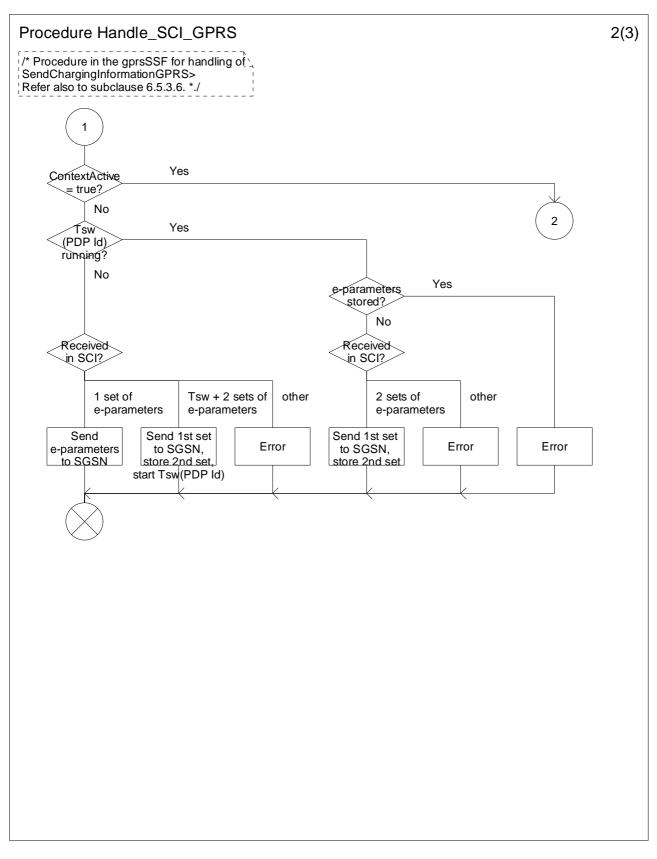


Figure 6.23-2: Procedure Handle_SCI_GPRS (sheet 2)

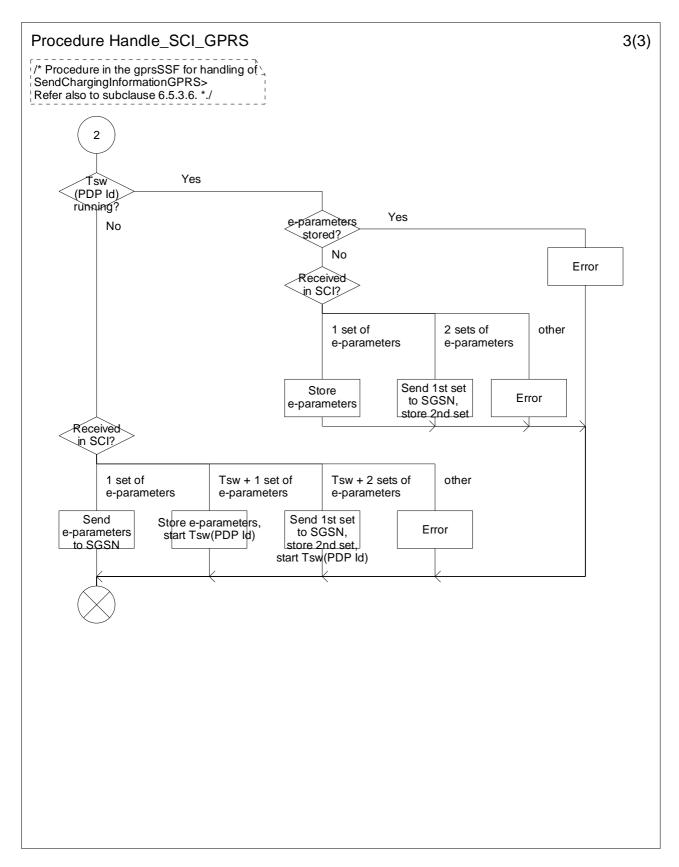


Figure 6.23-3: Procedure Handle_SCI_GPRS (sheet 3)

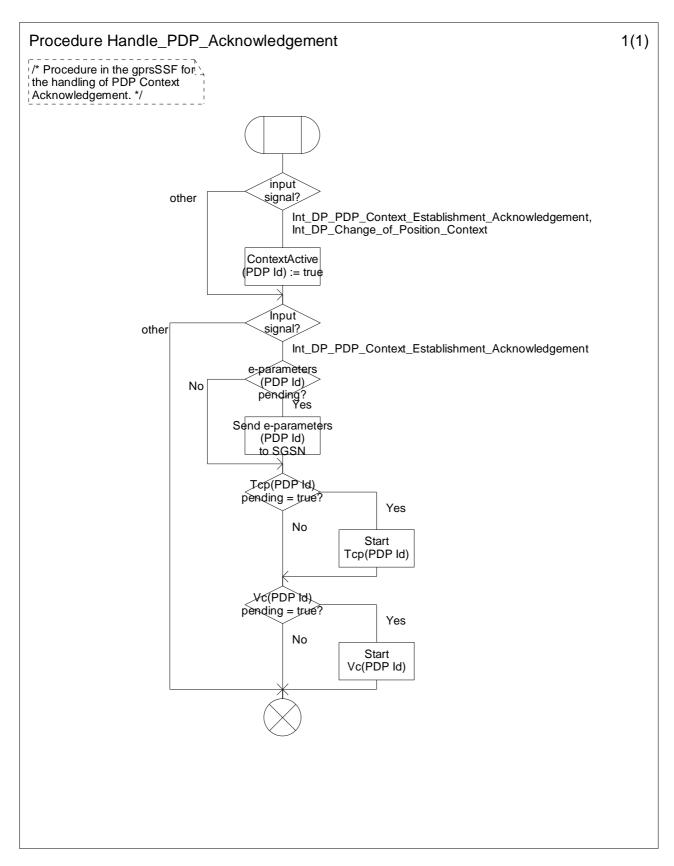


Figure 6.24-1: Procedure Handle_PDP_Acknowledgement (sheet 1)

6.6 Description of information flows

This subclause contains the detailed description of the information flows used by CAMEL for GPRS control.

Each Information Element (IE) is marked as Mandatory (M), Conditional (C), Specific conditions (S) or Optional (O) in the "Status" column.

An 'M' IE shall always be included. A 'C' IE shall be included if the sending entity has the necessary information to populate the IE. The conditions for the inclusion of an 'S' IE are shown in the 'Description' column of the definition table. An 'O' IE may be included or omitted as required by the service logic. This categorization is a functional classification, i.e. it defines the requirements for the stage 2 information. It is not a stage 3 classification to be used for the ASN.1 syntax of the protocol.

Details of errors and exceptions to these rules are specified in 3GPP TS 29.002 [34] and TS 29.078 [36].

6.6.1 gprsSSF to gsmSCF Information Flows

6.6.1.1 Activity Test GPRS ack

6.6.1.1.1 Description

This IF is the response to the Activity Test GPRS.

6.6.1.1.2 Information Elements

This IF contains no information elements.

6.6.1.2 Apply Charging Report GPRS

6.6.1.2.1 Description

This IF is used by the gprsSSF to report to the gsmSCF the information requested in the Apply Charging GPRS IF. In addition, this IF is used to notify the gsmSCF of changes in QoS. Note that there are several possible QoS profiles defined by the combinations of the different QoS attributes as defined in 3GPP TS 23.060 [15]. A PLMN may only support and charge on a limited subset of those QoS. It is recommended that changes in QoS are only reported in Apply Charging Report GPRS for those QoS profiles.

6.6.1.2.2 Information Elements

| Information element name | Status | Description |
|--------------------------|--------|---|
| Gprs Reference Number | С | This IE consists of a number assigned by the gprsSSF and a number |
| | | assigned by the gsmSCF. It is used for TCAP dialogue segmentation. |
| | | Refer to 3GPP TS 29.078 [36] for the usage of this element. |
| Charging Result | М | This IE contains the charging information for the PDP provided by the |
| | | gprsSSF. It is a choice between elapsed time and data volume. |
| Quality Of Service | С | This IE is described in a table below. |
| Active | М | This IE indicates if the GPRS session or PDP context is still established, or if |
| | | it has been detached or deactivated. |
| PDP ID | С | This IE identifies the PDP Context to which the IF applies. |
| | | Scenario 1: If this IE is not present in the IF, then the Apply Charging Report GPRS applies to the GPRS Session. If this IE is present in the IF, then the Apply Charging Report GPRS applies to the indicated PDP Context. |
| | | Scenario 2: This IE is not used in the IF. |
| Charging Roll Over | С | This IE indicates which parameter(s) of the Charging Result have overflowed. Refer to 3GPP TS 29.078 [36] for the usage of this element. |

| Information element name | Status | Description |
|--------------------------|--------|---|
| Negotiated QoS | С | This IE identifies the QoS which was negotiated between the user, the SGSN and the GGSN, as a result of a 'Modify PDP Context' request. This IE shall be included only if sending of the Apply Charging Report GPRS was triggered by a change in Quality of Service. This IE shall contain the negotiated QoS as on the time of sending the Apply Charging Report GPRS. |
| Negotiated QoS Extension | S | This IE contains a supplement to the Negotiated QoS. It shall be present if the Negotiated QoS IE is present and one or more of the following was negotiated between the MS, the SGSN and the GGSN: Source Statistics Descriptor; Signalling Indication; Maximum bit rate for downlink (extended); Guaranteed bit rate for downlink (extended). Otherwise, it shall be absent. |

Quality of Service contains the following information element:

6.6.1.3 Entity Released GPRS

6.6.1.3.1 Description

This IF is used by the gprsSSF to inform the gsmSCF at any phase that a GPRS Session has been detached or a PDP Context has been disconnected without reporting any EDP.

6.6.1.3.2 Information Elements

| Information element name | Status | Description |
|--------------------------|--------|---|
| Gprs Reference Number | С | This IE consists of a number assigned by the gprsSSF and a number assigned by the gsmSCF. It is used for TCAP dialogue segmentation. Refer to 3GPP TS 29.078 [36] for the usage of this element. |
| GPRS Cause | М | This IE contains the Cause value indicating the reason for the GPRS Session Detach event or the PDP Context Disconnection event. |
| PDP ID | С | This IE identifies the PDP Context to which the IF applies. |
| | | Scenario 1: If this IE is not present in the IF, then the Entity Released GPRS applies to the GPRS Session. If this IE is present in the IF, then the Entity Released GPRS applies to the indicated PDP Context. Scenario 2: This IE is not used in the IF. |

6.6.1.4 Event Report GPRS

6.6.1.4.1 Description

This IF is used to notify the gsmSCF of a GPRS event previously requested by the gsmSCF in a Request Report GPRS Event IF.

| Information element name | Status | Description |
|--------------------------|--------|--|
| Gprs Reference Number | С | This IE consists of a number assigned by the gprsSSF and a number assigned |
| | | by the gsmSCF. It is used for TCAP dialogue segmentation. |
| | | Refer to 3GPP TS 29.078 [36] for the usage of this element. |
| GPRS Event Type | Μ | This IE specifies the type of event that is reported. |
| Misc GPRS Info | М | This IE indicates the DP type (EDP-N or EDP-R). |
| GPRS Event Specific | Μ | This IE is described in a table below. |
| Information | | This IE contains information specific to the reported event. |
| PDP ID | С | This IE identifies the PDP Context to which the IF applies. |
| | | Scenario 1: If this IE is not present in the IF, then the Event Report GPRS applies to the GPRS Session. If this IE is present in the IF, then the Event Report GPRS applies to the indicated PDP Context. |
| | | Scenario 2: This IE is not used in the IF. |

6.6.1.4.2 Information Elements

If the *GPRS Event Type* contains DP Change of Position GPRS Session, then the GPRS Event Specific Information IE contains the following information elements:

| Information element name | Status | Description |
|------------------------------|--------|--------------------------|
| Location Information In SGSN | М | See subclause 7.6.1.2.2. |

If the *GPRS Event Type* contains DP Change of Position Context, then the GPRS Event Specific Information IE contains the following information elements:

| Information element name | Status | Description |
|------------------------------|--------|---|
| Access Point Name | S | This IE identifies the Access Point Name to which the MS is connected. |
| | | It shall be present, if available, at inter-SGSN routing area update. |
| | | It shall be absent at intra-SGSN routing area update. |
| Charging ID | S | This IE contains the Charging ID received from the GGSN for the PDP |
| | | context. |
| | | It shall be present, if available, at inter-SGSN routing area update. |
| | | It shall be absent at intra-SGSN routing area update. |
| Location Information In SGSN | М | See subclause 7.6.1.2.2. |
| End User Address | S | See subclause 6.6.1.5.2. |
| | | It shall be present, if available, at inter-SGSN routing area update. |
| | | It shall be absent at intra-SGSN routing area update. |
| Quality Of Service | S | This IE is described in a table below. |
| | | It shall be present, if available, at inter-SGSN routing area update. |
| | | It shall be absent at intra-SGSN routing area update. |
| Time And Time Zone | S | This IE contains the time that the gprsSSF met the detection point, and the |
| | | time zone the gprsSSF resides in. |
| | | It shall be present, if available, at inter-SGSN routing area update. |
| | | It shall be absent at intra-SGSN routing area update. |
| GGSN Address | S | This IE contains the GGSN address for control plane to which the MS is |
| | | connected, see 3GPP TS 23.003 [7]. |
| | | The SGSN shall report the GGSN address in the same IP version as in the |
| | | S-CDR. See 3GPP TS 32.251 [38]. |
| | | It shall be present, if available, at inter-SGSN routing area update. |
| | | It shall be absent at intra-SGSN routing area update. |

If the *GPRS Event Type* contains DP Detach or DP PDP context disconnection, then the GPRS Event Specific Information IE contains the following information elements:

| Information element name | Status | Description |
|--------------------------|--------|---|
| Initiating Entity | Μ | This IE identifies the entity that has initiated the disconnection or detachment. |
| Routeing Area Update | С | This IE indicates that the Detach or Disconnection is due to inter-SGSN |
| | | routeing area update. |

If the *GPRS Event Type* contains DP PDP context establishment, then the GPRS Event Specific Information IE contains the following information elements:

| Information element name | Status | Description |
|------------------------------|--------|---|
| Access Point Name | С | This IE identifies the Access Point Name the MS has requested to connect to. |
| End User Address | С | See subclause 6.6.1.5.2. |
| Quality Of Service | М | This IE is described in a table below. |
| Location Information In SGSN | М | See subclause 7.6.1.2.2. |
| Time And Time Zone | М | This IE contains the time that the gprsSSF met the detection point, and the time zone the gprsSSF resides in. |
| PDP Initiation Type | М | This IE indicates whether a PDP context was established as a result of a network-initiated request or as a result of a subscriber request. |
| Secondary PDP Context | С | This IE indicates that the PDP context activation was requested for a secondary PDP context. See 3GPP TS 23.060 [15]. |

If the *GPRS Event Type* contains DP PDP context establishment acknowledgement, then the GPRS Event Specific Information IE contains the following information elements:

| Information element name | Status | Description |
|------------------------------|--------|--|
| Access Point Name | М | This IE identifies the Access Point Name to which the MS is connected. |
| Charging ID | М | This IE contains the Charging ID received from the GGSN for the PDP context. |
| End User Address | М | See subclause 6.6.1.5.2. |
| Quality Of Service | Μ | This IE is described in a table below. |
| Location Information In SGSN | М | See subclause 7.6.1.2.2. |
| Time And Time Zone | М | This IE contains the time that the gprsSSF met the detection point, and the time zone the gprsSSF resides in. |
| GGSN Address | М | This IE contains the GGSN address for control plane to which the MS is connected, see 3GPP TS 23.003 [7]. The SGSN shall report the GGSN address in the same IP version as in the S-CDR. See 3GPP TS 32.251 [38]. |

Quality of Service contains the following information elements:

| Information element name | Status | Description |
|--------------------------|--------|--|
| Requested QoS | С | This IE identifies the QoS requested by the subscriber for the PDP Context. It shall be included if the EventReportGPRS is sent at PDP Context Establishment, at PDP Context Establishment Acknowledgement and at Change of Position Context. |
| Subscribed QoS | С | This IE identifies the subscribed QoS. It shall be included if the EventReportGPRS is sent at PDP Context Establishment, at PDP Context Establishment Acknowledgement and at Change of Position Context. |
| Negotiated QoS | С | This IE identifies the QoS which was negotiated between the user, the SGSN and the GGSN. It shall be included if the EventReportGPRS is sent at PDP Context Establishment Acknowledgement and at Change of Position Context. |
| Requested QoS Extension | S | This IE contains a supplement to the Requested QoS IE. It shall be present if the Requested QoS IE is present and the MS requested one or more of the following for the PDP context: Source Statistics Descriptor; Signalling Indication; Maximum bit rate for downlink (extended); Guaranteed bit rate for downlink (extended). Otherwise, it shall be absent. |
| Subscribed QoS Extension | S | This IE contains a supplement to the Subscribed QoS IE. It shall be present if the Subsribed QoS IE is present and one or more of the following is part of the subscription profile in the HLR: Maximum bit rate for downlink (extended); Guaranteed bit rate for downlink (extended). Otherwise, it shall be absent. |
| Negotiated QoS Extension | S | This IE contains a supplement to the Negotiated QoS. It shall be present if the Negotiated QoS IE is present and one or more of the following was negotiated between the MS, the SGSN and the GGSN: Source Statistics Descriptor; Signalling Indication; Maximum bit rate for downlink (extended); |

| Information element name | Status | Description |
|--------------------------|--------|--|
| | | Guaranteed bit rate for downlink (extended). |
| | | Otherwise, it shall be absent. |

6.6.1.5 Initial DP GPRS

6.6.1.5.1 Description

This IF is generated by the gprsSSF when a trigger is detected at a DP in the GPRS state models, to request instructions from the gsmSCF.

6.6.1.5.2 Information Elements

| Information element name | Status | Description |
|------------------------------|--------|--|
| Gprs Reference Number | М | This IE consists of a number assigned by the gprsSSF. It is used for TCAP |
| | | dialogue segmentation. |
| | | Refer to 3GPP TS 29.078 [36] for the usage of this element. |
| ServiceKey | М | This IE indicates to the gsmSCF the requested CAMEL Service. It is used to |
| | | address the required application/SLP within the gsmSCF. |
| GPRS Event Type | М | This IE indicates the armed GPRS DP event resulting in the Initial DP IF. |
| MSISDN | М | This IE contains the basic MSISDN of the MS. |
| IMSI | М | This IE identifies the mobile subscriber. |
| Time and Time zone | М | This IE contains the time that the gprsSSF was triggered, and the time zone in which the gprsSSF resides. |
| GPRS MS Class | С | This IE contains the MS network and radio access capabilities. |
| End User Address | С | This IE is described in a table below. |
| Quality of Service | С | This IE is described in a table below. |
| Access Point Name | С | This IE identifies the Access Point Name: |
| | | At DP Change Of Position Context contains the selected APN. |
| | | - AT DP PDP Context Establishment contains the APN which the MS has |
| | | requested. |
| | | AT DP PDP Context Establishment Acknowledgement contains the |
| | | selected APN. |
| Charging ID | С | This IE contains the Charging ID received from the GGSN for the PDP |
| | | context. |
| SGSN Capabilities | С | This IE specifies the capabilities of the SGSN to support the CAMEL |
| | | interworking, e.g. support of Advice of Charge. |
| Location Information in SGSN | М | This IE is described in subclause 7.6.1.2.2. |
| PDP Initiation Type | С | This IE indicates whether a PDP context was established as a result of a |
| | | network-initiated request or as a result of a subscriber request. |
| GGSN Address | С | This IE contains the GGSN address for control plane to which the MS is |
| | | connected, see 3GPP TS 23.003 [7]. |
| | | The SGSN shall report the GGSN address in the same IP version as in the |
| | | S-CDR. See 3GPP TS 32.251 [38]. |
| Secondary PDP context | С | This IE indicates that the PDP context activation was requested for a |
| | | secondary PDP context. See 3GPP TS 23.060 [15]. |
| | | This IE is not sent if this IF is initiated at DP Change of Position Context. |
| IMEI (with software version) | С | This IE contains the IMEISV (as defined in 3GPP TS 23.003 [7]) of the ME in |
| | | use by the served subscriber. |

Quality of Service contains the following information elements:

| Information element name | Status | Description |
|--------------------------|--------|--|
| Requested QoS | С | This IE identifies the QoS requested by the subscriber for a new PDP Context. It shall be included if the InitialDPGPRS is sent at PDP Context Establishment, at PDP Context Establishment Acknowledgement and at Change of Position Context. |
| Subscribed QoS | С | This IE identifies the subscribed QoS. It shall be included if the InitialDPGPRS is sent at PDP Context Establishment, at PDP Context Establishment Acknowledgement and at Change of Position Context. |
| Negotiated QoS | С | This IE identifies the QoS which was negotiated between the user, the SGSN and the GGSN. It shall be included if the Initial DP GPRS is sent at PDP |

| Information element name | Status | Description |
|--------------------------|--------|---|
| | | Context Establishment Acknowledgement and at Change of Position Context. |
| Requested QoS Extension | S | This IE contains a supplement to the Requested QoS IE. It shall be present if the Requested QoS IE is present and the MS requested one or more of the following for the PDP context: Source Statistics Descriptor; Signalling Indication; Maximum bit rate for downlink (extended); Guaranteed bit rate for downlink (extended). Otherwise, it shall be absent. |
| Subscribed QoS Extension | S | This IE contains a supplement to the Subscribed QoS IE. It shall be present if the Subsribed QoS IE is present and one or more of the following is part of the subscription profile in the HLR: Maximum bit rate for downlink (extended); Guaranteed bit rate for downlink (extended). Otherwise, it shall be absent. |
| Negotiated QoS Extension | S | This IE contains a supplement to the Negotiated QoS. It shall be present if the Negotiated QoS IE is present and one or more of the following was negotiated between the MS, the SGSN and the GGSN: Source Statistics Descriptor; Signalling Indication; Maximum bit rate for downlink (extended); Guaranteed bit rate for downlink (extended). Otherwise, it shall be absent. |

End User Address shall be populated as follows:

- At DP Change Of Position Context in an Inter-SGSN Routeing Area Update: Initial DP GPRS and EventReportGPRS contain the selected value;
- At DP PDP Context Establishment: Initial DP GPRS and Event Report GPRS contain the value which the MS has requested;
- At DP PDP Context Establishment Acknowledgement: Initial DP GPRS and Event Report GPRS contain the selected value. Note that the PDP Address is not always available at this DP.

For details see 3GPP TS 23.060 [15].

End User Address contains the following information elements:

| Information element name | Status | Description |
|--------------------------|--------|---|
| PDP Type Organization | С | This IE identifies the PDP Type Organisation (e.g. IETF). |
| PDP Type Number | С | This IE identifies the PDP type, e.g. IPv4 or IPv6. |
| PDP Address | С | This IE identifies the address of the subscriber for a new PDP Context. |

6.6.2 gsmSCF to gprsSSF Information Flows

6.6.2.1 Activity Test GPRS

6.6.2.1.1 Description

This IF is used to check for the continued existence of a relationship between the gsmSCF and gprsSSF. If the relationship is still in existence, then the gprsSSF will respond. If no reply is received, then the gsmSCF will assume that the gprsSSF has failed in some way and will take the appropriate action.

6.6.2.1.2 Information Elements

| Information element name | Status | Description |
|--------------------------|--------|--|
| Gprs Reference Number | | This IE consists of a number assigned by the gprsSSF and a number assigned by the gsmSCF. It is used for TCAP dialogue segmentation. Refer to 3GPP TS 29.078 [36] for the usage of this element. |

6.6.2.2 Apply Charging GPRS

6.6.2.2.1 Description

This IF is used for interacting from the gsmSCF with the gprsSSF charging mechanisms to control the charging of a GPRS session or a PDP Context.

6.6.2.2.2 Information Elements

| Information element name | Status | Description |
|--------------------------|--------|---|
| Gprs Reference Number | С | This IE consists of a number assigned by the gprsSSF and a number assigned by the gsmSCF. It is used for TCAP dialogue segmentation. Refer to 3GPP TS 29.078 [36] for the usage of this element. |
| Charging Characteristics | М | This IE specifies the charging related information to be provided by the gprsSSF and the conditions on which this information has to be provided back to the gsmSCF. It is a choice between granted volume and granted time for the data transfer. Time charging may be applied to GPRS Session or PDP Contexts; volume charging may be applied to PDP Context only. |
| Tariff Switch Interval | 0 | This information element specifies the time until the next tariff switch occurrence. |
| PDP ID | С | This IE identifies the PDP Context to which the IF applies. Scenario 1: If this IE is not present in the IF, then the Apply Charging GPRS applies to the GPRS Session. If this IE is present in the IF, then the Apply Charging GPRS applies to the indicated PDP Context. Scenario 2: This IE is not used in the IF. |

6.6.2.3 Apply Charging Report GPRS ack

6.6.2.3.1 Description

This IF is the response to the Apply Charging Report GPRS.

6.6.2.3.2 Information Elements

This IF contains no information elements.

6.6.2.4 Cancel GPRS

6.6.2.4.1 Description

This IF is used by the gsmSCF to request the gprsSSF to cancel all EDPs and reports.

6.6.2.4.2 Information Elements

| Information element name | Status | Description |
|--------------------------|--------|--|
| Gprs Reference Number | С | This IE consists of a number assigned by the gprsSSF and a number assigned by the gsmSCF. It is used for TCAP dialogue segmentation. Refer to 3GPP TS 29.078 [36] for the usage of this element. |
| PDP ID | С | This IE identifies the PDP Context to which the IF applies. Scenario 1: If this IE is not present in the IF, then all pending reports of the GPRS Session and all pending reports of the PDP Contexts shall be cancelled and all armed events of the GPRS Session, all armed events of the PDP Contexts and all generically armed events shall be disarmed. If this IE is |
| | | present in the IF, then all pending reports of the indicated PDP Context shall be cancelled and all armed events of the indicated PDP Context shall be disarmed. Scenario 2: This IE is not used in the IF. |

6.6.2.5 Connect GPRS

6.6.2.5.1 Description

This IF is used by the gsmSCF to request the gprsSSF to modify the APN used when establishing a PDP Context. This IF shall not be used for a secondary PDP context or for a network initiated PDP context.

6.6.2.5.2 Information Elements

| Information element name | Status | Description |
|--------------------------|--------|--|
| Access Point Name | М | This IE contains the Access Point Name (APN) to be used when establishing the PDP Context. The gsmSCF should provide an APN which is allowed by the served subscriber's subscription. The APN provided by the gsmSCF is used for selecting the primary PDP context as specified in 3GPP TS 23.060 [15]. The gsmSCF provided APN may consist of Network Identity (NI) only, or Network Identity and Operator Identity (OI). The APN provided by the gsmSCF replaces entirely the APN requested by the MS. If the gsmSCF does not provide OI in APN then the SGSN selects the OI independent of MS. |
| PDP ld | С | This IE identifies the PDP Context to which the IF applies. Scenario 1: There shall always be this IE present in this IF. This IE indicates the PDP Context to which the Connect GPRS applies. Scenario 2: This IE is not used in the IF. |

6.6.2.6 Continue GPRS

6.6.2.6.1 Description

This information flow requests the gprsSSF to proceed with processing at the DP at which it previously suspended processing to await gsmSCF instructions. The gprsSSF completes DP processing, and continues processing (i.e. proceeds to the next point in the Attach/Detach State Model or PDP Context State Model) without substituting new data from the gsmSCF.

6.6.2.6.2 Information Elements

| Information element name | Status | Description |
|--------------------------|--------|--|
| PDP ID | С | This IE identifies the PDP Context to which the IF applies. |
| | | Scenario 1: If this IE is not present in the IF, then the Continue GPRS applies to the GPRS Session. If this IE is present in the IF, then the Continue GPRS applies to the indicated PDP Context. Scenario 2: This IE is not used in the IF. |

6.6.2.7 Entity Released GPRS ack

6.6.2.7.1 Description

This IF is the response to the Entity Released GPRS.

6.6.2.7.2 Information Elements

This IF contains no information elements.

6.6.2.8 Event Report GPRS ack

6.6.2.8.1 Description

This IF is the response to the Event Report GPRS.

6.6.2.8.2 Information Elements

This IF contains no information elements.

6.6.2.9 Furnish Charging Information GPRS

6.6.2.9.1 Description

This IF is used to request the gprsSSF to include information in the CAMEL specific logical call record.

The logical call record is created when FCI-GPRS is received and a logical call record for that state model does not exist. For modelling purposes the logical call record is buffered in the gprsSSF. The gprsSSF completes logical call records as defined in the SDLs. Once the logical call record is completed, then its free format data are moved to the corresponding CDR and the logical call record is deleted.

In the SGSN there is a separate Logical call record for the attach/detach state model and for each PDP context.

The CSE can send multiple concatenated FCIs per Logical Call Record for completion. The total maximum of free format data is 160 octets per Logical Call Record. The 160 octets may be sent in one or more FCI IF. If there is incomplete free format data and one or more new FCI IFs is/are received to overwrite the incomplete data, then the incomplete data are discarded and the gsmSCF can send another 160 octets per CDR.

6.6.2.9.2 Information Elements

| Information element name | Status | Description |
|--|--------|---|
| Gprs Reference Number | | This IE consists of a number assigned by the gprsSSF and a number assigned by the gsmSCF. It is used for TCAP dialogue segmentation. |
| FCI GPRS Billing Charging Characteristics | М | This IE is described in a table below. |

FCI GPRS Billing Charging Characteristics contains the following information:

| Information element name | Status | Description |
|--------------------------|--------|--|
| FCIBCCCAMEL Sequence 1 | М | This IE is described in a table below. |

FCIBCCCAMEL Sequence 1 contains the following information:

| Information element name | Status | Description |
|--------------------------|--------|---|
| Free Format Data | М | This IE contains free format data to be inserted in the CAMEL logical call record. |
| Append Free Format Data | 0 | This IE indicates that the gprsSSF shall append the free format data to the Logical call record. In the SGSN there is a separate Logical call record for the attach/detach state model and for each PDP context. If this IE is present indicating "Append", the gprsSSF shall append the free format data received in this IF to the free format data already present in the Logical call record for that GPRS session or PDP Context. If this IE is absent or indicates "Overwrite", then the gprsSSF shall overwrite all free format data already present in the Logical call record for that GPRS session or PDP Context. If this IE is absent or indicates "Overwrite", then the gprsSSF shall overwrite all free format data already present in the Logical call record for that GPRS session or PDP Context, by the free format data received in this IF. If no Logical call record exists yet for that GPRS session or PDP Context, then the gprsSSF shall ignore this IE. |
| PDP Id | С | This IE identifies the PDP Context to which the IF applies. Scenario 1: If this IE is not present in the IF, then the Furnish Charging Information GPRS applies to the GPRS Session. If this IE is present in the IF, then the Furnish Charging Information GPRS applies to the indicated PDP Context. Scenario 2: This IE is not used in the IF. |

6.6.2.10 Release GPRS

6.6.2.10.1 Description

This IF is used by the gsmSCF to tear down an existing GPRS session or PDP Context at any time.

6.6.2.10.2 Information Elements

| Information element name | Status | Description |
|--------------------------|--------|--|
| Gprs Reference Number | С | This IE consists of a number assigned by the gprsSSF and a number assigned |
| | | by the gsmSCF. It is used for TCAP dialogue segmentation. |
| GPRS Cause | М | This IE contains the Cause value indicating the reason for releasing the GPRS |
| | | session or PDP context. |
| PDP ID | С | This IE identifies the PDP Context to which the IF applies. |
| | | Scenario 1: If this IE is not present in the IF, then the Release GPRS applies to the GPRS Session, in which case the GPRS Session and all PDP Contexts shall be released. If this IE is present in the IF, then the Release GPRS applies to the indicated PDP Context, in which case the indicated PDP Context shall be released. Scenario 2: This IE is not used in the IF. |

6.6.2.11 Request Report GPRS Event

6.6.2.11.1 Description

This IF is used to request the gprsSSF to monitor for an event and send a notification back to the gsmSCF when the event is detected (see Event Report GPRS IF).

6.6.2.11.2 Information Elements

| Information element name | Status | Description |
|--------------------------|--------|---|
| Gprs Reference Number | С | This IE consists of a number assigned by the gprsSSF and a number assigned |
| | | by the gsmSCF. It is used for TCAP dialogue segmentation. |
| GPRS Event | М | This IE specifies the event or events of which a report is requested. |
| PDP ID | С | This IE identifies the PDP Context to which the IF applies. |
| | | Scenario 1: If this IF is used to arm an event related to the GPRS Session, then this IF shall not include this IE. If this IF is used to arm an event related to a specific PDP Context, then this IF shall include this IE for that PDP Context. If this IF is used to generically arm a PDP Context related event, then this IF shall not include this IE. Scenario 2: This IE is not used in the IF. |

GPRS Event contains the following information elements:

| Information element name | Status | Description |
|--------------------------|--------|---|
| GPRS Event type | М | This IE specifies the type of event of which a report is requested. |
| Monitor Mode | М | This IE indicates how the event shall be reported. |

6.6.2.12 Reset Timer GPRS

6.6.2.12.1 Description

This IF is used to refresh the gprsSSF timer.

| Information element name | Status | Description |
|--------------------------|--------|--|
| Gprs Reference Number | С | This IE consists of a number assigned by the gprsSSF and a number assigned |
| | | by the gsmSCF. It is used for TCAP dialogue segmentation. |
| Timer ID | М | This IE specifies the default value for the Tssf timer. |
| Timer Value | М | This IE specifies the value to which the timer Tssf shall be set. |

6.6.2.12.2 Information Elements

6.6.2.13 Send Charging Information GPRS

6.6.2.13.1 Description

This IF is used to send e-parameters from the gsmSCF to the gprsSSF. If charge advice information is received from the gsmSCF, it shall replace the charge advice information which would be generated by the SGSN and inhibit any further generation of CAI by the SGSN. Further processing of the charge advice information by the SGSN shall be in accordance with the Advice of Charge supplementary service.

If the SGSN supports Advice of Charge, then the gsmSCF may use this IF to send e-parameters to the gprsSSF. However, if the subscriber is not provisioned with the Advice of Charge supplementary service, then no e-parameters shall be sent to the MS and no error due to this fact shall be sent back to the gsmSCF.

If the SGSN does not support Advice of Charge, then the gsmSCF shall not send e-parameters to the gprsSSF.

The SGSN's support of Advice of Charge is indicated in the Initial DP GPRS IF.

NOTE: If charge advice information is received from the gsmSCF after charge information has been generated by the SGSN and sent to the MS, the behaviour of the service may be unpredictable or incorrect; the service designer should therefore ensure that the first set of charge advice information is sent to the gprsSSF before charge information is sent to the to the MS.

6.6.2.13.2 Information Elements

| Information element name | Status | Description |
|---|--------|---|
| Gprs Reference Number | С | This IE consists of a number assigned by the gprsSSF and a number assigned by the gsmSCF. It is used for TCAP dialogue segmentation. |
| SCI GPRS Billing ChargingCharacteristics | Μ | This IE defines the Advice Of Charge related information to be provided to the Mobile Station, if supported by the SGSN. |

GPRS SCI Billing Charging Characteristics contains the following information elements:

| Information element name | Status | Description |
|--------------------------|--------|--|
| AOC GPRS | M | This IE is present after an Activate PDP Context Accept or Attach Accept has been received from the SGSN. This IE defines the Advice Of Charge related information to be provided to the Mobile Station, if supported by the SGSN. |
| PDP ld | С | This IE identifies the PDP Context to which the IF applies. Scenario 1: If this IE is not present in the IF, then the Send Charging Information GPRS applies to the GPRS Session. If this IE is present in the IF, |
| | | then the Send Charging Information GPRS applies to the indicated PDP Context. Scenario 2: This IE is not used in the IF. |

AOC GPRS contains the following information elements:

| Information element name | Status | Description |
|--------------------------|--------|---|
| AOC Initial | Μ | This IE contains CAI elements as defined in 3GPP TS 22.024 [3]. |
| AOC Subsequent | 0 | This IE is described in a table below. |

3GPP TS 23.078 version 8.0.0 Release 8

616

AOC Subsequent contains the following information elements:

| Information element name | Status | Description |
|--------------------------|--------|--|
| CAI Elements | Μ | This IE contains CAI elements as defined in 3GPP TS 22.024 [3]. |
| Tariff Switch Interval | 0 | This IE indicates the tariff switch time until the next tariff switch applies. |

6.6.3 HLR to SGSN Information Flows

6.6.3.1 Delete Subscriber Data

6.6.3.1.1 Description

This IF is used by the HLR to delete CAMEL subscription data from an SGSN. It is specified in 3GPP TS 29.002 [34].

6.6.3.1.2 Information Elements

The Delete Subscriber Data IF contains the following CAMEL specific information elements:

| Information element name | Status | Description |
|-------------------------------------|--------|--|
| CAMEL Subscription Info Withdraw | 0 | This IE identifies that all CSIs shall be deleted from the subscriber data in SGSN. |
| Specific CSI Withdraw | | This IE is used to indicate that only GPRS-CSI shall be deleted from the SGSN. This IE should not be present when CAMEL Subscription Info Withdraw is present. |

6.6.3.2 Insert Subscriber Data

6.6.3.2.1 Description

This IF is specified in 3GPP TS 29.002 [34] and used by the HLR to insert subscriber data in the SGSN.

6.6.3.2.2 Information Elements

Insert Subscriber Data contains the following CAMEL specific information element:

| Information element name | Status | Description |
|--------------------------|--------|--|
| GPRS-CSI | 0 | This IE identifies the subscriber as having CAMEL GPRS services. |

GPRS-CSI contains the following information elements:

| Information element name | Status | Description |
|---------------------------|--------|------------------------|
| GsmSCF Address | М | See subclause 6.3.1.1. |
| Service Key | М | See subclause 6.3.1.2. |
| Default Session Handling | М | See subclause 6.3.1.3. |
| TDP List | М | See subclause 6.3.1.4. |
| CAMEL Capability Handling | М | See subclause 6.3.1.5. |

6.6.4 SGSN to HLR Information Flows

6.6.4.1 Insert Subscriber Data ack

6.6.4.1.1 Description

This IF is used by the SGSN to indicate to the HLR the result of the Insert Subscriber Data IF. It is specified in 3GPP TS 29.002 [34].

6.6.4.1.2 Information Elements

Insert Subscriber Data ack contains the following CAMEL specific information elements:

| Information element name | Status | Description |
|--------------------------|--------|--|
| Supported CAMEL Phases | S | This IE identifies which CAMEL phases are supported by the SGSN. It shall be present when a CSI has been included in the Insert Subscriber Data IF. |
| Offered CAMEL4 CSIs | S | This IE indicates the CAMEL phase 4 CSIs offered in the SGSN. It shall be present if a CSI has been included in the Insert Subscriber Data IF. |

Offered CAMEL4 CSIs contains the following information elements:

| Information element name | Status | Description |
|--------------------------|--------|--|
| MT-SMS-CSI | S | This IE indicates the offer of CAMEL phase 4 MT-SMS-CSI. It shall be present if a CSI has been included in the Insert Subscriber Data IF. |
| MG-CSI | S | This IE indicates the offer of CAMEL phase 4 MG-CSI. It shall be present if a CSI has been included in the Insert Subscriber Data IF. |
| PSI Enhancements | S | This IE indicates the offer of CAMEL phase 4 Enhancements of Provide Subscriber Information. |

6.6.4.2 Update GPRS Location

6.6.4.2.1 Description

This IF is used by the SGSN to indicate to the HLR the CAMEL phases supported by the SGSN. It is specified in 3GPP TS 29.002 [34].

6.6.4.2.2 Information Elements

Update GPRS location contains the following CAMEL specific information element:

| Information element name | Status | Description |
|--------------------------|--------|--|
| Supported CAMEL Phases | | This IE identifies which CAMEL phases are supported by the SGSN. The SGSN may indicate support of CAMEL phase 3 or higher. It shall be present when the SGSN supports CAMEL. |
| Offered CAMEL4 CSIs | | This IE indicates the CAMEL phase 4 CSIs offered in the SGSN. It shall be present if the "Supported CAMEL Phases" IE indicates support of CAMEL phase 4. |

Offered CAMEL4 CSIs contains the following information elements:

| Information element name | Status | Description |
|--------------------------|--------|---|
| MT-SMS-CSI | S | This IE indicates the offer of CAMEL phase 4 MT-SMS-CSI. |
| MG-CSI | S | This IE indicates the offer of CAMEL phase 4 MG-CSI. |
| PSI Enhancements | S | This IE indicates the offer of CAMEL phase 4 Enhancements of Provide Subscriber Information. |

7 Short Message Services

7.1 Architecture

7.1.1 Functional Entities used for CAMEL

This subclause describes the functional architecture needed to support Mobile Originating Short Message Service (MO SMS) and Mobile Terminating Short Message Service (MT SMS) interworking for CAMEL. Figures 7.1-1 and 7.1-2 show the functional entities involved in MO SMS or MT SMS requiring CAMEL support. Further details of the

architecture needed to support Mobile Originating Short Message Service (MO SMS) and Mobile Terminating Short Message Service (MT SMS) are given in 3GPP TS 23.040 [14].

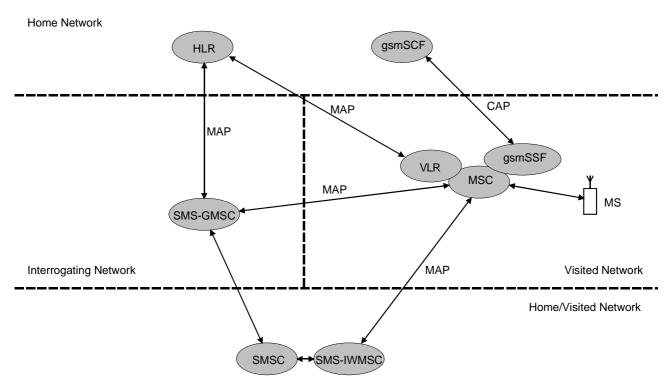


Figure 7.1-1: Functional architecture for support of CAMEL control of MSC switched MO and MT SMS

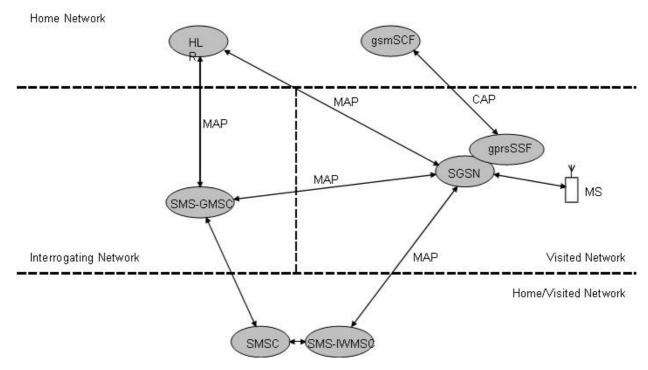


Figure 7.1-2: Functional architecture for support of CAMEL control of SGSN switched MO and MT SMS

HLR: The HLR stores MO-SMS-CSI and/or MT-SMS-CSI. MO-SMS-CSI contains subscription information for subscribers that require CAMEL support of MO SMS. MT-SMS-CSI contains subscription information for subscribers

that require CAMEL support of MT SMS. One or both of MO-SMS-CSI and MT-SMS-CSI are transferred to the VLR or to the SGSN on Location Update and Restore Data or when MO-SMS-CSI or MT-SMS-CSI has changed.

VLR: The VLR receives the MO-SMS-CSI and MT-SMS-CSI for the subscriber from the HLR. MO-SMS-CSI and MT-SMS-CSI are used by the MSC to determine whether a Service Logic shall be invoked for an MO SMS submission or MT SMS delivery.

MSC: The MSC receives MO-SMS-CSI and MT-SMS-CSI from the VLR and uses this to determine whether a Service Logic shall be invoked for an MO SMS submission or MT SMS delivery.

SGSN: The SGSN receives the MO-SMS-CSI and MT-SMS-CSI for the subscriber from the HLR. The SGSN uses the MO-SMS-CSI and MT-SMS-CSI to determine whether a Service Logic shall be invoked for an MO SMS submission or MT SMS delivery.

gprsSSF: see subclause 3.1.

gsmSSF: see subclause 3.1.

gsmSCF: see subclause 3.1.

SMSC: The Short Message Service Centre accepts messages submitted by an MS or other MO short message entity, stores them and delivers them to the destination MS or other MT short message entity.

SMS-GMSC: The Short Message Service Gateway MSC receives short messages from the SMSC, interrogates the HLR for routeing information to deliver each short message and forwards each short message to the serving node (MSC or SGSN) for delivery to the destination MS. The SMS-GMSC may be physically integrated with the SMSC or with the MSC for the destination subscriber.

SMS-IWMSC: The Short Message Service InterWorking MSC terminates the MAP signalling from the MSC or the SGSN for MO short message submission, and transfers the short message to the SMSC, The SMS-IWMSC may be physically integrated with the SMSC or with the MSC for the originating subscriber.

7.1.2 Interfaces defined for CAMEL

7.1.2.1 HLR - VLR interface

This interface is used to send CAMEL related subscriber data (MO-SMS-CSI and MT-SMS-CSI) to a visited MSC/VLR or to remove CAMEL related subscriber data from a visited MSC/VLR.

7.1.2.2 HLR - SGSN interface

This interface is used to send CAMEL related subscriber data (MO-SMS-CSI and MT-SMS-CSI) to a visited SGSN or to remove CAMEL related subscriber data from a visited SGSN.

7.1.2.3 gsmSSF - gsmSCF interface

This interface is used by the gsmSCF to control the handling of MO SMS and MT SMS in the MSC. A relationship on this interface is opened as a result of the gsmSSF sending a request for instructions to the gsmSCF.

7.1.2.4 gprsSSF - gsmSCF interface

This interface is used by the gsmSCF to control the handling of MO SMS and MT SMS in the SGSN. A relationship on this interface is opened as a result of the gprsSSF sending a request for instructions to the gsmSCF.

7.1.2.5 MSC - gsmSSF interface

This is an internal interface. The interface is described in the present document to make it easier to understand the handling of DPs (arming/disarming of DPs, DP processing etc.).

7.1.2.6 SGSN - gprsSSF interface

This is an internal interface. The interface is described in the present document to make it easier to understand the handling of DPs (arming/disarming of DPs, DP processing etc.).

7.1.2.7 MSC - VLR interface

This is an internal interface. The interface is described in the present document to make it easier to understand the internal information flow within the MSC/VLR.

7.1.2.8 MSC - SMSC interface

This interface is used by the MSC to submit a SM to the SMSC and to deliver a SM to the MSC.

7.1.2.9 SGSN - SMSC interface

This interface is used by the SGSN to submit a SM to the SMSC and to deliver a SM to the SGSN.

7.2 Detection Points (DPs)

For the general handling of the DPs, see subclause 4.2.

7.2.1 Criteria at DP SMS Delivery Request

The HLR may store a criterion that indicates when triggering shall take place. The criterion for DP SMS_Delivery_Request consists of a list of TPDU types. Refer to 3GPP TS 23.040 [14] for the available TPDU types. When the TPDU type of the Short Message is present in the list of TPDU types, then triggering shall take place. Otherwise, triggering shall not take place.

If no criterion is defined for a subscriber, then triggering shall take place regardless of the TPDU type of the Short Message.

7.3 Description of CAMEL Subscriber Data

Note: CAMEL Phase 3 specifies SMS-CSI for MO SMS CAMEL Services. CAMEL Phase 4 specifies MO-SMS-CSI for MO SMS CAMEL Services and MT-SMS-CSI for MT SMS CAMEL Services. SMS-CSI and MO-SMS-CSI are, however, syntactically and functionally identical.

7.3.1 Mobile Originating Short Message Service CAMEL Subscription Information (MO-SMS-CSI)

This subclause defines the contents of the Short Message Service CAMEL Subscription Information.

7.3.1.1 gsmSCF address

Address to be used to access the gsmSCF for a particular subscriber. The address shall be an E.164 number to be used for routeing.

7.3.1.2 Service Key

The Service Key identifies to the gsmSCF the service logic.

7.3.1.3 Default SMS Handling

The Default SMS Handling indicates whether the Short Message submission shall be released or continued as requested in the case of error in the dialogue between gsmSCF and gsmSSF or gprsSSF.

7.3.1.4 TDP List

The TDP List indicates on which detection point triggering shall take place. For MO-SMS-CSI only DP SMS_Collected_Info is used.

7.3.1.5 CAMEL Capability Handling

CAMEL Capability Handling indicates the phase of CAMEL which is asked by the gsmSCF for the service. This parameter shall be set to CAMEL Phase 3

7.3.1.6 CSI state

The CSI state indicates whether the MO-SMS-CSI is active or not.

7.3.1.7 Notification flag

The notification flag indicates whether the change of the MO-SMS-CSI shall trigger Notification on Change of Subscriber Data or not.

7.3.2 Mobile Terminating Short Message Service CAMEL Subscription Information (MT-SMS-CSI)

This subclause defines the contents of the Mobile Terminating Short Message Service CAMEL Subscription Information.

7.3.2.1 gsmSCF address

Address to be used to access the gsmSCF for a particular subscriber. The address shall be an E.164 number to be used for routeing.

7.3.2.2 Service Key

The Service Key identifies to the gsmSCF the service logic.

7.3.2.3 Default SMS Handling

The Default SMS Handling indicates whether the Short Message delivery shall be released or continued as requested in the case of error in the dialogue between gsmSCF and gsmSSF or gprsSSF.

7.3.2.4 TDP List

The TDP List indicates on which detection point triggering shall take place. For MT-SMS-CSI only DP SMS_Delivery_Request is used.

7.3.2.5 DP criteria

The DP criteria indicate whether the SMS_SSF shall request the gsmSCF for instructions.

7.3.2.6 CAMEL Capability Handling

CAMEL Capability Handling indicates the phase of CAMEL which is asked by the gsmSCF for the service. This parameter shall be set to CAMEL Phase 4.

7.3.2.7 CSI state

The CSI state indicates whether the MT-SMS-CSI is active or not.

7.3.2.8 Notification flag

The notification flag indicates whether the change of the MT-SMS-CSI shall trigger Notification on Change of Subscriber Data or not.

7.3.3 gsmSCF address list for CSI

The gsmSCF address list indicates a list of gsmSCF addresses to which Notification on Change of Subscriber Data is to be sent. This list is common to all CSI's.

7.4 Description of SMS State Models

7.4.1 General Handling

See subclause 4.4.1.

The State Model for MO SMS handling contains Points in Association (PIA's) instead of Points in Call (PIC's).

7.4.2 Mobile Originating SMS State Models

7.4.2.1 Description of MO SMS state model

The MO SMS state model is used to describe the actions in an MSC and in a SGSN during Mobile Originating SMS.

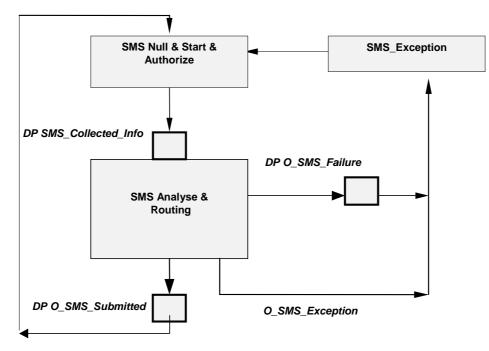


Figure 7.2: MO SMS State Model

| CAMEL Detection Point | DP Type | Description |
|-----------------------|--------------|---|
| DP SMS_Collected_Info | TDP-R | Indication that the MO-SMS-CSI is analysed and a mobile originated short message is received. |
| DP O_SMS_Failure | EDP-N, EDP-R | Indication that the SM submission to the Short Message Service Centre failed |
| DP O_SMS_Submitted | EDP-N, EDP-R | Indication that the SM has been successfully submitted to the Short Message Service Centre. |

7.4.2.1.1 Description of the MO SMS state model (PIAs)

This subclause describes the state model for originating SMS transfer. For each PIA a description can be found of the entry events, actions and exit events.

7.4.2.1.1.1 SMS Null & Start & Authorize

Entry events:

- Previous MO SMS transfer to the SMSC completed (DP O_SMS_Submitted).
- Exception event is reported.

Actions:

- Interface is idled.
- Authentication.
- Ciphering.
- MO SMS subscription check.
- RP-MO-DATA message containing the User Data and the SMSC address is received from MS.
- The supplementary service "barring of all outgoing calls" is checked and invoked if necessary.
- The ODB category "barring of all outgoing calls" is checked and ODB is invoked if necessary.

Exit events:

- MO-SMS-CSI is analysed.
- An exception condition is encountered.

7.4.2.1.1.2 SMS Analyse & Routing

Entry events:

- MO-SMS-CSI is analysed (DP SMS_Collected_Info).

Actions:

- Information being analysed and/or translated to determine routeing address of the SMSC.
- Outgoing barring services and ODB categories not already applied are checked and invoked if necessary. If any of the barring services or ODB categories prevents the submission of the MO-SMS, then the MSC or SGSN shall generate the "O_SMS_Failure" event. The cause code to be used in that case shall be "sM-DeliveryFailure".
- The short message is sent to the SMSC.

Exit events:

- Acknowledge from the SMSC is received. (DP O_SMS_submitted).

A positive acknowledgement is sent to the MS.

- An exception condition is encountered - this leads to the SMS_Exception PIA.

A negative acknowledgement is sent to the MS.

- Attempt to select the route for the SMS fails (DP O_SMS_Failure).

A negative acknowledgement is sent to the MS.

- Negative acknowledgement from the SMSC is received (DP O_SMS_Failure).

A negative acknowledgement is sent to the MS.

7.4.2.1.1.3 SMS_Exception

Entry events:

- An exception condition is encountered. In addition to specific examples listed above, exception events include any type of failure, which means that the normal exit events for a PIA cannot be met.

Actions:

- Default handling of the exception condition is applied. This includes general actions necessary to ensure that no resources remain inappropriately allocated such as:
 - If a relationship exists between the gsmSCF and gsmSSF or gprsSSF send an error information flow closing the relationship and indicating that any outstanding Short Message handling instructions will not run to completion.
 - The MSC/gsmSSF or SGSN/gprsSSF shall make use of vendor-specific procedures to ensure release of internal resources.

Exit events:

- Default handling of the exception condition by MSC/gsmSSF or SGSN/gprsSSF completed.

7.4.3 Mobile Terminating SMS State Model

7.4.3.1 Description of MT SMS state model

The MT SMS state model is used to describe the actions in an MSC and in a SGSN during Mobile Terminating SMS.

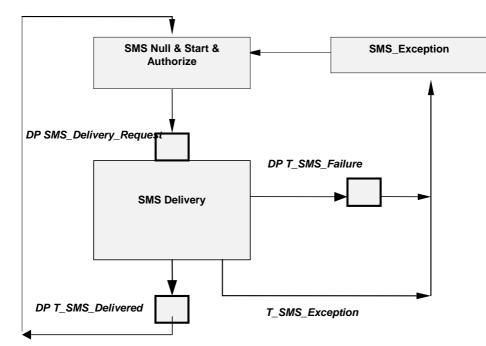


Figure 7.3: MT SMS State Model

| CAMEL Detection Point | DP Type | Description |
|-------------------------|--------------|---|
| DP SMS_Delivery_Request | | Indication that the MT-SMS-CSI is analysed and a mobile |
| | | terminating short message or status report is received. |
| DP T_SMS_Failure | EDP-N, EDP-R | Indication that the SM delivery to the Mobile Station has failed |
| DP T_SMS_Delivered | EDP-N, EDP-R | Indication that the SM has been successfully delivered to the Mobile Station. |

Table 7.2: Description of MT SMS DPs in the MSC and SGSN

7.4.3.1.1 Description of the MT SMS state model (PIAs)

This subclause describes the state model for terminating SMS transfer. For each PIA a description can be found of the entry events, actions and exit events.

7.4.3.1.1.1 SMS Null & Start & Authorize

Entry events:

- MAP-MT-FORWARD-SHORT-MESSAGE message is received from SMS-GMSC.
- Previous MT SMS transfer to the MS completed (DP T_SMS_Delivered).
- Exception event is reported.

Actions:

- Interface is idled.
- MT SMS subscription check.
- MT-SMS-CSI is received from the VLR (in the MSC only).

Exit events:

- MT-SMS-CSI is analysed.
- An exception condition is encountered.
- 7.4.3.1.1.2 SMS Delivery

Entry events:

- MT-SMS-CSI is analysed. (DP SMS_Delivery_Request).

Actions:

- Subscriber paging is performed, if required.
- The short message is delivered to the MS.

Exit events:

- Acknowledge from the MS is received. (DP T_SMS_Delivered).

A positive acknowledgement is sent to the SMSC.

- An exception condition is encountered this leads to the SMS_Exception PIA.
 - A negative acknowledgement is sent to the SMSC.
- Negative acknowledgement from the MS is received (DP T_SMS_Failure).

A negative acknowledgement is sent to the SMSC.

3GPP TS 23.078 version 8.0.0 Release 8

626

7.4.3.1.1.3 SMS_Exception

Entry events:

- An exception condition is encountered. In addition to specific examples listed above, exception events include any type of failure, which means that the normal exit events for a PIA cannot be met.

Actions:

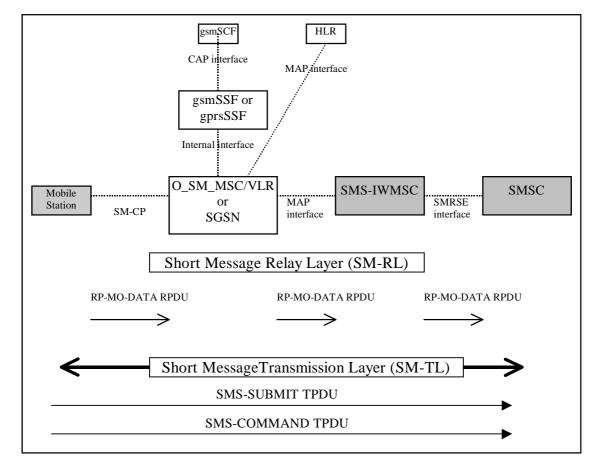
- Default handling of the exception condition is applied. This includes general actions necessary to ensure that no resources remain inappropriately allocated such as:
 - If a relationship exists between the gsmSCF and gsmSSF or gprsSSF send an error information flow closing the relationship and indicating that any outstanding Short Message handling instructions will not run to completion.
 - The MSC/gsmSSF or SGSN/gprsSSF shall make use of vendor-specific procedures to ensure release of internal resources.

Exit events:

- Default handling of the exception condition by MSC/gsmSSF or SGSN/gprsSSF completed.

7.5 Procedures for CAMEL SMS

7.5.1 Functional architecture for CAMEL MO SMS services



- Note 1: The functional entities depicted by means of dark shaded boxes in the figure 7.4 are not affected by CAMEL interaction with MO-SMS.
- Note 2: The Relay Protocol between the MS and the MSC or SGSN is described in 3GPP TS 24.011 [31]. The Relay Protocol between the MSC or SGSN and the SMS-GMSC is described in 3GPP TS 29.002 [34]. The Relay Protocol between the SMS-GMSC and the SMSC is not standardised. Examples of this protocol are described in GSM TR 03.47 [42].

Figure 7.4: MO SMS via MSC or SGSN

7.5.2 Handling of mobile originating SMS

7.5.2.1 Handling of mobile originating SMS in the originating MSC or SGSN

The functional behaviour of the originating MSC or SGSN is specified in 3GPP TS 29.002 [34] and 3GPP TS 23.060 [15]. The procedures specific to CAMEL are specified in this subclause:

- Procedure CAMEL_O_SMS_INIT;
- Procedure CAMEL_O_SMS_SUBMITTED;
- Procedure CAMEL_O_SMS_FAILURE.

A CAMEL Service may be invoked for the following Mobile Originated short message types:

- Short Message Submission (TPDU type = SMS-SUBMIT)
- Short Message Command (TPDU type = SMS-COMMAND)

Refer to 3GPP TS 23.040 [14] for a description of the various TPDU types and to 3GPP TS 24.011 [31] for a description of the protocol elements of the Short Message Relay Layer (RPDUs).

7.5.2.1.1 Actions of the MSC or SGSN on receipt of Int_Error

The MSC or SGSN checks the default SMS Handling parameter in MO-SMS-CSI.

If the default SMS handling is 'releaseTransaction', a A_RP_ERROR is sent to the MS. The MSC or SGSN then releases all resources and the procedure CAMEL_O_SMS_INIT ends.

If the default SMS handling is 'continueTransaction', the MSC or SGSN continues processing without CAMEL support.

7.5.2.1.2 Actions of the MSC or SGSN on receipt of Int_Continue_SMS

The MSC or SGSN continues processing with modified SM parameters. The MSC or SGSN shall transparently modify the SMS parameters with the received information. Parameters which are not included in the Int_Continue_SMS signal are unchanged.

7.5.2.1.3 Actions of the MSC or SGSN on receipt of Int_Connect_SMS

The MSC or SGSN continues processing with modified SM parameters. The MSC or SGSN shall transparently modify the SMS parameters with the received information. Barring is checked with the modified parameters. Parameters which are not included in the Int_Connect_SMS signal are unchanged.

7.5.2.1.4 Actions of the MSC or SGSN on receipt of Int_Release_SMS

A_RP_ERROR is sent to the MS and the Short Message is deleted. The SMS cause received in the Int_Release_SMS signal is used. The MSC or SGSN then releases all resources and the procedure CAMEL_O_SMS_INIT ends.

7.5.2.1.5 Allocation of SMS Reference Number

During the CAMEL handling of a Mobile Originated Short Message, the MSC or SGSN shall allocate an SMS Reference Number. This SMS Reference Number shall be placed in the SMS-MO Call Detail Record, together with the MSC Address or SGSN Number. This SMS Reference Number shall also be sent to the gsmSCF in the Initial DP SMS Information Flow, together with the MSC Address or SGSN Number. The combination of SMS Reference Number and MSC Address or SGSN Number forms a globally unique pair. This pair may be used for correlation of CDRs produced in the MSC or SGSN with CDRs produced in the gsmSCF.

An SMS Reference Number shall be generated and placed in the SMS-MO Call Detail Record, for every Short Message, including the case when a Short Message forms part of a set of concatenated Short Messages.

7.5.2.2 Handling of A_MM_Release and A_LLC_Release

If the radio link with the subscriber is lost during the handling of a CAMEL procedure in the MSC or SGSN, then the MSC or SGSN sends signal A_MM_Release_ind or A_LLC_Release_ind to that procedure. This results in the termination of that CAMEL procedure. (Refer to 3GPP TS 29.002 [34] for details.)

7.5.2.3 Handling of time-out from SMSC

If the MSC or SGSN does not receive a confirmation from the SMSC after submission of a Short Message, then the MSC or SGSN calls procedure CAMEL_O_SMS_FAILURE. (Refer to 3GPP TS 29.002 [34] for details.)

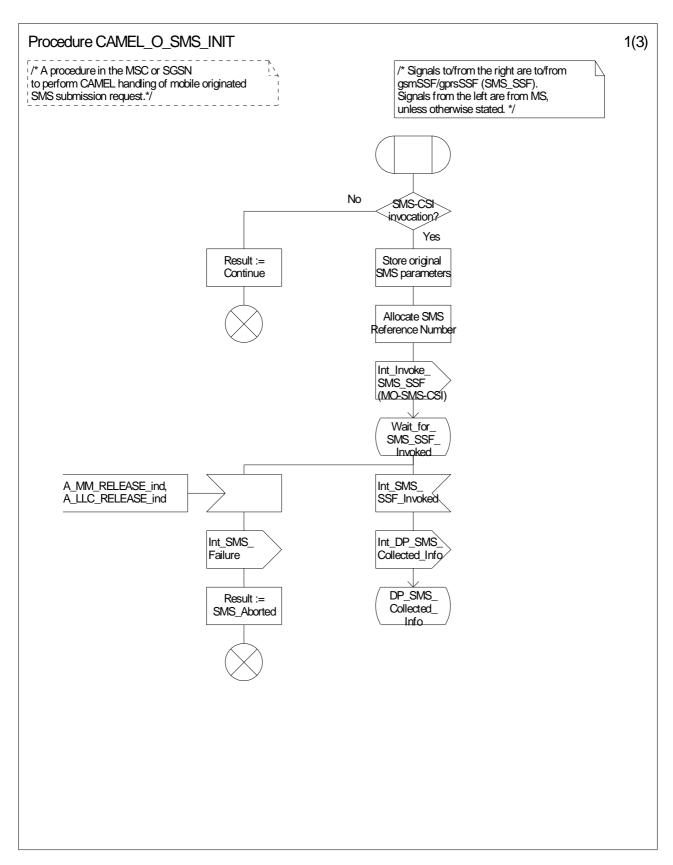


Figure 7.5-1: Procedure CAMEL_O_SMS_INIT (sheet 1)

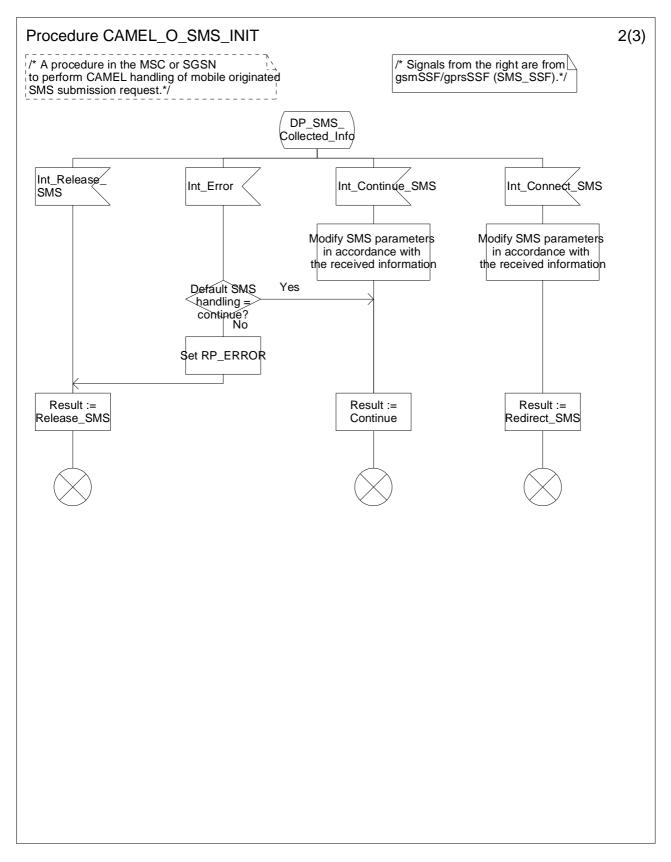


Figure 7.5-2: Procedure CAMEL_O_SMS_INIT (sheet 2)

3GPP TS 23.078 version 8.0.0 Release 8




Figure 7.5-3: Procedure CAMEL_O_SMS_INIT (sheet 3)

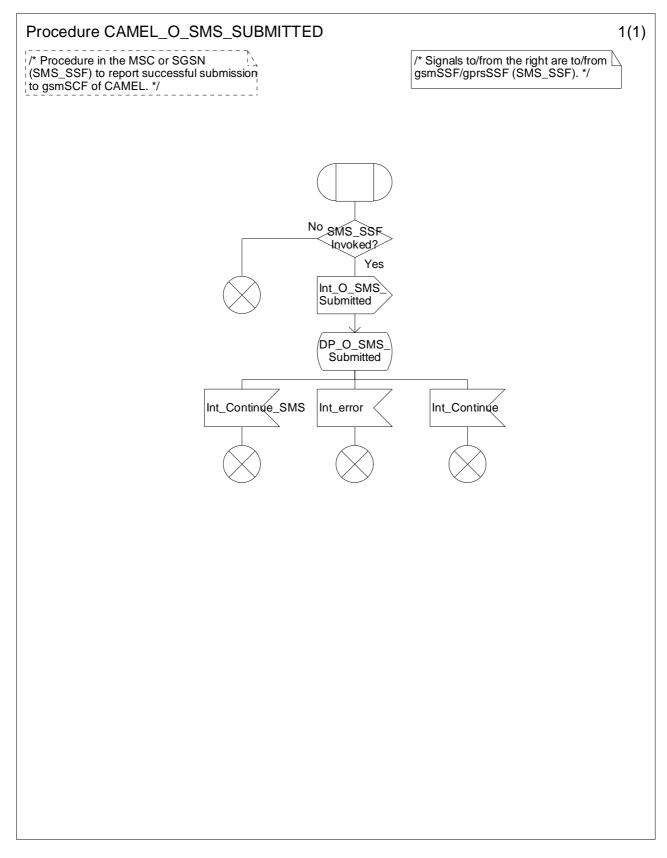


Figure 7.6-1: Procedure CAMEL_O_SMS_SUBMITTED (sheet 1)

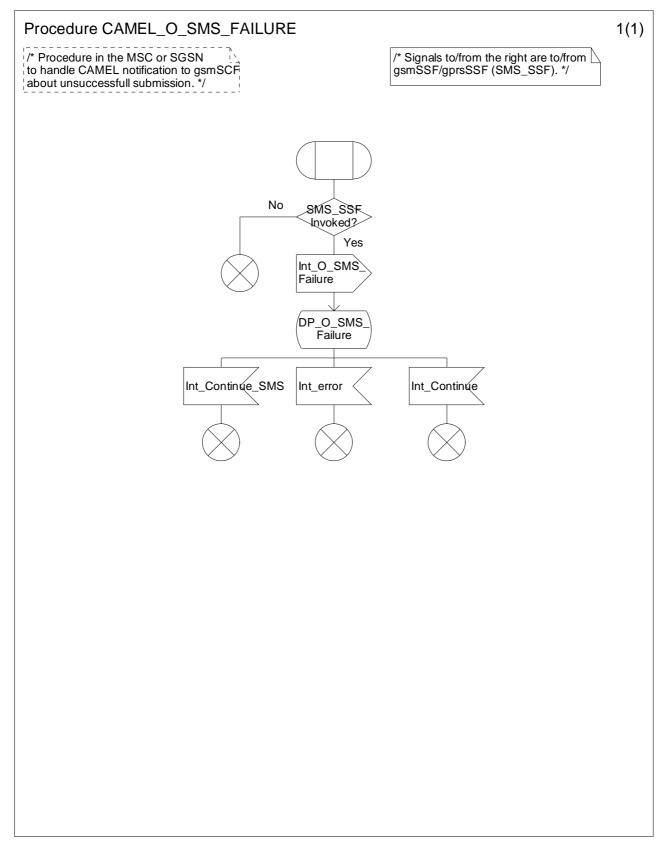


Figure 7.7-1: Procedure CAMEL_O_SMS_FAILURE (sheet 1)

7.5.2.4 Handling of mobile originating SMS in the VLR

The functional behaviour of the VLR is specified in 3GPP TS 29.002 [34] The handling specific to CAMEL is specified in the following procedure:

- Procedure CAMEL_MO_SMS_VLR.

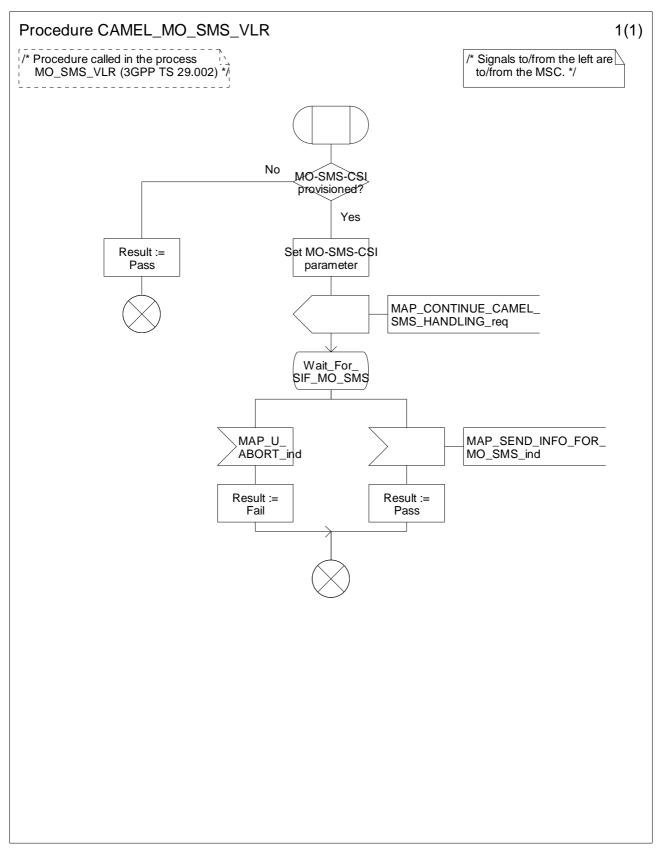
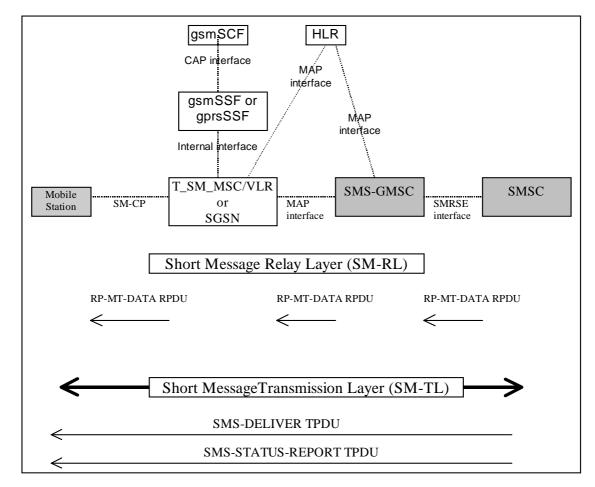


Figure 7.8-1: Procedure CAMEL_MO_SMS_VLR (sheet 1)



7.5.3 Functional architecture for CAMEL MT SMS services

- Note 1: The functional entities depicted by means of dark shaded boxes in the figure 7.9 are not affected by CAMEL interaction with MT-SMS.
- Note 2: The Relay Protocol between the MS and the MSC or SGSN is described in 3GPP TS 24.011 [31]. The Relay Protocol between the MSC or SGSN and the SMS-GMSC is described in 3GPP TS 29.002 [34]. The Relay Protocol between the SMS-GMSC and the SMSC is not standardised. Examples of this protocol are described in GSM TR 03.47 [42].

Figure 7.9: MT SMS via MSC or SGSN

7.5.4 Handling of mobile terminating SMS

7.5.4.1 Handling of mobile terminating SMS in the terminating MSC or SGSN

A CAMEL Service may be invoked for the following Mobile Terminated short message types:

- Short Message Delivery (TPDU type = SMS-DELIVER)
- Short Message Status Report (TPDU type = SMS-STATUS-REPORT)

Refer to 3GPP TS 23.040 [14] for a description of the various TPDU types and to 3GPP TS 24.011 [31] for a description of the protocol elements of the Short Message Relay Layer (RPDUs).

The functional behaviour of the terminating MSC or SGSN is specified in 3GPP TS 29.002 [34]. The procedures specific to CAMEL are specified in the following subclauses:

7.5.4.1.1 Procedure CAMEL_T_SMS_INIT;

This procedure is called when a Short Message delivery attempt is received from the SMS-GMSC. If MT-SMS-CSI is present for the subscriber, then the SMS_SSF shall be invoked. Otherwise, the Short Message delivery attempt proceeds without CAMEL.

When the SMS_SSF is invoked and the SMS_SSF has requested the gsmSCF for instructions, the MSC or SGSN may receive the following responses from the SMS_SSF:

- Int_Continue_SMS

The gsmSCF has indicated that SM delivery may proceed. It may have supplied the SMS_SSF with a modified Calling Party Number. This Calling Party Number shall replace the TP-Originating-Address in the SMS-DELIVER TPDU.

- Int_Release_SMS

The gsmSCF has force-released SM delivery. The RP Cause received from the gsmSCF shall be conveyed to the SMS-GMSC in the RP-Cause component, in the RP-ERROR RPDU.

- Int_Error

A Tssf time-out or an internal SMS_SSF error has occurred; the SM has not been forwarded to the Mobile Station. If Default SMS Handling equals 'Continue', the SM delivery proceeds. Otherwise, SM delivery shall be aborted. In the latter case, the RP-Cause component, in the RP-ERROR RPDU shall be set to EquipmentProtocolError, in accordance with 3GPP TS 29.002 [34].

7.5.4.1.2 Procedure CAMEL_T_SMS_DELIVERED

This procedure is called when the MSC or SGSN has detected that delivery of the SM to the Mobile Station has succeeded. No event specific information is sent to the gsmSCF.

When Short Message delivery attempt success has been reported to the gsmSCF, then the MSC or SGSN may receive the following responses from the SMS_SSF:

- Int_Continue_SMS

The event was reported to the gsmSCF in interrupt mode. The gsmSCF has concluded CAMEL processing and has terminated the Service Logic.

- Int_Continue

The event was not reported to the gsmSCF or was reported in notification mode.

- Int_Error
 - A Tssf time-out has occurred.

In all the above cases, the SM processing in the MSC or SGSN continues.

7.5.4.1.3 Procedure CAMEL_T_SMS_FAILURE

This procedure is called when the MSC or SGSN has detected that delivery of the SM to the Mobile Station has failed. If the delivery failure is due to RP-ERROR RPDU received from the MS, then the MT SMS Cause in the event report to the gsmSCF shall be set to the RP-Cause component in the RP-ERROR-RPDU. Otherwise, if the delivery failure is due to internal failure in the MSC or SGSN, CP-ERROR from MS or time-out from the MS, then the MT SMS Cause in the event report to the gsmSCF shall be set to "Protocol error, unspecified", as defined in 3GPP TS 24.011 [31].

When Short Message delivery attempt failure has been reported to the gsmSCF, then the MSC or SGSN may receive the following responses from the SMS_SSF:

- Int_Continue_SMS

The event was reported to the gsmSCF in interrupt mode. The gsmSCF has concluded CAMEL processing and has terminated the Service Logic.

- Int_Continue

The event was not reported to the gsmSCF or was reported in notification mode.

- Int_Error
 - A Tssf time-out has occurred.

In all the above cases, the SM processing in the MSC or SGSN continues.

7.5.4.1.4 Allocation of SMS Reference Number

During the CAMEL handling of a Mobile Terminating Short Message, the MSC or SGSN shall allocate an SMS Reference Number. This SMS Reference Number shall be placed in the SMS-MT Call Detail Record, together with the MSC Address or SGSN Number. This SMS Reference Number shall also be sent to the gsmSCF in the Initial DP SMS Information Flow, together with the MSC Address or SGSN Number. The combination of SMS Reference Number and MSC Address or SGSN Number forms a globally unique pair. This pair may be used for correlation of CDRs produced in the MSC or SGSN with CDRs produced in the gsmSCF.

An SMS Reference Number shall be generated and placed in the SMS-MT Call Detail Record, for every Short Message, including the case when a Short Message forms part of a set of concatenated Short Messages.

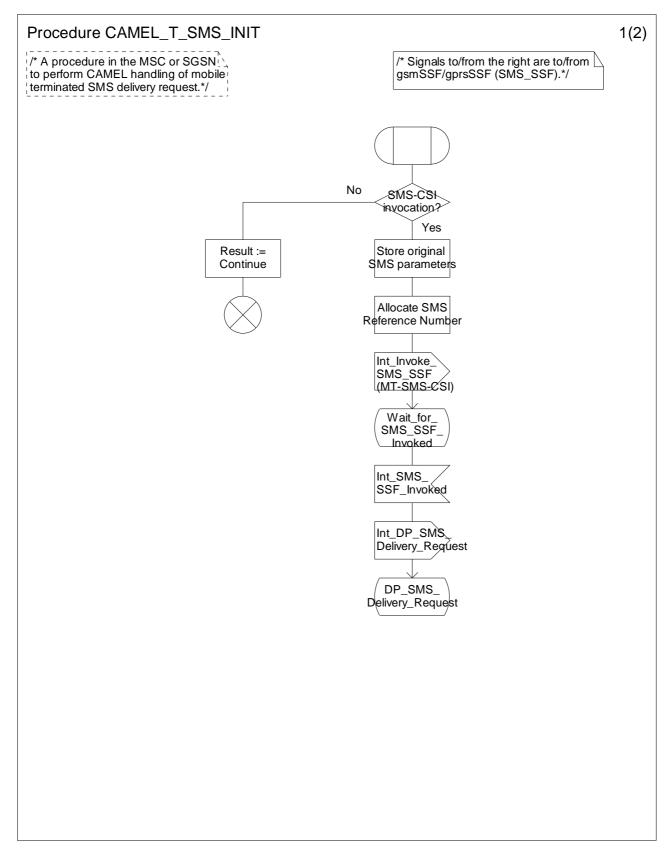


Figure 7.10-1: Procedure CAMEL_T_SMS_INIT (sheet 1)

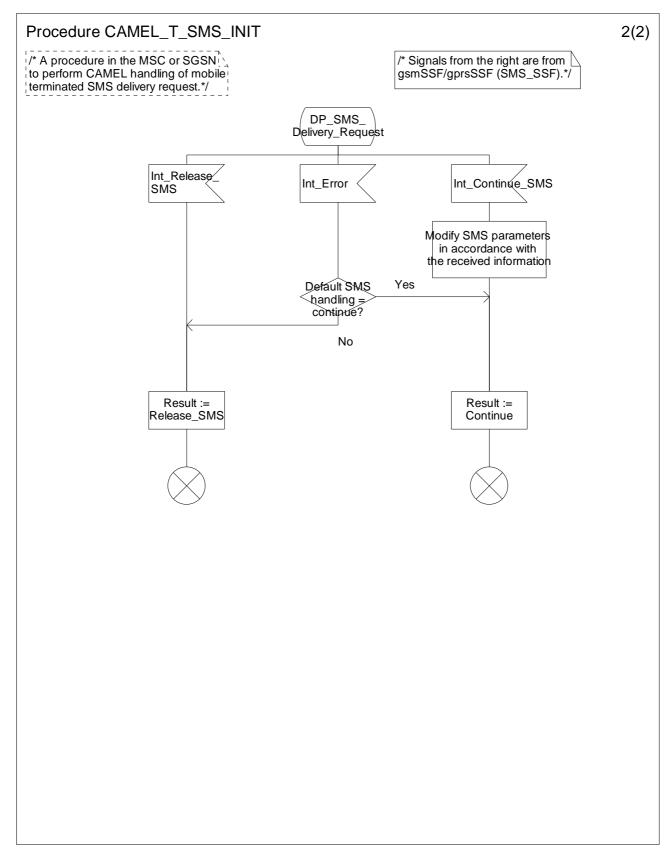


Figure 7.10-2: Procedure CAMEL_T_SMS_INIT (sheet 2)

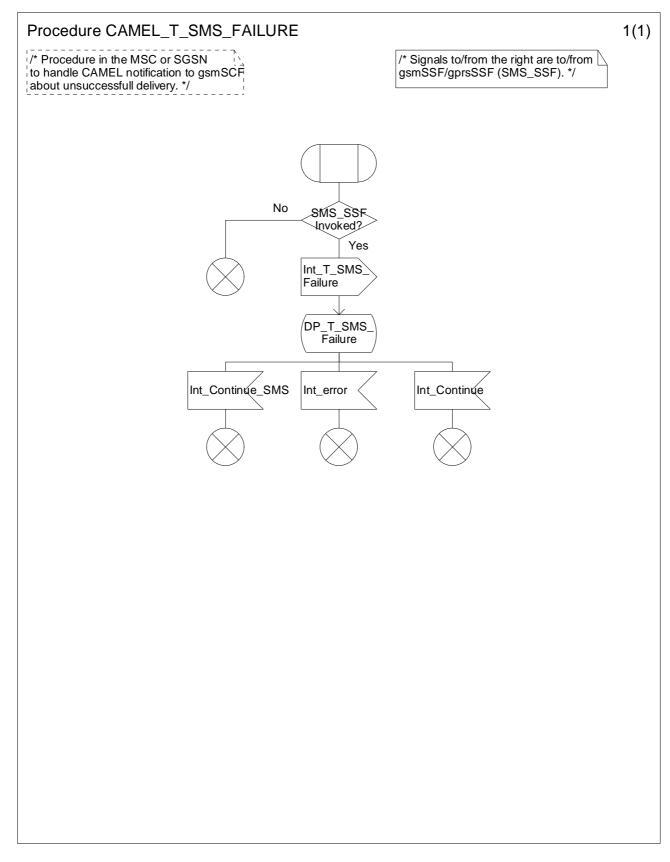


Figure 7.11-1: Procedure CAMEL_T_SMS_FAILURE (sheet 1)

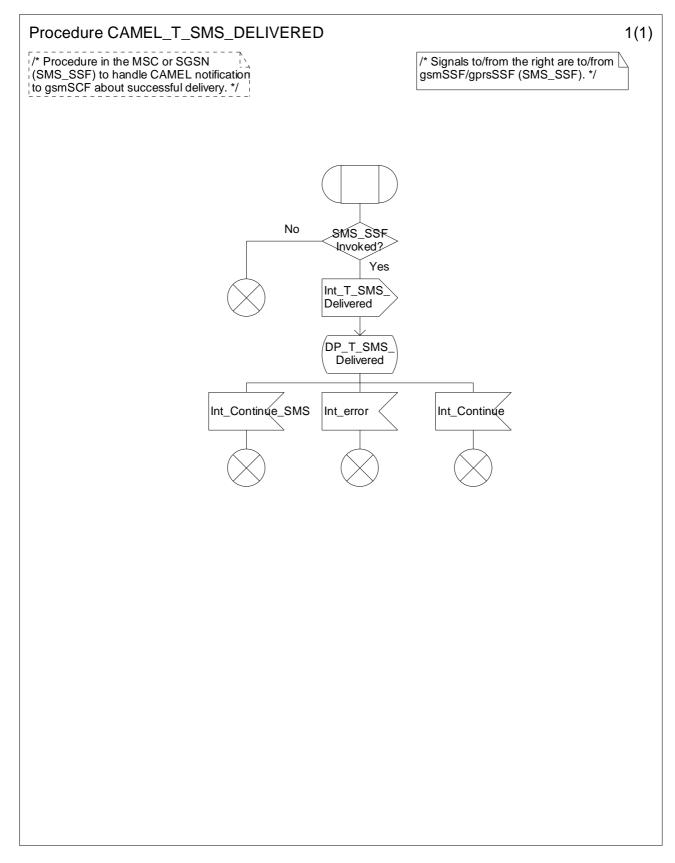


Figure 7.12-1: Procedure CAMEL_T_SMS_DELIVERED (sheet 1)

7.5.4.2 Handling of mobile terminating SMS in the VLR

The functional behaviour of the VLR is specified in 3GPP TS 29.002 [34]. The handling specific to CAMEL is specified in the following procedure:

- Procedure CAMEL_MT_SMS_VLR.

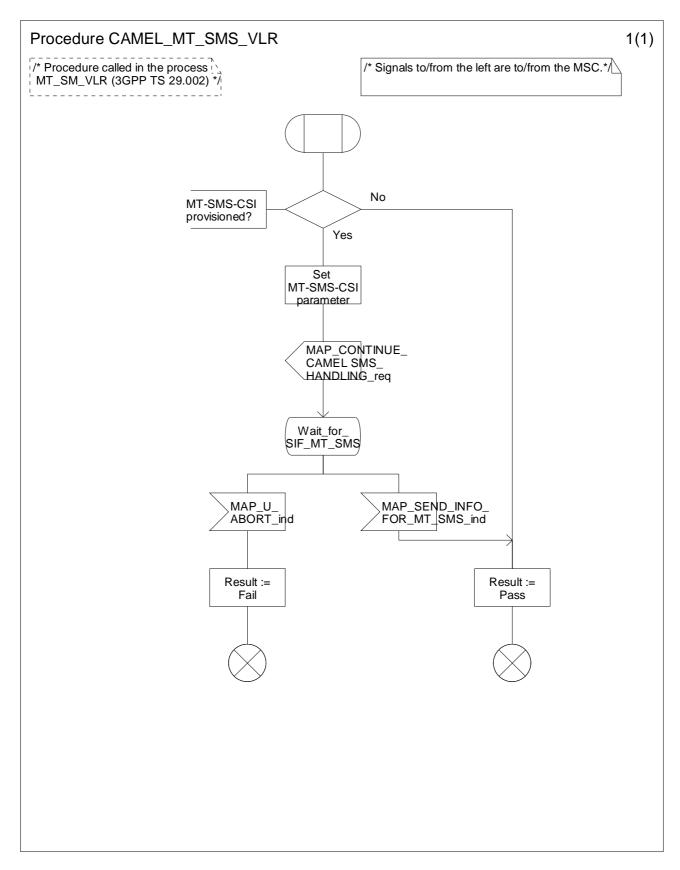


Figure 7.13-1: Procedure CAMEL_MT_SMS_VLR (sheet 1)

7.5.4.3 CAMEL subscription check for mobile terminating SMS in the SGSN

The functional behaviour of the SGSN for delivery of MT shrt message is specified in 3GPP TS 29.002 [34]. The procedure for checking CAMEL capability and subscription information is specified in the following procedure:

- Procedure CAMEL_MT_SMS_SGSN.

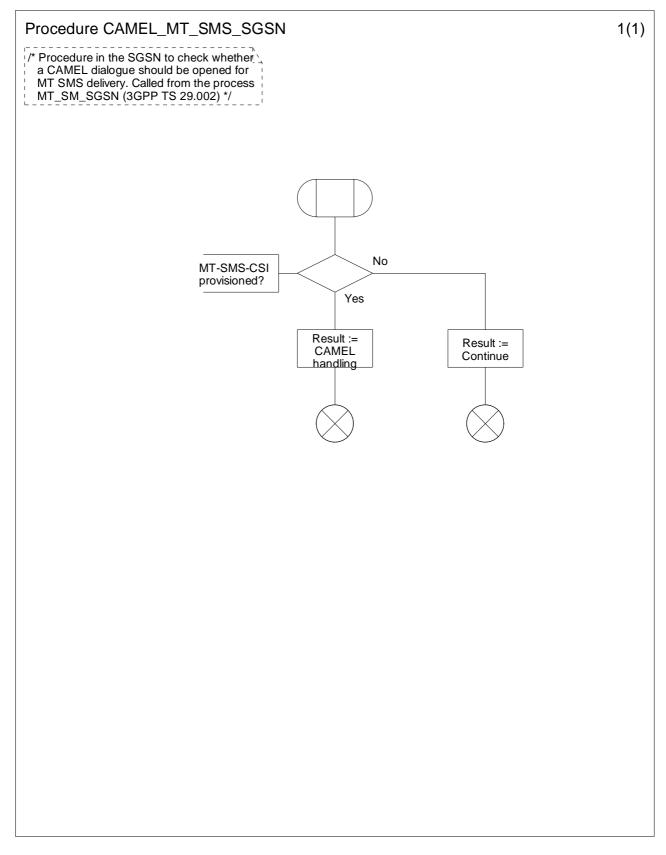


Figure 7.14-1: Procedure CAMEL_MT_SMS_SGSN (sheet 1)

7.5.5 Handling of mobile originating and mobile terminating SMS in the gsmSSF or gprsSSF

7.5.5.1 Process SMS_SSF

- Sheet 1 The Int_Invoke SMS_SSF signal dictates which TDP shall be armed. For a Mobile Originated SMS service, the SMS_Collected_Info TDP shall be armed. For a Mobile Terminated SMS service, the SMS_Delivery_Request TDP shall be armed.
- Sheet 2 The Int_SMS_Failure signal may be received only for a MO-SMS service. It is received when a MS detach event occurs before the SMS_SSF is invoked.
- Sheet 3 The SMSC Address and Destination Subscriber Number may be received in CAP ConnectSMS only for a MO-SMS service.
- Sheet 4: For a MO-SMS service, the following events may be armed or disarmed: O_SMS_Submission, O_SMS_Failure. For a MT-SMS service, the following events may be armed or disarmed: T_SMS_Delivery, T_SMS_Failure.
- Sheet 5: For a MO-SMS service, the gsmSCF may place free-format charging data in the 'MOSMSRecord' CDR (in the MSC) or in the S-SMO-CDR (in the SGSN).

For a MT-SMS service, the gsmSCF may place free-format charging data in the 'MTSMSRecord' (in the MSC) or in the S-SMT-CDR (in the SGSN).

Refer to 3GPP TS 32.250 [37] and 3GPP TS 32.251 [38] for a description of these CDR types.

- Sheet 6: The Int_SMS_Failure signal in state Waiting_For_Instructions may be received for a MO-SMS service only. It is received when a MS detach event occurs before the gsmSCF has given instruction to continue SM processing.
- Sheet 7: When the SM submission or failure event occurs, both MO-SMS events shall be disarmed.

When the SM delivery or failure event occurs, both MT-SMS events shall be disarmed.

7.5.5.2 Process Complete_SMS_FCI_Record

Sheet 1: For a MO-SMS service, the 'MOSMSRecord' or 'S-SMO-CDR' shall be closed. For a MT-SMS service, the 'MTSMSRecord' or 'S-SMT-CDR' shall be closed.

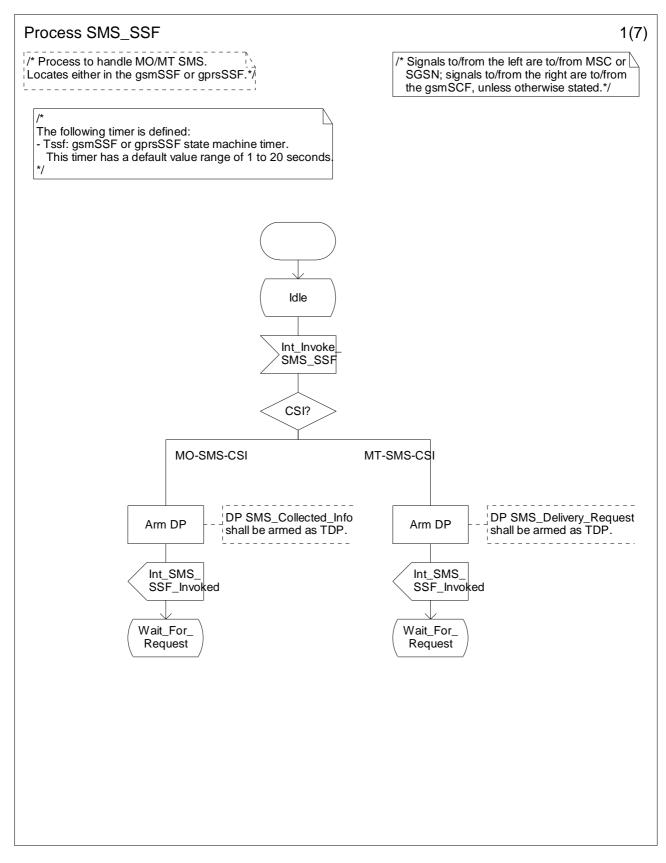


Figure 7.15-1: Process SMS_SSF (sheet 1)

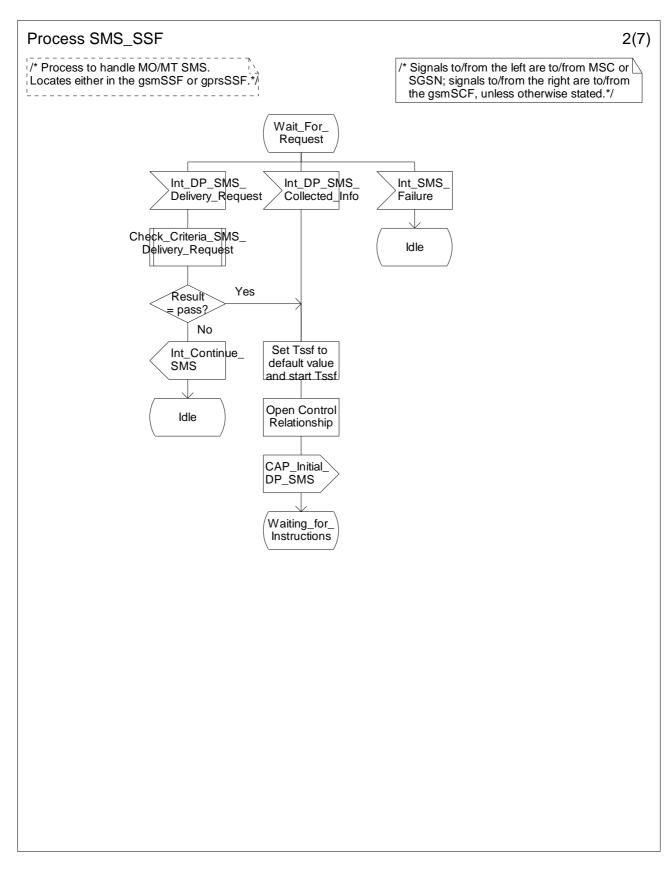


Figure 7.15-2: Process SMS_SSF (sheet 2)

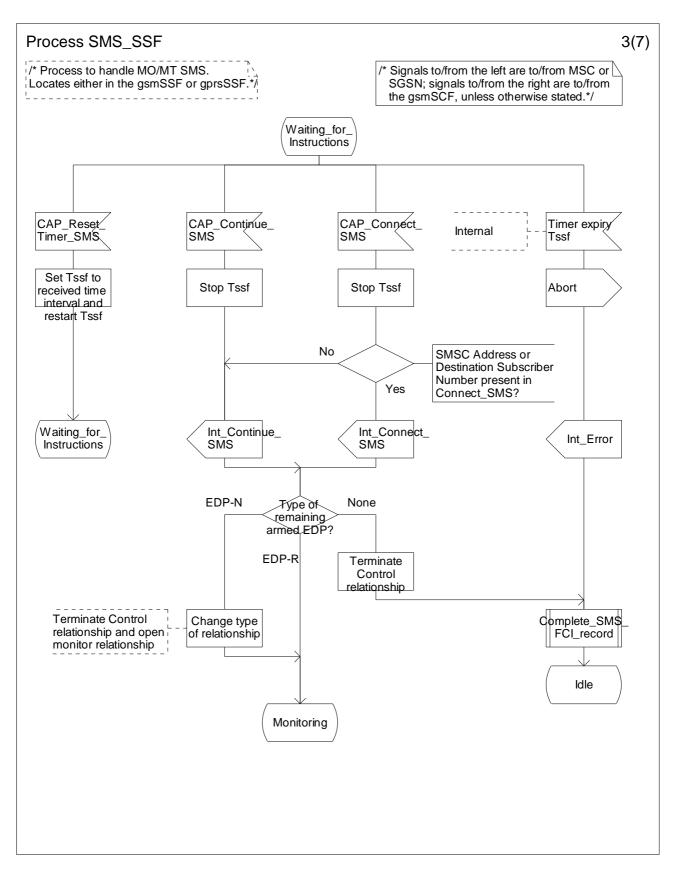


Figure 7.15-3: Process SMS_SSF (sheet 3)

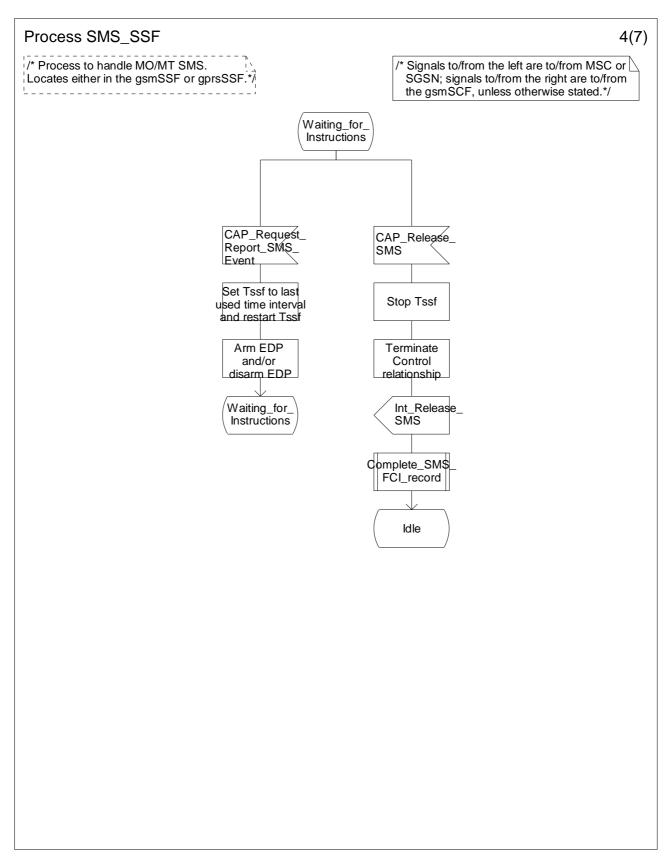


Figure 7.15-4: Process SMS_SSF (sheet 4)

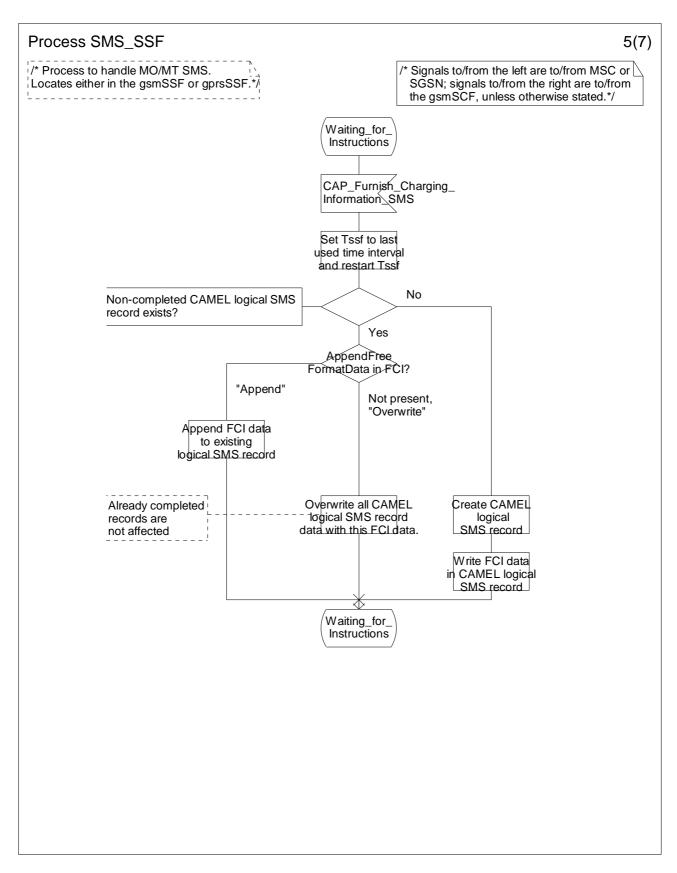


Figure 7.15-5: Process SMS_SSF (sheet 5)




Figure 7.15-6: Process SMS_SSF (sheet 6)

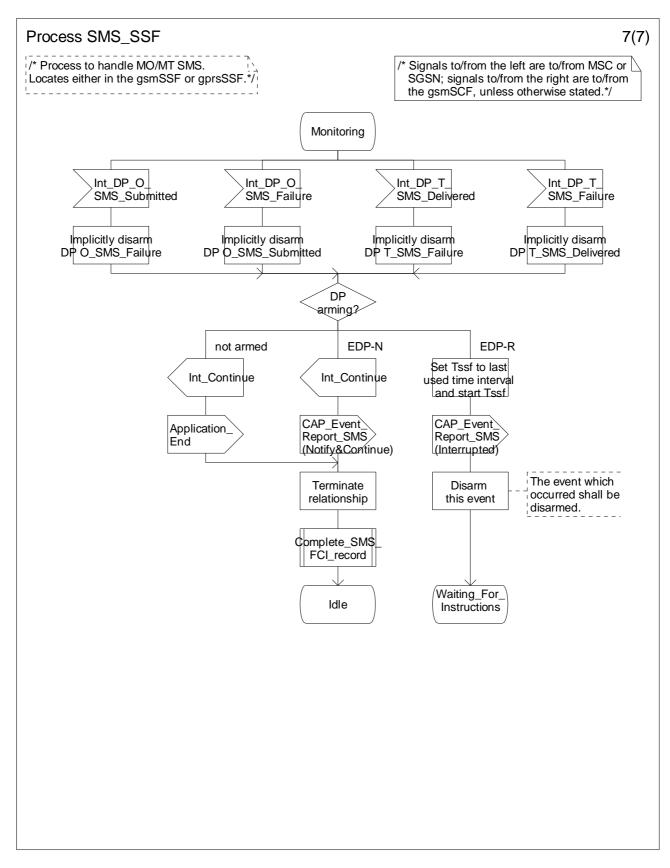


Figure 7.15-7: Process SMS_SSF (sheet 7)

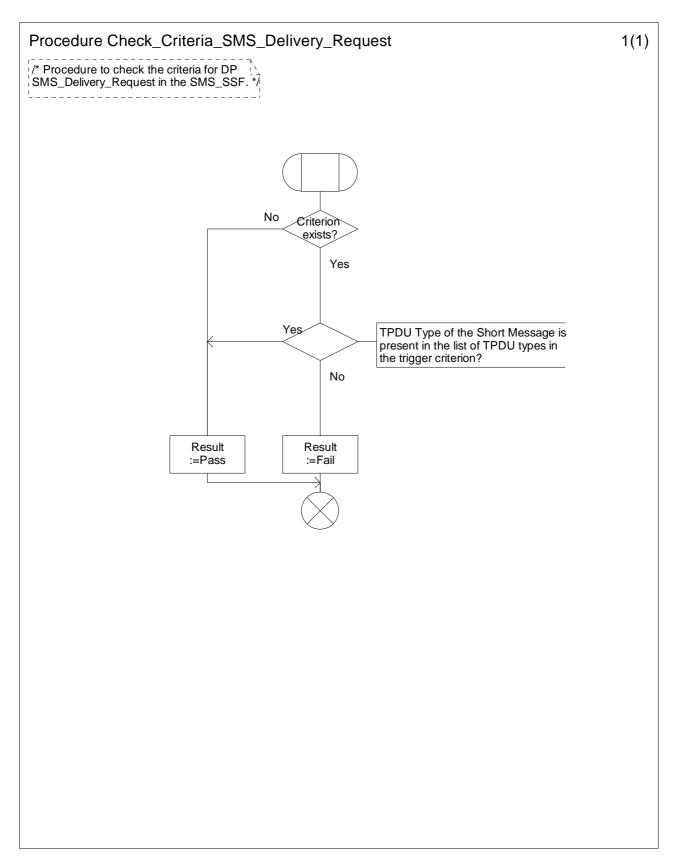


Figure 7.16-1: Procedure Check_Criteria_SMS_Delivery_Request (Sheet 1)

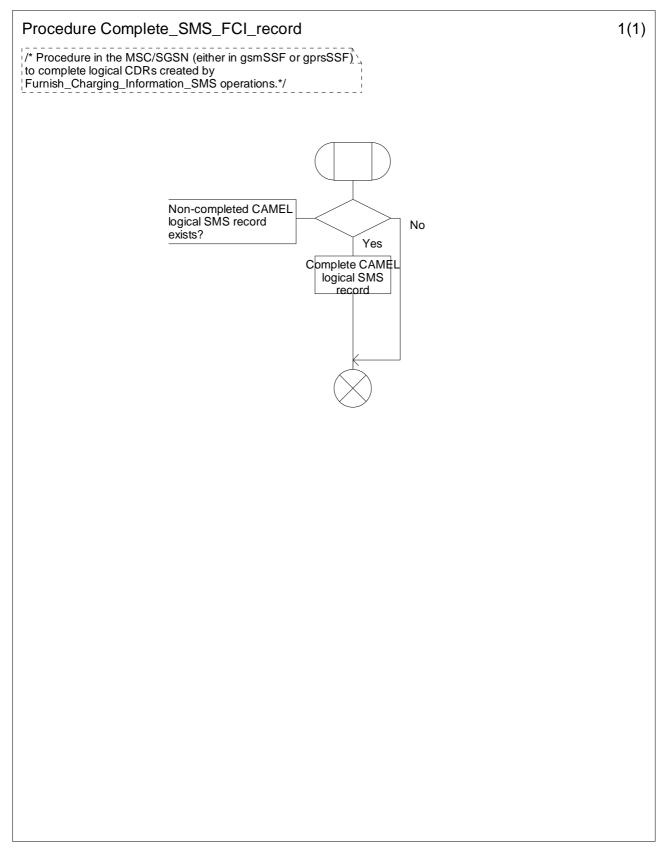


Figure 7.17-1: Procedure Complete_SMS_FCI_record (sheet 1)

7.6 Description of information flows

This subclause contains the detailed description of the information flows used by CAMEL for SMS control.

Each Information Element (IE) is marked as Mandatory (M), Conditional (C), Optional (O), Specific conditions (S), mutually Exclusive (E), or not applicable (-) for each different traffic case: Mobile Originating SMS (MO) and Mobile Terminating SMS (MT). If the IEs in one table apply in both the MO and MT cases, then the IEs are marked in the "Status" column.

An 'M' IE shall always be included. A 'C' IE shall be included if the sending entity has the necessary information to populate the IE. The conditions for the inclusion of an 'S' IE are shown in the 'Description' column of the definition table. When a set of 'E' IEs is shown in the definition of an Information Flow or compound IE, only one of those IEs may be included. An 'O' IE may be included or omitted as required by the service logic. A '-' IE shall always be omitted. This categorization is a functional classification, i.e. it defines the requirements for the stage 2 information. It is not a stage 3 classification to be used for the ASN.1 syntax of the protocol.

The distinction between MO and MT SMS applies only to the Information Flows between the gsmSCF and the gsmSSF or gprsSSF.

Details of errors and exceptions to these rules are specified in 3GPP TS 29.002 [34], TS 29.078 [36].

7.6.1 gsmSSF or gprsSSF to gsmSCF information flows

7.6.1.1 Event Report SMS

7.6.1.1.1 Description

This IF is used to notify the gsmSCF of an event previously requested by the gsmSCF in a Request Report SMS Event IF.

7.6.1.1.2 Information Elements

| Information element name | MO | MT | Description |
|----------------------------|----|----|--|
| Event Type | М | Μ | This IE specifies the type of event that is reported. |
| Event Specific Information | С | С | This IE indicates the SMS related information specific to the event. |
| Misc SMS Info | М | Μ | This IE indicates the DP type. |

If the Event Type IE indicates O_SMS_Failure, then the Event Specific Information contains the following information element:

| Information element name | MO | MT | Description |
|--------------------------|----|----|---|
| MO_SMS Cause | М | - | This IE indicates the reason of submission failure. |

If the Event Type IE indicates T_SMS_Failure, then the Event Specific Information contains the following information elements:

| Information element name | MO | MT | Description |
|--------------------------|----|----|---|
| MT_SMS Cause | - | Μ | This IE indicates the reason of delivery failure. |

If the Event Type IE indicates O_SMS_Submitted or T_SMS_Delivered, then no Event Specific Information shall be sent to the gsmSCF.

7.6.1.2 Initial DP SMS

7.6.1.2.1 Description

This IF is generated by the gsmSSF or gprsSSF when a trigger is detected at a DP in the state model, to request instructions from the gsmSCF.

7.6.1.2.2 Information Elements

| Information element name | MO | MT | Description |
|--|--------|--------|---|
| Destination Subscriber Number | М | - | This IE contains a number to identify the Destination short message entity. The Destination Subscriber Number shall be retrieved from the TP-Destination-Address in the SMS-SUBMIT TPDU or the SMS- COMMAND TPDU. |
| Called Party Number | - | Μ | This IE contains a number to identify the subscriber for whom the Short Message is destined. The Called Party Number shall be the MSISDN of the served subscriber. |
| Calling Party Number | М | C | For MO SMS: This IE contains a number to identify the subscriber who requests the SM submission. The Calling Party Number shall be the MSISDN of the served subscriber. For MT SMS: This IE contains the address of the submitter of the short message. For SMS-DELIVER TPDU, the Calling Party Number shall be retrieved from the TP-Originating-Address in the SMS-DELIVER TPDU. For SMS- STATUS-REPORT TPDU, this element shall not be included in this IF. |
| Event Type | М | Μ | This IE indicates the armed event resulting in the Initial DP SMS IF. |
| IMSI | Μ | M | This IE identifies the mobile subscriber. |
| Location Information In MSC | C | C | This IE is described in a table below. |
| Location Information In SGSN | C M | C M | This IE is described in a table below. This IE indicates to the gsmSCF the requested CAMEL Service. It is |
| Service Key | | | used to address the required application/SLP within the gsmSCF. |
| Time And Timezone | М | М | This IE contains the time that the gsmSSF or gprsSSF was triggered, and the time zone the gsmSSF or gprsSSF resides in. |
| TP Short Message Specific Information | Μ | M | This IE contains the first octet of the applicable TPDU. For SMS-SUBMIT, the following elements may be included: - Message Type Indicator - Reject Duplicates - Validity Period Format - Status Report Request - User Data Header Indicator - Reply Path For SMS-COMMAND, the following elements may be included: - Message Type Indicator - User Data Header Indicator - Status Report Request For SMS-DELIVER, the following elements may be included: - Message Type Indicator - Status Report Request For SMS-DELIVER, the following elements may be included: - Message Type Indicator - More Messages to Send - Status Report Indication - User Data Header Indicator - Reply Path For SMS-STATUS-REPORT, the following elements may be included: - Message Type Indicator - More Messages to Send - Status Report Qualifier - User Data Header Indicator Refer to 3GPP TS 23.040 [14] for an indication of which elements of this 1 st octet are Mandatory and which elements are Conditional. |
| TP Protocol Identifier | М | С | This IE indicates the protocol used above SM-Transfer Layer. The TP Protocol Identifier shall be retrieved from the applicable TPDU. For SMS-STATUS-REPORT, the sending of this IE is Conditional, depending on its presence in the SMS-STATUS-REPORT TPDU. |
| TP Data Coding Scheme | С | С | This IE indicates the data coding scheme of the TP-User Data field, and may indicate a message class. The message class may indicate e.g. the originator of the Short Message. The TP Data Coding Scheme shall be retrieved from the applicable TPDU. For SMS-COMMAND, this IE shall not be included in this IF. |

| Information element name | MO | MT | Description |
|---------------------------------|----------|--------|--|
| TP Validity Period | S | - | This IE indicates the length of the validity period or the absolute time of the validity period termination. This IE is used only for the SMS-SUBMIT TPDU. The TP Validity Period, if available, shall be retrieved from the SMS- SUBMIT TPDU. |
| | | | For other TPDU, this IE shall not be included in this IF. |
| SMSC Address | М | М | For MO SMS: This IE defines the address of the SMSC to which the MO short message is intended to be submitted. It shall be retrieved from the RP-Destination- Address in the RP-MO-DATA RPDU. For MT SMS: |
| | | | This IE identifies the address of the SMSC from which the MT short message is originating. It shall be retrieved from the RP-Originating-Address in the RP-MT-DATA RPDU. |
| SMS Reference Number | М | М | This IE carries the SMS Reference Number. This Reference Number is allocated by the MSC or SGSN that processes the Short Message. It may be used by the gsmSCF for inclusion in a gsmSCF SMS record. |
| MSC Address | S | S | This IE carries the E.164 MSC Address. This IE shall be present if the Short Message processing takes place in an MSC. Otherwise shall be absent. |
| SGSN Number | S | S | This IE carries the Global Title of the SGSN. See 3GPP TS 23.060 [15]. This IE shall be present if the Short Message processing takes place in an SGSN. Otherwise shall be absent. |
| GPRS MS Class | С | - | This IE contains the MS network and radio access capabilities if the short message is being transferred through an SGSN. |
| MS Classmark 2 | С | - | This IE contains the MS classmark 2 if the short message is being transferred through an MSC. |
| IMEI (with software version) | С | - | This IE contains the IMEISV (as defined in 3GPP TS 23.003 [7]) of the ME in use by the served subscriber. |
| Note: Refer to 3GPP TS 23.040 [| [14] for | a desc | ription and encoding of the various TP-DUs and RP-DUs. |

Location Information in MSC is based on the Location Information IE defined in 3GPP TS 23.018 [12]. The following differences apply:

| Information element name | MO | MT | Description |
|-----------------------------|-----|-----|--|
| Service area ID | C,E | C,E | See 3GPP TS 23.018 [12]. |
| Cell ID | C,E | C,E | See 3GPP TS 23.018 [12]. |
| Location area ID | C,E | C,E | See 3GPP TS 23.018 [12]. |
| VLR number | Μ | Μ | See 3GPP TS 23.018 [12]. |
| Age of location information | - | Μ | See 3GPP TS 23.018 [12]. |
| Current Location Retrieved | - | - | Not applicable |
| Selected LSA Identity | S | S | This IE is applicable only if SoLSA is supported by the MSC. This IE indicates the LSA identity associated with the current position of the MS. It shall be shall be present if the LSA ID in the subscriber data matches the LSA ID of the current cell. In the case of multiple matches the LSA ID with the highest priority shall be present. See 3GPP TS 23.073 [18]. |

Location Information in SGSN is based on the Location Information For GPRS IE defined in the subclause 11.3.6.1.2. The following differences and clarifications apply:

| Information element name | MO | MT | Description |
|-----------------------------|-----|-----|--------------------------|
| Service area ID | C,E | C,E | See 3GPP TS 23.018 [12]. |
| Cell ID | C,E | C,E | See 3GPP TS 23.018 [12]. |
| Location area ID | C,E | C,E | See 3GPP TS 23.018 [12]. |
| Routeing area ID | С | С | See 3GPP TS 23.003 [7]. |
| Geographical information | С | С | See 3GPP TS 23.032 [13]. |
| Geodetic information | - | - | Not applicable |
| Age of location information | - | - | Not applicable |
| Current Location Retrieved | - | - | Not applicable |

7.6.2 gsmSCF to gsmSSF or gprsSSF information flows

7.6.2.1 Connect SMS

7.6.2.1.1 Description

This IF is used to request the gsmSSF or gprsSSF to perform the actions to route the Short Message to a specific destination (for MO SMS) or to deliver the Short Message to the MS (for MT SMS).

7.6.2.1.2 Information Elements

| Information element name | MO | MT | Description |
|-------------------------------|----|----|--|
| Calling Partys Number | 0 | 0 | This IE indicates the subscriber who sent the SMS; possibly changed by the gsmSCF. If the Short Message type is SMS-SUBMIT or SMS-COMMAND, then this IE, if present, it shall replace the RP-Originating-Address in the RP- MO-DATA RPDU (CHOICE set to MSISDN). If the Short Message type is SMS-DELIVER, then this IE, if present, shall replace the TP-Originating-Address in the SMS-DELIVER TPDU. If the Short Message type is SMS-STATUS-REPORT, then this IE, if present, shall be ignored. |
| Destination Subscriber Number | 0 | - | This IE identifies the Destination short message entity; possibly changed by the gsmSCF. This IE, if present, shall replace the TP-Destination-Address in the SMS- SUBMIT TPDU or SMS-COMMAND-TPDU. |
| SMSC Address | 0 | - | This IE indicates the SMSC address to which the MO short message shall be submitted; possibly changed by the gsmSCF. This IE, if present, shall replace the RP-Destination-Address in the RP-MO-DATA RPDU (CHOICE set to serviceCentreAddressDA). |

7.6.2.2 Continue SMS

7.6.2.2.1 Description

This information flow requests the gsmSSF or gprsSSF to proceed normally. The gsmSSF or gprsSSF completes DP processing, and continues with the SMS handling.

7.6.2.2.2 Information Elements

This IF contains no information elements.

7.6.2.3 Furnish Charging Information SMS

7.6.2.3.1 Description

This IF is used to request the gsmSSF or gprsSSF to include information in the CAMEL specific logical MO SMS or MT SMS record.

The logical call record is created when FCI-SMS is received and a logical call record for that short message does not exist. For modelling purposes the logical call record is buffered in the gsmSSF or gprsSSF. The gsmSSF or gprsSSF completes logical call records as defined in the SDLs. Once the logical call record is completed, then its free format data are moved to the corresponding CDR and the logical call record is deleted.

The gsmSCF can send multiple concatenated FCIs per Short Message for completion. The total maximum of free format data is 160 octets per SM. The 160 octets may be sent in one or more FCI IFs. If there are incomplete free format data and new FCI IFs is/are received to overwrite the incomplete data, then the incomplete data are discarded and the gsmSCF can send another 160 octets per SM.

7.6.2.3.2 Information Elements

| Information element name | MO | MT | Description |
|--------------------------|----|----|--|
| FCI Billing Charging | М | Μ | This IE is described in a table below. |
| Characteristics | | | |

FCI Billing Charging Characteristics contains the following information element:

| Information element name | MO | MT | Description |
|--------------------------|----|----|--|
| FCIBCCCAMEL Sequence 1 | М | Μ | This IE is described in a table below. |

FCIBCCCAMEL Sequence 1 contains the following information elements:

| Information element name | MO | MT | Description |
|--------------------------|----|----|---|
| Free Format Data | М | М | This IE contains free format data to be inserted in the CAMEL logical call |
| | | | record. |
| Append Free Format Data | 0 | 0 | This IE indicates that the gsmSSF or gprsSSF shall append the free format data to the Logical MO SMS or MT SMS record. If this IE is present indicating "Append", the gsmSSF or gprsSSF shall append the free format data received in this IF to the free format data already present in the Logical MO SMS or MT SMS record. If this IE is absent or indicates "Overwrite", then the gsmSSF shall overwrite all free format data already present in the Logical MO SMS or MT SMS record. If this IE is absent or indicates "Overwrite", then the gsmSSF shall overwrite all free format data already present in the Logical MO SMS or MT SMS record, by the free format data received in this IF. If no Logical MO SMS or MT SMS record exists yet, then the gsmSSF or gprsSSF shall ignore this IE. |

7.6.2.4 Release SMS

7.6.2.4.1 Description

This IF is used to tear down by the gsmSCF an existing SMS transfer.

7.6.2.4.2 Information Elements

| Information element name | MO | MT | Description |
|--------------------------|----|----|--|
| RP Cause | М | | SMS Cause. Indicates the SMS specific cause of the release. The cause is reported to the MS (in the case of MO SMS) or SMSC (in the case of MT SMS). For MO SMS, the RP Cause value shall be used to set the RP-Cause in the RP-ERROR RPDU sent to the MS. 3GPP TS 24.011 [31] specifies which RP-Cause values may be sent to the MS. For MT SMS, the RP Cause value shall be used to set the RP-Cause in the RP-ERROR RPDU sent to the SMSC. 3GPP TS 29.002 [34] specifies which RP-Cause values may be sent to the SMSC. |

7.6.2.5 Request Report SMS Event

7.6.2.5.1 Description

This IF is used to request the gsmSSF or gprsSSF to monitor for an event and to send a notification to the gsmSCF when the event is detected (see Event Report SMS IF).

7.6.2.5.2 Information Elements

| Information element name | MO | MT | Description |
|--------------------------|----|----|---|
| SMS Event | М | М | This IE specifies the event or events of which a report is requested. |

3GPP TS 23.078 version 8.0.0 Release 8

661

SMS Event contains the following information elements:

| Information element name | MO | MT | Description |
|--------------------------|----|----|---|
| Event Type | М | Μ | This IE specifies the type of event of which a report is requested. |
| Monitor Mode | М | Μ | This IE indicates how the event shall be reported. |

7.6.2.6 Reset Timer SMS

7.6.2.6.1 Description

This IF is used to refresh a gsmSSF or gprsSSF timer.

7.6.2.6.2 Information Elements

| Information element name | MO | MT | Description |
|--------------------------|----|----|--|
| Timer Value | М | Μ | This IE specifies the value to which the indicated timer shall be set. |
| Timer ID | 0 | 0 | This IE indicates which timer shall be reset. It shall be set to 'Tssf'. |

7.6.3 HLR to VLR or SGSN information flows

7.6.3.1 Delete Subscriber Data

7.6.3.1.1 Description

This IF is used by the HLR to delete CAMEL subscription data from a VLR or SGSN. It is specified in 3GPP TS 29.002 [34]

7.6.3.1.2 Information Elements

The Delete Subscriber Data IF contains the following CAMEL specific information elements:

| Information element name | Status | Description |
|--------------------------|--------|--|
| CAMEL Subscription Info | 0 | This IE identifies that all CSIs shall be deleted from the subscriber data in VLR |
| Withdraw | | or SGSN. |
| Specific CSI Withdraw | | This IE is used to indicate that only MO-SMS-CSI or MT-SMS-CSI shall be deleted from the VLR or SGSN. This IE should not be present when CAMEL Subscription Info Withdraw is present. |

7.6.3.2 Insert Subscriber Data

7.6.3.2.1 Description

This IF is used by the HLR to insert subscriber data in the VLR or SGSN. It is specified in 3GPP TS 29.002 [34].

7.6.3.2.2 Information Elements

The Insert Subscriber Data contains the following CAMEL specific information elements:

| Information element name | Status | Description |
|--------------------------|--------|--|
| MO-SMS-CSI | 0 | This IE identifies the subscriber as having MO SMS CAMEL services. |
| MT-SMS-CSI | 0 | This IE identifies the subscriber as having MT SMS CAMEL services. |

| Information element name | Status | Description |
|---------------------------|--------|---|
| gsmSCF Address | М | See subclause 7.3.1.1. |
| Service Key | М | See subclause 7.3.1.2. |
| Default SMS Handling | Μ | See subclause 7.3.1.3. |
| CAMEL Capability Handling | Μ | See subclause 7.3.1.5. |
| SMS Triggers | М | See subclause 7.3.1.4. |
| | | It includes the following trigger: SMS_Collected_Info |

MO-SMS-CSI contains the following information elements:

MT-SMS-CSI contains the following information elements:

| Information element name | Status | Description |
|---------------------------|--------|--|
| gsmSCF Address | М | See subclause 7.3.2.1. |
| Service Key | М | See subclause 7.3.2.2. |
| Default SMS Handling | М | See subclause 7.3.2.3. |
| CAMEL Capability Handling | М | See subclause 7.3.2.6. |
| SMS Triggers | М | See subclause 7.3.2.4. It includes the following trigger: SMS_Delivery_Request. |
| SMS Trigger Criteria | С | See subclause 7.3.2.5. |

7.6.4 VLR or SGSN to HLR information flows

7.6.4.1 Insert Subscriber Data ack

See subclause 4.6.8.1. This information flow is sent by the VLR.

7.6.4.2 Update Location

See subclause 4.6.8.3.

7.6.4.3 Update GPRS Location

7.6.4.3.1 Description

This IF is used by the SGSN to indicate to the HLR the CAMEL phases and CAMEL phase 4 CSIs offered by the SGSN. It is specified in 3GPP TS 29.002 [34].

7.6.4.3.2 Information Elements

Update GPRS location contains the following CAMEL specific information element:

| Information element name | Status | Description |
|--------------------------|--------|---|
| Supported CAMEL Phases | | This IE indicates which CAMEL phases are supported by the SGSN. The SGSN may indicate support of CAMEL phase 3 or higher. It shall be present when the SGSN supports CAMEL. |
| Offered CAMEL4 CSIs | | This IE indicates the CAMEL phase 4 CSIs offered in the SGSN. It shall be present if the "Supported CAMEL Phases" IE contains support of CAMEL phase 4. |

Offered CAMEL4 CSIs contains the following information elements:

| Information element name | Status | Description |
|--------------------------|--------|---|
| MT-SMS-CSI | S | This IE indicates the offer of CAMEL phase 4 MT-SMS-CSI |

7.6.5 VLR to MSC Information Flows

7.6.5.1 Continue CAMEL SMS Handling

7.6.5.1.1 Description

This IF is used to instruct the MSC to continue the CAMEL specific handling.

7.6.5.1.2 Information Elements

| Information element name | Status | Description |
|--------------------------|--------|---|
| MT-SMS-CSI | М | This IE contains the CAMEL Subscription Information for MT SMS. |
| IMSI | М | IMSI of the served subscriber. |
| MSISDN | М | MSISDN of the served subscriber. |

7.6.5.2 Send Info For MO SMS ack

7.6.5.2.1 Description

This IF is used to transport MO SMS related subscription data from the VLR to the MSC. It is specified in 3GPP TS 29.002 [34].

7.6.5.2.2 Information Elements

| Information element name | Status | Description |
|--------------------------|--------|---|
| MO-SMS-CSI | С | This IE contains the CAMEL Subscription Information for MO SMS. |
| ODB Data | С | This IE contains ODB data. This information is used to apply ODB for a reconnected Short Message, if needed. |
| CB SS Data | С | This IE contains CB SS data. This information is used to apply CB for a reconnected Short Message, if needed. |

7.6.6 MSC to VLR Information Flows

7.6.6.1 Send Info For MT SMS

7.6.6.1.1 Description

This IF is described in 3GPP TS 29.002 [34]; it is used to request the VLR to provide information to handle an MT SMS.

7.6.6.1.2 Information Elements

Send Info For MT SMS contains the following CAMEL specific information element:

| Information element name | Status | Description |
|--------------------------|--------|--|
| Suppress MT-SMS-CSI | | This IE indicates to the VLR that it shall not return MT-SMS-CSI to the MSC. This IE shall not be present in the first interrogation; it shall be present in the second interrogation. |

8 SS Notifications

8.1 Architecture

8.1.1 Functional Entities used for CAMEL

This subclause describes the functional architecture needed to support Supplementary Service (SS) Notifications. Figure 8.1 shows the functional entities involved in sending SS Notifications. The architecture is applicable to the third phase of CAMEL or higher.

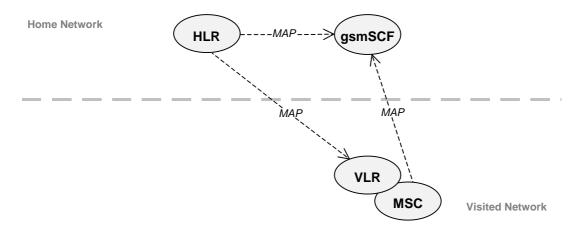


Figure 8.1: Functional architecture for support of SS Notifications

HLR: For subscribers requiring CAMEL support, the HLR stores the information relevant to the current subscription regarding SS-CSI. The SS-CSI is sent to the VLR at Location Update, on Data Restoration or if the SS-CSI is updated by administrative action. When processing an invocation of the CCBS supplementary service, the HLR shall send a notification of the invocation of the supplementary service to the gsmSCF if required by the SS-CSI.

MSC: When processing an invocation of any of the supplementary services ECT, CD and MPTY, the MSC may receive an SS-CSI from the VLR, indicating that a notification of the invocation of the supplementary service shall be sent to the gsmSCF.

VLR: The VLR stores the SS-CSI as a part of the subscriber data for subscribers roaming in the VLR area.

gsmSCF: The gsmSCF receives the SS Invocation Notification from the MSC or HLR.

8.1.2 Interfaces defined for SS Notifications

This subclause describes the different interfaces applicable to SS Notifications. It specifies on a high level the functions specific to SS Notifications.

8.1.2.1 MSC - gsmSCF interface

This interface is used by the MSC to send supplementary service invocation notifications to the gsmSCF. The SS invocations that can be notified to the gsmSCF via this interface are Call Deflection (CD), Explicit Call Transfer (ECT) and Multi Party (MPTY).

8.1.2.2 HLR - gsmSCF interface

This interface is used by the HLR to send supplementary service invocation notifications to the gsmSCF. The SS invocation that can be notified to the gsmSCF via this interface is Call Completion to Busy Subscriber (CCBS).

8.1.2.3 VLR - MSC interface

This interface is used by the VLR to transfer SS-CSI to the MSC.

8.1.2.4 HLR-VLR interface

This interface is used by the HLR to send the SS-CSI to the VLR or to remove SS-CSI from the VLR.

8.2 Description of CAMEL Subscriber Data

8.2.1 Supplementary Service Invocation Notification CAMEL Subscription Information (SS-CSI)

This subclause defines the contents of the Supplementary Service Invocation Notification CAMEL Subscription Information (SS-CSI).

8.2.1.1 Notification criteria

This data indicates for which supplementary services notifications shall be sent. The supplementary services which may be indicated are ECT, CD, CCBS and MPTY.

8.2.1.2 gsmSCF address

Address to be used to access the gsmSCF for a particular subscriber. The address shall be an E.164 number to be used for routeing.

8.2.1.3 CSI state

The CSI state indicates whether the SS-CSI is active or not.

8.2.1.4 Notification flag

The notification flag indicates whether the change of the SS-CSI shall trigger Notification on Change of Subscriber Data or not.

8.2.2 gsmSCF address list for CSI

The gsmSCF address list indicates a list of gsmSCF addresses to which Notification on Change of Subscriber Data is to be sent. This list is common to all CSI.

8.3 Procedures for CAMEL

8.3.1 Handling of Supplementary Service Invocation Notification

At the invocation of any of the services ECT, CD and MPTY the VLR checks whether the criteria for sending a notification are fulfilled, i.e. whether the subscriber is provisioned with the SS-CSI and the particular invoked supplementary service is marked in the SS-CSI. If this is the case a notification is sent to the gsmSCF given by the gsmSCF address contained in the SS-CSI. The processing of the particular SS invocation is not suspended. If the notification criteria are not fulfilled the processing of the particular supplementary service continues unchanged and no notification is sent.

The sending of the notification is independent of call related CAMEL processing, i.e. processing indicated by O/D/T/VT-CSI.

On invocation of ECT, the VLR shall include the SS-CSI in the Invoke ECT response message (see Process MAF027 in 3GPP TS 23.091 [25]) to the MSC if applicable for ECT.

On invocation of MPTY, the VLR shall include the SS-CSI in the Process MPTY message (see Process MPTY_MAF026 in 3GPP TS 23.084 [21]) to the MSC if applicable for MPTY.

On invocation of CD, the VLR shall include the SS-CSI in the Send Info For Incoming Call ack information flow to the MSC if applicable to CD (see 3GPP TS 23.072 [16]).

When a subscriber activates a CCBS request, the HLR checks whether the criteria for sending a notification are fulfilled, i.e. whether

- The subscriber is provisioned with an active SS-CSI, and
- CCBS is marked in the SS-CSI.

If the criteria are fulfilled, a notification is immediately sent to the gsmSCF given by the gsmSCF address contained in the SS-CSI and the processing of the CCBS request continues. Whenever the state of the CCBS request changes (see 3GPP TS 23.093 [26]), an additional notification is immediately sent to the gsmSCF and the processing of the CCBS request continues.

If the criteria are not fulfilled, the processing of the CCBS request continues unchanged and no notifications are sent.

At the invocation of the CCBS supplementary service, the HLR checks whether the criteria for sending a notification are fulfilled, i.e. whether the subscriber is provisioned with the SS-CSI and the particular invoked supplementary service is marked in the SS-CSI. If this is the case, a notification is sent to the gsmSCF given by the gsmSCF address contained in the SS-CSI. The processing of the SS invocation is not suspended. If the notification criteria are not fulfilled the processing of the particular supplementary service continues unchanged and no notification are sent.

8.4 Description of information flows

This subclause contains the detailed description of the information flows used by CAMEL for notification of Supplementary Service invocation.

Each Information Element (IE) is marked as Mandatory (M), Specific conditions (S) or Optional (O) in the "Status" column.

An 'M' IE shall always be included. The conditions for the inclusion of an 'S' IE are shown in the 'Description' column of the definition table. An 'O' IE may be included or omitted as required by the service logic. This categorization is a functional classification, i.e. it defines the requirements for the stage 2 information. It is not a stage 3 classification to be used for the ASN.1 syntax of the protocol.

The following principles apply for the handling of the IEs by the receiving entity:

- The gsmSCF may silently discard any IE which it does not functionally support.

Details of errors and exceptions to these rules are specified in are specified in 3GPP TS 29.002 [34].

8.4.1 MSC to gsmSCF information flows

8.4.1.1 SS Invocation Notification

8.4.1.1.1 Description

This IF is generated by the MSC when it shall notify the gsmSCF of a supplementary service invocation.

| Information element name | Status | Description | |
|--|--------|---|--|
| Notification Event | М | This IE indicates the supplementary service invocation, resulting in the SS Invocation Notification IF. Only the following supplementary services are allowed: Explicit Call Transfer, Call Deflection, Multi Party. | |
| Notification Event Specific Information | S | In the case of ECT, the sending entity shall include the called party for each call originated by the subscriber and relevant to the ECT invocation. Note: the subscriber may have originated zero, one or two calls relevant to the ECT service. In the case of CD, the deflected to number shall be included in this IE. In the case of MPTY, this IE shall be omitted. | |
| IMSI | М | This IE identifies the mobile subscriber who has invoked the supplementary service to be notified. | |
| MSISDN | М | This IE identifies the mobile subscriber who has invoked the supplementary service to be notified. | |

8.4.1.1.2 Information Elements

8.4.2 HLR to VLR information flows

8.4.2.1 Delete Subscriber Data

8.4.2.1.1 Description

This IF is used by the HLR to delete CAMEL subscription data from a VLR. Ii is specified in 3GPP TS 29.002 [34].

8.4.2.1.2 Information Elements

The Delete Subscriber Data IF contains the following CAMEL specific information elements for SS Notifications:

| Information element name | Status | Description |
|-------------------------------------|--------|---|
| CAMEL Subscription Info Withdraw | 0 | This IE identifies that all CSIs shall be deleted from the subscriber data in the VLR. |
| Specific CSI Withdraw | 0 | This IE is used to indicate that only SS-CSI shall be deleted from the VLR. This IE should not be present when CAMEL Subscription Info Withdraw is present. |

8.4.2.2 Insert Subscriber Data

8.4.2.2.1 Description

This IF is used by an HLR to update a VLR with certain subscriber data. This IF is specified in 3GPP TS 29.002 [34].

8.4.2.2.2 Information Elements

The Insert Subscriber Data contains the following CAMEL specific information element for SS Notifications:

| Information element name | Status | Description |
|--------------------------|--------|---|
| SS-CSI | | This IE is described in subclause 8.2.1. This IE identifies the subscriber as having supplementary service invocation notification services. It contains the Notification Criteria and gsmSCFAddress. When SS-CSI is sent to the VLR, it shall not contain a marking for CCBS. |

8.4.3 HLR to gsmSCF information flows

8.4.3.1 SS Invocation Notification

This IF is generated by the HLR when it shall notify the gsmSCF of a supplementary service invocation.

| Information element name | Status | Description |
|--------------------------|--------|--|
| Notification Event | М | This IE indicates the supplementary service invocation, resulting in the SS Invocation Notification IF. Only the following supplementary services are allowed: Completion of Calls to Busy Subscriber |
| IMSI | М | This IE identifies the mobile subscriber who has invoked the supplementary service to be notified. |
| MSISDN | М | This IE identifies the mobile subscriber who has invoked the supplementary service to be notified. |
| B-Number | М | This IE indicates the destination address of the CCBS request. |
| CCBS Request State | М | This IE identifies the current state of the CCBS request. It can be one of: Request; Recall; Active; Completed; Suspended; Frozen; Deleted. |

8.4.3.1.2 Information Elements

8.4.4 VLR to MSC information flows

8.4.4.1 Invoke SS result

8.4.4.1.1 Description

This IF is used by the VLR to send SS-CSI to the MSC. This IF is specified in 3GPP TS 29.002 [34].

8.4.4.1.2 Information Elements

The Invoke SS result contains the following CAMEL specific information element for SS Notifications:

| Information element name | Status | Description |
|--------------------------|--------|---|
| SS-CSI | | This IE is included when it is available in the VLR and either ECT or MPTY has been successfully invoked and that supplementary service has been marked for notification. |

8.4.4.2 Send Info For Incoming Call ack

8.4.4.2.1 Description

This IF is used by the VLR to send SS-CSI to the MSC. This IF is specified in 3GPP TS 23.018 [12].

8.4.4.2.2 Information Elements

The Send Info For Incoming Call ack contains the following CAMEL specific information elements for SS Notifications:

| Information element name | Status | Description |
|--------------------------|--------|---|
| SS-CSI | | This IE is included when it is available in the VLR and CD has been successfully invoked and that supplementary service has been marked for notification. |

9 Mobility Management

9.1 Architecture

9.1.1 Functional Entities used for CAMEL

This subclause describes the functional architecture required to support Mobility Management in CAMEL. Figures 9.1-1 and 9.1-2 show the functional entities involved in CAMEL support of Mobility Management. The architecture in the figure 9.1-1 is applicable to the third phase of CAMEL or higher and the architecture in the figure 9.1-2 is applicable to the fourth phase of CAMEL.

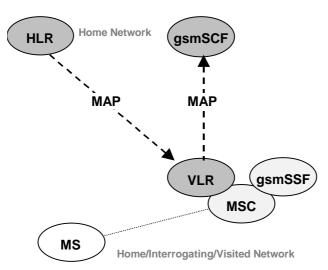


Figure 9.1-1: Functional architecture for CS subscriber support of CAMEL

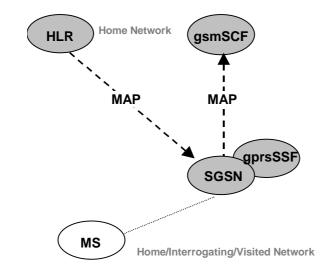


Figure 9.1-2: Functional architecture for GPRS subscriber support of CAMEL

gsmSCF: see subclause 3.1.

HLR: The HLR contains Mobility management CAMEL Subscription Information (M-CSI) for those CS subscribers that require CAMEL control of Mobility Management events and Mobility management GPRS CAMEL Subscription Information (MG-CSI) for those GPRS subscribers that require CAMEL control of Mobility Management events. M-CSI is sent to the VLR during the Location Update and Restore Data procedures or when M-CSI is modified in the HLR. The M-CSI is deleted in the VLR with the Delete Subscriber Data procedure. MG-CSI is sent to the SGSN during the GPRS Location Updating procedure or when MG-CSI is modified in the HLR. The MG-CSI is deleted in the SGSN with the Delete Subscriber Data procedure.

MS: Mobile Station.

MSC: see subclause 4.1.

VLR: After having completed a Mobility Management event from a CS subscriber, the VLR may find it necessary to send a notification to the gsmSCF. The content of M-CSI indicates which Mobility Management events shall be reported to the gsmSCF.

SGSN: After having completed a Mobility Management event from a GPRS subscriber, the SGSN may find it necessary to send a notification to the gsmSCF. The content of MG-CSI indicates which Mobility Management events shall be reported to the gsmSCF.

9.1.2 Interfaces defined for CAMEL

This subclause describes the different interfaces applicable to CAMEL control of Mobility Management events. It specifies on a high level the functions specific to CAMEL.

9.1.2.2 VLR - gsmSCF interface

This interface is used by the VLR to send Mobility Management event notifications to the gsmSCF. When processing a mobility management event, the VLR may find it necessary to send a notification to the gsmSCF, depending on the presence of M-CSI for the subscriber and the contents of M-CSI.

9.1.2.3 SGSN - gsmSCF interface

This interface is used by the SGSN to send Mobility Management event notifications to the gsmSCF. When processing a mobility management event, the SGSN may find it necessary to send a notification to the gsmSCF, depending on the presence of MG-CSI for the subscriber and the contents of MG-CSI.

9.2 Description of CAMEL Subscriber Data

9.2.1 Mobility Management CAMEL Subscription Information (M-CSI)

This subclause specifies the contents of the Mobility Management CAMEL Subscription Information (M-CSI).

9.2.1.1 Mobility Management Triggers

This data indicates which Mobility Management events shall result in a notification to the gsmSCF. One or more events may be marked per subscriber. These events are:

- Location update in the same VLR service area.
- Location update to another VLR service area.
- IMSI attach.
- MS initiated IMSI detach (explicit detach).
- Network initiated IMSI detach (implicit detach).

9.2.1.2 gsmSCF address

This is the address of the gsmSCF where the Mobility Management event notification shall be sent to. The gsmSCF address is in E.164 format.

9.2.1.3 Service Key

The Service Key is included in the notification information flow to the gsmSCF. It indicates to the gsmSCF which Service Logic shall be applied.

9.2.1.4 CSI state

The CSI state indicates whether the M-CSI is active or not.

9.2.1.5 Notification flag

The notification flag indicates whether the change of the M-CSI shall trigger Notification on Change of Subscriber Data or not.

9.2.2 Mobility Management for GPRS CAMEL Subscription Information (MG-CSI)

This subclause specifies the contents of the Mobility Management for GPRS CAMEL Subscription Information (MG-CSI).

9.2.2.1 Mobility Management Triggers

This data indicates which Mobility Management events shall result in a notification to the gsmSCF. One or more events may be marked per subscriber. These events are:

- Routeing area update of MS to a different SGSN service area (update from mew SGSN);
- Routeing area update of MS to a different SGSN service area (disconnect by detach);
- Routeing area update of MS within the same SGSN service area;
- GPRS attach (e.g. MS switched on, successful routeing area update after network initiated transfer to "MS not reachable for paging");
- MS-initiated GPRS detach (e.g. MS switched off);
- Network-initiated GPRS detach.
- Network-initiated transfer to the "not reachable for paging" state (the network has not received a periodic routeing area update from the MS and assumes that the MS is unreachable).

9.2.2.2 gsmSCF address

This is the address of the gsmSCF where the Mobility Management event notification shall be sent to. The gsmSCF address is in E.164 format.

9.2.2.3 Service Key

The Service Key is included in the notification information flow to the gsmSCF. It indicates to the gsmSCF which Service Logic shall be applied.

9.2.2.4 CSI state

The CSI state indicates whether the MG-CSI is active or not.

9.2.2.5 Notification flag

The notification flag indicates whether the change of the MG-CSI shall trigger Notification on Change of Subscriber Data or not.

9.2.3 gsmSCF address list for CSI

The gsmSCF address list indicates the gsmSCF addresses to which Notification on Change of Subscriber Data shall be sent. This list is common to all CSI.

9.3 Procedures for Mobility management

9.3.1 Procedures for Mobility management for CS subscriber

The different procedures for Mobility Management are shown in Figures 9.2-1 to 9.2-5.

- Figure 9.2-1: Location Update within a single VLR Service Area. (The VLR Service area may be in the HPLMN or in the VPLMN.);
- Figure 9.2-2: Location Update from one VLR Service Area to another VLR Service Area. (Both VLR Service Areas are in the HPLMN or in the same VPLMN.);

Figure 9.2-3: Location Update from one PLMN to another PLMN;

- update from HPLMN to VPLMN;
- update from VPLMN to HPLMN;
- update from one VPLMN to another VPLMN.

Figure 9.2-4: IMSI Detach (in HPLMN or in VPLMN);

- explicit detach (the MS has been switched off by the subscriber);
- implicit detach (the network has not received a periodic paging update from the MS and assumes that the MS is switched off or unreachable).

Figure 9.2-5: IMSI Attach (in HPLMN or in VPLMN);

- attach (the MS has been switched on by the subscriber - subscription data is still available in the VLR, no location update is needed).

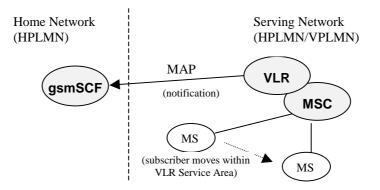


Figure 9.2-1: Location Update within a single VLR Service Area

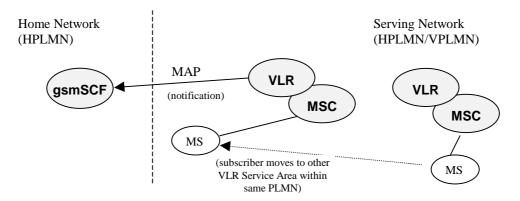
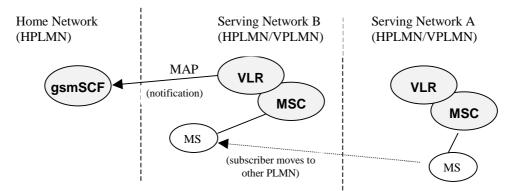


Figure 9.2-2: Location Update from one VLR Service Area to another VLR Service Area





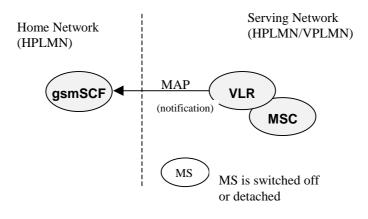


Figure 9.2-4: IMSI Detach (implicit/explicit)

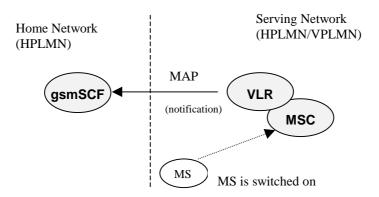


Figure 9.2-5: IMSI Attach

When a Mobility Management Event has taken place and the processing has been completed, then the VLR may find it necessary to send a notification to the gsmSCF. The processing of the Mobility Management event in the VLR is not suspended by the sending of the notification nor is it in any way affected by the notification.

The sending of a Mobility Management notification to gsmSCF is independent of other CAMEL subscription data for a subscriber. E.g. a subscriber may have M-CSI without O-CSI or VT-CSI.

The sending of a Mobility Management event notification is subscription based.

Refer to subclause 9.2.1 for a description of M-CSI and the different Mobility Management events that may lead to a notification to the gsmSCF.

9.3.1.1 Procedure descriptions

9.3.1.1.1 Procedure Set_Notification_Type

This procedure is called from process Update_Location_VLR in 3GPP TS 23.012 [10]. It checks the information element 'Location Update Type', which the VLR receives from the MSC via MAP_UPDATE_LOCATION_AREA service. This element identifies the type of Location Update requested by the mobile station.

The possible values of this parameter are specified in 3GPP TS 24.008 [30].

The type of Location Update that was requested by the mobile station determines which Mobility Management notification information flow shall be sent to the gsmSCF.

The values 'Periodic Updating' and 'Reserved' shall not lead to a Mobility Management notification to the gsmSCF.

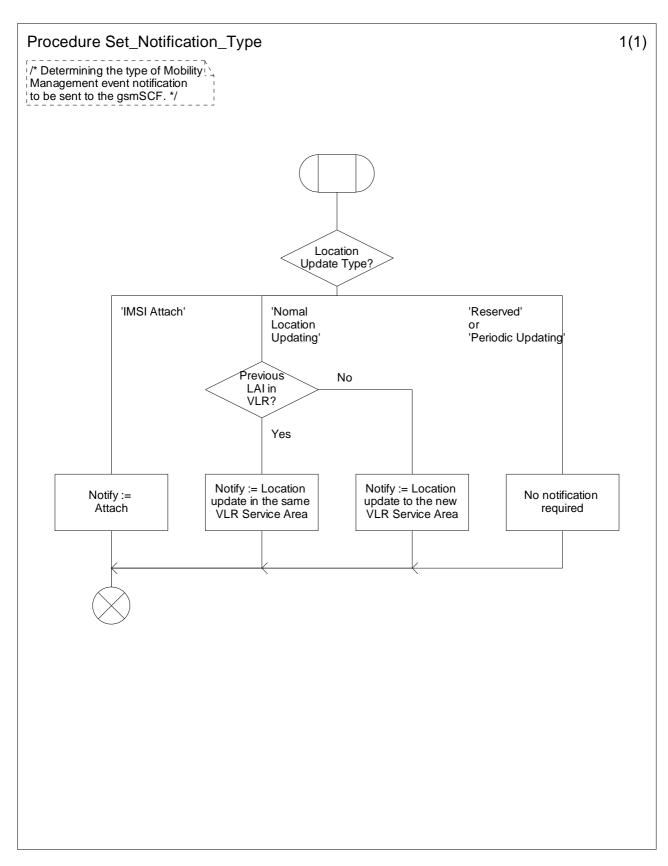


Figure 9.-1a: Procedure Set_Notification_Type (sheet 1)

9.3.1.1.2 Procedure Notify_gsmSCF

This procedure is called from the process 'Update_Location_Area_VLR' and process 'Detach_IMSI_VLR' in 3GPP TS 23.012 [10]. It is also called from the process 'Update_Location_VLR' in 3GPP TS 29.002 [34].

The calling process passes on the variable 'Notify' to the procedure 'Notify_gsmSCF'. This variable indicates which Mobility Management notification may be necessary to be sent to the gsmSCF. If this variable has a value NULL, then no notification shall be sent to the gsmSCF.

If a notification may be necessary to be sent to the gsmSCF, then the procedure checks the presence of M-CSI.

- If M-CSI is present and the Mobility Management event indicated in the variable 'Notify' is marked in M-CSI, then a notification shall be sent to the gsmSCF.
- If M-CSI is not present or the Mobility Management event indicated in the variable 'Notify' is not marked in M-CSI, then no notification shall be sent to the gsmSCF.

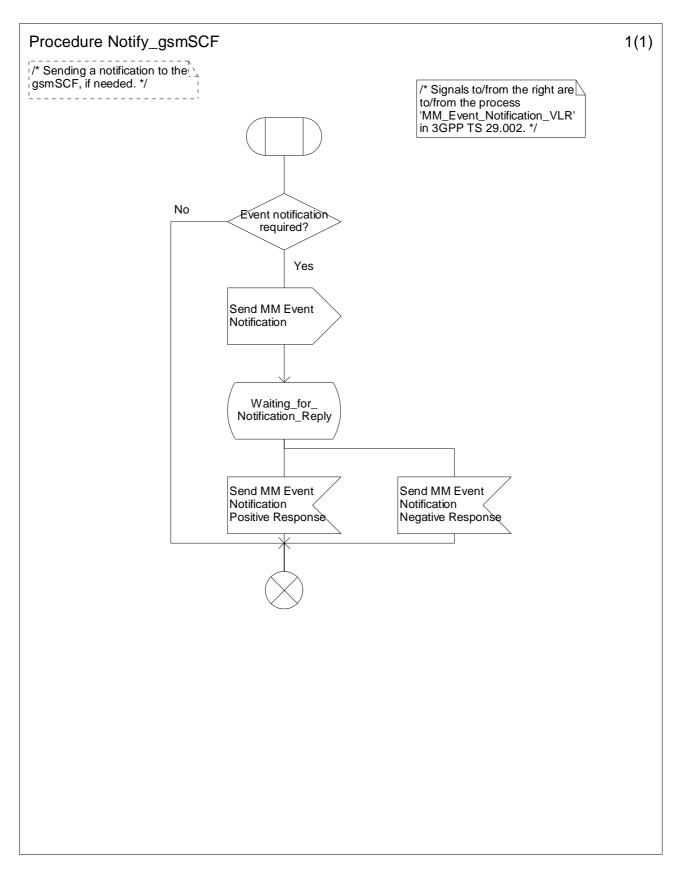
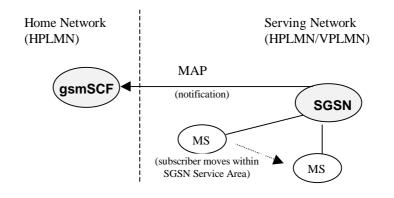


Figure 9.3-1: Procedure Notify_gsmSCF (sheet 1)

9.3.2 Procedures for Mobility management for GPRS subscriber

The different procedures for Mobility Management are shown in figures 9.4-1 to 9.4-5.





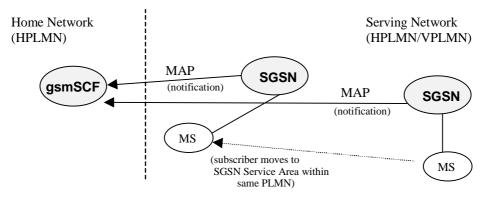


Figure 9.4-2: Routeing Area Update from one SGSN Service Area to another SGSN Service Area

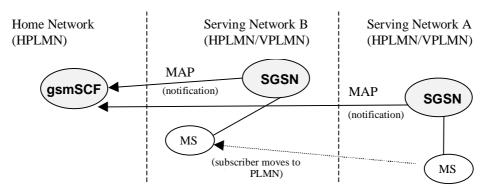


Figure 9.4-3: Routeing Area Update from one PLMN to another PLMN

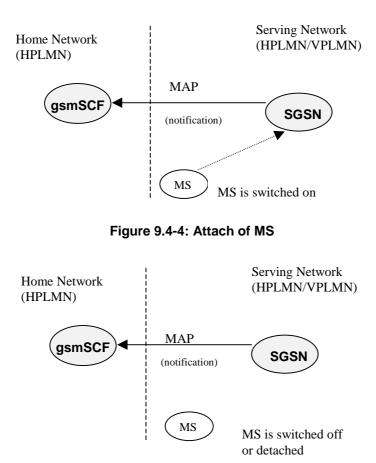


Figure 9.4-5: GPRS detach

When a Mobility Management Event has taken place and the processing has been completed, then the SGSN may have to send a notification to the gsmSCF.

The sending of a Mobility Management notification to gsmSCF is independent of other CAMEL subscription data for a subscriber. E.g. a subscriber may have MG-CSI without GPRS-CSI.

The sending of a Mobility Management event notification is subscription based.

Refer to subclause 9.2.2 for a description of MG-CSI and the different Mobility Management events that may lead to a notification to the gsmSCF.

9.3.2.1 Procedure CAMEL_PS_Notification

This procedure is called from processes in 3GPP TS 23.060 [15]. When this procedure is called, it checks the presence of MG-CSI. If there is no MG-CSI, then no notification is sent to the gsmSCF.

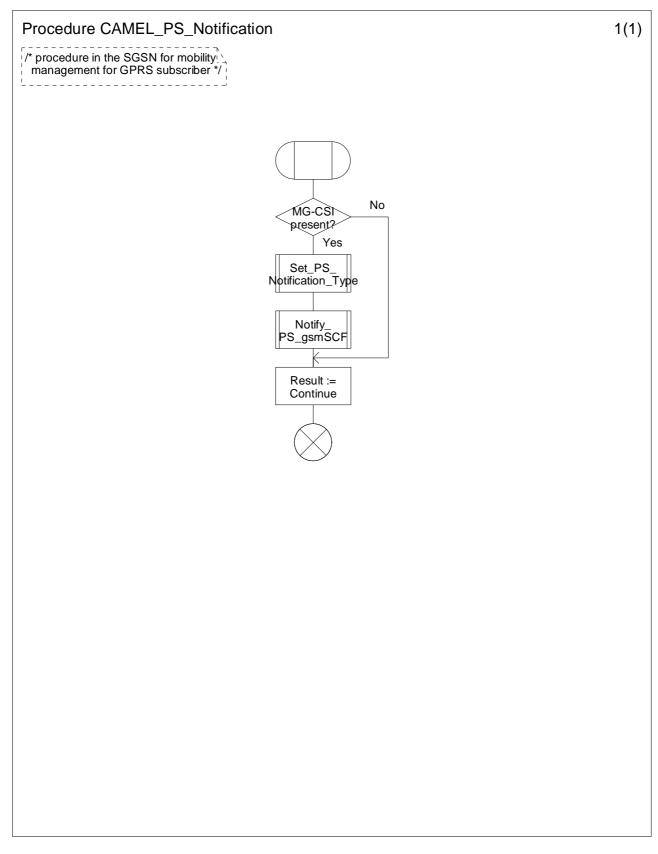


Figure 9.5-1: Procedure CAMEL_PS_Notification (sheet 1)

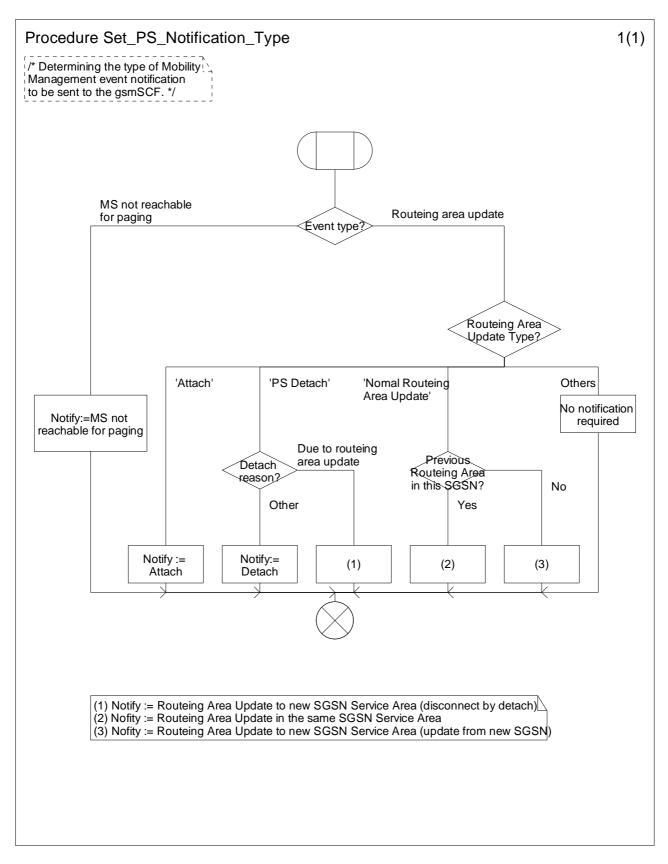


Figure 9.6-1: Procedure Set_PS_Notification_Type (sheet 1)

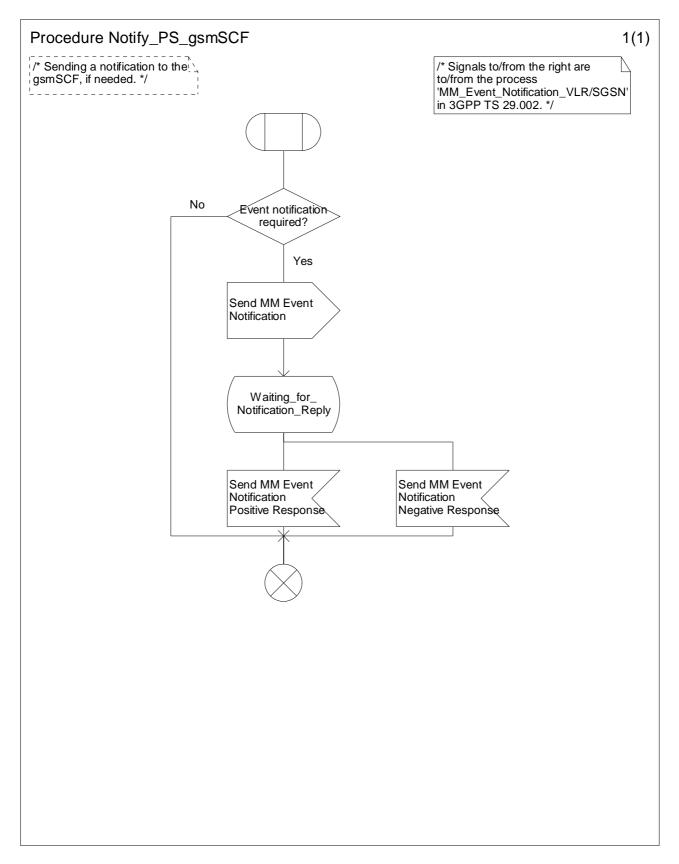


Figure 9.7-1: Procedure Notify_PS_gsmSCF (sheet 1)

9.4 Description of information flows

This subclause contains the detailed description of the information flows used by CAMEL for Mobility Management control.

Each Information Element (IE) is marked as Mandatory (M), Conditional (C), Specific conditions (S), mutually Exclusive (E), Optional (O) or not applicable (-) for each different entity involved: VLR (VLR) and SGSN (SGSN) where distinction is applicable. If the IEs in one table apply in both VLR and SGSN, then the IEs are marked in the "Status" column.

An 'M' IE shall always be included. A 'C' IE shall be included if the sending entity has the necessary information to populate the IE. The conditions for the inclusion of an 'S' IE are shown in the 'Description' column of the definition table. When a set of 'E' IEs is shown in the definition of an Information Flow or compound IE, only one of those IEs may be included. An 'O' IE may be included or omitted as required by the service logic. A '-' IE shall always be omitted. This categorization is a functional classification, i.e. it defines the requirements for the stage 2 information. It is not a stage 3 classification to be used for the ASN.1 syntax of the protocol.

The following principles apply for the handling of the IEs by the receiving entity:

- The gsmSCF may silently discard any IE which it does not functionally support;
- The VLR shall functionally support all IEs which can be sent to it;
- The SGSN shall functionally support all IEs which can be sent to it.

9.4.1 VLR or SGSN to gsmSCF information flows

9.4.1.1 Mobility Management event Notification

9.4.1.1.1 Description

This IF is generated by the VLR or SGSN to notify the gsmSCF of a Mobility Management event.

| Information element name | VLR | SGSN | Description |
|--------------------------------|-----|------|---|
| Event Met | М | Μ | This IE indicates the type of Mobility Management event that lead to |
| | | | the notification. Refer to subclause 9.2.1.1 for the CS subscriber and |
| | | | subclause 9.2.2.1 for the GPRS subscriber. |
| Service Key | М | М | This IE indicates the Service Logic that the gsmSCF shall apply. |
| IMSI | М | М | This IE identifies the mobile subscriber to whom the Mobility Event |
| | | | applies. |
| Basic MSISDN | М | М | This IE identifies the mobile subscriber to whom the Mobility Event |
| | | | applies. |
| Location Information for CS | С | - | This IE is described in a table below. |
| subscriber | | | This IE indicates the current location of the MS. |
| Location Information for GPRS | - | С | This IE indicates the current location of the MS which is equivalent to |
| subscriber | | | the location info SGSN IE in subclause 7.6.1.2. |
| Supported CAMEL Phases | М | М | This IE indicates the CAMEL Phases that are supported by the |
| | | | sending entity (VMSC/VLR or SGSN) in which the MS is registered |
| | | | after the mobility management event. |
| Offered CAMEL4 Functionalities | М | - | This IE is described in subclause 4.6.1.8. |
| | | | It indicates the CAMEL phase 4 functionalities offered by the |
| | | | VMSC/VLR. |

Location Information for CS subscriber is defined in 3GPP TS 23.018 [12]. The following differences apply:

| Information element name | Status | Description |
|----------------------------|--------|--------------------------|
| Service area ID | C,E | See 3GPP TS 23.018 [12]. |
| Cell ID | C,E | See 3GPP TS 23.018 [12]. |
| VLR Number | Μ | See 3GPP TS 23.018 [12]. |
| Current Location Retrieved | - | Not applicable |

| Information element name | Status | Description |
|--------------------------|--------|--|
| Location area ID | C,E | See 3GPP TS 23.003 [7]. |
| Selected LSA Identity | | This IE indicates the LSA identity associated with the current position of the MS. It shall be present if the LSA ID in the subscriber data matches the LSA ID of the current cell. In the case of multiple matches the LSA ID with the highest priority it shall be present. See 3GPP TS 23.073 [18]. |

9.4.2 SGSN to HLR information flows

9.4.2.1 Update GPRS Location

See subclause 6.6.4.2.

9.4.3 VLR to HLR information flows

9.4.3.1 Update Location

See subclause 4.6.8.3.

9.4.3.2 Restore Data

See subclause 4.6.8.4.

9.4.4 HLR to VLR or SGSN information flows

9.4.4.1 Delete Subscriber Data

9.4.4.1.1 Description

This IF is used by an HLR to delete CAMEL subscription data from a VLR or SGSN. It is specified in 3GPP TS 29.002 [34].

9.4.4.1.2 Information Elements

The Delete Subscriber Data IF contains the following CAMEL specific information elements for Mobility Management:

| Information element name | VLR | SGSN | Description |
|--------------------------|-----|------|---|
| CAMEL Subscription Info | 0 | 0 | This IE identifies that all CSIs shall be deleted from the subscriber |
| Withdraw | | | data in VLR or SGSN. |
| Specific CSI Withdraw | 0 | 0 | This IE is used to indicate that only M-CSI or MG-CSI shall be |
| | | | deleted from the VLR or SGSN respectively. It should not be present |
| | | | when CAMEL Subscription Info Withdraw is present. |

9.4.4.2 Insert Subscriber Data

9.4.4.2.1 Description

This IF is used by an HLR to update a VLR or SGSN with certain subscriber data. This IF is specified in 3GPP TS 29.002 [34].

9.4.4.2.2 Information Elements

Insert Subscriber Data contains the following CAMEL specific information elements for Mobility Management:

| Information element name | VLR | SGSN | Description |
|--------------------------|-----|------|--|
| M-CSI | 0 | - | This IE identifies the CS subscriber as having mobility management |
| | | | notification services. It contains the events that shall be reported, the gsmSCF |
| | | | Address and the Service Key. |
| MG-CSI | - | 0 | This IE identifies the GPRS subscriber as having mobility management |
| | | | notification services. It contains the events that shall be reported, the gsmSCF |
| | | | Address and the Service Key. |

M-CSI contains the following information elements:

| Information element name | Status | Description |
|------------------------------|--------|--|
| GsmSCF Address | Μ | This IE is described in subclause 9.2.1. |
| Service Key | Μ | This IE is described in subclause 9.2.1. |
| Mobility Management Triggers | М | This IE indicates which Mobility Management events shall be reported to the gsmSCF. It shall contain one or more of the following elements: Location update in the same VLR service area Location update to another VLR service area IMSI attach MS initiated IMSI detach (explicit detach) Network initiated IMSI detach (implicit detach) |

MG-CSI contains the following information elements:

| Information element name | Status | Description |
|------------------------------|--------|--|
| GsmSCF Address | М | This IE is described in subclause 9.2.2. |
| Service Key | М | This IE is described in subclause 9.2.2. |
| Mobility Management Triggers | М | This IE is described in subclause 9.2.2. |

10 Control and interrogation of subscription data

Support of the procedures described in this clause in CAMEL Phase 4 is a network operator option.

10.1 Architecture

10.1.1 Functional Entities used for CAMEL

This subclause describes the functional architecture required to support control and interrogation of subscription data. Figure 10.1 shows the functional entities involved in CAMEL support of control and interrogation of subscription data.

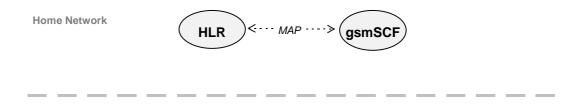


Figure 10.1: Functional architecture for support of control and interrogation of subscription data

gsmSCF: see subclause 3.1.

HLR: The HLR may provide an interface to the gsmSCF for the Any Time Subscription Interrogation and Any Time Modification procedures. The gsmSCF may provide an interface to the HLR for the Notify Subscriber Data Change procedure.

10.1.2 Interfaces defined for CAMEL

This subclause describes the interface applicable to CAMEL control of subscription data. It specifies on a high level the functions specific to CAMEL.

10.1.2.1 gsmSCF - HLR

This interface is used by the gsmSCF to interrogate or modify information in the HLR. As a network operator option, the HLR may refuse to provide or modify the information requested by the gsmSCF. This interface is also used by the HLR to notify the gsmSCF of a change of subscriber data.

10.2 Procedures for CAMEL

10.2.1 Any Time Subscription Interrogation

Handling of Any Time Interrogation for Subscription Information Retrieval involves the following process:

- CAMEL_ATSI_HLR.

If an OSS needs the Subscription Information, the gsmSCF initiates a transaction to the HLR by sending an Any Time Subscription Interrogation Request.

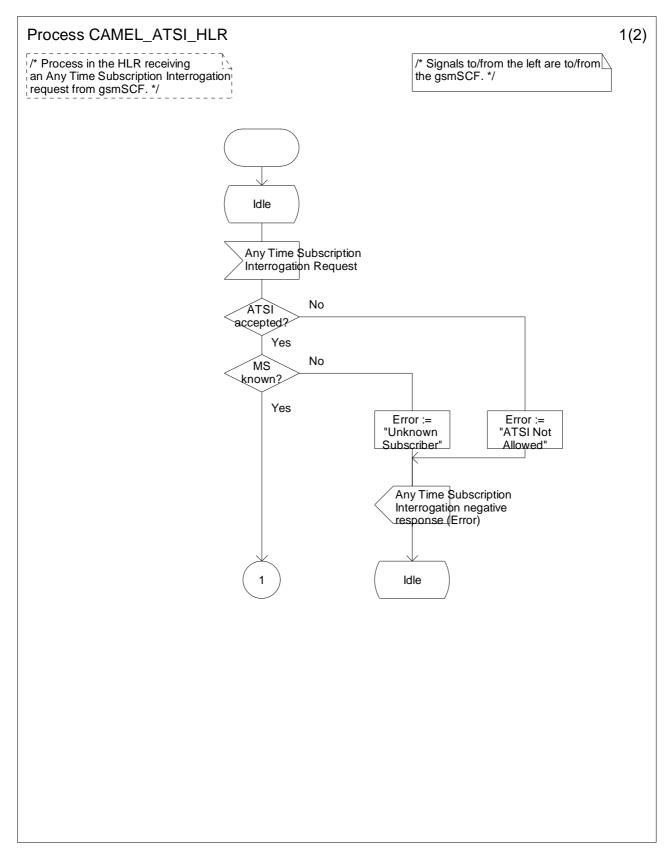


Figure 10.2-1: Process CAMEL_ATSI_HLR (sheet 1)

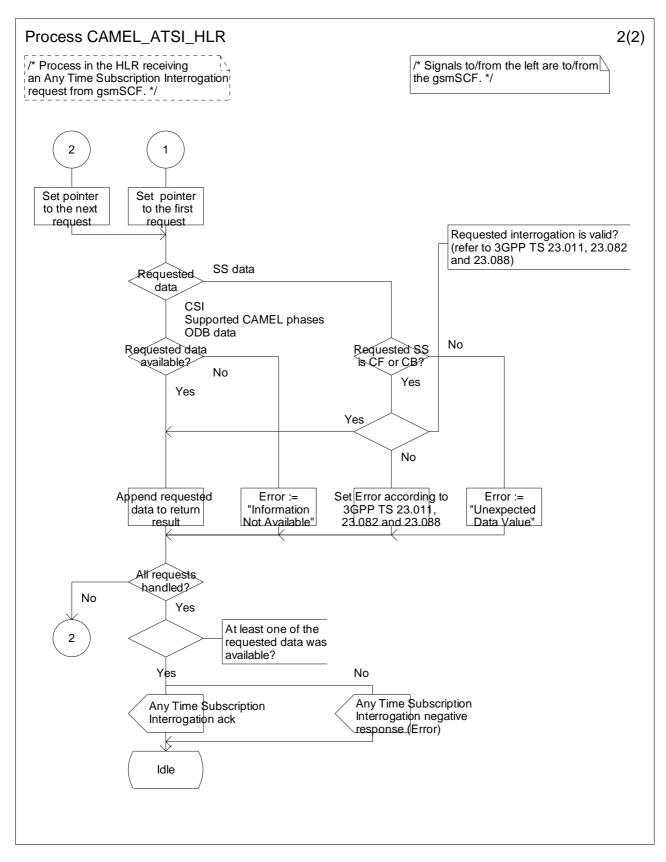


Figure 10.2-2: Process CAMEL_ATSI_HLR (sheet 2)

10.2.2 Any Time Modification

Handling of Any Time Modification involves the following process:

- CAMEL_ATM_HLR.

The following procedures are involved:

- ATM_Modify_Data This procedure checks which data shall be modified and calls the appropriate data modification procedure.
- ATM_Modify_CSI_Data If the CSI indicated in the ATM request is not available in the HLR, then an error is returned. Otherwise, the CSI state and/or Notification-to-CSE flag are set as instructed with the ATM request.
 - ATM_Modify_CF_Data When only the SS-code and (optionally) a Basic Service code are present in the ATM request, then all Call Forwarding data belonging to this SS code and basic service code is erased, the associated notificationToCSE flag is unchanged and the SS-Status is amended according to the state transition model defined in 3GPP TS 23.082 [20].

Otherwise, the behaviour is as follows:

- If a valid SS state is present in the ATM request, then an SS state transition is performed.
- If a valid FTN, FTN sub address or No Reply Condition Time is present in the ATM request, then the indicated variable is modified.
- Before modification of CF data (SS state changed to 'registered', insert or change of FTN), the interaction checks between CF and ODB and between CF and CB shall be performed as described in 3GPP TS 23.015 [11] and TS 23.082 [20] respectively. The CF data shall only be modified if the changed new CF data does not conflict with the existing ODB or CB entries.
- If an instruction to modify the notification-to-CSE flag is present in the ATM request, then the notification-to-CSE flag is modified.
- If the modification is partially successful (e.g. succeeds for one Basic Service but fails for another Basic Service), then the operation is partially accepted by the HLR. The accepted changes are made in the HLR and the changed data is sent in the ATM acknowledgement.

- ATM_Modify_CB_Data

When only the SS-code and (optionally) a Basic Service code are present in the ATM request, then all Call Barring belonging to this SS code and basic service code is deactivated, the associated notificationToCSE flag is unchanged and the SS-Status is amended according to the state transition model defined in 3GPP TS 23.088 [23].

Otherwise, the behaviour is as follows:

- If a valid SS state is present in the ATM request, then an SS state transition is performed.
- Before modification of CB data (SS state), the interaction checks between CF and CB shall be performed as described in 3GPP TS 23.088 [23]. The CB data shall only be modified if the changed new CB data does not conflict with the existing CF entries.
- If a valid Password or 'Wrong password attempt counter' is present in the ATM request, then the indicated variable is modified.
- If an instruction to modify the notification-to-CSE flag is present in the ATM request, then the notification-to-CSE flag is modified.
- ATM_Modify_ODB_Data
 - If ODB data is not present in the ATM request, then it is assumed that the ODB data is not modified. When present, the modification is done by overwriting the existing ODB data.
 - If an instruction to modify the notification-to-CSE flag is present in the ATM request, then the notification-to-CSE flag is modified.

- If the modification is partially successful (e.g. succeeds for one Basic Service but fails for another Basic Service), then the operation is partially accepted by the HLR. The accepted changes are made in the HLR and the changed data is sent in the ATM acknowledgement.
- ATM_Modify_IP-SM-GW_Data
 - If Modification Instruction is "activate", the IP-SM-GW address is stored if not already pre-configured in the HLR and the process Subscriber_Present_HLR is invoked (see 3GPP TS 23.012 [10]).
 - If Modification Instruction is "deactivate" and there is no IP-SM-GW address pre-configured in the HLR, the stored IP-SM-GW address is deleted.

After having executed the Any Time Modification instruction from the gsmSCF, the HLR calls the procedure CAMEL_NSDC_HLR, which sends notifications to gsmSCF(s), if required.

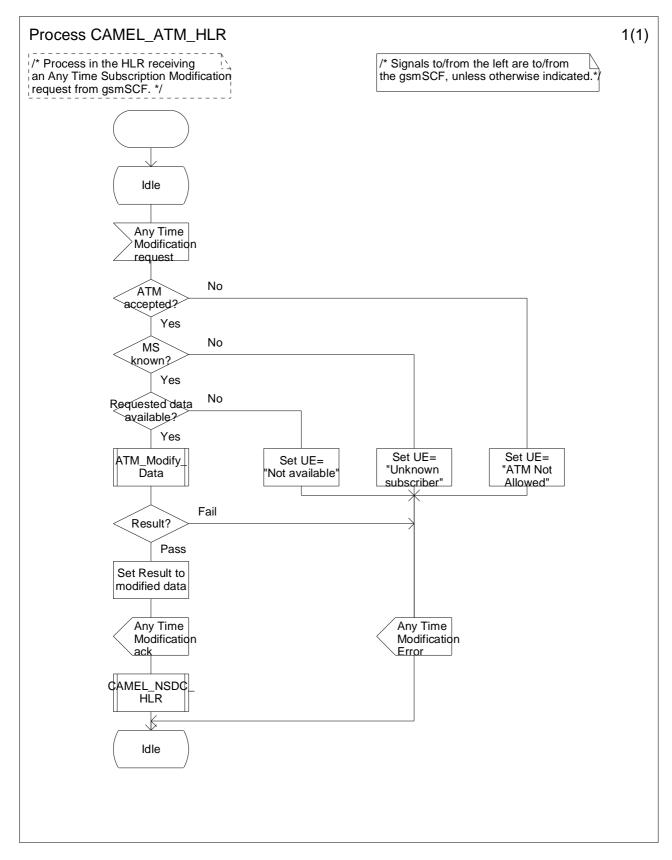


Figure 10.3-1: Process CAMEL_ATM_HLR (sheet 1)

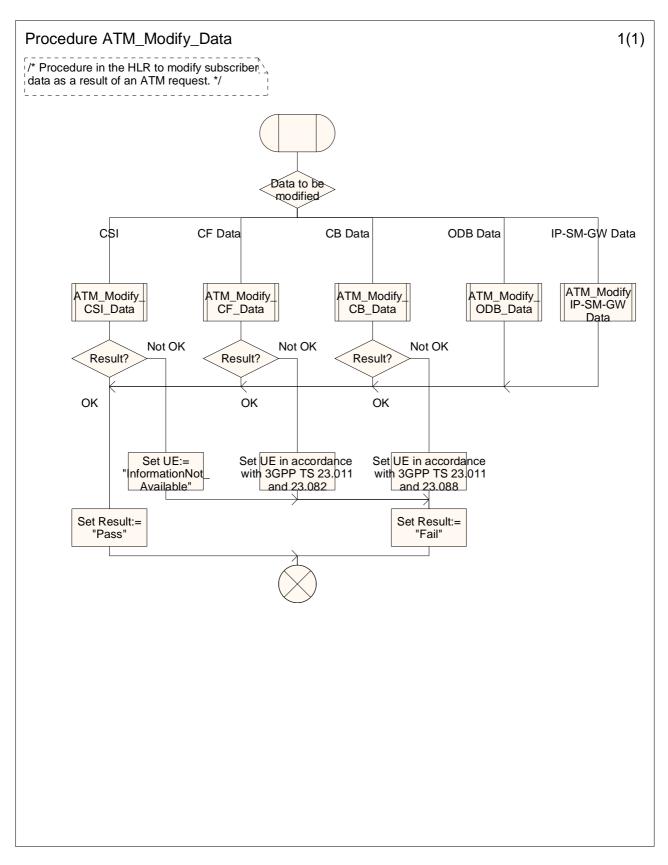


Figure 10.4-1: Procedure ATM_Modify_Data (sheet 1)

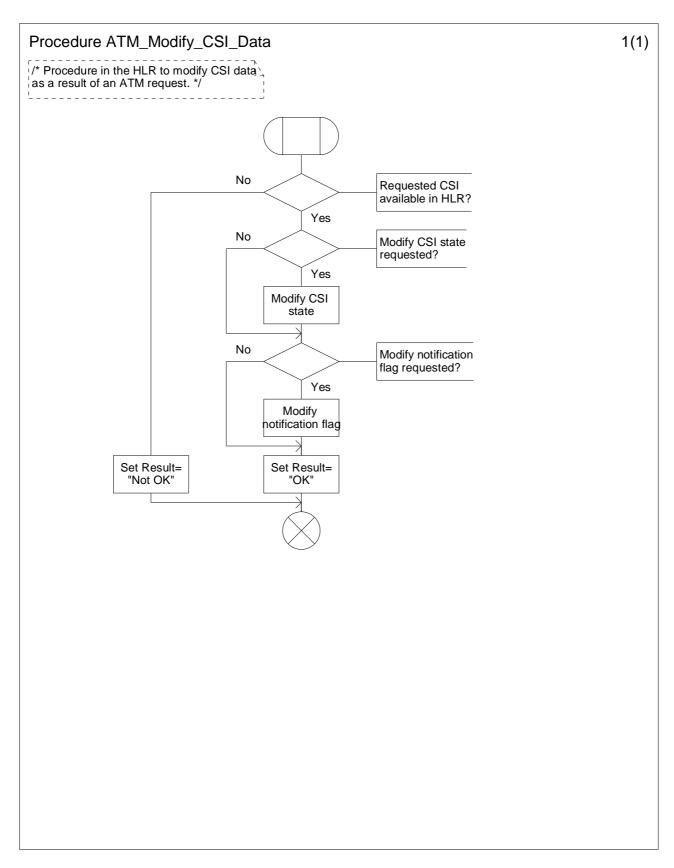


Figure 10.5-1: Procedure ATM_Modify_CSI_Data (sheet 1)

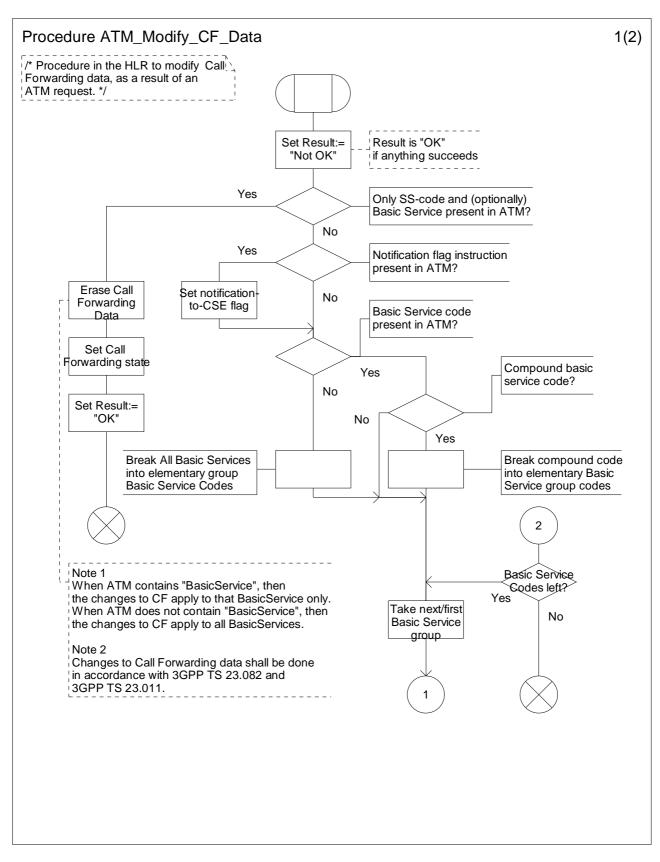


Figure 10.6-1: Procedure ATM_Modify_CF_Data (sheet 1)

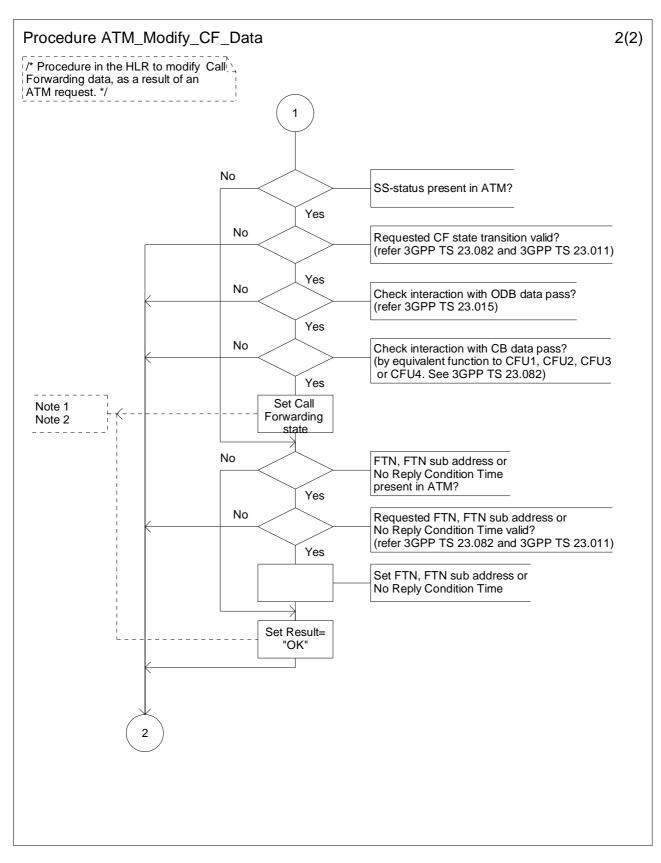


Figure 10.6-2: Procedure ATM_Modify_CF_Data (sheet 2)

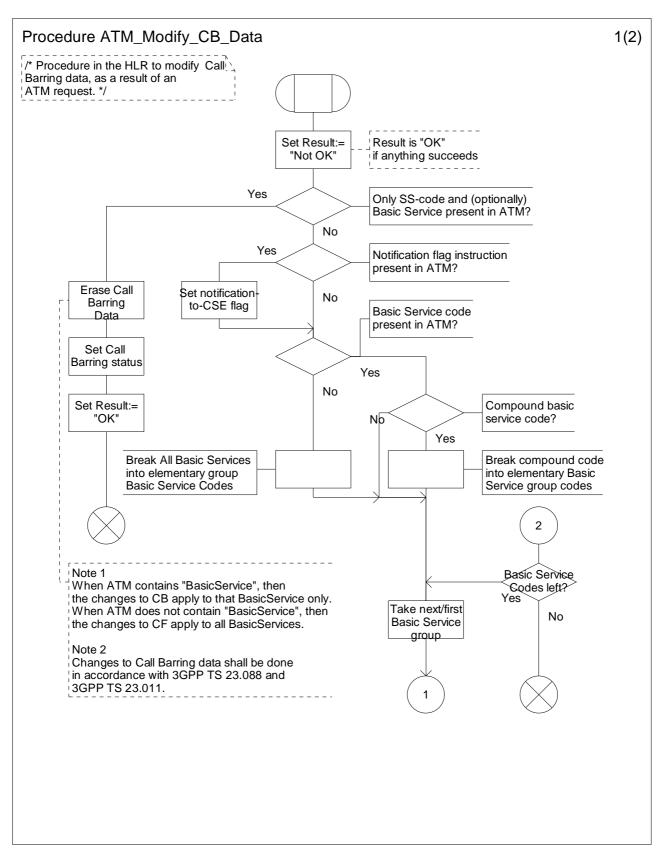


Figure 10.7-1: Procedure ATM_Modify_CB_Data (sheet 1)

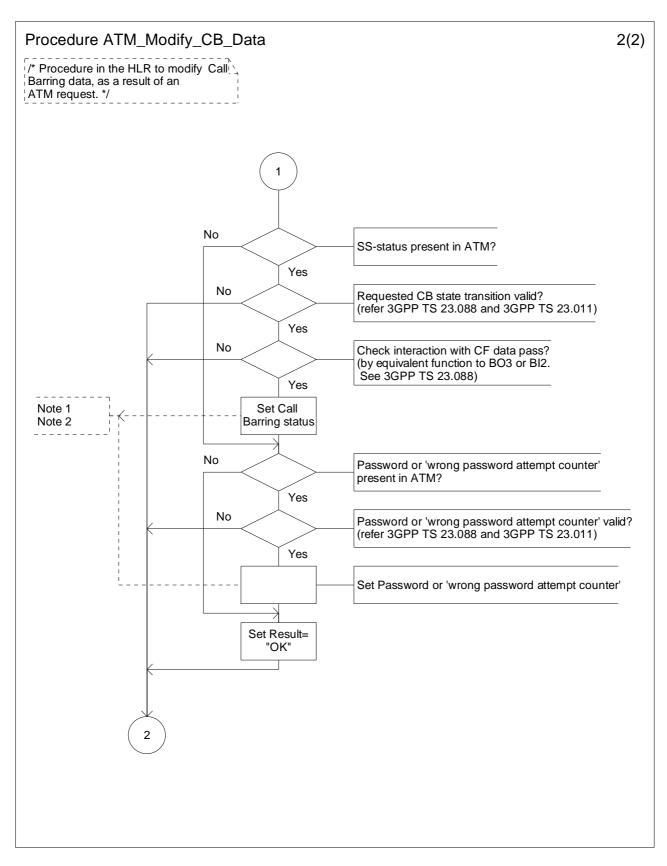


Figure 10.7-2: Procedure ATM_Modify_CB_Data (sheet 2)

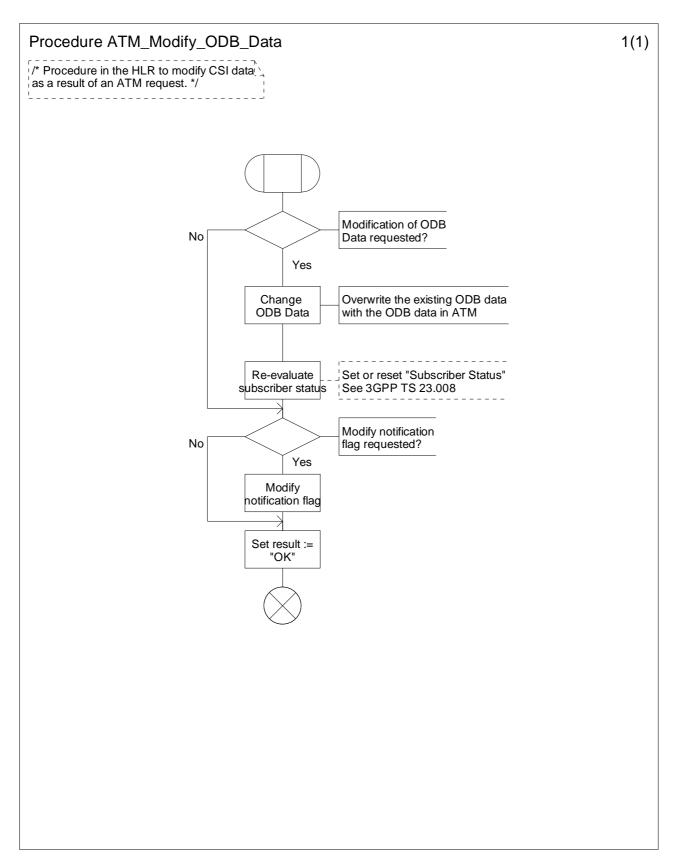


Figure 10.8-1: Procedure ATM_Modify_ODB_Data (sheet 1)

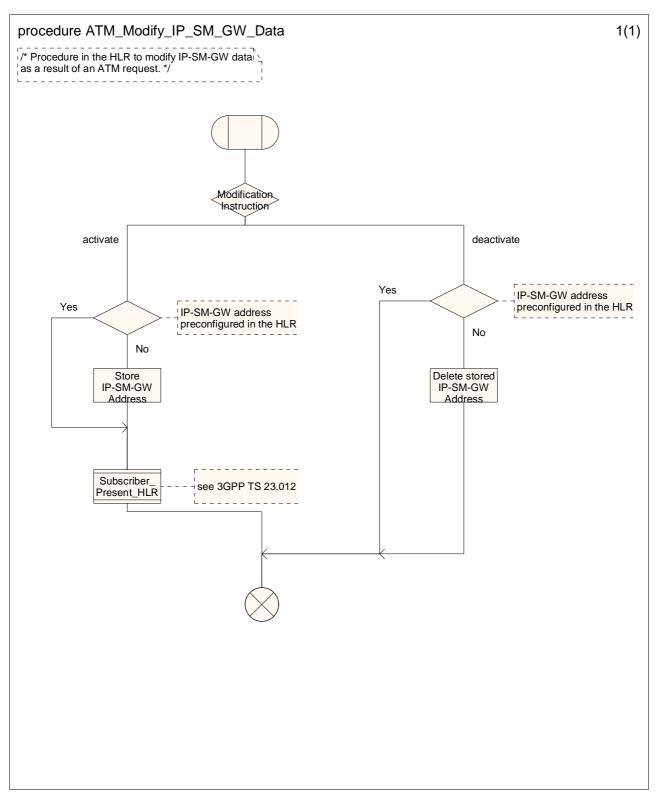


Figure 10.9-1: Procedure ATM_Modify_IP-SM-GW_Data (sheet 1)

10.2.3 Notify Subscriber Data Change

Changes of CSI, Call Forwarding data, Call Barring data or ODB data shall be notified only if the CSI, Call Forwarding data, Call Barring data or ODB data is marked with the Notification-to-CSE flag.

The HLR maintains a list of gsmSCF address(es) for Call Forwarding Data, Call Barring Data, ODB and CSI. When any of these items has been modified, a notification shall be sent to each gsmSCF in the corresponding list.

The sending of a notification to the gsmSCF may be triggered by the following processes:

- subscriber data change by administrative procedure;
- subscriber data changed by subscriber;
- subscriber data changed by Any Time Modification request from gsmSCF;
- subscriber data changed due to a change of other subscriber data;
- subscriber data change due to Location Update.

When a change of subscriber data is requested by Any Time Modification, Any Time Modification acknowlegement is returned to the requesting gsmSCF confirming the status of the altered data. Separate Notifications of subscriber data change shall also be returned to the requesting gsmSCF for each other piece of altered data, but these shall not contain the requested change.

Each gsmSCF shall be notified only once. Multiple occurrence of gsmSCF Address in these lists shall not lead to multiple notification.

Handling of Notify Subscriber Data Change involves the following procedure:

- CAMEL_NSDC_HLR.

If a change of subscriber data needs to be notified to the gsmSCF, then the HLR initiates a transaction to the gsmSCF by sending Notify Subscriber Data Change information flow.

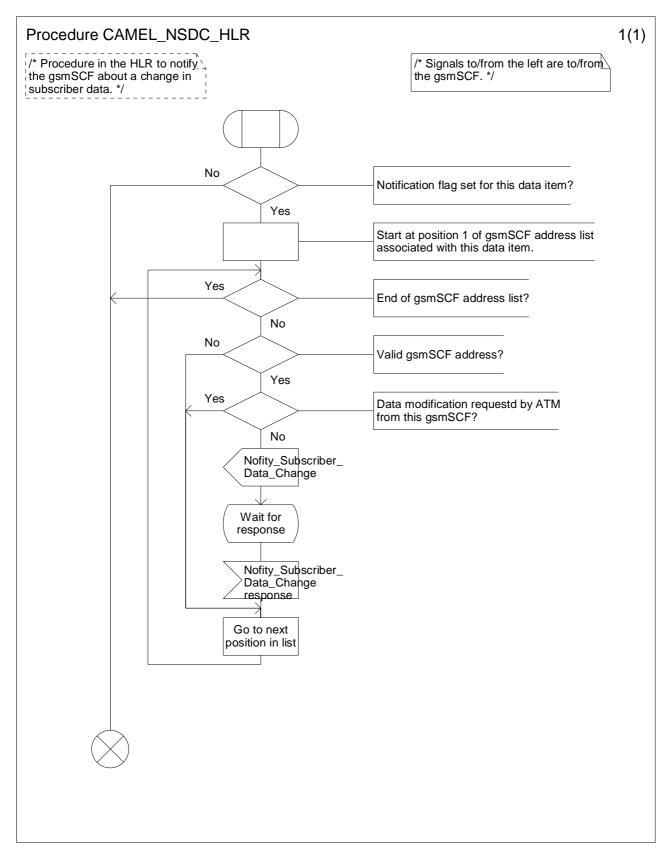


Figure 10.9-1: Procedure CAMEL_NSDC_HLR (sheet 1)

10.3 Description of information flows

This subclause contains the detailed description of the information flows used by CAMEL for control and interrogation of subscription data.

Each Information Element (IE) is marked as Mandatory (M), Conditional (C), Specific conditions (S), mutually Exclusive (E) or Optional (O) in the "Status" column.

An 'M' IE shall always be included. A 'C' IE shall be included if the sending entity has the necessary information to populate the IE. The conditions for the inclusion of an 'S' IE are shown in the 'Description' column of the definition table. An 'O' IE may be included or omitted as required by the service logic. This categorization is a functional classification, i.e. it defines the requirements for the stage 2 information. It is not a stage 3 classification to be used for the ASN.1 syntax of the protocol.

The following principles apply for the handling of the IEs by the receiving entity:

- The gsmSCF and the IP-SM-GW may silently discard any IE which it does not functionally support.
- The HLR shall return an error if it does not functionally support an IE which it receives.

Details of errors and exceptions to these rules are specified in 3GPP TS 29.002 [34].

10.3.1 gsmSCF to HLR information flows

10.3.1.1 Any Time Modification Request

10.3.1.1.1 Description

This IF is used to modify information in the HLR at any time.

10.3.1.1.2 Information Elements

| Information element name | Status | Description |
|---|--------|---|
| gsmSCF Address | М | This IE indicates the address of the interrogating gsmSCF. The gsmSCF Address shall be in international E.164 format. |
| Subscriber Identity | М | This IE identifies the subscriber for which the information is requested. The identity shall be either: - IMSI, or - MSISDN |
| Modification Request For Call Forwarding SS Data | E | This IE is described in a table below. This IE indicates the data of Call Forwarding data to be modified. |
| Modification Request For Call Barring SS Data | E | This IE is described in a table below. This IE indicates the data of call barring data to be modified. |
| Modification Request For Operator Determined Barring Data | E | This IE is described in a table below. This IE indicates the data of operator determined barring data to be used. |
| Modification Request For CAMEL Subscription Information | E | This IE is described in a table below. This IE indicates the Modification Request for CAMEL Subscription Information. |

Modification Request For Call Forwarding SS Data contains the following information elements:

| Information element name | Status | Description |
|--------------------------|--------|--|
| SS Code | M | This IE indicates Call Forwarding supplementary service as defined in 3GPP TS 22.004 [2]. Due to a restriction of the Any Time Modification acknowledgement IF, only the following supplementary service codes are allowed for this IE; call forwarding unconditional; call forwarding on mobile subscriber busy; call forwarding on no reply; call forwarding on mobile subscriber not reachable. |
| Basic Service | 0 | See 3GPP TS 29.002 [34]. |

| Information element name | Status | Description |
|--------------------------|--------|---|
| SS Status | 0 | See 3GPP TS 23.011 [9]. Provisioning and withdrawal are not allowed for the |
| | | gsmSCF. |
| Forwarded-to Number | 0 | See 3GPP TS 23.082 [20]. |
| Forwarded-to Subaddress | 0 | See 3GPP TS 29.002 [34]. |
| No Reply Condition Time | 0 | See 3GPP TS 23.082 [20]. |
| Modify Notification Flag | 0 | This IE contains an instruction to activate or de-activate the Notification-to- |
| | | CSE flag. |

Modification Request For Call Barring SS Data contains the following information elements:

| Information element name | Status | Description |
|---------------------------------|--------|--|
| SS Code | М | This IE indicates Call Barring supplementary service as defined in 3GPP TS 22.004 [2]. Due to a restriction of the Any Time Modification acknowledgement IF, only the following supplementary service codes are allowed for this IE; barring of all outgoing calls; barring of outgoing international calls; barring of outgoing international calls except those directed to the home PLMN; barring of all incoming calls; barring of incoming calls; |
| Basic Service | 0 | See 3GPP TS 29.002 [34]. |
| SS Status | 0 | See 3GPP TS 23.011 [9]. Provisioning and withdrawal are not allowed for the gsmSCF. |
| Password | 0 | See 3GPP TS 23.011 [9]. |
| Wrong password attempts counter | 0 | See 3GPP TS 23.011 [9]. |
| Modify Notification Flag | 0 | This IE contains an instruction to activate or de-activate the Notification-to- CSE flag. |

Modification Request For Operator Determined Barring Data contains the following information elements:

| Information element name | Status | Description |
|--------------------------|--------|--|
| ODB data | 0 | This IE contains ODB General Data and ODB HPLMN Specific Data to be imposed by this IF. |
| Modify Notification Flag | 0 | This IE contains an instruction to activate or de-activate the Notification-to- CSE flag. |

Modification Request For CAMEL Subscription Information contains the following information elements:

| Information element name | Status | Description |
|--------------------------|--------|---|
| Requested CSI | М | This IE indicates which CSI shall be modified. Only one CSI may be changed in one ATM Request. |
| Modify Notification Flag | 0 | This IE contains an instruction to activate or de-activate the Notification-to- CSE flag. |
| Modify CSI State | 0 | This IE contains an instruction to activate or de-activate the CSI. |

10.3.1.2 Any Time Subscription Interrogation Request

10.3.1.2.1 Description

This IF is used to request subscription information from the HLR at any time.

10.3.1.2.2 Information Elements

| Information element name | Status | Description |
|--------------------------|--------|--|
| GsmSCF Address | М | This IE indicates the address of the interrogating gsmSCF. The gsmSCF |
| | | Address shall be in international E.164 format. |
| Requested Info | М | This IE indicates the type of subscriber information being requested: |
| | | This shall consist of one or more of the following list: |
| | | supplementary service; this information is described in a table below, |
| | | - Operator Determined Barring; |
| | | - CAMEL Subscription Information; this information is described in a table |
| | | below, |
| | | supported CAMEL phases in VLR; |
| | | supported CAMEL phases in SGSN; |
| | | MSISDNs and Basic Service Codes associated with the Subscriber |
| | | Identity. |
| Subscriber Identity | М | This IE identifies the subscriber for which the information is requested. The |
| | | identity shall be either: |
| | | - IMSI, or |
| | | - MSISDN. |

Supplementary service contains the following information elements:

| Information element name | Status | Description |
|--------------------------|--------|---|
| SS Code | М | This IE indicates a supplementary service as defined in 3GPP TS 22.004 [2]. |
| | | Due to a restriction of the Any Time Subscription Interrogation |
| | | acknowledgement IF, only the following supplementary service codes are |
| | | allowed for this IE; |
| | | - call forwarding unconditional; |
| | | call forwarding on mobile subscriber busy; |
| | | - call forwarding on no reply; |
| | | call forwarding on mobile subscriber not reachable; |
| | | barring of all outgoing calls; |
| | | barring of outgoing international calls; |
| | | - barring of outgoing international calls except those directed to the home |
| | | PLMN; |
| | | - barring of all incoming calls; |
| | | barring of incoming calls when roaming outside home PLMN Country. |
| Basic Service | 0 | See 3GPP TS 29.002 [34]. |

CAMEL subscription information shall contain one of the following information elements:

| Information element name | Status | Description |
|---|--------|--|
| CAMEL Subscription Info | | This IE indicates which CAMEL Subscription Information is requested. It shall be one of the following elements: O-CSI/T-CSI/VT-CSI/TIF-CSI/GPRS-CSI/MO-SMS-CSI/SS-CSI/M-CSI/D-CSI. |
| Additional Requested CAMEL Subscription Info | | This IE indicates which CAMEL Subscription Information is requested. It shall be one of the following elements: MT-SMS-CSI/ MG-CSI. |

10.3.1.3 Notify Subscriber Data Change response

10.3.1.3.1 Description

This IF is used by the gsmSCF to respond to the HLR of the change of subscriber data notify.

10.3.1.3.2 Information Elements

This IF contains no information elements.

10.3.2 HLR to gsmSCF information flows

10.3.2.1 Any Time Modification ack

10.3.2.1.1 Description

This IF is used by the HLR to provide the modified information to the gsmSCF.

10.3.2.1.2 Information Elements

| Information element name | Status | Description |
|--|--------|--|
| Call Forwarding SS Data | S | This IE is described in a table below. It shall be present if it was modified. |
| Call Barring SS Data | S | This IE is described in a table below. It shall be present if it was modified. |
| Operator Determined Barring Information | S | This IE is described in a table below. It shall be present if it was modified. |
| CAMEL Subscription Information | S | This IE is described in a table below. It shall be present if it was modified. |

Call Forwarding SS Data contains the following information elements:

| Information element name | Status | Description |
|--------------------------|--------|---|
| SS Code | S | This IE indicates Call Forwarding supplementary service as defined in 3GPP TS 22.004 [2]. Only the SS code for which the modification applies is sent. |
| Forwarding Feature List | | This IE is described in a table below. If a Forwarding Feature List item is modified then all applicable fields within the item shall be sent. All modified Forwarding Feature List items shall be returned. |
| Notification-to-CSE Flag | S | This IE indicates whether the gsmSCF is notified of a change of Call Forwarding SS data. The IE shall be sent if it was modified. |

Forwarding Feature List contains 1 to 32 items of the following information elements:

| Information element name | Status | Description |
|--------------------------|--------|--------------------------|
| Basic Service | С | See 3GPP TS 29.002 [34]. |
| SS Status | С | See 3GPP TS 23.011 [9]. |
| Forwarded-to Number | С | See 3GPP TS 23.082 [20]. |
| Forwarded-to Subaddress | С | See 3GPP TS 29.002 [34]. |
| Subscription Options | С | See 3GPP TS 23.082 [20]. |
| No Reply Condition Timer | С | See 3GPP TS 23.082 [20]. |

Call Barring SS Data contains the following information elements:

| Information element name | Status | Description |
|---------------------------|--------|---|
| SS Code | S | This IE indicates Call Barring supplementary service as defined in 3GPP |
| | | TS 22.004 [2]. |
| | | Only the SS code for which the modification applies is sent. |
| Call Barring Feature List | S | This IE is described in a table below. |
| | | If a Call Barring Feature List item is modified then all applicable fields within |
| | | the item shall be sent. All modified Call Barring Feature List items shall be |
| | | returned. |
| Password | S | See 3GPP TS 23.011 [9]. |
| | | The IE shall be sent if it was modified. |
| Wrong Password Attempts | S | See 3GPP TS 23.011 [9]. |
| Counter | | The IE shall be sent if it was modified. |
| Notification-to-CSE Flag | S | This IE indicates whether the gsmSCF is notified of a change of Call Barring |
| | | SS data. |
| | | The IE shall be sent if it was modified. |

Call Barring Feature List contains 1 to 32 items of the following information elements:

| Information element name | Status | Description |
|--------------------------|--------|--------------------------|
| Basic Service | С | See 3GPP TS 29.002 [34]. |
| SS Status | С | See 3GPP TS 23.011 [9]. |

Operator Determined Barring Information contains the following information elements:

| Information element name | Status | Description |
|--------------------------|--------|---|
| ODB Data | С | See subclause 10.3.2.3 |
| Notification-to-CSE Flag | С | This IE indicates whether the gsmSCF is notified of a change of ODB data. |

CAMEL Subscription Information contains the following information elements:

| Information element name | Status | Description |
|--------------------------|--------|--|
| O-CSI | S | See subclause 4.3.1. It shall be present if it was modified. |
| D-CSI | S | See subclause 4.3.2. It shall be present if it was modified. |
| T-CSI | S | See subclause 4.3.5. It shall be present if it was modified. |
| VT-CSI | S | See subclause 4.3.6. It shall be present if it was modified. |
| TIF-CSI | S | See subclause 4.3.4. It shall be present if it was modified. |
| GPRS-CSI | S | See subclause 6.3.1. It shall be present if it was modified. |
| MO-SMS-CSI | S | See subclause 7.3.1. It shall be present if it was modified. |
| MT-SMS-CSI | S | See subclause 7.3.2. It shall be present if it was modified. |
| SS-CSI | S | See subclause 8.2.1. It shall be present if it was modified. |
| M-CSI | S | See subclause 9.2.1. It shall be present if it was modified. |
| MG-CSI | S | See subclause 9.2.2. It shall be present if it was modified. |

10.3.2.2 Any Time Subscription Interrogation ack

10.3.2.2.1 Description

This IF is used by the HLR to provide the requested subscription information to the gsmSCF.

10.3.2.2.2 Information Elements

| Information element name | Status | Description |
|---|--------|--|
| Call Forwarding SS Data | С | This IE is described in a table below. |
| Call Barring SS Data | С | This IE is described in a table below. |
| Operator Determined Barring Data | С | This IE is described in a table below. |
| CAMEL Subscription Information | С | This IE is described in a table below. |
| Supported CAMEL Phases In VLR | С | This IE indicates the CAMEL phase supported in the VLR. |
| Offered CAMEL4 CSIs In VLR | S | This IE indicates the CAMEL phase 4 CSIs offered in the VMSC/VLR. It shall be present if the "Supported CAMEL Phases In VLR" IE indicates CAMEL phase 4. |
| Supported CAMEL Phases In SGSN | С | This IE indicates the CAMEL phase supported in the SGSN. |
| Offered CAMEL4 CSIs In SGSN | S | This IE indicates the CAMEL phase 4 CSIs offered in the SGSN. It shall be present if the "Supported CAMEL Phases In SGSN" IE indicates support of CAMEL phase 4. |
| MSISDN-BS-List | С | This IE indicates the subscriber's MSISDN(s) and their associated Basic Service Codes. (Note) |
| NOTE: The BASIC MSISDN is always first in the list. | | |

Call Forwarding SS Data contains the following information elements:

| Information element name | Status | Description |
|--------------------------|--------|---------------------------------------|
| Forwarding Feature List | С | This IE is described in a table below |

| Information element name | Status | Description |
|--------------------------|--------|--|
| Notification-to-CSE Flag | С | This IE indicates whether the gsmSCF is notified of a change of Call |
| _ | | Forwarding SS data. |

Forwarding Feature List contains 1 to 32 items of the following information elements:

| Information element name | Status | Description |
|--------------------------|--------|--------------------------|
| Basic Service | С | See 3GPP TS 29.002 [34]. |
| SS Status | С | See 3GPP TS 23.011 [9]. |
| Forwarded-to Number | С | See 3GPP TS 23.082 [20]. |
| Forwarded-to Subaddress | С | See 3GPP TS 29.002 [34]. |
| Subscription Options | С | See 3GPP TS 23.082 [20]. |
| No Reply Condition Time | С | See 3GPP TS 23.082 [20]. |

Call Barring SS Data contains the following information elements:

| Information element name | Status | Description |
|------------------------------------|--------|---|
| Call Barring Feature List | С | This IE is described in a table below. |
| Password | С | See 3GPP TS 23.011 [9]. |
| Wrong Password Attempts Counter | С | See 3GPP TS 23.011 [9]. |
| Notification-to-CSE Flag | С | This IE indicates whether the gsmSCF is notified of a change of Call Barring SS data. |

Call Barring Feature List contains 1 to 32 items of the following information elements:

| Information element name | Status | Description |
|--------------------------|--------|--------------------------|
| Basic Service | С | See 3GPP TS 29.002 [34]. |
| SS Status | С | See 3GPP TS 23.011 [9]. |

Operator Determined Barring Bata contains the following information elements:

| Information element name | Status | Description |
|--------------------------|--------|---|
| ODB General Data | С | This IE indicates the set of subscribers features that the network operator or the service provider can regulate. |
| ODB HPLMN Specific Data | С | This IE indicates the set of subscribers features that the network operator or the service provider can regulate only when the subscriber is registered in the HPLMN. |
| Notification-to-CSE Flag | С | This IE indicates whether the gsmSCF is notified of a change of ODB data. |

CAMEL Subscription Information contains the following information elements:

| Information element name | Status | Description |
|--------------------------|--------|----------------------|
| O-CSI | С | See subclause 4.3.1. |
| D-CSI | С | See subclause 4.3.2. |
| T-CSI | С | See subclause 4.3.5. |
| VT-CSI | С | See subclause 4.3.6. |
| TIF-CSI | С | See subclause 4.3.4. |
| GPRS-CSI | С | See subclause 6.3.1. |
| MO-SMS-CSI | С | See subclause 7.3.1. |
| MT-SMS-CSI | С | See subclause 7.3.2. |
| SS-CSI | С | See subclause 8.2.1. |
| M-CSI | С | See subclause 9.2.1. |
| MG-CSI | С | See subclause 9.2.2. |

Offered CAMEL4 CSIs in VLR contains the following information elements:

| Information element name | Status | Description |
|--------------------------|--------|--|
| O-CSI | S | This IE indicates the offer of CAMEL phase 4 O-CSI |
| D-CSI | S | This IE indicates the offer of CAMEL phase 4 D-CSI |

| Information element name | Status | Description |
|--------------------------|--------|---|
| VT-CSI | S | This IE indicates the offer of CAMEL phase 4 VT-CSI |
| MT-SMS-CSI | S | This IE indicates the offer of CAMEL phase 4 MT-SMS-CSI |

Offered CAMEL4 CSIs in SGSN contains the following information elements:

| Information element name | Status | Description |
|--------------------------|--------|---|
| MT-SMS-CSI | S | This IE indicates the offer of CAMEL phase 4 MT-SMS-CSI |
| MG-CSI | S | This IE indicates the offer of CAMEL phase 4 MG-CSI |
| PSI Enhancements | S | This IE indicates the offer of CAMEL phase 4 Enhancement of Provide |
| | | Subscriber Information |

10.3.2.3 Notify Subscriber Data Change

10.3.2.3.1 Description

This IF is used by the HLR to notify to the gsmSCF of the change of subscriber data. This IF is sent at each time subscriber data is changed.

10.3.2.3.2 Information Elements

| Information element name | Status | Description | |
|-----------------------------|--------|--|--|
| IMSI | М | The IMSI is used to identify the subscriber. | |
| MSISDN | М | The MSISDN is used to identify the subscriber. | |
| Call Forwarding SS Data | С | This IE is described in a table below. | |
| Call Barring SS Data | С | This IE is described in a table below. | |
| Operator Determined Barring | С | This IE is described in a table below. | |
| Data | | | |
| CAMEL Subscription | С | This IE is described in a table below. | |
| Information | | | |

Call Forwarding SS data contains the following information elements:

| Information element name | Status | Description |
|--------------------------|--------|---|
| SS Code | С | This IE indicates Call Forwarding supplementary service as defined in 3GPP TS 22.004 [2]. |
| Forwarding Feature List | С | This IE is described in a table below. |
| Notification-to-CSE Flag | С | This IE indicates whether the gsmSCF is notified of a change of Call Forwarding SS data. |

Forwarding Feature List contains 1 to 32 items of the following information elements:

| Information element name | Status | Description |
|--------------------------|--------|---|
| Basic Service | С | See 3GPP TS 29.002 [34]. Compound basic service codes can also be used |
| | | in this IF if the subscriber has used a compound code when modifying the SS |
| | | (e.g. all bearer services compound code). |
| SS Status | С | See 3GPP TS 23.011 [9]. |
| Forwarded-to Number | С | See 3GPP TS 23.082 [20]. |
| Forwarded-to Subaddress | С | See 3GPP TS 29.002 [34]. |
| Subscription Options | С | See 3GPP TS 23.082 [20]. |
| No Reply Condition Timer | С | See 3GPP TS 23.082 [20]. |

Call Barring SS data contains the following information elements:

| Information element name | Status | Description |
|---------------------------|--------|---|
| SS Code | С | This IE indicates Call Barring supplementary service as defined in 3GPP |
| | | TS 22.004 [2]. |
| Call Barring Feature List | С | This IE is described in a table below. |
| Password | С | See 3GPP TS 23.011 [9]. |

| Information element name | Status | Description |
|------------------------------------|--------|---|
| Wrong Password Attempts Counter | С | See 3GPP TS 23.011 [9]. |
| Notification-to-CSE Flag | С | This IE indicates whether the gsmSCF is notified of a change of Call Barring SS data. |

Call Barring Feature List contains 1 to 32 items of the following information elements:

| Information element name | Status | Description |
|--------------------------|--------|--|
| Basic Service | С | See 3GPP TS 29.002 [34]. Compound basic service codes can also be used in this IF if the subscriber has used a compound code when modifying the SS (e.g. all bearer services compound code). |
| SS Status | С | See 3GPP TS 23.011 [9]. |

Operator Determined Barring Data contains the following information elements:

| Information element name | Status | Description |
|--------------------------|--------|---|
| ODB General Data | С | This IE indicates the set of subscribers features that the network operator or the service provider can regulate. When the ODB general data is removed for the subscriber, this IE indicates that the set of subscribers features is empty. |
| ODB HPLMN Specific Data | С | This IE indicates the set of subscribers features that the network operator or the service provider can regulate only when the subscriber is registered in the HPLMN. When the ODB HPLMN specific data is removed for the subscriber, this IE indicates that the set of subscribers features is empty. |
| Notification-to-CSE Flag | С | This IE indicates whether the gsmSCF is notified of a change of ODB data. |

CAMEL Subscription Information contains the following information elements:

| Information element name | Status | Description |
|---------------------------|--------|---|
| O-CSI | S | See subclause 4.3.1. It shall be present if it was modified. |
| D-CSI | S | See subclause 4.3.2. It shall be present if it was modified. |
| T-CSI | S | See subclause 4.3.5. It shall be present if it was modified. |
| VT-CSI | S | See subclause 4.3.6. It shall be present if it was modified. |
| TIF-CSI | S | See subclause 4.3.4. It shall be present if it was modified. |
| GPRS-CSI | S | See subclause 6.3.1. It shall be present if it was modified. |
| MO-SMS-CSI | S | See subclause 7.3.1. It shall be present if it was modified. |
| MT-SMS-CSI | S | See subclause 7.3.2. It shall be present if it was modified. |
| SS-CSI | S | See subclause 8.2.1. It shall be present if it was modified. |
| M-CSI | S | See subclause 9.2.1. It shall be present if it was modified. |
| MG-CSI | S | See subclause 9.2.2. It shall be present if it was modified. |
| Specific CSI Deleted List | S | This IE indicates that one or more specific elements of CAMEL Subscription Information have been deleted from the HLR. It shall indicate any of the following; - O-CSI (with TDP criteria for O-CSI); - T-CSI (with TDP criteria for T-CSI); - TIF-CSI; - D-CSI; - VT-CSI with TDP criteria for VT-CSI; - GPRS-CSI; - MO-SMS-CSI; - MT-SMS-CSI with TDP criteria for MT-SMS-CSI; - SS-CSI; - M-CSI; - M-CSI; - MG-CSI. This IE shall be present if CSI is/are deleted. |

10.3.3 IP-SM-GW to HLR information flows

10.3.3.1 Any Time Modification Request

10.3.3.1.1 Description

This IF is used to register the IP-SM-GW for a subscriber in the HLR.

10.3.3.1.2 Information Elements

| Information element name | Status | Description |
|------------------------------|--------|---|
| IP-SM-GW Address | М | This IE indicates the address of the interrogating IP-SM-GW. The IP-SM-GW |
| | | Address shall be in international E.164 format. |
| Subscriber Identity | М | This IE identifies the subscriber for which the information is requested. The |
| | | identity shall be either: |
| | | - IMSI, or |
| | | - MSISDN |
| Modification Request For IP- | E | This IE is described in a table below. |
| SM-GW Data | | This IE indicates the IP-SM-GW data to be modified. |

Modification Request For IP-SM-GW Data contains the following information elements:

| Information element name | Status | Description |
|--------------------------|--------|--|
| Modify Registration Flag | М | This IE contains an instruction to register or de-register the IP-SM-GW. |

10.3.4 HLR to IP-SM-GW information flows

10.3.4.1 Any Time Modification ack

10.3.4.1.1 Description

This IF is used by the HLR to acknowledge the registration or deregistration for a subscriber of the IP-SM-GW to the IP-SM-GW.

10.3.4.1.2 Information Elements

This IF contains no information elements.

11 Subscriber Location and State retrieval

Support of the procedures described in this clause in CAMEL Phase 4 is a network operator option.

11.1 Architecture

11.1.1 Functional Entities used for CAMEL

This subclause describes procedures for the retrieval of subscriber location and subscriber state information. Location Services is only supported in CAMEL Phase 3 and higher.

1) The gsmSCF may request location information of a mobile station from the GMLC via Location Services. The information flow of Location Services is described in 3GPP TS 23.271 [28] and 25. 305 [32]. Figure 11.1-1 indicates the functional entities involved in the procedures for the retrieval of location information via location services.

2) The gsmSCF may request any of location information, subscriber state information, IMEI and MS Class of a mobile station from the HLR. Any of location information, subscriber state information, IMEI and MS Class may be requested either from the circuit switched or the packet switched domain.

If any of location information, subscriber state information, IMEI and MS Class is requested by the gsmSCF, then the HLR may retrieve this information via the Provide Subscriber Information procedure from either the MSC/VLR or the SGSN. This procedure is defined in subclause 4.5.9 of the present document.

The interface for the provision of subscriber location and state information between HLR and MSC/VLR is described in 3GPP TS 23.018 [12]. The interface for the provision of subscriber location and state information between HLR and SGSN is described in this chapter. Figure 11.1-2 indicates the functional entities involved in the procedures for the retrieval of location information and/or subscriber state information from the circuit switched or packet switched domain.

HPLMN

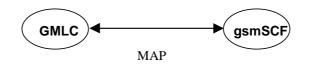


Figure 11.1-1: Functional architecture for CAMEL Support of Location Services

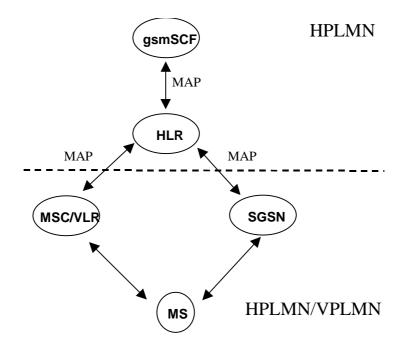


Figure 11.1-2: Functional architecture for Any Time Interrogation

gsmSCF: see subclause 3.1.

GMLC: A functional entity that allows external LCS Clients to request real-time information about a Mobile Station. The information that can be requested from the GMLC is the location of the mobile station.

HLR: see subclause 4.1.

MSC/VLR: see subclause 4.1.

SGSN: see subclause 6.1.1. The SGSN stores location and state information for each subscriber. Upon request this information is provided to the HLR.

The information flows between the GMLC and functional entities other than the gsmSCF, have not been indicated in the functional architecture shown in figures 11.1. These information flows are outside the scope of the present document.

11.1.2 Interfaces defined for CAMEL

This subclause describes the interfaces applicable to CAMEL. It specifies on a high level the functions specific to CAMEL.

11.1.2.1 gsmSCF - GMLC interface

This interface is used by the gsmSCF to request information (Mobile Station location) from the GMLC at any time.

11.1.2.2 GMLC - gsmSCF interface

This interface is used by the GMLC to return the requested information (Mobile Station location) to the gsmSCF as requested by the gsmSCF via the Any Time Interrogation procedure.

11.1.2.3 gsmSCF - HLR

This interface is used by the gsmSCF to interrogate the HLR. As a network operator option, the HLR may refuse to provide the information requested by the gsmSCF.

11.1.2.4 HLR - gsmSCF

This interface is used by the HLR to return the requested information to the gsmSCF as requested by the gsmSCF via the Any Time Interrogation procedure.

11.1.2.5 HLR - SGSN

This interface is used by the HLR to request information from the SGSN.

11.1.2.5 SGSN - HLR

This interface is used by the SGSN to return the requested information to the HLR.

11.2 Procedures for CAMEL

11.2.1 Location Services

Handling of Any Time Interrogation to obtain Location Information involves the following process:

- CAMEL_ATI_GMLC.

If an OSS needs to retrieve the active location of a Mobile Station, the gsmSCF initiates a transaction to the GMLC by sending a Any Time Interrogation Request.

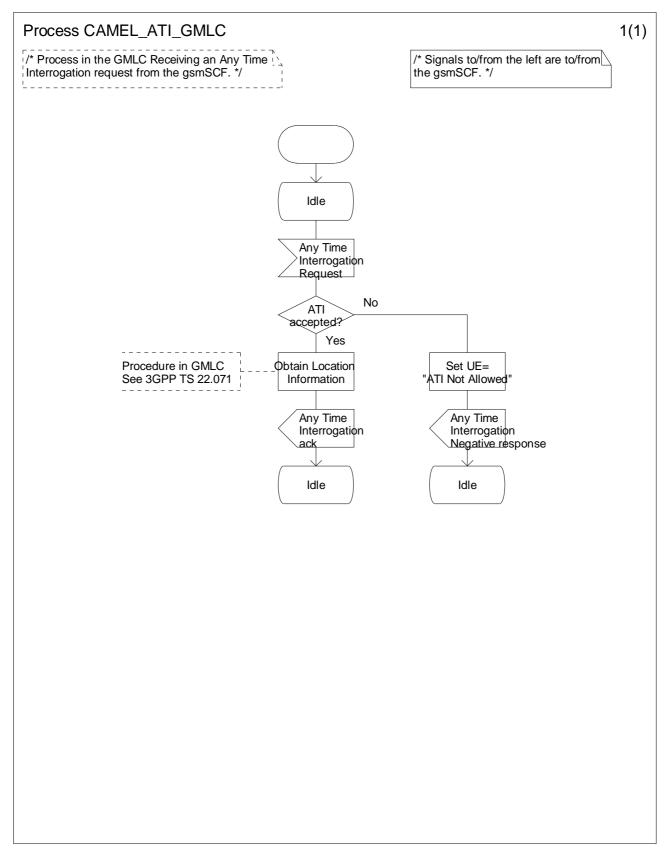


Figure 11.2-1: Process CAMEL_ATI_GMLC (sheet 1)

11.2.2 Any Time Interrogation

Handling of Any Time Interrogation to obtain Subscriber State and Location Information involves the following process:

- CAMEL_ATI_HLR.

If an OSS needs the Subscriber State and/or the Location Information, the gsmSCF initiates a transaction to the HLR by sending an Any_Time_Interrogation Request.

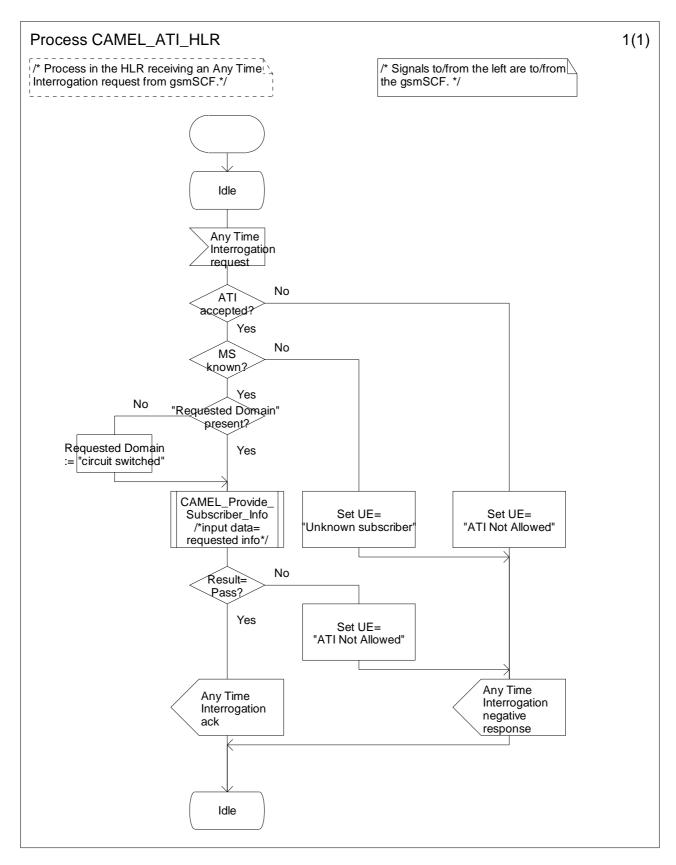


Figure 11.3-1: Process CAMEL_ATI_HLR (sheet 1)

11.2.3 Provide Subscriber Information in the SGSN

The provision of Subscriber State and Location Information involves the following process and procedures:

- CAMEL_Provide_Subscriber_Info_SGSN;
- CAMEL_Active_Info_Retrieval_SGSN;
- Retrieve_GPRS_MS_Class_If_Required;
- Retrieve_IMEI_If_Required.

11.2.3.1 Procedure CAMEL_Provide_Subscriber_Info_SGSN

If the SGSN receives a Provide Subscriber Info request, it performs procedures to obtain the requested information.

The test "Active retrieval required" takes the "Yes" exit if any one or more of current location, GPRS MS class or IMEI is indicated in the Provide Subscriber Info request.

11.2.3.2 Procedure CAMEL_Active_Info_Retrieval_SGSN

If the SGSN data show that the MS is in the "Iu Connected" state (i.e. it has an Iu connection established), the SGSN performs the Location Reporting Control procedure (Direct report) which is defined in 3GPP TS 25.413 [33].

The test "Report on change of service area" takes the "Yes" exit if the SGSN has performed the Location Reporting Control procedure with the Request Type IE set to "Change of service area".

If the SGSN data show that the MS is in the "A/Gb Ready" state (i.e. it is transferring packet data over an A/Gb access connection) then the currently stored location information is up to date, and no further action is required.

3GPP TS 23.078 version 8.0.0 Release 8

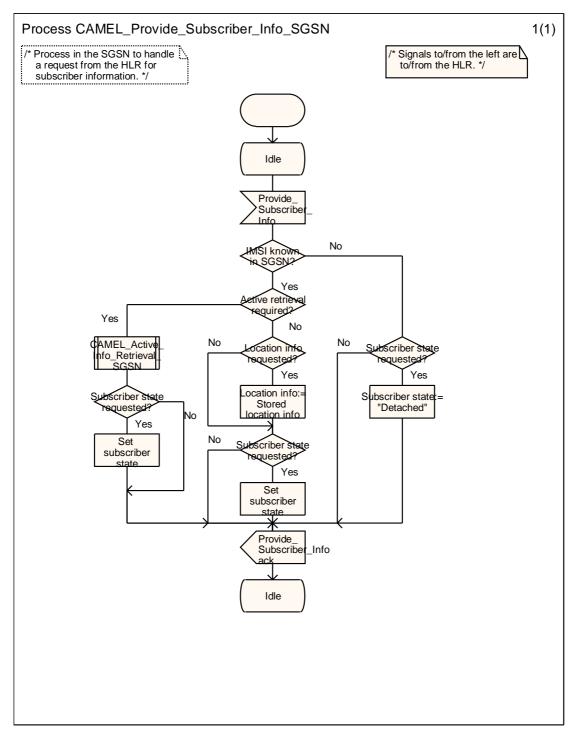


Figure 11.4-1: Process CAMEL_Provide_Subscriber_Info_SGSN (sheet 1)

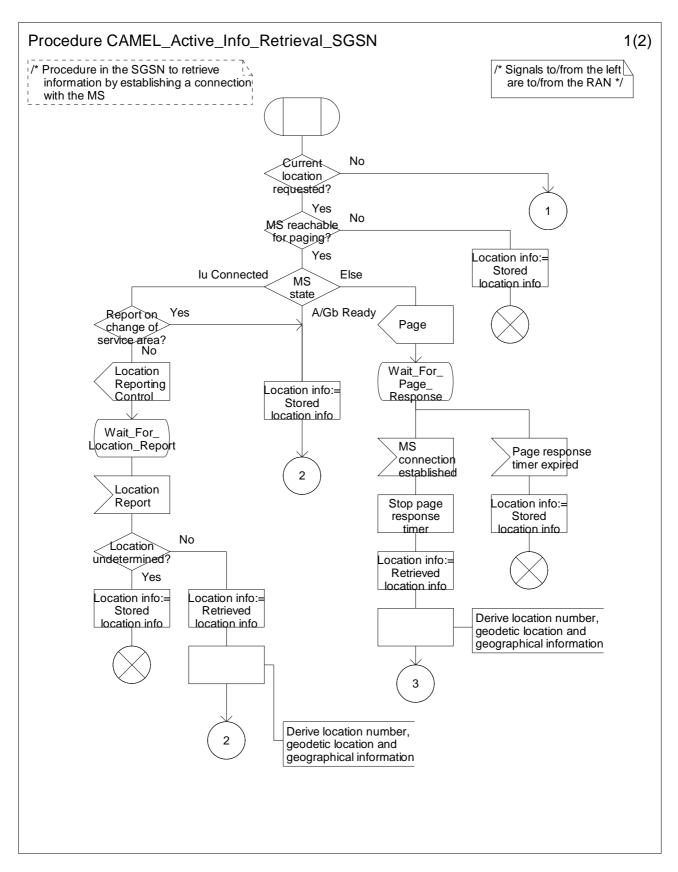


Figure 11.5-1: Procedure CAMEL_Active_Info_Retrieval_SGSN (sheet 1)

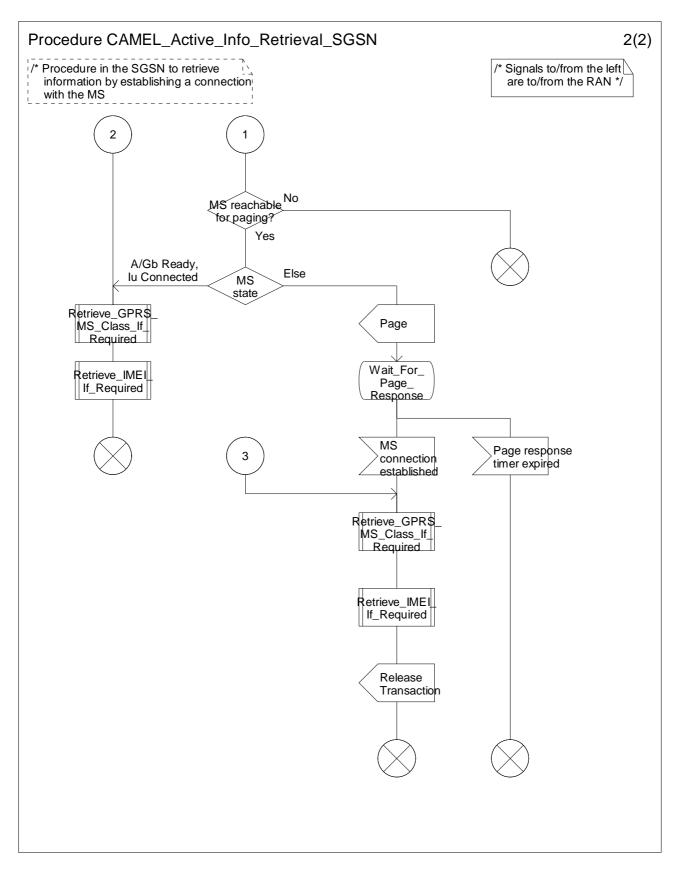


Figure 11.5-2: Procedure CAMEL_Active_Info_Retrieval_SGSN (sheet 2)

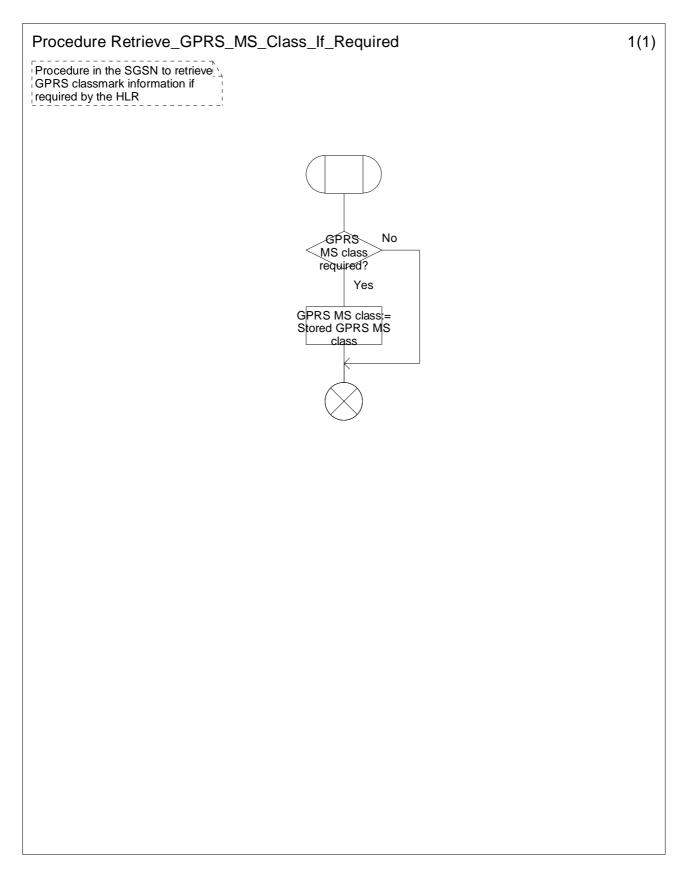


Figure 11.6-1: Procedure Retrieve_GPRS_MS_Class_If_Required (sheet 1)

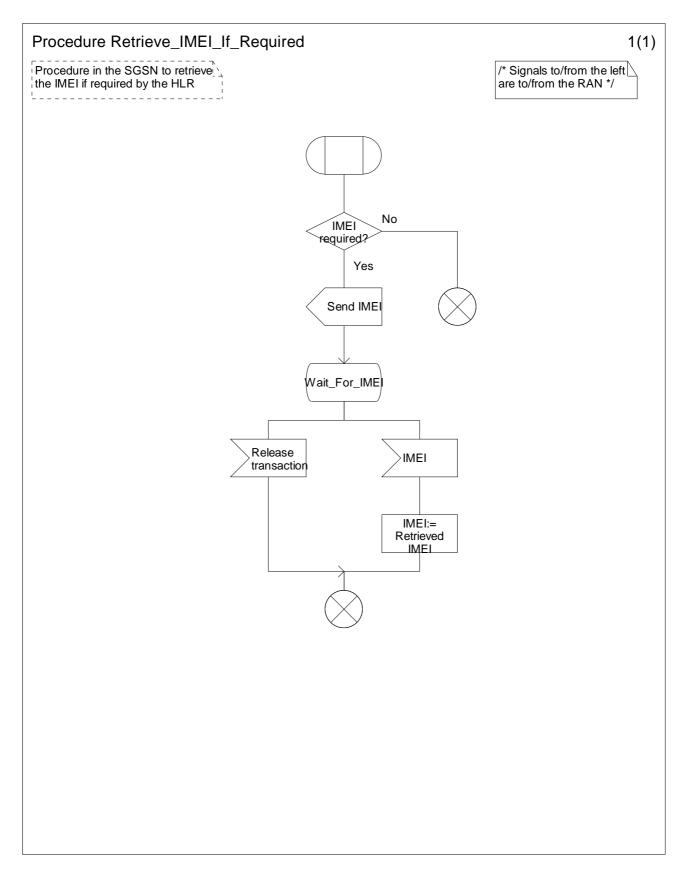


Figure 11.7-1: Procedure Retrieve_IMEI_If_Required (sheet 1)

11.3 Description of information flows

This subclause contains the detailed description of the information flows used by CAMEL for the retrieval of information about the location and state of a subscriber.

Each Information Element (IE) is marked as Mandatory (M), Conditional (C), Specific conditions (S), mutually Exclusive (E) or not applicable (-) in the "Status" column.

An 'M' IE shall always be included. A 'C' IE shall be included if the sending entity has the necessary information to populate the IE. The conditions for the inclusion of an 'S' IE are shown in the 'Description' column of the definition table. When a set of 'E' IEs is shown in the definition of an Information Flow or compound IE, only one of those IEs may be included. A '-' IE shall always be omitted. This categorization is a functional classification, i.e. it defines the requirements for the stage 2 information. It is not a stage 3 classification to be used for the ASN.1 syntax of the protocol.

The following principles apply for the handling of the IEs by the receiving entity:

- The gsmSCF may silently discard any IE which it does not functionally support.
- The GMLC shall return an error if it does not functionally support an IE which it receives.

Details of errors and exceptions to these rules are specified in 3GPP TS 29.002 [34].

11.3.1 gsmSCF to GMLC information flows

11.3.1.1 Any Time Interrogation Request

11.3.1.1.1 Description

This IF is used to request information (Mobile Station location) from the GMLC.

11.3.1.1.2 Information Elements

| Information element name | Status | Description |
|--------------------------|--------|--|
| gsmSCF Address | М | This IE indicates the address of the interrogating gsmSCF. The gsmSCF Address shall be in international E.164 format. |
| Requested Info | М | This IE indicates the type of information that is requested. It shall have the following value: - Mobile Station location |
| Mobile Station Identity | М | This IE identifies the Mobile Station of which the information is requested. The identity shall be either: - IMSI, or - MSISDN |

11.3.2 GMLC to gsmSCF information flows

11.3.2.1 Any Time Interrogation ack

11.3.2.1.1 Description

This IF is used by the GMLC to provide the requested information to the gsmSCF.

11.3.2.1.2 Information Elements

| Information element name | Status | Description |
|--------------------------|--------|---|
| Location Information | С | This IE indicates the location of the Mobile Station. |

Location Information is defined in 3GPP TS 23.018 [12]. The following differences apply:

| Information element name | Status | Description |
|----------------------------|--------|--|
| Location number | - | Not applicable |
| Service area ID | - | Not applicable |
| Cell ID | - | Not applicable |
| Geographical information | С | See 3GPP TS 23.032 [13]. The GMLC receives Extended Geographical Information from the MSC. The Extended Geographical Information shall be converted to the Geographical Information by the GMLC. |
| VLR number | - | Not applicable |
| Current Location Retrieved | - | Not applicable |
| MSC number | С | The GMLC receives the MSC number from the HLR in the SendRoutingInfoForLCS MAP message. |
| SGSN number | С | The GMLC receives the SGSN number from the HLR in the SendRoutingInfoForLCS MAP message. |

11.3.3 gsmSCF to HLR information flows

11.3.3.1 Any Time Interrogation Request

11.3.3.1.1 Description

This IF is used to request information (any one or more of subscriber state, subscriber location, IMEI (with software version) and MS classmark information for the requested domain) from the HLR at any time.

11.3.3.1.2 Information Elements

| Information element name | Status | Description |
|--------------------------|--------|--|
| Subscriber Identity | М | This IE identifies the subscriber for which the information is requested. The identity shall be either: - IMSI, or - MSISDN. |
| Requested Info | М | This IE indicates the type of subscriber information being requested. This IE is described in a table below. |
| gsmSCF Address | М | This IE indicates the address of the interrogating gsmSCF. The gsmSCF Address shall be in international E.164 format. |

Requested Info contains the following information elements:

| Information element name | Status | Description |
|--|--------|---|
| Location Information | 0 | This IE indicates that the Location Information is requested. |
| Subscriber State | 0 | This IE indicates that the Subscriber State is requested. |
| Current Location | O,S | This IE indicates that the Current Location is requested. This IE shall not be present if Location Information is not present in Requested Info. |
| Requested Domain | М | This IE indicates for which domain the subscriber info is requested. It shall be one of the following: circuit switched domain; packet switched domain. |
| IMEI (with software version) | 0 | This IE indicates that the IMEI (with software version) is requested. |
| MS class mark information for the requested domain | 0 | This IE indicates that the MS classmark information for the indicated domain is requested. |

Requested Info shall contain one or more of the following information elements:

- Location Information;
- Subscriber State;
- IMEI (with software version);
- MS classmark information for the requested domain.

11.3.4 HLR to gsmSCF information flows

11.3.4.1 Any Time Interrogation ack

11.3.4.1.1 Description

This IF is used by the HLR to provide the requested subscriber location and/or subscriber state information to the gsmSCF.

11.3.4.1.2 Information Elements

| Information element name | Status | Description |
|-------------------------------|--------|--|
| Location Information | C, E1 | This IE indicates the location of the served subscriber in the MSC/VLR. It shall |
| | | be present only if requested by the gsmSCF. |
| Location Information For GPRS | C, E1 | This IE indicates the location of the served subscriber in the SGSN. It shall be |
| | | present only if requested by the gsmSCF. |
| Subscriber State | S, E2 | This IE indicates the state of the MS in the CS domain. It shall be present only |
| | | if requested by the gsmSCF. The possible values of the IE are: |
| | | CAMELBusy: The VLR has indicated that the MS is engaged in a |
| | | transaction for a mobile originating or terminated circuit-switched call. |
| | | NetworkDeterminedNotReachable: The HLR or VLR has indicated that the |
| | | network can determine from its internal data that the MS is not reachable. |
| | | AssumedIdle: The VLR has indicated that the state of the MS is neither |
| | | "CAMELBusy" nor "NetworkDeterminedNotReachable". |
| | | NotProvidedFromVLR: The VLR did not provide any information on |
| | | subscriber state even though it was requested. |
| PS Domain Subscriber State | S, E2 | This IE indicates the state of the MS in the PS Domain. It shall be present only |
| | | if requested by the gsmSCF. The possible values of the IE are: |
| | | - Detached (see subclause 11.3.5.1). |
| | | - CAMEL attached, MS not reachable for paging (see subclause 11.3.5.1). |
| | | CAMEL attached, MS may be reachable for paging (see |
| | | subclause 11.3.5.1). |
| | | CAMEL PDP active, MS not reachable for paging (see |
| | | subclause 11.3.5.1). |
| | | CAMEL PDP active, MS may be reachable for paging (see |
| | | subclause 11.3.5.1). |
| | | - Not provided from SGSN: The SGSN does not support Provide Subscriber |
| | | Info or it did not provide any information on subscriber state even though it |
| | | was requested. |
| | | NetworkDeterminedNotReachable: The HLR has indicated that the |
| | | network can determine from its internal data that the MS is not reachable. |
| PDP Context Information List | С | This IE indicates the PDP context information (see the table in |
| | | subclause 11.3.5.1) for each PDP context which is active for the MS. It shall |
| | | be present if the PS domain Subscriber State has the value "CAMEL PDP |
| | | active, MS not reachable for paging" or "CAMEL PDP active, MS may be |
| | | reachable for paging"; otherwise it shall be absent. |
| IMEI (with software version) | С | This IE contains the IMEISV (as defined in 3GPP TS 23.003 [7]) of the ME in |
| | | use by the served subscriber. It shall be present only if requested by the |
| | | gsmSCF. |
| MS Classmark 2 | С | This IE contains the MS classmark 2, which is returned by the MS when it |
| | | responds to paging in the CS domain. It shall be present only if requested by |
| | | the gsmSCF. |
| GPRS MS Class | С | This IE contains the MS network and radio access capabilities. It shall be |
| | | present only if requested by the gsmSCF. |

| Information element name | Status | Description |
|--------------------------|--------|--|
| Service area ID | C,E | See 3GPP TS 23.018 [12]. |
| Cell ID | C,E | See 3GPP TS 23.018 [12]. |
| VLR Number | С | See 3GPP TS 23.018 [12]. The HLR shall include the internally stored VLR |
| | | Number. |
| Location area ID | C,E | See 3GPP TS 23.003 [7]. |
| Selected LSA Identity | С | This IE indicates the LSA identity associated with the current position of the MS. It shall be present if the LSA ID in the subscriber data matches the LSA ID of the current cell. In the case of multiple matches the LSA Id with the highest priority it shall be present. See 3GPP TS 23.073 [18]. |
| MSC number | С | E.164 number which identifies the VMSC in whose area the subscriber is currently registered. See 3GPP TS 23.003 [7]. If the HLR receives the MSC number from the VLR in the Provide Subscriber Info ack IF then the HLR shall ignore the MSC number. |

Location Information is defined in 3GPP TS 23.018 [12]. The following differences apply:

Location Information for GPRS is defined in the subclause 11.3.6.1.2. The following differences apply:

| Information element name | Status | Description |
|--------------------------|--------|--|
| SGSN Number | С | See subclause 11.3.6.1.2. The HLR shall include the internally stored SGSN Number. |
| | | |

11.3.5 HLR to SGSN information flows

11.3.5.1 Provide Subscriber Info

11.3.5.1.1 Description

This IF is used by the HLR to request information (subscriber state and/or location) from the SGSN at any time.

11.3.5.1.2 Information Elements

This IF is defined in 3GPP TS 23.018 [12]. The following differences apply:

| Information element name | Status | Description |
|--------------------------|--------|--|
| LMSI | - | Not applicable. |
| Requested Info | М | This IE indicates which of the following information the HLR requires: Subscriber location; Subscriber state; Current location; IMEI & Software version; GPRS MS classmark information. |

11.3.6 SGSN to HLR information flows

11.3.6.1 Provide Subscriber Info ack

11.3.6.1.1 Description

This IF is used by the SGSN to provide the requested subscriber location and/or subscriber state information to the HLR.

11.3.6.1.2 Information Elements

This IF is defined in 3GPP TS 23.018 [12]. The following differences apply:

| Information element name | Status | Description |
|-------------------------------|--------|--|
| Subscriber State | - | Not applicable. |
| PS domain Subscriber State | С | This IE indicates the status of the MS in the PS Domain. It shall be present only if requested by the HLR. The possible values of the IE are: Detached: The SGSN has determined from its internal data that the MS is not attached to the network. CAMEL attached, MS not reachable for paging: The SGSN has determined from its internal data that the MS is attached to the network, but there is no PDP Context active, and the MS is not reachable for paging: The SGSN has determined form its internal data that the MS is not reachable for paging. CAMEL attached, MS may be reachable for paging: The SGSN has determined from its internal data that the MS is attached to the network, but there is no PDP Context active; the SGSN has not determined from its internal data that the MS is attached to the network, but there is no PDP Context active; the SGSN has not determined from its internal data that the MS is attached to the network there is at least on PDP context active, and the MS is attached to the network there is at least one PDP context active, the SGSN has not reachable for paging: The SGSN has determined from its internal data that the MS is attached to the network there is at least one PDP context active, the SGSN has not determined from its internal data that the MS is attached to the network and there is at least one PDP context active; the SGSN has not determined from its internal data that the MS is is attached to the network and there is at least one PDP context active; the SGSN has not determined from its internal data that the MS is not reachable for paging. |
| PDP Context Information List | S | This IE is described in a table below. This IE indicates the PDP context information for each PDP context which is active for the MS. It shall be present if the PS domain Subscriber State has the value "CAMEL PDP active, MS not reachable for paging" or "CAMEL PDP active MS may be reachable for paging"; otherwise it shall be absent. |
| Location Information For GPRS | С | This IE is described in a table below. It indicates the location of the MS. It shall be present only if requested by the HLR. |
| IMEI (with software version) | С | This IE contains the IMEI & software version of the ME in use by the served subscriber. It shall be present only if requested by the HLR. |
| GPRS MS Class | С | This IE contains the MS network and radio access capabilities. It shall be present only if requested by the HLR. |

PDP Context Information includes the following information elements:

| Information element name | Status | Description |
|--------------------------|--------|---|
| PDP Context Identifier | М | Index of the PDP context. |
| PDP State | С | Packet data protocol state, INACTIVE or ACTIVE. |
| PDP Type | С | PDP type, e.g., PPP or IP. |
| PDP Address | С | PDP address, e.g., an IP address. |
| APN Subscribed | С | The APN received from the HLR. |
| APN in Use | С | The APN currently used. |
| NSAPI | С | Network layer Service Access Point Identifier. |
| ТІ | С | Transaction Identifier. |
| TEID for Gn/Gp | С | Tunnel Endpoint Identifier for the Gn and Gp interfaces. |
| TEID for lu | С | Tunnel Endpoint Identifier for the Iu interface. |
| GGSN Address in Use | С | The IP address of the GGSN currently used. |
| | | The SGSN shall report the GGSN address in the same IP version as in the S-CDR. See 3GPP TS 32.251 [38]. |
| Subscribed QoS | С | The quality of service profile subscribed. |
| Requested QoS | С | The quality of service profile requested. |
| Negotiated QoS | С | The quality of service profile negotiated. |
| Charging ID | С | Charging identifier, identifies charging records generated by SGSN and GGSN. |
| PDP Context Charging | С | The charging characteristics of this PDP context, e.g., normal, prepaid, flat- |
| Characteristics | | rate, and/or hot billing. |
| RNC Address In Use | С | The IP address of the RNC currently used. |

| Information element name | Status | Description |
|--------------------------|--------|---|
| Requested QoS Extension | S | This IE contains a supplement to the Requested QoS IE. It shall be present if the Requested QoS IE is present and the MS requested one or more of the following for the PDP context: Source Statistics Descriptor; Signalling Indication; Maximum bit rate for downlink (extended); Guaranteed bit rate for downlink (extended). Otherwise, it shall be absent. |
| Subscribed QoS Extension | S | This IE contains a supplement to the Subscribed QoS IE. It shall be present if the Subsribed QoS IE is present and one or more of the following is part of the subscription profile in the HLR: Maximum bit rate for downlink (extended); Guaranteed bit rate for downlink (extended). Otherwise, it shall be absent. |
| Negotiated QoS Extension | S | This IE contains a supplement to the Negotiated QoS. It shall be present if the Negotiated QoS IE is present and one or more of the following was negotiated between the MS, the SGSN and the GGSN: Source Statistics Descriptor; Signalling Indication; Maximum bit rate for downlink (extended); Guaranteed bit rate for downlink (extended). Otherwise, it shall be absent. |

Location Information For GPRS includes the following information elements:

| Information element name | Status | Description |
|-------------------------------|--------|---|
| Service area ID | C,E | See 3GPP TS 23.018 [12]. |
| Cell ID | C,E | See 3GPP TS 23.018 [12]. |
| Location area ID | C,E | See 3GPP TS 23.018 [12]. |
| Routeing area ID | С | See 3GPP TS 23.003 [7]. |
| Geographical information | С | See 3GPP TS 23.032 [13]. |
| Geodetic information C | | See ITU-T Q.763 [43]. |
| Age of location information C | | See 3GPP TS 23.018 [12]. |
| Current Location Retrieved | С | See 3GPP TS 23.018 [12]. |
| SGSN number | М | Global Title of the SGSN. See 3GPP TS 23.060 [15]. |
| Selected LSA Identity | С | This IE is applicable only if SoLSA is supported by the SGSN. This IE indicates the LSA identity associated with the current position of the MS. It shall be present if the LSA ID in the subscriber data matches the LSA ID of the current cell. In the case of multiple matches the LSA ID with the highest priority it shall be present. See 3GPP TS 23.073 [18] |

12 Subscriber Mobile Number Portability status retrieval

Support of the procedures described in this clause in CAMEL Phase 4 is a network operator option.

12.1 Architecture

12.1.1 Functional Entities used for CAMEL

This clause describes procedures for the retrieval of subscriber Mobile Number Portability (MNP) information.

The gsmSCF may request subscriber MNP information of a mobile station from the MNP Signalling Relay Function (MNP SRF).

Figure 12.1 indicates the functional entities involved in the procedures for the retrieval of MNP information.

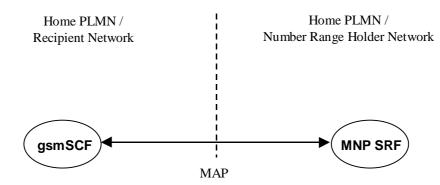


Figure 12.1: Functional architecture for CAMEL Support of providing MNP information

gsmSCF: see subclause 3.1.

MNP SRF: A functional entity that supports the mobile number portability of a mobile station, which is described in 3GPP TS 23.066 [17].

Recipient Network: Network that receives the number in the porting process. This network becomes the subscription network when the porting process is complete. See 3GPP TS 23.066 [17].

Number Range Holder Network: Network to which the number range containing the ported number has been allocated. See 3GPP TS 23.066 [17].

12.1.2 Interfaces defined for CAMEL

This subclause describes the interfaces applicable to CAMEL. It specifies on a high level the functions specific to CAMEL.

12.1.2.1 gsmSCF - MNP SRF interface

This interface is used by the gsmSCF to request MNP information from the MNP SRF at any time.

12.1.2.2 MNP SRF - gsmSCF interface

This interface is used by the MNP SRF to return the requested MNP information to the gsmSCF, as requested by the gsmSCF via the Any Time Interrogation procedure.

12.2 Procedures for CAMEL

12.2.1 Provide MNP Information

12.2.1.1 CAMEL_Provide_MNP_Info with ATI

The process for providing MNP information with Any Time Interrogation (ATI) is the following:

- CAMEL_ATI_MNP.

Sheet 1: Details of the task box "Query Number Portability Database" may be obtained from 3GPP TS 23.066 [17]. The task box returns an indication whether the MSISDN is known or not.

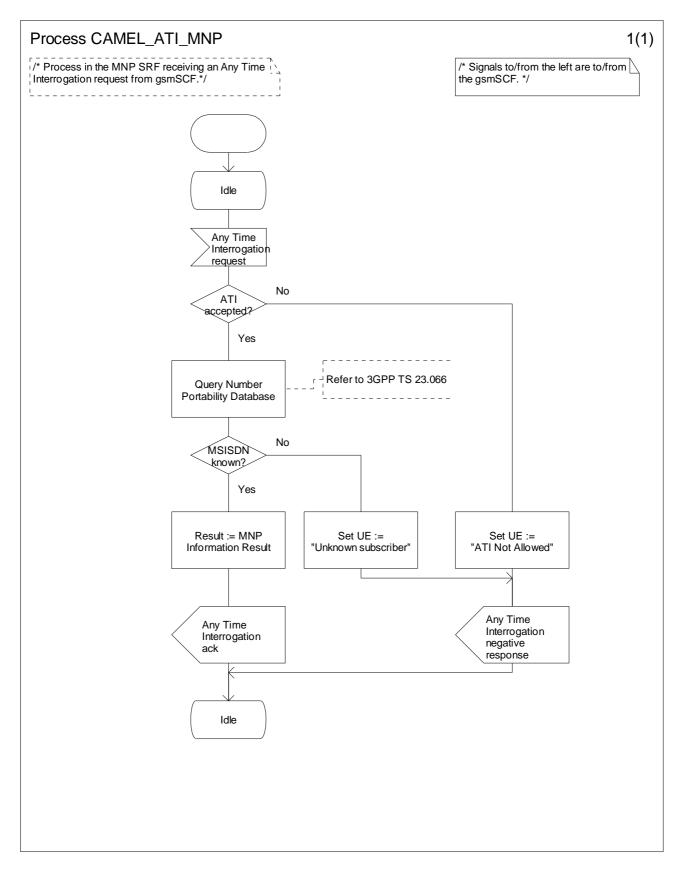


Figure 12.2-1: Process CAMEL_ATI_MNP (sheet 1)

12.3 Description of information flows

This subclause contains the detailed description of the information flows used by CAMEL for the retrieval of MNP information about a subscriber.

Each Information Element (IE) is marked as Mandatory (M), Conditional (C), Specific conditions (S), mutually Exclusive (E) or not applicable (-).

An 'M' IE shall always be included. A 'C' IE shall be included if the sending entity has the necessary information to populate the IE. The conditions for the inclusion of an 'S' IE are shown in the 'Description' column of the definition table. When a set of 'E' IEs is shown in the definition of an Information Flow or compound IE, only one of those IEs may be included. A '-' IE shall always be omitted. This categorization is a functional classification, i.e. it defines the requirements for the stage 2 information. It is not a stage 3 classification to be used for the ASN.1 syntax of the protocol.

The following principles apply for the handling of the IEs by the receiving entity:

- The gsmSCF may silently discard any IE which it does not functionally support.
- The MNP SRF shall return an error if it does not functionally support an IE which it receives.

Details of errors and exceptions to these rules are specified in 3GPP TS 29.002 [34].

12.3.1 gsmSCF to MNP SRF information flows

12.3.1.1 Any Time Interrogation Request

12.3.1.1.1 Description

This IF is used by the gsmSCF to request the MNP information for subscribers from the MNP SRF at any time.

12.3.1.1.2 Information Elements

| Information element name | Status | Description |
|--------------------------|--------|--|
| gsmSCF Address | М | This IE indicates the address of the interrogating gsmSCF. The gsmSCF Address shall be in international E.164 format. |
| Requested Info | М | This IE indicates the type of subscriber information that is requested. It shall have the following value: - MNP Requested Info. |
| Subscriber Identity | М | This IE identifies the subscriber for which the information is requested. The identity shall be: - MSISDN. |

12.3.2 MNP SRF to gsmSCF information flows

12.3.2.1 Any Time Interrogation ack

12.3.2.1.1 Description

This IF is used by the MNP SRF to provide the requested MNP information for the subscriber to the gsmSCF.

12.3.2.1.2 Information Elements

| Information element name | Status | Description |
|--------------------------|--------|---|
| MNP Information Result | М | This IE contains the MNP information for the subscriber. It is described in a |
| | | table below. |

| Information element name | Status | Description |
|---------------------------|--------|--|
| Routeing Number | С | This IE shall be present, if requested by the gsmSCF. Refer to 3GPP |
| | | TS 23.066 [17]. |
| IMSI | С | This IE shall be present, if requested by the gsmSCF. Refer to 3GPP |
| | | TS 23.066 [17]. |
| MSISDN | С | This IE shall be present, if requested by the gsmSCF. Refer to 3GPP |
| | | TS 23.066 [17]. |
| Number Portability Status | С | This IE shall be present, if requested by the gsmSCF. It may have one of the |
| | | following values: |
| | | - Not Known To Be Ported; |
| | | Own Number PortedOut; |
| | | Foreign Number Ported To Foreign Network; |
| | | Own Number Not Ported Out; |
| | | - Foreign Number Ported In. |
| | | Refer to 3GPP TS 23.066 [17]. |

MNP Information Result contains the following information:

Annex A (informative): Handling of Apply Charging GPRS and Apply Charging Report GPRS

This Annex provides an example to demonstrate the handling of Apply Charging GPRS and Apply Charging Report GPRS.




Figure A.1: Example of Handling of Apply Charging GPRS and Apply Charging Report GPRS

In Figure A.1, data volumes transferred for the active PDP context are listed on the left-hand side of diagram. The following is a description of the example:

a) Apply Charging GPRS threshold set to 2000, no tariff switch timer set.

- b) After 2000 units of data have been transferred, an Apply Charging Report GPRS is sent to the gsmSCF.
- c) The gsmSCF sends another Apply Charging GPRS with a 2000 unit threshold.
- d) After 2000 units of data have been transferred, an Apply Charging Report GPRS is sent to the gsmSCF.
- e) Another threshold (2000) is set by the gsmSCF in Apply Charging GPRS, and a tariff switch timer is set.
- f) After 2000 units have been transferred, Apply Charging Report GPRS is sent to the gsmSCF, as a tariff switch timer has expired since the last Apply Charging GPRS, values for volumeTariffSwitchInterval and Volume transferred since the tariff switch are sent. The gsmSCF stores the value volumeTariffSwitchInterval.
- g) The gsmSCF sends another Apply Charging GPRS with a 2000 unit threshold.
- h) After 2000 units of data have been transferred, an Apply Charging Report GPRS is sent to the gsmSCF.
- i) Apply Charging GPRS sets a tariff switch timer, which does not expire before the next Apply Charging Report GPRS.
- j) A change in QoS is reported so Apply Charging Report GPRS is returned to the gsmSCF containing VolumeIfNoTariffSwitch as no tariff switch has occurred since the last Apply Charging Report GPRS. The gsmSCF should store this value if the volume of data transferred at each QoS level is to be calculated. The Tsw sent in the previous Apply Charging GPRS is stopped. In this example the tariff switch timer (Tsw) does not expire before this QoS change. If Tsw had expired the Apply Charging Report GPRS would report the volumeTariffSwitchInterval in the normal way.
- k) An Apply Charging GPRS is sent giving a new threshold. This threshold is service logic dependent and does not rely on any previous value sent. In the example it is 'previous threshold - volume transferred since last threshold was set'.
- 1) The VolumeSinceLastTariffSwitch is reported in the Apply Charging Report GPRS. Note: this includes data transferred before and after the QoS change.
- m) Note that a tariff switch timer is set and expires.
- n) A final Apply Charging Report GPRS is returned containing the data volume transferred since the last tariff switch, and also the total volume transferred at the previous tariff.

The calculations made by the gsmSCF in this example are:

- a) Total Data Volume Transferred in this example: Total of all volumeTariffSwitchInterval received + final volumeSinceLastTariff switch is (5500 + 5000) + 1500 = 12000 units of data
- b) Data Volume transferred for each tariff: (periods separated by Tsw in figure A.1)
 - 1st Tariff: taken from Apply Charging Report GPRS (signal f)) volumeTariffSwitchInterval = 5500 units of data
 - 2nd Tariff: taken from Apply Charging Report GPRS (signal n)) volumeTariffSwitchInterval = 5000 units of data
 - 3rd Tariff: taken from VolumeSinceLastTariffSwitch (signal n)) volumeTariffSwitchInterval = 1500 units of data
- c) Data Volume Transferred at each QoS level (One QoS Change Occurs in figure A.1)
 - 1st QoS level (up to signal 10): All volumeTariffSwitchIntervals + final VolumeSinceLastTariffSwitch at QoS change is 5500 + 3200 = 8700 units of data.
 - 2nd QoS level (from signal 10 onwards): (Value of first VolumeTariffSwitchInterval received after QoS change VolumeNoTariffSwitch Received directly after QoS change) + Volume transferred since this tariff switch is (5000-3200) + 1500 = 3300 units of data.
- Note: The volume reported to the gsmSCF in an Apply Charging Report GPRS may exceed the threshold sent in the previous Apply Charging GPRS, e.g. if the delta timer exceeds the threshold received in the subsequent Apply Charging GPRS or a data packet is transferred causing the threshold to be exceeded.

Annex B (informative): Change history

| Change history | | | | | | | |
|----------------|-------|----------------|-----|-------------|--|-------|-------|
| Date | TSG # | TSG Doc. | CR | R e v | Subject/Comment | Old | New |
| 2003-12 | CN#22 | NP- 030526 | 553 | 3 | 23.078-CR553 Collective CR for Rel-6 Enhanced Dialled Services | 5.5.1 | 6.0.0 |
| 2003-12 | CN#22 | NP- 0305628 | 645 | 1 | Change of position armed with criteria (check criteria in MSC) | 5.5.1 | 6.0.0 |
| 2003-12 | CN#22 | NP- 030528 | 647 | 1 | Enhancements for the Partial Implementation for "Change of position procedure armed with criteria" | 5.5.1 | 6.0.0 |
| 2004-03 | CN#23 | NP- 040137 | 649 | 1 | Missing DisconnectLeg Result | 6.0.0 | 6.1.0 |
| 2004-03 | CN#23 | NP- 040137 | 651 | 1 | Correction to DP description tables | 6.0.0 | 6.1.0 |
| 2004-03 | CN#23 | NP- 040094 | 652 | | EDS and DisconnectLeg interworking | 6.0.0 | 6.1.0 |
| 2004-03 | CN#23 | NP- 040090 | 656 | | DP Triggering without having armed the TDP | 6.0.0 | 6.1.0 |
| 2004-03 | CN#23 | NP- 040145 | 657 | 1 | No receipt of Int_DP_Analysed_Information in state Monitoring | 6.0.0 | 6.1.0 |
| 2004-03 | CN#23 | NP- 040138 | 682 | 2 | Enhancement of Event Specific Information for DP 'Change of Position' | 6.0.0 | 6.1.0 |
| 2004-03 | CN#23 | NP- 040131 | 686 | 1 | GPRS ODB reporting to CAMEL SCP | 6.0.0 | 6.1.0 |
| 2004-03 | CN#23 | NP- 040095 | 688 | 2 | CAMEL4 SCUDIF notification during active call for prepay | 6.0.0 | 6.1.0 |
| 2004-03 | CN#23 | NP- 040138 | 689 | 1 | NoReply timer clarification for follow-on calls | 6.0.0 | 6.1.0 |
| 2004-03 | CN#23 | NP- 040096 | 693 | 1 | Adding the Layer Compatibility information elements over the gsmSSF – gsmSCF interface | 6.0.0 | 6.1.0 |
| 2004-03 | CN#23 | NP- 040136 | 694 | | Correction to dialed services triggering for NP and NC calls | 6.0.0 | 6.1.0 |
| 2004-03 | CN#23 | NP- 040136 | 695 | | Correction to No Answer handling (CAMEL_OCH_MSC2) | 6.0.0 | 6.1.0 |
| 2004-03 | CN#23 | NP- 040136 | 696 | | Correction to handling of DFC in CS_gsmSSF | 6.0.0 | 6.1.0 |
| 2004-03 | CN#23 | NP- 040136 | 697 | | Correction to both way through parameter for ETC and CTR | 6.0.0 | 6.1.0 |
| 2004-03 | CN#23 | NP- 040136 | 698 | | Correction to forwarded leg handling with Suppress O-CSI | 6.0.0 | 6.1.0 |
| 2004-03 | CN#23 | NP- 040136 | 699 | | Correction to ORLCF handling for CAMEL calls in VMSC | 6.0.0 | 6.1.0 |
| 2004-03 | CN#23 | NP- 040136 | 700 | | Handling of DFCWA in ETC and CTR procedures | 6.0.0 | 6.1.0 |
| 2004-03 | CN#23 | NP- 040137 | 701 | | Correction to CUG handling for NP calls | 6.0.0 | 6.1.0 |
| 2004-03 | CN#23 | NP- 040137 | 702 | | Correction to CAMEL_ICA_MSC (hanging connector) | 6.0.0 | 6.1.0 |
| 2004-03 | CN#23 | NP- 040137 | 703 | | Correction to Request Report BCSM Event handling in CSA_gsmSSF | 6.0.0 | 6.1.0 |
| 2004-03 | CN#23 | NP- 040137 | 704 | | Correction to Split Leg handling in CSA_gsmSSF | 6.0.0 | 6.1.0 |
| 2004-03 | CN#23 | NP- 040137 | 705 | | Correction to CS ID Prompt & Collect | 6.0.0 | 6.1.0 |
| 2004-03 | CN#23 | NP- 040137 | 706 | | Correction to SplitLeg preconditions | 6.0.0 | 6.1.0 |
| 2004-03 | CN#23 | NP- 040138 | 707 | | Correction to Disconnect Leg preconditions | 6.0.0 | 6.1.0 |
| 2004-03 | CN#23 | NP- 040136 | 708 | | Correction to Information Location at DP O_Term_Seized | 6.0.0 | 6.1.0 |

| 2004-03 | CN#23 | NP- 040138 | 710 | | Starting of Timer Tccd after ACR on DP 'Change of Position' | 6.0.0 | 6.1.0 |
|---------|-------|-------------------------|-----|---|---|-------|-------|
| 2004-03 | CN#23 | NP- 040137 | 711 | | Correction to Tssf timer at Apply Charging | 6.0.0 | 6.1.0 |
| 2004-03 | CN#23 | NP- 040137 | 712 | | Allowing Export_leg at DP Alerting and DP Answer | 6.0.0 | 6.1.0 |
| 2004-06 | CN#24 | NP- 040249 | 685 | 3 | IP version of GGSN address for CAMEL | 6.1.0 | 6.2.0 |
| 2004-06 | CN#24 | NP- 040249 | 716 | 3 | Enhancement to User Interaction | 6.1.0 | 6.2.0 |
| 2004-06 | CN#24 | NP- 040207 | 721 | 1 | Correction to Tssf timer | 6.1.0 | 6.2.0 |
| 2004-06 | CN#24 | NP- 040207 | 722 | | Correction to D-CSI suppression in Continue With Argument | 6.1.0 | 6.2.0 |
| 2004-06 | CN#24 | NP- 040249 | 723 | | Correction to CS_gsmSSF for call release | 6.1.0 | 6.2.0 |
| 2004-06 | CN#24 | NP- 040249 | 724 | | Stopping charging timers after Cancel [All] | 6.1.0 | 6.2.0 |
| 2004-06 | CN#24 | NP- 040207 | 725 | | Correction to Move Leg pre-condition | 6.1.0 | 6.2.0 |
| 2004-06 | CN#24 | NP- 040207 | 726 | | Correction to InitialDP IF for NP leg | 6.1.0 | 6.2.0 |
| 2004-06 | CN#24 | NP- 040207 | 727 | | Correction to User Interaction before Answer | 6.1.0 | 6.2.0 |
| 2004-06 | CN#24 | NP- 040207 | 728 | | Correction to Entity Released for individual call party | 6.1.0 | 6.2.0 |
| 2004-09 | CN#25 | NP- | 732 | 2 | Support of User-to-User Information (UUI) in CAMEL | 6.2.0 | 6.3.0 |
| 2004-09 | CN#25 | 040405 NP- 040406 | 731 | | InitialDP operation Correcting status in the procedure CAMEL_MT_CTR(sheet 4) | 6.2.0 | 6.3.0 |
| 2004-09 | CN#25 | NP- 040406 | 732 | | A) Redundantly modifying call parameter in CAMEL_MT_GMSC_Notify_CF | 6.2.0 | 6.3.0 |
| 2004-09 | CN#25 | NP- 040406 | 733 | | Correcting SDL of Process CS_gsmSSF(sheet 7) | 6.2.0 | 6.3.0 |
| 2004-09 | CN#25 | NP- 040406 | 735 | 2 | Appended a note in Process CAMEL_ICA_MSC | 6.2.0 | 6.3.0 |
| 2004-09 | CN#25 | NP- 040406 | 737 | | Correction to CAP SCI for calls with multiple CAP dialogues | 6.2.0 | 6.3.0 |
| 2004-09 | CN#25 | NP- 040406 | 738 | | Correction to CAMEL_ICA_MSC1 and CAMEL_ICA_MSC2 | 6.2.0 | 6.3.0 |
| 2004-09 | CN#25 | NP- 040406 | 739 | | Removal of Int_O_Exception from CAMEL_OCH_MSC2 and CAMEL_MT_GMSC_DISC5 | 6.2.0 | 6.3.0 |
| 2004-09 | CN#25 | NP- 040406 | 740 | | Correction to CAMEL_Modify_CUG_Info | 6.2.0 | 6.3.0 |
| 2004-09 | CN#25 | NP- | 741 | | Correction to CAMEL_EXPORT_LEG_MSC procedure | 6.2.0 | 6.3.0 |
| 2004-09 | CN#25 | 040406 NP- | 743 | | Correction to CS_gsmSSF for EDS | 6.2.0 | 6.3.0 |
| 2004-09 | CN#25 | 040406 NP- | 744 | | Correction to CS_gsmSSF for Tcp expiry | 6.2.0 | 6.3.0 |
| 2004-09 | CN#25 | 040406 NP- | 745 | | Correction to Handle_ACR procedure for Tccd timer | 6.2.0 | 6.3.0 |
| 2004-09 | CN#25 | 040406 NP- | 747 | | Correction to any Time Interrogation | 6.2.0 | 6.3.0 |
| 2004-09 | CN#25 | 040406 NP- | 730 | 1 | Editorial correction | 6.2.0 | 6.3.0 |
| 2004-12 | CN#26 | 040406 NP- | 748 | 5 | Clarification on Outstanding Request Counter (ORC) | 6.3.0 | 6.4.0 |
| 2004-12 | CN#26 | 040525 NP- | 749 | 2 | handling at EDP-R or TDP-R resumption Correcting SDL of Process CS_gsmSSF (sheet 62) | 6.3.0 | 6.4.0 |
| 2004-12 | CN#26 | 040544 NP- | 752 | | Correction to Change of Position handling in gsmSSF | 6.3.0 | 6.4.0 |
| 2004-12 | CN#26 | 040544 NP- | 753 | 1 | Correction in Sheet 18 of Process CSA_gsmSSF | 6.3.0 | 6.4.0 |
| 2004-12 | CN#26 | 040544 NP- | 757 | 1 | Warning Tone | 6.3.0 | 6.4.0 |
| _ | - | 040544 | | | | _ | |

| 2005-01 | | | | | CS_gsmSSF SDL file updated | 6.4.0 | 6.4.1 |
|---------|-------|-------------------------|------|----------|---|-------|-------|
| 2005-03 | CN#27 | NP- 050051 | 762 | 1 | CR 693 not implemented | 6.4.1 | 6.5.0 |
| 2005-06 | CT#28 | CP- 050097 | 763 | 1 | Correction to DP T_No_Answer | 6.5.0 | 6.6.0 |
| 2005-06 | CT#28 | CP- 050097 | 765 | | Correction to conditional triggering for SCUDIF call | 6.5.0 | 6.6.0 |
| 2005-06 | CT#28 | CP- 050083 | 767 | 1 | Correction to CAMEL_MO_Dialled_Services | 6.5.0 | 6.6.0 |
| 2005-06 | CT#28 | CP- 050097 | 769 | | Correction to Outstanding Request Counter setting at IDP handling | 6.5.0 | 6.6.0 |
| 2005-06 | CT#28 | CP- 050083 | 772 | | Correction to No_Answer handling in CAMEL_ICA_MSC2 | 6.5.0 | 6.6.0 |
| 2005-06 | CT#28 | CP- 050083 | 774 | | Correction to CAMEL_ICA_MSC1 and CAMEL_ICA_MSC2 for gsmSSF process checking | 6.5.0 | 6.6.0 |
| 2005-06 | CT#28 | CP- 050083 | 776 | | Correction to EDP-N handling for ICA legs in Process CS_gsmSSF | 6.5.0 | 6.6.0 |
| 2005-06 | CT#28 | CP- 050097 | 780 | 4 | NoReply Timer clarification | 6.5.0 | 6.6.0 |
| 2005-06 | CT#28 | CP- 050103 | 764 | 1 | CAMEL procedures for trunk originated services | 6.6.0 | 7.0.0 |
| 2005-09 | CT#29 | CP- 050312 | 781 | 1 | Trunk Originated CAMEL triggering – SDLs (re-introduce CR770) | 7.0.0 | 7.1.0 |
| 2005-09 | CT#29 | CP- 050312 | 784 | 2 | Additions and clarifications for CAMEL trunk originated services | 7.0.0 | 7.1.0 |
| 2005-09 | CT#29 | CP- 050309 | 786 | | Adding a missing reference | 7.0.0 | 7.1.0 |
| 2005-09 | CT#29 | CP- 050309 | 789 | | Correction on Outstanding Request Counter handling | 7.0.0 | 7.1.0 |
| 2005-09 | CT#29 | CP- 050309 | 791 | | Correction on T_Disconnect handling | 7.0.0 | 7.1.0 |
| 2005-12 | CT#30 | CP- 050626 | 0792 | 2 | Trunk Originated CAMEL triggering – DTMF and CollectInfo parameters in SDL | 7.1.0 | 7.2.0 |
| 2005-12 | CT#30 | CP- 050626 | 0793 | 1 | Modification Procedure CAMEL_OCH_LEG1_MSC 11(13) | 7.1.0 | 7.2.0 |
| 2006-03 | CT#31 | CP- 060082 | 0794 | | Specification of gsmSCF Address format in AnyTime request messages | 7.2.0 | 7.3.0 |
| 2006-06 | CT#32 | CP- 060311 | 0796 | 1 | Addition of information related to service change | 7.3.0 | 7.4.0 |
| 2006-06 | CT#32 | CP- 060336 | 0797 | 2 | List of MSISDNs and Basic Service Code for MAP Any Time Subscription Interrogation. | 7.3.0 | 7.4.0 |
| 2006-06 | CT#32 | CP- 060300 | 0798 | 1 | | 7.3.0 | 7.4.0 |
| 2006-09 | CT#33 | CP- 060414 | 0806 | 1 | Response to ATI for GPRS information when PSI not supported in the SGSN | 7.4.0 | 7.5.0 |
| 2006-09 | CT#33 | CP- 060414 | 0807 | | SGSN number to be included in the ATI response | 7.4.0 | 7.5.0 |
| 2006-12 | CT#34 | CP- 060695 | 0810 | 1 | Optional Suppress Terminating Services Bit String in SRI | 7.5.0 | 7.6.0 |
| 2007-03 | CT#35 | CP- | 0813 | 1 | Addition of SMS over IP functionality | 7.6.0 | 7.7.0 |
| 2007-06 | CT#36 | 070030 CP- 070328 | 0815 | ╞ | Mobile Termination whilst the MS is moving to another MSC | 7.7.0 | 7.8.0 |
| 2007-06 | CT#36 | CP- 070326 | 0816 | 1 | Correction of IP-SM-GW update in the HSS | 7.7.0 | 7.8.0 |
| 2007-06 | CT#36 | CP- 070325 | 0822 | 2 | Adding a Information Element to Continue Camel Handling Information Flow | 7.7.0 | 7.8.0 |
| 2007-06 | CT#36 | CP- | 0823 | \vdash | Mutually exclusive elements in Location Information in MSC | 7.7.0 | 7.8.0 |
| 2007-06 | CT#36 | 070325 CP- | 0824 | 1 | for Initial DP SMS Correction to DTMF detection in alerting phase | 7.7.0 | 7.8.0 |
| 2007-09 | CT#37 | 070325 CP- | 0814 | 4 | AC/ACR Handling | 7.8.0 | 7.9.0 |
| 2007-09 | CT#37 | 070540 CP- 070540 | 0826 | | Correction to the Send Info For Incoming Call ack Information Flow | 7.8.0 | 7.9.0 |
| 2008-12 | CT#42 | 070340 | | \vdash | Upgrade to Release 8 without technical change | 7.9.0 | 8.0.0 |

History

| | Document history | | | | | | |
|--------|------------------|-------------|--|--|--|--|--|
| V8.0.0 | January 2009 | Publication | | | | | |
| | | | | | | | |
| | | | | | | | |
| | | | | | | | |
| | | | | | | | |