
ETSI TS 125 412 V9.0.0 (2010-01)

Technical Specification

Universal Mobile Telecommunications System (UMTS); UTRAN lu interface signalling transport (3GPP TS 25.412 version 9.0.0 Release 9)



Reference RTS/TSGR-0325412v900 Keywords UMTS

ETSI

650 Route des Lucioles F-06921 Sophia Antipolis Cedex - FRANCE

Tel.: +33 4 92 94 42 00 Fax: +33 4 93 65 47 16

Siret N° 348 623 562 00017 - NAF 742 C Association à but non lucratif enregistrée à la Sous-Préfecture de Grasse (06) N° 7803/88

Important notice

Individual copies of the present document can be downloaded from: http://www.etsi.org

The present document may be made available in more than one electronic version or in print. In any case of existing or perceived difference in contents between such versions, the reference version is the Portable Document Format (PDF). In case of dispute, the reference shall be the printing on ETSI printers of the PDF version kept on a specific network drive within ETSI Secretariat.

Users of the present document should be aware that the document may be subject to revision or change of status. Information on the current status of this and other ETSI documents is available at http://portal.etsi.org/tb/status/status.asp

If you find errors in the present document, please send your comment to one of the following services: http://portal.etsi.org/chaircor/ETSI_support.asp

Copyright Notification

No part may be reproduced except as authorized by written permission. The copyright and the foregoing restriction extend to reproduction in all media.

> © European Telecommunications Standards Institute 2010. All rights reserved.

DECTTM, **PLUGTESTS**TM, **UMTS**TM, **TIPHON**TM, the TIPHON logo and the ETSI logo are Trade Marks of ETSI registered for the benefit of its Members.

3GPP[™] is a Trade Mark of ETSI registered for the benefit of its Members and of the 3GPP Organizational Partners. LTE™ is a Trade Mark of ETSI currently being registered

for the benefit of its Members and of the 3GPP Organizational Partners.

GSM® and the GSM logo are Trade Marks registered and owned by the GSM Association.

Intellectual Property Rights

IPRs essential or potentially essential to the present document may have been declared to ETSI. The information pertaining to these essential IPRs, if any, is publicly available for **ETSI members and non-members**, and can be found in ETSI SR 000 314: "Intellectual Property Rights (IPRs); Essential, or potentially Essential, IPRs notified to ETSI in respect of ETSI standards", which is available from the ETSI Secretariat. Latest updates are available on the ETSI Web server (http://webapp.etsi.org/IPR/home.asp).

Pursuant to the ETSI IPR Policy, no investigation, including IPR searches, has been carried out by ETSI. No guarantee can be given as to the existence of other IPRs not referenced in ETSI SR 000 314 (or the updates on the ETSI Web server) which are, or may be, or may become, essential to the present document.

Foreword

This Technical Specification (TS) has been produced by ETSI 3rd Generation Partnership Project (3GPP).

The present document may refer to technical specifications or reports using their 3GPP identities, UMTS identities or GSM identities. These should be interpreted as being references to the corresponding ETSI deliverables.

The cross reference between GSM, UMTS, 3GPP and ETSI identities can be found under http://webapp.etsi.org/key/queryform.asp.

Contents

Intell	ectual Property Rights	2
Forev	word	2
1	Scope	
2	References	5
3	Abbreviations	6
4	Data Link Layer	7
4.1	ATM Transport Option	
4.2	IP Transport Option	
5	RANAP Signalling Bearer	7
5.1	Introduction	
5.2	Signalling Bearer for Circuit Switched Domain	
5.2.1	Protocol Stack for the CS Domain	7
5.2.2	ATM Transport Option	
5.2.3	IP Transport Option	
5.3	Signalling Bearer for Packet Switched Domain	
5.3.1	Protocol Stack for the PS Domain	
5.3.2	ATM Transport Option 1	9
5.3.3	ATM Transport Option 2	
5.3.4	IP Transport Option	
5.4	Services Provided by the Signalling Bearer	
Anne	ex A (informative): Change History	11
HISTO	ory	12

Foreword

This Technical Specification (TS) has been produced by the 3rd Generation Partnership Project (3GPP).

The contents of the present document are subject to continuing work within the TSG and may change following formal TSG approval. Should the TSG modify the contents of the present document, it will be re-released by the TSG with an identifying change of release date and an increase in version number as follows:

Version x.y.z

where:

- x the first digit:
 - 1 presented to TSG for information;
 - 2 presented to TSG for approval;
 - 3 or greater indicates TSG approved document under change control.
- y the second digit is incremented for all changes of substance, i.e. technical enhancements, corrections, updates, etc.
- z the third digit is incremented when editorial only changes have been incorporated in the document.

Scope

[15]

[16]

[17]

The present document specifies the standards for Signalling Transport to be used across Iu Interface. Iu Interface is a logical interface between the RNC and the UTRAN Core Network. The present document describes how the RANAP signalling messages are transported over Iu.

2 References

The following documents contain provisions which, through reference in this text, constitute provisions of the present document.

- References are either specific (identified by date of publication, edition number, version number, etc.) or non-specific.
- For a specific reference, subsequent revisions do not apply.
- For a non-specific reference, the latest version applies. In the case of a reference to a 3GPP document (including a GSM document), a non-specific reference implicitly refers to the latest version of that document *in the same Release as the present document*.

Release as th	Release as the present document.				
[1]	ITU-T Recommendation Q.2100 (07/1994): "B-ISDN Signalling ATM Adaptation Layer (SAAL) - overview description".				
[2]	ITU-T Recommendation Q.2110 (07/1994): "B-ISDN ATM Adaptation Layer – Service Specific Connection Oriented Protocol (SSCOP)".				
[3]	ITU-T Recommendation Q.2140 (02/1995): "B-ISDN ATM adaptation layer – Service Specific Co-ordination Function for signalling at the Network Node Interface (SSCF AT NNI)".				
[4]	ITU-T Recommendation Q.2210 (07/1996): "Message transfer part level 3 functions and messages using the services of ITU-T Recommendation Q.2140".				
[5]	ITU-T Recommendation I.361 (11/1995): "B-ISDN ATM layer specification".				
[6]	ITU-T Recommendation I.363.5 (08/1996): "B-ISDN ATM Adaptation Layer Type 5".				
[7]	ITU-T Recommendation Q.711 (07/1996): "Functional description of the signalling connection control part".				
[8]	ITU-T Recommendation Q.712 (07/1996): "Definition and function of Signalling connection control part messages".				
[9]	ITU-T Recommendation Q.713 (07/1996): "Signalling connection control part formats and codes".				
[10]	ITU-T Recommendation Q.714 (07/1996): "Signalling connection control part procedures".				
[11]	ITU-T Recommendation Q.715 (07/1996): "Signalling connection control part user guide".				
[12]	ITU-T Recommendation Q.716 (03/1993): "Signalling Connection Control Part (SCCP) performance".				
[13]	IETF RFC 791 (09/1981): "Internet Protocol".				
[14]	IETF RFC 2684 (09/1999): "Multiprotocol Encapsulation over ATM Adaptation Layer 5".				

IETF RFC 3332(09/2002): "Signalling System 7 (SS7) Message Transfer Part 3 (MTP3) – User

IETF RFC 2225 (04/1998): "Classical IP and ARP over ATM".

Adaptation Layer (M3UA)"

IETF RFC 2960 (10/2000): "Stream Control Transmission Protocol".

[18]	3GPP TS 25.410: "UTRAN Iu Interface: General Aspects and Principles".
[19]	IETF STD 51, RFC 1661 (07/1994): "The Point-To-Point Protocol (PPP)".
[20]	IETF STD 51, RFC 1662 (07/1994): "PPP in HDLC-like Framing".
[21]	IETF RFC 2507 (02/1999): "IP header compression".
[22]	IETF RFC 1990: "The PPP Multilink Protocol (MP)".
[23]	IETF RFC 2686 (09/1999): "The Multi-Class Extension to Multi-Link PPP".
[24]	IETF RFC 2509 (02/1999): "IP Header Compression over PPP".
[25]	IETF RFC 2460: "Internet Protocol, Version 6 (Ipv6) Specification".
[26]	IETF RFC 2474 (12/1998): "Definition of the Differentiated Services Field (DS Field) in the IPv4 and IPv6 Headers".
[27]	IETF RFC 768 (09/1980): "User Datagram Protocol".
[28]	IETF RFC 3031 (01/2001): "MPLS".
[29]	IETF RFC 3153 (08/2001): "PPPmultiplexing".
[30]	RFC 3309: "SCTP Checksum Change".
[31]	ANSI T1.111-2001: "Signalling System Number 7 (SS7) - Message Transfer Part (MTP)".
[32]	ANSI T1.112-2001: "Signalling System Number 7 (SS7) Signalling Connection Control Part (SCCP)".
[33]	ANSI T1.645-1995 (R2003), "B-ISDN Signaling ATM Adaptation Layer - Service Specific Coordination Function for Support of Signaling at the Network Node Interface (SSCF at the NNI)".

3 Abbreviations

For the purposes of the present document, the following abbreviations apply:

AAL ATM Adaptation Layer
AAL2 ATM Adaptation Layer 2
AAL5 ATM Adaptation Layer 5
ATM Asynchronous Transfer Mode

CS Circuit Switched
DiffServ Differentiated Services
HDLC High Level Data Link Control

IntServ Integrated Services IP Internet Protocol

M3UA SS7 MTP3 User Adaptation Layer ML/MC-PPP Muti-Link/Multi-Class PPP MPLS Multiprotocol Label Switching MSC Mobile services Switching Center

MTP3-B Message Transfer Part
PPP Point-to-Point protocol
PPPMux PPP Multiplexing
PS Packet Switched
QoS Quality of Service

RANAP Radio Access Network Application Part

RNC Radio Network Controller

SAAL-NNI Signalling ATM Adaptation Layer – Network Node Interface

SCCP Signalling Connection Control Part SCTP Stream Control Transmission Protocol SGSN Serving GPRS Support Node

SSCF Service Specific Co-ordination Function
SSCOP Service Specific Connection Oriented Protocol

UDP User Datagram Protocol

4 Data Link Layer

4.1 ATM Transport Option

ATM shall be used in the radio network control plane according to I.361 [5]. The structure of the cell header used in the UTRAN Iu interface is the cell header format and encoding at NNI (see Figure 3/I.361).

4.2 IP Transport Option

An RNC/CN using IP transport option shall support the PPP protocol with HDLC framing [19], [20].

Note: This does not preclude the single implementation and use of any other data link layer protocol (e.g. PPPMux [29]/AAL5/ATM, PPP/AAL2/ATM, Ethernet, MPLS [28]/ATM, etc.) fulfilling the UTRAN requirements toward the upper Layers.

An RNC/CN using IP transport option having interfaces connected via low bandwidth PPP links like E1/T1/J1 shall also support IP Header Compression [21] and the PPP extensions ML/MC-PPP [22], [23]. In this case, the negotiation of header compression [21] over PPP shall be performed via [24].

5 RANAP Signalling Bearer

5.1 Introduction

This subclause specifies the Signalling Bearer protocol stack that supports the RANAP signalling protocol.

The following requirements on the Signalling Bearer can be stated:

- provide reliable transfer of control plane signalling messages in both connectionless mode and connectionoriented mode;
- provide separate independent connections for distinguishing transactions with individual UE's;
- supervise the 'UE connections' and provide connection status information to the Upper Layers for individual UE's;
- provide networking and routing functions;
- provide redundancy in the signalling network;
- provide load sharing.

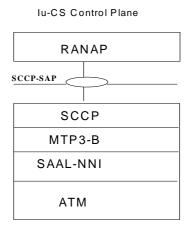
5.2 Signalling Bearer for Circuit Switched Domain

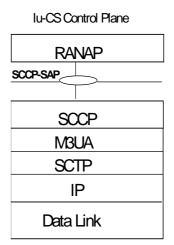
5.2.1 Protocol Stack for the CS Domain

The protocol stacks for the CS Domain are shown in figure 1. The standard allows operators to choose one out of two standardised protocol suites for transport of SCCP messages.

Figure 1 shows, for the Iu IP CS domain, the point at which the service primitives are invoked. A single SAP is defined independently of the signalling bearer. The SAP provides the SCCP primitives. The figure is not intended to constrain the architecture.

The following figure 1 also illustrates the protocol model having Broadband Signalling System No.7 as the signalling bearer for RANAP over the Iu interface that fulfils the requirements. Figure 1 shows, for the CS domain, the point at which the service primitives are invoked. The SAP provides the SCCP primitives.





Protocol stack for ATM transport option

Protocol stack for IP transport option

Figure 1: SAP between RANAP and its transport for lu - CS Domain

5.2.2 ATM Transport Option

- 1. **SCCP** [7] or [32] provides connectionless service, class 0, connection oriented service, class 2, separation of the connections mobile by mobile basis on the connection oriented link and establishment of a connection oriented link mobile by mobile basis. SCCP shall be used as specified in [18].
- 2. **MTP3-B** [4] or [31] provides message routing, discrimination and distribution (for point-to-point link only), signalling link management load sharing and changeover/back between link within one link-set. The need for multiple link-sets is precluded. MTB3-B shall comply with [4] or [31].
- 3. **SAAL-NNI** [1] consists of the following sub-layers: **SSCF** [3] or [33], **SSCOP** [2] and **AAL5** [6]. The SSCF maps the requirements of the layer above to the requirements of SSCOP. Also SAAL connection management, link status and remote processor status mechanisms are provided. SSCOP provides mechanisms for the establishment and release of connections and the reliable exchange of signalling information between signalling entities. Adapts the upper layer protocol to the requirements of the Lower ATM cells. It shall be possible to use SAAL-NNI connections pre-configured as PVCs for signalling transport on the Iu-Interface.
- 4. **ATM** [5].

5.2.3 IP Transport Option

- 1. **SCCP**, see subclause 5.2.2.
- 2. **M3UA** refers to the SCCP adaptation layer "SS7 MTP3 User Adaptation Layer " [17] also developed by the Sigtran working group of the IETF. An RNC equipped with the M3UA stack option shall have client functionality. This enables the RNC to report to the MSC when it is a newly introduced entity in the network.
- 3. **SCTP** refers to the Stream Control Transmission Protocol [16] developed by the Sigtran working group of the IETF for the purpose of transporting various signalling protocols over IP networks. The checksum method specified in RFC 3309 [30] shall be used instead of the method specified in RFC 2960 [16]. Multi-homing is a way to achieve redundancy with SCTP between two endpoints, of which one or both is assigned with multiple IP addresses. SCTP endpoints shall support a multi-homed remote SCTP endpoint.
- 4. **IP**. IPv6 shall be supported according to [25]. IPv4 support [13] is optional.

Note: This does not preclude the single implementation and use of Ipv4.

Due to the possible transition from IPv4 to IPv6 the IP dual stack support is recommended.

An RNC/CN using IP transport option shall support Diffserv code point marking [26]. The Diffserv code point may be determined from the application parameters.

5.3 Signalling Bearer for Packet Switched Domain

5.3.1 Protocol Stack for the PS Domain

The protocol stacks for the PS Domain is shown in figure 2. The standard allows operators to choose one out of three standardised protocol suites for transport of SCCP messages.

RANAP

SCCP-SAP

SCCP

MTP3-B

M3UA

SCTP

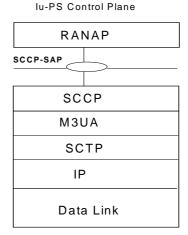
SAAL-NNI

IP

AAL5

ATM

lu-PS Control Plane



Protocol stacks for ATM transport options

Protocol stack for IP transport option

Figure 2: SAP between RANAP and its transport for the lu -IP domain

Figure 2 shows, for the Iu IP domain, the point at which the service primitives are invoked. A single SAP is defined independently of the signalling bearer. The SAP provides the SCCP primitives. The figure is not intended to constrain the architecture.

5.3.2 ATM Transport Option 1

- 1. **SCCP** [7] or [32] provides connectionless service, class 0, connection oriented service, class 2, separation of the connections mobile by mobile basis on the connection oriented link and establishment of a connection oriented link mobile by mobile basis. The SCCP shall be used as specified in [18].
- 2. **MTP3-B** [4] or [31] provides message routing, discrimination and distribution (for point-to-point link only), signalling link management load sharing and changeover/back between link within one link-set. The need for multiple link-sets is precluded. MTB3-B shall comply with [4] or [31].
- 3. **SAAL-NNI** [1] consists of the following sub-layers: **SSCF-NNI** [3] or [33], **SSCOP** [2] and **AAL5** [6]. The SSCF maps the requirements of the layer above to the requirements of SSCOP. Also SAAL connection management, link status and remote processor status mechanisms are provided. SSCOP provides mechanisms for the establishment and release of connections and the reliable exchange of signalling information between signalling entities. Adapts the upper layer protocol to the requirements of the Lower ATM cells. It shall be possible to use SAAL-NNI connections pre-configured as PVCs for signalling transport on the Iu-interface.
- 4. **ATM** [5].

5.3.3 ATM Transport Option 2

- 1. **SCCP**, see subclause 5.3.2.
- 2. **M3UA** refers to the SCCP adaptation layer "SS7 MTP3 User Adaptation Layer " [17] also developed by the Sigtran working group of the IETF. An RNC equipped with the M3UA stack option shall have client functionality. This enables the RNC to report to the SGSN when it is a newly introduced entity in the network.

- 3. SCTP refers to the Stream Control Transmission Protocol [16] developed by the Sigtran working group of the IETF for the purpose of transporting various signalling protocols over IP networks. The multi-homing services of SCTP shall be required at both ends of an SCTP-association to enable transport redundancy and reliability.
 M3UA. An implementation of SCTP to this document shall utilise the new checksum method specified in RFC 3309 [30] instead of the method specified in RFC 2960 [16].
- 4. **IP** [13] over ATM is defined in [14] and [15].
- 5. **AAL5** refers to [6]. It shall be possible to use AAL5 connections pre-configured as PVCs for signalling transport on the Iu-interface.

5.3.4 IP Transport Option

- 1. **SCCP**, see subclause 5.3.2.
- 2. **M3UA**, refers to the SCCP adaptation layer "SS7 MTP3 User Adaptation Layer" [17] also developed by the Sigtran working group of the IETF. An RNC equipped with the M3UA stack option shall have client functionality. This enables the RNC to report to the SGSN when it is a newly introduced entity in the network.
- 3. SCTP, refers to the Stream Control Transmission Protocol [16] developed by the Sigtran working group of the IETF for the purpose of transporting various signalling protocols over IP networks. An implementation of SCTP to this document shall utilise the new checksum method specified in RFC 3309 [30] instead of the method specified in RFC 2960 [16]. Multi-homing is a way to achieve redundancy with SCTP between two endpoints, of which one or both is assigned with multiple IP addresses. SCTP endpoints shall support a multi-homed remote SCTP endpoint.
- 4. **IP**. IPv6 shall be supported according to [25]. IPv4 support [13] is optional.

Note: This does not preclude the single implementation and use of IPv4.

Due to the possible transition from IPv4 to IPv6, the IP dual stack support is recommended.

An RNC/CN using IP transport option shall support Diffserv code point marking [26]. The Diffserv code point may be determined from the application parameters.

5.4 Services Provided by the Signalling Bearer

When considering the requirements that the upper layers, i.e. RANAP, have on the Signalling Bearer, there are a number of services it has to provide and a number of functions to perform. These numbers of services that the signalling bearer shall provide, to the upper layers, are stated in references [7] to [12] or [32].

Annex A (informative): Change History

Date /	TSG Doc.	CR	Rev	Subject/Comment	New
TSG					
12/2008	-	-	-	Creation of Rel-8 version based on v7.1.0	0.0.8
12/2009	-	-	-	Creation of Rel-9 version based on v8.0.0	9.0.0

History

Document history							
V9.0.0	January 2010	Publication					