
ETSI TS 125 423 V6.11.0 (2006-09)

Technical Specification

Universal Mobile Telecommunications System (UMTS); UTRAN lur interface Radio Network Subsystem Application Part (RNSAP) signalling (3GPP TS 25.423 version 6.11.0 Release 6)



Reference RTS/TSGR-0325423v6b0

> Keywords UMTS

ETSI

650 Route des Lucioles F-06921 Sophia Antipolis Cedex - FRANCE

Tel.: +33 4 92 94 42 00 Fax: +33 4 93 65 47 16

Siret N° 348 623 562 00017 - NAF 742 C Association à but non lucratif enregistrée à la Sous-Préfecture de Grasse (06) N° 7803/88

Important notice

Individual copies of the present document can be downloaded from: http://www.etsi.org

The present document may be made available in more than one electronic version or in print. In any case of existing or perceived difference in contents between such versions, the reference version is the Portable Document Format (PDF). In case of dispute, the reference shall be the printing on ETSI printers of the PDF version kept on a specific network drive within ETSI Secretariat.

Users of the present document should be aware that the document may be subject to revision or change of status. Information on the current status of this and other ETSI documents is available at http://portal.etsi.org/tb/status/status.asp

If you find errors in the present document, please send your comment to one of the following services: http://portal.etsi.org/chaircor/ETSI_support.asp

Copyright Notification

No part may be reproduced except as authorized by written permission. The copyright and the foregoing restriction extend to reproduction in all media.

> © European Telecommunications Standards Institute 2006. All rights reserved.

DECTTM, **PLUGTESTS**TM and **UMTS**TM are Trade Marks of ETSI registered for the benefit of its Members. **TIPHON**TM and the **TIPHON logo** are Trade Marks currently being registered by ETSI for the benefit of its Members. **3GPP**TM is a Trade Mark of ETSI registered for the benefit of its Members and of the 3GPP Organizational Partners.

Intellectual Property Rights

IPRs essential or potentially essential to the present document may have been declared to ETSI. The information pertaining to these essential IPRs, if any, is publicly available for **ETSI members and non-members**, and can be found in ETSI SR 000 314: "Intellectual Property Rights (IPRs); Essential, or potentially Essential, IPRs notified to ETSI in respect of ETSI standards", which is available from the ETSI Secretariat. Latest updates are available on the ETSI Web server (http://webapp.etsi.org/IPR/home.asp).

Pursuant to the ETSI IPR Policy, no investigation, including IPR searches, has been carried out by ETSI. No guarantee can be given as to the existence of other IPRs not referenced in ETSI SR 000 314 (or the updates on the ETSI Web server) which are, or may be, or may become, essential to the present document.

Foreword

This Technical Specification (TS) has been produced by ETSI 3rd Generation Partnership Project (3GPP).

The present document may refer to technical specifications or reports using their 3GPP identities, UMTS identities or GSM identities. These should be interpreted as being references to the corresponding ETSI deliverables.

The cross reference between GSM, UMTS, 3GPP and ETSI identities can be found under <u>http://webapp.etsi.org/key/queryform.asp</u>.

Contents

Intelle	Intellectual Property Rights	
Forew	Foreword	
Forew	Foreword	
1	Scope	19
2	References	19
3	Definitions, Symbols and Abbreviations	21
3.1	Definitions	
3.2 3.3	Symbols Abbreviations	
4	General	
4 4.1	Procedure Specification Principles	
4.2	Forwards and Backwards Compatibility	
4.3	Source Signalling Address Handling	
4.4	Specification Notations	
~	-	
5	RNSAP Services	
5.1	RNSAP Procedure Modules	
5.2	Parallel Transactions	
6	Services Expected from Signalling Transport	27
7	Functions of RNSAP	
, 7.1	RNSAP functions and elementary procedures for Iur-g.	
8	RNSAP Procedures	
8.1	Elementary Procedures	
8.2	Basic Mobility Procedures	
8.2.1 8.2.1.1	Uplink Signalling Transfer General	
8.2.1.1 8.2.1.2		
8.2.1.2	•	
8.2.1A		
8.2.1A		
8.2.1A		
8.2.1A	1	
8.2.2	Downlink Signalling Transfer	
8.2.2.1		
8.2.2.1		
8.2.2.2		
8.2.2.2	1 0	
8.2.2.3		
8.2.2.3	6	
8.2.3	Relocation Commit	
8.2.3.1		
8.2.3.2	1	
8.2.3.2 8.2.3.3		
8.2.3.3 8.2.4	Paging	
8.2.4.1		
8.2.4.2		
8.2.4.2	1	
8.2.4.3	1 0	
8.2.4.3		
8.3	Dedicated Procedures	
8.3.1	Radio Link Setup	

8.3.1.1	General	38
8.3.1.2	Successful Operation	38
8.3.1.3	Unsuccessful Operation	51
8.3.1.4	Abnormal Conditions	52
8.3.2	Radio Link Addition	54
8.3.2.1	General	54
8.3.2.2	Successful Operation	54
8.3.2.3	Unsuccessful Operation	66
8.3.2.4	Abnormal Conditions	
8.3.3	Radio Link Deletion	68
8.3.3.1	General	68
8.3.3.2	Successful Operation	68
8.3.3.3	Unsuccessful Operation	69
8.3.3.4	Abnormal Conditions	
8.3.4	Synchronised Radio Link Reconfiguration Preparation	
8.3.4.1	General	
8.3.4.2	Successful Operation	
8.3.4.3	Unsuccessful Operation	
8.3.4.4	Abnormal Conditions	
8.3.5	Synchronised Radio Link Reconfiguration Commit	
8.3.5.1	General	
8.3.5.2	Successful Operation	
8.3.5.3	Abnormal Conditions	
8.3.6	Synchronised Radio Link Reconfiguration Cancellation	
8.3.6.1	General	
8.3.6.2	Successful Operation	
8.3.6.3	Abnormal Conditions	
8.3.7	Unsynchronised Radio Link Reconfiguration.	
8.3.7.1	General	
8.3.7.2	Successful Operation	
8.3.7.3	Unsuccessful Operation	
8.3.7.4	Abnormal Conditions	
8.3.8	Physical Channel Reconfiguration	
8.3.8.1	General	
8.3.8.2	Successful Operation	
8.3.8.3	Unsuccessful Operation	
8.3.8.4	Abnormal Conditions	
8.3.9	Radio Link Failure	
8.3.9.1	General	
8.3.9.2	Successful Operation	
8.3.9.3	Abnormal Conditions	
8.3.10	Radio Link Restoration	
8.3.10.1	General	
8.3.10.2	Successful Operation	
8.3.10.3	Abnormal Conditions	
8.3.11	Dedicated Measurement Initiation	
8.3.11.1	General	
8.3.11.2	Successful Operation	
8.3.11.3	Unsuccessful Operation	
8.3.11.4	Abnormal Conditions	
8.3.12	Dedicated Measurement Reporting	
8.3.12.1	General	
8.3.12.2	Successful Operation	
8.3.12.3	Abnormal Conditions	
8.3.13	Dedicated Measurement Termination	
8.3.13.1	General	
8.3.13.2	Successful Operation	
8.3.13.3	Abnormal Conditions	
8.3.14	Dedicated Measurement Failure	
8.3.14.1	General	
8.3.14.2	Successful Operation	
8.3.14.3	Abnormal Conditions	

8.3.15	Downlink Power Control [FDD]	.115
8.3.15.1	General	.115
8.3.15.2	Successful Operation	.116
8.3.15.3	Abnormal Conditions	
8.3.16	Compressed Mode Command [FDD]	
8.3.16.1	General	
8.3.16.2	Successful Operation	
8.3.16.3	Abnormal Conditions	
8.3.17	Downlink Power Timeslot Control [TDD]	
8.3.17.1	General	
8.3.17.2	Successful Operation	
8.3.17.3	Abnormal Conditions	
8.3.18	Radio Link Pre-emption	
8.3.18.1	General	
8.3.18.2	Successful Operation	
8.3.18.3	Abnormal Conditions	
8.3.19	Radio Link Congestion	
8.3.19.1	General	
8.3.19.2	Successful Operation	
8.3.19.3	Abnormal Conditions	
8.3.20	Radio Link Activation	
8.3.20.1	General	
8.3.20.2	Successful Operation	
8.3.20.3	Abnormal Conditions	
8.3.21	Radio Link Parameter Update	
8.3.21.1	General	
8.3.21.2	Successful Operation	
8.3.21.3	Abnormal Conditions	
8.3.22	UE Measurement Initiation [TDD]	
8.3.22.1	General	
8.3.22.2	Successful Operation	
8.3.22.3	Unsuccessful Operation	
8.3.22.3	Abnormal Conditions	
8.3.22.4	UE Measurement Reporting [TDD]	
8.3.23.1	General	
8.3.23.1	Successful Operation	
8.3.23.2	Abnormal Conditions	
8.3.23.3	UE Measurement Termination [TDD]	
8.3.24 8.3.24.1	General	
8.3.24.2 8.3.24.3	Successful Operation Abnormal Conditions	
8.3.25 8.3.25.1	UE Measurement Failure [TDD]	
	General	
8.3.25.2	Successful Operation	
8.3.25.3	Abnormal Conditions	
8.3.26	Iur Invoke Trace	
8.3.26.1	General	
8.3.26.2	Successful Operation	
8.3.26.3	Abnormal Conditions	
8.3.27	Iur Deactivate Trace	
8.3.27.1	General	
8.3.27.2	Successful Operation	
8.3.27.3	Abnormal Conditions	
8.4	Common Transport Channel Procedures.	
8.4.1	Common Transport Channel Resources Initialisation	
8.4.1.1	General	
8.4.1.2	Successful Operation	
8.4.1.3	Unsuccessful Operation	
8.4.1.4	Abnormal Conditions	
8.4.2	Common Transport Channel Resources Release	
8.4.2.1	General	
8.4.2.2	Successful Operation	.130

8.4.2.3	Abnormal Conditions	130
8.5	Global Procedures	130
8.5.1	Error Indication	130
8.5.1.1	General	130
8.5.1.2	Successful Operation	130
8.5.1.2.1	Successful Operation for Iur-g	131
8.5.1.3	Abnormal Conditions	131
8.5.2	Common Measurement Initiation	131
8.5.2.1	General	
8.5.2.2	Successful Operation	131
8.5.2.2.1	Successful Operation for Iur-g	137
8.5.2.3	Unsuccessful Operation	
8.5.2.4	Abnormal Conditions	
8.5.2.4.1	Abnormal Conditions for Iur-g	
8.5.3	Common Measurement Reporting	139
8.5.3.1	General	
8.5.3.2	Successful Operation	
8.5.3.2.1	Successful Operation for Iur-g	
8.5.3.3	Abnormal Conditions	
8.5.4	Common Measurement Termination	
8.5.4.1	General	
8.5.4.2	Successful Operation	
8.5.4.2.1	Successful Operation for Iur-g	
8.5.4.3	Abnormal Conditions	
8.5.5	Common Measurement Failure	
8.5.5.1	General	
8.5.5.2	Successful Operation	
8.5.5.2.1	Successful Operation for Iur-g	
8.5.5.3	Abnormal Conditions	
8.5.6	Information Exchange Initiation	
8.5.6.1	General	
8.5.6.2	Successful Operation	
8.5.6.2.1	Successful Operation for Iur-g	
8.5.6.3	Unsuccessful Operation	
8.5.6.4	Abnormal Conditions	
8.5.6.4.1	Abnormal Conditions for Iur-g	
8.5.7	Information Reporting	
8.5.7.1	General	
8.5.7.2	Successful Operation	
8.5.7.2.1	Successful Operation for Iur-g	
8.5.7.3	Abnormal Conditions	
8.5.8	Information Exchange Termination	
8.5.8.1	General	
8.5.8.2	Successful Operation	
8.5.8.2.1	Successful Operation for Iur-g	
8.5.8.3	Abnormal Conditions	
8.5.8.5	Information Exchange Failure	
8.5.9.1		
8.5.9.1	General	
8.5.9.2.1	Successful Operation for Iur-g	
8.5.10	Reset	
8.5.10.1		
8.5.10.1	General	
8.5.10.2	Abnormal Conditions	
8.5.10.5	Direct Information Transfer	
8.5.11		
	General	
8.5.11.2	Successful Operation	
8.6	MBMS Procedures	
8.6.1	MBMS Attach	
8.6.1.1	General	
8.6.1.2	Successful Operation.	
8.6.1.3	Abnormal Conditions	150

8.6.2	MBMS Detach	150
8.6.2.1		
8.6.2.2		
8.6.2.3	•	
0	Elements for DNS AD Communication	150
9 9.1	Elements for RNSAP Communication Message Functional Definition and Content	
9.1 9.1.1	General	
9.1.1	Message Contents	
9.1.2	-	
9.1.2.2		
9.1.2.3		
9.1.2.4		
9.1.3	RADIO LINK SETUP REQUEST	
9.1.3.1		
9.1.3.2	2 TDD Message	
9.1.4	RADIO LINK SETUP RESPONSE	157
9.1.4.1	1 FDD Message	157
9.1.4.2		
9.1.5	RADIO LINK SETUP FAILURE	
9.1.5.1	8	
9.1.5.2	0	
9.1.6	RADIO LINK ADDITION REQUEST	
9.1.6.1	8	
9.1.6.2 9.1.7	0	
9.1.7	RADIO LINK ADDITION RESPONSE 1 FDD Message	
9.1.7.1		
9.1.7.2	RADIO LINK ADDITION FAILURE	
9.1.8.1		
9.1.8.2	-	
9.1.9	RADIO LINK DELETION REQUEST	
9.1.10		
9.1.11		
9.1.11		
9.1.11	-	
9.1.12	RADIO LINK RECONFIGURATION READY	
9.1.12	FDD Message	
9.1.12	θ	
9.1.13		
9.1.14		
9.1.15		
9.1.16		
9.1.16		
9.1.16	6	
9.1.17 9.1.17		
9.1.17		
9.1.17		
9.1.19		
9.1.20		
9.1.21		
9.1.21		
9.1.21	•	
9.1.22	6	
9.1.23		
9.1.24		
9.1.24	e	
9.1.24	\mathcal{O}	
9.1.24		
9.1.25	C C C C C C C C C C C C C C C C C C C	
9.1.26	RELOCATION COMMIT	

0.1.27	DACING DEGUEST	204
9.1.27 9.1.28	PAGING REQUEST DEDICATED MEASUREMENT INITIATION REQUEST	204 204
9.1.20	DEDICATED MEASUREMENT INITIATION REPORTS	
9.1.30	DEDICATED MEASUREMENT INITIATION FAILURE	
9.1.31	DEDICATED MEASUREMENT REPORT	
9.1.32	DEDICATED MEASUREMENT TERMINATION REQUEST	
9.1.33	DEDICATED MEASUREMENT FAILURE INDICATION	
9.1.34	COMMON TRANSPORT CHANNEL RESOURCES RELEASE REQUEST	
9.1.35	COMMON TRANSPORT CHANNEL RESOURCES REQUEST	211
9.1.36	COMMON TRANSPORT CHANNEL RESOURCES RESPONSE	
9.1.36.1	FDD Message	212
9.1.36.2	TDD Message	
9.1.37	COMMON TRANSPORT CHANNEL RESOURCES FAILURE	
9.1.38	COMPRESSED MODE COMMAND [FDD]	
9.1.39	ERROR INDICATION	
9.1.40 9.1.41	DL POWER TIMESLOT CONTROL REQUEST [TDD]	
9.1.41	RADIO LINK PREEMPTION REQUIRED INDICATION RADIO LINK CONGESTION INDICATION	
9.1.42 9.1.43	COMMON MEASUREMENT INITIATION REQUEST	
9.1.43	COMMON MEASUREMENT INITIATION REQUEST	
9.1.44	COMMON MEASUREMENT INITIATION RESI ONSE	
9.1.46	COMMON MEASUREMENT REPORT	
9.1.47	COMMON MEASUREMENT TERMINATION REQUEST	
9.1.48	COMMON MEASUREMENT FAILURE INDICATION	
9.1.49	INFORMATION EXCHANGE INITIATION REQUEST	
9.1.50	INFORMATION EXCHANGE INITIATION RESPONSE	
9.1.51	INFORMATION EXCHANGE INITIATION FAILURE	
9.1.52	INFORMATION REPORT	
9.1.53	INFORMATION EXCHANGE TERMINATION REQUEST	
9.1.54	INFORMATION EXCHANGE FAILURE INDICATION	
9.1.55	RESET REQUEST	
9.1.56	RESET RESPONSE	
9.1.57	RADIO LINK ACTIVATION COMMAND	
9.1.57.1 9.1.57.2	FDD Message	
9.1.57.2 9.1.58	TDD Message RADIO LINK PARAMETER UPDATE INDICATION	
9.1.58	FDD Message	
9.1.58.2	TDD Message	
9.1.50.2	UE MEASUREMENT INITIATION REQUEST [TDD]	
9.1.60	UE MEASUREMENT INITIATION RESPONSE [TDD]	
9.1.61	UE MEASUREMENT INITIATION FAILURE [TDD]	
9.1.62	UE MEASUREMENT REPORT [TDD]	
9.1.63	UE MEASUREMENT TERMINATION REQUEST [TDD]	
9.1.64	UE MEASUREMENT FAILURE INDICATION [TDD]	
9.1.65	IUR INVOKE TRACE	
9.1.66	IUR DEACTIVATE TRACE	
9.1.67	MBMS ATTACH COMMAND	
9.1.68	MBMS DETACH COMMAND	
9.1.69	DIRECT INFORMATION TRANSFER	
9.2	Information Element Functional Definition and Contents	
9.2.0	General	
9.2.1	Common Parameters.	
9.2.1.1 9.2.1.2	Allocation/Retention Priority	
9.2.1.2 9.2.1.2A	Allowed Queuing Time Allowed Rate Information	
9.2.1.2A 9.2.1.2B	Allowed Rate Information	
9.2.1.2B 9.2.1.2C	Antitude and Direction	
9.2.1.2C 9.2.1.3	Binding ID	
9.2.1.4	BLER	
9.2.1.4A	Block STTD Indicator	
9.2.1.4B	Burst Mode Parameters	
9.2.1.5	Cause	

9.2.1.5A	Cell Geographical Area Identity (Cell GAI)	230
9.2.1.5R 9.2.1.5B	Cell Geographical Area Additional Shapes (Cell GAI Additional Shapes)	231
9.2.1.5C	Cell Capacity Class Value	
9.2.1.5D	Cell Global Identifier (CGI)	
9.2.1.6	Cell Identifier (C-ID)	
9.2.1.7	Cell Individual Offset	
9.2.1.8	Cell Parameter ID	
9.2.1.9	CFN	233
9.2.1.10	CFN Offset	
9.2.1.11	CN CS Domain Identifier	
9.2.1.11A	CN Domain Type	
9.2.1.12	CN PS Domain Identifier	
9.2.1.12A	Common Measurement Accuracy	
9.2.1.12B	Common Measurement Object Type	
9.2.1.12C	Common Measurement Type	
9.2.1.12D	Common Measurement Value	
9.2.1.12E	Common Measurement Value Information	
9.2.1.12F 9.2.1.12G	Common Transport Channel Resources Initialisation Not Required Coverage Indicator	
9.2.1.120	Criticality Diagnostics	
9.2.1.13	C-RNTI	
9.2.1.14 9.2.1.14A	CTFC	
9.2.1.15	DCH Combination Indicator	
9.2.1.16	DCH ID	
9.2.1.16A	DCH Information Response	
9.2.1.17	Dedicated Measurement Object Type	
9.2.1.18	Dedicated Measurement Type	
9.2.1.19	Dedicated Measurement Value	
9.2.1.19A	Dedicated Measurement Value Information	
9.2.1.19Aa	Delayed Activation	
9.2.1.19Ab	Delayed Activation Update	
9.2.1.19B	DGPS Corrections	
9.2.1.19C 9.2.1.20	Discard Timer	
9.2.1.20	Diversity Control Field Diversity Indication	
9.2.1.21 9.2.1.21A	DL Power	
9.2.1.22	Downlink SIR Target	
9.2.1.23	DPCH Constant Value	
9.2.1.24	D-RNTI	
9.2.1.25	D-RNTI Release Indication	
9.2.1.26	DRX Cycle Length Coefficient	
9.2.1.26A	DSCH ID	
9.2.1.26Aa	DSCH Initial Window Size	
9.2.1.26B	DSCH Flow Control Information	
9.2.1.26Ba	DSCH-RNTI	
9.2.1.26Bb 9.2.1.26C	Extended GSM Cell Individual Offset	
9.2.1.200	FACH Flow Control Information FACH Initial Window Size	
9.2.1.27	FACH Priority Indicator	
9.2.1.28A	FN Reporting Indicator	
9.2.1.29	Frame Handling Priority	
9.2.1.30	Frame Offset	
9.2.1.30A	GA Point with Uncertainty	
9.2.1.30B	GA Ellipsoid Point with Uncertainty Ellipse	
9.2.1.30C	GA Ellipsoid Point with Altitude	
9.2.1.30D	GA Ellipsoid Point with Altitude and Uncertainty Ellipsoid	
9.2.1.30E	GA Ellipsoid Arc	
9.2.1.30F	Geographical Coordinates	
9.2.1.30Fa 9.2.1.30Fb	GERAN Cell Capability GERAN Classmark	
9.2.1.30Fb 9.2.1.30Fc	GERAN Classmark	
9.2.1.30FC	GPS Almanac	
2.2.1.200		

9.2.1.30H	GPS Ionospheric Model	251
9.2.1.30H 9.2.1.30I	GPS Novigation Model and Time Recovery	
9.2.1.30J	GPS Real-Time Integrity	
9.2.1.30K	GPS Receiver Geographical Position (GPS RX Pos)	
9.2.1.30L	GPS UTC Model	
9.2.1.30M	Guaranteed Rate Information	
9.2.1.30N	HCS Prio	
9.2.1.30NA	HS-DSCH Information To Modify Unsynchronised	
9.2.1.30Na 9.2.1.30Nb	HS-DSCH Initial Capacity Allocation HS-DSCH Initial Window Size	
9.2.1.30ND 9.2.1.30O	HS-DSCH MAC-d Flow ID	
9.2.1.30OA	HS-DSCH MAC-d Flows Information	
9.2.1.30OR	HS-DSCH MAC-d Flows To Delete	
9.2.1.30Oa	HS-DSCH Physical Layer Category	
9.2.1.30P	HS-DSCH-RNTI	
9.2.1.30Q	HS-DSCH Information To Modify	
9.2.1.30R	HS-SCCH Code Change Indicator	
9.2.1.30S	HS-SCCH Code Change Grant	
9.2.1.30T	IMEI	
9.2.1.30U	IMEISV	
9.2.1.31	IMSI	
9.2.1.31A	Information Exchange ID	
9.2.1.31B 9.2.1.31C	Information Exchange Object Type Information Report Characteristics	
9.2.1.31C 9.2.1.31D	Information Threshold	
9.2.1.31D 9.2.1.31E	Information Type	
9.2.1.31E	IPDL Parameters	
9.2.1.31G	Inter-frequency Cell Information	
9.2.1.32	L3 Information	
9.2.1.33	Limited Power Increase	
9.2.1.33A	Load Value	
9.2.1.34	MAC-c/sh SDU Length	
9.2.1.34A	MAC-d PDU Size	
9.2.1.34Aa	MAC-hs Guaranteed Bit Rate	
9.2.1.34Ab	MAC-hs Reordering Buffer Size for RLC-UM	
9.2.1.34B 9.2.1.34C	MAC-hs Reset Indicator MAC-hs Window Size	
9.2.1.34C 9.2.1.35	MAC-ns whidow Size Maximum Allowed UL Tx Power	
9.2.1.35 9.2.1.35A	Measurement Availability Indicator	
9.2.1.35R	Measurement Change Time	
9.2.1.36	Measurement Filter Coefficient	
9.2.1.36A	Measurement Hysteresis Time	
9.2.1.37	Measurement ID	
9.2.1.38	Measurement Increase/Decrease Threshold	
9.2.1.38A	Measurement Recovery Behavior	
9.2.1.38B	Measurement Recovery Reporting Indicator	
9.2.1.38C	Measurement Recovery Support Indicator	
9.2.1.39	Measurement Threshold	
9.2.1.39A 9.2.1.40	Message Structure	
9.2.1.40	Message Type Multiple URAs Indicator	
9.2.1.41a	NACC Related Data	
9.2.1.41A	Neighbouring UMTS Cell Information	
9.2.1.41B	Neighbouring FDD Cell Information	
9.2.1.41C	Neighbouring GSM Cell Information	
9.2.1.41D	Neighbouring TDD Cell Information	
9.2.1.41Dd	Neighbouring TDD Cell Measurement Information LCR	
9.2.1.41E	Paging Cause	
9.2.1.41F	Paging Record Type	
9.2.1.41Fa	Partial Reporting Indicator	
9.2.1.41G	Neighbouring FDD Cell Measurement Information	
9.2.1.41H	Neighbouring TDD Cell Measurement Information	

9.2.1.41I	NRT Load Information Value	
9.2.1.42	Payload CRC Present Indicator	
9.2.1.43	PCCPCH Power	
9.2.1.44	Primary CPICH Power	
9.2.1.45	Primary Scrambling Code	
9.2.1.45A	Priority Queue ID	
9.2.1.45B	Process Memory Size	
9.2.1.46	Puncture Limit	
9.2.1.46A	QE-Selector	
9.2.1.47 9.2.1.48	RANAP Relocation Information	
9.2.1.48 9.2.1.48a	Report Characteristics Report Periodicity	
9.2.1.48a 9.2.1.48A	Requested Data Value	
9.2.1.48A 9.2.1.48B	Requested Data Value Information	
9.2.1.48C	Restriction State Indicator	
9.2.1.48D	RLC Mode	
9.2.1.49	RL ID	
9.2.1.49A	RL Specific DCH Information	
9.2.1.50	RNC-ID	
9.2.1.50A	SAT ID	
9.2.1.50B	RT Load Value	
9.2.1.51	SCH Time Slot	
9.2.1.51A	Scheduling Priority Indicator	
9.2.1.52	Service Area Identifier (SAI)	
9.2.1.52A	SFN	
9.2.1.52B	SFN-SFN Measurement Threshold Information	
9.2.1.52C	SFN-SFN Measurement Value Information	
9.2.1.52Ca	Shared Network Area (SNA) Information	
9.2.1.52D	SID	
9.2.1.53	S-RNTI	
9.2.1.53a	S-RNTI Group	
9.2.1.54	Sync Case	
9.2.1.54A	T1	
9.2.1.55	TFCI Presence	
9.2.1.56	Time Slot	
9.2.1.56A	TNL QoS	
9.2.1.57	ToAWE	
9.2.1.58	ToAWS	
9.2.1.58a	Trace Depth	
9.2.1.58b	Trace Recording Session Reference	
9.2.1.58c	Trace Reference	
9.2.1.58A 9.2.1.59	Traffic Class	
9.2.1.59 9.2.1.59A	Transaction ID Transmitted Carrier Power	
9.2.1.59A 9.2.1.59B	Transmitted Carrier Power T _{UTRAN-GPS} Accuracy Class	
9.2.1.59B 9.2.1.59C	T _{UTRAN-GPS} Accuracy Class T _{UTRAN-GPS} Measurement Threshold Information	
9.2.1.59C	T _{UTRAN-GPS} Measurement Value Information	
9.2.1.60	Transport Bearer ID	
9.2.1.61	Transport Bearer Request Indicator	
9.2.1.62	Transport Layer Address	
9.2.1.63	Transport Early Transport Early Transport Format Combination Set (TFCS)	
9.2.1.64	Transport Format Set	
9.2.1.65	TrCH Source Statistics Descriptor	
9.2.1.66	UARFCN	
9.2.1.66A	UE Identity	
9.2.1.67	UL FP Mode	
9.2.1.68	UL Interference Level	
9.2.1.68A	Uncertainty Ellipse	
9.2.1.68B	Unidirectional DCH Indicator	
9.2.1.69	Uplink SIR	
9.2.1.70	URA ID	
9.2.1.70A	UTRAN Access Point Position	
		······································

9.2.1.70B	LID A Information	202
9.2.1.70Б 9.2.1.70С	URA Information User Plane Congestion Fields Inclusion	
9.2.1.70C 9.2.1.71		
9.2.1.71	UTRAN Cell Identifier (UC-ID)	
9.2.1.72	Neighbouring TDD Cell Information LCR	
	Permanent NAS UE Identity SFN-SFN Measurement Reference Point Position	
9.2.1.74		
9.2.1.75	UTRAN Access Point Position with Altitude	
9.2.1.76	SFN-SFN Measurement Time Stamp	
9.2.1.77	SFN-SFN Value	
9.2.1.78 9.2.1.79	SCTD Indicator	
, .=,	Congestion Cause	
9.2.1.80	TMGI	
9.2.1.81	Transmission Mode	
9.2.1.82	Access Point Name IP Multicast Address	
9.2.1.83 9.2.1.84	MBMS Bearer Service Full Address	
9.2.1.84		
9.2.1.85	Provided Information	
9.2.1.80	MBMS Channel Type Information MBMS Preferred Frequency Layer Information	
9.2.1.87 9.2.2	FDD Specific Parameters.	
9.2.2 9.2.2.a	ACK-NACK Repetition Factor	
9.2.2.a 9.2.2.b	ACK-WACK Repetition Factor	
9.2.2.0 9.2.2.A	Active Pattern Sequence Information	
9.2.2.A 9.2.2.B	Active Fattern Sequence Information Adjustment Period	
9.2.2.B 9.2.2.C		
9.2.2.C 9.2.2.Ca	Adjustment Ratio Bundling Mode Indicator	
9.2.2.Ca 9.2.2.D	Cell Capability Container FDD	
9.2.2.D 9.2.2.E	Cell Portion ID	
9.2.2.E 9.2.2.1	Chip Offset	
9.2.2.1	Closed Loop Mode1 Support Indicator	
9.2.2.2	Closed Loop Mode2 Support Indicator	
9.2.2.3 9.2.2.3A	Closed Loop Timing Adjustment Mode	
9.2.2.3A 9.2.2.4	Compressed Mode Method	
9.2.2.4 9.2.2.4A	DCH FDD Information	
9.2.2.4R	E-DCH FDD Information	
9.2.2.4D	E-DCH FDD Information Response	
9.2.2.4C 9.2.2.4D	E-DCH FDD DL Control Channel Information	314
9.2.2.4E	E-DCH RL Indication	
9.2.2.4F	E-DCH FDD Information To Modify	
9.2.2.4G	E-DCH Transport Format Combination Set Information (E-TFCS Information)	
9.2.2.4J	E-TTI	
9.2.2.4K	E-DPCCH Power Offset	
9.2.2.4KA	E-DCH DDI Value	
9.2.2.4L	E-DCH HARQ Power Offset FDD	
9.2.2.4M	E-DCH MAC-d Flow Multiplexing List	
9.2.2.4MA	E-DCH MAC-d Flows To Delete	
9.2.2.4MB	E-DCH MAC-d Flow ID	
9.2.2.4MC	E-DCH MAC-d Flows Information	
9.2.2.4MD	E-DCH Logical Channel Information	
9.2.2.4ME	E-DCH Logical Channel To Modify	
9.2.2.4MF	E-RNTI	
9.2.2.4MG	E-DCH Maximum Bitrate	
9.2.2.4MH	E-DCH Processing Overload Level	
9.2.2.4MI	E-DCH Reference Power Offset	
9.2.2.4N	Maximum Number of Bits per MAC-e PDU for Non-scheduled Transmission	
9.2.2.40	HARQ Process Allocation For 2ms TTI	
9.2.2.4P	Reference E-TFCI Power Offset	
9.2.2.5	D-Field Length	
9.2.2.6	Diversity Control Field	
9.2.2.7	Diversity Indication	
9.2.2.8	Diversity Mode	
9.2.2.9	DL DPCH Slot Format	
· · - · - · · · ·		

9.2.2.9A	DL DPCH Timing Adjustment	
9.2.2.10	DL Power	
9.2.2.10A	DL Power Balancing Information	
9.2.2.10B	DL Power Balancing Activation Indicator	
9.2.2.10C	DL Reference Power Information	
9.2.2.10D	DL Power Balancing Updated Indicator	
9.2.2.11	DL Scrambling Code	
9.2.2.12	Downlink Frame Type	
9.2.2.12A	DPC Mode	
9.2.2.13 9.2.2.13A	DRAC Control DSCH FDD Information	
9.2.2.13A 9.2.2.13B	DSCH FDD Information Response	
9.2.2.13B	DSCH-RNTI	
9.2.2.13D0	FDD DCHs To Modify	
9.2.2.13D	Enhanced DSCH PC	
9.2.2.13E	Enhanced DSCH PC Counter	
9.2.2.13F	Enhanced DSCH PC Indicator	
9.2.2.13G	Enhanced DSCH PC Wnd	
9.2.2.13H	Enhanced DSCH Power Offset	
9.2.2.13I	Enhanced Primary CPICH Ec/No	
9.2.2.14	FDD DL Channelisation Code Number	
9.2.2.14A	FDD DL Code Information	
9.2.2.15	FDD S-CCPCH Offset	
9.2.2.16	FDD TPC Downlink Step Size First RLS Indicator	
9.2.2.16A 9.2.2.17	Gap Position Mode	
9.2.2.17	Gap Period (TGP)	
9.2.2.18	Gap Starting Slot Number (SN)	
9.2.2.19 9.2.2.19a	HS-DSCH FDD Information	
9.2.2.19b	HS-DSCH FDD Information Response	
9.2.2.19c	HS-DSCH FDD Update Information	
9.2.2.19C	HS-DSCH configured indicator	
9.2.2.19	d HS-SCCH Power Offset	
9.2.2.19e	E-DCH FDD Update Information	
9.2.2.19f	HS-DSCH Serving Cell Change Information	
9.2.2.19g	HS-DSCH Serving Cell Change Information Response	
9.2.2.19h	E-DCH Serving Cell Change Information Response	
9.2.2.20 9.2.2.21	IB_SG_POS	
9.2.2.21 9.2.2.21a	IB_SG_REP Inner Loop DL PC Status	
9.2.2.21a 9.2.2.21b	Initial DL DPCH Timing Adjustment Allowed	
9.2.2.210 9.2.2.21A	Limited Power Increase.	
9.2.2.21B	IPDL FDD Parameters	
9.2.2.21C	Length of TFCI2	
9.2.2.21D	Logical channel ID	
9.2.2.21E	MAC-es Guaranteed Bit Rate	
9.2.2.21F	MAC-e Reset Indicator	
9.2.2.22	Max Adjustment Period	
9.2.2.23	Max Adjustment Step	
9.2.2.24	Max Number of UL DPDCHs	
9.2.2.24a	CQI Feedback Cycle k	
9.2.2.24b 9.2.2.24c	CQI Power Offset	
9.2.2.24c 9.2.2.24d	CQI Repetition Factor Measurement Power Offset	
9.2.2.24u 9.2.2.24e	Maximum Set of E-DPDCHs	
9.2.2.24f	Maximum Number of Retransmissions for E-DCH	
9.2.2.24A	Min DL Channelisation Code Length	
9.2.2.25	Min UL Channelisation Code Length	
9.2.2.26	Multiplexing Position	
9.2.2.26a	NACK Power Offset	
9.2.2.26A	Number of DL Channelisation Codes	
9.2.2.27	Pattern Duration (PD)	

0.2.227A PDSCH Code Mapping. 336 0.2.227B Phase Reference Update Indicator 336 0.2.228 Power Adjustment Type. 336 0.2.229 Power Control Mode (PCM). 337 0.2.231 Power Resume Mode (PRM). 337 0.2.231 Premet Resume Mode (PRM). 337 0.2.232 Primary CPICH LSage For Channel Estimation. 337 0.2.232 Primary CPICH Usage For Channel Estimation. 337 0.2.233 Propagation Delay (PD). 337 0.2.234 QE-Selector. 338 0.2.235 RL Sci ID. 338 0.2.236 S-Field Length 338 0.2.237 Received Total Wide Ban Power. 338 0.2.236 S-Field Length 338 0.2.237 Scrambling Code Number. 339	9.2.2.27a	PC Preamble	336
9.2.2.27B Phase Reference Update Indicator			
9.22.28 Power Adjustment Type			
92.2.20 Power Control Mode (PCM) 336 92.2.30 Power Resume Mode (PRM) 337 92.2.31 Power Resume Mode (PRM) 337 92.2.32 Primary CPICH Ec/No 337 92.2.32 Primary CPICH Ec/No 337 92.2.33 Propagation Delay (PD) 337 92.2.34 Primary CPICH Isage For Channel Estimation 337 92.2.34 QE-Selector 338 92.2.34 QB-Selector 338 92.2.35 RL Specific E-DCH Information 338 92.2.35 RL Specific E-DCH Information 338 92.2.36 Scheduling Information 338 92.2.37 Scrambling Code Number 339 92.2.37 Scrambling Code Number 339 92.2.37 Scrambling Code Number 339 92.2.38 Secondary CPICH Information 339 92.2.37 Scrambling Code Number 339 92.2.38 Secondary CPICH Information 339 92.2.38 Secondary CPICH Information 340 92.			
92.2.30 Power Offset 337 92.2.31 Power Resume Mode (PRM) 337 92.2.32 Primary CPICH Exels 337 92.2.32 Primary CPICH Usage For Channel Estimation 337 92.2.33 Propagation Delay (PD) 337 92.2.34 PRACH Minimum Spreading Factor 338 92.2.34 Qtb Parameter 338 92.2.34 Qtb Parameter 338 92.2.35 RL Set ID 338 92.2.36 S-field Length. 338 92.2.36 S-field Length. 338 92.2.36 S-field Length. 339 92.2.37 Scanabiling Code Change. 339 92.2.37 Scanabiling Code Change. 339 92.2.37 Scanabiling Code Change. 339 92.2.38 Secondary CCPCH Information. 339 92.2.38 Secondary CPICH Information. 339 92.2.38 Secondary CPICH Information. 339 92.2.39 Stot Number (SN) 340 92.2.39 Stot Number (SN) 340 92.2.39 Stot Cell Ideninty for EDSCHPC			
9.2.2.31 Power Resume Mode (PRM) 337 9.2.2.31 Preamble Signatures 337 9.2.2.32 Primary CPICH LecNo 337 9.2.2.33 Propagation Delay (PD) 337 9.2.2.33 Propagation Delay (PD) 337 9.2.2.34 Propagation Delay (PD) 337 9.2.2.34 QE Selector 338 9.2.2.34 QE Selector 338 9.2.2.35 RL Secific E-DCH Information 338 9.2.2.35 RL Secific E-DCH Information 338 9.2.2.35 Scheduling Information 338 9.2.2.36 Scheduling Information 339 9.2.2.37 Scrambling Code Number 339 9.2.2.37 Scrambling Code Number 339 9.2.2.38 Secondary CPCH Info 339 9.2.2.38 Secondary CPCH Information Change 339 9.2.2.38 Secondary CPCH Information Change 339 9.2.2.38 Secondary CPCH Information Change 349 9.2.2.38 Secondary CPCH Info 340 <			
9.2.2.31 Primary CPICH Ex/No 337 9.2.2.32 Primary CPICH Ex/No 337 9.2.2.33 Propagation Delay (PD) 337 9.2.2.34 PRACH Minimum Spreading Factor 338 9.2.2.34 QE-Selector 338 9.2.2.34 Qth Parameter 338 9.2.2.34 Qth Parameter 338 9.2.2.35 RL Set D 338 9.2.2.36 RL Set D 338 9.2.2.35 RL Set D 338 9.2.2.36 Sciencivel Total Wide Band Pover 338 9.2.2.36 Sciencivel Total Wide Band Pover 339 9.2.2.37 Scrambling Code Change 339 9.2.2.38 Secondary CCPCH Info 339 9.2.2.38 Secondary CPCH Information Change 339 9.2.2.38 Secondary CPCH Information Change 339 9.2.2.38 Secondary CPCH Information Change 339 9.2.2.39 Stort Miner (SN) 340 9.2.2.39 Stort Miner (SN) 340 9.2.2.39 Stort Miner (SN) 340 9.2.2.39 Stort Dela (Lennity			
9.2.2.32 Primary CPICH Usage For Channel Estimation 337 9.2.2.33A Propagition Delay (PD) 337 9.2.2.33A PRACH Minimum Spreading Factor 338 9.2.2.34 QE-Selector 338 9.2.2.34 QE-Selector 338 9.2.2.34 QB Parameter 338 9.2.2.34 QB Parameter 338 9.2.2.35 RL Secific E-DCH Information 338 9.2.2.35 RL Secific E-DCH Information 338 9.2.2.36 Screived Total Wide Band Power 338 9.2.2.37 Scrambling Code Change 339 9.2.2.37A Scrambling Code Change 339 9.2.2.37B Secondary CCPCH Information 339 9.2.2.38A Secondary CPCH Information Change 339 9.2.2.38 Secondary CPCH Information Change 349 9.2.2.39a Split Type 340 9.2.2.39a Split Type 340 9.2.2.40A SSDT Cell Identity for EDSCHPC 340 9.2.2.44 STDT Dindicator 341 9.2.2.47 Transmission Gap Pattern Sequence Information 341			
9.2.2.32 Primary CPICH Usage For Channel Estimation 337 9.2.2.33 PRACH Minimum Spreading Factor 338 9.2.2.34 QE-Sclector 338 9.2.2.34 QE-Sclector 338 9.2.2.34 QE-Sclector 338 9.2.2.34 RACH Sub Channel Numbers 338 9.2.2.35 RI. Set ID 338 9.2.2.35 RI. Set ID 338 9.2.2.35 Received Total Wide Band Power 338 9.2.2.36 S-Field Length 338 9.2.2.37 Scrambling Code Change 339 9.2.2.37 Scrambling Code Number 339 9.2.2.37 Secondary CCPCH Information 339 9.2.2.38 Secondary CPCH Information 339 9.2.2.38 Secondary CPCH Information Change 339 9.2.2.38 Secondary CPCH Information Change 340 9.2.2.39 SIb I Number (SN) 340 9.2.2.39 SB Dir Type 340 9.2.2.40 SSDT Cell Identity for FDSCHPC 340 9.2.2.41 SSDT Cell Identity for FDSCHPC 340 9.2.2.44 <td></td> <td></td> <td></td>			
9.2.2.33 Propagation Delay (PD)	9.2.2.32A		
9.2.2.33 PFACH Minimum Spreading Factor	9.2.2.33		
9.2.2.34a Qth Parameter 338 9.2.2.35 RL Set ID 338 9.2.2.35 RL Set ID 338 9.2.2.35 RL Secific F-DCH Information 338 9.2.2.35A Received Total Wide Band Power 338 9.2.2.36A Scried Length 338 9.2.2.37A Scrambling Code Change 339 9.2.2.37A Scrambling Code Number 339 9.2.2.37B Secondary CCPCH Info 339 9.2.2.38A Secondary CPCH Information 339 9.2.2.38A Secondary CPCH Information Change 339 9.2.2.38B Secondary CPCH RL 339 9.2.2.39C Stort Number (SN) 340 9.2.2.39L Stort Number (SN) 340 9.2.2.39A Split Type 340 9.2.2.40A SDT Cell Identity for EDSCHPC 340 9.2.2.41 SDT Indicator 340 9.2.2.42 SDT Support Indicator 341 9.2.2.43 SDT Support Indicator 340 9.2.2.44 STDT Indicator 341 9.2.2.45 STDT Support Indicator	9.2.2.33A		
9.2.2.34A RACH Sub Channel Numbers. 338 9.2.2.35 RL Set ID 338 9.2.2.35A Received Total Wide Band Power 338 9.2.2.36A Screeived Total Wide Band Power 338 9.2.2.36A Scheduling Information 339 9.2.2.37 Scrambling Code Change 339 9.2.2.37 Scrambling Code Change 339 9.2.2.37 Scrambling Code Number 339 9.2.2.37 Scrondary CCPCH Info 339 9.2.2.38 Secondary CPCHCH Information 339 9.2.2.38 Secondary CPCHCH Information Change 339 9.2.2.38 Secondary CPICH Information Change 340 9.2.2.39 Solt Number (SN) 340 9.2.2.39 Solt Number (SN) 340 9.2.2.40 SSDT Cell Identity for EDSCHPC 340 9.2.2.41 SSDT Support Indicator 340 9.2.2.42 SDT Support Indicator 340 9.2.2.44 STDT Support Indicator 341 9.2.2.45 SDT Support Indicator 341 9.2.2.44 STDT Support Indicator 341	9.2.2.34	QE-Selector	
9.2.2.35 RL Set ID 338 9.2.2.35A Received Total Wide Band Power 338 9.2.2.36A Screduling Information 338 9.2.2.36A Scheduling Information 339 9.2.2.37A Scrambling Code Change 339 9.2.2.37A Scrambling Code Change 339 9.2.2.37B Secondary CCPCH Info 339 9.2.2.37B Secondary CCPCH Info 339 9.2.2.38L Secondary CPCH Information 339 9.2.2.38L Secondary CPCH Information Change 339 9.2.2.38L Secondary CPICH Information Change 339 9.2.2.38L Secondary CPICH Information Change 340 9.2.2.39 Slot Number (SN) 340 9.2.2.39 Slot Number (SN) 340 9.2.2.40 SBDT Cell Identity or EDSCHPC 340 9.2.2.40 SBDT Cell Identity or EDSCHPC 340 9.2.2.41 SBDT Cell Identity Ingth 340 9.2.2.42 SBDT Indicator 340 9.2.2.43 SDT Support Indicator 340 9.2.2.44 STD Support Indicator 340	9.2.2.34a	Qth Parameter	
9.2.2.35a RL Specific E-DCH Information 338 9.2.2.35A Received Total Wide Band Power 338 9.2.2.36A Scheduling Information 339 9.2.2.37A Scrambling Code Change 339 9.2.2.37A Scrambling Code Number 339 9.2.2.37B Secondary CCPCH Info 339 9.2.2.38 Secondary CCPCH Information 339 9.2.2.38 Secondary CPICH Information Change 340 9.2.2.39 Slot Number (SN) 340 9.2.2.39 Slot Number (SN) 340 9.2.2.39 SDIT Cell Identity or EDSCHPC 340 9.2.2.40 SDT Cell Identity Ior EDSCHPC 340 9.2.2.41 SDT Cell Identity Ior EDSCHPC 340 9.2.2.45 SDT Support Indicator 341 9.2.2.46 TFCI Signaling Mode 341 9.2.2.47 Transmission Gap Distance (TGD) 341 9.2.2.47 Trans	9.2.2.34A	RACH Sub Channel Numbers	
9.2.2.35A Received Total Wide Band Power	9.2.2.35	RL Set ID	
9.2.2.36 S-Field Length	9.2.2.35a	RL Specific E-DCH Information	
9.2.2.36A Scheduling Information 339 9.2.2.37 Scrambling Code Change 339 9.2.2.37A Scrambling Code Number 339 9.2.2.37B Secondary CPCH Info 339 9.2.2.38 Secondary CPCH Information 339 9.2.2.38A Secondary CPICH Information 339 9.2.2.38B Secondary CPICH Information Change 339 9.2.2.38C Serving E-DCH RL 339 9.2.2.39a Slot Number (SN) 340 9.2.2.39a SBDT Cell Identity for EDSCHPC 340 9.2.2.40A SSDT Cell Identity for EDSCHPC 340 9.2.2.40 SSDT Cell Identity Length. 340 9.2.2.41 SSDT Cell Identity Length. 340 9.2.2.42 SSDT Indicator. 341 9.2.2.43 SSDT Support Indicator. 341 9.2.2.45 STD Dupport Indicator. 341 9.2.2.46 TFCI Signalling Mode 341 9.2.2.47 Transmission Gap Pattern Sequence Information 341 9.2.2.47 Transmission Gap Pattern Sequence S	9.2.2.35A	Received Total Wide Band Power	
9.2.2.37 Scrambling Code Change.	9.2.2.36	S-Field Length	
9.2.2.37A Scrambling Code Number 339 9.2.2.37B Secondary CCPCH Informat 339 9.2.2.38 Secondary CCPCH Information 339 9.2.2.38A Secondary CPICH Information Change 339 9.2.2.38C Serving F-DCH RL 339 9.2.2.38C Serving F-DCH RL 339 9.2.2.39 Slot Number (SN) 340 9.2.2.39 SBDT Cell Identity 340 9.2.2.30 SBDT Cell Identity for EDSCHPC 340 9.2.2.40 SSDT Cell Identity for EDSCHPC 340 9.2.2.41 SSDT Cell Identity for EDSCHPC 340 9.2.2.42 SSDT Indication 340 9.2.2.43 SSDT Support Indicator 341 9.2.2.44 STD Support Indicator 341 9.2.2.45 STTD Support Indicator 341 9.2.2.46 TFCI Signalling Mode 341 9.2.2.47 Transmission Gap Pattern Sequence Information 341 9.2.2.47 Transmission Gap Pattern Sequence Information 341 9.2.2.49 Transmission Gap Pattern Sequence Information 343 9.2.2.49 Transm	9.2.2.36A	Scheduling Information	
9.2.2.37B Secondary CCPCH Info 339 9.2.2.38A Secondary CPICH Information 339 9.2.2.38B Secondary CPICH Information Change 339 9.2.2.38B Secondary CPICH Information Change 339 9.2.2.39B Serving E-DCH RL 339 9.2.2.39 Slot Number (SN) 340 9.2.2.39 Split Type 340 9.2.2.39 SBT Cell Identity 340 9.2.2.30 SSDT Cell Identity 340 9.2.2.40A SSDT Cell Identity Length 340 9.2.2.41 SSDT Cell Identity Length 340 9.2.2.42 SSDT Indicaton 340 9.2.2.43 SSDT Support Indicator 340 9.2.2.44 STTD Support Indicator 340 9.2.2.45 STTD Support Indicator 341 9.2.2.46 TFCI PC Support Indicator 341 9.2.2.47 Transmission Gap Pattern Sequence Information 341 9.2.2.47 Transmission Gap Pattern Sequence Information 343 9.2.2.47 Transmission Gap Pattern Sequence Scambling Code Information 344 9.2.2.48 Transm	9.2.2.37		
9.2.2.38 Secondary CCPCH Slot Format. 339 9.2.2.38B Secondary CPICH Information Change 339 9.2.2.38B Secondary CPICH Information Change 339 9.2.2.38C Serving E-DCH RL 339 9.2.2.39 Split Type 340 9.2.2.39 Split Type 340 9.2.2.39 SBT Type 340 9.2.2.30 SSDT Cell Identity respective 340 9.2.2.40 SSDT Cell Identity for EDSCHPC 340 9.2.2.41 SSDT Cell Identity Length. 340 9.2.2.42 SSDT Toll Identity Length. 340 9.2.2.43 SDT Support Indicator 340 9.2.2.44 STTD Support Indicator 340 9.2.2.45 STTD Support Indicator 341 9.2.2.46 TFCI Signalling Mode 341 9.2.2.47 Transmission Gap Pattern Sequence Information 341 9.2.2.47 Transmission Gap Pattern Sequence Scrambling Code Information 343 9.2.2.47 Transmit Gap Length (TGL) 343 9.2.2.48 Transmit Gap Length (TGL) 343 9.2.2.49 Transmit Gap L	9.2.2.37A		
9.2.2.38A Secondary CPICH Information 339 9.2.2.38C Serving E-DCH RL 339 9.2.2.39 Slot Number (SN) 340 9.2.2.39A Split Type 340 9.2.2.39A SRB Delay 340 9.2.2.39A SRB Delay 340 9.2.2.30A SRB Delay 340 9.2.2.40 SSDT Cell Identity 340 9.2.2.40 SSDT Cell Identity for EDSCHPC 340 9.2.2.40 SSDT Cell Identity Length. 340 9.2.2.42 SSDT Indication 340 9.2.2.43 SSDT Support Indicator 341 9.2.2.44 STD Indicator 341 9.2.2.45 STTD Support Indicator 341 9.2.2.46 TFCI Signalling Mode 341 9.2.2.47 Transmission Gap Distance (TGD) 341 9.2.2.47 Transmission Gap Pattern Sequence Scrambling Code Information 343 9.2.2.47 Transmit Diversity Indicator 343 9.2.2.48 Transmit Diversity Indicator 344 9.2.2.47 Transmit Sion Gap Pattern Sequence Scrambling Code Information 344 </td <td></td> <td></td> <td></td>			
9.2.2.38B Secondary CPICH Information Change 339 9.2.2.39 Slot Number (SN) 330 9.2.2.39 Slot Number (SN) 340 9.2.2.39a Split Type 340 9.2.2.39a SRB Delay 340 9.2.2.40 SSDT Cell Identity 340 9.2.2.40 SSDT Cell Identity for EDSCHPC 340 9.2.2.41 SSDT Cell Identity Length 340 9.2.2.42 SSDT Indication 340 9.2.2.43 SSDT Support Indicator 340 9.2.2.44 STTD Indicator 340 9.2.2.45 STD Support Indicator 341 9.2.2.45 Synchronisation Indicator 341 9.2.2.46 TFCI Signalling Mode 341 9.2.2.47 Transmission Gap Distance (TGD) 341 9.2.2.47 Transmission Gap Pattern Sequence Information 343 9.2.2.47 Transmission Gap Pattern Sequence Scrambling Code Information 343 9.2.2.49 Transmit Diversity Indicator 344 9.2.2.49 Transmit Ore Dedicated Pilots For Channel Estimation 344 9.2.2.50 UE Support Of		•	
9.2.2.38C Serving E-DCH RL 339 9.2.2.39 Split Type 340 9.2.2.39A SRB Delay 340 9.2.2.39A SRB Delay 340 9.2.2.39A SRD Type 340 9.2.2.40 SSDT Cell Identity 340 9.2.2.40 SSDT Cell Identity for EDSCHPC 340 9.2.2.41 SSDT Cell Identity Length 340 9.2.2.42 SSDT Tupport Indicator 340 9.2.2.43 SSDT Support Indicator 340 9.2.2.44 STTD Indicator 340 9.2.2.45 STTD Support Indicator 341 9.2.2.45 STTD Support Indicator 341 9.2.2.46 TFCI PC Support Indicator 341 9.2.2.47 Transmission Gap Distance (TGD) 341 9.2.2.47 Transmission Gap Pattern Sequence Information 343 9.2.2.48 Transmit Diversity Indicator 343 9.2.2.49 Transmit Opersity Indicator 343 9.2.2.47 Transmit Opersity Indicator 343 9.2.2.48 Transmit Opersity Indicator 343 9.2.2.49			
9.2.2.39 Slot Number (SN) 340 9.2.2.39a Split Type 340 9.2.2.39a SRB Delay. 340 9.2.2.30 SRB Delay. 340 9.2.2.40 SSDT Cell Identity for EDSCHPC 340 9.2.2.40 SSDT Cell Identity Length. 340 9.2.2.41 SSDT Cell Identity Length. 340 9.2.2.42 SSDT Indicaton. 340 9.2.2.43 SDT Support Indicator. 340 9.2.2.44 STDT Duport Indicator. 340 9.2.2.45 Synchronisation Indicator. 341 9.2.2.45 Synchronisation Indicator. 341 9.2.2.46 TFCI PC Support Indicator. 341 9.2.2.47 Transmission Gap Distance (TGD). 341 9.2.2.47 Transmission Gap Pattern Sequence Information 341 9.2.2.47 Transmission Gap Pattern Sequence Information 343 9.2.2.47 Transmission Gap Pattern Sequence Information 343 9.2.2.47 Transmit Gap Length (TGL) 343 9.2.2.47 Transmit Gap Length (TGL) 343 9.2.2.48 Transmit Gap Length (TGL)		•	
9.2.2.39aSplit Type			
9.2.2.39ASRB Delay			
9.2.2.40SSDT Cell Identity for EDSCHPC3409.2.2.40ASSDT Cell Identity for EDSCHPC3409.2.2.41SSDT Cell Identity Length.3409.2.2.42SSDT Indication.3409.2.2.43SSDT Support Indicator3409.2.2.44STTD Support Indicator3419.2.2.45STTD Support Indicator3419.2.2.46TFCI Signalling Mode3419.2.2.47Transmission Indicator3419.2.2.46TFCI PC Support Indicator3419.2.2.47Transmission Gap Distance (TGD)3419.2.2.47Transmission Gap Pattern Sequence Information3439.2.2.47Transmission Gap Pattern Sequence Information3439.2.2.47Transmit Gap Length (TGL)3439.2.2.48Transmit Gap Length (TGL)3439.2.2.49Transmit Gap Length (TGL)3439.2.2.50Tx Diversity Indicator3449.2.2.50UE Support Of Dedicated Pilots For Channel Estimation3449.2.2.51UL/DL Compressed Mode Selection3449.2.2.52UL DPCCH Slot Format3449.2.2.53Uplink Delta SIR3459.2.2.54Uplink Delta SIR3459.2.2.55Uplink Delta SIR3459.2.2.58HARQ Preamble Mode3459.2.2.59Frequency Band Indicator3459.2.2.59Frequency Band Indicator345			
9.2.2.40ASSDT Cell Identify for EDSCHPC3409.2.2.41SSDT Cell Identify Length3409.2.2.42SSDT Indication3409.2.2.43SSDT Support Indicator3409.2.2.44STTD Indicator3409.2.2.45STTD Support Indicator3419.2.2.45STTD Support Indicator3419.2.2.46TFCI Signalling Mode3419.2.2.46TFCI PC Support Indicator3419.2.2.47Transmission Gap Distance (TGD)3419.2.2.47Transmission Gap Pattern Sequence Information3419.2.2.478Transmission Gap Pattern Sequence Scrambling Code Information3439.2.2.48Transmit Diversity Indicator3439.2.2.49Transmit Gap Length (TGL)3439.2.2.50Tx Diversity Indicator3449.2.2.51UL/DL Compressed Mode Selection3449.2.2.52UL DPDCH Indicator for E-DCH operation3449.2.2.53UL Scrambling Code3449.2.2.54Uplink Delta SIR3449.2.2.55Uplink Delta SIR After3459.2.2.58HARQ Preamble Mode Activation Indicator3459.2.2.58HARQ Preamble Mode Activation Indicator3459.2.2.59Frequency Band Indicator345		•	
9.2.2.41 SSDT Cell Identity Length			
9.2.2.42SSDT Indication3409.2.2.43SSDT Support Indicator3409.2.2.44STTD Indicator3419.2.2.45STTD Support Indicator3419.2.2.45STTD Support Indicator3419.2.2.46TFCI Signalling Mode3419.2.2.46TFCI Signalling Mode3419.2.2.47Transmission Gap Distance (TGD)3419.2.2.47Transmission Gap Pattern Sequence Information3419.2.2.47Transmission Gap Pattern Sequence Scrambling Code Information3439.2.2.48Transmit Diversity Indicator3439.2.2.49Transmit Gap Length (TGL)3439.2.2.50Tx Diversity Indicator3449.2.2.50UE Support Of Dedicated Pilots For Channel Estimation3449.2.2.51UL/DL Compressed Mode Selection3449.2.2.52UL DPDCH Indicator for E-DCH operation3449.2.2.53UL Scrambling Code3449.2.2.54Uplink Delta SIR3459.2.2.55Uplink Delta SIR3459.2.2.56DPC Mode Change Support Indicator3459.2.2.57HARQ Preamble Mode3459.2.2.58HARQ Preamble Mode3459.2.2.59Frequency Band Indicator3459.2.59Frequency Band Indicator3459.2.59Frequency Band Indicator345			
9.2.2.43SSDT Support Indicator3409.2.2.44STTD Indicator3419.2.2.45STTD Support Indicator3419.2.2.45Synchronisation Indicator3419.2.2.46TFCI Signalling Mode3419.2.2.46TFCI PC Support Indicator3419.2.2.47Transmission Gap Distance (TGD)3419.2.2.47ATransmission Gap Pattern Sequence Information3439.2.2.47Transmission Gap Pattern Sequence Scrambling Code Information3439.2.2.49Transmit Diversity Indicator3439.2.2.49Transmit Gap Length (TGL)3439.2.2.50Tx Diversity Indicator3449.2.2.50UE Support Of Dedicated Pilots For Channel Estimation3449.2.2.51UL/DL Compressed Mode Selection3449.2.2.52UL DPCCH Slot Format3449.2.2.53UL DPCCH Slot Format3449.2.2.54UL DPCCH Slot Format3449.2.2.55Uplink Delta SIR3459.2.2.57HARQ Preamble Mode3459.2.2.58HARQ Preamble Mode3459.2.2.59Frequency Band Indicator3459.2.2.59Frequency Band Indicator345			
9.2.2.44STTD Initiator3419.2.2.45STTD Support Indicator3419.2.2.45Synchronisation Indicator3419.2.2.45Synchronisation Indicator3419.2.2.46TFCI Signalling Mode3419.2.2.47Transmission Gap Distance (TGD)3419.2.2.47Transmission Gap Pattern Sequence Information3419.2.2.47ATransmission Gap Pattern Sequence Scrambling Code Information3439.2.2.47BTransmit Diversity Indicator3439.2.2.48Transmit Gap Length (TGL)3439.2.2.50Tx Diversity Indicator3449.2.2.50UE Support Of Dedicated Pilots For Channel Estimation3449.2.2.51UL/DL Compressed Mode Selection3449.2.2.52UL DPCCH Slot Format3449.2.2.53UL Scrambling Code3449.2.2.54UJ DPCCH Indicator for E-DCH operation3449.2.2.55Uplink Delta SIR3459.2.2.57HARQ Preamble Mode3459.2.2.58HARQ Preamble Mode3459.2.2.59Frequency Band Indicator345			
9.2.2.45STTD Support Indicator3419.2.2.45ASynchronisation Indicator3419.2.2.45ATFCI Signalling Mode3419.2.2.46TFCI PC Support Indicator3419.2.2.47ATransmission Gap Distance (TGD)3419.2.2.47ATransmission Gap Pattern Sequence Information3419.2.2.47BTransmission Gap Pattern Sequence Scrambling Code Information3439.2.2.48Transmit Diversity Indicator3439.2.2.49Transmit Gap Length (TGL)3439.2.2.50Tx Diversity Indicator3449.2.2.50UE Support Of Dedicated Pilots For Channel Estimation3449.2.2.51UL/DL Compressed Mode Selection3449.2.2.52UL DPCCH Slot Format3449.2.2.53UL DPDCH Indicator for E-DCH operation3449.2.2.54Uplink Delta SIR3459.2.2.55Uplink Delta SIR After3459.2.2.57HARQ Preamble Mode3459.2.2.58HARQ Preamble Mode3459.2.2.59Frequency Band Indicator345			
9.2.2.45ASynchronisation Indicator3419.2.2.46TFCI Signalling Mode3419.2.2.46ATFCI PC Support Indicator3419.2.2.47ATransmission Gap Distance (TGD)3419.2.2.47BTransmission Gap Pattern Sequence Information3419.2.2.47BTransmission Gap Pattern Sequence Scrambling Code Information3439.2.2.48Transmit Diversity Indicator3439.2.2.49Transmit Gap Length (TGL)3449.2.2.50Tx Diversity Indicator3449.2.2.50UE Support Of Dedicated Pilots For Channel Estimation3449.2.2.51UL/DL Compressed Mode Selection3449.2.2.52UL DPCCH Slot Format3449.2.2.53UL Scrambling Code3449.2.2.54UJ DPCCH Indicator for E-DCH operation3449.2.2.55Uplink Delta SIR After3459.2.2.56DPC Mode Change Support Indicator3459.2.2.57HARQ Preamble Mode3459.2.2.59Frequency Band Indicator345			
9.2.2.46TFCI Signalling Mode3419.2.2.46ATFCI PC Support Indicator3419.2.2.47ATransmission Gap Distance (TGD)3419.2.2.47Transmission Gap Pattern Sequence Information3419.2.2.47BTransmission Gap Pattern Sequence Scrambling Code Information3439.2.2.48Transmit Diversity Indicator3439.2.2.49Transmit Gap Length (TGL)3439.2.2.50Tx Diversity Indicator3449.2.2.50Tx Diversity Indicator3449.2.2.50UE Support Of Dedicated Pilots For Channel Estimation3449.2.2.50UE Support Of Dedicated Pilots For Channel Estimation3449.2.2.51UL/DL Compressed Mode Selection3449.2.2.52UL DPCCH Slot Format3449.2.2.53UL DPDCH Indicator for E-DCH operation3449.2.2.54Uplink Delta SIR3459.2.2.55Uplink Delta SIR After3459.2.2.56DPC Mode Change Support Indicator3459.2.2.57HARQ Preamble Mode3459.2.2.58HARQ Preamble Mode Activation Indicator3459.2.2.59Frequency Band Indicator345		**	
9.2.2.46ATFCI PC Support Indicator3419.2.2.47Transmission Gap Distance (TGD)3419.2.2.47ATransmission Gap Pattern Sequence Information3419.2.2.47BTransmission Gap Pattern Sequence Scrambling Code Information3439.2.2.47BTransmit Diversity Indicator3439.2.2.48Transmit Diversity Indicator3439.2.2.49Transmit Gap Length (TGL)3439.2.2.50Tx Diversity Indicator3449.2.2.50AUE Support Of Dedicated Pilots For Channel Estimation3449.2.2.50BUE Support Of Dedicated Pilots For Channel Estimation Of HS-DSCH3449.2.2.51UL/DL Compressed Mode Selection3449.2.2.52UL DPCCH Slot Format3449.2.2.52UL DPCCH Slot Format3449.2.2.53UL Scrambling Code3449.2.2.54Uplink Delta SIR3459.2.2.55Uplink Delta SIR After3459.2.2.56DPC Mode Change Support Indicator3459.2.2.57HARQ Preamble Mode3459.2.2.58HARQ Preamble Mode Activation Indicator3459.2.2.59Frequency Band Indicator345			
9.2.2.47Transmission Gap Distance (TGD)3419.2.2.47ATransmission Gap Pattern Sequence Information3419.2.2.47BTransmission Gap Pattern Sequence Scrambling Code Information3439.2.2.47BTransmit Diversity Indicator3439.2.2.48Transmit Diversity Indicator3439.2.2.49Transmit Gap Length (TGL)3439.2.2.50Tx Diversity Indicator3449.2.2.50Tx Diversity Indicator3449.2.2.50UE Support Of Dedicated Pilots For Channel Estimation3449.2.2.50UE Support Of Dedicated Pilots For Channel Estimation3449.2.2.51UL/DL Compressed Mode Selection3449.2.2.52UL DPCCH Slot Format3449.2.2.53UL DPCCH Slot Format3449.2.2.54UJ DPDCH Indicator for E-DCH operation3449.2.2.55Uplink Delta SIR3459.2.2.56DPC Mode Change Support Indicator3459.2.2.57HARQ Preamble Mode3459.2.2.58HARQ Preamble Mode Activation Indicator3459.2.2.59Frequency Band Indicator345			
9.2.2.47ATransmission Gap Pattern Sequence Information3419.2.2.47BTransmission Gap Pattern Sequence Scrambling Code Information3439.2.2.48Transmit Diversity Indicator3439.2.2.49Transmit Gap Length (TGL)3439.2.2.50Tx Diversity Indicator3449.2.2.50AUE Support Of Dedicated Pilots For Channel Estimation3449.2.2.50BUE Support Of Dedicated Pilots For Channel Estimation3449.2.2.51UL/DL Compressed Mode Selection3449.2.2.52UL DPCCH Slot Format3449.2.2.53UL DPDCH Indicator for E-DCH operation3449.2.2.54UJ DPDCH Indicator for E-DCH operation3449.2.2.55Uplink Delta SIR3459.2.2.56DPC Mode Change Support Indicator3459.2.2.57HARQ Preamble Mode3459.2.2.58HARQ Preamble Mode Activation Indicator3459.2.2.59Frequency Band Indicator345			
9.2.2.47BTransmission Gap Pattern Sequence Scrambling Code Information3439.2.2.48Transmit Diversity Indicator3439.2.2.49Transmit Gap Length (TGL)3439.2.2.50Tx Diversity Indicator3449.2.2.50AUE Support Of Dedicated Pilots For Channel Estimation3449.2.2.50BUE Support Of Dedicated Pilots For Channel Estimation Of HS-DSCH3449.2.2.51UL/DL Compressed Mode Selection3449.2.2.52UL DPCCH Slot Format3449.2.2.53UL DPCCH Indicator for E-DCH operation3449.2.2.54UJ Scrambling Code3449.2.2.55Uplink Delta SIR3459.2.2.56DPC Mode Change Support Indicator3459.2.2.57HARQ Preamble Mode3459.2.2.58HARQ Preamble Mode Activation Indicator3459.2.2.59Frequency Band Indicator345			
9.2.2.48Transmit Diversity Indicator3439.2.2.49Transmit Gap Length (TGL)3439.2.2.50Tx Diversity Indicator3449.2.2.50UE Support Of Dedicated Pilots For Channel Estimation3449.2.2.50BUE Support Of Dedicated Pilots For Channel Estimation Of HS-DSCH3449.2.2.51UL/DL Compressed Mode Selection3449.2.2.52UL DPCCH Slot Format3449.2.2.53UL DPCCH Indicator for E-DCH operation3449.2.2.53UL Scrambling Code3449.2.2.54Uplink Delta SIR3459.2.2.55Uplink Delta SIR After3459.2.2.56DPC Mode Change Support Indicator3459.2.2.57HARQ Preamble Mode3459.2.2.58HARQ Preamble Mode Activation Indicator3459.2.2.59Frequency Band Indicator345			
9.2.2.49Transmit Gap Length (TGL)3439.2.2.50Tx Diversity Indicator3449.2.2.50AUE Support Of Dedicated Pilots For Channel Estimation3449.2.2.50BUE Support Of Dedicated Pilots For Channel Estimation Of HS-DSCH3449.2.2.51UL/DL Compressed Mode Selection3449.2.2.52UL DPCCH Slot Format3449.2.2.53UL DPCCH Slot Format3449.2.2.54UL DPDCH Indicator for E-DCH operation3449.2.2.55Uplink Delta SIR3459.2.2.56DPC Mode Change Support Indicator3459.2.2.57HARQ Preamble Mode3459.2.2.58HARQ Preamble Mode Activation Indicator3459.2.2.59Frequency Band Indicator345			
9.2.2.50Tx Diversity Indicator3449.2.2.50AUE Support Of Dedicated Pilots For Channel Estimation3449.2.2.50BUE Support Of Dedicated Pilots For Channel Estimation Of HS-DSCH3449.2.2.51UL/DL Compressed Mode Selection3449.2.2.52UL DPCCH Slot Format3449.2.2.53UL DPDCH Indicator for E-DCH operation3449.2.2.54Uplink Delta SIR3449.2.2.55Uplink Delta SIR3459.2.2.56DPC Mode Change Support Indicator3459.2.2.57HARQ Preamble Mode3459.2.2.58HARQ Preamble Mode Activation Indicator3459.2.2.59Frequency Band Indicator345		•	
9.2.2.50AUE Support Of Dedicated Pilots For Channel Estimation			
9.2.2.50BUE Suport Of Dedicated Pilots For Channel Estimation Of HS-DSCH3449.2.2.51UL/DL Compressed Mode Selection3449.2.2.52UL DPCCH Slot Format3449.2.2.53UL DPDCH Indicator for E-DCH operation3449.2.2.53UL Scrambling Code3449.2.2.54Uplink Delta SIR3459.2.2.55Uplink Delta SIR After3459.2.2.56DPC Mode Change Support Indicator3459.2.2.57HARQ Preamble Mode3459.2.2.58HARQ Preamble Mode Activation Indicator3459.2.2.59Frequency Band Indicator345			
9.2.2.51UL/DL Compressed Mode Selection3449.2.2.52UL DPCCH Slot Format3449.2.2.52AUL DPDCH Indicator for E-DCH operation3449.2.2.53UL Scrambling Code3449.2.2.54Uplink Delta SIR3459.2.2.55Uplink Delta SIR After3459.2.2.56DPC Mode Change Support Indicator3459.2.2.57HARQ Preamble Mode3459.2.2.58HARQ Preamble Mode Activation Indicator3459.2.2.59Frequency Band Indicator345		**	
9.2.2.52UL DPCCH Slot Format3449.2.2.52AUL DPDCH Indicator for E-DCH operation3449.2.2.53UL Scrambling Code3449.2.2.54Uplink Delta SIR3459.2.2.55Uplink Delta SIR After3459.2.2.56DPC Mode Change Support Indicator3459.2.2.57HARQ Preamble Mode3459.2.2.58HARQ Preamble Mode Activation Indicator3459.2.2.59Frequency Band Indicator345		**	
9.2.2.52AUL DPDCH Indicator for E-DCH operation	9.2.2.52		
9.2.2.54Uplink Delta SIR	9.2.2.52A		
9.2.2.54Uplink Delta SIR	9.2.2.53	1	
9.2.2.56DPC Mode Change Support Indicator	9.2.2.54	Uplink Delta SIR	
9.2.2.57HARQ Preamble Mode3459.2.2.58HARQ Preamble Mode Activation Indicator3459.2.2.59Frequency Band Indicator345	9.2.2.55	Uplink Delta SIR After	
9.2.2.58HARQ Preamble Mode Activation Indicator3459.2.2.59Frequency Band Indicator345			
9.2.2.59 Frequency Band Indicator		HARQ Preamble Mode	
9.2.2.60 E-RGCH Release Indicator			
9.2.2.61 E-AGCH Power Offset			
9.2.2.62 E-RGCH Power Offset			
9.2.2.63 E-HICH Power Offset	9.2.2.63	E-HICH Power Offset	

9.2.2.64	E-RGCH 2-Index-Step Threshold	317
9.2.2.65	E-RGCH 2-Index-Step Threshold	
9.2.2.66	HARQ Info for E-DCH	
9.2.2.67	DCH Indicator For E-DCH-HSDPA Operation	
9.2.3	TDD Specific Parameters	
9.2.3.a	Alpha Value	
9.2.3.A	Block STTD Indicator	
9.2.3.1	Burst Type	
9.2.3.1a	Cell Capability Container TDD	
9.2.3.1b	Cell Capability Container TDD LCR	
9.2.3.2	CCTrCH ID	
9.2.3.2A	DCH TDD Information	
9.2.3.2B	DCH TDD Information Response	
9.2.3.2C	DL Timeslot Information	
9.2.3.2D	DL Time Slot ISCP Info	
9.2.3.2E	DL Timeslot Information LCR	
9.2.3.2F	DL Time Slot ISCP Info LCR	
9.2.3.3 9.2.3.3a	DPCH ID DSCH TDD Information	
9.2.3.3a 9.2.3.3aa	HS-DSCH TDD Information	
9.2.3.3aa 9.2.3.3ab	HS-DSCH TDD Information	
9.2.3.3ac	HS-DSCH TDD Information Response	
9.2.3.3ac 9.2.3.3ad	HS-SICH ID.	
9.2.3.3ae	DSCH ID	
9.2.3.3af	DSCH ID	
9.2.3.3ag	DSCH Flow Control Information	
9.2.3.3ah	DSCH-RNTI	
9.2.3.3A	Maximum Number of Timeslots	
9.2.3.3B	Maximum Number of UL Physical Channels per Timeslot	
9.2.3.3C	Maximum Number of DL Physical Channels	
9.2.3.3D	Maximum Number of DL Physical Channels per Timeslot	
9.2.3.4	Midamble Shift And Burst Type	
9.2.3.4A	Minimum Spreading Factor	
9.2.3.4B	IPDL TDD parameters	
9.2.3.4Bb	IPDL TDD parameters LCR	
9.2.3.4C	Midamble shift LCR	
9.2.3.4D	Neighbouring TDD Cell Information LCR	
9.2.3.5	Primary CCPCH RSCP	
9.2.3.5a	Primary CCPCH RSCP Delta	
9.2.3.5A	PRACH Midamble	
9.2.3.5B	RB Identity	
9.2.3.6 9.2.3.7	Repetition Length	
9.2.3.7 9.2.3.7A	Repetition Period.	
9.2.3.7A 9.2.3.7B	Rx Timing Deviation Secondary CCPCH Info TDD	
9.2.3.7Б 9.2.3.7С	Secondary CCPCH TDD Code Information	
9.2.3.7C 9.2.3.7D	Special Burst Scheduling	
9.2.3.7D 9.2.3.7E	Synchronisation Configuration	
9.2.3.7F	Secondary CCPCH Info TDD LCR	
9.2.3.7G	Secondary CCPCH TDD Code Information LCR.	
9.2.3.7H	Support of 8PSK	
9.2.3.7I	TDD ACK NACK Power Offset	
9.2.3.8	TDD Channelisation Code	
9.2.3.8a	TDD Channelisation Code LCR	
9.2.3.8A	TDD DPCH Offset	
9.2.3.8B	TDD DCHs To Modify	
9.2.3.8C	TDD DL Code Information	
9.2.3.8D	TDD DL Code Information LCR	
9.2.3.8E	TDD DL DPCH Time Slot Format LCR	
9.2.3.9	TDD Physical Channel Offset	
9.2.3.10	TDD TPC Downlink Step Size	
9.2.3.10a	TDD TPC Uplink Step Size	

9.2.3.10A TDD	UL Code Information	368
9.2.3.10B TDD	UL Code Information LCR	368
9.2.3.10C TDD	UL DPCH Time Slot Format LCR	368
9.2.3.11 TFC	I Coding	369
9.2.3.12 DL T	Timeslot ISCP	369
9.2.3.12a Time	e Slot LCR	369
9.2.3.12A Timi	ng Advance Applied	369
9.2.3.13 Tran	sport Format Management	369
9.2.3.13A UL T	Fimeslot ISCP	370
9.2.3.13B UL F	PhysCH SF Variation	370
9.2.3.13C UL T	Timeslot Information	370
9.2.3.13D UL 7	Time Slot ISCP Info	370
9.2.3.13E TST	D Indicator	371
9.2.3.13F TST	D Support Indicator	371
9.2.3.13Fa UE M	Measurement Hysteresis Time	371
9.2.3.13Fb UE N	Measurement Parameter Modification Allowed	371
9.2.3.13Fc UE N	Measurement Report Characteristics	371
	Measurement Threshold	
9.2.3.13Fe UE N	Measurement Timeslot Information HCR	373
9.2.3.13Ff UE N	Measurement Timeslot Information LCR	373
9.2.3.13Fg UE N	Measurement Time to Trigger	373
9.2.3.13Fh UE N	Measurement Type	373
	Measurement Value	
	Measurement Value Information	
	Fimeslot Information LCR	
9.2.3.13H UL T	Time Slot ISCP Info LCR	375
	nk Synchronisation Frequency	
9.2.3.13J Uplin	nk Synchronisation Step Size	376
	nk Timing Advance Control LCR	
9.2.3.14 USC	H ID	376
9.2.3.15 USC	H Information	376
	d Information Element Abstract Syntax (with ASN.1)	
	f Private Message Mechanism for Non-standard Use	
	ary Procedure Definitions	
	finitions	
	tion Element Definitions	
	n Definitions	
	t Definitions	
	er Definitions	
6	ansfer Syntax	
9.5 Timers		643
10 Handling of U	Inknown, Unforeseen and Erroneous Protocol Data	6/3
	Inknown, Unforeseen and Erfoneous Trotocor Data	
	ntax Error	
•	ntax Error	
•		
	ty Information	
	e Information	
	nprehended IE/IE Group	
	edure ID	
	of Message	
• •	Of Message	
	IE or IE Group	
	E Groups Received in Wrong Order or With Too Many Occurrences or Erroneously Present.	
	Error	
10.5 Exceptions.		
Annex A (normativ	re): Allocation and Pre-emption of Radio Links in the DRNS	650
	_	
	cation Information for a Radio Link	
A.1.1 Establishme	ent of a New Radio Link	030

3GPP TS 25.423 version 6.11.0 Release 6

A.1.2 Modification of an Existing Radio Link	
A.1.2 Mouncation of an Existing Radio Link	
A.2 Deriving Retention Information for a Radio Link	
A.3 The Allocation/Retention Process	
A.4 The Pre-emption Process	
Annex B (informative): Measurement Reporting	
Annex C (informative): Guidelines for Usage of the Criticality Diagnos	stics IE658
C.1 EXAMPLE MESSAGE Layout	
C.2 Example on a Received EXAMPLE MESSAGE	
C.3 Content of Criticality Diagnostics	
C.3.1 Example 1	
C.3.2 Example 2	
C.3.3 Example 3	
C.3.4 Example 4	
C.3.5 Example 5	
C.4 ASN.1 of EXAMPLE MESSAGE	
Annex D (normative): DRNS Behaviour at SRNC or RNSAP Signalli	ing Bearer Failure667
D.1 Detection of SRNC or RNSAP Signalling Bearer/Connection Failure	
D.1.1 Termination of all UE Contexts Related to a Specific SRNC	
D.1.2 Termination of Specific UE Context	
D.2 DRNC Actions at UE Context Termination	
Annex E (informative): Change History	668
History	

Foreword

This Technical Specification (TS) has been produced by the 3rd Generation Partnership Project (3GPP).

The contents of the present document are subject to continuing work within the TSG and may change following formal TSG approval. Should the TSG modify the contents of the present document, it will be re-released by the TSG with an identifying change of release date and an increase in version number as follows:

Version x.y.z

where:

- x the first digit:
 - 1 presented to TSG for information;
 - 2 presented to TSG for approval;
 - 3 or greater indicates TSG approved document under change control.
- y the second digit is incremented for all changes of substance, i.e. technical enhancements, corrections, updates, etc.
- z the third digit is incremented when editorial only changes have been incorporated in the document.

1 Scope

The present document specifies the radio network layer signalling procedures of the control plane between RNCs in UTRAN, between RNC in UTRAN and BSS in GERAN Iu mode and between BSSs in GERAN Iu mode.

2 References

The following documents contain provisions which, through reference in this text, constitute provisions of the present document.

- References are either specific (identified by date of publication, edition number, version number, etc.) or non-specific.
- For a specific reference, subsequent revisions do not apply.
- For a non-specific reference, the latest version applies. In the case of a reference to a 3GPP document (including a GSM document), a non-specific reference implicitly refers to the latest version of that document *in the same Release as the present document*.
- [1] 3GPP TS 23.003: "Numbering, addressing and identification".
- [2] 3GPP TS 25.413: "UTRAN Iu Interface RANAP Signalling".
- [3] 3GPP TS 25.426: "UTRAN Iur and Iub Interface Data Transport & Transport Layer Signalling for DCH Data Streams".
- [4] 3GPP TS 25.427: "UTRAN Iur and Iub Interface User Plane Protocols for DCH Data Streams".
- [5] 3GPP TS 25.435: "UTRAN Iub interface User Plane Protocols for Common Transport Channel Data Streams".
- [6] 3GPP TS 25.104: "UTRA (BS) FDD; Radio transmission and Reception".
- [7] 3GPP TS 25.105: "UTRA (BS) TDD; Radio Transmission and Reception".
- [8] 3GPP TS 25.211: "Physical Channels and Mapping of Transport Channels onto Physical Channels (FDD)".
- [9] 3GPP TS 25.212: "Multiplexing and Channel Coding (FDD)".
- [10] 3GPP TS 25.214: "Physical Layer Procedures (FDD)".
- [11] 3GPP TS 25.215: "Physical Layer Measurements (FDD)".
- [12] 3GPP TS 25.221: "Physical Channels and Mapping of Transport Channels onto Physical Channels (TDD)".
- [13] 3GPP TS 25.223: "Spreading and Modulation (TDD)".
- [14] 3GPP TS 25.225: "Physical Layer Measurements (TDD)".
- [15] 3GPP TS 25.304: "UE Procedures in Idle Mode"
- [16] 3GPP TS 25.331: "RRC Protocol Specification".
- [17] 3GPP TS 25.402: "Synchronisation in UTRAN, Stage 2".
- [18] ITU-T Recommendation X.680 (07/2002): "Information technology Abstract Syntax Notation One (ASN.1): Specification of basic notation".
- [19] ITU-T Recommendation X.681 (07/2002): "Information technology Abstract Syntax Notation One (ASN.1): Information object specification".

- [20] ITU-T Recommendation X.691 (07/2002): "Information technology ASN.1 encoding rules Specification of Packed Encoding Rules (PER)".
- [21] 3GPP TS 25.213: "Spreading and modulation (FDD)".
- [22] 3GPP TS 25.224: "Physical Layer Procedures (TDD)".
- [23] 3GPP TS 25.133: "Requirements for support of Radio Resource management (FDD)".
- [24] 3GPP TS 25.123: "Requirements for support of Radio Resource management (TDD)".
- [25] 3GPP TS 23.032: "Universal Graphical Area Description (GAD)".
- [26] 3GPP TS 25.302: "Services Provided by the Physical Layer".
- [27] 3GPP TS 25.213: "Spreading and modulation (FDD)".
- [28] 3GPP TR 25.921: "Guidelines and Principles for Protocol Description and Error Handling".
- [29] GSM TS 05.05: "Digital cellular telecommunications system (Phase 2+); Radio transmission and reception".
- [30] ICD-GPS-200: "Navstar GPS Space Segment/Navigation User Interface".
- [31] RTCM-SC104: "RTCM Recommended Standards for Differential GNSS Service (v.2.2)".
- [32] 3GPP TS 25.425: "UTRAN Iur and Iub Interface User Plane Protocols for Common Transport Channel data streams ".
- [33] IETF RFC 2460 "Internet Protocol, Version 6 (IPv6) Specification".
- [34] IETF RFC 768 "User Datagram Protocol", (8/1980)
- [35] 3GPP TS 25.424: " UTRAN Iur Interface Data Transport & Transport Signalling for Common Transport Channel Data Streams ".
- [36] 3GPP TS 44.118: "Mobile radio interface layer 3 specification; Radio Resource Control (RRC) Protocol Iu mode".
- [37] 3GPP TR 43.930: "Iur-g interface; Stage 2".
- [38] 3GPP TS 48.008: "Mobile-services Switching Centre Base Station System (MSC BSS) interface; Layer 3 specification".
- [39] 3GPP TS 43.051: "GSM/EGDE Radio Access Network; Overall description Stage 2".
- [40] 3GPP TS 25.401: "UTRAN Overall Description".
- [41] 3GPP TS 25.321: "MAC protocol specification".
- [42] 3GPP TS 25.306: "UE Radio Access capabilities".
- [43] 3GPP TS 25.101: "User Equipment (UE) radio transmission and reception (FDD)".
- [44] IETF RFC 2474 "Definition of the Differentiated Services Field (DS Field) in the IPv4 and IPv6 Headers".
- [45] IETF RFC 2475 "An Architecture for Differentiated Services".
- [46] 3GPP TS 25.222: "Multiplexing and Channel Coding (TDD)".
- [47] 3GPP TS 44.060: "General Packet Radio Service (GPRS); Mobile Station (MS) Base Station System (BSS) interface; Radio Link Control/Medium Access Control (RLC/MAC) protocol".
- [48] 3GPP TS 32.421: "Subscriber and equipment trace: Trace concepts and requirements".
- [49] 3GPP TS 32.422: "Subscriber and equipment trace: Trace control and Configuration Management".

- [50] 3GPP TS 25.346: "Introduction of the Multimedia Broadcast Multicast Service (MBMS) in the Radio Access Network (Stage-2) ".
- [51] 3GPP TS 23.246: "Multimedia Broadcast Multicast Service; Architecture and Functional Description".
- [52] 3GPP TS 25.309: "FDD Enhanced Uplink; Overall description; Stage 2".3Definitions, Symbols and Abbreviations

3 Definitions, Symbols and Abbreviations

3.1 Definitions

For the purposes of the present document, the following terms and definitions apply:

Elementary Procedure: RNSAP protocol consists of Elementary Procedures (EPs). An Elementary Procedure is a unit of interaction between two RNCs. An EP consists of an initiating message and possibly a response message. Two kinds of EPs are used:

- Class 1: Elementary Procedures with response (success or failure);
- Class 2: Elementary Procedures without response.

For Class 1 EPs, the types of responses can be as follows:

Successful

- A signalling message explicitly indicates that the elementary procedure has been successfully completed with the receipt of the response.

Unsuccessful

- A signalling message explicitly indicates that the EP failed.

Class 2 EPs are considered always successful.

Prepared Reconfiguration: A Prepared Reconfiguration exists when the Synchronised Radio Link Reconfiguration Preparation procedure has been completed successfully. The Prepared Reconfiguration does not exist anymore only after either of the procedures Synchronised Radio Link Reconfiguration Commit or Synchronised Radio Link Reconfiguration Cancellation has been completed. In particular, the Prepared Reconfiguration still exists if the object (e.g. Radio Link) concerned by the Synchronised Radio Link Reconfiguration (e.g. in the case of an HS-DSCH Setup) is removed, but the UE Context still exists.

UE Context: The UE Context contains the necessary information for the DRNC/DBSS to communicate with a specific UE. The UE Context is created by the Radio Link Setup procedure or by the Uplink Signalling Transfer procedure when the UE makes its first access in a cell controlled by the DRNS/DBSS. The UE Context is deleted by the Radio Link Deletion procedure, by the Common Transport Channel Resources Release procedure, or by the Downlink Signalling Transfer procedure when neither any Radio Links nor any common transport channels are established towards the concerned UE. The UE Context is identified by the SCCP Connection for messages using connection oriented mode of the signalling bearer and the D-RNTI for messages using connectionless mode of the signalling bearer, unless specified otherwise in the procedure text.

Distant RNC Context: The Distant RNC context is created by the first Common Measurement Initiation Procedure or Information Exchange Initiation Procedure initiated by one RNC/BSS and requested from another RNC/BSS. The Distant RNC Context is deleted after the Common Measurement Termination, the Common Measurement Failure, the Information Exchange Termination or the Information Exchange Failure procedure when there is no more Common Measurement and no more Information to be provided by the requested RNC/BSS to the requesting RNC/BSS. The Distant RNC Context is identified by an SCCP connection as, for common measurements and information exchange, only the connection oriented mode of the signalling bearer is used.

Signalling radio bearer 2: The signalling radio bearer 2 is used by the UE to access a GERAN cell in order to perform RRC procedures [36].

UE Link: see definition in [50].

URA Link: see definition in [50].

MBMS Bearer Service: see definition in [51].

MBMS session: see definition in [50].

MBMS session start: see definition in [50].

MBMS session stop: see definition in [50].

3.2 Symbols

Void.

3.3 Abbreviations

For the purposes of the present document, the following abbreviations apply:

A CDS	Assisted CDS
A-GPS ALCAP	Assisted-GPS
APN	Access Link Control Application Part Access Point Name
ASN.1	Abstract Syntax Notation One
BER	Bit Error Rate
BLER	Block Error Rate
BSS	Base Station Subsystem
CBSS	Controlling BSS
CCCH	Common Control Channel
CCPCH	Common Control Physical Channel
CCTrCH	Coded Composite Transport Channel
CFN	Connection Frame Number
C-ID	Cell Identifier
CM	Compressed Mode
CN	Core Network
CPICH	Common Pilot Channel
CRNC	Controlling RNC
DBSS	Drift BSS
C-RNTI	Cell Radio Network Temporary Identifier
CS	Circuit Switched
CTFC	Calculated Transport Format Combination DCH Dedicated Channel
DGPS	Differential GPS
DL	Downlink
DPC	Downlink Power Control
DPCCH	Dedicated Physical Control Channel
DPCH	Dedicated Physical Channel
DPDCH	Dedicated Physical Data Channel
DRNC	Drift RNC
DRNS	Drift RNS
D-RNTI	Drift Radio Network Temporary Identifier
DRX	Discontinuous Reception
DSCH	Downlink Shared Channel
Ec	Energy in single Code
E-DCH	Enhanced UL DCH
EDSCHPC	Enhanced Downlink Shared Channel Power Control
EP	Elementary Procedure
FACH	Forward Access Channel
FDD	Frequency Division Duplex
F-DPCH	Fractional DPCH
FN	Frame Number
FP	Frame Protocol

CEDAN	
GERAN	GSM EDGE Radio Access Network
GA	Geographical Area
GAI	Geographical Area Identifier
GPS	Global Positioning System
GRA	GERAN Registration Area
GSM	Global System Mobile
HSDPA	High Speed Downlink Packet Access
HW	Hardware
IB	Information Block
ID	Identity or Identifier
IE	Information Element
IMSI	International Mobile Subscriber Identity
IP	Internet Protocol
IPDL	Idle Period DownLink
ISCP	Interference Signal Code Power
LAC	Location Area Code
LCR	Low Chip Rate (1.28 Mcps)
LCS	Location Services
MAC	Medium Access Control
MBMS	Multimedia Broadcast Multicast Service
MS	Mobile Station
NACC	Network Assissted Cell Change
NAS	Non Access Stratum
No	Reference Noise
NRT	Non Real Time
O&M	Operation and Maintenance
P(-)CCPCH	Primary CCPCH
PCH	Paging Channel
OTD	Observed Time Difference
P(-)CPICH PCS	Primary CPICH Personal Communication Services
PDSCH	
PDU	Physical Downlink Shared Channel Protocol Data Unit
PhCH	Physical Channel
PICH	Paging Indication Channel
Pos	Position or Positioning
PRACH	Physical Random Access Channel
PTP	Point To Point
PTM	Point To Multipoint
PS	Packet Switched
QE	Quality Estimate
RAC	Routing Area Code
RACH	Random Access Channel
RAN	Radio Access Network
RANAP	Radio Access Network Application Part
RB	Radio Bearer
RL	Radio Link
RLC	Radio Link Control
RLS	Radio Link Set
RM	Rate Matching
RNC	Radio Network Controller
RNS	Radio Network Subsystem
RNSAP	Radio Network Subsystem Application Part
RNTI	Radio Network Temporary Identifier
RRC	Radio Resource Control
RT	Real Time
RSCP	Received Signal Code Power
SBSS	Serving BSS
Rx	Receive or Reception
Sat	Satellite
SCCP	Signalling Connection Control Part
S(-)CCPCH	Secondary CCPCH
	-

SCH	Synchronisation Channel
SCTD	Space Code Transmit Diversity
SDU	Service Data Unit
SF	System Frame
SFN	System Frame Number
SHCCH	Shared Control Channel
SIR	Signal-to-Interference Ratio
SNA	Shared Network Area
SRB2	Signalling radio bearer 2
SRNC	Serving RNC
SRNC	Serving RNS
S-RNTI	Serving Radio Network Temporary Identifier
STTD	• • •
	Space Time Transmit Diversity
TDD	Time Division Duplex
TF	Transport Format
TFCI	Transport Format Combination Indicator
TFCS	Transport Format Combination Set
TFS	Transport Format Set
TGCFN	Transmission Gap Connection Frame Number
TMGI	Temporary Mobile Group Identity
ToAWE	Time of Arrival Window Endpoint
ToAWS	Time of Arrival Window Startpoint
TPC	Transmit Power Control
TrCH	Transport Channel
TS	Time Slot
TSG	Technical Specification Group
TSTD	Time Switched Transmit Diversity
TTI	Transmission Time Interval
TX	Transmit or Transmission
UARFCN	UTRA Absolute Radio Frequency Channel Number
UDP	User Datagram Protocol
UC-ID	UTRAN Cell Identifier
UE	User Equipment
UL	Uplink
UMTS	Universal Mobile Telecommunications System
URA	UTRAN Registration Area
U-RNTI	UTRAN Radio Network Temporary Identifier
USCH	Uplink Shared Channel
UTRA	Universal Terrestrial Radio Access
UTRAN	Universal Terrestrial Radio Access Network

4 General

4.1 Procedure Specification Principles

The principle for specifying the procedure logic is to specify the functional behaviour of the DRNC/CRNC exactly and completely. The SRNC functional behaviour is left unspecified. The Physical Channel Reconfiguration procedure, [TDD – the UE Measurement Initiation, the UE Measurement Reporting, UE Measurement Termination, UE Measurement Failure,] and the Reset procedure are an exception from this principle.

The following specification principles have been applied for the procedure text in subclause 8:

- The procedure text discriminates between:

1) Functionality which "shall" be executed

The procedure text indicates that the receiving node "shall" perform a certain function Y under a certain condition. If the receiving node supports procedure X but cannot perform functionality Y requested in the REQUEST message of a Class 1 EP, the receiving node shall respond with the message used to report unsuccessful outcome for this procedure, containing an appropriate cause value.

2) Functionality which "shall, if supported" be executed

The procedure text indicates that the receiving node "shall, if supported," perform a certain function Y under a certain condition. If the receiving node supports procedure X, but does not support functionality Y, the receiving node shall proceed with the execution of the EP, possibly informing the requesting node about the not supported functionality.

- Any required inclusion of an optional IE in a response message is explicitly indicated in the procedure text. If the procedure text does not explicitly indicate that an optional IE shall be included in a response message, the optional IE shall not be included. For requirements for including *Criticality Diagnostics* IE, see section 10. For examples on how to use the *Criticality Diagnostics* IE, see Annex C.

4.2 Forwards and Backwards Compatibility

The forwards and backwards compatibility of the protocol is assured by a mechanism in which all current and future messages, and IEs or groups of related IEs, include ID and criticality fields that are coded in a standard format that will not be changed in the future. These parts can always be decoded regardless of the standard version.

4.3 Source Signalling Address Handling

The sender of an RNSAP messages shall include the Source Signalling Address, i.e. the Signalling Address of the sending node.

4.4 Specification Notations

For the purposes of the present document, the following notations apply:

- [FDD] This tagging of a word indicates that the word preceding the tag "[FDD]" applies only to FDD. This tagging of a heading indicates that the heading preceding the tag "[FDD]" and the section following the heading applies only to FDD.
- [TDD] This tagging of a word indicates that the word preceding the tag "[TDD]" applies only to TDD, including 3.84Mcps TDD and 1.28Mcps TDD. This tagging of a heading indicates that the heading preceding the tag "[TDD]" and the section following the heading applies only to TDD, including 3.84Mcps TDD and 1.28Mcps TDD.
- [3.84Mcps TDD] This tagging of a word indicates that the word preceding the tag "[3.84Mcps TDD]" applies only to 3.84Mcps TDD. This tagging of a heading indicates that the heading preceding the tag "[3.84Mcps TDD]" and the section following the heading applies only to 3.84Mcps TDD.
- [1.28Mcps TDD] This tagging of a word indicates that the word preceding the tag "[1.28Mcps TDD]" applies only to 1.28Mcps TDD. This tagging of a heading indicates that the heading preceding the tag "[1.28Mcps TDD]" and the section following the heading applies only to 1.28Mcps TDD.
- [FDD ...]This tagging indicates that the enclosed text following the "[FDD " applies only to FDD.
Multiple sequential paragraphs applying only to FDD are enclosed separately to enable insertion of
TDD specific (or common) paragraphs between the FDD specific paragraphs.
- [TDD ...] This tagging indicates that the enclosed text following the "[TDD " applies only to TDD including 3.84Mcps TDD and 1.28Mcps TDD. Multiple sequential paragraphs applying only to TDD are enclosed separately to enable insertion of FDD specific (or common) paragraphs between the TDD specific paragraphs.
- [3.84Mcps TDD ...] This tagging indicates that the enclosed text following the "[3.84Mcps TDD " applies only to 3.84Mcps TDD. Multiple sequential paragraphs applying only to 3.84Mcps TDD are enclosed separately to enable insertion of FDD and TDD specific (or common) paragraphs between the 3.84Mcps TDD specific paragraphs.

[1.28Mcps TDD] This tagging indicates that the enclosed text following the "[1.28Mcps TDD - " applies only to 1.28Mcps TDD. Multiple sequential paragraphs applying only to 1.28Mcps TDD are enclosed separately to enable insertion of FDD and TDD specific (or common) paragraphs between the 1.28Mcps TDD specific paragraphs.
Procedure	When referring to an elementary procedure in the specification, the Procedure Name is written with the first letters in each word in upper case characters followed by the word "procedure", e.g. Radio Link Setup procedure.
Message	When referring to a message in the specification, the MESSAGE NAME is written with all letters in upper case characters followed by the word "message", e.g. RADIO LINK SETUP REQUEST message.
IE	When referring to an information element (IE) in the specification, the <i>Information Element Name</i> is written with the first letters in each word in upper case characters and all letters in Italic font followed by the abbreviation "IE", e.g. <i>Transport Format Set</i> IE.
Value of an IE	When referring to the value of an information element (IE) in the specification, the "Value" is written as it is specified in subclause 9.2 enclosed by quotation marks, e.g. "Abstract Syntax Error (Reject)".

5 RNSAP Services

5.1 RNSAP Procedure Modules

The Iur interface RNSAP procedures are divided into four modules as follows:

- 1. RNSAP Basic Mobility Procedures;
- 2. RNSAP Dedicated Procedures;
- 3. RNSAP Common Transport Channel Procedures;
- 4. RNSAP Global Procedures;
- 5. RNSAP MBMS Procedures.

The Basic Mobility Procedures module contains procedures used to handle the mobility within UTRAN, within GERAN and between UTRAN and GERAN.

The Dedicated Procedures module contains procedures that are used to handle DCHs, [FDD – F-DPCH,] [TDD – DSCHs, USCHs] and HS-DSCH between two RNSs. If procedures from this module are not used in a specific Iur, then the usage of DCH, [FDD – F-DPCH,] [TDD – DSCH, USCH] and HS-DSCH traffic between corresponding RNSs is not possible.

The Common Transport Channel Procedures module contains procedures that are used to control common transport channel data streams (excluding the DSCH, HS-DSCH and USCH) over Iur interface.

The Global Procedures module contains procedures that are not related to a specific UE. The procedures in this module are in contrast to the above modules involving two peer CRNCs/CBSSs.

The MBMS Procedures module contains procedures that are specific to MBMS and used for cases that cannot be handled by other modules.

5.2 Parallel Transactions

Unless explicitly indicated in the procedure specification, at any instance in time one protocol peer shall have a maximum of one ongoing RNSAP DCH procedure related to a certain UE.

6 Services Expected from Signalling Transport

The signalling transport shall provide two different service modes for the RNSAP.

- 1. Connection oriented data transfer service. This service is supported by a signalling connection between two RNCs. It shall be possible to dynamically establish and release signalling connections based on the need. Each active UE shall have its own signalling connection. The signalling connection shall provide in sequence delivery of RNSAP messages. RNSAP shall be notified if the signalling connection breaks.
- 2. Connectionless data transfer service. RNSAP shall be notified in case a RNSAP message did not reach the intended peer RNSAP entity.

7 Functions of RNSAP

The RNSAP protocol provides the following functions:

- Radio Link Management. This function allows the SRNC to manage radio links using dedicated resources in a DRNS;
- Physical Channel Reconfiguration. This function allows the DRNC to reallocate the physical channel resources for a Radio Link;
- Radio Link Supervision. This function allows the DRNC to report failures and restorations of a Radio Link;
- Compressed Mode Control [FDD]. This function allows the SRNC to control the usage of compressed mode within a DRNS;
- Measurements on Dedicated Resources. This function allows the SRNC to initiate measurements on dedicated resources in the DRNS. The function also allows the DRNC to report the result of the measurements;
- DL Power Drifting Correction [FDD]. This function allows the SRNC to adjust the DL power level of one or more Radio Links in order to avoid DL power drifting between the Radio Links;
- DCH Rate Control. This function allows the DRNC to limit the rate of each DCH configured for the Radio Link(s) of a UE in order to avoid congestion situations in a cell;
- CCCH Signalling Transfer. This function allows the SRNC and DRNC to pass information between the UE and the SRNC on a CCCH controlled by the DRNS;
- GERAN Signalling Transfer. This function allows the SBSS and DBSS, the SRNC and DBSS or the SBSS and DRNC to pass information between the UE/MS and the SRNC/SBSS on an SRB2/CCCH controlled by the DBSS/DRNC;
- Paging. This function allows the SRNC/SBSS to page a UE in a URA/GRA or a cell in the DRNS;
- Common Transport Channel Resources Management. This function allows the SRNC to utilise Common Transport Channel Resources within the DRNS;
- Relocation Execution. This function allows the SRNC/SBSS to finalise a Relocation previously prepared via other interfaces;
- Reporting of General Error Situations. This function allows reporting of general error situations, for which function specific error messages have not been defined.
- DL Power Timeslot Correction [TDD]. This function enables the DRNS to apply an individual offset to the transmission power in each timeslot according to the downlink interference level at the UE.
- Measurements on Common Resources. This function allows an RNC/BSS to request from another RNC/BSS to initiate measurements on Common Resources. The function also allows the requested RNC/BSS to report the result of the measurements.
- Information Exchange. This function allows an RNC to request from another RNC the transfer of information. The function also allows the requested RNC to report the requested information.

- Resetting the Iur. This function is used to completely or partly reset the Iur interface.
- UE Measurement Forwarding[TDD]. This function allows the DRNC to request and receive UE measurements from the SRNC.
- Tracing. This function allows the SRNC to activate or deactivate trace in a DRNC.
- MBMS UE Linking/De-linking. This function allows the SRNC to provide/update/remove the UE Link to/in/from the DRNC.
- MBMS URA Linking/De-linking. This function allows the SRNC to provide/update/remove the URA Link to/in/from the DRNC.
- MBMS Channel Type Indication. This function allows the DRNC to indicate to the SRNC the selected channel type for an MBMS bearer service within certain cells in the DRNS.
- MBMS Preferred Frequency Layer Indication. This function allows the DRNC to indicate to the SRNC the preferred frequency layer for an MBMS bearer service within certain cells in the DRNS.
- Direct Information Transfer. This function allows an RNC to transfer information to another RNC.

The mapping between the above functions and RNSAP elementary procedures is shown in the Table 1.

Function	Elementary Procedure(s)
Radio Link Management	a) Radio Link Setup
	b) Radio Link Addition
	c) Radio Link Deletion
	d) Unsynchronised Radio Link Reconfiguration
	e) Synchronised Radio Link Reconfiguration
	Preparation
	f) Synchronised Radio Link Reconfiguration
	Commit
	g) Synchronised Radio Link Reconfiguration
	Cancellation
	h) Radio Link Pre-emptioni) Radio Link
	Activation
	j) Radio Link Parameter Update
Physical Channel Reconfiguration	Physical Channel Reconfiguration
Radio Link Supervision	a) Radio Link Failure
·	b) Radio Link Restoration
Compressed Mode Control [FDD]	a) Radio Link Setup
	b) Radio Link Addition
	c) Compressed Mode Command
	d) Unsynchronised Radio Link Reconfiguration
	e) Synchronised Radio Link Reconfiguration
	Preparation
	f) Synchronised Radio Link Reconfiguration
	Commit
	g) Synchronised Radio Link Reconfiguration
	Cancellation
Measurements on Dedicated Resources	a) Dedicated Measurement Initiation
	b) Dedicated Measurement Reporting
	c) Dedicated Measurement Termination
	d) Dedicated Measurement Failure
DL Power Drifting Correction [FDD]	Downlink Power Control
DCH Rate Control	a) Radio Link Setup
	b) Radio Link Addition
	c) Unsynchronised Radio Link Reconfiguration
	d) Synchronised Radio Link Reconfiguration
	Preparation
CCCLL Circalling Transfer	e) Radio Link Congestion
CCCH Signalling Transfer	a) Uplink Signalling Transfer
CEDAN Sizzalling Transfer	b) Downlink Signalling Transfer
GERAN Signalling Transfer	a) GERAN Uplink Signalling Transfer b) Downlink Signalling Transfer
Deging	· · · · · · · · · · · · · · · · · · ·
Paging	Paging
Common Transport Channel Resources	a) Common Transport Channel Resources
Management	
	b) Common Transport Channel Resources Release
Relocation Execution	Release Relocation Commit
	Error Indication
Reporting of General Error Situations Measurements on Common Resources	a) Common Measurement Initiation
	,
	b) Common Measurement Reporting c) Common Measurement Termination
	d) Common Measurement Failure
Information Exchange	a) Information Exchange Initiation
Internation Exercise	b) Information Reporting
	c) Information Exchange Termination
	d) Information Exchange Failure
DL Power Timeslot Correction [TDD]	Downlink Power Timeslot Control
Reset	Reset
UE Measurement Forwarding[TDD]	a) UE Measurement Initiation
	b) UE Measurement Reporting
	c) UE Measurement Termination
	d) UE Measurement Failure
Trace	a) lur Invoke Trace
	b) Iur Deactivate Trace
	DI IUI DEALIVALE HALE

 Table 1: Mapping between functions and RNSAP elementary procedures

Function	Elementary Procedure(s)
MBMS UE Linking/De-linking	a) Common Transport Channel Resources
	Initiation
	b) Radio Link Setup
	c) Downlink Signalling Transfer
	d) MBMS Attach
	e) MBMS Detach
MBMS Channel Type Indication	a) Direct Information Transfer
	b) Uplink Signalling Transfer
	c) Radio Link Setup
	d) Radio Link Addition
	e) Common Transport Channel Resources
	Initiation
MBMS Preferred Frequency Layer Indication	a) Direct Information Transfer
	b) Radio Link Setup
	d) Radio Link Addition
MBMS URA Linking/De-linking	a) Downlink Signalling Transfer
	b) MBMS Attach
	c) MBMS Detach
Direct Information Transfer	a) Direct Information Transfer

7.1 RNSAP functions and elementary procedures for lur-g.

The functions and RNSAP elementary procedures, which are applicable on the Iur-g interface are shown in the Table 1A.

Table 1A: RNSAP elementary procedures applicable on the lur-g interface

Function	Elementary Procedure(s)
GERAN Signalling Transfer	a) GERAN Uplink Signalling Transfer
	b) Downlink Signalling Transfer
Paging	Paging
Relocation Execution	Relocation Commit
Reporting of General Error Situations	Error Indication
Measurements on Common Resources	a) Common Measurement Initiation
	b) Common Measurement Reporting
	c) Common Measurement Termination
	d) Common Measurement Failure
Information Exchange	a) Information Exchange Initiation
	b) Information Reporting
	c) Information Exchange Termination
	d) Information Exchange Failure

Note: In the connection with the functions related to the GERAN and UTRAN, the term RNC shall refer to RNC/BSS.

8 RNSAP Procedures

8.1 Elementary Procedures

In the following tables, all EPs are divided into Class 1 and Class 2 EPs.

Elementary	Initiating Message	Successful Outcome	Unsuccessful Outcome
Procedure		Response message	Response message
Radio Link Setup	RADIO LINK SETUP	RADIO LINK SETUP	RADIO LINK SETUP
	REQUEST	RESPONSE	FAILURE
Radio Link	RADIO LINK	RADIO LINK	RADIO LINK ADDITION
Addition	ADDITION REQUEST	ADDITION	FAILURE
		RESPONSE	
Radio Link	RADIO LINK	RADIO LINK	
Deletion	DELETION REQUEST	DELETION	
		RESPONSE	
Synchronised	RADIO LINK	RADIO LINK	RADIO LINK
Radio Link	RECONFIGURATION	RECONFIGURATION	RECONFIGURATION
Reconfiguration	PREPARE	READY	FAILURE
Preparation			
Unsynchronised	RADIO LINK	RADIO LINK	RADIO LINK
Radio Link	RECONFIGURATION	RECONFIGURATION	RECONFIGURATION
Reconfiguration	REQUEST	RESPONSE	FAILURE
Physical Channel	PHYSICAL CHANNEL	PHYSICAL CHANNEL	PHYSICAL CHANNEL
Reconfiguration	RECONFIGURATION	RECONFIGURATION	RECONFIGURATION
	REQUEST	COMMAND	FAILURE
Dedicated	DEDICATED	DEDICATED	DEDICATED
Measurement	MEASUREMENT	MEASUREMENT	MEASUREMENT
Initiation	INITIATION REQUEST	INITIATION	INITIATION FAILURE
		RESPONSE	
Common	COMMON	COMMON	COMMON TRANSPORT
Transport	TRANSPORT	TRANSPORT	CHANNEL RESOURCES
Channel	CHANNEL	CHANNEL	FAILURE
Resources	RESOURCES	RESOURCES	
Initialisation	REQUEST	RESPONSE	
Common	COMMON	COMMON	COMMON
Measurement	MEASUREMENT	MEASUREMENT	MEASUREMENT
Initiation	INITIATION REQUEST	INITIATION	INITIATION FAILURE
		RESPONSE	
Information	INFORMATION	INFORMATION	INFORMATION
Exchange	EXCHANGE	EXCHANGE	EXCHANGE INITIATION
Initiation	INITIATION REQUEST	INITIATION	FAILURE
		RESPONSE	
Reset	RESET REQUEST	RESET RESPONSE	
UE Measurement	UE MEASUREMENT	UE MEASUREMENT	UE MEASUREMENT
Initiation[TDD]	INITIATION REQUEST	INITIATION	INITIATION FAILURE
		RESPONSE	

Table 2: Class 1 E	lementary Procedures
--------------------	----------------------

Table 3: Class 2 Elementary Procedures

Elementary Procedure	Initiating Message
Uplink Signalling Transfer	UPLINK SIGNALLING TRANSFER
	INDICATION
GERAN Uplink Signalling Transfer	GERAN UPLINK SIGNALLING
	TRANSFER INDICATION
Downlink Signalling Transfer	DOWNLINK SIGNALLING
	TRANSFER REQUEST
Relocation Commit	RELOCATION COMMIT
Paging	PAGING REQUEST
Synchronised Radio Link	RADIO LINK RECONFIGURATION
Reconfiguration Commit	COMMIT
Synchronised Radio Link	RADIO LINK RECONFIGURATION
Reconfiguration Cancellation	CANCEL
Radio Link Failure	RADIO LINK FAILURE INDICATION
Radio Link Restoration	RADIO LINK RESTORE INDICATION
Dedicated Measurement Reporting	DEDICATED MEASUREMENT
	REPORT
Dedicated Measurement	DEDICATED MEASUREMENT
Termination	TERMINATION REQUEST
Dedicated Measurement Failure	DEDICATED MEASUREMENT
	FAILURE INDICATION

Elementary Procedure	Initiating Message
Downlink Power Control [FDD]	DL POWER CONTROL REQUEST
Compressed Mode Command [FDD]	COMPRESSED MODE COMMAND
Common Transport Channel	COMMON TRANSPORT CHANNEL
Resources Release	RESOURCES RELEASE REQUEST
Error Indication	ERROR INDICATION
Downlink Power Timeslot Control [TDD]	DL POWER TIMESLOT CONTROL REQUEST
Radio Link Pre-emption	RADIO LINK PREEMPTION REQUIRED INDICATION
Radio Link Congestion	RADIO LINK CONGESTION INDICATION
Common Measurement Reporting	COMMON MEASUREMENT REPORT
Common Measurement	COMMON MEASUREMENT
Termination	TERMINATION REQUEST
Common Measurement Failure	COMMON MEASUREMENT
	FAILURE INDICATION
Information Reporting	INFORMATION REPORT
Information Exchange Termination	INFORMATION EXCHANGE TERMINATION REQUEST
Information Exchange Failure	INFORMATION EXCHANGE
	FAILURE INDICATION
MBMS Attach	MBMS ATTACH COMMAND
MBMS Detach	MBMS DETACH COMMAND
Radio Link Parameter Update	RADIO LINK PARAMETER UPDATE
UE Measurement Reporting [TDD]	UE MEASUREMENT REPORT
UE Measurement Termination	UE MEASUREMENT TERMINATION
[TDD]	REQUEST
UE Measurement Failure [TDD]	UE MEASUREMENT FAILURE
lur Invoke Trace	IUR INVOKE TRACE
Iur Deactivate Trace	IUR DEACTIVATE TRACE
Direct Information Transfer	DIRECT INFORMATION TRANSFER

8.2 Basic Mobility Procedures

8.2.1 Uplink Signalling Transfer

8.2.1.1 General

The procedure is used by the DRNC to forward a Uu message received on the CCCH to the SRNC.

This procedure shall use the connectionless mode of the signalling bearer.

8.2.1.2 Successful Operation

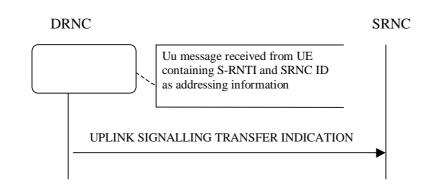


Figure 1: Uplink Signalling Transfer procedure, Successful Operation

When the DRNC receives an Uu message on the CCCH in which the UE addressing information is U-RNTI, i.e. S-RNTI and SRNC-ID, DRNC shall send the UPLINK SIGNALLING TRANSFER INDICATION message to the SRNC identified by the SRNC-ID received from the UE.

If at least one URA Identity is being broadcast in the cell where the Uu message was received (the accessed cell), the DRNC shall include a URA Identity for this cell in the *URA ID* IE, the *Multiple URAs Indicator* IE indicating whether or not multiple URA Identities are being broadcast in the accessed cell, and the RNC Identity of all other RNCs that are having at least one cell within the URA where the Uu message was received in the *URA Information* IE in the UPLINK SIGNALLING TRANSFER INDICATION message.

The DRNC shall include in the message the C-RNTI that it allocates to identify the UE in the radio interface in the accessed cell. If there is no valid C-RNTI for the UE in the accessed cell, the DRNS shall allocate a new C-RNTI for the UE. If the DRNS allocates a new C-RNTI it shall also release any C-RNTI previously allocated for the UE.

If the DRNS has any RACH and/or FACH resources allocated for the UE identified by the U-RNTI in another cell than the accessed cell in which the Mac SDU sizes, flow control settings (including credits) and/or transport bearer are different from those in the old cell, then the DRNS shall not include the *Common Transport Channel Resources Initialisation Not Required* IE in the UPLINK SIGNALLING TRANSFER INDICATION message. In addition the DRNS shall release these RACH and/or FACH resources in old cell.

If the DRNS has any RACH and/or FACH resources allocated for the UE identified by the U-RNTI in another cell than the accessed cell in which the Mac SDU sizes, flow control settings (including credits) and transport bearer are the same as in the old cell, there is no need for Common Transport Channel Resources Initialisation to be initiated. In that case, DRNC may include the *Common Transport Channel Resources Initialisation Not Required* IE in the UPLINK SIGNALLING TRANSFER INDICATION message. In addition, the DRNS shall move these RACH and/or FACH resources to the new cell. If no Common Transfer Channel Resources Initialisation procedure is executed, the currently applicable Mac SDU sizes, flow control settings (including credits) and transport bearer shall continue to be used while the UE is in the new cell.

If no context exists for this UE in the DRNC, the DRNC shall create a UE Context for this UE, allocate a D-RNTI for the UE Context, and include the *D-RNTI* IE and the identifiers for the CN CS Domain and CN PS Domain that the DRNC is connected to in the UPLINK SIGNALLING TRANSFER INDICATION message. These CN Domain Identifiers shall be based on the LAC and RAC respectively of the cell where the message was received from the UE.

Depending on local configuration in the DRNS, it may include the geographical co-ordinates of the cell, represented either by the *Cell GAI* IE or by the *Cell GA Additional Shapes* IE, in which the Uu message was received in the UPLINK SIGNALLING TRANSFER INDICATION message. If the DRNC includes the *Cell GA Additional Shapes* IE in the UPLINK SIGNALLING TRANSFER INDICATION message, it shall also include the *Cell GAI* IE.

[FDD - The DRNC shall include the *DPC Mode Change Support Indicator* IE in the UPLINK SIGNALLING TRANSFER INDICATION message if the accessed cell supports DPC mode change.]

The DRNC shall include [FDD - the *Cell Capability Container FDD* IE] [3.84Mcps TDD - the *Cell Capability Container TDD* IE] [1.28Mcps TDD - the *Cell Capability Container TDD* LCR IE] in the UPLINK SIGNALLING TRANSFER INDICATION message if the accessed cell supports any functionalities listed in [FDD - 9.2.2.D] [3.84Mcps TDD - 9.2.3.1a] [1.28Mcps TDD - 9.2.3.1b].

3GPP TS 25.423 version 6.11.0 Release 6

If available, the DRNC shall include the SNA Information IE for the concerned cell.

When receiving the *SNA Information* IE, the SRNC should use it to restrict cell access based on SNA information. See also [40] for a broader description of the SNA access control.

[FDD - The DRNC shall include the *Cell Portion ID* IE in the UPLINK SIGNALLING TRANSFER INDICATION message if available.]

If the *D-RNTI* IE is not to be included in the UPLINK SIGNALLING TRANSFER INDICATION message and the UE Link is currently stored in the UE Context in the DRNC, the DRNC shall assume that the UE changes the cell under which it camps in the DRNS (see ref. [50], section 5.1.6 on intra-DRNC cell change). In this case, if an MBMS session for some MBMS bearer services contained in the UE Link is ongoing in the cell identified by the *UC-ID* IE, the DRNC shall include in the *Active MBMS Bearer Service List* IE the *Transmission Mode* IE for each of these active MBMS bearer services.

If the CCCH message contains *Measurement results for monitored cells on non-used frequencies* IE in *Measured Result on RACH* IE, the DRNC may include in the UPLINK SIGNALLING TRANSFER INDICATION message the *Inter-frequency Cell List* IE for each of the measured inter-frequency cells. The order of cells in *Measurement results for monitored cells on non-used frequencies* IE in the CCCH message shall be preserved in *Inter-frequency Cell List* IE. If the *UL UARFCN* IE in the *Inter-frequency Cell List* IE is not present, the default duplex distance defined for the operating frequency band shall be used in the SRNC (see ref. [43]).

8.2.1.3 Abnormal Conditions

8.2.1A GERAN Uplink Signalling Transfer

8.2.1A.1 General

The procedure is used by the DBSS to forward an Um message received on the SRB2 to the SBSS/SRNC. The procedure is also used by the DRNC to forward a Uu message received on the CCCH to the SBSS.

This procedure shall use the connectionless mode of the signalling bearer.

8.2.1A.2 Successful Operation

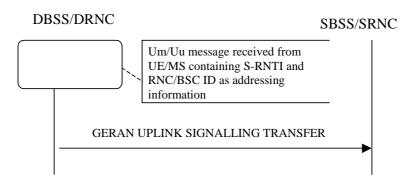


Figure 1A: GERAN Uplink Signalling Transfer procedure, Successful Operation

When the DBSS receives an Um message on the SRB2 in which the MS addressing information is G-RNTI, i.e. S-RNTI and BSC-ID, DBSS shall send the GERAN UPLINK SIGNALLING TRANSFER INDICATION message to the SBSS/SRNC identified by the BSC-ID received from the MS.

Alternatively, when the DRNC receives an Uu message on the CCCH in which the UE addressing information is U-RNTI, i.e. S-RNTI and SRNC-ID, and in which the SRNC-ID points to a GERAN BSS, the DRNC shall send the GERAN UPLINK SIGNALLING TRANSFER INDICATION message to the SBSS identified by SRNC-ID received from the UE.

If at least one GRA/URA Identity is being broadcast in the cell where the Um/Uu message was received (the accessed cell), the DBSS/DRNC shall include a GRA/URA Identity for this cell in the *URA ID* IE, the *Multiple URAs Indicator* IE indicating whether or not multiple GRA/URA Identities are being broadcast in the accessed cell, and the RNC/BSS Identity of all other RNC/BSSs that are having at least one cell within the GRA/URA where the Um/Uu message was received in the *URA Information* IE in the GERAN UPLINK SIGNALLING TRANSFER INDICATION message.

If no context exists for this UE/MS in the DBSS/DRNC, the DBSS/DRNC shall create a UE Context for this UE/MS, allocate a D-RNTI for the UE Context, and include the *D-RNTI* IE and the identifiers for the CN CS Domain and CN PS Domain that the DBSS/DRNC is connected to in the GERAN UPLINK SIGNALLING TRANSFER INDICATION message. These CN Domain Identifiers shall be based on the LAC and RAC respectively of the cell where the message was received from the UE/MS.

8.2.1A.3 Abnormal Conditions

-

8.2.2 Downlink Signalling Transfer

8.2.2.1 General

The procedure is used by the SRNC to request to the DRNC the transfer of a Uu message on the CCCH in a cell. When used, the procedure is in response to a received Uplink Signalling Transfer procedure.

This procedure shall use the connectionless mode of the signalling bearer.

8.2.2.1.1 Downlink Signalling Transfer for lur-g

The procedure is used by the SRNC/SBSS to request to the DBSS the transfer of an Um message on the SRB2 in a cell.

The procedure is used by the SBSS to request to the DRNC the transfer of a Uu message on the CCCH in a cell.

8.2.2.2 Successful Operation



Figure 2: Downlink Signalling Transfer procedure, Successful Operation

The procedure consists of the DOWNLINK SIGNALLING TRANSFER REQUEST message sent by the SRNC to the DRNC.

The message contains the Cell Identifier (C-ID) contained in the received UPLINK SIGNALLING TRANSFER INDICATION message and the D-RNTI.

Upon receipt of the message, the DRNC shall send the L3 Information on the CCCH in the cell indicated by the *C-ID* IE to the UE identified by the *D-RNTI* IE.

If the *D-RNTI Release Indication* IE is set to "Release D-RNTI" and the DRNS has no dedicated resources (DCH, [TDD - USCH and/or DSCH]) allocated for the UE, the DRNS shall release the D-RNTI, the UE Context and any RACH and FACH resources and any C-RNTI allocated to the UE Context upon receipt of the DOWNLINK SIGNALLING TRANSFER REQUEST message. If a UE Link is currently stored in the UE Context, the DRNC shall perform UE De-linking as specified in [50], section 5.1.6.

If the *D-RNTI Release Indication* IE is set to "Release D-RNTI" and the DRNS has dedicated resources allocated for the UE, the DRNS shall only release any RACH and FACH resources and any C-RNTI allocated to the UE Context upon receipt of the DOWNLINK SIGNALLING TRANSFER REQUEST message.

If the *MBMS Bearer Service List* IE is included and *URA-ID* IE is not included in the DOWNLINK SIGNALLING TRANSFER REQUEST message, the DRNC shall perform the UE Linking as specified in [50], section 5.1.6.

If the *MBMS Bearer Service List* IE is included and the *URA-ID* IE is included in the DOWNLINK SIGNALLING TRANSFER REQUEST message, the DRNC shall perform the URA Linking as specified in [50], section 5.1.10.

If the *MBMS Bearer Service List* IE is included and the *Old URA-ID* IE is included in the DOWNLINK SIGNALLING TRANSFER REQUEST message, the DRNC shall perform URA De-linking for the URA identified by the *Old URA-ID* IE as specified in [50], section 5.1.10.

8.2.2.2.1 Successful Operation for lur-g

The procedure consists of the DOWNLINK SIGNALLING TRANSFER REQUEST message sent by the SRNC/SBSS to the DBSS or by the SBSS to the DRNC.

The message contains the Cell Identifier (C-*ID*) contained in the received UPLINK SIGNALLING TRANSFER INDICATION message and the D-RNTI.

Upon receipt of the message, the DBSS shall send the L3 Information on the SRB2 in the cell indicated by the *C-ID* IE to the UE/MS identified by the *D-RNTI* IE.

Upon receipt of the message, the DRNC shall send the L3 Information on the CCCH in the cell indicated by the *C-ID* IE to the UE/MS identified by the *D-RNTI* IE.

8.2.2.3 Abnormal Conditions

If the user identified by the *D-RNTI* IE has already accessed another cell controlled by the DRNC than the cell identified by the *C-ID* IE in the DOWNLINK SIGNALLING TRANSFER REQUEST message, the message shall be ignored.

8.2.2.3.1 Abnormal Conditions for lur-g

If the user identified by the *D-RNTI* IE has already accessed another cell controlled by the DRNC/DBSS than the cell identified by the *C-ID* IE in the DOWNLINK SIGNALLING TRANSFER REQUEST message, the message shall be ignored.

If the DRNC receives from the SBSS the DOWNLINK SIGNALLING TRANSFER REQUEST message, in which the *D-RNTI Release Indication* IE is set to "not Release D-RNTI", the DRNC shall ignore this IE and release the D-RNTI.

If the DBSS receives from the SBSS/SRNC the DOWNLINK SIGNALLING TRANSFER REQUEST message, in which the *D-RNTI Release Indication* IE is set to "not Release D-RNTI", the DBSS shall ignore this IE and release the D-RNTI.

8.2.3 Relocation Commit

8.2.3.1 General

The Relocation Commit procedure is used by source RNC to execute the Relocation. This procedure supports the Relocation procedures described in [2].

This procedure shall use the signalling bearer mode specified below.

37

8.2.3.2 Successful Operation

Source RNC		Target RNC
	RELOCATION COMMIT	•

Figure 3: Relocation Commit procedure, Successful Operation

The source RNC sends the RELOCATION COMMIT message to the target RNC to request the target RNC to proceed with the Relocation. When the UE is utilising one or more radio links in the DRNC the message shall be sent using the connection oriented service of the signalling bearer and no further identification of the UE Context in the DRNC is required. If on the other hand, the UE is not utilising any radio link the message shall be sent using the connectionless service of the signalling bearer and the *D-RNTI* IE shall be included in the message to identify the UE Context in the DRNC.

Upon receipt of the RELOCATION COMMIT message from the source RNC the target RNC finalises the Relocation. If the message contains the transparent *RANAP Relocation Information* IE the target RNC shall use this information when finalising the Relocation.

8.2.3.2.1 Successful Operation for lur-g

The source RNC/BSS sends the RELOCATION COMMIT message to the target RNC/BSS to request the target RNC/BSS to proceed with the Relocation.

The message shall be sent using the connectionless service of the signalling bearer and the *D*-*RNTI* IE shall be included in the message to identify the UE/MS context in the DBSS.

Upon receipt of the RELOCATION COMMIT message from the source RNC/BSS, the target RNC/BSS finalises the Relocation. If the message contains the transparent *RANAP Relocation Information* IE the target RNC/BSS shall use this information when finalising the Relocation.

8.2.3.3 Abnormal Conditions

-

8.2.4 Paging

8.2.4.1 General

This procedure is used by the SRNC to indicate to a CRNC that a UE shall be paged in a cell or URA that is under the control of the CRNC.

This procedure shall use the connectionless mode of the signalling bearer.

8.2.4.2 Successful Operation



Figure 4: Paging procedure, Successful Operation

The procedure is initiated with a PAGING REQUEST message sent from the SRNC to the CRNC.

If the message contains the *C-ID* IE, the CRNC shall page in the indicated cell. Alternatively, if the message contains the *URA-ID* IE, the CRNC shall page in all cells that it controls in the indicated URA.

If the PAGING REQUEST message includes the *CN Originated Page to Connected Mode UE* IE, the CRNC shall include the information contained in the *CN Originated Page to Connected Mode UE* IE when paging the UE.

The CRNC shall calculate the Paging Occasions from the *IMSI* IE and the *DRX Cycle Length Coefficient* IE according to specification in ref. [15] and apply transmission on PICH and PCH accordingly.

8.2.4.2.1 Successful Operation for lur-g

The procedure is initiated with a PAGING REQUEST message sent from the SBSS to the CRNC/CBSS or from the SRNC to the CBSS.

If the message contains the URA-ID IE, the CRNC/CBSS shall page in all cells that it controls in the indicated URA/GRA.

If the PAGING REQUEST message includes the *CN Originated Page to Connected Mode UE* IE, the CRNC/CBSS shall include the information contained in the *CN Originated Page to Connected Mode UE* IE when paging the UE.

The CBSS shall calculate the Paging Occasions from the *IMSI* IE and the *GERAN DRX Cycle Length Coefficient* IE according to specification in ref. [36] and apply transmission on PCCCH or PACCH accordingly.

8.2.4.3 Abnormal Conditions

8.2.4.3.1 Abnormal Conditions for lur-g

If the DRNC receives a PAGING REQUEST message from the SBSS, which contains the *C-ID* IE, the message shall be ignored.

If the DBSS receives a PAGING REQUEST message from the SBSS/SRNC, which contains the *C-ID* IE, the message shall be ignored.

8.3 Dedicated Procedures

8.3.1 Radio Link Setup

8.3.1.1 General

This procedure is used for establishing the necessary resources in the DRNS for one or more radio links.

The connection-oriented service of the signalling bearer shall be established in conjunction with this procedure.

8.3.1.2 Successful Operation

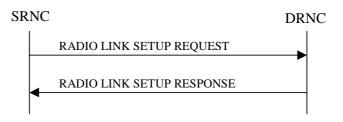


Figure 5: Radio Link Setup procedure: Successful Operation

When the SRNC makes an algorithmic decision to add the first cell or set of cells from a DRNS to the active set of a specific UE-UTRAN connection, the RADIO LINK SETUP REQUEST message is sent to the corresponding DRNC to request establishment of the radio link(s). The Radio Link Setup procedure is initiated with this RADIO LINK SETUP REQUEST message sent from the SRNC to the DRNC.

39

Upon receipt of the RADIO LINK SETUP REQUEST message, the DRNS shall reserve the necessary resources and configure the new RL(s) according to the parameters given in the message. Unless specified below, the meaning of parameters is specified in other specifications.

The DRNS shall prioritise resource allocation for the RL(s) to be established according to Annex A.

If the RADIO LINK SETUP REQUEST message includes the *Allowed Queuing Time* IE the DRNS may queue the request for a time period not to exceed the value of the *Allowed Queuing Time* IE before starting to execute the request.

Transport Channels Handling:

DCH(s):

[TDD - If the *DCH Information* IE is present in the RADIO LINK SETUP REQUEST message, the DRNS shall configure the new DCHs according to the parameters given in the message.]

If the RADIO LINK SETUP REQUEST message includes a *DCH Information* IE with multiple *DCH Specific Info* IEs, then the DRNS shall treat the DCHs in the *DCH Information* IE as a set of co-ordinated DCHs.

If the *DCH Specific Info* IE includes the *Unidirectional DCH Indicator* IE set to "Uplink DCH only', the DRNS shall ignore the *Transport Format Set* IE for the downlink for this DCH. As a consequence this DCH is not included as a part of the downlink CCTrCH.

If the *DCH Specific Info* IE includes the *Unidirectional DCH Indicator* IE set to "Downlink DCH only', the DRNS shall ignore the *Transport Format Set* IE for the uplink for this DCH. As a consequence this DCH is not included as a part of the uplink CCTrCH.

[FDD - For each DCH which do not belong to a set of co-ordinated DCHs, and which includes a *QE-Selector* IE set to "selected", the DRNS shall use the Transport channel BER from that DCH for the QE in the UL data frames. If no Transport channel BER is available for the selected DCH, the DRNS shall use the Physical channel BER for the QE, ref. [4]. If the *QE-Selector* IE is set to "non-selected", the DRNS shall use the Physical channel BER for the QE in the UL data frames, ref. [4].]

For a set of co-ordinated DCHs, the DRNS shall use the Transport channel BER from the DCH with the *QE-Selector* IE set to "selected" for the QE in the UL data frames, ref. [4]. [FDD - If no Transport channel BER is available for the selected DCH, the DRNS shall use the Physical channel BER for the QE, ref. [4]. If all DCHs have *QE-Selector* IE set to "non-selected", the DRNS shall use the Physical channel BER for the QE, ref. [4].] [TDD - If no Transport channel BER is available for the selected DCH, the DRNS shall use the Physical channel BER for the QE, ref. [4].] [TDD - If no Transport channel BER is available for the selected DCH, the DRNS shall use 0 for the QE, ref. [4].]

The DRNS shall use the included *UL DCH FP Mode* IE for a DCH or a set of co-ordinated DCHs as the DCH FP Mode in the Uplink of the user plane for the DCH or the set of co-ordinated DCHs.

The DRNS shall use the included *ToAWS* IE for a DCH or a set of co-ordinated DCHs as the Time of Arrival Window Startpoint in the user plane for the DCH or the set of co-ordinated DCHs.

The DRNS shall use the included *ToAWE* IE for a DCH or a set of co-ordinated DCHs as the Time of Arrival Window Endpoint in the user plane for the DCH or the set of co-ordinated DCHs.

The *Frame Handling Priority* IE defines the priority level that should be used by the DRNS to prioritise between different frames of the data frames of the DCHs in the downlink on the radio interface in congestion situations once the new RL(s) have been activated.

The *Traffic Class* IE may be used to determine the transport bearer characteristics to apply between DRNC and Node B for the related DCH or set of co-ordinated DCHs. The DRNC should ignore the *Traffic Class* IE if the *TrCH Source Statistics Descriptor* IE indicates the value "RRC".

If the *TNL QoS* IE is included for a DCH or a set of co-ordinated DCHs and if ALCAP is not used, the *TNL QoS* IE may be used by the DRNS to determine the transport bearer characteristics to apply in the uplink for the related DCH or set of co-ordinated DCHs.

If the *DCH Information* IE contains a *DCH Specific Info* IE which includes the *Guaranteed Rate Information* IE, the DRNS shall treat the included IEs according to the following:

- If the *Guaranteed Rate Information* IE includes the *Guaranteed UL Rate* IE, the DRNS shall apply the Guaranteed Rate in the uplink of this DCH. The DRNS may decide to request the SRNC to limit the user rate of the uplink of the DCH at any point in time. The DRNS may request the SRNC to reduce the user rate of the uplink of the DCH below the guaranteed bit rate, however, whenever possible the DRNS should request the SRNC to only reduce the user rate between the maximum bit rate and the guaranteed bit rate. If the DCH Specific Info IE in the DCH Information IE does not include the *Guaranteed UL Rate* IE, the DRNS shall not limit the user rate of the uplink of the DCH.
- If the *Guaranteed Rate Information* IE includes the *Guaranteed DL Rate* IE, the DRNS shall apply the Guaranteed Rate in the downlink of this DCH. The DRNS may decide to request the SRNC to limit the user rate of the downlink of the DCH at any point in time. The DRNS may request the SRNC to reduce the user rate of the downlink of the DCH below the guaranteed bit rate, however, whenever possible the DRNS should request the SRNC to only reduce the user rate between the maximum bit rate and the guaranteed bit rate. If the *DCH Specific Info* IE in the *DCH Information* IE does not include the *Guaranteed DL Rate* IE, the DRNS shall not limit the user rate of the downlink of the DCH.

[TDD – DSCH(s)]:

[TDD – If the DSCH Information IE is included in the RADIO LINK SETUP REQUEST message, the DRNC shall establish the requested DSCHs. If the *Transport Layer Address* IE and *Binding ID* IE are included in the DSCH Information IE the DRNC may use the transport layer address and the binding identifier received from the SRNC when establishing a transport bearer for the DSCH. In addition, the DRNC shall send a valid set of DSCH Scheduling Priority IE and MAC-c/sh SDU Length IE parameters to the SRNC in the RADIO LINK SETUP RESPONSE message. If the PDSCH RL ID IE indicates a radio link in the DRNS, then the DRNC shall allocate a DSCH-RNTI to the UE Context and include the DSCH-RNTI IE in the RADIO LINK SETUP RESPONSE message.]

[TDD – If the *DSCH Information* IE is included in the RADIO LINK SETUP REQUEST message, the DRNS may use the *Traffic Class* IE to determine the transport bearer characteristics to apply between DRNC and Node B for the related DSCHs.]

[TDD – The DRNC shall include the *DSCH Initial Window Size* IE in the RADIO LINK SETUP RESPONSE message for each DSCH, if the DRNS allows the SRNC to start transmission of MAC-c/sh SDUs before the DRNS has allocated capacity on user plane as described in [32].]

[TDD - USCH(s)]:

[TDD - The DRNS shall use the list of RB Identities in the *RB Info* IE in the *USCH information* IE to map each *RB Identity* IE to the corresponding USCH. If the *Transport Layer Address* IE and *Binding ID* IE are included in the *USCH Information* IE the DRNC may use the transport layer address and the binding identifier received from the SRNC when establishing a transport bearer for the USCH.]

[TDD - If the USCH Information IE is included in the RADIO LINK SETUP REQUEST message, the DRNS may use the *Traffic Class* IE to determine the transport bearer characteristics to apply between DRNC and Node B for the related USCHs.]

[TDD - If the USCH Information IE is included in the RADIO LINK SETUP REQUEST message and contains the *TNL QoS* IE, and if ALCAP is not used, the DRNS may use the *TNL QoS* IE to determine the transport bearer characteristics to apply in the uplink for the related USCH.]

[TDD - If the USCH Information IE is included in the RADIO LINK SETUP REQUEST message, the DRNS shall establish the requested USCHs, and the DRNC shall provide the [3.84 Mcps TDD - USCH Information Response IE] [1.28 Mcps TDD - USCH Information Response LCR IE] in the RADIO LINK SETUP RESPONSE message.]

[TDD - CCTrCH Handling]:

[TDD - If the *UL CCTrCH Information* IE is present in the RADIO LINK SETUP REQUEST message, the DRNS shall configure the new UL CCTrCH(s) according to the parameters given in the message.]

[1.28Mcps TDD - If the *UL CCTrCH Information LCR* IE includes the *TDD TPC Uplink Step Size* IE, the DRNS shall configure the uplink TPC step size according to the parameters given in the message.]

[TDD - If the *DL CCTrCH Information* IE is present in the RADIO LINK SETUP REQUEST message, the DRNS shall configure the new DL CCTrCH(s) according to the parameters given in the message.]

[TDD - If the *TPC CCTrCH List* IE is present in the RADIO LINK SETUP REQUEST message, the DRNS shall configure the identified UL CCTrCHs with TPC according to the parameters given in the message.]

HS-DSCH:

If the HS-DSCH Information IE is present in the RADIO LINK SETUP REQUEST message, then:

- The DRNS shall setup the requested HS-PDSCH resources on the Serving HS-DSCH Radio Link indicated by the *HS-PDSCH RL ID* IE.
- The DRNC shall include the HARQ Memory Partitioning IE in the [FDD HS-DSCH FDD Information Response IE] [TDD – HS-DSCH TDD Information Response IE] in the RADIO LINK SETUP RESPONSE message.
- The DRNC shall allocate an HS-DSCH-RNTI to the UE Context and include the *HS-DSCH-RNTI* IE in the RADIO LINK SETUP RESPONSE message.
- The DRNC shall include in the RADIO LINK SETUP RESPONSE message the *Binding ID* IE and *Transport Layer Address* IE for establishment of transport bearer for every HS-DSCH MAC-d flow being established.
- If the RADIO LINK SETUP REQUEST message includes the *Transport Layer Address* IE and *Binding ID* IE in the *HS-DSCH Information* IE for an HS-DSCH MAC-d flow, then the DRNC may use the transport layer address and the binding identifier received from the SRNC when establishing a transport bearer for the concerned HS-DSCH MAC-d flow.
- The DRNS may use the *Traffic Class* IE for a specific HS-DSCH MAC-d flow to determine the transport bearer characteristics to apply between DRNC and Node B.
- If fields are to be included in the User Plane by the SRNC to handle TNL Congestion Control for HSDPA in the DRNS, then the DRNC shall include the *User Plane Congestion Fields Inclusion* IE in the *HS-DSCH Information Response* IE.
- If the RADIO LINK SETUP REQUEST message includes the *MAC-hs Guaranteed Bit Rate* IE for a Priority Queue in the *HS-DSCH MAC-d Flows Information* IE in the *HS-DSCH Information* IE, then the DRNS shall use this information to optimise MAC-hs scheduling decisions for the related HSDPA Priority Queue.
- If the RADIO LINK SETUP REQUEST message includes the *Discard Timer* IE for a Priority Queue in the *HS-DSCH MAC-d Flows Information* IE in the *HS-DSCH Information* IE, then the DRNS shall use this information to discard out-of-date MAC-hs SDUs from the related HSDPA Priority Queue.
- The DRNC shall include the HS-DSCH Initial Capacity Allocation IE in the [FDD HS-DSCH FDD Information Response IE] [TDD – HS-DSCH TDD Information Response IE] in the RADIO LINK SETUP RESPONSE message for every HS-DSCH MAC-d flow being established, if the DRNS allows the SRNC to start transmission of MAC-d PDUs before the DRNS has allocated capacity on user plane as described in [32].
- [FDD If the RADIO LINK SETUP REQUEST message includes the *HS-SCCH Power Offset* IE in the *HS-DSCH Information* IE, then the DRNS may use this value to determine the HS-SCCH power. The HS-SCCH Power Offset should be applied for any HS-SCCH transmission to this UE.]
- [FDD The DRNC shall include the *Measurement Power Offset* IE in the *HS-DSCH Information Response* IE in the RADIO LINK SETUP RESPONSE message.]
- [FDD The DRNS shall allocate HS-SCCH codes corresponding to the HS-DSCH and the DRNC shall include the HS-SCCH Specific Information Response IE in the HS-DSCH FDD Information Response IE in the RADIO LINK SETUP RESPONSE message.]
- [TDD The DRNS shall allocate HS-SCCH parameters corresponding to the HS-DSCH and the DRNC shall include the [3.84Mcps TDD *HS-SCCH Specific Information Response* IE] [1.28Mcps

TDD - *HS-SCCH Specific Information Response LCR* IE] in the *HS-DSCH TDD Information Response* IE in the RADIO LINK SETUP RESPONSE message.]

- [TDD The DRNC shall include the [3.84 Mcps TDD HS-PDSCH Timeslot Specific Information IE]
 [1.28 Mcps TDD HS-PDSCH Timeslot Specific Information LCR IE] in the HS-DSCH Information Response IE in the RADIO LINK SETUP RESPONSE message.]
- [FDD The DRNC shall include the *HS-PDSCH And HS-SCCH Scrambling Code* IE in the *HS-DSCH FDD Information Response* IE in the RADIO LINK SETUP RESPONSE message.]
- [FDD If the RADIO LINK SETUP REQUEST message includes the *HARQ Preamble Mode* IE in the *HS-DSCH Information* IE, then the DRNS shall use the indicated HARQ Preamble Mode as described in [10], if HS-DPCCH ACK/NACK preamble and postamble is supported. Then, in this case, if the mode 1 is applied, the DRNC shall include the *HARQ Preamble Mode Activation Indicator* IE in the *HS-DSCH Information Response* IE in the RADIO LINK SETUP RESPONSE message. If the *HARQ Preamble Mode* IE is not included or if the mode 0 is applied, then the DRNC shall not include the *HARQ Preamble Mode Activation Indicator* IE in the RADIO LINK SETUP RESPONSE message.]

[FDD - E-DCH:]

[FDD - If the *E-TFCS Information* IE in the *E-DPCH Information* IE contains the *E-DCH Minimum Set E-TFCI* IE the DRNS shall use the value for the related resource allocation operation.]

[FDD - If the *E-DCH FDD Information* IE is present in the RADIO LINK SETUP REQUEST message then:]

- [FDD The DRNS shall setup the requested E-DCH resources on the Radio Links indicated by the *E*-DCH *RL Indication* IE, set to "E-DCH", in the *RL Information* IE.]
- [FDD If the RADIO LINK SETUP REQUEST message includes the *HARQ Process Allocation For* 2ms Scheduled Transmission Grant IE, the DRNS shall use this information for the related resource allocation operation.]
- [FDD If the RADIO LINK SETUP REQUEST message includes the *Transport Layer Address* IE and *Binding ID* IE in the *RL specific E-DCH Information* IE for an E-DCH MAC-d flow, then the DRNC may use the transport layer address and the binding identifier received from the SRNC when establishing a transport bearer for the concerned E-DCH MAC-d flow.]
- [FDD The DRNS may use the *Traffic Class* IE for a specific E-DCH MAC-d flow to determine the transport bearer characteristics to apply between DRNC and Node B.]
- [FDD If the RADIO LINK SETUP REQUEST message includes the *MAC-es Guaranteed Bit Rate* IE in the *E-DCH Logical Channel Information* IE in the *E-DCH MAC-d Flow Specific Information* IE in the *E-DCH FDD Information* IE, then the DRNS shall use this information to optimise MAC-e scheduling decisions.]
- [FDD If the RADIO LINK SETUP REQUEST message includes the *E-DCH MAC-d Flow Multiplexing List* IE for an E-DCH MAC-d flow the DRNS shall use this information for the related resource allocation operation.]
- [FDD If in the RADIO LINK SETUP REQUEST message the E-DCH Grant Type is indicated as being 'E-DCH Non-Scheduled Transmission Grant' for an E-DCH MAC-d flow the DRNS shall assume non-scheduled grants being configured for that E-DCH MAC-d flow and shall use the information within the HARQ Process Allocation For 2ms Non-Scheduled Transmission Grant IE, if included, for the related resource allocation operation.]
- [FDD If in the RADIO LINK SETUP REQUEST message the E-DCH Grant Type is indicated as being 'E-DCH Scheduled Transmission Grant' for an E-DCH MAC-d flow the DRNS shall assume scheduled grants being configured for that E-DCH MAC-d flow.]
- [FDD If the *TNL QoS* IE is included for a E-DCH MAC-d flow and if ALCAP is not used, the *TNL QoS* IE may be used by the DRNS to determine the transport bearer characteristics to apply in the uplink for the related MAC-d flow.]

[FDD - The DRNC may include the E-AGCH and E-RGCH and E-HICH FDD Scrambling Code IE and shall include the E-RGCH and E-HICH Channelisation Code IE and the corresponding E-HICH Signature Sequence IE and the DRNC may include the corresponding E-RGCH Signature Sequence IE in the E-DCH FDD DL Control Channel Information IE in the RADIO LINK SETUP RESPONSE message, for every RL indicated by the E-DCH RL Indication IE, set to "E-DCH", in the RL Information IE.]

[FDD – If the RADIO LINK SETUP REQUEST message includes the *E-DCH ReferencePower Offset* IE, then the DRNS may use this value as a default HARQ power offset if it is not able to decode the MAC-e PDU and to determine the value of the actual HARQ power offset.]

- [FDD If the RADIO LINK SETUP REQUEST message contains the *Serving E-DCH RL* IE indicating that the Serving E-DCH RL is in this DRNS:]
 - [FDD The DRNS shall allocate a primary E-RNTI identifier or a secondary E-RNTI identifier or both and include these E-RNTI identifiers and the Channelisation Code of the corresponding E-AGCH in the *E-DCH FDD DL Control Channel Information* IE in the *RL Information Response* IE for the indicated RL in the RADIO LINK SETUP RESPONSE message.]
 - [FDD The DRNS may include the *Serving Grant Value* IE and *Primary/Secondary Grant Selector* IE in the RADIO LINK SETUP RESPONSE message for the initial grant for the serving E-DCH RL.]
 - [FDD If the E-DCH HARQ process allocation for 2ms TTI for scheduled and/or non-scheduled transmission shall be changed, the DRNS shall allocate resources according to the new/changed configuration and include the new/changed configuration in the *E-DCH FDD Information Response* IE in the RADIO LINK SETUP RESPONSE message.]
 - [FDD If a serving cell change is performed the RADIO LINK SETUP RESPONSE message may contain invalid data (see 9.2.2.4C).]
- [FDD If the RADIO LINK SETUP REQUEST message includes the Bundling Mode Indicator IE for a E-DCH MAC-d flow in the E-DCH MAC-d Flow Specific Information IE in the E-DCH FDD Information IE and the Bundling Mode Indicator IE is set to "Bundling" and the E-TTI IE is set to "2ms", then the DRNS shall use the bundling mode for the E-DCH UL data frames for the related MAC-d flow, otherwise the DRNS shall use the non-bundling mode for the E-DCH UL data frames for the related MAC-d flow.]
- [FDD If the RADIO LINK SETUP REQUEST message includes the *E-DCH Maximum Bitrate* IE for an E-DCH, the DRNS shall use this information for the related resource allocation operation, and when applicable, for E-DCH scheduling.]
- [FDD If the RADIO LINK SETUP REQUEST message includes the *E-DCH Processing Overload Level* IE, then if the DRNS could not decode the E-DPCCH/E-DPDCH for the last consecutive number of TTIs, indicated in the *E-DCH Processing Overload Level* IE, because of processing issue, the DRNS shall notify the SRNC by initiating the Radio Link Failure procedure.]
- [FDD If the RADIO LINK SETUP REQUEST message includes the *E-AGCH Power Offset* IE in the *RL Specific E-DCH Information* IE, then the DRNS may use this value to determine the E-AGCH power. The E-AGCH Power Offset should be applied for any E-AGCH transmission to this UE.]
- [FDD If the RADIO LINK SETUP REQUEST message includes the *E-RGCH Power Offset* IE in the *RL Specific E-DCH Information* IE, then the DRNS may use this value to determine the E-RGCH power for the RL. The E-RGCH Power Offset should be applied for any E-RGCH transmission to this UE.]
- [FDD If the RADIO LINK SETUP REQUEST message includes the *E-HICH Power Offset* IE in the *RL Specific E-DCH Information* IE, then the DRNS may use this value to determine the E-HICH power for the RL. The E-HICH Power Offset should be applied for any E-HICH transmission to this UE.]

[FDD - E-DCH -HS-DSCH]:

[FDD – If the RADIO LINK SETUP REQUEST message includes the *DCH Indicator For E-DCH-HSDPA Operation* IE, then the DRNS shall ignore the *DCH Information* IE in the RADIO LINK SETUP REQUEST message.]

Physical Channels Handling:

[FDD - Compressed Mode]:

[FDD - If the RADIO LINK SETUP REQUEST message includes the *Transmission Gap Pattern Sequence Information* IE, the DRNS shall store the information about the Transmission Gap Pattern Sequences to be used in the Compressed Mode Configuration. This Compressed Mode Configuration shall be valid in the DRNS until the next Compressed Mode Configuration is configured in the DRNS or the last Radio Link is deleted.]

[FDD - If the RADIO LINK SETUP REQUEST message includes the *Transmission Gap Pattern Sequence Information* IE and the *Active Pattern Sequence Information* IE, the DRNS shall use the information to activate the indicated Transmission Gap Pattern Sequence(s) in the new RL. The received *CM Configuration Change CFN* IE refers to latest passed CFN with that value. The DRNS shall treat the received *TGCFN* IEs as follows:]

- [FDD If any received *TGCFN* IE has the same value as the received *CM Configuration Change CFN* IE, the DRNS shall consider the concerned Transmission Gap Pattern Sequence as activated at that CFN.]
- [FDD If any received *TGCFN* IE does not have the same value as the received *CM Configuration Change CFN* IE but the first CFN after the CM Configuration Change CFN with a value equal to the *TGCFN* IE has already passed, the DRNS shall consider the concerned Transmission Gap Pattern Sequence as activated at that CFN.]
- [FDD For all other Transmission Gap Pattern Sequences included in the *Active Pattern Sequence Information* IE, the DRNS shall activate each Transmission Gap Pattern Sequence at the first CFN after the CM Configuration Change CFN with a value equal to the *TGCFN* IE for the Transmission Gap Pattern Sequence.]

[FDD - If the *Downlink Compressed Mode Method* IE in one or more Transmission Gap Pattern Sequence is set to "SF/2" in the RADIO LINK SETUP REQUEST message and the UE Context is configured to use DPCH in the downlink, the DRNS shall include the *Transmission Gap Pattern Sequence Scrambling Code Information* IE in the RADIO LINK SETUP RESPONSE message indicating for each DL Channelisation Code whether the alternative scrambling code shall be used or not.]

[FDD - If the RADIO LINK SETUP REQUEST message includes the *Transmission Gap Pattern Sequence Information* IE and the *Active Pattern Sequence Information* IE and the concerned UE Context is configured to use F-DPCH in the downlink, the DRNS shall ignore, when activating the Transmission Gap Pattern Sequence(s), the information provided by the *Downlink Compressed Mode Method* IE if included for the concerned Transmission Gap Pattern Sequence(s).]

[FDD - DL Code Information]:

[FDD - When more than one DL DPDCH are assigned per RL, the segmented physical channel shall be mapped on to DL DPDCHs according to [8]. When *p* number of DL DPDCHs are assigned to each RL, the first pair of DL Scrambling Code and FDD DL Channelisation Code Number corresponds to "*PhCH number 1*", the second to "*PhCH number 2*", and so on until the *p*th to "*PhCH number p*".]

[FDD – Phase Reference Handling]:

[FDD – If Primary CPICH is not to be used as a Phase Reference for this Radio Link, the DRNC shall include the *Primary CPICH Usage For Channel Estimation* IE set to the value "Primary CPICH shall not be used" in the RADIO LINK SETUP RESPONSE message.]

[FDD – If Secondary CPICH may be used as a Phase Reference for this Radio Link, the DRNC shall include the *Secondary CPICH Information* IE in the RADIO LINK SETUP RESPONSE message.]

[FDD – If the DRNC doesn"t include the *Secondary CPICH Information* IE in the RADIO LINK SETUP RESPONSE message, it shall not include the *Primary CPICH Usage For Channel Estimation* IE set to the value "Primary CPICH shall not be used" in the RADIO LINK SETUP RESPONSE message.]

General:

[FDD - If the *Propagation Delay* IE is included, the DRNS may use this information to speed up the detection of UL synchronisation on the Uu interface.]

[FDD - If the received *Limited Power Increase* IE is set to "Used", the DRNS shall, if supported, use Limited Power Increase according to ref. [10] subclause 5.2.1 for the inner loop DL power control.]

[TDD - If the RADIO LINK SETUP REQUEST message includes the *Maximum Number of DL Physical Channels per Timeslot* IE the DRNC shall take this value into account when allocating physical resources, otherwise the DRNC can assume that this UE capability is consistent with the other signalled UE capabilities.]

[1.28Mcps TDD - If the RADIO LINK SETUP REQUEST message includes the *Support for 8PSK* IE within the *DL Physical Channel Information* IE or *UL Physical Channel Information* IE, the DRNC shall take this into account in the specified direction when allocating physical resources, otherwise the DRNC can assume that this UE does not support 8PSK resource allocation.]

[FDD – If the RADIO LINK SETUP REQUEST message includes the *DL DPCH Information* IE, then the DRNS shall configure the concerned UE Context to use DPCH in the downlink, i.e. with a DL DPCCH and a DL DPDCH.]

[FDD – If the RADIO LINK SETUP REQUEST message includes the *F-DPCH Information* IE, then the DRNS shall configure the concerned UE Context to use F-DPCH in the downlink, i.e. with transmission of only the TPC field.]

[FDD - E-DPCH Handling:]

[FDD - If the UL DPDCH Indicator for E-DCH operation IE is included in the UL DPCH Information IE and set to "UL-DPDCH not present" the Min UL Channelisation Code Length IE, the Puncture Limit IE and the TFCS IE, within the UL DPCH Information IE shall be ignored.]

Radio Link Handling:

Diversity Combination Control:

[FDD - The *Diversity Control Field* IE indicates for each RL except for the first RL whether the DRNS shall combine the RL with any of the other RLs or not.]

- [FDD If the *Diversity Control Field* IE is set to "May" (be combined with another RL), the DRNS shall decide for any of the alternatives.]
- [FDD If the *Diversity Control Field* IE is set to "Must", the DRNS shall combine the RL with one of the other RL.]
- [FDD If the *Diversity Control Field* IE is set to "Must not", the DRNS shall not combine the RL with any other existing RL.]

[FDD - When an RL is to be combined, the DRNS shall choose which RL(s) to combine it with.]

[FDD - The *Diversity Control Field* IE is only applicable for DCHs, in case of E-DCH it shall always be assumed to be set to "May".]

[FDD - In the RADIO LINK SETUP RESPONSE message, the DRNC shall indicate for each RL with the Diversity Indication in the *RL Information Response* IE whether the RL is combined or not.]

- [FDD In case of not combining with a RL previously listed in the RADIO LINK SETUP RESPONSE message or for the first RL in the RADIO LINK SETUP RESPONSE message, the DRNC shall]
 - [FDD in case of requested DCHs, include in the *DCH Information Response* IE in the RADIO LINK SETUP RESPONSE message the *Binding ID* IE and *Transport Layer Address* IE for the transport bearer to be established for each DCH of this RL.]
 - [FDD in case of a requested E-DCH, include in the *E-DCH FDD Information Response* IE in the RADIO LINK SETUP RESPONSE message the *Binding ID* IE and the *Transport Layer Address* IE for the establishment of transport bearers for every E-DCH MAC-d flow being established.]

 [FDD - Otherwise in case of combining, the *RL ID* IE indicates (one of) the RL(s) previously listed in this RADIO LINK SETUP RESPONSE message with which the concerned RL is combined. In case of combining an E-DCH RL, one of the RLs previously listed in this RADIO LINK SETUP RESPONSE message including the *E-DCH FDD Information Response* IE shall be regarded as the RL with which the concerned E-DCH RL is combined.]

[TDD - The DRNC shall always include in the RADIO LINK SETUP RESPONSE message both the *Transport Layer Address* IE and the *Binding ID* IE for the transport bearer to be established for each DCH, DSCH and USCH of the RL.]

In the case of a set of co-ordinated DCHs requiring a new transport bearer the *Binding ID* IE and the *Transport Layer Address* IE shall be included in the RADIO LINK SETUP RESPONSE message for only one of the DCHs in the set of co-ordinated DCHs.

[FDD - Transmit Diversity]:

[FDD - If the cell in which the RL is being set up is capable to provide Close loop Tx diversity, the DRNC shall include the *Closed Loop Timing Adjustment Mode* IE in the RADIO LINK SETUP RESPONSE message indicating the configured Closed loop timing adjustment mode of the cell.]

[FDD - When the *Diversity Mode* IE is set to "STTD", or "Closed loop mode1", the DRNC shall activate/deactivate the Transmit Diversity for each Radio Link in accordance with the *Transmit Diversity Indicator* IE].

DL Power Control:

[FDD - If both the *Initial DL TX Power* IE and *Uplink SIR Target* IE are included in the message, the DRNS shall use the indicated DL TX Power and Uplink SIR Target as initial value. If the value of the *Initial DL TX Power* IE is outside the configured DL TX power range, the DRNS shall apply these constraints when setting the initial DL TX power. The DRNS shall also include the configured DL TX power range defined by *Maximum DL TX Power* IE and *Minimum DL TX Power* IE in the RADIO LINK SETUP RESPONSE message. The DRNS shall not transmit with a power higher than indicated by the *Maximum DL TX Power* IE or lower than indicated by the *Minimum DL TX Power* IE on any DL DPCH or on the F-DPCH of the RL except, if the UE Context is configured to use DPCH in the downlink, during compressed mode, when the δP_{curr} , as described in ref.[10] subclause 5.2.1.3, shall be added to the maximum DL power for the associated compressed frame.]

[FDD - If both the *Initial DL TX Power* and the *Uplink SIR Target* IEs are not included in the RADIO LINK SETUP REQUEST message, then DRNC shall determine the initial Uplink SIR Target and include it in the *Uplink SIR Target* IE in the RADIO LINK SETUP RESPONSE message.]

[TDD - The DRNC shall use the *Uplink SIR Target CCTrCH* IEs in the RADIO LINK SETUP RESPONSE message to indicate for any UL CCTrCH an Uplink SIR Target value in case this is deviating from the value included in the *Uplink SIR Target* IE specified for the Radio Link. If in any [3.84Mcps TDD - *UL CCTrCH Information* IE] [1.28Mcps TDD - *UL CCTrCH Information LCR* IE] the *Uplink SIR Target CCTrCH* IE is not included, the value of the *Uplink SIR Target* IE shall apply to the respective UL CCTrCH.]

[FDD - If the *Primary CPICH Ec/No* IE is present, the DRNC should use the indicated value when deciding the Initial DL TX Power. If the *Enhanced Primary CPICH Ec/No* IE is present, the DRNC should use the indicated value when deciding the Initial DL Tx Power.]

[TDD - If [3.84Mcps TDD - the *DL Time Slot ISCP Info* IE] [1.28Mcps TDD - the *DL Time Slot ISCP Info LCR* IE] is present, the DRNSshould use the indicated value when deciding the Initial DL TX Power for the Radio Link. The DRNS shall use the indicated DL Timeslot ISCP when determining the initial DL power per timeslot as specified in [22], i.e. it shall reduce the DL TX power in those downlink timeslots of the radio link where the interference is low, and increase the DL TX power in those timeslots where the interference is high, while keeping the total downlink power in the radio link unchanged.]

[TDD - If the *Primary CCPCH RSCP Delta* IE is included, the DRNS should assume that the reported value for Primary CCPCH RSCP is in the negative range as per [24], and the value is equal to the *Primary CCPCH RSCP Delta* IE. If the *Primary CCPCH RSCP Delta* IE is not included and the *Primary CCPCH RSCP* IE is included, the DRNS should assume that the reported value is in the non-negative range as per [24], and the value is equal to the *Primary CCPCH RSCP* IE. The DRNS should use the indicated value when deciding the Initial DL TX Power for the Radio Link.]

[3.84 Mcps TDD - The DL TX power upper and lower limit is configured in the following way: The DRNC shall include the *Maximum DL TX Power* IE and *Minimum DL TX Power* IE in the RADIO LINK SETUP RESPONSE message. If the maximum or minimum power needs to be different for particular DCH type CCTrCHs, the DRNC shall include the value(s) for that CCTrCH in the *CCTrCH Maximum DL TX Power* IE and *CCTrCH Minimum DL TX Power* IE. The DRNS shall not transmit with a higher power than indicated by the appropriate *Maximum DL TX Power* IE/*CCTrCH Maximum DL TX Power* IE or lower than indicated by the appropriate *Minimum DL TX Power* IE/*CCTrCH Minimum DL TX Power* IE on any DL DPCH within each CCTrCH of the RL.]

[1.28 Mcps TDD - The DL TX power upper and lower limit is configured in the following way: The DRNC shall include the *Maximum DL TX Power* IE and *Minimum DL TX Power* IE in the RADIO LINK SETUP RESPONSE message. If the maximum or minimum power needs to be different for particular timeslots within a DCH type CCTrCH, the DRNC shall include the value(s) for that timeslot in the *Maximum DL TX Power* IE and *Minimum DL TX Power* IE within the *DL Timeslot Information LCR* IE. The DRNS shall not transmit with a higher power than indicated by the appropriate *Maximum DL TX Power* IE or lower than indicated by the appropriate *Minimum DL TX Power* IE or any DL DPCH within each timeslot of the RL.]

[1.28McpsTDD - If the *TSTD Support Indicator* IE is present, the DRNS shall apply this information when configuring the transmit diversity for the new radio link.]

[FDD - The DRNS shall start any DL transmission using the indicated DL TX power level (if received) or the decided DL TX power level on each DL channelisation code or on the F-DPCH of a RL until UL synchronisation is achieved on the Uu interface for the concerned RLS or Power Balancing is activated. No inner loop power control or power balancing shall be performed during this period. The DL power shall then vary according to the inner loop power control (see ref.[10] subclause 5.2.1.2) and the power control procedure (see 8.3.15).]

[TDD - The DRNS shall start any DL transmission using the decided DL TX power level on each DL channelisation code and on each Time Slot of a RL until UL synchronisation is achieved on the Uu interface for the concerned RL. No inner loop power control shall be performed during this period. Then after UL synchronisation, the DL power shall vary according to the inner loop power control (see ref. [22] subclause 4.2.3.3).]

[FDD - If the received *Inner Loop DL PC Status* IE is set to "Active", the DRNS shall activate the inner loop DL power control for all RLs. If *Inner Loop DL PC Status* IE is set to "Inactive", the DRNS shall deactivate the inner loop DL power control for all RLs according to ref. [10].]

[FDD - If the *DPC Mode* IE is present in the RADIO LINK SETUP REQUEST message, the DRNC shall apply the DPC mode indicated in the message, and be prepared that the DPC mode may be changed during the lifetime of the RL. If the *DPC Mode* IE is not present in the RADIO LINK SETUP REQUEST message, DPC mode 0 shall be applied (see ref. [10]).]

[FDD - If the RADIO LINK SETUP REQUEST message includes the *DL Power Balancing Information* IE and the *Power Adjustment Type* IE is set to "Common" or "Individual", the DRNS shall activate the power balancing, if activation of power balancing by the RADIO LINK SETUP REQUEST message is supported, according to subclause 8.3.15, using the *DL Power Balancing Information* IE. If the DRNS starts the DL transmission and the activation of the power balancing at the same CFN, the initial power of the power balancing i.e. *P_{init}* shall be set to the power level indicated by the *Initial DL TX Power* IE (if received) or the decided DL TX power level on each DL channelisation code of a RL based on the *Primary CPICH Ec/No* IE or the *Enhanced Primary CPICH Ec/No* IE.]

[FDD - If activation of power balancing by the RADIO LINK SETUP REQUEST message is supported by the DRNS, the DRNC shall include the *DL Power Balancing Activation Indicator* IE in the *RL Information Response* IE in the RADIO LINK SETUP RESPONSE message.]

Neighbouring Cell Handling:

If there are UMTS neighbouring cell(s) to the cell in which a Radio Link was established then:

- The DRNC shall include in the RADIO LINK SETUP RESPONSE message the *Neighbouring FDD Cell Information* IE and/or *Neighbouring TDD Cell Information* IE in the *Neighbouring UMTS Cell Information* IE for each neighbouring FDD cell and/or TDD cell respectively. In addition, if the information is available, the DRNC shall include in the RADIO LINK SETUP RESPONSE message the *Frame Offset* IE, *Primary CPICH Power* IE, *Cell Individual Offset* IE, *STTD Support Indicator* IE, Closed Loop Model Support Indicator IE, Coverage Indicator IE, Antenna Co-location Indicator IE and HCS Prio IE in the Neighbouring FDD Cell Information IE, and the Frame Offset IE, Cell Individual Offset IE, DPCH Constant Value IE, the PCCPCH Power IE, Coverage Indicator IE, Antenna Co-location Indicator IE and HCS Prio IE in the Neighbouring TDD Cell Information IE or the Neighbouring TDD Cell Information LCR IE. If the Neighbouring TDD Cell Information IE includes the Sync Case IE for the set to "Case1", the DRNC shall include the Time Slot For SCH IE in the Neighbouring TDD Cell Information IE. If the Neighbouring TDD Cell Information IE includes Sync Case IE set to "Case2", the DRNC shall include the SCH Time Slot IE in the Neighbouring TDD Cell Information IE.

- If a UMTS neighbouring cell is not controlled by the same DRNC, the DRNC shall also include in the RADIO LINK SETUP RESPONSE message the CN PS Domain Identifier IE and/or CN CS Domain Identifier IE which are the identifiers of the CN nodes connected to the RNC controlling the UMTS neighbouring cell.
- If the information is available, the DRNC shall include in the RADIO LINK SETUP RESPONSE message the *DPC Mode Change Support Indicator* IE for each neighbour cell in the *Neighbouring FDD Cell Information* IE
- The DRNC shall include the *Cell Capability Container FDD* IE, the *Cell Capability Container TDD* IE and/or the *Cell Capability Container TDD LCR* IE if the DRNC is aware that the neighbouring cell supports any functionality listed in 9.2.2.D, 9.2.3.1a and 9.2.3.1b.
- For the UMTS neighbouring cells which are controlled by the DRNC, the DRNC shall report in the RADIO LINK SETUP RESPONSE message the restriction state of those cells, otherwise the *Restriction Statelindicator* IE may be absent. The DRNC shall include in the RADIO LINK SETUP RESPONSE message the *Restriction Statelindicator* IE for the neighbouring cells which are controlled by the DRNC in the *Neighbouring FDD Cell Information* IE, the *Neighbouring TDD Cell Information* IE and the *Neighbouring TDD Cell Information LCR* IE.
- If available, the DRNC shall include the *SNA Information* IE for the concerned neighbouring cells in the *Neighbouring FDD Cell Information* IE, the *Neighbouring TDD Cell Information* IE and the *Neighbouring TDD Cell Information LCR* IE.
- If available, the DRNC shall include the *Frequency Band Indicator* IE for the concerned neighbouring cells in the *Neighbouring FDD Cell Information* IE.

If there are GSM neighbouring cells to the cell(s) where a radio link is established, the DRNC shall include in the RADIO LINK SETUP RESPONSE message the *Neighbouring GSM Cell Information* IE for each of the GSM neighbouring cells. If available the DRNC shall include in the RADIO LINK SETUP RESPONSE message the *Cell Individual Offset* IE, and if the *Cell Individual Offset* IE alone cannot represent the value of the offset, the DRNC shall also include the *Extended GSM Cell Individual Offset* IE in the *Neighbouring GSM Cell Information* IE. If available the DRNC shall also include in the RADIO LINK SETUP RESPONSE message the *Coverage Indicator* IE, *Antenna Co-location Indicator* IE and *HCS Prio* IE in the *Neighbouring GSM Cell Information* IE. If available, the DRNC shall also include the *SNA Information* IE for the concerned neighbouring cells in the *Neighbouring GSM Cell Information* IE.

When receiving the *SNA Information* IE in the RADIO LINK SETUP RESPONSE message, the SRNC should use it to restrict cell access based on SNA information. See also [40] for a broader description of the SNA access control.

If there are GERAN neighbouring cells to the cell(s) where a radio link is established, the DRNC shall include the *GERAN Cell Capability* IE in the *Neighbouring GSM Cell Information* IE that is included in the RADIO LINK SETUP RESPONSE message for each of the GERAN cells.

If there are GERAN Iu-mode neighbouring cells to the cell(s) where a radio link is established, the DRNC shall include, if available, the *GERAN Classmark* IE in the *Neighbouring GSM Cell Information* IE that is included in the RADIO LINK SETUP RESPONSE message for each of the GERAN Iu-mode neighbouring cells. Ref. [39] defines when the transmission of the *GERAN Classmark* IE will be required at the initiation of the Relocation Preparation procedure.

[1.28Mcps TDD - Uplink Synchronisation Parameters LCR]:

[If the *Uplink Synchronisation Parameters LCR* IE is present, the DRNC shall use the indicated values of *Uplink synchronisation stepsize* IE and *Uplink synchronisation frequency* IE when evaluating the timing of the UL synchronisation.]

[1.28Mcps TDD - Uplink Timing Advance Control LCR]:

[1.28Mcps TDD - The DRNC shall include the *Uplink Timing Advance Control LCR* IE in the RADIO LINK SETUP RESPONSE message.]

MBMS Handling:

If the *MBMS Bearer Service List* IE is included in the RADIO LINK SETUP REQUEST message, the DRNC shall perform the UE Linking as specified in [50], section 5.1.6. If the UE Link is currently stored in the UE Context or the *MBMS Bearer Service List* IE is included in the RADIO LINK SETUP REQUEST message and if an MBMS session for some MBMS bearer services contained in the UE Link is ongoing in some of the cells identified by the *C-ID* IEs in the RADIO LINK SETUP REQUEST message, the DRNC shall include for each of these active MBMS bearer services in the *Active MBMS Bearer Service List* IE the *Transmission Mode* IE in the concerned *RL Information Response* IEs in the RADIO LINK SETUP RESPONSE message.

If the UE Link is currently stored in the UE Context or the *MBMS Bearer Service List* IE is included in the RADIO LINK SETUP REQUEST message and if an MBMS preferred frequency layer for some active MBMS bearer services contained in the UE Link is set in some of the cells identified by the *C-ID* IEs in the RADIO LINK SETUP REQUEST message, the DRNC shall include for each of these active MBMS bearer services in the *Active MBMS Bearer Service List* IE the *Preferred Frequency Layer* IE in the concerned *RL Information Response* IEs in the RADIO LINK SETUP REQUE Link SETUP RESPONSE message.

General:

If the RADIO LINK SETUP REQUEST message includes the *RL Specific DCH Information* IE, the DRNC may use the transport layer address and the binding identifier received from the SRNC when establishing a transport bearer for the DCH or the set of co-ordinated DCHs.

If no *D-RNTI* IE was included in the RADIO LINK SETUP REQUEST message, the DRNC shall include in the RADIO LINK SETUP RESPONSE message the *D-RNTI* IE, the *CN PS Domain Identifier* IE and/or the *CN CS Domain Identifier* IE for the CN domains (using LAC and RAC of the current cell) to which the DRNC is connected.

[FDD - If the *D-RNTI* IE was included in the RADIO LINK SETUP REQUEST message the DRNC shall include in the RADIO LINK SETUP RESPONSE message the *Primary Scrambling Code* IE, the *UL UARFCN* IE and the *DL UARFCN* IE.]

[TDD - If the *D*-*RNTI* IE was included in the RADIO LINK SETUP REQUEST message the DRNC shall include in the RADIO LINK SETUP RESPONSE message the *UARFCN* IE, the *Cell Parameter ID* IE and the *SCTD Indicator* IE.]

[3.84Mcps TDD - If the *D-RNTI* IE was included in the RADIO LINK SETUP REQUEST message the DRNC shall include in the RADIO LINK SETUP RESPONSE message the *Sync Case* IE and if the *Sync Case* IE is set to "Case 2", the DRNC shall also include the *SCH Time Slot* IE in the RADIO LINK SETUP RESPONSE message. If the included *Sync Case* IE is set to "Case1", the DRNC shall also include the *Time Slot* For SCH IE.]

[3.84Mcps TDD - The DRNC shall include the *Secondary CCPCH Info TDD* IE in the RADIO LINK SETUP RESPONSE message if at least one *DSCH Information Response* IE or *USCH Information Response* IE is included in the message and at least one DCH is configured for the radio link. The DRNC shall also include the *Secondary CCPCH Info TDD* IE in the RADIO LINK SETUP RESPONSE message if at least one *DSCH Information Response* IE or *USCH Information Response* IE is included in the message and the SHCCH messages for this radio link will be transmitted over a different secondary CCPCH than selected by the UE from system information.]

[1.28 Mcps TDD - The DRNC shall include the *Secondary CCPCH Info TDD LCR* IE in the RADIO LINK SETUP RESPONSE message if at least one *DSCH Information Response LCR* IE or *USCH Information Response LCR* IE is included in the message and at least one DCH is configured for the radio link. The DRNC shall also include the *Secondary CCPCH Info TDD LCR* IE in the RADIO LINK SETUP RESPONSE message if at least one *DSCH Information Response LCR* IE or *USCH Information Response* ICR IE or

LCR IE is included in the message and the SHCCH messages for this radio link will be transmitted over a different secondary CCPCH than selected by the UE from system information.]

For each Radio Link established in a cell in which at least one URA Identity is being broadcast, the DRNC shall include in the URA Information IE within the RADIO LINK SETUP RESPONSE message URA Information for this cell including the URA ID IE, the Multiple URAs Indicator IE indicating whether or not multiple URA Identities are being broadcast in the cell, and the RNC-ID IEsof all other RNCs that have at least one cell within the URA identified by the URA ID IE.

Depending on local configuration in the DRNS, the DRNC may include in the RADIO LINK SETUP RESPONSE message the *UTRAN Access Point Position* IE and the geographical co-ordinates of the cell, represented either by the *Cell GAI* IE or by the *Cell GA Additional Shapes* IE. If the DRNC includes the *Cell GA Additional Shapes* IE in the RADIO LINK SETUP RESPONSE message, it shall also include the *Cell GAI* IE.

If the DRNS need to limit the user rate in the uplink of a DCH due to congestion caused by the UL UTRAN Dynamic Resources (see subclause 9.2.1.79) when starting to utilise a new Radio Link, the DRNC shall include in the RADIO LINK SETUP RESPONSE message the *Allowed UL Rate* IE in the *DCH Information Response* IE for this Radio Link.

If the DRNS need to limit the user rate in the downlink of a DCH due to congestion caused by the DL UTRAN Dynamic Resources (see subclause 9.2.1.79) when starting to utilise a new Radio Link, the DRNC shall include in the RADIO LINK SETUP RESPONSE message the *Allowed DL Rate* IE in the *DCH Information Response* IE for this Radio Link.

If the *Permanent NAS UE Identity* IE is included in the RADIO LINK SETUP REQUEST message, the DRNS shall store the information for the considered UE Context for the life-time of the UE Context.

If the RADIO LINK SETUP REQUEST message includes the *Permanent NAS UE Identity* IE and a *C-ID* IE corresponding to a cell reserved for operator use, the DRNS shall use this information to determine whether it can set up a Radio Link on this cell or not for the considered UE Context.

If the HCS priority information is available in the DRNS, it shall include the *HCS Prio* IE for each of the established RLs in the RADIO LINK SETUP RESPONSE message.

The DRNS shall start receiving on the new RL(s) after the RLs are successfully established.

[FDD - If the RADIO LINK SETUP REQUEST message includes the *Cell Portion ID* IE, the DRNS shall use this information when it decides to use beamforming for the new RL.]

[FDD - If the RADIO LINK SETUP REQUEST message includes the *Initial DL DPCH Timing Adjustment Allowed* IE, then the DRNS may perform an initial DL DPCH Timing Adjustment (i.e. perform a timing advance or a timing delay with respect to the SFN timing) on a Radio Link. In this case, the DRNS shall include, for the concerned Radio Link(s), the *Initial DL DPCH Timing Adjustment* IE in the *Radio Link Information Response* IE in the RADIO LINK SETUP RESPONSE message.]

[FDD - Radio Link Set Handling]:

[FDD - The *First RLS Indicator* IE indicates if the concerned RL shall be considered part of the first RLS established towards this UE. The DRNS shall use the *First RLS Indicator* IE to determine the initial TPC pattern in the DL of the concerned RL and all RLs which are part of the same RLS, as described in [10], section 5.1.2.2.1.2.]

[FDD - For each RL not having a common generation of the TPC commands in the DL with another RL, the DRNS shall assign to the RL a unique value for the *RL Set ID* IE which uniquely identifies the RL as an RL Set within the UE Context. In case of E-DCH, the generation of E-HICH related information for RLs in different RL Set(s) shall not be common.]]

[FDD - For all RLs having a common generation of the TPC commands in the DL with another RL, the DRNS shall assign to each RL the same value for the *RL Set ID* IE which uniquely identifies these RLs as members of the same RL Set within the UE Context. In case of E-DCH, the generation of E-HICH related information for all RLs in a RL Set shall be common.]

[FDD -The UL oout-of-sync algorithm defined in ref. [10] shall, for each of the established RL Set(s), use the maximum value of the parameters N_OUTSYNC_IND and T_RLFAILURE that are configured in the cells supporting the radio links of the RL Set. The UL in-sync algorithm defined in [10] shall, for each of the established RL Set(s), use

the minimum value of the parameters N_INSYNC_IND that are configured in the cells supporting the radio links of the RL Set.]

[FDD - For all RLs having a common generation of E-RGCH information with another RL, or are candidates for a common generation of E-RGCH related information with another RL, when this DRNS would contain the E-DCH serving RL, the DRNS shall assign to each RL the same value for the *E-DCH RL Set ID* IE which uniquely identifies these RLs as members of the same E-DCH RL Set within the UE Context.]

Response Message:

Upon receipt of the RADIO LINK SETUP REQUEST message, the DRNS allocates the requested type of channelisation codes and other physical channel resources for each RL and assigns a binding identifier and a transport layer address for each DCH, for each set of co-ordinated DCHs [TDD - and for each DSCH and USCH]. This information shall be sent to the SRNC in the RADIO LINK SETUP RESPONSE message when all the RLs have been successfully established.

After sending the RADIO LINK SETUP RESPONSE message the DRNS shall continuously attempt to obtain UL synchronisation on the Uu interface and start reception on the new RL.

For each RL for which the *Delayed Activation* IE is not included in the RADIO LINK SETUP REQUEST message the DRNS shall:

- [FDD start transmission on the DL DPDCH(s) of the new RL as specified in ref. [4].]
- [TDD start transmission on the new RL immediately as specified in ref. [4].]

For each RL for which the *Delayed Activation* IE is included in the RADIO LINK SETUP REQUEST message, the DRNS shall:

- if the Delayed Activation IE indicates "Separate Indication":
 - not start any DL transmission for the concerned RL on the Uu interface;
- if the *Delayed Activation* IE indicates "CFN":
 - [FDD start transmission on the DL DPDCH(s) of the new RL as specified in ref. [4], however never before the CFN indicated in the *Activation CFN* IE.]
 - [TDD start transmission on the new RL at the CFN indicated in the *Activation CFN* IE as specified in ref. [4].]

8.3.1.3 Unsuccessful Operation

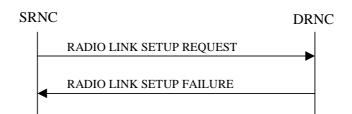


Figure 6: Radio Link Setup procedure: Unsuccessful Operation

If the establishment of at least one radio link is unsuccessful, the DRNC shall respond with a RADIO LINK SETUP FAILURE message. The DRNC shall include in the RADIO LINK SETUP FAILURE message a general *Cause* IE or a *Cause* IE for each failed radio link. The *Cause* IE indicates the reason for failure.

[FDD - If some radio links were established successfully, the DRNC shall indicate this in the RADIO LINK SETUP FAILURE message in the same way as in the RADIO LINK SETUP RESPONSE message.]

If the RADIO LINK SETUP REQUEST message includes a *C-ID* IE corresponding to a cell reserved for operator use and the *Permanent NAS UE Identity* IE is not present, the DRNC shall reject the procedure and send the RADIO LINK SETUP FAILURE message.

52

[FDD - If the RL identified by the *HS-PDSCH RL ID* IE is a radio link in the DRNS and this RL is successfully established, then the DRNC shall allocate a HS-DSCH-RNTI to the UE Context and include the *HS-DSCH-RNTI* IE and the *HS-DSCH FDD Information Response* IE in the RADIO LINK SETUP FAILURE message.]

Typical cause values are:

Radio Network Layer Causes:

- [FDD UL Scrambling Code Already in Use];
- DL Radio Resources not Available;
- UL Radio Resources not Available;
- [FDD Combining Resources not available];
- Combining not Supported
- Requested Configuration not Supported;
- Cell not Available;
- [FDD Requested Tx Diversity Mode not Supported];
- Power Level not Supported;
- Number of DL codes not supported;
- Number of UL codes not supported;
- Dedicated Transport Channel Type not Supported;
- DL Shared Channel Type not Supported;
- [TDD UL Shared Channel Type not Supported];
- [FDD UL Spreading Factor not Supported];
- [FDD DL Spreading Factor not Supported];
- CM not Supported;
- [FDD DPC mode change not Supported];
- Cell reserved for operator use;
- Delayed Activation not supported;
- [FDD E-DCH not supported];
- F-DPCH not supported.

Transport Layer Causes:

- Transport Resource Unavailable.

Miscellaneous Causes:

- Control Processing Overload;
- HW Failure;
- Not enough User Plane Processing Resources.

8.3.1.4 Abnormal Conditions

If the DRNC receives either an S-RNTI or a D-RNTI which already has RL(s) established the DRNC shall send the RADIO LINK SETUP FAILURE message to the SRNC, indicating the reason for failure.

[FDD - If the RADIO LINK SETUP REQUEST message includes the *Active Pattern Sequence Information* IE, but the *Transmission Gap Pattern Sequence Information* IE is not present, then the DRNC shall reject the procedure using the RADIO LINK SETUP FAILURE message.]

[FDD - If the RADIO LINK SETUP REQUEST message includes both the *Initial DL TX Power* IE and the *Primary CPICH Ec/No* IE or does not include either of these IEs, then the DRNC shall reject the procedure using the RADIO LINK SETUP FAILURE message.]

If more than one DCH of a set of co-ordinated DCHs has the *QE-Selector* IE set to "selected" [TDD - or no DCH of a set of co-ordinated DCHs has the *QE-Selector* IE set to "selected"] the DRNS shall reject the Radio Link Setup procedure and shall respond with a RADIO LINK SETUP FAILURE message.

[FDD - If only the *Initial DL TX Power* IE or the *Uplink SIR Target* IE is included in the RADIO LINK SETUP REQUEST message, then DRNC shall reject the Radio Link Setup procedure and shall respond with the RADIO LINK SETUP FAILURE message.]

If the RADIO LINK SETUP REQUEST message includes a *DCH Information* IE with multiple *DCH Specific Info* IEs, and if the DCHs in the *DCH Information* IE do not have the same *Transmission Time Interval* IE in the *Semi-static Transport Format Information* IE, then the DRNC shall reject the procedure using the RADIO LINK SETUP FAILURE message.

[FDD - If the RADIO LINK SETUP REQUEST message includes the *Enhanced Primary CPICH Ec/No* IE, but not the *Primary CPICH Ec/No* IE, then the DRNC shall reject the procedure using the RADIO LINK SETUP FAILURE message.]

If the RADIO LINK SETUP REQUEST message includes the *Transport Layer Address* IE and the *Binding ID* IE in the *RL Specific DCH Information* IE included in the *RL Information* IE for a specific RL and the *Diversity Control Field* IE is set to "Must", the DRNC shall reject the Radio Link Setup procedure and the DRNC shall respond with the RADIO LINK SETUP FAILURE message.

If the RADIO LINK SETUP REQUEST message includes the *Transport Layer Address* IE or the *Binding ID* IE, and not both are present for a transport bearer intended to be established, the DRNC shall reject the Radio Link Setup procedure and the DRNC shall respond with the RADIO LINK SETUP FAILURE message.

If the RADIO LINK SETUP REQUEST message includes an *HS-PDSCH RL-ID* IE not referring to one of the radio links to be established, the DRNC shall reject the procedure using the RADIO LINK SETUP FAILURE message.

If the RADIO LINK SETUP REQUEST message contains the *HS-DSCH Information* IE and if the Priority Queues associated with the same *HS-DSCH MAC-d Flow ID* IE have the same *Scheduling Priority Indicator* IE value, the DRNC shall reject the procedure using the RADIO LINK SETUP FAILURE message.

[FDD - If the RADIO LINK SETUP REQUEST message includes the *F-DPCH Information* IE and the *DL DPCH Information* IE, then the DRNS shall reject the procedure using the RADIO LINK SETUP FAILURE message.]

[FDD – If the RADIO LINK SETUP REQUEST message contains the *E-DCH RL Indication* IE set to "E-DCH", but does not contain the *E-DCH FDD Information* IE, or if the message contains the *E-DCH FDD Information* IE, but does not contain the *E-DCH RL Indication* IE set to "E-DCH", then the DRNC shall reject the procedure using the RADIO LINK SETUP FAILURE message.]

[FDD - If the RADIO LINK SETUP REQUEST message contains information which would configure a HS-DSCH Radio Link, but the Serving HS-DSCH Radio Link and the Serving E-DCH Radio Link are not in the same cell then the DRNC shall reject the procedure using the RADIO LINK SETUP FAILURE message.]

[FDD - If the RADIO LINK SETUP REQUEST message contains information which would configure an E-DCH Radio Link, but the Serving HS-DSCH Radio Link and the Serving E-DCH Radio Link are not in the same cell then the DRNC shall reject the procedure using the RADIO LINK SETUP FAILURE message.]

[FDD - If the RADIO LINK SETUP REQUEST message contains the *HS-PDSCH RL ID* IE and the *E-DPCH Information* IE which includes the *HS-DSCH Configured Indicator* IE set as "HS-DSCH not configured" then the DRNC shall reject the procedure using the RADIO LINK SETUP FAILURE message.] 54

8.3.2 Radio Link Addition

8.3.2.1 General

This procedure is used for establishing the necessary resources in the DRNS for one [FDD - or more] additional RLs towards a UE when there is already at least one RL established to the concerned UE via this DRNS.

This procedure shall use the signalling bearer connection for the relevant UE Context.

The Radio Link Addition procedure shall not be initiated if a Prepared Reconfiguration exists, as defined in subclause 3.1.

[TDD - The Radio Link Addition procedure serves to establish a new Radio Link with the DSCH and USCH included, if they existed before.]

8.3.2.2 Successful Operation




Figure 7: Radio Link Addition procedure: Successful Operation

The procedure is initiated with a RADIO LINK ADDITION REQUEST message sent from the SRNC to the DRNC.

Upon receipt, the DRNS shall reserve the necessary resources and configure the new RL(s) according to the parameters given in the message. Unless specified below, the meaning of parameters is specified in other specifications.

The DRNS shall prioritise resource allocation for the RL(s) to be established according to Annex A.

Transport Channel Handling:

[3.84 Mcps TDD - The DRNC shall include the *UL/DL DPCH Information* IE within the *UL/DL CCTrCH Information* IE for each CCTrCH that requires DPCHs.]

[1.28 Mcps TDD - The DRNC shall include the UL/DL DPCH Information LCR IE within the UL/DL CCTrCH Information LCR IE for each CCTrCH that requires DPCHs.]

[TDD - DSCH:]

[3.84 Mcps TDD - If the radio link to be added includes a DSCH, the DRNC shall include in the RADIO LINK ADDITION RESPONSE message a *DSCH Information Response* IE for each DSCH.]

[1.28 Mcps TDD - If the radio link to be added includes a DSCH, the DRNC shall include in the RADIO LINK ADDITION RESPONSE message a *DSCH Information Response LCR* IE for each DSCH.]

[TDD - USCH:]

[3.84 Mcps TDD - If the radio link to be added includes any USCHs, the DRNC shall include in the RADIO LINK ADDITION RESPONSE message a *USCH Information Response* IE for each USCH.]

[1.28 Mcps TDD - If the radio link to be added includes any USCHs, the DRNC shall include in the RADIO LINK ADDITION RESPONSE message a USCH Information Response LCR IE for each USCH.]

Physical Channels Handling:

[FDD -Compressed Mode]:

[FDD - If the RADIO LINK ADDITION REQUEST message includes the *Active Pattern Sequence Information* IE, the DRNS shall use the information to activate the indicated (all ongoing) Transmission Gap Pattern Sequence(s) in the new RL. The received *CM Configuration Change CFN* IE refers to the latest passed CFN with that value. The DRNS shall treat the received *TGCFN* IEs as follows:]

- [FDD If any received *TGCFN* IE has the same value as the received *CM Configuration Change CFN* IE, the DRNS shall consider the concerned Transmission Gap Pattern Sequence as activated at that CFN.]
- [FDD If any received *TGCFN* IE does not have the same value as the received *CM Configuration Change CFN* IE but the first CFN after the CM Configuration Change CFN with a value equal to the *TGCFN* IE has already passed, the DRNS shall consider the concerned Transmission Gap Pattern Sequence as activated at that CFN.]

- [FDD - For all other Transmission Gap Pattern Sequences included in the *Active Pattern Sequence Information* IE, the DRNS shall activate each Transmission Gap Pattern Sequence at the first CFN after the CM Configuration Change CFN with a value equal to the *TGCFN* IE for the Transmission Gap Pattern Sequence.]

[FDD - If the RADIO LINK ADDITION REQUEST message includes the *Active Pattern Sequence Information* IE and the concerned UE Context is configured to use F-DPCH in the downlink, the DRNS shall ignore, when activating the Transmission Gap Pattern Sequence(s), the downlink compressed mode method information, if existing, for the concerned Transmission Gap Pattern Sequence(s) in the Compressed Mode Configuration.]

[FDD - If the *Active Pattern Sequence Information* IE is not included, the DRNS shall not activate the ongoing compressed mode pattern in the new RLs, but the ongoing pattern in the existing RL shall be maintained.]

[FDD - If some Transmission Gap Pattern sequences using SF/2 method are initialised in the DRNS and the UE Context is configured to use DPCH in the downlink, the DRNC shall include the *Transmission Gap Pattern Sequence Scrambling Code Information* IE in the *DL Code Information* IE in the RADIO LINK ADDITION RESPONSE message to indicate the Scrambling code change method that it selects for each channelisation code.]

[FDD - DL Code Information]:

[FDD - When more than one DL DPDCH are assigned per RL, the segmented physical channel shall be mapped on to DL DPDCHs according to [8]. When *p* number of DL DPDCHs are assigned to each RL, the first pair of DL Scrambling Code and FDD DL Channelisation Code Number corresponds to "*PhCH number 1*", the second to "*PhCH number 2*", and so on until the *p*th to "*PhCH number p*".]

[TDD - CCTrCH Handling]:

[TDD - If the *UL CCTrCH Information* IE is present, the DRNS shall configure the new UL CCTrCH(s) according to the parameters given in the message.]

[1.28Mcps TDD - If the *UL CCTrCH Information* IE includes the *TDD TPC Uplink Step Size* IE, the DRNS shall configure the uplink TPC step size according to the parameters given in the message, otherwise it shall use the step size configured in other radio link.]

[TDD - If the *DL CCTrCH Information* IE is present, the DRNS shall configure the new DL CCTrCH(s) according to the parameters given in the message.]

[TDD - If the *DL CCTrCH Information* IE includes the *TDD TPC Downlink Step Size* IE, the DRNS shall configure the downlink TPC step size according to the parameters given in the message, otherwise it shall use the step size configured in other radio link.]

General:

[FDD - The DRNS shall use the provided Uplink SIR Target value as the current target for the inner-loop power control.]

Radio Link Handling:

Diversity Combination Control:

The *Diversity Control Field* IE indicates for each RL whether the DRNS shall combine the new RL with existing RL(s) or not on the Iur.

- If the *Diversity Control Field* IE is set to "May" (be combined with another RL), the DRNS shall decide for any of the alternatives.
- If the *Diversity Control Field* IE is set to "Must", the DRNS shall combine the RL with one of the other RL. When a new RL is to be combined the DRNS shall choose which RL(s) to combine it with.
- If the *Diversity Control Field* IE is set to "Must not", the DRNS shall not combine the RL with any other existing RL.

[FDD - The *Diversity Control Field* IE is only applicable for DCHs, in case of E-DCH it shall always be assumed to be set to "May".]

In the case of not combining a RL with a RL established with a previous Radio Link Setup or Radio Link Addition Procedure or a RL previously listed in the RADIO LINK ADDITION RESPONSE message, the DRNC shall indicate with the Diversity Indication in the *RL Information Response* IE in the RADIO LINK ADDITION RESPONSE message that no combining is done. In this case the DRNC shall include in the *DCH Information Response* IE both the *Transport Layer Address* IE and the *Binding ID* IE for the transport bearer to be established for each DCH of the RL in the RADIO LINK ADDITION RESPONSE message.

[FDD - In case of not combining E-DCH, the *E-DCH FDD Information Response* IE shall be included in the RADIO LINK ADDITION RESPONSE message containing the *Binding ID* IE and the *Transport Layer Address* IE for the establishment of transport bearers for every E-DCH MAC-d flow being established.]

In the case of combining with a RL established with a previous Radio Link Setup or Radio Link Addition Procedure or with a RL previously listed in this RADIO LINK ADDITION RESPONSE message, the DRNC shall indicate with the Diversity Indication in the *RL Information Response* IE in the RADIO LINK ADDITION RESPONSE message that the RL is combined. In this case, the *RL ID* IE indicates (one of) the previously established RL(s) or a RL previously listed in this RADIO LINK ADDITION RESPONSE message with which the new RL is combined.

[FDD - In the case of combining with an E-DCH RL established with a previous Radio Link Setup or Radio Link Addition Procedure or with a RL previously listed in this RADIO LINK ADDITION RESPONSE message, one of the previously established RLs or a RL previously listed in this RADIO LINK ADDITION RESPONSE message including the *E-DCH FDD Information Response* IE shall be regarded as the RL with which the concerned E-DCH RL is combined. In case E-DCH RL is established for the first time, the DRNC shall include *E-DCH FDD Information Response* IE instead of using the Diversity Indication of DCH RL in the *RL Information Response* IE in the RADIO LINK ADDITION RESPONSE message. It shall include in the *E-DCH FDD Information Response* IE the *Binding ID* IE and *Transport Layer Address* IE for the transport bearers to be established for each E-DCH MAC-d flow of this E-DCH RL.]

[TDD - The DRNC shall always include in the RADIO LINK ADDITION RESPONSE message both the *Transport Layer Address* IE and the *Binding ID* IE for the transport bearer to be established for each DSCH and USCH of the RL.]

In the case of a set of co-ordinated DCHs, the DRNC shall include in the RADIO LINK ADDITION RESPONSE message the *Binding ID* IE and the *Transport Layer Address* IE for only one of the DCHs in the set of co-ordinated DCHs.

If the DRNS needs to limit the user rate in the uplink of a DCH due to congestion caused by the UL UTRAN Dynamic Resources (see subclause 9.2.1.79) when starting to utilise a new Radio Link, the DRNC shall include in the RADIO LINK ADDITION RESPONSE message the *Allowed UL Rate* IE in the *DCH Information Response* IE for this Radio Link.

If the DRNS needs to limit the user rate in the downlink of a DCH due to congestion caused by the DL UTRAN Dynamic Resources (see subclause 9.2.1.79) when starting to utilise a new Radio Link, the DRNC shall include in the RADIO LINK ADDITION RESPONSE message the *Allowed DL Rate* IE in the *DCH Information Response* IE for this Radio Link.

[FDD - Transmit Diversity]:

[FDD - The DRNS shall activate any feedback mode diversity according to the received settings.]

[FDD - If the cell in which the RL is being added is capable to provide Close loop Tx diversity, the DRNC shall indicate the Closed loop timing adjustment mode of the cell by including the *Closed Loop Timing Adjustment Mode* IE in the RADIO LINK ADDITION RESPONSE message.]

[FDD - When the *Transmit Diversity Indicator* IE is present the DRNS shall activate/deactivate the Transmit Diversity for each new Radio Link in accordance with the *Transmit Diversity Indicator* IE using the diversity mode of the existing Radio Link(s).]

DL Power Control:

[FDD - If the *Primary CPICH Ec/No* IE or the *Primary CPICH Ec/No* IE and the *Enhanced Primary CPICH Ec/No* IE measured by the UE are included for an RL in the RADIO LINK ADDITION REQUEST message, the DRNS shall use this in the calculation of the Initial DL TX Power for this RL. If the *Primary CPICH Ec/No* IE is not present, the DRNS shall set the Initial DL TX Power based on the power relative to the Primary CPICH power used by the existing RLs.]

[TDD - If [3.84Mcps TDD - the *DL Time Slot ISCP Info* IE] [1.28Mcps TDD - the *DL Time Slot ISCP Info LCR* IE] is included in the RADIO LINK ADDITION REQUEST message, the DRNS shall use it in the calculation of the Initial DL TX Power.]

[TDD - If the *Primary CCPCH RSCP Delta* IE is included, the DRNS shall assume that the reported value for Primary CCPCH RSCP is in the negative range as per [24], and the value is equal to the *Primary CCPCH RSCP Delta* IE. If the *Primary CCPCH RSCP Delta* IE is not included and the *Primary CCPCH RSCP* IE is included, the DRNS shall assume that the reported value is in the non-negative range as per [24], and the value is equal to the *Primary CCPCH RSCP* IE. The DRNS shall use it in the calculation of the Initial DL TX Power.]

[TDD - If the *Primary CCPCH RSCP* IE, *Primary CCPCH RSCP Delta* IE, [3.84Mcps TDD - and the *DL Time Slot ISCP Info* IE] [1.28Mcps TDD - and the *DL Time Slot ISCP Info LCR* IE] are not present, the DRNS shall set the Initial DL TX Power based on the power relative to the Primary CCPCH power used by the existing RL.]

[FDD - The Initial DL TX Power shall be applied until UL synchronisation is achieved on the Uu interface for that RLS or Power Balancing is activated. No inner loop power control or power balancing shall be performed during this period. The DL power shall then vary according to the inner loop power control (see ref. [10] subclause 5.2.1.2) and the power control procedure (see 8.3.7).]

[TDD - The Initial DL TX Power shall be applied until UL synchronisation is achieved on the Uu interface for that RL. No inner loop power control shall be performed during this period. The DL power shall then vary according to the inner loop power control (see ref. [22] subclause 4.2.3.3).]

[3.84 Mcps TDD - The DL TX power upper and lower limit is configured in the following way: The DRNC shall include the *Maximum DL TX Power* IE and *Minimum DL TX Power* IE in the RADIO LINK ADDITION RESPONSE message. If the maximum or minimum power needs to be different for particular DCH type CCTrCHs, the DRNC shall include the value(s) for that CCTrCH in the *CCTrCH Maximum DL TX Power* IE and *CCTrCH Minimum DL TX Power*. The DRNS shall not transmit with a higher power than indicated by the appropriate *Maximum DL TX Power* IE/*CCTrCH Maximum DL TX Power* IE or lower than indicated by the appropriate *Minimum DL TX Power* IE/*CCTrCH Minimum DL TX Power* IE on any DL DPCH within each CCTrCH of the RL.]

[1.28 Mcps TDD - The DL TX power upper and lower limit is configured in the following way: The DRNC shall include the *Maximum DL TX Power* IE and *Minimum DL TX Power* IE in the RADIO LINK ADDITION RESPONSE message. If the maximum or minimum power needs to be different for particular timeslots within a DCH type CCTrCH, the DRNC shall include the value(s) for that timeslot in the *Maximum DL TX Power* IE and *Minimum DL TX Power* within the *DL Timeslot Information LCR* IE. The DRNS shall not transmit with a higher power than indicated by the appropriate *Maximum DL TX Power* IE on any DL DPCH within each timeslot of the RL.]

[FDD - If the *DPC Mode* IE is present in the RADIO LINK ADDITION REQUEST message, the DRNC shall apply the DPC mode indicated in the message, and be prepared that the DPC mode may be changed during the lifetime of the RL. If the *DPC Mode* IE is not present in the RADIO LINK ADDITION REQUEST message, DPC mode 0 shall be applied (see ref. [10]).]

The DRNC shall provide the configured *Maximum DL TX Power* IE and *Minimum DL TX Power* IE for every new RL to the SRNC in the RADIO LINK ADDITION RESPONSE message. The DRNS shall not transmit with a power higher than indicated by the *Maximum DL TX Power* IE or lower than indicated by the *Minimum DL TX Power* IE on any DL DPCH [FDD - or on the F-DPCH] of the RL [FDD - except, if the UE

Context is configured to use DPCH in the downlink, during compressed mode, when the δP_{curr} , as described in ref.[10] subclause 5.2.1.3, shall be added to the maximum DL power for the associated compressed frame.]

[FDD - If the power balancing is active with the Power Balancing Adjustment Type of the UE Context set to "Individual" in the existing RL(s) and the RADIO LINK ADDITION REQUEST message includes the *DL Reference Power* IE, the DRNS shall activate the power balancing and use the *DL Reference Power* IE for the power balancing procedure in the new RL(s), if activation of power balancing by the RADIO LINK ADDITION REQUEST message is supported by the DRNS, according to subclause 8.3.15. In this case, the DRNC shall include the *DL Power Balancing Activation Indicator* IE in the *RL Information Response* IE in the RADIO LINK ADDITION RESPONSE message. If the DRNS starts the DL transmission and the activation of the power balancing at the same CFN, the initial power of the power balancing, i.e. *P_{init}* shall be set to the power level which is calculated based on the *Primary CPICH Ec/No* IE (if received), or to the power level which is calculated based on the power relative to the Primary CPICH power used by the existing RLs.]

UL Power Control:

The DRNC shall also provide the configured UL Maximum SIR and UL Minimum SIR for every new RL to the SRNC in the RADIO LINK ADDITION RESPONSE message. These values are taken into consideration by DRNS admission control and shall be used by the SRNC as limits for the UL inner-loop power control target.

Neighbouring Cell Handling:

If there are UMTS neighbouring cell(s) to the cell in which a Radio Link was established then:

- The DRNC shall include in the RADIO LINK ADDITION RESPONSE message the *Neighbouring FDD Cell Information* IE and/or *Neighbouring TDD Cell Information* IE in the *Neighbouring UMTS Cell Information* IE for each neighbouring FDD cell and/or TDD cell respectively. In addition, if the information is available, the DRNC shall include in the RADIO LINK ADDITION RESPONSE message the *Frame Offset* IE, *Primary CPICH Power* IE, *Cell Individual Offset* IE, *STTD Support Indicator* IE, *Closed Loop Mode1 Support Indicator* IE, *Coverage Indicator* IE, *Antenna Co-location Indicator* IE and *HCS Prio* IE in the *Neighbouring FDD Cell Information* IE, and the *Frame Offset* IE, *Cell Individual Offset* IE, *DPCH Constant Value* IE and the *PCCPCH Power* IE, *Coverage Indicator* IE, *Antenna Colocation Indicator* IE and *HCS Prio* IE in the *Neighbouring TDD Cell Information* IE or the *Neighbouring TDD Cell Information LCR* IE. If the *Neighbouring TDD Cell Information* IE includes the *Sync Case* IE set to "Case1", the DRNC shall include the *Time SlotFor SCH* IE in the *Neighbouring TDD Cell Information* IE. If the *Neighbouring TDD Cell Information* IE includes the *Sync Case* IE set to "Case1", the DRNC shall include the *Time SlotFor SCH* IE in the *Neighbouring TDD Cell Information* IE. If the *Neighbouring TDD Cell Information* IE includes the *Sync Case* IE set to "Case2", the DRNC shall include the *SCH Time Slot* IE in the *Neighbouring TDD Cell Information* IE.
- If a UMTS neighbouring cell is not controlled by the same DRNC, the DRNC shall also include in the RADIO LINK ADDITION RESPONSE message the *CN PS Domain Identifier* IE and/or *CN CS Domain Identifier* IE which are the identifiers of the CN nodes connected to the RNC controlling the UMTS neighbouring cell.
- [FDD The DRNC shall include in the RADIO LINK ADDITION RESPONSE message the *DPC Mode Change Support Indicator* IE for each neighbour cell in the *Neighbouring FDD Cell Information* IE if this information is available.]
- The DRNC shall include the *Cell Capability Container FDD* IE, the *Cell Capability Container TDD* IE and/or the *Cell Capability Container TDD LCR* IE if the DRNC is aware that the neighbouring cell supports any functionality listed in 9.2.2.D, 9.2.3.1a and 9.2.3.1b.
- For the UMTS neighbouring cells which are controlled by the DRNC, the DRNC shall report in the RADIO LINK SETUP RESPONSE message the restriction state of those cells, otherwise *Restriction State Indicator* IE may be absent. The DRNC shall include the *Restriction State Indicator* IE for the neighbouring cells which are controlled by the DRNC in the *Neighbouring FDD Cell Information* IE, the *Neighbouring TDD Cell Information* IE and the *Neighbouring TDD Cell Information LCR* IE.
- If available, the DRNC shall include the *SNA Information* IE for the concerned neighbouring cells in the *Neighbouring FDD Cell Information* IE, the *Neighbouring TDD Cell Information* IE and the *Neighbouring TDD Cell Information LCR* IE.

- If available, the DRNC shall include the *Frequency Band Indicator* IE for the concerned neighbouring cells in the *Neighbouring FDD Cell Information* IE.

If there are GSM neighbouring cells to the cell(s) in which a radio link is established, the DRNC shall include the *Neighbouring GSM Cell Information* IE in the RADIO LINK ADDITION RESPONSE message for each of the GSM neighbouring cells. If available the DRNC shall include the *Cell Individual Offset* IE, and if the *Cell Individual Offset* IE alone cannot represent the value of the offset, the DRNC shall also include the *Extended GSM Cell Individual Offset* IE in the *Neighbouring GSM Cell Information IE*. If available the DRNC shall also include the *Extended GSM Cell Individual Offset* IE in the *Neighbouring GSM Cell Information IE*. If available the DRNC shall also include the *Coverage Indicator* IE, *Antenna Co-location Indicator* IE and *HCS Prio* IE in the *Neighbouring GSM Cell Information* IE. If available, the DRNC shall also include the *SNA Information* IE for the concerned neighbouring cells in the *Neighbouring GSM Cell Information* IE.

When receiving the *SNA Information* IE in the RADIO LINK ADDITION RESPONSE message, the SRNC should use it to restrict cell access based on SNA information. See also [40] for a broader description of the SNA access control.

If there are GERAN neighbouring cells to the cell(s) where a radio link is established, the DRNC shall include the *GERAN Cell Capability* IE in the *Neighbouring GSM Cell Information* IE that is included in the RADIO LINK ADDITION RESPONSE message for each of the GERAN cells.

If there are GERAN Iu-mode neighbouring cells to the cell(s) where a radio link is established, the DRNC shall include, if available, the *GERAN Classmark* IE in the *Neighbouring GSM Cell Information* IE that is included in the RADIO LINK ADDITION RESPONSE message for each of the GERAN Iu-mode neighbouring cells. Ref. [39] defines when the transmission of the *GERAN Classmark* IE will be required at the initiation of the Relocation Preparation procedure.

[1.28Mcps TDD - Uplink Synchronisation Parameters LCR]:

[1.28Mcps TDD - If the *Uplink Synchronisation Parameters LCR* IE is present, the DRNC shall use the indicated values of *Uplink synchronisation stepsize* IE and *Uplink synchronisation frequency* IE when evaluating the timing of the UL synchronisation.]

[1.28Mcps TDD - Uplink Timing Advance Control LCR]:

[1.28Mcps TDD - The DRNC shall include the *Uplink Timing Advance Control LCR* IE in the RADIO LINK ADDITION RESPONSE message.]

MBMS Handling:

If the UE Link is currently stored in the UE Context and an MBMS session for some MBMS bearer services contained in the UE Link is ongoing in some of the cells identified by the *C-ID* IEs in the RADIO LINK ADDITION REQUEST message, the DRNC shall include for each of these active MBMS bearer services in the *Active MBMS Bearer Service List* IE the *Transmission Mode* IE in the concerned *RL Information Response* IEs in the RADIO LINK ADDITION RESPONSE message.

If the UE Link is currently stored in the UE Context and an MBMS preferred frequency layer for some active MBMS bearer services contained in the UE Link is set in some of the cells identified by the *C-ID* IEs in the RADIO LINK ADDITION REQUEST message, the DRNC shall include for each of these active MBMS bearer services in the *Active MBMS Bearer Service List* IE the *Preferred Frequency Layer* IE in the concerned *RL Information Response* IEs in the RADIO LINK ADDITION RESPONSE message.

General:

If the RADIO LINK ADDITION REQUEST message includes the *RL Specific DCH Information* IE, the DRNC may use the transport layer address and the binding identifier received from the SRNC when establishing a transport bearer for the DCH or the set of co-ordinated DCHs.

Depending on local configuration in the DRNS, the DRNC may include in the RADIO LINK ADDITION RESPONSE message the *UTRAN Access Point Position* IE and the geographical co-ordinates of the cell, represented either by the *Cell GAI* IE or by the *Cell GA Additional Shapes* IE. If the DRNC includes the *Cell GA Additional Shapes* IE in the RADIO LINK ADDITION RESPONSE message, it shall also include the *Cell GAI* IE.

For each Radio Link established in a cell in which at least one URA Identity is being broadcast, the DRNC shall include in the RADIO LINK ADDITION RESPONSE message a URA Information for this cell

including the *URA ID* IE, the *Multiple URAs Indicator* IE indicating whether or not multiple URA Identities are being broadcast in the cell, and the *RNC-ID* IEs of all other RNCs that have at least one cell within the URA identified by the *URA ID* IE.

[3.84Mcps TDD - The DRNC shall include the *Secondary CCPCH Info TDD* IE in the RADIO LINK ADDITION RESPONSE message if at least one *DSCH Information Response* IE or *USCH Information Response* IE is included in the message and at least one DCH is configured for the radio link. The DRNC shall also include the *Secondary CCPCH Info TDD* IE in the RADIO LINK ADDITION RESPONSE message if at least one *DSCH Information Response* IE or *USCH Information Response* IE is included in the message and the SHCCH Information Response IE or USCH Information Response IE is included in the message and the SHCCH messages for this radio link will be transmitted over a different secondary CCPCH than selected by the UE from system information.]

[1.28 Mcps TDD - The DRNC shall include the *Secondary CCPCH Info TDD LCR* IE in the RADIO LINK ADDITION RESPONSE message if at least one *DSCH Information Response LCR* IE or *USCH Information Response LCR* IE is included in the message and at least one DCH is configured for the radio link. The DRNC shall also include the *Secondary CCPCH Info TDD LCR* IE in the RADIO LINK ADDITION RESPONSE message if at least one *DSCH Information Response LCR* IE or *USCH Information Response LCR* IE is included in the message and the SHCCH Info TDD LCR IE or USCH Information Response LCR IE is included in the message and the SHCCH messages for this radio link will be transmitted over a different secondary CCPCH than selected by the UE from system information.]

If the *Permanent NAS UE Identity* IE is present in the RADIO LINK ADDITION REQUEST message, the DRNS shall store the information for the considered UE Context for the lifetime of the UE Context.

If the RADIO LINK ADDITION REQUEST message includes a *C-ID* IE corresponding to a cell reserved for operator use and the Permanent NAS UE Identity is available in the DRNC for the considered UE Context, the DRNC shall use this information to determine whether it can add the Radio Link on this cell or not.

If the HCS priority information is available in the DRNS, it shall include the *HCS Prio* IE for each of the established RLs in the RADIO LINK ADDITION RESPONSE message.

The DRNS shall start receiving on the new RL(s) after the RLs are successfully established.

[FDD - If the RADIO LINK ADDITION REQUEST message includes the *Initial DL DPCH Timing Adjustment Allowed* IE, then the DRNS may perform an initial DL DPCH Timing Adjustment (i.e. perform a timing advance or a timing delay with respect to the SFN timing) on a Radio Link. In this case, the DRNS shall include, for the concerned Radio Link(s), the *Initial DL DPCH Timing Adjustment* IE in the *Radio Link Information Response* IE in the RADIO LINK ADDITION RESPONSE message.]

[FDD – If the RADIO LINK ADDITION REQUEST message includes the *Synchronisation Indicator* IE, set to "Timing Maintained Synchronisation", the DRNS shall use synchronisation procedure B according to subclause 4.3.2.4 in [10]. The DRNS shall select the TPC pattern as if 'first RLS indicator' is set to "first RLS" according to subclause 5.1.2.2.1.2 in [10].]

[FDD - Radio Link Set Handling]:

[FDD - For each RL not having a common generation of the TPC commands in the DL with another RL, the DRNS shall assign to the RL a unique value for the *RL Set ID* IE which uniquely identifies the RL as an RL Set within the UE Context. In case of E-DCH, the generation of E-HICH related information for RLs in different RL Sets shall not be common.]

[FDD - For all RLs having a common generation of the TPC commands in the DL with another new or existing RL, the DRNS shall assign to each RL the same value for the *RL Set ID* IE which uniquely identifies these RLs as members of the same RL Set within the UE Context. In case of E-DCH, the generation of E-HICH information for all RLs in a RL Set shall be common.]

[FDD - After addition of the new RL(s), the UL out-of-sync algorithm defined in ref. [10] shall, for each of the previously existing and newly established RL Set(s), use the maximum value of the parameters N_OUTSYNC_IND and T_RLFAILURE that are configured in the cells supporting the radio links of the RL Set. The UL in-sync algorithm defined in [10] shall, for each of the established RL Set(s), use the minimum value of the parameters N_INSYNC_IND that are configured in the cells supporting the radio links of the RL Set.]

[FDD - For all RLs having a common generation of E-RGCH information with another RL, or are candidates for a common generation of E-RGCH information with another RL, when this DRNS would contain the E-

DCH serving RL, the DRNS shall assign to each RL the same value for the *E-DCH RL Set ID* IE which uniquely identifies these RLs as members of the same E-DCH RL Set within the UE Context.]

[FDD - Serving HS-DSCH Radio Link Change:]

[FDD - If the RADIO LINK ADDITION REQUEST message includes the *HS-DSCH Serving Cell Change Information* IE, then the *HS-PDSCH RL ID* IE indicates the new Serving HS-DSCH Radio Link:]

- [FDD In the new configuration the DRNS shall allocate the HS-PDSCH resources for the new Serving HS-PDSCH Radio Link.]
- [FDD The DRNS may include the *HARQ Memory Partitioning* IE in the *HS-DSCH FDD Information Response* IE in the RADIO LINK ADDITION RESPONSE message.]
- [FDD If fields are to be included in the User Plane by the SRNC to handle TNL Congestion Control for HSDPA in the DRNS, then the DRNC shall include the *User Plane Congestion Fields Inclusion* IE in the *HS-DSCH Information Response* IE.]
- [FDD The DRNC shall allocate a new HS-DSCH-RNTI to the UE Context and include the *HS-DSCH-RNTI* IE in the RADIO LINK ADDITION RESPONSE message.]
- [FDD If a reset of the MAC-hs is not required the DRNS shall include the *MAC-hs Reset Indicator* IE in the RADIO LINK ADDITION RESPONSE message.]
- [FDD The DRNC shall include the *Measurement Power Offset* IE in the *HS-DSCH Information Response* IE in the RADIO LINK ADDITION RESPONSE message.]
- [FDD The DRNS shall allocate HS-SCCH codes corresponding to the HS-DSCH and include the HS-SCCH Specific Information Response IE in the HS-DSCH FDD Information Response IE in the RADIO LINK ADDITION RESPONSE message.]
- [FDD The DRNC shall include the *HS-PDSCH And HS-SCCH Scrambling Code* IE in the *HS-DSCH FDD* Information Response IE in the RADIO LINK ADDITION RESPONSE message.]

[FDD - HS-DSCH Setup at Serving HS-DSCH Radio Link Change:]

[FDD - If the *HS-DSCH Information* IE is present in the *HS-DSCH Serving Cell Change Information* IE, then:]

- [FDD The DRNS shall setup the requested HS-PDSCH resources on the Serving HS-DSCH Radio Link indicated by the *HS-PDSCH RL ID* IE.]
- [FDD The DRNC shall include the *HARQ Memory Partitioning* IE in the *HS-DSCH FDD Information Response* IE in the RADIO LINK ADDITION RESPONSE message.]
- [FDD The DRNS may use the *Traffic Class* IE for a specific HS-DSCH MAC-d flow to determine the transport bearer characteristics to apply between DRNC and Node B.]
- [FDD If the RADIO LINK ADDITION REQUEST message includes the *MAC-hs Guaranteed Bit Rate* IE for a Priority Queue in the *HS-DSCH MAC-d Flows Information* IE in the *HS-DSCH Information* IE, then the DRNS shall use this information to optimise MAC-hs scheduling decisions for the related HSDPA Priority Queue.]
- [FDD If the RADIO LINK ADDITION REQUEST message includes the *Discard Timer* IE for a Priority Queue in the *HS-DSCH MAC-d Flows Information* IE in the *HS-DSCH Information* IE, then the DRNS shall use this information to discard out-of-date MAC-hs SDUs from the related HSDPA Priority Queue.]
- [FDD The DRNC shall include the HS-DSCH Initial Capacity Allocation IE in the HS-DSCH FDD Information Response IE in the RADIO LINK ADDITION RESPONSE message for every HS-DSCH MAC-d flow being established, if the DRNS allows the SRNC to start transmission of MACd PDUs before the DRNS has allocated capacity on user plane as described in [32].]
- [FDD If the RADIO LINK ADDITION REQUEST message includes the *HS-SCCH Power Offset* IE in the *HS-DSCH Information* IE, then the DRNS may use this value to determine the HS-SCCH power. The HS-SCCH Power Offset should be applied for any HS-SCCH transmission to this UE.]

3GPP TS 25.423 version 6.11.0 Release 6

- [FDD If the RADIO LINK ADDITION REQUEST message includes the HARQ Preamble Mode IE in the HS-DSCH Information IE, then the DRNS shall use the indicated HARQ Preamble Mode as described in [10], if HS-DPCCH ACK/NACK preamble and postamble is supported. Then, in this case, if the mode 1 is applied, the DRNC shall include the HARQ Preamble Mode Activation Indicator IE in the HS-DSCH Information Response IE in the RADIO LINK ADDITION RESPONSE message. If the HARQ Preamble Mode IE is not included or if the mode 0 is applied, then the DRNC shall not include the HARQ Preamble Mode Activation Indicator IE in the HS-DSCH Information Response IE in the RADIO LINK ADDITION RESPONSE message.]
- [FDD The DRNC may include the *Transport Layer Address* IE and the *Binding ID* IE for HS-DSCH MAC-d flow in the *HS-DSCH FDD Information Response* IE in the RADIO LINK ADDITION RESPONSE message.]
- [FDD If the *Serving Cell Change CFN* IE is included in the RADIO LINK ADDITION REQUEST message, then the DRNS shall activate the resources that are allocated for the new serving HS-DSCH Radio Link at the next coming CFN with a value equal to the value requested by the SRNC, or earlier. In this case, in the new configuration the DRNS shall, if applicable, de-allocate the HS-PDSCH resources of the old Serving HS-PDSCH Radio Link. The DRNS shall deactivate those resources at the the next coming CFN with a value equal to the value requested by the SRNC.]
- [FDD If the *Serving Cell Change CFN* IE is not included then the DRNS shall activate immediately the resources that are allocated for the new serving HS-PDSCH Radio Link, and shall keep active the resources that are allocated for the previous serving HS-PDSCH Radio Link.]
- [FDD If the requested Serving HS-DSCH Radio Link Change was successful or unsucessful, the DRNS shall indicate this in the *HS-DSCH Serving Cell Change Information Response* IE in the RADIO LINK ADDITION RESPONSE message.]

[FDD - E-DCH:]

[FDD - If the RADIO LINK ADDITION REQUEST message contains the *E-DCH RL Indication* IE, set to "E-DCH", in the *RL Information* IE, then for every such RL.]

- [FDD The DRNS shall setup the E-DCH resources as configured in the UE context.]
- [FDD If the RADIO LINK ADDITION REQUEST message includes the *Transport Layer Address* IE and *Binding ID* IE in the *RL specific E-DCH Information* IE for an E-DCH MAC-d flow, then the DRNC may use the transport layer address and the binding identifier received from the SRNC when establishing a transport bearer for the concerned E-DCH MAC-d flow.]
- [FDD The DRNC may include the *E*-AGCH and *E*-RGCH and *E*-HICH FDD Scrambling Code IE and shall include the *E*-RGCH and *E*-HICH Channelisation Code IE and the corresponding *E*-HICH Signature Sequence IE and the DRNC may include the corresponding *E*-RGCH Signature Sequence IE in the *E*-DCH FDD DL Control Channel Information IE in the RADIO LINK ADDITION RESPONSE message, for every RL indicated by the *E*-DCH RL Indication IE, set to "E-DCH", in the RL Information IE.]
- [FDD If the RADIO LINK ADDITION REQUEST message includes the *E-RGCH Power Offset* IE in the *RL Specific E-DCH Information* IE, then the DRNS may use this value to determine the E-RGCH power for the RL. The E-RGCH Power Offset should be applied for any E-RGCH transmission to this UE.]
- [FDD If the RADIO LINK ADDITION REQUEST message includes the *E-HICH Power Offset* IE in the *RL Specific E-DCH Information* IE, then the DRNS may use this value to determine the E-HICH power for the RL. The E-HICH Power Offset should be applied for any E-HICH transmission to this UE.]

[FDD - Serving E-DCH Radio Link Change:]

[FDD - If the RADIO LINK ADDITION REQUEST message contains the Serving E-DCH RL IE, this indicates the new Serving E-DCH Radio Link:]

- [FDD If the new Serving E-DCH RL is in this DRNS:]
 - [FDD The DRNS shall allocate a primary E-RNTI identifier or a secondary E-RNTI identifier or both and include these E-RNTI identifiers and the Channelisation Code of the corresponding E-AGCH in the *E-DCH FDD DL Control Channel Information* IE in the *E-DCH Serving Cell Change Information Response*IE for the indicated RL in the RADIO LINK ADDITION RESPONSE message.]

- [FDD The DRNS may include the *Serving Grant Value* IE and *Primary/Secondary Grant Selector* IE in the *E-DCH Serving Cell Change Information Response* IE in the RADIO LINK ADDITION RESPONSE message for the initial grant for the new serving E-DCH RL.]
- [FDD If the E-DCH HARQ process allocation for 2ms TTI for scheduled and/or non-scheduled transmission shall be changed, the DRNS shall allocate resources according to the new/changed configuration and include the new/changed configuration in the *E-DCH FDD Information Response* IE in the *E-DCH Serving Cell Change Information Response* IE in the RADIO LINK ADDITION RESPONSE message.]
- [FDD If a serving cell change is performed the RADIO LINK ADDITION RESPONSE message may contain invalid data (see 9.2.2.4C).]
- [FDD The DRNS may include the E-RGCH/E-HICH Channelisation Code IE and/or the E-HICH Signature Sequence IE and/or the E-RGCH Signature Sequence IE or may alternatively include the E-RGCH Release Indicator IE in the E-DCH FDD DL Control Channel Information IE in the E-DCH Serving Cell Change Information Response IE in the RADIO LINK ADDITION RESPONSE message for any of the other E-DCH Radio Link in the DRNS Communication Context that have not been included in the *E-DCH FDD DL Control Channel Information* IE in *RL Information Response* IE.]
- [FDD If the *Serving Cell Change CFN* IE is included in the RADIO LINK ADDITION REQUEST message, then the DRNS shall activate the resources that are allocated for the new serving E-DCH Radio Link at the next coming CFN with a value equal to the value requested by the SRNC, or earlier. In this case, in the new configuration the DRNS shall, if applicable, de-allocate the E-AGCH resources of the old Serving E-DCH Radio Link. The DRNS shall deactivate those resources at the the next coming CFN with a value equal to the value requested by the SRNC.]
- [FDD- If the *Serving Cell Change CFN* IE is not included then the DRNS shall activate immediately the resources that are allocated for the new serving E-DCH Radio Link, and shall keep active the resources that are allocated for the previous serving E-DCH Radio Link.]
- [FDD If the addition of the requested Serving E-DCH Radio Link was successful but the Serving E-DCH Radio Link change was unsuccessful, the DRNS shall indicate this in the *E-DCH Serving Cell Change Information Response* IE in the RADIO LINK ADDITION RESPONSE message.]

[FDD - E-DPCH Handling]:

[FDD - If the the RADIO LINK ADDITION REQUEST message includes an *E-DPCH Information* IE, the DRNS shall use the new parameters for the related resource allocation operations]

[FDD - E-DCH Setup:]

[FDD - If the E-DCH FDD Information IE is present in the RADIO LINK ADDITION REQUEST message then:]

- [FDD If the RADIO LINK ADDITION REQUEST message includes the *MAC-es Guaranteed Bit Rate* IE in the *E-DCH Logical Channel Information* IE in the *E-DCH FDD Information* IE, then the DRNS shall use this information to optimise MAC-e scheduling decisions.]
- [FDD If the RADIO LINK ADDITION REQUEST message includes the *E-DCH MAC-d Flow Multiplexing List* IE for an E-DCH MAC-d flow the DRNS shall use this information for the related resource allocation operation.]
- [FDD If the RADIO LINK ADDITION REQUEST message includes the *HARQ Process Allocation For 2ms Scheduled Transmission Grant* IE, the DRNS shall use this information for the related resource allocation operation.]
- [FDD If in the RADIO LINK ADDITION REQUEST message the E-DCH Grant Type is indicated as being 'E-DCH Non-Scheduled Transmission Grant' for an E-DCH MAC-d flow the DRNS shall assume non-scheduled grants being configured for that E-DCH MAC-d flow and shall use the information within the HARQ Process Allocation For 2ms Non-Scheduled Transmission Grant IE, if included, for the related resource allocation operation.]
- [FDD If in the RADIO LINK ADDITION REQUEST message the E-DCH Grant Type is indicated as being 'E-DCH Scheduled Transmission Grant' for an E-DCH MAC-d flow the DRNS shall assume scheduled grants being configured for that E-DCH MAC-d flow.]

- [FDD The DRNS may use the *Traffic Class* IE for a specific E-DCH MAC-d flow to determine the transport bearer characteristics to apply between DRNC and Node B.]
- [FDD If the *TNL QoS* IE is included for an E-DCH MAC-d flow and if ALCAP is not used, the *TNL QoS* IE may be used by the DRNS to determine the transport bearer characteristics to apply in the uplink for the related MAC-d flow.]
- [FDD If the RADIO LINK ADDITION REQUEST message includes the *Bundling Mode Indicator* IE for a E-DCH MAC-d flow in the *E-DCH MAC-d Flow Specific Information* IE in the *E-DCH FDD Information* IE and the *Bundling Mode Indicator* IE is set to "Bundling" and the *E-TTI* IE is set to "2ms", then the DRNS shall use the bundling mode for the E-DCH UL data frames for the related MAC-d flow, otherwise the DRNS shall use the non-bundling mode for the E-DCH UL data frames for the related MAC-d flow.]
- [FDD If the RADIO LINK ADDITION REQUEST message includes the *E-DCH Maximum Bitrate* IE for an E-DCH, the DRNS shall use this information for the related resource allocation operation, and when applicable, for E-DCH scheduling.]
- [FDD If the RADIO LINK ADDITION REQUEST message includes the *E-DCH Processing Overload Level* IE, then if the DRNS could not decode the E-DPCCH/E-DPDCH for the last consecutive number of TTIs, indicated in the *E-DCH Processing Overload Level* IE, because of processing issue, the DRNS shall notify the SRNC by initiating the Radio Link Failure procedure.]
- [FDD If the RADIO LINK ADDITION REQUEST message includes the *E-DCH Reference Power Offset* IE, then the DRNS may use this value as a default HARQ power offset if it is not able to decode the MAC-e PDU and to determine the value of the actual HARQ power offset.]
- [FDD If the RADIO LINK ADDITION REQUEST message includes the *E-AGCH Power Offset* IE in the *RL Specific E-DCH Information* IE, then the DRNS may use this value to determine the E-AGCH power. The E-AGCH Power Offset should be applied for any E-AGCH transmission to this UE.]
- [FDD If the RADIO LINK ADDITION REQUEST message includes the *E-RGCH Power Offset* IE in the *RL Specific E-DCH Information* IE, then the DRNS may use this value to determine the E-RGCH power for the RL. The E-RGCH Power Offset should be applied for any E-RGCH transmission to this UE.]
- [FDD If the RADIO LINK ADDITION REQUEST message includes the *E-HICH Power Offset* IE in the *RL Specific E-DCH Information* IE, then the DRNS may use this value to determine the E-HICH power for the RL. The E-HICH Power Offset should be applied for any E-HICH transmission to this UE.]

[TDD - HS-DSCH Setup]:

[TDD - If the HS-DSCH Information IE is present in the RADIO LINK ADDITION REQUEST message, then]:

- [TDD The DRNS shall setup the requested HS-PDSCH resources on the Serving HS-DSCH Radio Link indicated by the HS-PDSCH RL ID IE.]
- [TDD The DRNC shall include the *HARQ Memory Partitioning* IE in the *HS-DSCH TDD Information Response* IE in the RADIO LINK ADDITION RESPONSE message.]
- [TDD The DRNC shall allocate an HS-DSCH-RNTI to the UE Context and include the *HS-DSCH-RNTI* IE in the RADIO LINK ADDITION RESPONSE message.]
- [TDD The DRNC shall include in the RADIO LINK ADDITION RESPONSE message the *Binding ID* IE and *Transport Layer Address* IE for establishment of transport bearer for every HS-DSCH MAC-d flow being established.]
- [TDD If the RADIO LINK ADDITION REQUEST message includes the *Transport Layer Address* IE and *Binding ID* IE in the *HS-DSCH Information* IE for an HS-DSCH MAC-d flow, then the DRNC may use the transport layer address and the binding identifier received from the SRNC when establishing a transport bearer for the concerned HS-DSCH MAC-d flow.]
- [TDD If the RADIO LINK ADDITION REQUEST message includes the *MAC-hs Guaranteed Bit Rate* IE for a Priority Queue in the *HS-DSCH MAC-d Flows Information* IE in the *HS-DSCH Information* IE, then the DRNS shall use this information to optimise MAC-hs scheduling decisions for the related HSDPA Priority Queue.]

- [TDD If the RADIO LINK ADDITION REQUEST message includes the *Discard Timer* IE for a Priority Queue in the *HS-DSCH MAC-d Flows Information* IE in the *HS-DSCH Information* IE, then the DRNS shall use this information to discard out-of-date MAC-hs SDUs from the related HSDPA Priority Queue.]
- [TDD The DRNC shall include the *HS-DSCH Initial Capacity Allocation* IE in the *HS-DSCH TDD Information Response* IE in the RADIO LINK ADDITION RESPONSE message for every HS-DSCH MAC-d flow being established, if the DRNS allows the SRNC to start transmission of MAC-d PDUs before the DRNS has allocated capacity on user plane as described in [32].]
- [TDD The DRNS shall allocate HS-SCCH parameters corresponding to the HS-DSCH and the DRNC shall include the [3.84Mcps TDD - HS-SCCH Specific Information Response IE] [1.28Mcps TDD - HS-SCCH Specific Information Response LCR IE] in the HS-DSCH TDD Information Response IE in the RADIO LINK ADDITION RESPONSE message.]

[TDD - Intra-Node B Serving HS-DSCH Radio Link Change]:

[TDD - If the RADIO LINK ADDITION REQUEST message includes the *HS-PDSCH RL ID* IE, this indicates the new Serving HS-DSCH Radio Link]:

- [TDD The DRNC shall include the *HARQ Memory Partitioning* IE in the *HS-DSCH TDD Information Response* IE in the RADIO LINK ADDITION RESPONSE message.]
- [TDD The DRNS shall allocate HS-SCCH parameters corresponding to the HS-DSCH and the DRNC shall include the [3.84Mcps TDD - HS-SCCH Specific Information Response IE] [1.28Mcps TDD - HS-SCCH Specific Information Response LCR IE] in the HS-DSCH TDD Information Response IE in the RADIO LINK ADDITION RESPONSE message.]

Response message:

If all requested RLs are successfully added, the DRNC shall respond with a RADIO LINK ADDITION RESPONSE message.

After sending the RADIO LINK ADDITION RESPONSE message the DRNS shall continuously attempt to obtain UL synchronisation on the Uu interface.

For each RL for which the *Delayed Activation* IE is not included in the RADIO LINK ADDITION REQUEST message the DRNS shall:

- [FDD -start transmission on the DL DPDCH(s) of the new RL as specified in ref. [4].]
- [TDD start transmission on the new RL immediately as specified in ref. [4].]

For each RL for which the *Delayed Activation* IE is included in the RADIO LINK ADDITION REQUEST message, the DRNS shall:

- if the Delayed Activation IE indicates "Separate Indication":
 - not start any DL transmission for the concerning RL on the Uu interface;
- if the Delayed Activation IE indicates "CFN":
 - [FDD start transmission on the DL DPDCH(s) of the new RL as specified in ref. [4], however never before the CFN indicated in the *Activation CFN* IE.]
- [TDD start transmission on the new RL at the CFN indicated in the Activation CFN IE as specified in ref. [4].]

8.3.2.3 Unsuccessful Operation




Figure 8: Radio Link Addition procedure: Unsuccessful Operation

If the establishment of at least one RL is unsuccessful, the DRNC shall respond with a RADIO LINK ADDITION FAILURE message. DRNC shall include in the RADIO LINK ADDITION FAILURE message a general *Cause* IE or a *Cause* IE for each failed radio link. The *Cause* IE indicates the reason for failure.

[FDD - If some RL(s) were established successfully, the DRNC shall indicate this in the RADIO LINK ADDITION FAILURE message in the same way as in the RADIO LINK ADDITION RESPONSE message.]

[FDD - If the requested Serving HS-DSCH Radio Link Change was successful, or if the addition of the requested serving HS-DSCH Radio Link was successful or existed already but the Serving HS-DSCH Radio Link change was unsuccessful, the DRNS shall indicate this in the *HS-DSCH Serving Cell Change Information Response* IE in the RADIO LINK ADDITION FAILURE message]

[FDD - If the requested Serving E-DCH Radio Link Change was successful, or if the addition of the requested serving E-DCH Radio Link was successful or existed already but the Serving E-DCH Radio Link change was unsuccessful, the DRNS shall indicate this in the *E-DCH Serving Cell Change Information Response* IE in the RADIO LINK ADDITION FAILURE message.]

Typical cause values are:

Radio Network Layer Causes:

- DL Radio Resources not Available;
- UL Radio Resources not Available;
- Combining Resources not Available;
- Combining not Supported
- Cell not Available;
- [FDD Requested Tx Diversity Mode not Supported];
- Power Level not Supported;
- CM not Supported;
- Reconfiguration CFN not Elapsed;
- Number of DL Codes not Supported;
- Number of UL codes not Supported;
- [FDD DPC mode change not Supported];
- Cell reserved for operator use;
- Delayed Activation not supported.
- F-DPCH not supported.
- [FDD E-DCH not supported].

Transport Layer Causes:

67

- Transport Resource Unavailable.

Miscellaneous Causes:

- Control Processing Overload;
- HW Failure;
- Not enough User Plane Processing Resources.

8.3.2.4 Abnormal Conditions

If the RADIO LINK ADDITION REQUEST message includes a *C-ID* IE corresponding to a cell reserved for operator use and the Permanent NAS UE Identity is not available in the DRNC for the considered UE Context, the DRNC shall reject the procedure for this particular Radio Link and send the RADIO LINK ADDITION FAILURE message.

[FDD - If the RADIO LINK ADDITION REQUEST message includes the *Transmission Gap Pattern Sequence Status* IEs in the *Active Pattern Sequence Information* IE and it does not address exactly all ongoing compressed mode patterns the DRNS shall reject the Radio Link Addition procedure and shall respond with a RADIO LINK ADDITION FAILURE message with the *Cause* IE value "Invalid CM settings".]

[FDD - If the RADIO LINK ADDITION REQUEST message is used to establish a new RL without compressed mode when compressed mode is active for the existing RL(s) (as specified in subclause 8.3.2.2), and if at least one of the new RLs is to be established in a cell that has the same UARFCN (both UL and DL) as at least one cell with an already existing RL, the DRNS shall reject the Radio Link Addition procedure and shall respond with a RADIO LINK ADDITION FAILURE message with the cause value "Invalid CM settings".]

[FDD - If the power balancing is active with the Power Balancing Adjustment Type of the UE Context set to "Individual" in the existing RL(s) and if the *DL Reference Power* IEs are included in the *RL Information* IE but the *DL Reference Power* IE is not present for each RL in the *RL Information* IE, the DRNC shall reject the Radio Link Addition procedure and shall respond with a RADIO LINK ADDITION FAILURE message.]

[FDD - If the RADIO LINK ADDITION REQUEST message includes the *DL Reference Power* IEs in the *RL Information* IE but the power balancing is not active in the existing RL(s) or the power balancing is active with the Power Balancing Adjustment Type of the UE Context set to "Common" in the existing RL(s), the DRNC shall reject the Radio Link Addition procedure and shall respond with a RADIO LINK ADDITION FAILURE message with the cause value "Power Balancing status not compatible".]

[FDD - If the RADIO LINK ADDITION REQUEST message includes the *Enhanced Primary CPICH Ec/No* IE, but not the *Primary CPICH Ec/No* IE, then the DRNC shall reject the procedure using the RADIO LINK ADDITION FAILURE message.]

If the RADIO LINK ADDITION REQUEST message includes the *Transport Layer Address* IE and the *Binding ID* IE in the *RL Specific DCH Information* IE included in the *RL Information* IE for a specific RL and the *Diversity Control Field* IE is set to "Must", the DRNC shall reject the Radio Link Addition procedure and respond with the RADIO LINK ADDITION FAILURE message.

If the RADIO LINK ADDITION REQUEST message includes the *Transport Layer Address* IE or the *Binding ID* IE, and not both are present for a transport bearer intended to be established, the DRNC shall reject the Radio Link Addition procedure and respond with the RADIO LINK ADDITION FAILURE message.

[FDD – If the RADIO LINK ADDITION REQUEST message contains the *E-DCH RL Indication* IE, set to "E-DCH", and the UE context is not configured for E-DCH, the DRNC shall reject the Radio Link Addition procedure and respond with the RADIO LINK ADDITION FAILURE message.]

[FDD - If the RADIO LINK ADDITION REQUEST message includes the *HS-DSCH Serving Cell Change Information* IE but not the *HS-DSCH FDD Information* IE and the UE Context is not configured for HS-DSCH, then the DRNS shall reject the procedure using the RADIO LINK ADDITION FAILURE message.]

[FDD - If the RADIO LINK ADDITION REQUEST message includes the *Serving Cell Change CFN* IE but neither the *Serving E-DCH RL* IE nor the *HS-DSCH Serving Cell Change Information* IE, then the DRNS shall reject the procedure using the RADIO LINK ADDITION FAILURE message.]

[FDD - If the RADIO LINK ADDITION REQUEST message includes the *Serving E-DCH RL* IE but the UE Context is not configured for E-DCH, then the DRNS shall reject the procedure using the RADIO LINK ADDITION FAILURE message.]

[FDD - If the *E-DCH FDD Information* IE is present in the RADIO LINK ADDITION REQUEST message, but the *E-DPCH Information* IE is not present, then the DRNS shall reject the procedure using the RADIO LINK ADDITION FAILURE message.]

[FDD - If the RADIO LINK ADDITION REQUEST message includes the *E-DCH RL Indication* IE set to "E-DCH", but no *E-DCH FDD Information* IE, and the UE Context is not configured for E-DCH, then the DRNC shall reject the procedure using the RADIO LINK ADDITION FAILURE message.]

[FDD - If the RADIO LINK ADDITION REQUEST message includes the *E-DCH FDD Information* IE but no *E-DCH RL Indication* IE set to "E-DCH", then the DRNC shall reject the procedure using the RADIO LINK ADDITION FAILURE message.]

[TDD - If the RADIO LINK ADDITION REQUEST message includes the *HS-PDSCH RL-ID* IE not equal to the *RL ID* IE, the DRNC shall reject the procedure using the RADIO LINK ADDITION FAILURE message.]

[FDD - If the RADIO LINK ADDITION REQUEST message contains information which would configure a HS-DSCH Radio Link, but the Serving HS-DSCH Radio Link and the Serving E-DCH Radio Link are not in the same cell then the DRNC shall reject the procedure using the RADIO LINK ADDITION FAILURE message.]

[FDD - If the RADIO LINK ADDITION REQUEST message contains information which would configure an E-DCH Radio Link, but the Serving HS-DSCH Radio Link and the Serving E-DCH Radio Link are not in the same cell then the DRNC shall reject the procedure using the RADIO LINK ADDITION FAILURE message.]

[FDD - If the RADIO LINK ADDITION REQUEST message contains the *HS-DSCH Serving Cell Change Information* IE and the *E-DPCH Information* IE which includes the *HS-DSCH Configured Indicator* IE set as "HS-DSCH not configured" then the DRNC shall reject the procedure using the RADIO LINK ADDITION FAILURE message.]

8.3.3 Radio Link Deletion

8.3.3.1 General

The Radio Link Deletion procedure is used to release the resources in a DRNS for one or more established radio links towards a UE.

This procedure shall use the signalling bearer connection for the relevant UE Context.

The Radio Link Deletion procedure may be initiated by the SRNC at any time after establishing a Radio Link.

8.3.3.2 Successful Operation

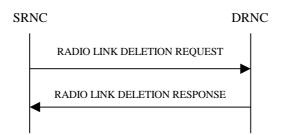


Figure 9: Radio Link Deletion procedure, Successful Operation

The procedure is initiated with a RADIO LINK DELETION REQUEST message sent from the SRNC to the DRNC.

Upon receipt of this message, the DRNS shall delete the radio link(s) identified by the *RL ID* IE(s) in the message, shall release all associated resources and shall respond to the SRNC with a RADIO LINK DELETION RESPONSE message.

If the radio link(s) to be deleted represent the last radio link(s) for the UE in the DRNS and if the UE is not using any common resources in the DRNS, then the DRNC shall release the UE Context.

69

[FDD - After deletion of the RL(s), the UL out-of-sync algorithm defined in ref. [10] shall for each of the remaining RL Set(s) use the maximum value of the parameters N_OUTSYNC_IND and T_RLFAILURE that are configured in the cells supporting the radio links of the RL Set. The UL in-sync algorithm defined in ref. [10] shall for each of the remaining RL Set(s) use the minimum value of the parameters N_INSYNC_IND that are configured in the cells supporting the radio links of the RL Set.]

8.3.3.3 Unsuccessful Operation

8.3.3.4 Abnormal Conditions

If the RL indicated by the *RL ID* IE does not exist, the DRNC shall respond with the RADIO LINK DELETION RESPONSE message.

8.3.4 Synchronised Radio Link Reconfiguration Preparation

8.3.4.1 General

The Synchronised Radio Link Reconfiguration Preparation procedure is used to prepare a new configuration of Radio Link(s) related to one UE-UTRAN connection within a DRNS.

This procedure shall use the signalling bearer connection for the relevant UE Context.

The Synchronised Radio Link Reconfiguration Preparation procedure shall not be initiated if a Prepared Reconfiguration exists, as defined in subclause 3.1.

8.3.4.2 Successful Operation

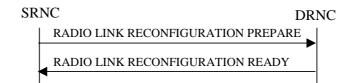


Figure 10: Synchronised Radio Link Reconfiguration Preparation procedure, Successful Operation

The Synchronised Radio Link Reconfiguration Preparation procedure is initiated by the SRNC by sending the RADIO LINK RECONFIGURATION PREPARE message to the DRNC.

Upon receipt, the DRNS shall reserve necessary resources for the new configuration of the Radio Link(s) according to the parameters given in the message. Unless specified below, the meaning of parameters is specified in other specifications.

If the RADIO LINK RECONFIGURATION PREPARE message includes the *Allowed Queuing Time* IE the DRNS may queue the request the time corresponding to the value of the *Allowed Queuing Time* IE before starting to execute the request.

The DRNS shall prioritise resource allocation for the RL(s) to be modified according to Annex A.

DCH Modification:

If the RADIO LINK RECONFIGURATION PREPARE message includes any *DCHs To Modify* IEs, the DRNS shall treat them each as follows:

- If the *DCHs To Modify* IE includes multiple *DCH Specific Info* IEs then the DRNS shall treat the DCHs in the *DCHs To Modify* IE as a set of co-ordinated DCHs. The DRNS shall include these DCHs in the new configuration only if it can include all of them in the new configuration.

- If the *DCHs To Modify* IE includes the *UL FP Mode* IE for a DCH or a set of co-ordinated DCHs to be modified, the DRNS shall apply the new FP Mode in the Uplink of the user plane for the DCH or the set of co-ordinated DCHs in the new configuration.
- If the *DCHs To Modify* IE includes the *ToAWS* IE for a DCH or a set of co-ordinated DCHs to be modified, the DRNS shall apply the new ToAWS in the user plane for the DCH or the set of co-ordinated DCHs in the new configuration.
- If the *DCHs To Modify* IE includes the *ToAWE* IE for a DCH or a set of co-ordinated DCHs to be modified, the DRNS shall apply the new ToAWE in the user plane for the DCH or the set of co-ordinated DCHs in the new configuration.
- If the *DCHs To Modify* IE contains a *DCH Specific Info* IE which includes the *Frame Handling Priority* IE for a DCH to be modified, the DRNS should store this information for this DCH in the new configuration. The received Frame Handling Priority should be used when prioritising between different frames in the downlink on the radio interface in congestion situations within the DRNS once the new configuration has been activated.
- If the *DCHs To Modify* IE contains a *DCH Specific Info* IE which includes the *Traffic Class* IE for a DCH to be modified, the DRNS should store this information for this DCH in the new configuration. The *Traffic Class* IE may be used to determine the transport bearer characteristics to apply between DRNC and Node B for the related DCH or set of co-ordinated DCHs. The DRNC should ignore the *Traffic Class* IE if the *TrCH Source Statistics Descriptor* IE indicates the value "RRC".
- [FDD If the *DCHs to Modify* IE contains a *DCH Specific Info* IE which includes the *Unidirectional DCH indicator* IE set to "Uplink DCH only", the DRNS shall ignore the *Transport Format Set* IE for the downlink for this DCH. As a consequence this DCH is not included as a part of the downlink CCTrCH.]
- [FDD If the *DCHs to Modify* IE contains a *DCH Specific Info* IE which includes the *Unidirectional DCH indicator* IE set to " Downlink DCH only", the DRNS shall ignore the *Transport Format Set* IE for the uplink for this DCH. As a consequence this DCH is not included as a part of the uplink CCTrCH.]
- If the *DCHs To Modify* IE contains a *DCH Specific Info* IE which includes the *Transport Format Set* IE for the UL of a DCH to be modified, the DRNS shall apply the new Transport Format Set in the Uplink of this DCH in the new configuration.
- If the *DCHs to Modify* IE includes the *TNL QoS* IE for a DCH or a set of co-ordinated DCHs to be modified and if ALCAP is not used, the DRNS may store this information for this DCH in the new configuration. The *TNL QoS* IE may be used to determine the transport bearer characteristics to apply in the uplink for the related DCH or set of co-ordinated DCHs.
- If the *DCHs To Modify* IE contains a *DCH Specific Info* IE which includes the *Transport Format Set* IE for the DL of a DCH to be modified, the DRNS shall apply the new Transport Format Set in the Downlink of this DCH in the new configuration.
- If the *DCHs To Modify* IE contains a *DCH Specific Info* IE which includes the *Allocation/Retention Priority* IE, the DRNS shall apply the new Allocation/Retention Priority to this DCH in the new configuration according to Annex A.
- [TDD If the *DCHs To Modify* IE includes the *CCTrCH ID* IE for the UL, the DRNS shall map the DCH onto the referenced UL CCTrCH in the new configuration.]
- [TDD If the *DCHs To Modify* IE includes the *CCTrCH ID* IE for the DL, the DRNS shall map the DCH onto the referenced DL CCTrCH in the new configuration.]
- If the *DCHs To Modify* IE contains a *DCH Specific Info* IE which includes the *Guaranteed Rate Information* IE, the DRNS shall treat the included IEs according to the following:
 - If the *Guaranteed Rate Information* IE includes the *Guaranteed UL Rate* IE, the DRNS shall apply the new Guaranteed Rate in the uplink of this DCH in the new configuration. The DRNS may decide to request the SRNC to limit the user rate in the uplink of the DCH at any point in time after activating the new configuration. The DRNS may request the SRNC to reduce the user rate of the uplink of the DCH below the guaranteed bit rate, however, whenever possible the DRNS should request the SRNC to reduce the user rate between the maximum bit rate and the guaranteed bit rate.

- If the *Guaranteed Rate Information* IE includes the *Guaranteed DL Rate* IE, the DRNS shall apply the new Guaranteed Rate in the downlink of this DCH in the new configuration. The DRNS may decide to request the SRNC to limit the user rate in the downlink of the DCH at any point in time after activating the new configuration. The DRNS may request the SRNC to reduce the user rate of the downlink of the DCH below the guaranteed bit rate, however, whenever possible the DRNS should request the SRNC to reduce the user rate between the maximum bit rate and the guaranteed bit rate.

DCH Addition:

If the RADIO LINK RECONFIGURATION PREPARE message includes any *DCHs To Add* IEs, the DRNS shall treat them each as follows:

- The DRNS shall reserve necessary resources for the new configuration of the Radio Link(s) according to the parameters given in the message and include these DCH in the new configuration.
- If the *DCH Information* IE includes a *DCHs To Add* IE with multiple *DCH Specific Info* IEs, the DRNS shall treat the DCHs in the *DCHs To Add* IE as a set of co-ordinated DCHs. The DRNS shall include these DCHs in the new configuration only if it can include all of them in the new configuration.
- If the *DCH Specific Info* IE includes the *Unidirectional DCH Indicator* IE set to "Uplink DCH only', the DRNS shall ignore the *Transport Format Set* IE for the downlink for this DCH. As a consequence this DCH is not included as a part of the downlink CCTrCH.
- If the *DCH Specific Info* IE includes the *Unidirectional DCH Indicator* IE set to "Downlink DCH only', the DRNS shall ignore the *Transport Format Set* IE for the uplink for this DCH. As a consequence this DCH is not included as a part of the uplink CCTrCH.
- [FDD For each DCH which do not belong to a set of co-ordinated DCHs and which includes a *QE-Selector* IE set to "selected", the DRNS shall use the Transport channel BER from that DCH for the QE in the UL data frames. If no Transport channel BER is available for the selected DCH, the DRNS shall use the Physical channel BER for the QE, ref. [4]. If the *QE-Selector* IE is set to "non-selected", the DRNS shall use the Physical channel BER for the QE in the UL data frames, ref. [4].]
- For a set of co-ordinated DCHs, the DRNS shall use the Transport channel BER from the DCH with the *QE-Selector* IE set to "selected" for the QE in the UL data frames, ref. [4]. [FDD If no Transport channel BER is available for the selected DCH, the DRNS shall use the Physical channel BER for the QE, ref. [4]. If all DCHs have the *QE-Selector* IE set to "non-selected", the DRNS shall use the Physical channel BER for the QE, ref. [4].] [TDD If no Transport channel BER is available for the selected DCH, the DRNS shall use the Physical channel BER for the QE, ref. [4].] [TDD If no Transport channel BER is available for the selected DCH, the DRNS shall use 0 for the QE, ref. [4].]
- The DRNS should store the *Frame Handling Priority* IE received for a DCH to be added in the new configuration. The received Frame Handling Priority should be used when prioritising between different frames in the downlink on the Uu interface in congestion situations within the DRNS once the new configuration has been activated.
- If the *TNL QoS* IE is included for a DCH or a set of co-ordinated DCHs and if ALCAP is not used, the DRNS may use this information to determine the transport bearer characteristics to apply for the uplink for the related DCH or set of co-ordinated DCHs.
- The DRNS should store the *Traffic Class* IE received for a DCH to be added in the new configuration. The *Traffic Class* IE may be used to determine the transport bearer characteristics to apply between DRNC and Node B for the related DCH or set of co-ordinated DCHs. The DRNC should ignore the *Traffic Class* IE if the *TrCH Source Statistics Descriptor* IE indicates the value "RRC".
- The DRNS shall use the included *UL FP Mode* IE for a DCH or a set of co-ordinated DCHs to be added as the new FP Mode in the Uplink of the user plane for the DCH or the set of co-ordinated DCHs in the new configuration.
- The DRNS shall use the included *ToAWS* IE for a DCH or a set of co-ordinated DCHs to be added as the new Time of Arrival Window Startpoint in the user plane for the DCH or the set of co-ordinated DCHs in the new configuration.
- The DRNS shall use the included *ToAWE* IE for a DCH or a set of co-ordinated DCHs to be added as the new Time of Arrival Window Endpoint in the user plane for the DCH or the set of co-ordinated DCHs in the new configuration.

3GPP TS 25.423 version 6.11.0 Release 6

- [3.84Mcps TDD The DRNC shall include the *Secondary CCPCH Info TDD* IE in the RADIO LINK RECONFIGURATION READY message if at least one DSCH or USCH exists in the new configuration.]
- [1.28Mcps TDD The DRNC shall include the *Secondary CCPCH Info TDD LCR* IE in the RADIO LINK RECONFIGURATION READY message if at least one DSCH or USCH exists in the new configuration.]
- If the *DCHs To Add* IE contains a *DCH Specific Info* IE which includes the *Guaranteed Rate Information* IE, the DRNS shall treat the included IEs according to the following:
 - If the *Guaranteed Rate Information* IE includes the *Guaranteed UL Rate* IE, the DRNS shall apply the new Guaranteed Rate in the uplink of this DCH in the new configuration. The DRNS may decide to request the SRNC to limit the user rate of the uplink of the DCH at any point in time after activating the new configuration. The DRNS may request the SRNC to reduce the user rate of the uplink of the DCH below the guaranteed bit rate, however, whenever possible the DRNS should request the SRNC to reduce the user rate between the maximum bit rate and the guaranteed bit rate. If the *DCH Specific Info* IE in the *DCHs To Add* IE does not include the *Guaranteed UL Rate* IE, the DRNS shall not limit the user rate of the uplink of the DCH.
 - If the *Guaranteed Rate Information* IE includes the *Guaranteed DL Rate* IE, the DRNS shall apply the new Guaranteed Rate in the downlink of this DCH in the new configuration. The DRNS may decide to request the SRNC to limit the user rate of the downlink of the DCH at any point in time after activating the new configuration. The DRNS may request the SRNC to reduce the user rate of the downlink of the DCH below the guaranteed bit rate, however, whenever possible the DRNS should request the SRNC to reduce the user rate between the maximum bit rate and the guaranteed bit rate. If the *DCH Specific Info* IE in the *DCHs To Add* IE does not include the *Guaranteed DL Rate* IE, the DRNS shall not limit the user rate of the downlink of the DCH.
- [TDD The DRNS shall apply the *CCTrCH ID* IE (for the DL) in the Downlink of this DCH in the new configuration.]
- [TDD The DRNS shall apply the *CCTrCH ID* IE (for the UL) in the Uplink of this DCH in the new configuration.]

DCH Deletion:

If the RADIO LINK RECONFIGURATION PREPARE message includes any *DCH To Delete*, the DRNS shall not include the referenced DCHs in the new configuration.

If all of the DCHs belonging to a set of co-ordinated DCHs are requested to be deleted, the DRNS shall not include this set of co-ordinated DCHs in the new configuration.

Physical Channel Modification:

[FDD - If the RADIO LINK RECONFIGURATION PREPARE message includes an *UL DPCH Information* IE, the DRNS shall apply the parameters to the new configuration as follows:]

- [FDD If the *UL DPCH Information* IE includes the *Uplink Scrambling Code* IE, the DRNS shall apply this Uplink Scrambling Code to the new configuration.]
- [FDD If the *UL DPCH Information* IE includes the *Min UL Channelisation Code Length* IE, the DRNS shall apply the new Min UL Channelisation Code Length in the new configuration. The DRNS shall apply the contents of the *Max Number of UL DPDCHs* IE (if it is included) in the new configuration.]
- [FDD If the *UL DPCH Information* IE includes the *TFCS* IE, the DRNS shall use the *TFCS* IE for the UL when reserving resources for the uplink of the new configuration. The DRNS shall apply the new TFCS in the uplink of the new configuration.]
- [FDD If the *UL DPCH Information* IE includes the *UL DPCCH Slot Format* IE, the DRNS shall apply the new Uplink DPCCH *Slot Format* to the new configuration.]
- [FDD If the *UL DPCH Information* IE includes the *UL SIR Target* IE, the DRNS shall use the value for the UL inner loop power control when the new configuration is being used.]
- [FDD If the *UL DPCH Information* IE includes the *Puncture Limit* IE, the DRNS shall apply the value in the uplink of the new configuration.]

3GPP TS 25.423 version 6.11.0 Release 6

- [FDD If the *UL DPCH Information* IE includes the *Diversity Mode* IE, the DRNS shall apply diversity according to the given value.]
- [FDD If the *UL DPCH Information* IE includes the *UL DPDCH Indicator For E-DCH Operation* IE and it is set to "UL DPDCH not present", the UL DPDCH resources shall be removed from the configuration.]

[FDD - If the RADIO LINK RECONFIGURATION PREPARE message includes a *DL DPCH Information* IE and the concerned UE Context is configured to use F-DPCH in the downlink in the old configuration, the DRNS shall configure the concerned UE Context to use DPCH in the downlink in the new configuration. In this case, if at least one Transmission Gap Pattern Sequence is configured with an SF/2 downlink compressed mode method in the new configuration, the DRNC shall include the *Transmission Gap Pattern Sequence Scrambling Code Information* IE in the RADIO LINK RECONFIGURATION READY message indicating for each Channelisation Code whether the alternative scrambling code shall be used or not].

- [FDD - If the RADIO LINK RECONFIGURATION PREPARE message includes the *DL DPCH Power Information* IE, the DRNS shall use the information contained in it for the power settings of the DL DPCH. In particular, if the received *Inner Loop DL PC Status* IE is set to "Active", the DRNS shall activate the inner loop DL power control for all RLs. If *Inner Loop DL PC Status* IE is set to "Inactive", the DRNS shall deactivate the inner loop DL power control for all RLs according to ref. [10]. Furthermore, the DRNC shall include the *DL Code Information* IE in the RADIO LINK RECONFIGURATION READY.]

[FDD - If the RADIO LINK RECONFIGURATION PREPARE message includes a *DL DPCH Information* IE, the DRNS shall apply the parameters to the new configuration as follows:]

- [FDD If the *DL DPCH Information* IE includes the *Number of DL Channelisation Codes* IE, the DRNS shall allocate given number of Downlink Channelisation Codes per Radio Link and apply the new Downlink Channelisation Code(s) to the new configuration. Each Downlink Channelisation Code allocated for the new configuration shall be included in the RADIO LINK RECONFIGURATION READY message within the *DL Code Information* IE as a *FDD DL Channelisation Code Number* IE when sent to the SRNC. If some Transmission Gap Pattern sequences using "SF/2" method are already initialised in the DRNS, DRNC shall include the *Transmission Gap Pattern Sequence Scrambling Code Information* IE in the RADIO LINK RECONFIGURATION READY message in case the DRNS selects to change the Scrambling code change method for one or more DL Channelisation Code.]
- [FDD When more than one DL DPDCH are assigned per RL, the segmented physical channel shall be mapped on to DL DPDCHs according to [8]. When *p* number of DL DPDCHs are assigned to each RL, the first pair of DL Scrambling Code and FDD DL Channelisation Code Number corresponds to "*PhCH number 1*", the second to "*PhCH number 2*", and so on until the *p*th to "*PhCH number p*".]
- [FDD If the *DL DPCH Information* IE includes the *TFCS* IE, the DRNS shall use the *TFCS* IE for the DL when reserving resources for the downlink of the new configuration. The DRNS shall apply the new TFCS in the Downlink of the new configuration.]
- [FDD If the *DL DPCH Information* IE includes the *DL DPCH Slot Format* IE, the DRNS shall apply the new slot format used in DPCH in DL.]
- [FDD If the *DL DPCH Information* IE includes the *TFCI Signalling Mode* IE, the DRNS shall apply the new signalling mode of the TFCI.]
- [FDD If the *DL DPCH Information* IE includes the *Multiplexing Position* IE, the DRNS shall apply the new parameter to define whether fixed or flexible positions of transport channels shall be used in the physical channel.]
- [FDD If the *DL DPCH Information* IE includes the *Limited Power Increase* IE set to "Used", the DRNS shall, if supported, use Limited Power Increase according to ref. [10] subclause 5.2.1 for the inner loop DL power control in the new configuration.]
- [FDD If the *DL DPCH Information* IE includes the *Limited Power Increase* IE set to "Not Used", the DRNS shall not use Limited Power Increase for the inner loop DL power control in the new configuration.]

[FDD - If the RADIO LINK RECONFIGURATION PREPARE message includes the *F-DPCH Information* IE, the DRNS shall configure the concerned UE Context to use F-DPCH in the downlink in the new configuration.]

[FDD - If the RADIO LINK RECONFIGURATION PREPARE message includes the *Transmission Gap Pattern* Sequence Information IE, the DRNS shall store the new information about the Transmission Gap Pattern Sequences to

be used in the new Compressed Mode Configuration. Any Transmission Gap Pattern Sequences already existing in the previous Compressed Mode Configuration are replaced by the new sequences once the new Compressed Mode Configuration has been activated or once the previous Compressed Mode Configuration has been deactivated. This new Compressed Mode Configuration shall be valid in the DRNS until the next Compressed Mode Configuration is configured in the DRNS or until the last Radio Link is deleted.]

[FDD - If the RADIO LINK RECONFIGURATION PREPARE message includes the *Transmission Gap Pattern* Sequence Information IE and the Downlink Compressed Mode Method IE in one or more Transmission Gap Pattern Sequence within the *Transmission Gap Pattern Sequence Information* IE is set to "SF/2" and the UE Context is configured to use DPCH in the downlink in the new configuration, the DRNC shall include the *Transmission Gap Pattern Sequence Scrambling Code Information* IE in the RADIO LINK RECONFIGURATION READY message indicating for each Channelisation Code whether the alternative scrambling code shall be used or not].

[FDD - If the RADIO LINK RECONFIGURATION PREPARE message includes an *E-DPCH Information* IE, the DRNS shall apply the parameters to the new configuration as follows:]

- [FDD If the *E-DPCH Information* IE includes the *Maximum Set of E-DPDCHs* IE, the DRNS shall apply the contents of the Maximum Set in the new configuration.]
- [FDD If the *E-DPCH Information* IE includes the *Puncture Limit* IE, the DRNS shall apply the value in the uplink of the new configuration]
- [FDD If the *E-DPCH Information* IE includes the *E-TFCS Information* IE, the DRNS shall use the *E-TFCS Information* IE for the E-DCH when reserving resources for the uplink of the new configuration. The DRNS shall apply the new TFCS in the uplink of the new configuration. If the *E-TFCS Information* IE contains the *E-DCH Minimum Set E-TFCI* IE the DRNS shall use the value for the related resource allocation operation.]
- [FDD If the *E-DPCH Information* IE includes the *E-TTI* IE, the DRNS shall use the value when the new configuration is being used.]
- [FDD If the *E-DPCH Information* IE includes the *E-DPCCH Power Offset* IE, the DRNS shall use the value when the new configuration is being used.]
- [FDD If the *E-DPCH Information* IE includes the *E-RGCH 2-Index-Step* IE, the DRNS shall use the value when the new configuration is being used.]
- [FDD If the *E-DPCH Information* IE includes the *E-RGCH 3-Index-Step* IE, the DRNS shall use the value when the new configuration is being used.]
- [FDD If the *E-DPCH Information* IE includes the *E-DCH HARQ Info* IE, the DRNS shall use the value when the new configuration is being used.]
- [FDD If the *E-DPCH Information* IE includes the *HS-DSCH Configured Indicator* IE, the DRNS shall use the value when the new configuration is being used.]

[TDD - UL/DL CCTrCH Modification]

[TDD - If the RADIO LINK RECONFIGURATION PREPARE message includes any UL CCTrCH To Modify IEs or DL CCTrCH To Modify IEs, then the DRNS shall treat them each as follows:]

- [TDD If any of the UL CCTrCH To Modify IEs or DL CCTrCH To Modify IEs includes any of the TFCS IE, TFCI coding IE, Puncture limit IE, or TPC CCTrCH ID IEs the DRNS shall apply these as the new values, otherwise the previous values specified for this CCTrCH are still applicable.]
- [TDD If any of the following listed DPCH information IEs are modified in the new prepared configuration, the DRNC shall include in the RADIO LINK RECONFIGURATION READY message the IEs indicating the new values: *Repetition Period* IE, *Repetition Length* IE, *TDD DPCH Offset* IE, [3.84Mcps TDD *UL Timeslot Information* IE,] [1.28Mcps TDD *UL Timeslot Information LCR* IE,] [3.84Mcps TDD *DL Timeslot Information* IE,] [1.28Mcps TDD *DL Timeslot Information LCR* IE,] [3.84Mcps TDD *Midamble Shift And Burst Type* IE,] [1.28Mcps TDD *Midamble Shift LCR* IE,] *TFCI Presence* IE, [3.84Mcps TDD *TDD Channelisation Code* IE,] [1.28Mcps TDD and/or *TDD Channelisation Code* IE,] [1.28Mcps TDD *TDD LD PCH Time Slot Format LCR* IE or *TDD DL DPCH Time Slot Format LCR* IE].]
- [1.28Mcps TDD If the *UL CCTrCH To Modify* IE includes the *UL SIR Target* IE, the DRNS shall use the value for the UL inner loop power control according [12] and [22] in the new configuration.]

- [TDD If any of the *DL CCTrCH To Modify* IEs includes any *TPC CCTrCH ID* IEs, the DRNS shall apply these as the new values, otherwise the previous values specified for this CCTrCH are still applicable.]
- [1.28Mcps TDD If the *UL CCTrCH to Modify* IE includes the *TDD TPC Uplink Step Size* IE, the DRNS shall apply this value to the uplink TPC step size in the new configuration.]
- [TDD If the *DL CCTrCH to Modify* IE includes the *TDD TPC Downlink Step Size* IE, the DRNS shall apply this value to the downlink TPC step size in the new configuration.]

[TDD - UL/DL CCTrCH Addition]

[TDD - If the RADIO LINK RECONFIGURATION PREPARE message includes any *UL CCTrCH To Add* IEs or *DL CCTrCH To Add* IEs, the DRNS shall include this CCTrCH in the new configuration.]

[TDD - If the RADIO LINK RECONFIGURATION PREPARE message includes any *DCHs to Add* IEs, the DRNC shall include in the RADIO LINK RECONFIGURATION READY message the DPCH information in [3.84Mcps TDD - *UL DPCH to be Added IE/DL DPCH to be Added* IEs] [1.28Mcps TDD - *UL DPCH to be Added LCR* IE/*DL DPCH to be Added IEs*] [1.28Mcps TDD - *UL DPCH to be Added LCR* IE/*DL DPCH to be Added LCR* IEs] [3.84Mcps TDD - If no UL DPCH is active before a reconfiguration which adds an UL DPCH, and if a valid Rx Timing Deviation measurement is known in DRNC, then the DRNC shall include the *Rx Timing Deviation* IE in the RADIO LINK RECONFIGURATION READY message].]

[TDD - If the RADIO LINK RECONFIGURATION PREPARE message includes the *TDD TPC Downlink Step Size* IE within a *DL CCTrCH To Add* IE, the DRNS shall set the TPC step size of that CCTrCH to that value, otherwise the DRNS shall use the same value as the lowest numbered DL CCTrCH in the current configuration.]

[1.28Mcps TDD - The DRNS shall use the *UL SIR Target* IE in the *UL CCTrCH To Add* IE as the UL SIR value for the inner loop power control for this CCTrCH according [12] and [22] in the new configuration.]

[TDD - If any of the *DL CCTrCH To Add* IEs includes any *TPC CCTrCH ID* IEs, the DRNS shall configure the identified UL CCTrCHs with TPC according to the parameters given in the message.]

[1.28Mcps TDD - If the UL CCTrCH To Add IE includes TDD TPC Uplink Step Size IE, the DRNS shall apply the uplink TPC step size in the new configuration.]

[TDD - UL/DL CCTrCH Deletion]

[TDD - If the RADIO LINK RECONFIGURATION PREPARE message includes any *UL CCTrCH To Delete* IEs or *DL CCTrCH To Delete* IEs, the DRNS shall remove this CCTrCH in the new configuration, and the DRNC shall include in the RADIO LINK RECONFIGURATION READY message corresponding *UL DPCH to be Deleted* IEs and *DL DPCH to be Deleted* IEs.]

DL Power Control:

- [FDD - If the *RL Information* IE includes the *DL Reference Power* IEs and power balancing is active, DRNS shall update the reference power of the power balancing in the indicated RL(s), if updating of power balancing parameters by the RADIO LINK RECONFIGURATION PREPARE message is supported, at the CFN in the RADIO LINK RECONFIGURATION COMMIT message, according to subclause 8.3.15, using the *DL Reference Power* IE. If the CFN modulo the value of the *Adjustment Period* IE is not equal to 0, the power balancing continues with the old reference power until the end of the current adjustment period, and the updated reference power shall be used from the next adjustment period.]

[FDD - If updating of power balancing parameters by the RADIO LINK RECONFIGURATION PREPARE message is supported by the DRNS, the DRNC shall include the *DL Power Balancing Updated Indicator* IE in the *RL Information Response* IE for each affected RL in the RADIO LINK RECONFIGURATION READY message.]

[TDD – DSCH Addition/Modification/Deletion]:

[TDD - If the RADIO LINK RECONFIGURATION PREPARE message includes any *DSCH To Add*, *DSCH To Modify* or *DSCH To Delete* IEs, then the DRNS shall use this information to add/modify/delete the indicated DSCH channels to/from the radio link, in the same way as the DCH info is used to add/modify/release DCHs.]

[TDD - If the RADIO LINK RECONFIGURATION PREPARE message includes any *DSCH To Add* IE, then the DRNS shall use the *Allocation/Retention Priority* IE, *Scheduling Priority Indicator* IE and *TrCH Source Statistics Descriptor* IE to define a set of DSCH Priority classes each of which is associated with a set of supported MAC-c/sh SDU lengths.]

[TDD - The DRNC shall include in the RADIO LINK RECONFIGURATION READY message both the *Transport Layer Address* IE and the *Binding ID* IE for the transport bearer to be established for each added DSCH.]

[TDD - If the RADIO LINK RECONFIGURATION PREPARE message includes any *DSCH To Add* IE, then the DRNS may use the *Traffic Class* IE to determine the transport bearer characteristics to apply between DRNC and Node B for the related DSCHs.]

[TDD - If the RADIO LINK RECONFIGURATION PREPARE message includes any *DSCH To Modify* IE, then the DRNS shall treat them each as follows:]

- [TDD The DRNC shall include in the RADIO LINK RECONFIGURATION READY message both the *Transport Layer Address* IE and the *Binding ID* IE for any new transport bearer to be established for each modified DSCH.]
- [TDD If the *DSCHs To Modify* IE includes the *CCTrCH ID* IE, then the DRNS shall map the DSCH onto the referenced DL CCTrCH.]
- [TDD If the *DSCHs To Modify* IE includes any of the *Allocation/Retention Priority* IE, *Scheduling Priority Indicator* IE or *TrCH Source Statistics Descriptor* IE, the DNRS shall use them to update the set of DSCH Priority classes each of which is associated with a set of supported MAC-c/sh SDU lengths.]
- [TDD If the *DSCHs To Modify* IE includes any of the *Transport Format Set* IE or *BLER* IE, the DRNS shall apply the parameters to the new configuration.]
- [TDD If the *DSCHs To Modify* IE includes the *Traffic Class* IE, the DRNS may use this information to determine the transport bearer characteristics to apply between DRNC and Node B for the related DSCHs.]

[3.84 Mcps TDD - The DRNC shall include the *Secondary CCPCH Info TDD* IE in the RADIO LINK RECONFIGURATION READY message if a DSCH is added and at least one DCH exists in the new configuration. The DRNC shall also include the *Secondary CCPCH Info TDD* IE in the RADIO LINK RECONFIGURATION READY message if the SHCCH messages for this radio link will be transmitted over a different secondary CCPCH than selected by the UE from system information.]

[1.28 Mcps TDD - The DRNC shall include the *Secondary CCPCH Info TDD LCR* IE in the RADIO LINK RECONFIGURATION READY message if a DSCH is added and at least one DCH exists in the new configuration. The DRNC shall also include the *Secondary CCPCH Info TDD LCR* IE in the RADIO LINK RECONFIGURATION READY message if the SHCCH messages for this radio link will be transmitted over a different secondary CCPCH than selected by the UE from system information.]

[TDD - The DRNC shall include the *DSCH Initial Window Size* IE in the RADIO LINK RECONFIGURATION READY message for each DSCH, if the DRNS allows the SRNC to start transmission of MAC-c/sh SDUs before the DRNS has allocated capacity on user plane as described in [32].]

[TDD USCH Addition/Modification/Deletion]

[TDD - If the RADIO LINK RECONFIGURATION PREPARE message includes any USCH To Modify, USCH To Add or USCH To Delete IEs, then the DRNS shall use this information to add/modify/delete the indicated USCH channels to/from the radio link, in the same way as the DCH info is used to add/modify/release DCHs.]

[TDD - If the RADIO LINK RECONFIGURATION PREPARE message includes any USCH To Add IE, then, the DRNS shall use the Allocation/Retention Priority IE, Scheduling Priority Indicator IE and TrCH Source Statistics Descriptor IE to define a set of USCH Priority classes each of which is associated with a set of supported MAC-c/sh SDU lengths.]

[TDD - If the RADIO LINK RECONFIGURATION PREPARE message includes any USCH To Add IE, then the DRNS may use the *Traffic Class* IE to determine the transport bearer characteristics to apply between DRNC and Node B for the related USCHs.]

[TDD – If the RADIO LINK RECONFIGURATION PREPARE message includes any USCH To Add IE, if the TNL QoS IE is included and if ALCAP is not used, the DRNS may use the TNL QoS IE to determine the transport bearer characteristics to apply for the related USCHs.]

[TDD - The DRNC shall include in the RADIO LINK RECONFIGURATION READY message both the *Transport Layer Address* IE and the *Binding ID* IE for the transport bearer to be established for each added USCH.]

[TDD - If the RADIO LINK RECONFIGURATION PREPARE message includes any USCH To Modify IE, then the DRNS shall treat them each as follows:]

- [TDD If the USCH To Modify IE includes any of the Allocation/Retention Priority IE, Scheduling Priority Indicator IE or TrCH Source Statistics Descriptor IE, the DNRS shall use them to update the set of USCH Priority classes.]
- [TDD If the USCH To Modify IE includes any of the CCTrCH ID IE, Transport Format Set IE, BLER IE or RB Info IE, the DRNS shall apply the parameters to the new configuration.]
- [TDD If the USCHs To Modify IE includes the Traffic Class IE, the DRNS may use this information to determine the transport bearer characteristics to apply between DRNC and Node B for the related USCHs.]
- [3.84Mcps TDD The DRNC shall include the *Secondary CCPCH Info TDD* IE in the RADIO LINK RECONFIGURATION READY message if a USCH is added and at least one DCH exists in the new configuration. The DRNC shall also include the *Secondary CCPCH Info TDD* IE in the RADIO LINK RECONFIGURATION READY message if the SHCCH messages for this radio link will be transmitted over a different secondary CCPCH than selected by the UE from system information.]
- [1.28Mcps TDD The DRNC shall include the *Secondary CCPCH Info TDD LCR* IE in the RADIO LINK RECONFIGURATION READY message if a USCH is added and at least one DCH exists in the new configuration. The DRNC shall also include the *Secondary CCPCH Info TDD LCR* IE in the RADIO LINK RECONFIGURATION READY message if the SHCCH messages for this radio link will be transmitted over a different secondary CCPCH than selected by the UE from system information.]
- [TDD if the *TNL QoS* IE is included and if ALCAP is not used, the DRNS may use the *TNL QoS* IE to determine the transport bearer characteristics to apply for the related USCHs.]
- [TDD The DRNC shall include in the RADIO LINK RECONFIGURATION READY message both the *Transport Layer Address* IE and the *Binding ID* IE for any new transport bearer to be established for each modified USCH.]

RL Information:

[FDD - If the *RL Information* IE includes the *DL DPCH Timing Adjustment* IE, the DRNS shall adjust the timing of the radio link accordingly in the new configuration. If the UE Context is configured to use F-DPCH in the downlink in the new configuration, the DRNC may include the *DL Code Information* IE in the RADIO LINK RECONFIGURATION READY message.]

HS-DSCH Setup:

If the HS-DSCH Information IE is present in the RADIO LINK RECONFIGURATION PREPARE message, then:

- The DRNS shall setup the requested HS-PDSCH resources on the Serving HS-DSCH Radio Link indicated by the *HS-PDSCH RL ID* IE.
- The DRNC shall include the *HARQ Memory Partitioning* IE in the [FDD *HS-DSCH FDD Information Response* IE] [TDD *HS-DSCH TDD Information Response* IE] in the RADIO LINK RECONFIGURATION READY message.
- The DRNC shall allocate an HS-DSCH-RNTI to the UE Context and include the *HS-DSCH-RNTI* IE in the RADIO LINK RECONFIGURATION READY message.
- The DRNS may use the *Traffic Class* IE for a specific HS-DSCH MAC-d flow to determine the transport bearer characteristics to apply between DRNC and Node B.
- If fields are to be included in the User Plane by the SRNC to handle TNL Congestion Control for HSDPA in the DRNS, then the DRNC shall include the *User Plane Congestion Fields Inclusion* IE in the *HS-DSCH Information Response* IE.
- If the RADIO LINK RECONFIGURATION PREPARE message includes the *MAC-hs Guaranteed Bit Rate* IE for a Priority Queue in the *HS-DSCH MAC-d Flows Information* IE in the *HS-DSCH Information* IE, then the DRNS shall use this information to optimise MAC-hs scheduling decisions for the related HSDPA Priority Queue.

- If the RADIO LINK RECONFIGURATION PREPARE message includes the *Discard Timer* IE for a Priority Queue in the *HS-DSCH MAC-d Flows Information* IE in the *HS-DSCH Information* IE, then the DRNS shall use this information to discard out-of-date MAC-hs SDUs from the related HSDPA Priority Queue.
- The DRNC shall include the HS-DSCH Initial Capacity Allocation IE in the [FDD HS-DSCH FDD Information Response IE] [TDD – HS-DSCH TDD Information Response IE] in the RADIO LINK RECONFIGURATION READY message for every HS-DSCH MAC-d flow being established, if the DRNS allows the SRNC to start transmission of MAC-d PDUs before the DRNS has allocated capacity on user plane as described in [32].
- [FDD If the RADIO LINK RECONFIGURATION PREPARE message includes the *HS-SCCH Power Offset* IE in the *HS-DSCH Information* IE, then the DRNS may use this value to determine the HS-SCCH power. The HS-SCCH Power Offset should be applied for any HS-SCCH transmission to this UE.]
- [FDD The DRNC shall include the *Measurement Power Offset* IE in the *HS-DSCH Information Response* IE in the RADIO LINK RECONFIGURATION READY message.]
- [FDD The DRNS shall allocate HS-SCCH codes corresponding to the HS-DSCH and the DRNC shall include the *HS-SCCH Specific Information Response* IE in the *HS-DSCH FDD Information Response* IE in the RADIO LINK RECONFIGURATION READY message.]
- [TDD The DRNS shall allocate HS-SCCH parameters corresponding to the HS-DSCH and the DRNC shall include the [3.84Mcps TDD - HS-SCCH Specific Information Response IE] [1.28Mcps TDD - HS-SCCH Specific Information Response LCR IE] in the HS-DSCH TDD Information Response IE in the RADIO LINK RECONFIGURATION READY message.]
- [FDD The DRNC shall include the *HS-PDSCH And HS-SCCH Scrambling Code* IE in the *HS-DSCH FDD* Information Response IE in the RADIO LINK RECONFIGURATION READY message.]
- [FDD If the RADIO LINK RECONFIGURATION PREPARE message includes the HARQ Preamble Mode IE in the HS-DSCH Information IE, then the DRNS shall use the indicated HARQ Preamble Mode as described in [10], if HS-DPCCH ACK/NACK preamble and postamble is supported. Then, in this case, if the mode 1 is applied, the DRNC shall include the HARQ Preamble Mode Activation Indicator IE in the HS-DSCH Information Response IE in the RADIO LINK RECONFIGURATION READY message. If the HARQ Preamble Mode IE is not included or if the mode 0 is applied, then the DRNC shall not include the HARQ Preamble Mode Activation Indicator IE in the HS-DSCH Information Response IE in the RADIO LINK RECONFIGURATION READY message.]

Intra-DRNS Serving HS-DSCH Radio Link Change:

If the RADIO LINK RECONFIGURATION PREPARE message includes the *HS-PDSCH RL ID* IE, this indicates the new Serving HS-DSCH Radio Link:

- The DRNS shall release the HS-PDSCH resources on the old Serving HS-DSCH Radio Link and setup the HS-PDSCH resources on the new Serving HS-DSCH Radio Link.
- The DRNC may include the *HARQ Memory Partitioning* IE in the [FDD *HS-DSCH FDD Information Response* IE] [TDD *HS-DSCH TDD Information Response* IE] in the RADIO LINK RECONFIGURATION READY message.
- If fields are to be included in the User Plane by the SRNC to handle TNL Congestion Control for HSDPA in the DRNS, then the DRNC shall include the *User Plane Congestion Fields Inclusion* IE in the *HS-DSCH Information Response* IE.
- The DRNC shall allocate a new HS-DSCH-RNTI to the UE Context and include the *HS-DSCH-RNTI* IE in the RADIO LINK RECONFIGURATION READY message.
- If a reset of the MAC-hs is not required the DRNS shall include the *MAC-hs Reset Indicator* IE in the RADIO LINK RECONFIGURATION READY message.
- [FDD The DRNC shall include the *Measurement Power Offset* IE in the *HS-DSCH Information Response* IE in the RADIO LINK RECONFIGURATION READY message.]

- [FDD The DRNS shall allocate HS-SCCH codes corresponding to the HS-DSCH and the DRNC shall include the *HS-SCCH Specific Information Response* IE in the *HS-DSCH FDD Information Response* IE in the RADIO LINK RECONFIGURATION READY message.]
- [TDD The DRNS shall allocate HS-SCCH parameters corresponding to the HS-DSCH and the DRNC shall include the [3.84Mcps TDD *HS-SCCH Specific Information Response* IE] [1.28Mcps TDD *HS-SCCH Specific Information Response LCR* IE] in the *HS-DSCH TDD Information Response* IE in the RADIO LINK RECONFIGURATION READY message.]
- [TDD The DRNC shall include the [3.84 Mcps TDD *HS-PDSCH Timeslot Specific Information* IE] [1.28 Mcps TDD *HS-PDSCH Timeslot Specific Information LCR* IE] in the *HS-DSCH Information Response* IE in the RADIO LINK SETUP RESPONSE message.]
- [FDD The DRNC shall include the *HS-PDSCH And HS-SCCH Scrambling Code* IE in the *HS-DSCH FDD* Information Response IE in the RADIO LINK RECONFIGURATION READY message.]
- The DRNC may include the *Transport Layer Address* IE and the *Binding ID* IE for HS-DSCH MAC-d flow in the [FDD HS-DSCH FDD Information Response IE] [TDD HS-DSCH TDD Information Response IE] in the RADIO LINK RECONFIGURATION READY message.

HS-DSCH Modification:

If the RADIO LINK RECONFIGURATION PREPARE message includes the *HS-DSCH Information To Modify* IE, then:

- The DRNC shall include the *HS-DSCH Initial Capacity Allocation* IE for each HS-DSCH MAC-d flow being modified for which a new transport bearer was requested with the *Transport Bearer Request Indicator* IE, if the DRNS allows the SRNC to start transmission of MAC-d PDUs before the DRNS has allocated capacity on user plane as described in [32].
- If the RADIO LINK RECONFIGURATION PREPARE message includes the *Traffic Class* IE in the *HS-DSCH Information To Modify* IE for a specific HS-DSCH MAC-d flow, the DRNS may use this information to determine the transport bearer characteristics to apply between DRNC and Node B.
- If the RADIO LINK RECONFIGURATION PREPARE message includes the *MAC-hs Guaranteed Bit Rate* IE in the *HS-DSCH Information To Modify* IE, the DRNS shall use this information to optimise MAC-hs scheduling decisions for the related HSDPA Priority Queue.
- If the RADIO LINK RECONFIGURATION PREPARE message includes the *Discard Timer* IE for a Priority Queue in the *HS-DSCH Information To Modify* IE, then the DRNS shall use this information to discard out-of-date MAC-hs SDUs from the related HSDPA Priority Queue.
- If the RADIO LINK RECONFIGURATION PREPARE message includes the *MAC-hs Window Size* IE or *T1* IE in the *HS-DSCH Information To Modify* IE, then the DRNS shall use the indicated values in the new configuration for the related HSDPA Priority Queue.
- If the RADIO LINK RECONFIGURATION PREPARE message includes the *MAC-d PDU Size Index* IE in the *Modify Priority Queue* choice, the DRNS shall delete the previous list of MAC-d PDU Size Index values for the related HSDPA Priority Queue and use the MAC-d PDU Size Index values indicated in the *MAC-d PDU Size Index* IE in the new configuration.
- [FDD If the RADIO LINK RECONFIGURATION PREPARE message includes the *CQI Feedback Cycle k* IE, the *CQI Repetition Factor* IE, the *ACK-NACK Repetition Factor* IE, the *ACK Power Offset* IE, the *NACK Power Offset* IE or the *CQI Power Offset* IE in the *HS-DSCH Information To Modify* IE, then the DRNS shall use the indicated CQI Feedback Cycle k value, the CQI Repetition Factor or the ACK-NACK Repetition Factor, ACK Power Offset, the NACK Power Offset or the CQI Power Offset in the new configuration.]
- [FDD If the *HS-SCCH Power Offset* IE is included in the *HS-DSCH Information To Modify* IE, the DRNS may use this value to determine the HS-SCCH power. The HS-SCCH Power Offset should be applied for any HS-SCCH transmission to this UE.]
- [TDD If the RADIO LINK RECONFIGURATION PREPARE message includes the *TDD ACK NACK Power Offset* IE in the *HS-DSCH Information To Modify* IE, the DRNS shall use the indicated power offset in the new configuration.]

- [FDD If the *HS-DSCH Information To Modify* IE includes the *HS-SCCH Code Change Grant* IE, then the DRNS may modify the HS-SCCH codes corresponding to the HS-DSCH. The DRNC shall then report the codes which are used in the new configuration specified in the *HS-SCCH Specific Information Response* IE in the RADIO LINK RECONFIGURATION READY message.]
- [TDD If the HS-DSCH Information To Modify IE includes the HS-SCCH Code Change Grant IE, then the
 DRNS may modify the HS-SCCH parameters corresponding to the HS-DSCH. The DRNC shall then report the
 values for the parameters which are used in the new configuration specified in the [3.84Mcps TDD HS-SCCH
 Specific Information Response IE] [1.28Mcps TDD HS-SCCH Specific Information Response LCR IE] in the
 RADIO LINK RECONFIGURATION READY message.]
- [FDD If the RADIO LINK RECONFIGURATION PREPARE message includes the *HARQ Preamble Mode* IE in the *HS-DSCH Information To Modify* IE, then the Node B shall use the indicated HARQ Preamble Mode in the new configuration as described in [10], if HS-DPCCH ACK/NACK preamble and postamble is supported. Then, in this case, if the mode 1 is applied, the DRNC shall include the *HARQ Preamble Mode Activation Indicator* IE in the *HS-DSCH Information Response* IE in the RADIO LINK RECONFIGURATION READY message. If the *HARQ Preamble Mode* IE is not included or if the mode 0 is applied, then the DRNC shall not include the *HARQ Preamble Mode Activation Indicator* IE in the *HS-DSCH Information Response* IE in the RADIO LINK RECONFIGURATION READY message.]

HS-DSCH MAC-d Flow Addition/Deletion:

If the RADIO LINK RECONFIGURATION PREPARE message includes any *HS-DSCH MAC-d Flows To Add* or *HS-DSCH MAC-d Flows To Delete* IEs, then the DRNS shall use this information to add/delete the indicated HS-DSCH MAC-d flows on the Serving HS-DSCH Radio Link. When an HS-DSCH MAC-d flow is deleted, all its associated Priority Queues shall also be removed.

If the RADIO LINK RECONFIGURATION PREPARE message includes an *HS-DSCH MAC-d Flows To Delete* IE requesting the deletion of all remaining HS-DSCH MAC-d flows for the UE Context, then the DRNC shall delete the HS-DSCH configuration from the UE Context and release the HS-PDSCH resources.

If the RADIO LINK RECONFIGURATION PREPARE message includes the *HS-DSCH MAC-d Flows To Add* IE, then:

- The DRNS may use the *Traffic Class* IE for a specific HS-DSCH MAC-d flow to determine the transport bearer characteristics to apply between DRNC and Node B.
- The DRNC shall include the *HS-DSH Initial Capacity Allocation* IE in the RADIO LINK RECONFIGURATION READY message for every HS-DSCH MAC-d flow being added, if the DRNS allows the SRNC to start transmission of MAC-d PDUs before the DRNS has allocated capacity on user plane as described in [32].
- If the RADIO LINK RECONFIGURATION PREPARE message includes the *MAC-hs Guaranteed Bit Rate* IE in the *HS-DSCH MAC-d Flows To Add* IE, the DRNS shall use this information to optimise MAC-hs scheduling decisions for the related HSDPA Priority Queue.
- If the RADIO LINK RECONFIGURATION PREPARE message includes the *Discard Timer* IE for a Priority Queue in the *HS-DSCH MAC-d Flows To Add* IE, then the DRNS shall use this information to discard out-of-date MAC-hs SDUs from the related HSDPA Priority Queue.
- The DRNC may include the *HARQ Memory Partitioning* IE in the RADIO LINK RECONFIGURATION READY message.

[FDD - E-DCH Setup:]

[FDD - If the *E-DCH FDD Information* IE is present in the RADIO LINK RECONFIGURATION PREPARE message then:]

- [FDD If the RADIO LINK RECONFIGURATION PREPARE message includes the *MAC-es Guaranteed Bit Rate* IE in the *E-DCH Logical Channel Information* IE in the *E-DCH FDD Information* IE, then the DRNS shall use this information to optimise MAC-e scheduling decisions.]
- [FDD For all RLs having a common generation of E-RGCH information with another RL, or are candidates for a common generation of E-RGCH information with another RL, when this DRNS would contain the E-DCH serving RL, the DRNS shall assign to each RL the same value for the *E-DCH RL Set ID* IE, included in the

RADIO LINK RECONFIGURATION READY message, to uniquely identify these RLs as members of the same E-DCH RL Set within the UE Context.]

- [FDD If the RADIO LINK RECONFIGURATION PREPARE message includes the *E-DCH MAC-d Flow Multiplexing List* IE for an E-DCH MAC-d flow the DRNS shall use this information for the related resource allocation operation.]
- [FDD If the RADIO LINK RECONFIGURATION PREPARE message includes the *HARQ Process Allocation For 2ms Scheduled Transmission Grant* IE, the DRNS shall use this information for the related resource allocation operation.]
- [FDD If in the RADIO LINK RECONFIGURATION PREPARE message the E-DCH Grant Type is indicated as being 'E-DCH Non-Scheduled Transmission Grant' for an E-DCH MAC-d flow the DRNS shall assume non-scheduled grants being configured for that E-DCH MAC-d flow and shall use the information within the HARQ Process Allocation For 2ms Non-Scheduled Transmission Grant IE, if included, for the related resource allocation operation.]
- [FDD If in the RADIO LINK RECONFIGURATION PREPARE message the E-DCH Grant Type is indicated as being 'E-DCH Scheduled Transmission Grant' for an E-DCH MAC-d flow the DRNS shall assume scheduled grants being configured for that E-DCH MAC-d flow.]
- [FDD The DRNS may use the *Traffic Class* IE for a specific E-DCH MAC-d flow to determine the transport bearer characteristics to apply between DRNC and Node B.]
- [FDD If the *TNL QoS* IE is included for an E-DCH MAC-d flow and if ALCAP is not used, the *TNL QoS* IE may be used by the DRNS to determine the transport bearer characteristics to apply in the uplink for the related MAC-d flow.]
- [FDD If the RADIO LINK RECONFIGURATION PREPARE message includes the *Bundling Mode Indicator* IE for a E-DCH MAC-d flow in the *E-DCH MAC-d Flow Specific Information* IE in the *E-DCH FDD Information* IE and the *Bundling Mode Indicator* IE is set to "Bundling" and the *E-TTI* IE is set to "2ms", then the DRNS shall use the bundling mode for the E-DCH UL data frames for the related MAC-d flow, otherwise the DRNS shall use the non-bundling mode for the E-DCH UL data frames for the related MAC-d flow.]
- [FDD If the RADIO LINK RECONFIGURATION PREPARE message includes the *E-DCH Maximum Bitrate* IE for an E-DCH, the DRNS shall use this information for the related resource allocation operation, and when applicable, for E-DCH scheduling.]
- [FDD If the RADIO LINK RECONFIGURATION PREPARE message includes the *E-DCH Processing Overload Level* IE, then if the DRNS could not decode the E-DPCCH/E-DPDCH for the last consecutive number of TTIs, indicated in the *E-DCH Processing Overload Level* IE, because of processing issue, the DRNS shall notify the SRNC by initiating the Radio Link Failure procedure.]
- [FDD If the RADIO LINK RECONFIGURATION PREPARE message includes the *E-DCH ReferencePower Offset* IE, then the DRNS may use this value as a default HARQ power offset if it is not able to decode the MAC-e PDU and to determine the value of the actual HARQ power offset.]
- [FDD If the RADIO LINK RECONFIGURATION PREPARE message includes the *E-AGCH Power Offset* IE in the *RL Specific E-DCH Information* IE, then the DRNS may use this value to determine the E-AGCH power. The E-AGCH Power Offset should be applied for any E-AGCH transmission to this UE.]
- [FDD If the RADIO LINK RECONFIGURATION PREPARE message includes the *E-RGCH Power Offset* IE in the *RL Specific E-DCH Information* IE, then the DRNS may use this value to determine the E-RGCH power for the RL. The E-RGCH Power Offset should be applied for any E-RGCH transmission to this UE.]
- [FDD If the RADIO LINK RECONFIGURATION PREPARE message includes the *E-HICH Power Offset* IE in the *RL Specific E-DCH Information* IE, then the DRNS may use this value to determine the E-HICH power for the RL. The E-HICH Power Offset should be applied for any E-HICH transmission to this UE.]

[FDD – E-DCH Radio Link Handling:]

[FDD - If the RADIO LINK RECONFIGURATION PREPARE message includes the *E-DCH RL Indication* IE in the *RL Information* IE:]

- [FDD The DRNC shall setup the E-DCH resources, as requested or as configured in the UE context, on the Radio Links indicated by the *E-DCH RL Indication* IE, set to "E-DCH", in the *RL Information* IE.]
- [FDD The DRNC may include the *E-AGCH And E-RGCH/E-HICH FDD Scrambling Code* IE and shall include the *E-RGCH/E-HICH Channelisation Code* IE and the corresponding *E-HICH Signature Sequence* IE and the DRNC may include the corresponding *E-RGCH Signature Sequence* IE in the *E-DCH FDD DL Control Channel Information* IE in the RADIO LINK RECONFIGURATION READY message for every RL indicated by the *E-DCH RL Indication* IE, set to "E-DCH", in the *RL Information* IE.]
- [FDD The DRNC shall remove the E-DCH resources, if any, on the Radio Links, that are indicated by the *E*-DCH *RL Indication* IE set to "Non E-DCH", in the *RL Information* IE.]

[FDD - Serving E-DCH Radio Link Change:]

[FDD - If the RADIO LINK RECONFIGURATION PREPARE message includes the *Serving E-DCH RL ID* IE, this indicates the new Serving E-DCH Radio Link:]

- [FDD If the old Serving E-DCH RL is within this DRNS, the DRNS shall de-allocate the E-AGCH resources of the old Serving E-DCH Radio Link at the activation of the new configuration.]
- [FDD If the new Serving E-DCH RL is within this DRNS:]
 - [FDD the DRNS shall allocate a primary E-RNTI identifier or a secondary E-RNTI identifier or both for the new Serving E-DCH Radio Link and include these E-RNTI identifiers along with the channelisation code of the corresponding E-AGCH in the *E-DCH FDD DL Control Channel Information* IE in the *RL Information Response* IE for the indicated RL in the RADIO LINK RECONFIGURATION READY message.]
 - [FDD The DRNS may include the *Serving Grant Value* IE and *Primary/Secondary Grant Selector* IE in the RADIO LINK RECONFIGURATION READY message for the initial grant for the new serving E-DCH RL.]
 - [FDD If the E-DCH HARQ process allocation for 2ms TTI for scheduled and/or non-scheduled transmission shall be changed, the DRNS shall allocate resources according to the new/changed configuration and include the new/changed configuration in the *E-DCH FDD Information Response* IE in the RADIO LINK RECONFIGURATION READY message.]
 - [FDD If a serving cell change is performed the RADIO LINK RECONFIGURATION READY message may contain invalid data (see 9.2.2.4C).]
- [FDD The DRNS may include the *E-RGCH/E-HICH Channelisation Code* IE and/or the *E-HICH Signature Sequence* IE and/or the *E-RGCH Signature Sequence* IE or may alternatively include the *E-RGCH Release Indicator* IE in the *E-DCH FDD DL Control Channel Information* IE in the RADIO LINK RECONFIGURATION READY message for every E-DCH Radio Links in the DRNS.]

[FDD - E-DCH Modification:]

[FDD - If the RADIO LINK RECONFIGURATION PREPARE message includes the *E-DCH FDD Information To Modify* IE, then:]

- [FDD If the *E-DCH FDD Information To Modify* IE contains a *E-DCH MAC-d Flow Specific Information* IE which includes the *Allocation/Retention Priority* IE, the DRNS shall apply the new Allocation/Retention Priority to this E-DCH in the new configuration according to Annex A.]
- [FDD If the *TNL QoS* IE is included for an E-DCH MAC-d flow and if ALCAP is not used, the *TNL QoS* IE may be used by the DRNS to determine the transport bearer characteristics to apply in the uplink for the related MAC-d flow.]
- [FDD If the RADIO LINK RECONFIGURATION PREPARE message includes the *Data Description Indicator* IE, the DRNC shall use the DDI values indicated in the *Data Description Indicator* IE in the new configuration.]
- [FDD If the RADIO LINK RECONFIGURATION PREPARE message includes the *MAC-es Guaranteed Bit Rate* IE in the *E-DCH FDD Information To Modify* IE, the DRNS shall use this information to optimise MAC-e scheduling decisions.]

- [FDD If the RADIO LINK RECONFIGURATION PREPARE message includes the *Maximum Number of Retransmissions for E-DCH* IE for an E-DCH MAC-d flow in the *E-DCH FDD Information To Modify* IE, then the DRNS shall use this information to report if the maximum number of retransmissions has been exceeded.]
- [FDD If the RADIO LINK RECONFIGURATION PREPARE message includes the *E-DCH HARQ Power Offset FDD* IE in the *E-DCH FDD Information To Modify* IE for an E-DCH MAC-d flow the DRNS shall use this information for calculating the unquantised gain factor for an E-TFC ($\beta_{ed,i,uq}$) as defined in [10].]
- [FDD If the RADIO LINK RECONFIGURATION PREPARE message includes the *E-DCH MAC-d Flow Multiplexing List* IE for an E-DCH MAC-d flow the DRNS shall use this information for the related resource allocation operation.]
- [FDD If the RADIO LINK RECONFIGURATION PREPARE message includes the E-DCH Grant Type and it is indicated as being 'E-DCH Non-Scheduled Transmission Grant' for an E-DCH MAC-d flow the DRNS shall assume non-scheduled grants being configured for that E-DCH MAC-d flow and shall use the information within the HARQ Process Allocation For 2ms Non-Scheduled Transmission Grant IE, if included, for the related resource allocation operation.]
- [FDD If the RADIO LINK RECONFIGURATION PREPARE message includes the E-DCH Grant Type and it is indicated as being 'E-DCH Scheduled Transmission Grant' for an E-DCH MAC-d flow the DRNS shall assume scheduled grants being configured for that E-DCH MAC-d flow.]
- [FDD If the RADIO LINK RECONFIGURATION PREPARE message includes the *E-DCH Logical Channel To Add* or *E-DCH Logical Channel To Delete* IEs, the DRNS shall use this information to add/delete the indicated logical channels. When an logical channel is deleted, all its associated configuration data shall also removed.]
- [FDD If the RADIO LINK RECONFIGURATION PREPARE message includes the *E-DCH Logical Channel To Modify* IE, the DRNS shall use this information to modify the indicated logical channels.]
- [FDD If the RADIO LINK RECONFIGURATION PREPARE message includes the *Bundling Mode Indicator* IE for an E-DCH MAC-d flow in the *E-DCH MAC-d Flow Specific Information* IE in the *E-DCH FDD Information To Modify* IE and the *Bundling Mode Indicator* IE is set to "Bundling" and the *E-TTI* IE is set to "2ms", then the DRNS shall use the bundling mode for the E-DCH UL data frames for the related MAC-d flow, otherwise the DRNS shall use the non-bundling mode for the E-DCH UL data frames for the related MAC-d flow.]
- [FDD If the RADIO LINK RECONFIGURATION PREPARE message includes the *HARQ Process Allocation For 2ms Scheduled Transmission Grant* IE, the DRNS shall use this information for the related resource allocation operation.]
- [FDD If the E-DCH serving RL is in this DRNS, the DRNS may choose to change the E-DCH HARQ process allocation for 2ms TTI for scheduled and/or non-scheduled transmission. In this case the DRNS shall allocate resources according to the new/changed configuration and include the new/changed configuration in the *E-DCH FDD Information Response* IE in the RADIO LINK RECONFIGURATION READY message.]
- [FDD If the RADIO LINK RECONFIGURATION PREPARE message includes the *E-DCH Maximum Bitrate* IE for an E-DCH, the DRNS shall use this information for the related resource allocation operation, and when applicable, for E-DCH scheduling.]
- [FDD If the RADIO LINK RECONFIGURATION PREPARE message includes the *E-DCH Processing Overload Level* IE, then if the DRNS could not decode the E-DPCCH/E-DPDCH for the last consecutive number of TTIs, indicated in the *E-DCH Processing Overload Level* IE, because of processing issue, the DRNS shall notify the SRNC by initiating the Radio Link Failure procedure.]
- [FDD If the RADIO LINK RECONFIGURATION PREPARE message includes the *E-DCH ReferencePower Offset* IE, then the DRNS may use this value as a default HARQ power offset if it is not able to decode the MAC-e PDU and to determine the value of the actual HARQ power offset.]
- [FDD If the RADIO LINK RECONFIGURATION PREPARE message includes the *E-AGCH Power Offset* IE in the *RL Specific E-DCH Information* IE, then the DRNS may use this value to determine the E-AGCH power. The E-AGCH Power Offset should be applied for any E-AGCH transmission to this UE.]

- [FDD If the RADIO LINK RECONFIGURATION PREPARE message includes the *E-RGCH Power Offset* IE in the *RL Specific E-DCH Information* IE, then the DRNS may use this value to determine the E-RGCH power for the RL. The E-RGCH Power Offset should be applied for any E-RGCH transmission to this UE.]
- [FDD If the RADIO LINK RECONFIGURATION PREPARE message includes the *E-HICH Power Offset* IE in the *RL Specific E-DCH Information* IE, then the DRNS may use this value to determine the E-HICH power for the RL. The E-HICH Power Offset should be applied for any E-HICH transmission to this UE.]
- [FDD If the RADIO LINK RECONFIGURATION PREPARE message includes the *MAC-e Reset Indicator* IE in the *E-DCH FDD Information To Modify* IE, then the DRNS shall use this value to determine whether MAC-e Reset is performed in the UE for sending the HARQ Failure Indication.]

[FDD - E-DCH MAC-d Flow Addition:]

[FDD - If the RADIO LINK RECONFIGURATION PREPARE message includes an *E-DCH MAC-d Flows To Add* IE, then the DRNS shall use this information to add the indicated E-DCH MAC-d flows.]

[FDD - If the RADIO LINK RECONFIGURATION PREPARE message includes the *E-DCH MAC-d Flows To Add* IE, then:]

- [FDD The DRNS may use the *Traffic Class* IE for a specific E-DCH MAC-d flow to determine the transport bearer characteristics to apply between DRNC and Node B.]
- [FDD If the RADIO LINK RECONFIGURATION PREPARE message includes the *MAC-es Guaranteed Bit Rate* IE in the *E-DCH Logical Channel Information IE* in the *E-DCH MAC-d Flows To Add* IE, the DRNS shall use this information to optimise MAC-e scheduling decisions.]

[FDD - E-DCH MAC-d Flow Deletion:]

[FDD - If the RADIO LINK RECONFIGURATION PREPARE message includes an E-DCH *MAC-d Flows To Delete* IEs, then the DRNS shall use this information to delete the indicated E-DCH MAC-d flows. When an E-DCH MAC-d flow is deleted, all its associated configuration shall also be removed.]

[FDD - If the RADIO LINK RECONFIGURATION PREPARE message includes an *E-DCH MAC-d Flows To Delete* IE requesting the deletion of all remaining E-DCH MAC-d flows for the UE Context, then the DRNC shall delete the E-DCH configuration from the UE Context and release the E-DCH resources.]

[1.28Mcps TDD - Uplink Synchronisation Parameters LCR]:

[1.28Mcps TDD -If the *Uplink Synchronisation Parameters LCR* IE is present, the DRNC shall use the indicated values of *Uplink synchronisation stepsize* IE and *Uplink synchronisation frequency* IE when evaluating the timing of the UL synchronisation.]

[1.28Mcps TDD - Uplink Timing Advance Control LCR]:

[1.28Mcps TDD - The DRNC shall include the *Uplink Timing Advance Control LCR* IE in the RADIO LINK RECONFIGURATION READY message, if the Uplink Timing Advance Control parameters have been changed.]

[TDD - DSCH RNTI Addition/Deletion]:

[TDD - If the RADIO LINK RECONFIGURATION PREPARE message includes the *PDSCH RL ID* IE, then the DRNS shall use it as the new RL identifier for PDSCH and PUSCH.]

- [TDD If the indicated PDSCH RL ID is in the DRNS and there was no DSCH-RNTI allocated to the UE Context, the DRNC shall allocate a DSCH-RNTI to the UE Context and include the *DSCH-RNTI* IE in the RADIO LINK RECONFIGURATION READY message.]
- [TDD If the indicated PDSCH RL ID is in the DRNS and there was a DSCH-RNTI allocated to the UE Context, the DRNC shall allocate a new DSCH-RNTI to the UE Context, release the old DSCH-RNTI and include the *DSCH-RNTI* IE in the RADIO LINK RECONFIGURATION READY message.]
- [TDD If the indicated PDSCH RL ID is not in the DRNS and there was a DSCH-RNTI allocated to the UE Context, the DRNC shall release this DSCH-RNTI.]

[TDD - If the RADIO LINK RECONFIGURATION PREPARE message includes a *DSCHs To Delete* IE and/or a *USCHs To Delete* IE which results in the deletion of all DSCH and USCH resources for the UE Context, then the DRNC shall release the DSCH-RNTI allocated to the UE Context, if there was one.]

[FDD – Phase Reference Handling]:

[FDD – If Primary CPICH usage for channel estimation information has been reconfigured, the DRNC shall include the *Primary CPICH Usage For Channel Estimation* IE in the RADIO LINK RECONFIGURATION READY message.]

[FDD – If Secondary CPICH information for channel estimation has been reconfigured, the DRNC shall include the *Secondary CPICH Information Change* IE in the RADIO LINK RECONFIGURATION READY message.]

[FDD – If the RADIO LINK RECONFIGURATION PREPARE message includes *Phase Reference Update Indicator* IE, DRNC shall modify the channel estimation information according to [10] subclause 4.3.2.1 and set the value(s) in *Primary CPICH Usage For Channel Estimation* IE and/or *Secondary CPICH Information Change* IE in the RADIO LINK RECONFIGURATION READY message accordingly.]

[FDD – If the RADIO LINK RECONFIGURATION READY message includes the *Primary CPICH Usage For Channel Estimation* IE and/or the *Secondary CPICH Information Change* IE, the DRNC shall avoid the new configuration in which neither the Primary CPICH nor the Secondary CPICH is used as a Phase Reference for this Radio Link.]

General

If the requested modifications are allowed by the DRNC and the DRNC has successfully reserved the required resources for the new configuration of the Radio Link(s), it shall respond to the SRNC with the RADIO LINK RECONFIGURATION READY message. When this procedure has been completed successfully there exists a Prepared Reconfiguration, as defined in subclause 3.1.

If the RADIO LINK RECONFIGURATION PREPARE message includes the *Transport Layer Address* IE and *Binding ID* IE in the [TDD - *DSCHs To Modify* IE, *DSCHs To Add* IE, *USCHs To Modify* IE, *USCHs To Add* IE], *HS-DSCH Information* IE, *HS-DSCH Information To Modify* IE, *HS-DSCH MAC-d Flows To Add* IE, [FDD - *RL Specific E-DCH Information* IE,] or in the *RL Specific DCH Information* IEs, the DRNC may use the transport layer address and the binding identifier received from the SRNC when establishing a transport bearer for any Transport Channel, HS-DSCH MAC-d flow [FDD - or E-DCH MAC-d flow] being added, or any Transport Channel, HS-DSCH MAC-d flow [FDD - or E-DCH MAC-d flow] being modified for which a new transport bearer was requested with the *Transport Bearer Request Indicator* IE.

The DRNC shall include in the RADIO LINK RECONFIGURATION READY message the *Transport Layer Address* IE and the *Binding ID* IE for any Transport Channel, HS-DSCH MAC-d flow [FDD - or E-DCH MAC-d flow] being added, or any Transport Channel, HS-DSCH MAC-d flow [FDD - or E-DCH MAC-d flow] being modified for which a new transport bearer was requested with the *Transport Bearer Request Indicator* IE. In the case of a set of co-ordinated DCHs requiring a new transport bearer on the Iur interface, the *Transport Layer Address* IE and the *Binding ID* IE in the *DCH Information Response* IE shall be included for only one of the DCHs in the set of co-ordinated DCHs.

In the case of a Radio Link being combined with another Radio Link within the DRNS, the *Transport Layer Address* IE and the *Binding ID* IE in the *DCH Information Response* IE shall be included for only one of the combined Radio Links.

Any allowed rate for the uplink of a modified DCH provided for the old configuration will not be valid for the new configuration. If the DRNS needs to limit the user rate in the uplink of a DCH due to congestion caused by the UL UTRAN Dynamic Resources (see subclause 9.2.1.79) in the new configuration for a Radio Link, the DRNC shall include in the RADIO LINK RECONFIGURATION READY message the *Allowed UL Rate* IE in the *DCH Information Response* IE for this Radio Link.

Any allowed rate for the downlink of a modified DCH provided for the old configuration will not be valid for the new configuration. If the DRNS needs to limit the user rate in the downlink of a DCH due to congestion caused by the DL UTRAN Dynamic Resources (see subclause 9.2.1.79) in the new configuration for a Radio Link, the DRNC shall include in the RADIO LINK RECONFIGURATION READY message the *Allowed DL Rate* IE in the *DCH Information Response* IE for this Radio Link.

The DRNS decides the maximum and minimum SIR for the uplink of the Radio Link(s) and the DRNC shall include in the RADIO LINK RECONFIGURATION READY message the *Maximum Uplink SIR* IE and *Minimum Uplink SIR* IE for each Radio Link when these values are changed.

[FDD - If the DL TX power upper or lower limit has been re-configured, the DRNC shall include in the RADIO LINK RECONFIGURATION READY message the *Maximum DL TX Power* IE and *Minimum DL TX Power* IE respectively. The DRNS shall not transmit with a higher power than indicated by the *Maximum DL TX Power* IE or lower than indicated by the *Minimum DL TX Power* IE or lower than indicated by the *Minimum DL TX Power* IE on any DL DPCH or on the F-DPCH of the RL -except, if the UE Context is configured to use DPCH in the downlink, during compressed mode, when the δP_{curr} , as described in ref.[10] subclause 5.2.1.3, shall be added to the maximum DL power for the associated compressed frame.]

[3.84 Mcps TDD - If the DL TX power upper or lower limit has been re-configured, the DRNC shall include the new value(s) in the *Maximum DL TX Power* IE and *Minimum DL TX Power* IE in the RADIO LINK RECONFIGURATION READY message. If the maximum or minimum power needs to be different for particular DCH type CCTrCHs, the DRNC shall include the new value(s) for that CCTrCH in the *CCTrCH Maximum DL TX Power* IE and *CCTrCH Minimum DL TX Power*. The DRNS shall not transmit with a higher power than indicated by the appropriate *Maximum DL TX Power* IE/*CCTrCH Maximum DL TX Power* IE or lower than indicated by the appropriate *Minimum DL TX Power* IE/*CCTrCH Minimum DL TX Power* IE on any DL DPCH within each CCTrCH of the RL.]

[1.28 Mcps TDD - If the DL TX power upper or lower limit has been re-configured, the DRNC shall include the new value(s) in the *Maximum DL TX Power* IE and *Minimum DL TX Power* IE in the RADIO LINK RECONFIGURATION READY message. If the maximum or minimum power needs to be different for particular timeslots within a DCH type CCTrCH, the DRNC shall include the new value(s) for that timeslot in the *Maximum DL TX Power* IE and *Minimum DL TX Power*

[TDD - If the [3.84Mcps TDD - *DL Time Slot ISCP Info* IE][1.28Mcps TDD - *DL Time Slot ISCP Info LCR* IE] is present, the DRNS should use the indicated values when deciding the Initial DL TX Power.]

[TDD - If the *Primary CCPCH RSCP Delta* IE is included, the DRNS shall assume that the reported value for Primary CCPCH RSCP is in the negative range as per [24], and the value is equal to the *Primary CCPCH RSCP Delta* IE. If the *Primary CCPCH RSCP Delta* IE is not included and the *Primary CCPCH RSCP* IE is included, the DRNS shall assume that the reported value is in the non-negative range as per [24], and the value is equal to the *Primary CCPCH RSCP Delta* IE. If the DRNS shall use the indicated values when deciding the Initial DL TX Power.]

8.3.4.3 Unsuccessful Operation




Figure 11: Synchronised Radio Link Reconfiguration Preparation procedure, Unsuccessful Operation

If the DRNS cannot reserve the necessary resources for all the new DCHs of a set of co-ordinated DCHs requested to be added, it shall reject the Synchronised Radio Link Reconfiguration Preparation procedure as having failed.

If the requested Synchronised Radio Link Reconfiguration Preparation procedure fails for one or more RLs, the DRNC shall send the RADIO LINK RECONFIGURATION FAILURE message to the SRNC, indicating the reason for failure for each failed radio link in a *Cause* IE.

Typical cause values are:

Radio Network Layer Causes:

- UL Scrambling Code Already in Use;
- DL Radio Resources not Available;
- UL Radio Resources not Available;
- Requested Configuration not Supported;
- Number of DL Codes not Supported;

- Number of UL Codes not Supported;
- Dedicated Transport Channel Type not Supported;
- DL Shared Channel Type not Supported;
- [TDD UL Shared Channel Type not Supported];
- [FDD UL Spreading Factor not Supported];
- [FDD DL Spreading Factor not Supported];
- CM not Supported;
- RL Timing Adjustment not Supported;
- [FDD E-DCH not supported];
- F-DPCH not supported.

Miscellaneous Causes:

- Control Processing Overload;
- Not enough User Plane Processing Resources.

8.3.4.4 Abnormal Conditions

If only a subset of all the DCHs belonging to a set of co-ordinated DCHs is requested to be deleted, the DRNS shall reject the Synchronised Radio Link Reconfiguration Preparation procedure as having failed and shall send the RADIO LINK RECONFIGURATION FAILURE message to the SRNC.

If more than one DCH of a set of co-ordinated DCHs has the *QE-Selector* IE set to "selected" [TDD - or no DCH of a set of co-ordinated DCHs has the *QE-Selector* IE set to "selected"] the DRNS shall reject the Synchronised Radio Link Reconfiguration Preparation procedure and the DRNC shall respond with a RADIO LINK RECONFIGURATION FAILURE message.

If the RADIO LINK RECONFIGURATION PREPARE message includes a *DCHs To Modify* IE or *DCHs To Add* IE with multiple *DCH Specific Info* IEs, and if the DCHs in the *DCHs To Modify* IE or *DCHs To Add* IE do not have the same *Transmission Time Interval* IE in the *Semi-static Transport Format Information* IE, then the DRNC shall reject the procedure using the RADIO LINK RECONFIGURATION FAILURE message.

[FDD - If the *RL Information* IE includes the *DL Reference Power* IE, but the power balancing is not active in the indicated RL(s), the DRNS shall reject the Synchronised Radio Link Reconfiguration Preparation procedure as having failed and the DRNC shall respond with the RADIO LINK RECONFIGURATION FAILURE message with the cause value "Power Balancing status not compatible".]

[FDD - If the power balancing is active with the Power Balancing Adjustment Type of the UE Context set to "Common" in the existing RL(s) but the RADIO LINK RECONFIGURATION PREPARE message includes more than one *DL Reference Power* IE, the DRNS shall reject the Synchronised Radio Link Reconfiguration Preparation procedure as having failed and the DRNC shall respond with the RADIO LINK RECONFIGURATION FAILURE message with the cause value "Power Balancing status not compatible".]

If the RADIO LINK RECONFIGURATION PREPARE message contains the *Transport Layer Address* IE or the *Binding ID* IE when establishing a transport bearer for any Transport Channel or HS-DSCH MAC-d flow being added, or any Transport Channel or HS-DSCH MAC-d flow being modified for which a new transport bearer was requested with the *Transport Bearer Request Indicator* IE., and not both are present for a transport bearer intended to be established, the DRNC shall reject the Synchronised Radio Link Reconfiguration Preparation procedure and the DRNC shall respond with a RADIO LINK RECONFIGURATION FAILURE message.

If the RADIO LINK RECONFIGURATION PREPARE message contains any of the *HS-DSCH Information To Modify* IE, *HS-DSCH MAC-d Flows To Add* IE or *HS-DSCH MAC-d Flows To Delete* IE in addition to the *HS-DSCH Information* IE, the DRNC shall reject the procedure using the RADIO LINK RECONFIGURATION FAILURE message.

If the RADIO LINK RECONFIGURATION PREPARE message contains any of the *HS-DSCH Information To Modify* IE, *HS-DSCH MAC-d Flows To Add* IE, *HS-DSCH MAC-d Flows To Delete* IE or *HS-PDSCH RL ID* IE and the Serving HS-DSCH Radio Link is not in the DRNS, the DRNC shall reject the procedure using the RADIO LINK RECONFIGURATION FAILURE message.

If the RADIO LINK RECONFIGURATION PREPARE message includes the *HS-DSCH Information* IE and does not include the *HS-PDSCH RL-ID* IE, the DRNC shall reject the procedure using the RADIO LINK RECONFIGURATION FAILURE message.

If the RADIO LINK RECONFIGURATION PREPARE message includes the *HS-DSCH Information To Modify* IE deleting the last remaining Priority Queue of an HS-DSCH MAC-d Flow, the DRNC shall reject the procedure using the RADIO LINK RECONFIGURATION FAILURE message.

If the RADIO LINK RECONFIGURATION PREPARE message includes the *HS-PDSCH RL-ID* IE indicating a Radio Link not existing in the UE Context, the DRNC shall reject the procedure using the RADIO LINK RECONFIGURATION FAILURE message.

If the RADIO LINK RECONFIGURATION PREPARE message contains any of the *HS-DSCH Information* IE, *HS-DSCH Information To Modify* IE, or *HS-DSCH MAC-d Flows To Add* IE and if in the new configuration the Priority Queues associated with the same *HS-DSCH MAC-d Flow ID* IE have the same *Scheduling Priority Indicator* IE value, the DRNC shall reject the procedure using the RADIO LINK RECONFIGURATION FAILURE message.

[FDD - If the RADIO LINK RECONFIGURATION PREPARE message includes the *F-DPCH Information* IE and the *DL DPCH Information* IE, then the DRNS shall reject the procedure using the RADIO LINK RECONFIGURATION FAILURE message.]

If the RADIO LINK RECONFIGURATION PREPARE message includes *HS-DSCH Information* IE and the HS-DSCH is already configured in the UE Context, the DRNC shall reject the procedure using the RADIO LINK RECONFIGURATION FAILURE message.

[FDD - If the concerned UE Context is configured to use DPCH in the downlink in the old configuration and if the RADIO LINK RECONFIGURATION PREPARE message includes the *DL DPCH Power Information* IE, then the DRNS shall reject the procedure using the RADIO LINK RECONFIGURATION FAILURE message.]

[FDD - If the concerned UE Context is configured to use F-DPCH in the downlink in the old configuration and the RADIO LINK RECONFIGURATION PREPARE message includes at least one but not all of the *TFCS* IE, *DL DPCH Slot Format* IE, *TFCI Signalling Mode* IE, *Multiplexing Position* IE, *Limited Power Increase* IE and *DL DPCH Power Information* IE in the *DL DPCH Information* IE, then the DRNS shall reject the procedure using the RADIO LINK RECONFIGURATION FAILURE message.]

[FDD - If the *E-DCH FDD Information* IE is present in the RADIO LINK RECONFIGURATION PREPARE message, but the *E-DPCH Information* IE is not present or if any of the *Maximum Set of E-DPDCHs* IE, *Puncture Limit* IE, *E-TFCS Information* IE, *E-TTI* IE or *E-DPCCH Power Offset* IE or *HS-DSCH Configured Indicator* IE are not present in the *E-DPCH Information* IE, then the DRNS shall reject the procedure using the RADIO LINK RECONFIGURATION FAILURE message.]

[FDD - If the RADIO LINK RECONFIGURATION PREPARE message includes the *E-DCH RL Indication* IE set to "E-DCH", but no *E-DCH FDD Information* IE, and the UE Context is not configured for E-DCH, then the DRNC shall reject the procedure using the RADIO LINK RECONFIGURATION FAILURE message.]

[FDD - If the RADIO LINK RECONFIGURATION PREPARE message includes the *E-DCH FDD Information* IE but no *E-DCH RL Indication* IE set to "E-DCH", then the DRNC shall reject the procedure using the RADIO LINK RECONFIGURATION FAILURE message.]

[FDD - If the RADIO LINK RECONFIGURATION PREPARE message contains information which would configure a HS-DSCH Radio Link, but the Serving HS-DSCH Radio Link and the Serving E-DCH Radio Link are not in the same cell then the DRNC shall reject the procedure using the RADIO LINK RECONFIGURATION FAILURE message.]

[FDD - If the RADIO LINK RECONFIGURATION PREPARE message contains information which would configure an E-DCH Radio Link, but the Serving HS-DSCH Radio Link and the Serving E-DCH Radio Link are not in the same cell then the DRNC shall reject the procedure using the RADIO LINK RECONFIGURATION FAILURE message.]

[FDD - If the RADIO LINK RECONFIGURATION PREPARE message contains the *HS-PDSCH RL ID* IE and the *E-DPCH Information* IE which includes the *HS-DSCH Configured Indicator* IE set as "HS-DSCH not configured" then the DRNC shall reject the procedure using the RADIO LINK RECONFIGURATION FAILURE message.]

[FDD - If the RADIO LINK RECONFIGURATION PREPARE message contains any of the *E-DCH FDD Information To Modify* IE, *E-DCH MAC-d Flows To Add* IE or *E-DCH MAC-d Flows To Delete* IE in addition to the *E-DCH FDD Information* IE, the DRNC shall reject the procedure using the RADIO LINK RECONFIGURATION FAILURE message.]

[FDD - If the RADIO LINK RECONFIGURATION PREPARE message contains any of the *E-DCH FDD Information To Modify* IE, *E-DCH MAC-d Flows To Add* IE, *E-DCH MAC-d Flows To Delete* IE and the UE Context is not configured for E-DCH, the DRNC shall reject the procedure using the RADIO LINK RECONFIGURATION FAILURE message.]

[FDD - If the RADIO LINK RECONFIGURATION PREPARE message includes the *E-DCH FDD Information To Modify* IE deleting the last remaining E-DCH Logical Channel of an E-DCH MAC-d Flow, the DRNC shall reject the procedure using the RADIO LINK RECONFIGURATION FAILURE message.]

[FDD - If the RADIO LINK RECONFIGURATION PREPARE message includes *E-DCH FDD Information* IE and the E-DCH is already configured in the UE Context, the DRNC shall reject the procedure using the RADIO LINK RECONFIGURATION FAILURE message.]

8.3.5 Synchronised Radio Link Reconfiguration Commit

8.3.5.1 General

This procedure is used to order the DRNS to switch to the new configuration for the Radio Link(s) within the DRNS, previously prepared by the Synchronised Radio Link Reconfiguration Preparation procedure.

This procedure shall use the signalling bearer connection for the relevant UE Context.

8.3.5.2 Successful Operation



Figure 12: Synchronised Radio Link Reconfiguration Commit procedure, Successful Operation

The DRNS shall switch to the new configuration previously prepared by the Synchronised Radio Link Reconfiguration Preparation procedure at the next coming CFN with a value equal to the value requested by the SRNC in the *CFN* IE (see ref.[17] subclause 9.4) when receiving the RADIO LINK RECONFIGURATION COMMIT message from the SRNC.

[FDD - If the *Active Pattern Sequence Information* IE is included in the RADIO LINK RECONFIGURATION COMMIT message, the *CM Configuration Change CFN* IE in the *Active Pattern Sequence Information* IE shall be ignored by the DRNS.]

[FDD – If the Active Pattern Sequence Information IE is not included in the RADIO LINK RECONFIGURATION COMMIT message and a new Compressed Mode Configuration exists in the prepared configuration, the DRNS shall behave as if an Active Pattern Sequence Information IE with an empty Transmission Gap Pattern Sequence Status IE was included.]

When this procedure has been completed the Prepared Reconfiguration does not exist any more, see subclause 3.1.

In the case of a transport channel modification for which a new transport bearer was requested and established, the switch to the new transport bearer shall also take place at the indicated CFN. The detailed frame protocol handling during transport bearer replacement is described in [4], subclause 5.10.1 and in [32], subclause 5.3.1.

[FDD - If the RADIO LINK RECONFIGURATION COMMIT includes the *Active Pattern Sequence Information* IE, the DRNS shall deactivate all the ongoing Transmission Gap Pattern Sequences at the *CFN* IE. From that moment on all Transmission Gap Pattern Sequences included in *Transmission Gap Pattern Sequence Status* IE repetitions shall be started when the indicated *TGCFN* IE elapses. The *CFN* IE and *TGCFN* IE for each sequence refer to the next coming

CFN with that value. If the values of the *CFN* IE and the *TGCFN* IE are equal, the concerned Transmission Gap Pattern Sequence shall be started immediately at the CFN with a value equal to the value received in the *CFN* IE.]

[FDD - If the RADIO LINK RECONFIGURATION COMMIT message includes the *Active Pattern Sequence Information* IE and the concerned UE Context is configured to use F-DPCH in the downlink, the DRNS shall ignore, when activating the Transmission Gap Pattern Sequence(s), the downlink compressed mode method information, if existing, for the concerned Transmission Gap Pattern Sequence(s) in the Compressed Mode Configuration]

8.3.5.3 Abnormal Conditions

If a new transport bearer is required for the new configuration and it is not available at the requested CFN, the DRNS shall initiate the Radio Link Failure procedure.

8.3.6 Synchronised Radio Link Reconfiguration Cancellation

8.3.6.1 General

This procedure is used to order the DRNS to release the new configuration for the Radio Link(s) within the DRNS, previously prepared by the Synchronised Radio Link Reconfiguration Preparation procedure.

This procedure shall use the signalling bearer connection for the relevant UE Context.

8.3.6.2 Successful Operation



Figure 13: Synchronised Radio Link Reconfiguration Cancellation procedure, Successful Operation

Upon receipt of the RADIO LINK RECONFIGURATION CANCEL message from the SRNC, the DRNS shall release the new configuration ([FDD - including the new Transmission Gap Pattern Sequence parameters (if existing)]) previously prepared by the Synchronised RL Reconfiguration Preparation procedure and continue using the old configuration. When this procedure has been completed the Prepared Reconfiguration does not exist any more, see subclause 3.1.

8.3.6.3 Abnormal Conditions

-

8.3.7 Unsynchronised Radio Link Reconfiguration

8.3.7.1 General

The Unsynchronised Radio Link Reconfiguration procedure is used to reconfigure Radio Link(s) related to one UE-UTRAN connection within a DRNS.

The procedure is used when there is no need to synchronise the time of the switching from the old to the new radio link configuration in the cells used by the UE-UTRAN connection within the DRNS.

This procedure shall use the signalling bearer connection for the relevant UE Context.

The Unsynchronised Radio Link Reconfiguration procedure shall not be initiated if a Prepared Reconfiguration exists, as defined in subclause 3.1.

8.3.7.2 Successful Operation




Figure 14: Unsynchronised Radio Link Reconfiguration procedure, Successful Operation

The Unsynchronised Radio Link Reconfiguration procedure is initiated by the SRNC by sending the RADIO LINK RECONFIGURATION REQUEST message to the DRNC.

Upon receipt, the DRNS shall modify the configuration of the Radio Link(s) according to the parameters given in the message. Unless specified below, the meaning of parameters is specified in other specifications.

If the RADIO LINK RECONFIGURATION REQUEST message includes the *Allowed Queuing Time* IE the DRNS may queue the request the time corresponding to the value of the *Allowed Queuing Time* IE before starting to execute the request.

The DRNS shall prioritise resource allocation for the RL to be modified according to Annex A.

DCH Modification:

If the RADIO LINK RECONFIGURATION REQUEST message includes any *DCHs To Modify* IEs, then the DRNS shall treat them as follows:

- If the *DCHs To Modify* IE includes multiple *DCH Specific Info* IEs, then the DRNS shall treat the DCHs as a set of co-ordinated DCHs. The DRNS shall include these DCHs in the new configuration only if it can include all of them in the new configuration.
- If the *DCHs To Modify* IE includes the *UL FP Mode* IE for a DCH or a set of co-ordinated DCHs to be modified, the DRNS shall apply the new FP Mode in the Uplink of the user plane for the DCH or the set of co-ordinated DCHs in the new configuration.
- If the *DCHs To Modify* IE includes the *ToAWS* IE for a DCH or a set of co-ordinated DCHs to be modified, the DRNS shall apply the new ToAWS in the user plane for the DCH or the set of co-ordinated DCHs in the new configuration.
- If the *DCHs To Modify* IE includes the *ToAWE* IE for a DCH or a set of co-ordinated DCHs to be modified, the DRNS shall apply the new ToAWE in the user plane for the DCH or the set of co-ordinated DCHs in the new configuration.
- If the *DCHs To Modify* IE contains a *DCH Specific Info* IE which includes a *Transport Format Set* IE for the UL of a DCH to be modified, the DRNS shall apply the new Transport Format Set in the Uplink of this DCH in the new configuration.
- If the *DCHs To Modify* IE contains a *DCH Specific Info* IE which includes a *Transport Format Set* IE for the DL of a DCH to be modified, the DRNS shall apply the new Transport Format Set in the Downlink of this DCH in the new configuration.
- If the *DCHs To Modify* IE contains a *DCH Specific Info* IE which includes the *Frame Handling Priority* IE, the DRNS should store this information for this DCH in the new configuration. The received Frame Handling Priority should be used when prioritising between different frames in the downlink on the radio interface in congestion situations within the DRNS once the new configuration has been activated.
- If the *DCH Specific Info* IE includes the *Traffic Class* IE, the DRNC may use this information to determine the transport bearer characteristics to apply between DRNC and Node B for the related DCH or set of co-ordinated DCHs. The DRNC should ignore the *Traffic Class* IE if the *TrCH Source Statistics Descriptor* IE indicates the value "RRC".
- [FDD If the *DCHs to Modify* IE contains a *DCH Specific Info* IE which includes the *Unidirectional DCH indicator* IE set to "Uplink DCH only", the DRNS shall ignore the *Transport Format Set* IE for the downlink for this DCH. As a consequence this DCH is not included as a part of the downlink CCTrCH.]

- [FDD If the *DCHs to Modify* IE contains a *DCH Specific Info* IE which includes the *Unidirectional DCH indicator* IE set to "Downlink DCH only", the DRNS shall ignore the *Transport Format Set* IE for the uplink for this DCH. As a consequence this DCH is not included as a part of the uplink CCTrCH.]
- If the *TNL QoS* IE is included for a DCH or a set of co-ordinated DCHs and if ALCAP is not used, the DRNS may use this information to determine the transport bearer characteristics to apply for the uplink for the related DCH or set of co-ordinated DCHs.
- If the *DCHs To Modify* IE contains a *DCH Specific Info* IE which includes the *Allocation/Retention Priority* IE, the DRNS shall apply the new Allocation/Retention Priority to this DCH in the new configuration according to Annex A.
- [TDD If the *DCHs To Modify* IE contains a *DCH Specific Info* IE which includes the *CCTrCH ID* IE for the UL, the DRNS shall map the DCH onto the referenced UL CCTrCH in the new configuration.]
- [TDD If the *DCHs To Modify* IE contains a *DCH Specific Info* IE which includes the *CCTrCH ID* IE for the DL, the DRNS shall map the DCH onto the referenced DL CCTrCH in the new configuration.]
- If the *DCHs To Modify* IE contains a *DCH Specific Info* IE which includes the *Guaranteed Rate Information* IE, the DRNS shall treat the included IEs according to the following:
 - If the *Guaranteed Rate Information* IE includes the *Guaranteed UL Rate* IE, the DRNS shall apply the new Guaranteed Rate in the uplink of this DCH in the new configuration. The DRNS may decide to request the SRNC to limit the user rate in the uplink of the DCH at any point in time after activating the new configuration. The DRNS may request the SRNC to reduce the user rate of the uplink of the DCH below the guaranteed bit rate, however, whenever possible the DRNS should request the SRNC to reduce the user rate between the maximum bit rate and the guaranteed bit rate.
 - If the *Guaranteed Rate Information* IE includes the *Guaranteed DL Rate* IE, the DRNS shall apply the new Guaranteed Rate in the downlink of this DCH in the new configuration. The DRNS may decide to request the SRNC to limit the user in the downlink of the DCH at any point in time after activating the new configuration. The DRNS may request the SRNC to reduce the user rate of the downlink of the DCH below the guaranteed bit rate, however, whenever possible the DRNS should request the SRNC to reduce the user rate between the maximum bit rate and the guaranteed bit rate.

DCH Addition:

If the RADIO LINK RECONFIGURATION REQUEST message includes any *DCHs To Add* IEs, then the DRNS shall treat them each as follows:

- The DRNS shall reserve necessary resources for the new configuration of the Radio Link(s) according to the parameters given in the message and include these DCH in the new configuration.
- If the *DCHs To Add* IE includes multiple DCH Specific Info IEs then the DRNS shall treat the DCHs in the *DCHs To Add* IE as a set of co-ordinated DCHs. The DRNS shall include these DCHs in the new configuration only if all of them can be in the new configuration.
- If the *DCH Specific Info* IE includes the *Unidirectional DCH Indicator* IE set to "Uplink DCH only', the DRNS shall ignore the *Transport Format Set* IE for the downlink for this DCH. As a consequence this DCH is not included as a part of the downlink CCTrCH.
- If the *DCH Specific Info* IE includes the *Unidirectional DCH Indicator* IE set to "Downlink DCH only', the DRNS shall ignore the *Transport Format Set* IE for the uplink for this DCH. As a consequence this DCH is not included as a part of the uplink CCTrCH.
- [FDD For each DCH which does not belong to a set of co-ordinated DCHs, and which includes a *QE-Selector* IE set to "selected", the DRNS shall use the Transport channel BER from that DCH for the QE in the UL data frames. If no Transport channel BER is available for the selected DCH, the DRNS shall use the Physical channel BER for the QE, ref. [4]. If the *QE-Selector* IE is set to "non-selected", the DRNS shall use the Physical channel BER for the QE in the UL data frames, ref. [4].]
- For a set of co-ordinated DCHs, the DRNS shall use the Transport channel BER from the DCH with the *QE-Selector* IE set to "selected" for the QE in the UL data frames, ref. [4]. [FDD If no Transport channel BER is available for the selected DCH, the DRNS shall use the Physical channel BER for the QE, ref. [4]. If all DCHs have the *QE-Selector* IE set to "non-selected", the DRNS shall use the Physical channel BER for the QE, ref.

[4].] [TDD - If no Transport channel BER is available for the selected DCH, the DRNS shall use 0 for the QE, ref. [4].]

- The DRNS should store the *Frame Handling Priority* IE received for a DCH to be added in the new configuration. The received Frame Handling Priority should be used when prioritising between different frames in the downlink on the Uu interface in congestion situations within the DRNS once the new configuration has been activated.
- The *Traffic Class* IE may be used to determine the transport bearer characteristics to apply between DRNC and Node B for the related DCH or set of co-ordinated DCHs. The DRNC should ignore the *Traffic Class* IE if the *TrCH Source Statistics Descriptor* IE indicates the value "RRC".
- If the *TNL QoS* IE is included for a DCH or a set of co-ordinated DCHs and if ALCAP is not used, the DRNS may use this information to determine the transport bearer characteristics to apply for the uplink for the related DCH or set of co-ordinated DCHs.
- The DRNS shall use the included *UL FP Mode* IE for a DCH or a set of co-ordinated DCHs to be added as the new FP Mode in the Uplink of the user plane for the DCH or the set of co-ordinated DCHs in the new configuration.
- The DRNS shall use the included *ToAWS* IE for a DCH or a set of co-ordinated DCHs to be added as the new Time of Arrival Window Startpoint in the user plane for the DCH or the set of co-ordinated DCHs in the new configuration.
- The DRNS shall use the included *ToAWE* IE for a DCH or a set of co-ordinated DCHs to be added as the new Time of Arrival Window Endpoint in the user plane for the DCH or the set of co-ordinated DCHs in the new configuration.
- If the *DCH Specific Info* IE includes the *Guaranteed Rate Information* IE, the DRNS shall treat the included IEs according to the following:
 - If the *Guaranteed Rate Information* IE includes the *Guaranteed UL Rate* IE, the DRNS shall apply the new Guaranteed Rate in the uplink of this DCH in the new configuration. The DRNS may decide to request the SRNC to limit the user rate of the uplink of the DCH at any point in time after activating the new configuration. The DRNS may request the SRNC to reduce the user rate of the uplink of the DCH below the guaranteed bit rate, however, whenever possible the DRNS should request the SRNC to reduce the user rate between the maximum bit rate and the guaranteed bit rate. If the *DCH Specific Info* IE in the *DCH Information* IE does not include the *Guaranteed UL Rate* IE, the DRNS shall not limit the user rate of the uplink of the DCH.
 - If the *Guaranteed Rate Information* IE includes the *Guaranteed DL Rate* IE, the DRNS shall apply the new Guaranteed Rate in the downlink of this DCH in the new configuration. The DRNS may decide to request the SRNC to limit the user rate of the downlink of the DCH at any point in time after activating the new configuration. The DRNS may request the SRNC to reduce the user rate of the downlink of the DCH below the guaranteed bit rate, however, whenever possible the DRNS should request the SRNC to reduce the user rate between the maximum bit rate and the guaranteed bit rate. If the *DCH Specific Info* IE in the *DCH Information* IE does not include the *Guaranteed DL Rate* IE, the DRNS shall not limit the user rate of the uplink of the DCH.

DCH Deletion:

If the RADIO LINK RECONFIGURATION REQUEST message includes any *DCHs To Delete* IEs, the DRNS shall not include the referenced DCHs in the new configuration.

If all of the DCHs belonging to a set of co-ordinated DCHs are requested to be deleted, the DRNS shall not include this set of co-ordinated DCHs in the new configuration.

[FDD - Physical Channel Modification:]

[FDD - If the RADIO LINK RECONFIGURATION REQUEST message includes an *UL DPCH Information* IE, then the DRNS shall apply the parameters to the new configuration as follows:]

- [FDD - If the *UL DPCH Information* IE includes the *TFCS* IE for the UL, the DRNS shall apply the new TFCS in the Uplink of the new configuration.]

[FDD - If the RADIO LINK RECONFIGURATION REQUEST message includes a *DL DPCH Information* IE, then the DRNS shall apply the parameters to the new configuration as follows:]

- [FDD If the *DL DPCH Information* IE includes the *TFCS* IE for the DL, the DRNS shall apply the new TFCS in the Downlink of the new configuration.]
- [FDD If the *DL DPCH Information* IE includes the *TFCI Signalling Mode* IE for the DL, the DRNS shall apply the new TFCI Signalling Mode in the Downlink of the new configuration.]
- [FDD If the *DL DPCH Information* IE includes the *Limited Power Increase* IE and the IE is set to "Used", the DRNS shall, if supported, use Limited Power Increase according to ref. [10] subclause 5.2.1 for the inner loop DL power control in the new configuration.]
- [FDD If the *DL DPCH Information* IE includes the *Limited Power Increase* IE and the IE is set to "Not Used", the DRNS shall not use Limited Power Increase for the inner loop DL power control in the new configuration.]

[FDD - If the RADIO LINK RECONFIGURATION REQUEST message includes the *Transmission Gap Pattern Sequence Information* IE, the DRNS shall store the new information about the Transmission Gap Pattern Sequences to be used in the new Compressed Mode configuration. Any Transmission Gap Pattern Sequences already existing in the previous Compressed Mode Configuration are replaced by the new sequences once the new Compressed Mode Configuration has been activated. This new Compressed Mode Configuration shall be valid in the DRNS until the next Compressed Mode Configuration is configured in the DRNS or last Radio Link is deleted.]

[FDD - If the RADIO LINK RECONFIGURATION REQUEST message includes the *Transmission Gap Pattern* Sequence Information IE, and if the Downlink Compressed Mode Method in one or more Transmission Gap Pattern Sequence within the *Transmission Gap Pattern Sequence Information* IE is set to "SF/2", the DRNC shall include the DL Code Information IE in the RADIO LINK RECONFIGURATION RESPONSE message, without changing any of the DL Channelisation Codes or DL Scrambling Codes, indicating for each DL Channelisation Code whether the alternative scrambling code shall be used or not.]

[FDD - If the RADIO LINK RECONFIGURATION REQUEST message includes an *E-DPCH Information* IE which contains the *E-TFCS Information* IE, the DRNS shall use the *E-TFCS Information* IE for the E-DCH when reserving resources for the uplink of the new configuration. The DRNS shall apply the new TFCS in the uplink of the new configuration IE contains the *E-DCH Minimum Set E-TFCI* IE the DRNS shall use the value for the related resource allocation operation.]

[FDD - If the RADIO LINK RECONFIGURATION REQUEST includes an *E-DPCH Information* IE which contains the *E-DPCCH Power Offset* IE, the DRNS shall use the value when the new configuration is being used.]

[FDD - If the RADIO LINK RECONFIGURATION REQUEST includes an *E-DPCH Information* IE which contains the *E-RGCH 2-Index-Step* IE, the DRNS shall use the value when the new configuration is being used.]

[FDD - If the RADIO LINK RECONFIGURATION REQUEST includes an *E-DPCH Information* IE which contains the *E-RGCH 3-Index-Step* IE, the DRNS shall use the value when the new configuration is being used.]

[FDD - If the RADIO LINK RECONFIGURATION REQUEST includes an *E-DPCH Information* IE which contains the *HARQ Info for E-DCH* IE, the DRNS shall use the value when the new configuration is being used.]

[TDD - UL/DL CCTrCH Modification]

[TDD - If the RADIO LINK RECONFIGURATION REQUEST message includes any *UL CCTrCH To Modify* IE or *DL CCTrCH To Modify* IE, the DRNS shall reserve necessary resources for the new configuration of the Radio Link(s) according to the parameters given in the message.]

[TDD - If the RADIO LINK RECONFIGURATION REQUEST message includes any *UL CCTrCH Information To Modify* IEs or *DL CCTrCH Information To Modify* IEs which contain a *TFCS* IE, the DRNS shall apply the included *TFCS* IE as the new value(s) to the referenced CCTrCH. Otherwise the DRNS shall continue to apply the previous value(s) specified for this CCTrCH.]

[1.28Mcps TDD - If the *UL CCTrCH To Modify* IE includes *UL SIR Target* IE, the DRNS shall apply this value as the new configuration and use it for the UL inner loop power control according [12] and [22].]

[TDD - UL/DL CCTrCH Deletion]

[TDD - If the RADIO LINK RECONFIGURATION REQUEST message includes any *UL CCTrCH Information To Delete* IEs or *DL CCTrCH Information To Delete* IEs, the DRNS shall not include the referenced CCTrCH in the new configuration.]

DL Power Control:

[FDD - If the RADIO LINK RECONFIGURATION REQUEST message includes the *DL Reference Power Information* IE and the power balancing is active, the DRNS shall update the reference power of the power balancing in the indicated RL(s), if updating of power balancing parameters by the RADIO LINK RECONFIGURATION REQUEST message is supported, using the *DL Reference Power Information* IE in the RADIO LINK RECONFIGURATION REQUEST message. The updated reference power shall be used from the next adjustment period.]

[FDD - If updating of power balancing parameters by the RADIO LINK RECONFIGURATION REQUEST message is supported by the DRNS, the DRNC shall include the *DL Power Balancing Updated Indicator* IE in the *RL Information Response* IE for each affected RL in the RADIO LINK RECONFIGURATION RESPONSE message.]

[1.28Mcps TDD - Uplink Synchronisation Parameters LCR]:

[1.28Mcps TDD - If the *Uplink Synchronisation Parameters LCR* IE is present, the DRNC shall use the indicated values of *Uplink synchronisation stepsize* IE and *Uplink synchronisation frequency* IE when evaluating the timing of the UL synchronisation.]

[1.28Mcps TDD - Uplink Timing Advance Control LCR]:

[1.28Mcps TDD - The DRNC shall include the *Uplink Timing Advance Control LCR* IE in the RADIO LINK RECONFIGURATION RESPONSE message, if the Uplink Timing Advance Control parameters have been changed.]

HS-DSCH Setup:

If the HS-DSCH Information IE is present in the RADIO LINK RECONFIGURATION REQUEST message, then:

- The DRNS shall setup the requested HS-PDSCH resources on the Serving HS-DSCH Radio Link indicated by the *HS-PDSCH RL ID* IE.
- The DRNC shall include the HARQ Memory Partitioning IE in the [FDD HS-DSCH FDD Information Response IE] [TDD – HS-DSCH TDD Information Response IE] in the RADIO LINK RECONFIGURATION RESPONSE message.
- The DRNC shall allocate an HS-DSCH-RNTI to the UE Context and include the *HS-DSCH-RNTI* IE in the RADIO LINK RECONFIGURATION RESPONSE message.
- The DRNS may use the *Traffic Class* IE for a specific HS-DSCH MAC-d flow to determine the transport bearer characteristics to apply between DRNC and Node B.
- If fields are to be included in the User Plane by the SRNC to handle TNL Congestion Control for HSDPA in the DRNS, then the DRNC shall include the *User Plane Congestion Fields Inclusion* IE in the *HS-DSCH Information Response* IE.
- If the RADIO LINK RECONFIGURATION REQUEST message includes the *MAC-hs Guaranteed Bit Rate* IE for a Priority Queue in the *HS-DSCH MAC-d Flows Information* IE in the *HS-DSCH Information* IE, then the DRNS shall use this information to optimise MAC-hs scheduling decisions for the related HSDPA Priority Queue.
- If the RADIO LINK RECONFIGURATION REQUEST message includes the *Discard Timer* IE for a Priority Queue in the *HS-DSCH MAC-d Flows Information* IE in the *HS-DSCH Information* IE, then the DRNS shall use this information to discard out-of-date MAC-hs SDUs from the related HSDPA Priority Queue.
- The DRNC shall include the HS-DSCH Initial Capacity Allocation IE in the [FDD HS-DSCH FDD Information Response IE] [TDD – HS-DSCH TDD Information Response IE] in the RADIO LINK RECONFIGURATION RESPONSE message for every HS-DSCH MAC-d flow being established, if the DRNS allows the SRNC to start transmission of MAC-d PDUs before the DRNS has allocated capacity on user plane as described in [32].

- [FDD If the RADIO LINK RECONFIGURATION REQUEST message includes the *HS-SCCH Power Offset* IE in the *HS-DSCH Information* IE, then the DRNS may use this value to determine the HS-SCCH power. The HS-SCCH Power Offset should be applied for any HS-SCCH transmission to this UE.]
- [FDD The DRNS shall allocate HS-SCCH codes corresponding to the HS-DSCH and the DRNC shall include the *HS-SCCH Specific Information Response* IE in the *HS-DSCH FDD Information Response* IE in the RADIO LINK RECONFIGURATION RESPONSE message.]
- [TDD The DRNS shall allocate HS-SCCH parameters corresponding to the HS-DSCH and the DRNC shall include the [3.84Mcps TDD - HS-SCCH Specific Information Response IE] [1.28Mcps TDD - HS-SCCH Specific Information Response LCR IE] in the HS-DSCH TDD Information Response IE in the RADIO LINK RECONFIGURATION RESPONSE message.]
- [FDD The DRNC shall include the *HS-PDSCH And HS-SCCH Scrambling Code* IE in the *HS-DSCH FDD* Information Response IE in the RADIO LINK RECONFIGURATION RESPONSE message.]
- [FDD If the RADIO LINK RECONFIGURATION REQUEST message includes the HARQ Preamble Mode IE in the HS-DSCH Information IE, then the DRNS shall use the indicated HARQ Preamble Mode as described in [10], if HS-DPCCH ACK/NACK preamble and postamble is supported. Then, in this case, if the mode 1 is applied, the DRNC shall include the HARQ Preamble Mode Activation Indicator IE in the HS-DSCH Information Response IE in the RADIO LINK RECONFIGURATION RESPONSE message. If the HARQ Preamble Mode IE is not included or if the mode 0 is applied, then the DRNC shall not include the HARQ Preamble Mode Activation Indicator IE in the HS-DSCH Information Response IE in the RADIO LINK RECONFIGURATION RESPONSE message.]
- [FDD The DRNC shall include the *Measurement Power Offset* IE in the *HS-DSCH Information Response* IE in the RADIO LINK RECONFIGURATION RESPONSE message.]

Intra-DRNS Serving HS-DSCH Radio Link Change:

If the RADIO LINK RECONFIGURATION REQUEST message includes the *HS-PDSCH RL ID* IE, this indicates the new Serving HS-DSCH Radio Link:

- The DRNS shall release the HS-PDSCH resources on the old Serving HS-DSCH Radio Link and setup the HS-PDSCH resources on the new Serving HS-DSCH Radio Link.
- If fields are to be included in the User Plane by the SRNC to handle TNL Congestion Control for HSDPA in the DRNS, then the DRNC shall include the *User Plane Congestion Fields Inclusion* IE in the *HS-DSCH Information Response* IE.
- The DRNC may include the *HARQ Memory Partitioning* IE in the [FDD *HS-DSCH FDD Information Response* IE] [TDD *HS-DSCH TDD Information Response* IE] in the RADIO LINK RECONFIGURATION RESPONSE message.
- The DRNC shall allocate a new HS-DSCH-RNTI to the UE Context and include the *HS-DSCH-RNTI* IE in the RADIO LINK RECONFIGURATION RESPONSE message.
- If a reset of the MAC-hs is not required the DRNS shall include the *MAC-hs Reset Indicator* IE in the RADIO LINK RECONFIGURATION RESPONSE message.
- [FDD The DRNC shall include the *Measurement Power Offset* IE in the *HS-DSCH Information Response* IE in the RADIO LINK RECONFIGURATION RESPONSE message.]
- [FDD The DRNS shall allocate HS-SCCH codes corresponding to the HS-DSCH and the DRNC shall include the *HS-SCCH Specific Information Response* IE in the *HS-DSCH FDD Information Response* IE in the RADIO LINK RECONFIGURATION RESPONSE message.]
- [TDD The DRNS shall allocate HS-SCCH parameters corresponding to the HS-DSCH and the DRNC shall include the [3.84Mcps TDD - HS-SCCH Specific Information Response IE] [1.28Mcps TDD - HS-SCCH Specific Information Response LCR IE] in the HS-DSCH TDD Information Response IE in the RADIO LINK RECONFIGURATION RESPONSE message.]
- [TDD The DRNC shall include the [3.84 Mcps TDD *HS-PDSCH Timeslot Specific Information* IE] [1.28 Mcps TDD *HS-PDSCH Timeslot Specific Information LCR* IE] in the *HS-DSCH Information Response* IE in the RADIO LINK RECONFIGURATION RESPONSE message.]

- [FDD The DRNC shall include the *HS-PDSCH And HS-SCCH Scrambling Code* IE in the *HS-DSCH FDD Information Response* IE in the RADIO LINK RECONFIGURATION RESPONSE message.]
- The DRNC may include the *Transport Layer Address* IE and the *Binding ID* IE for HS-DSCH MAC-d flow in the [FDD HS-DSCH FDD Information Response IE] [TDD HS-DSCH TDD Information Response IE] in the RADIO LINK RECONFIGURATION RESPONSE message.

HS-DSCH Modification:

If the RADIO LINK RECONFIGURATION REQUEST message includes the *HS-DSCH Information To Modify Unsynchronised* IE, then:

- The DRNC shall include the *HS-DSCH Initial Capacity Allocation* IE for each HS-DSCH MAC-d flow being modified for which a new transport bearer was requested with the *Transport Bearer Request Indicator* IE, if the DRNS allows the SRNC to start transmission of MAC-d PDUs before the DRNS has allocated capacity on user plane as described in [32].
- If the RADIO LINK RECONFIGURATION REQUEST message includes the *Traffic Class* IE in the *HS-DSCH Information To Modify Unsynchronised* IE for a specific HS-DSCH MAC-d flow, the DRNS may use this information to determine the transport bearer characteristics to apply between DRNC and Node B.
- If the RADIO LINK RECONFIGURATION REQUEST message includes the *MAC-hs Guaranteed Bit Rate* IE in the *HS-DSCH Information To Modify Unsynchronised* IE, the DRNS shall use this information to optimise MAC-hs scheduling decisions for the related HSDPA Priority Queue.
- If the RADIO LINK RECONFIGURATION REQUEST message includes the *Discard Timer* IE for a Priority Queue in the *HS-DSCH Information To Modify Unsynchronised* IE, then the DRNS shall use this information to discard out-of-date MAC-hs SDUs from the related HSDPA Priority Queue.
- [FDD If the RADIO LINK RECONFIGURATION REQUEST message includes the *ACK Power Offset* IE, the *NACK Power Offset* IE or the *CQI Power Offset* IE in the *HS-DSCH Information To Modify Unsynchronised* IE, then the DRNS shall use the indicated ACK Power Offset, the NACK Power Offset or the CQI Power Offset in the new configuration.]
- [FDD If the *HS-SCCH Power Offset* IE is included in the *HS-DSCH Information To Modify Unsynchronised* IE, the DRNS may use this value to determine the HS-SCCH power. The HS-SCCH Power Offset should be applied for any HS-SCCH transmission to this UE.]
- [TDD If the RADIO LINK RECONFIGURATION REQUEST message includes the *TDD ACK NACK Power Offset* IE in the *HS-DSCH Information To Modify Unsynchronised* IE, the DRNS shall use the indicated power offset in the new configuration.]
- [FDD If the RADIO LINK RECONFIGURATION REQUEST message includes the HARQ Preamble Mode IE in the HS-DSCH Information To ModifyUnsynchronised IE, then the DRNS shall use the indicated HARQ Preamble Mode in the new configuration as described in [10], if HS-DPCCH ACK/NACK preamble and postamble is supported. Then, in this case, if the mode 1 is applied, the DRNC shall include the HARQ Preamble Mode Activation Indicator IE in the HS-DSCH Information Response IE in the RADIO LINK RECONFIGURATION RESPONSE message. If the HARQ Preamble Mode IE is not included or if the mode 0 is applied, then the DRNC shall not include the HARQ Preamble Mode Activation Indicator IE in the RS-DSCH Information Response IE in the RADIO LINK RECONFIGURATION RESPONSE message.]

HS-DSCH MAC-d Flow Addition/Deletion:

If the RADIO LINK RECONFIGURATION REQUEST message includes any *HS-DSCH MAC-d Flows To Add* or *HS-DSCH MAC-d Flows To Delete* IEs, then the DRNS shall use this information to add/delete the indicated HS-DSCH MAC-d flows on the Serving HS-DSCH Radio Link. When an HS-DSCH MAC-d flow is deleted, all its associated Priority Queues shall also be removed.

If the RADIO LINK RECONFIGURATION REQUEST message includes an *HS-DSCH MAC-d Flows To Delete* IE requesting the deletion of all remaining HS-DSCH MAC-d flows for the UE Context, then the DRNC shall delete the HS-DSCH configuration from the UE Context and release the HS-PDSCH resources.

If the RADIO LINK RECONFIGURATION REQUEST message includes the *HS-DSCH MAC-d Flows To Add* IE, then:

3GPP TS 25.423 version 6.11.0 Release 6

- The DRNS may use the *Traffic Class* IE for a specific HS-DSCH MAC-d flow to determine the transport bearer characteristics to apply between DRNC and Node B.
- If the RADIO LINK RECONFIGURATION REQUEST message includes the *Traffic Class* IE in the *HS-DSCH MAC-d Flows To Add* IE for a specific HS-DSCH MAC-d flow, the DRNS may use this information to determine the transport bearer characteristics to apply between DRNC and Node B.
- The DRNC shall include the *HS-DSCH Initial Capacity Allocation* IE in the RADIO LINK RECONFIGURATION RESPONSE message for every HS-DSCH MAC-d flow being added, if the DRNS allows the SRNC to start transmission of MAC-d PDUs before the DRNS has allocated capacity on user plane as described in [32].
- If the RADIO LINK RECONFIGURATION REQUEST message includes the *MAC-hs Guaranteed Bit Rate* IE in the *HS-DSCH MAC-d Flows To Add* IE, the DRNS shall use this information to optimise MAC-hs scheduling decisions for the related HSDPA Priority Queue.

If the RADIO LINK RECONFIGURATION REQUEST message includes the *Discard Timer* IE for a Priority Queue in the *HS-DSCH MAC-d Flows To Add* IE, then the DRNS shall use this information to discard out-of-date MAC-hs SDUs from the related HSDPA Priority Queue.

[FDD - E-DCH Setup:]

[FDD - If the *E-DCH FDD Information* IE is present in the RADIO LINK RECONFIGURATION REQUEST message then:]

- [FDD If the RADIO LINK RECONFIGURATION REQUEST message includes the *MAC-es Guaranteed Bit Rate* IE in the *E-DCH Logical Channel information* IE in the *E-DCH FDD Information* IE, then the DRNS shall use this information to optimise MAC-e scheduling decisions.]
- [FDD For all RLs having a common generation of E-RGCH information with another RL, or are candidates for a common generation of E-RGCH information with another RL, when this DRNS would contain the E-DCH serving RL, the DRNS shall assign to each RL the same value for the *E-DCH RL Set ID* IE, included in the RADIO LINK RECONFIGURATION RESPONSE message, to uniquely identify these RLs as members of the same E-DCH RL Set within the UE Context.]
- [FDD If the RADIO LINK RECONFIGURATION REQUEST message includes the *E-DCH MAC-d Flow Multiplexing List* IE for an E-DCH MAC-d flow the DRNS shall use this information for the related resource allocation operation.]
- [FDD If the RADIO LINK RECONFIGURATION REQUEST message includes the *HARQ Process Allocation For 2ms Scheduled Transmission Grant* IE, the DRNS shall use this information for the related resource allocation operation.]
- [FDD If in the RADIO LINK RECONFIGURATION REQUEST message the E-DCH Grant Type is indicated as being 'E-DCH Non-Scheduled Transmission Grant' for an E-DCH MAC-d flow the DRNS shall assume non-scheduled grants being configured for that E-DCH MAC-d flow and shall use the information within the HARQ Process Allocation For 2ms Non-Scheduled Transmission Grant IE, if included, for the related resource allocation operation.]
- [FDD If in the RADIO LINK RECONFIGURATION REQUEST message the E-DCH Grant Type is indicated as being 'E-DCH Scheduled Transmission Grant' for an E-DCH MAC-d flow the DRNS shall assume scheduled grants being configured for that E-DCH MAC-d flow.]
- [FDD The DRNS may use the *Traffic Class* IE for a specific E-DCH MAC-d flow to determine the transport bearer characteristics to apply between DRNC and Node B.]
- [FDD If the *TNL QoS* IE is included for an E-DCH MAC-d flow and if ALCAP is not used, the *TNL QoS* IE may be used by the DRNS to determine the transport bearer characteristics to apply in the uplink for the related MAC-d flow.]
- [FDD If the RADIO LINK RECONFIGURATION REQUEST message includes the *Bundling Mode Indicator* IE for a E-DCH MAC-d flow in the *E-DCH MAC-d Flow Specific Information* IE in the *E-DCH FDD Information* IE and the *Bundling Mode Indicator* IE is set to "Bundling" and the *E-TTI* IE is set to "2ms", then the DRNS shall use the bundling mode for the E-DCH UL data frames for the related Mac-d flow, otherwise the DRNS shall use the non-bundling mode for the E-DCH UL data frames for the related Mac-d flow.]

- [FDD If the RADIO LINK RECONFIGURATION REQUEST message includes the *E-DCH Maximum Bitrate* IE for an E-DCH, the DRNS shall use this information for the related resource allocation operation, and when applicable, for E-DCH scheduling.]
- [FDD If the RADIO LINK RECONFIGURATION REQUEST message includes the *E-DCH Processing Overload Level* IE, then if the DRNS could not decode the E-DPCCH/E-DPDCH for the last consecutive number of TTIs, indicated in the *E-DCH Processing Overload Level* IE, because of processing issue, the DRNS shall notify the SRNC by initiating the Radio Link Failure procedure.]
- [FDD If the RADIO LINK RECONFIGURATION REQUEST message includes the *E-DCH ReferencePower Offset* IE, then the DRNS may use this value as a default HARQ power offset if it is not able to decode the MAC-e PDU and to determine the value of the actual HARQ power offset.]
- [FDD If the RADIO LINK RECONFIGURATION REQUEST message includes the *E-AGCH Power Offset* IE in the *RL Specific E-DCH Information* IE, then the DRNS may use this value to determine the E-AGCH power. The E-AGCH Power Offset should be applied for any E-AGCH transmission to this UE.]
- [FDD If the RADIO LINK RECONFIGURATION REQUEST message includes the *E-RGCH Power Offset* IE in the *RL Specific E-DCH Information* IE, then the DRNS may use this value to determine the E-RGCH power for the RL. The E-RGCH Power Offset should be applied for any E-RGCH transmission to this UE.]
- [FDD If the RADIO LINK RECONFIGURATION REQUEST message includes the *E-HICH Power Offset* IE in the *RL Specific E-DCH Information* IE, then the DRNS may use this value to determine the E-HICH power for the RL. The E-HICH Power Offset should be applied for any E-HICH transmission to this UE.]
- [FDD If the RADIO LINK RECONFIGURATION REQUEST message includes an *E-DPCH Information* IE which contains the *HS-DSCH Configured Indicator* IE and/or the *Maximum Set of E-DPDCHs* IE, and/or the *Puncture Limit* IE and/or the *E-TTI* IE, the DRNS shall use and apply the value(s) in the new configuration.]

[FDD – E-DCH Radio Link Handling:]

[FDD - If the RADIO LINK RECONFIGURATION REQUEST message includes the *E-DCH RL Indication* IE in the *RL Information* IE:]

- [FDD The DRNC shall setup the E-DCH resources, as requested or as configured in the UE context, on the Radio Links indicated by the *E-DCH RL Indication* IE, set to "E-DCH", in the *RL Information* IE.]
- [FDD The DRNC may include the E-AGCH And E-RGCH/E-HICH FDD Scrambling Code IE and shall include the E-RGCH/E-HICH Channelisation Code IE and the corresponding E-HICH Signature Sequence IE and the DRNC may include the corresponding E-RGCH Signature Sequence IE in the E-DCH FDD DL Control Channel Information IE in the RADIO LINK RECONFIGURATION RESPONSE message for every RL indicated by the E-DCH RL Indication IE, set to "E-DCH", in the RL Information IE.]
- [FDD The DRNC shall remove the E-DCH resources, if any, on the Radio Links, that are indicated by the *E*-DCH *RL Indication* set to "Non E-DCH".]

[FDD - Serving E-DCH Radio Link Change:]

[FDD - If the RADIO LINK RECONFIGURATION REQUEST message includes the *Serving E-DCH RL* IE, this indicates the new Serving E-DCH Radio Link:]

- [FDD If the old Serving E-DCH RL is within this DRNS, the DRNS shall de-allocate the E-AGCH resources of the old Serving E-DCH Radio Link.]
- [FDD If the new Serving E-DCH RL is within this DRNS:]
 - [FDD The DRNS shall allocate a primary E-RNTI identifier or a secondary E-RNTI identifier or both for the new Serving E-DCH Radio Link and include these E-RNTI identifiers along with the channelisation code of the corresponding E-AGCH in the *E-DCH FDD DL Control Channel Information* IE in the *RL Information Response* IE for the indicated RL in the RADIO LINK RECONFIGURATION RESPONSE message.]
 - [FDD The DRNS may include the *Serving Grant Value* IE and *Primary/Secondary Grant Selector* IE in the RADIO LINK RECONFIGURATION RESPONSE message for the initial grant for the new serving E-DCH RL.]

- [FDD If the E-DCH HARQ process allocation for 2ms TTI for scheduled and/or non-scheduled transmission shall be changed, the DRNS shall allocate resources according to the new/changed configuration and include the new/changed configuration in the *E-DCH FDD Information Response* IE in the RADIO LINK RECONFIGURATION RESPONSE message.]
- [FDD If a serving cell change is performed the RADIO LINK RECONFIGURATION RESPONSE message may contain invalid data (see 9.2.2.4C)
- [FDD The DRNS may include the *E-RGCH/E-HICH Channelisation Code* IE and/or the *E-HICH Signature Sequence* IE and/or the *E-RGCH Signature Sequence* IE or may alternatively include the *E-RGCH Release Indicator* IE in the *E-DCH FDD DL Control Channel Information* IE in the RADIO LINK RECONFIGURATION RESPONSE message for every E-DCH Radio Links in the DRNS.]

[FDD - E-DCH Modification:]

[FDD - If the RADIO LINK RECONFIGURATION REQUEST message includes the *E-DCH FDD Information To Modify* IE, then:]

- [FDD If the *E-DCH FDD Information To Modify* IE contains a *E-DCH MAC-d Flow Specific Information* IE which includes the *Allocation/Retention Priority* IE, the DRNS shall apply the new Allocation/Retention Priority to this E-DCH in the new configuration according to Annex A.]
- [FDD If the *TNL QoS* IE is included for an E-DCH MAC-d flow and if ALCAP is not used, the *TNL QoS* IE may be used by the DRNS to determine the transport bearer characteristics to apply in the uplink for the related MAC-d flow.]
- [FDD If the RADIO LINK RECONFIGURATION REQUEST message includes the *Data Description Indicator* IE, the DRNC shall use the DDI values indicated in the *Data Description Indicator* IE in the new configuration.]
- [FDD If the RADIO LINK RECONFIGURATION REQUEST message includes the *MAC-es Guaranteed Bit Rate* IE in the *E-DCH FDD Information To Modify* IE, the DRNS shall use this information to optimise MAC-e scheduling decisions.]
- [FDD If the RADIO LINK RECONFIGURATION REQUEST message includes the *Maximum Number of Retransmissions for E-DCH* IE for an E-DCH MAC-d flow in the *E-DCH FDD Information To Modify* IE, then the DRNS shall use this information to report if the maximum number of retransmissions has been exceeded.]
- [FDD If the RADIO LINK RECONFIGURATION REQUEST message includes the *E-DCH HARQ Power Offset FDD* IE in the *E-DCH FDD Information To Modify* IE for an E-DCH MAC-d flow the DRNS shall use this information for calculating the unquantised gain factor for an E-TFC ($\beta_{ed,i,uq}$) as defined in [10].]
- [FDD If the RADIO LINK RECONFIGURATION REQUEST message includes the E-DCH MAC-d Flow Multiplexing List IE for an E-DCH MAC-d flow the DRNS shall use this information for the related resource allocation operation.]
- [FDD If the RADIO LINK RECONFIGURATION REQUEST message includes the E-DCH Grant Type and it is indicated as being 'E-DCH Non-Scheduled Transmission Grant' for an E-DCH MAC-d flow the DRNS shall assume non-scheduled grants being configured for that E-DCH MAC-d flow and shall use the information within the HARQ Process Allocation For 2ms Non-Scheduled Transmission Grant IE, if included, for the related resource allocation operation.]
- [FDD If the RADIO LINK RECONFIGURATION REQUEST message includes the the E-DCH Grant Type and it is indicated as being 'E-DCH Scheduled Transmission Grant' for an E-DCH MAC-d flow the DRNS shall assume scheduled grants being configured for that E-DCH MAC-d flow.]
- [FDD If the RADIO LINK RECONFIGURATION REQUEST message includes the *E-DCH Logical Channel To Add* or *E-DCH Logical Channel To Delete* IEs, the DRNS shall use this information to add/delete the indicated logical channels. When an logical channel is deleted, all its associated configuration data shall also removed.]
- [FDD If the RADIO LINK RECONFIGURATION REQUEST message includes the *E-DCH Logical Channel To Modify* IE, the DRNS shall use this information to modify the indicated logical channels.]

3GPP TS 25.423 version 6.11.0 Release 6

- [FDD If the RADIO LINK RECONFIGURATION REQUEST message includes the *Bundling Mode Indicator* IE for an E-DCH MAC-d flow in the *E-DCH MAC-d Flow Specific Information* IE in the *E-DCH FDD Information To Modify* IE and the *Bundling Mode Indicator* IE is set to "Bundling" and the *E-TTI* IE is set to "2ms", then the DRNS shall use the bundling mode for the E-DCH UL data frames for the related MAC-d flow, otherwise the DRNS shall use the non-bundling mode for the E-DCH UL data frames for the related MAC-d flow.]
- [FDD If the RADIO LINK RECONFIGURATION REQUEST message includes the *HARQ Process Allocation For 2ms Scheduled Transmission Grant* IE, the DRNS shall use this information for the related resource allocation operation.]
- [FDD If the E-DCH serving RL is in this DRNS, the DRNS may choose to change the E-DCH HARQ process allocation for 2ms TTI for scheduled and/or non-scheduled transmission. In this case the DRNS shall allocate resources according to the new/changed configuration and include the new/changed configuration in the *E-DCH FDD Information Response* IE in the RADIO LINK RECONFIGURATION RESPONSE message.]
- [FDD If the RADIO LINK RECONFIGURATION REQUEST message includes the *E-DCH Maximum Bitrate* IE for an E-DCH, the DRNS shall use this information for the related resource allocation operation, and when applicable, for E-DCH scheduling.]
- [FDD If the RADIO LINK RECONFIGURATION REQUEST message includes the *E-DCH Processing Overload Level* IE, then if the DRNS could not decode the E-DPCCH/E-DPDCH for the last consecutive number of TTIs, indicated in the *E-DCH Processing Overload Level* IE, because of processing issue, the DRNS shall notify the SRNC by initiating the Radio Link Failure procedure.]
- [FDD If the RADIO LINK RECONFIGURATION REQUEST message includes the *E-DCH ReferencePower Offset* IE, then the DRNS may use this value as a default HARQ power offset if it is not able to decode the MAC-e PDU and to determine the value of the actual HARQ power offset.]
- [FDD If the RADIO LINK RECONFIGURATION REQUEST message includes the *E-AGCH Power Offset* IE in the *RL Specific E-DCH Information* IE, then the DRNS may use this value to determine the E-AGCH power. The E-AGCH Power Offset should be applied for any E-AGCH transmission to this UE.]
- [FDD If the RADIO LINK RECONFIGURATION REQUEST message includes the *E-RGCH Power Offset* IE in the *RL Specific E-DCH Information* IE, then the DRNS may use this value to determine the E-RGCH power for the RL. The E-RGCH Power Offset should be applied for any E-RGCH transmission to this UE.]
- [FDD If the RADIO LINK RECONFIGURATION REQUEST message includes the *E-HICH Power Offset* IE in the *RL Specific E-DCH Information* IE, then the DRNS may use this value to determine the E-HICH power for the RL. The E-HICH Power Offset should be applied for any E-HICH transmission to this UE.]

[FDD - E-DCH MAC-d Flow Addition:]

[FDD - If the RADIO LINK RECONFIGURATION REQUEST message includes an *E-DCH MAC-d Flows To Add* IE, then the DRNS shall use this information to add the indicated E-DCH MAC-d flows.]

[FDD - If the RADIO LINK RECONFIGURATION REQUEST message includes the *E-DCH MAC-d Flows To Add* IE, then:]

- [FDD The DRNS may use the *Traffic Class* IE for a specific E-DCH MAC-d flow to determine the transport bearer characteristics to apply between DRNC and Node B.]
- [FDD If the RADIO LINK RECONFIGURATION REQUEST message includes the *MAC-es Guaranteed Bit Rate* IE in the *E-DCH Logical Channel Information IE* in the *E-DCH MAC-d Flows To Add* IE, the DRNS shall use this information to optimise MAC-e scheduling decisions.]

[FDD - E-DCH MAC-d Flow Deletion:]

[FDD - If the RADIO LINK RECONFIGURATION REQUEST message includes an *E-DCH MAC-d Flows To Delete* IEs, then the DRNS shall use this information to delete the indicated E-DCH MAC-d flows. When an E-DCH MAC-d flow is deleted, all its associated configuration shall also be removed.]

[FDD - If the RADIO LINK RECONFIGURATION REQUEST message includes an *E-DCH MAC-d Flows To Delete* IE requesting the deletion of all remaining E-DCH MAC-d flows for the UE Context, then the DRNC shall delete the E-DCH configuration from the UE Context and release the E-DCH resources.]

General:

If the requested modifications are allowed by the DRNS, and if the DRNS has successfully allocated the required resources and changed to the new configuration, the DRNC shall respond to the SRNC with the RADIO LINK RECONFIGURATION RESPONSE message.

If the RADIO LINK RECONFIGURATION REQUEST message includes the *RL Specific DCH Information* IE, *HS-DSCH Information To Modify Unsynchronised* IE, *HS-DSCH MAC-d Flows To Add* IE, [FDD - *RL Specific E-DCH Information* IE], the DRNC may use the transport layer address and the binding identifier received from the SRNC when establishing a transport bearer for any Transport Channel, HS-DSCH MAC-d flow [FDD - or E-DCH MAC-d flow] being added, or any Transport Channel or HS-DSCH MAC-d flow being modified for which a new transport bearer was requested with the *Transport Bearer Request Indicator* IE.

The DRNC shall include the *Transport Layer Address* IE and the *Binding ID* IE in the RADIO LINK RECONFIGURATION RESPONSE message for any Transport Channel, HS-DSCH MAC-d flow [FDD - or E-DCH MAC-d] flow being added, or any Transport Channel, HS-DSCH MAC-d flow [FDD - or E-DCH MAC-d flow] being modified for which a new transport bearer was requested with the *Transport Bearer Request Indicator* IE. The detailed frame protocol handling during transport bearer replacement is described in [4], subclause 5.10.1.

In the case of a set of co-ordinated DCHs requiring a new transport bearer on the Iur interface, the DRNC shall include the *Transport Layer Address* IE and the *Binding ID* IE in the *DCH Information Response* IE only for one of the DCHs in the set of co-ordinated DCHs.

In the case of a Radio Link being combined with another Radio Link within the DRNS, the DRNC shall include the *Transport Layer Address* IE and the *Binding ID* IE in the *DCH Information Response* IE in the RADIO LINK RECONFIGURATION RESPONSE message for only one of the combined Radio Links.

Any allowed rate for the uplink of a modified DCH provided for the old configuration will not be valid for the new configuration. If the DRNS needs to limit the user rate in the uplink of a DCH due to congestion caused by the UL UTRAN Dynamic Resources (see subclause 9.2.1.79) in the new configuration for a Radio Link, the DRNC shall include in the RADIO LINK RECONFIGURATION RESPONSE message the *Allowed UL Rate* IE in the *DCH Information Response* IE for this Radio Link.

Any allowed rate for the downlink of a modified DCH provided for the old configuration will not be valid for the new configuration. If the DRNS needs to limit the user rate in the downlink of a DCH due to congestion caused by the DL UTRAN Dynamic Resources (see subclause 9.2.1.79) in the new configuration for a Radio Link, the DRNC shall include in the RADIO LINK RECONFIGURATION RESPONSE message the *Allowed DL Rate* IE in the *DCH Information Response* IE for this Radio Link.

The DRNS decides the maximum and minimum SIR for the uplink of the Radio Link(s), and the DRNC shall include in the RADIO LINK RECONFIGURATION RESPONSE message the *Maximum Uplink SIR* IE and *Minimum Uplink SIR* IE for each Radio Link when these values are changed.

[FDD - If the DL TX power upper or lower limit has been re-configured, the DRNC shall include the new value(s) in the *Maximum DL TX Power* IE and *Minimum DL TX Power* IE in the RADIO LINK RECONFIGURATION RESPONSE message. The DRNS shall not transmit with a higher power than indicated by the *Maximum DL TX Power* IE or lower than indicated by the *Minimum DL TX Power* IE on any DL DPCH or on the F-DPCH of the RL except, if the UE Context is configured to use DPCH in the downlink, during compressed mode, when the δP_{curr} , as described in ref.[10] subclause 5.2.1.3, shall be added to the maximum DL power for the associated compressed frame.]

[3.84 Mcps TDD - If the DL TX power upper or lower limit has been re-configured, the DRNC shall include the new value(s) in the *Maximum DL TX Power* IE and *Minimum DL TX Power* IE in the RADIO LINK RECONFIGURATION RESPONSE message. If the maximum or minimum power needs to be different for particular DCH type CCTrCHs, the DRNC shall include the new value(s) for that CCTrCH in the *CCTrCH Maximum DL TX Power* IE and *CCTrCH Minimum DL TX Power*. The DRNS shall not transmit with a higher power than indicated by the appropriate *Maximum DL TX Power* IE/*CCTrCH Maximum DL TX Power* IE or lower than indicated by the appropriate *Minimum DL TX Power* IE/*CCTrCH Minimum DL TX Power* IE on any DL DPCH within each CCTrCH of the RL.]

[1.28 Mcps TDD - If the DL TX power upper or lower limit has been re-configured, the DRNC shall include the new value(s) in the *Maximum DL TX Power* IE and *Minimum DL TX Power* IE in the RADIO LINK RECONFIGURATION RESPONSE message. If the maximum or minimum power needs to be different for particular timeslots within a DCH type CCTrCH, the DRNC shall include the new value(s) for that timeslot in the *Maximum DL TX Power* IE and *Minimum DL TX Power* IE. The DRNS shall not transmit with a higher power

103

than indicated by the appropriate *Maximum DL TX Power* IE or lower than indicated by the appropriate *Minimum DL TX Power* IE on any DL DPCH within each timeslot of the RL.]

8.3.7.3 Unsuccessful Operation




Figure 15: Unsynchronised Radio Link Reconfiguration procedure, Unsuccessful Operation

If the DRNS cannot allocate the necessary resources for all the new DCHs in a set of co-ordinated DCHs requested to be added, it shall reject the Unsynchronised Radio Link Reconfiguration procedure as having failed.

If the requested Unsynchronised Radio Link Reconfiguration procedure fails for one or more Radio Link(s), the DRNC shall send the RADIO LINK RECONFIGURATION FAILURE message to the SRNC, indicating the reason for failure.

Typical cause values are:

Radio Network Layer Causes:

- UL Scrambling Code Already in Use;
- DL Radio Resources not Available;
- UL Radio Resources not Available;
- Requested Configuration not Supported;
- CM not Supported;
- [FDD E-DCH not supported].

Miscellaneous Causes:

- Control Processing Overload;
- Not enough User Plane Processing Resources.

8.3.7.4 Abnormal Conditions

If only a subset of all the DCHs belonging to a set of co-ordinated DCHs is requested to be deleted, the DRNS shall reject the Unsynchronised Radio Link Reconfiguration procedure as having failed, and the DRNC shall send the RADIO LINK RECONFIGURATION FAILURE message to the SRNC.

If more than one DCH of a set of co-ordinated DCHs has the *QE-Selector* IE set to "selected" [TDD - or no DCH of a set of co-ordinated DCHs has the *QE-Selector* IE set to "selected"], the DRNS shall reject the Unsynchronised Radio Link Reconfiguration procedure, and the DRNC shall respond with a RADIO LINK RECONFIGURATION FAILURE message.

If the RADIO LINK RECONFIGURATION REQUEST message includes a *DCHs To Modify* IE or *DCHs To Add* IE with multiple *DCH Specific Info* IEs, and if the DCHs in the *DCHs To Modify* IE or *DCHs To Add* IE do not have the same *Transmission Time Interval* IE in the *Semi-static Transport Format Information* IE, then the DRNC shall reject the procedure using the RADIO LINK RECONFIGURATION FAILURE message.

[FDD - If the RADIO LINK RECONFIGURATION REQUEST message includes the *DL Reference Power Information* IE, but the power balancing is not active in the indicated RL(s), the DRNS shall reject the Unsynchronised Radio Link Reconfiguration procedure as having failed and the DRNC shall respond the RADIO LINK RECONFIGURATION FAILURE message with the cause value "Power Balancing status not compatible".]

[FDD - If the power balancing is active with the Power Balancing Adjustment Type of the UE Context set to "Common" in the existing RL(s) but the *DL Reference Power Information* IE includes the *Individual DL Reference*

Power Information IE, the DRNS shall reject the Unsynchronised Radio Link Reconfiguration procedure as having failed and the DRNC shall respond with the RADIO LINK RECONFIGURATION FAILURE message with the cause value "Power Balancing status not compatible".]

[FDD - If the power balancing is active with the Power Balancing Adjustment Type of the UE Context set to "Individual" in the existing RL(s) but the *DL Reference Power Information* IE includes the *Common DL Reference Power* IE, the DRNS shall reject the Unsynchronised Radio Link Reconfiguration procedure as having failed and the DRNC shall respond with the RADIO LINK RECONFIGURATION FAILURE message with the cause value "Power Balancing status not compatible".]

If the RADIO LINK RECONFIGURATION REQUEST message contains the *Transport Layer Address* IE or the *Binding ID* IE when establishing a transport bearer for any Transport Channel or HS-DSCH MAC-d flow being added, or any Transport Channel or HS-DSCH MAC-d flow being modified for which a new transport bearer was requested with the *Transport Bearer Request Indicator* IE., and not both are present for a transport bearer intended to be established, the DRNC shall reject the Unsynchronised Radio Link Reconfiguration procedure, and the DRNC shall respond with a RADIO LINK RECONFIGURATION FAILURE message.

If the RADIO LINK RECONFIGURATION REQUEST message contains any of the *HS-DSCH Information To Modify* IE, *HS-DSCH MAC-d Flows To Add* IE or *HS-DSCH MAC-d Flows To Delete* IE in addition to the *HS-DSCH Information* IE, the DRNC shall reject the procedure using the RADIO LINK RECONFIGURATION FAILURE message.

If the RADIO LINK RECONFIGURATION REQUEST message contains any of the *HS-DSCH Information To Modify* IE, *HS-DSCH MAC-d Flows To Add* IE, *HS-DSCH MAC-d Flows To Delete* IE or *HS-PDSCH RL ID* IE and the Serving HS-DSCH Radio Link is not in the DRNS, the DRNC shall reject the procedure using the RADIO LINK RECONFIGURATION FAILURE message.

If the RADIO LINK RECONFIGURATION REQUEST message includes the *HS-DSCH Information* IE and does not include the *HS-PDSCH RL-ID* IE, the DRNC shall reject the procedure using the RADIO LINK RECONFIGURATION FAILURE message.

If the RADIO LINK RECONFIGURATION REQUEST message includes the *HS-PDSCH RL-ID* IE indicating a Radio Link not existing in the UE Context, the DRNS shall reject the procedure using the RADIO LINK RECONFIGURATION FAILURE message.

If the RADIO LINK RECONFIGURATION REQUEST message contains any of the *HS-DSCH Information* IE, *HS-DSCH Information To Modify* IE, or *HS-DSCH MAC-d Flows To Add* IE and if in the new configuration the Priority Queues associated with the same *HS-DSCH MAC-d Flow ID* IE have the same *Scheduling Priority Indicator* IE value, the DRNC shall reject the procedure using the RADIO LINK RECONFIGURATION FAILURE message.

If the RADIO LINK RECONFIGURATION REQUEST message includes *HS-DSCH Information* IE and the HS-DSCH is already configured in the UE Context, the DRNC shall reject the procedure using the RADIO LINK RECONFIGURATION FAILURE message.

[FDD - If the *E-DCH FDD Information* IE is present in the RADIO LINK RECONFIGURATION REQUEST message, but the *E-DPCH Information* IE is not present or if any of the *Maximum Set of E-DPDCHs* IE, *Puncture Limit* IE, *E-TFCS Information* IE, *E-TTI* IE, *E-DPCCH Power Offset* IE, *HS-DSCH Configured Indicator* IE, are not present in the *E-DPCH Information* IE, then the DRNS shall reject the procedure using the RADIO LINK RECONFIGURATION FAILURE message.]

[FDD - If any of the *HS-DSCH Configured Indicator* IE, *Maximum Set of E-DPDCHs* IE, *Puncture Limit* IE or *E-TTI* IE are present in the *E-DPCH Information* IE and the *E-DCH FDD Information* IE is not present in the RADIO LINK RECONFIGURATION REQUEST message, then the DRNS shall reject the procedure using the RADIO LINK RECONFIGURATION FAILURE message.]

[FDD - If the RADIO LINK RECONFIGURATION REQUEST message includes the *E-DCH RL Indication* IE set to "E-DCH", but no *E-DCH FDD Information* IE, and the UE Context is not configured for E-DCH, then the DRNC shall reject the procedure using the RADIO LINK RECONFIGURATION FAILURE message.]

[FDD - If the RADIO LINK RECONFIGURATION REQUEST message includes the *E-DCH FDD Information* IE but no *E-DCH RL Indication* IE set to "E-DCH", then the DRNC shall reject the procedure using the RADIO LINK RECONFIGURATION FAILURE message.]

[FDD - If the RADIO LINK RECONFIGURATION REQUEST message contains information which would configure a HS-DSCH Radio Link, but the Serving HS-DSCH Radio Link and the Serving E-DCH Radio Link are not in the same cell then the DRNC shall reject the procedure using the RADIO LINK RECONFIGURATION FAILURE message.]

[FDD - If the RADIO LINK RECONFIGURATION REQUEST message contains information which would configure an E-DCH Radio Link, but the Serving HS-DSCH Radio Link and the Serving E-DCH Radio Link are not in the same cell then the DRNC shall reject the procedure using the RADIO LINK RECONFIGURATION FAILURE message.]

[FDD - If the RADIO LINK RECONFIGURATION REQUEST message contains the *HS-PDSCH RL ID* IE and the *E-DPCH Information* IE which includes the *HS-DSCH Configured Indicator* IE set as "HS-DSCH not configured" then the DRNC shall reject the procedure using the RADIO LINK RECONFIGURATION FAILURE message.]

[FDD - If the RADIO LINK RECONFIGURATION REQUEST message contains any of the *E-DCH FDD Information To Modify* IE, *E-DCH MAC-d Flows To Add* IE or *E-DCH MAC-d Flows To Delete* IE in addition to the *E-DCH FDD Information* IE, the DRNC shall reject the procedure using the RADIO LINK RECONFIGURATION FAILURE message.]

[FDD - If the RADIO LINK RECONFIGURATION REQUEST message contains any of the *E-DCH FDD Information To Modify* IE, *E-DCH MAC-d Flows To Add* IE, *E-DCH MAC-d Flows To Delete* IE and the UE Context is not configured for E-DCH, the DRNC shall reject the procedure using the RADIO LINK RECONFIGURATION FAILURE message.]

[FDD - If the RADIO LINK RECONFIGURATION REQUEST message includes the *E-DCH FDD Information To Modify* IE deleting the last remaining E-DCH Logical Channel of an E-DCH MAC-d Flow, the DRNC shall reject the procedure using the RADIO LINK RECONFIGURATION FAILURE message.]

[FDD - If the RADIO LINK RECONFIGURATION REQUEST message includes *E-DCH FDD Information* IE and the E-DCH is already configured in the UE Context, the DRNC shall reject the procedure using the RADIO LINK RECONFIGURATION FAILURE message.]

8.3.8 Physical Channel Reconfiguration

8.3.8.1 General

The Physical Channel Reconfiguration procedure is used by the DRNS to request the SRNC to reconfigure one of the configured physical channels.

This procedure shall use the signalling bearer connection for the relevant UE Context.

The DRNS shall not initiate the Physical Channel Reconfiguration procedure if a Prepared Reconfiguration exists as defined in subclause 3.1, or if a Synchronised Radio Link Reconfiguration Preparation procedure, Unsynchronised Radio Link Reconfiguration procedure or Radio Link Deletion procedure is ongoing for the relevant UE context.

8.3.8.2 Successful Operation

SRN	NC DRN	NC
]	PHYSICAL CHANNEL RECONFIGURATION REQUEST	
]]	PHYSICAL CHANNEL RECONFIGURATION COMMAND	
Ī	•	

Figure 16: Physical Channel Reconfiguration procedure, Successful Operation

When the DRNC detects the need to modify one of its physical channels, it shall send a PHYSICAL CHANNEL RECONFIGURATION REQUEST to the SRNC.

The PHYSICAL CHANNEL RECONFIGURATION REQUEST message contains the new value(s) of the physical channel parameter(s) of the radio link for which the DRNC is requesting the reconfiguration.

[FDD - If compressed mode is prepared or active and at least one of the downlink compressed mode methods is "SF/2", the DRNC shall include the *Transmission Gap Pattern Sequence Scrambling Code Information* IE in the *DL Code Information* IE in the PHYSICAL CHANNEL RECONFIGURATION REQUEST message indicating for each DL Channelisation Code whether the alternative scrambling code will be used or not if the downlink compressed mode methods "SF/2" is activated.]

[TDD - The SRNC shall apply the new values for any of [3.84Mcps TDD - UL Code Information IE, Midamble Shift And Burst Type IE,], [1.28Mcps TDD - UL Code Information LCR IE, Midamble Shift LCR IE], TDD DPCH Offset IE, Repetition Period IE, Repetition Length IE, or TFCI presence IE included in the UL DPCH Information IE within the PHYSICAL CHANNEL RECONFIGURATION REQUEST message, otherwise the previous values specified for this DPCH shall still apply.]

[TDD - The SRNC shall apply the new values for any of [3.84Mcps TDD - *DL Code Information* IE, *Midamble Shift And Burst Type* IE,] [1.28Mcps TDD - *DL Code Information LCR* IE, *Midamble Shift LCR* IE,] *TDD DPCH Offset* IE *Repetition Period* IE, *Repetition Length* IE, or *TFCI presence* IE included in the *DL DPCH Information* IE within the PHYSICAL CHANNEL RECONFIGURATION REQUEST message, otherwise the previous values specified for this DPCH shall still apply.]

[3.84 Mcps TDD - If the PHYSICAL CHANNEL RECONFIGURATION REQUEST includes *HS-PDSCH Timeslot Specific Information* IE the SRNC shall apply the values of the *Midamble Shift And Burst Type* IE for each HS-PDSCH timeslot.]

[1.28 Mcps TDD - If the PHYSICAL CHANNEL RECONFIGURATION REQUEST includes *HS-PDSCH Timeslot Specific Information LCR* IE the SRNC shall apply the values of the *Midamble Shift LCR* IE for each HS-PDSCH timeslot.]

Upon receipt of the PHYSICAL CHANNEL RECONFIGURATION REQUEST, the SRNC shall decide an appropriate execution time for the change. The SRNC shall respond with a PHYSICAL CHANNEL RECONFIGURATION COMMAND message to the DRNC that includes the *CFN* IE indicating the execution time.

At the CFN, the DRNS shall switch to the new configuration that has been requested, and release the resources related to the old physical channel configuration.

8.3.8.3 Unsuccessful Operation




Figure 17: Physical Channel Reconfiguration procedure, Unsuccessful Operation

If the SRNC cannot accept the reconfiguration request it shall send the PHYSICAL CHANNEL RECONFIGURATION FAILURE message to the DRNC, including the reason for the failure in the *Cause* IE.

Typical cause values are:

Radio Network Layer Causes:

- Reconfiguration not Allowed.

8.3.8.4 Abnormal Conditions

While waiting for the PHYSICAL CHANNEL RECONFIGURATION COMMAND message, if the DRNC receives any of the RADIO LINK RECONFIGURATION PREPARE, RADIO LINK RECONFIGURATION REQUEST, or RADIO LINK DELETION REQUEST messages, the DRNC shall abort the Physical Channel Reconfiguration procedure. These messages thus override the DRNC request for physical channel reconfiguration.

When the SRNC receives a PHYSICAL CHANNEL RECONFIGURATION REQUEST message while a Synchronised Radio Link Reconfiguration procedure, Unsynchronised Radio Link Reconfiguration procedure or Radio Link Deletion

procedure is ongoing, the SRNC shall ignore the request message and assume that receipt of any of the messages RADIO LINK RECONFIGURATION PREPARE, RADIO LINK RECONFIGURATION REQUEST or RADIO LINK DELETION REQUEST by the DRNC has terminated the Physical Channel Reconfiguration procedure. In this case the SRNC shall not send a PHYSICAL CHANNEL RECONFIGURATION FAILURE message to the DRNC.

8.3.9 Radio Link Failure

8.3.9.1 General

This procedure is started by the DRNS when one or more Radio Links [FDD - or Radio Link Sets][TDD - or CCTrCHs within a Radio Link] are no longer available.

This procedure shall use the signalling bearer connection for the relevant UE Context.

The DRNS may initiate the Radio Link Failure procedure at any time after establishing a Radio Link.

8.3.9.2 Successful Operation




Figure 18: Radio Link Failure procedure, Successful Operation

When the DRNC detects that one or more Radio Link(s) [FDD - or Radio Link Set(s)] [TDD - or CCTrCHs within a Radio Link] are no longer available, it shall send the RADIO LINK FAILURE INDICATION message to the SRNC. The message indicates the failed Radio Link(s) [FDD - or Radio Link Set(s)] [TDD - or CCTrCHs] with the most appropriate cause values defined in the *Cause* IE. If the failure concerns one or more individual Radio Links the DRNC shall include the affected Radio Link(s) using the *RL Information* IE. [FDD - If the failure concerns one or more Radio Link Set(s) the DRNC shall include the affected Radio Link Set(s) using the *RL Set Information* IE.] [TDD - If the failure concerns only the failure of one or more CCTrCHs within in a radio link the DRNC shall include the affected CCTrCHs using the *CCTrCH ID* IE].

When the RL Failure procedure is used to notify loss of UL synchronisation of a [FDD - Radio Link Set] [TDD - Radio Link or CCTrCHs within a Radio Link] on the Uu interface, the RADIO LINK FAILURE INDICATION message shall be sent with the *Cause* IE set to "Synchronisation Failure" when indicated by the UL synchronisation detection algorithm defined in ref. [10] subclause 4.3 and [22] subclause 4.4.2.

[FDD - When the Radio Link Failure procedure is used to indicate permanent failure in one or more Radio Link(s)/Radio Link Set(s) due to the occurrence of an UL or DL frame with more than one transmission gap caused by one or more compressed mode pattern sequences, the DL transmission shall be stopped and the RADIO LINK FAILURE INDICATION message shall be sent with the *Cause Value* IE set to "Invalid CM Settings". After sending the RADIO LINK FAILURE INDICATION message to notify the permanent failure, the DRNS shall not remove the Radio Link(s)/Radio Link Set(s) from the UE Context, or remove the UE Context itself.]

[FDD – When the Radio Link Failure Procedure is used to indicate E-DCH non serving cell processing issue, the RADIO LINK FAILURE INDICATION shall be sent, with the *Cause* IE set to "Not enough user plane processing resources".]

In the other cases the Radio Link Failure procedure is used to indicate that one or more Radio Link(s) [FDD - or Radio Link Set(s)] are permanently unavailable and cannot be restored. After sending the RADIO LINK FAILURE INDICATION message to notify the permanent failure, the DRNS shall not remove the Radio Link from the UE Context, or remove the UE Context itself. When applicable, the allocation retention priorities associated with the transport channels shall be used by the DRNS to prioritise which Radio Links to indicate as unavailable to the SRNC.

Typical cause values are:

Radio Network Layer Causes:

- Synchronisation Failure;
- Invalid CM Settings.

Transport Layer Causes:

- Transport Resources Unavailable.

Miscellaneous Causes:

- Control Processing Overload;
- HW Failure;
- O&M Intervention;
- Not enough user plane processing resources.

8.3.9.3 Abnormal Conditions

8.3.10 Radio Link Restoration

8.3.10.1 General

This procedure is used to notify establishment and re-establishment of UL synchronisation of one or more [FDD - RL Set(s)] [TDD - Radio Links or CCTrCH(s) in a Radio Link] on the Uu interface.

This procedure shall use the signalling bearer connection for the relevant UE Context.

The DRNC may initiate the Radio Link Restoration procedure at any time after establishing a Radio Link.

8.3.10.2 Successful Operation



Figure 19: Radio Link Restoration procedure, Successful Operation

The DRNC shall send the RADIO LINK RESTORE INDICATION message to the SRNC when and as specified by the UL Uu synchronisation detection algorithm defined in ref. [10] subclause 4.3 and [22] subclause 4.4.2. [FDD - The algorithm in ref. [10] shall use the minimum value of the parameters N_INSYNC_IND that are configured in the cells supporting the radio links of the RL Set.]

[TDD - If the re-established UL Uu synchronisation concerns one or more individual Radio Links the DRNC shall include in the RADIO LINK RESTORE INDICATION message the *RL Information* IE to indicate the affected Radio Link(s). If the re-established synchronisation concerns one or more individual CCTrCHs within a radio link the DRNS shall include in the RADIO LINK RESTORE INDICATION message the *RL Information* IE to indicate the affected CCTrCHs.] [FDD - If the re-established UL Uu synchronisation concerns one or more Radio Link Sets the DRNC shall include in the RADIO LINK RESTORE INDICATION message the *RL Set Information* IE to indicate the affected Radio Link Sets (s).]

[FDD – The DRNC shall send the RADIO LINK RESTORE INDICATION message when the E-DCH processing issue condition has ceased.]

8.3.10.3 Abnormal Conditions

8.3.11 Dedicated Measurement Initiation

8.3.11.1 General

This procedure is used by an SRNS to request the initiation of dedicated measurements in a DRNS.

This procedure shall use the signalling bearer connection for the relevant UE Context.

The Dedicated Measurement Initiation procedure shall not be initiated if a Prepared Reconfiguration exists, as defined in subclause 3.1.

8.3.11.2 Successful Operation




Figure 20: Dedicated Measurement Initiation procedure, Successful Operation

The procedure is initiated with a DEDICATED MEASUREMENT INITIATION REQUEST message sent from the SRNC to the DRNC.

Upon receipt, the DRNC shall initiate the requested dedicated measurement according to the parameters given in the DEDICATED MEASUREMENT INITIATION REQUEST message.

If the Dedicated Measurement Object Type is indicated as being "RL" in the DEDICATED MEASUREMENT INITIATION REQUEST message, measurement results shall be reported for all the indicated Radio Links.

[FDD - If the Dedicated Measurement Object Type is indicated as being "RLS" in the DEDICATED MEASUREMENT INITIATION REQUEST message, measurement results shall be reported for all the indicated Radio Link Sets.]

[FDD - If the Dedicated Measurement Object Type is indicated as being "ALL RL" in the DEDICATED MEASUREMENT INITIATION REQUEST message, measurement results shall be reported for all current and future Radio Links within the UE Context.]

[TDD - If the Dedicated Measurement Object Type is indicated as being "ALL RL" in the DEDICATED MEASUREMENT INITIATION REQUEST message, measurement results shall be reported for one existing DPCH per CCTrCH in each used time slot of current and future Radio Links within the UE Context, provided the measurement type is applicable to the respective DPCH.]

[FDD - If the Dedicated Measurement Object Type is indicated as being "ALL RLS" in the DEDICATED MEASUREMENT INITIATION REQUEST message, measurement results shall be reported for all the existing and future Radio Link Sets within the UE Context.]

[TDD - If the *DPCH ID* IE is provided within the RL Information, the measurement request shall apply for the requested physical channel individually. If no *DPCH ID* IE or *HS-SICH ID* IE is provided within the RL Information the measurement request shall apply for one existing DPCH per CCTrCH in each used time slot of the Radio Link, provided the measurement type is applicable to this DPCH.]

[TDD - If the *HS-SICH Information* IE is provided within the RL Information, the measurement request shall apply for the requested physical channel individually.]

[TDD - If the *Dedicated Measurement Type* IE is set to "HS-SICH reception quality ", the DRNS shall initiate measurements of the failed, missed and total HS-SICH transmissions on all of the HS-SICH assigned to this UE Context. If either the failed or missed HS-SICH transmission satisfies the requested report characteristics, the DRNS shall report the result of both failed and missed transmission measurements along with the total number of transmissions.]

Report characteristics

The *Report Characteristics* IE indicates how the reporting of the dedicated measurement shall be performed. See also Annex B.

If the *Report Characteristics* IE is set to "On Demand" and if the *CFN* IE is not provided, the DRNS shall report the measurement result immediately in the DEDICATED MEASUREMENT INITIATION RESPONSE message. If the *CFN* IE is provided, it indicates the frame for which the measurement value shall be provided. The provided measurement value shall be the one reported by the layer 3 filter, referred to as point C in the measurement model [26].

If the *Report Characteristics* IE is set to "Periodic" and if the *CFN* IE is not provided, the DRNS shall immediately and periodically initiate the Dedicated Measurement Reporting procedure for this measurement, with a frequency as specified by the *Report Periodicity* IE. If the *CFN* IE is provided, the DRNS shall initiate a Dedicated Measurement Reporting procedure for this measurement at the CFN indicated in the *CFN* IE, and shall repeat this initiation periodically thereafter with a frequency as specified by the *Report Periodicity* IE. The provided measurement value shall be the one reported by the layer 3 filter, referred to as point C in the measurement model [26].

If the *Report Characteristics* IE is set to "Event A", the DRNS shall initiate the Dedicated Measurement Reporting procedure when the measured entity rises above the requested threshold, as specified by the *Measurement Threshold* IE, and then stays above the threshold for the requested hysteresis time, as specified by the *Measurement Hysteresis Time* IE. If the *Measurement Hysteresis Time* IE is not included, the DRNC shall use the value zero for the hysteresis time.

If the *Report Characteristics* IE is set to "Event B", the DRNS shall initiate the Dedicated Measurement Reporting procedure when the measured entity falls below the requested threshold, as specified by the *Measurement Threshold* IE, and then stays below the threshold for the requested hysteresis time, as specified by the *Measurement Hysteresis Time* IE. If the *Measurement Hysteresis Time* IE is not included, the DRNC shall use the value zero for the hysteresis time.

If the *Report Characteristics* IE is set to "Event C", the DRNS shall initiate the Dedicated Measurement Reporting procedure when the measured entity rises more than the requested threshold specified by the *Measurement Increase/Decrease Threshold* IE, and only when this rise occurs within the requested rising time specified by the *Measurement Change Time* IE. After reporting this type of event, DRNS shall not initiate the next C event reporting for the same measurement during the subsequent time specified by the *Measurement Change Time* IE.

If the *Report Characteristics* IE is set to "Event D", the DRNS shall initiate the Dedicated Measurement Reporting procedure when the measured entity falls more than the requested threshold specified by the *Measurement Increase/Decrease Threshold* IE, and only when this falls occurs within the requested falling time specified by the *Measurement Change Time* IE. After reporting this type of event, the DRNS shall not initiate the next D event reporting for the same measurement during the subsequent time specified by the *Measurement Change Time* IE.

If the *Report Characteristics* IE is set to "Event E", the DRNS shall initiate the Dedicated Measurement Reporting procedure when the measured entity rises above the *Measurement Threshold 1* IE and stays above the threshold for the *Measurement Hysteresis Time* IE (Report A). When the conditions for Report A are met and if the *Report Periodicity* IE is provided, the DRNS shall initiate the Dedicated Measurement Reporting procedure periodically with the requested report frequency specified by the *Report Periodicity* IE. If the conditions for Report A have been met and the measured entity falls below the *Measurement Threshold 2* IE and stays below the threshold for the *Measurement Hysteresis Time* IE, the DRNS shall initiate the Dedicated Measurement Reporting procedure (Report B) and shall terminate any corresponding periodic reporting. If the *Measurement Threshold 2* IE is not present, the DRNS shall use the value of the *Measurement Threshold 1* IE instead. If the *Measurement Hysteresis Time* IE is not included, the DRNC shall use the value zero as hysteresis times for both Report A and Report B.

If the *Report Characteristics* IE is set to "Event F", the DRNS shall initiate the Dedicated Measurement Reporting procedure when the measured entity falls below the *Measurement Threshold 1* IE and stays below the threshold for the *Measurement Hysteresis Time* IE (Report A). When the conditions for Report A are met and if the *Report Periodicity* IE is provided, the DRNS shall initiate the Dedicated Measurement Reporting procedure periodically with the requested report frequency specified by the *Report Periodicity* IE. If the conditions for Report A have been met and the measured entity rises above the *Measurement Threshold 2* IE and stays above the threshold for the *Measurement Hysteresis Time* IE, the DRNS shall initiate the Dedicated Measurement Reporting procedure (Report B) and shall terminate any corresponding periodic reporting. If the *Measurement Threshold 2* IE is not present, the DRNS shall use the value of the

Measurement Threshold 1 IE instead. If the *Measurement Hysteresis Time* IE is not included, the DRNC shall use the value zero as hysteresis times for both Report A and Report B.

If the *Report Characteristics* IE is not set to "On –Demand", the DRNS is required to perform reporting for a dedicated measurement object, in accordance with the conditions provided in the DEDICATED MEASUREMENT INITIATION REQUEST message, as long as the object exists. If no dedicated measurement object(s) for which a measurement is defined exists any more, the DRNS shall terminate the measurement locally without reporting this to the SRNC.

If at the start of the measurement, the reporting criteria are fulfilled for any of Event A, Event B, Event E or Event F, the DRNS shall initiate the Dedicated Measurement Reporting procedure immediately, and then continue with the measurements as specified in the DEDICATED MEASUREMENT INITIATION REQUEST message.

Higher layer filtering

The *Measurement Filter Coefficient* IE indicates how filtering of the dedicated measurement values shall be performed before measurement event evaluation and reporting.

The averaging shall be performed according to the following formula.

$$F_n = (1-a) \cdot F_{n-1} + a \cdot M_n$$

The variables in the formula are defined as follows:

 F_n is the updated filtered measurement result

 F_{n-1} is the old filtered measurement result

 M_n is the latest received measurement result from physical layer measurements, the unit used for M_n is the same unit as the reported unit in the DEDICATED MEASUREMENT INITIATION RESPONSE, DEDICATED MEASUREMENT REPORT messages or the unit used in the event evaluation (i.e. same unit as for Fn).

 $a = 1/2^{(k/2)}$, where k is the parameter received in the *Measurement Filter Coefficient* IE. If the *Measurement Filter Coefficient* IE is not present, *a* shall be set to 1 (no filtering)

In order to initialise the averaging filter, F_0 is set to M_1 when the first measurement result from the physical layer measurement is received.

Measurement Recovery Behavior:

If the *Measurement Recovery Behavior* IE is included in the DEDICATED MEASUREMENT INITIATION REQUEST message, the DRNS shall, if Measurement Recovery Behavior is supported, include the *Measurement Recovery Support Indicator* IE in the DEDICATED MEASUREMENT INITIATION RESPONSE message and perform the Measurement Recovery Behavior as described in subclause 8.3.12.2.

Response message

If the DRNS was able to initiate the measurement requested by the SRNS it shall respond with the DEDICATED MEASUREMENT INITIATION RESPONSE message. The message shall include the same Measurement ID that was used in the DEDICATED MEASUREMENT INITIATION REQUEST message.

In the case in which the Report Characteristics IE is set to "On Demand":

- The DRNC shall include the measurement result in the *Dedicated Measurement Value* IE within the DEDICATED MEASUREMENT INITIATION RESPONSE message.
- If the *CFN Reporting Indicator* IE is set to "FN Reporting Required", the *CFN* IE shall be included in the DEDICATED MEASUREMENT INITIATION RESPONSE message. The reported CFN shall be the CFN at the time when the dedicated measurement value was reported by the layer 3 filter, referred to as point C in the measurement model [26].
- [TDD If the measurement was made on a particular DPCH, the DEDICATED MEASUREMENT INITIATION RESPONSE message shall include the DPCH ID of that DPCH in the DPCH ID IE.]
- [TDD If the measurement was made on a particular HS-SICH, the DEDICATED MEASUREMENT INITIATION RESPONSE message shall include the ID of that HS-SICH in the *HS-SICH ID* IE.]

8.3.11.3 Unsuccessful Operation




Figure 21: Dedicated Measurement Initiation procedure, Unsuccessful Operation

If the requested measurement cannot be initiated for one of the RL/RLS, the DRNC shall send a DEDICATED MEASUREMENT INITIATION FAILURE message. The message shall include the same *Measurement ID* IE that was used in the DEDICATED MEASUREMENT INITIATION REQUEST message and shall include the *Cause* IE set to an appropriate value.

If the DEDICATED MEASUREMENT INITIATION REQUEST message includes the *Partial Reporting Indicator* IE, the DRNS shall, if partial reporting is supported, separate the unsuccessful measurement initiations from the successful measurement initiations. For the successful measurement initiations on a RL or an RLS, the DRNS shall include the *Successful RL Information* IE or the *Successful RL Set Information* IE for the concerned RL or RLS if the Report *Characteristics* IE in the DEDICATED MEASUREMENT INITIATION REQUEST message was set to "On Demand". For the unsuccessful measurement initiations, the DRNS shall include the *Individual Cause* IE set to an appropriate value if it differs from the value of the *Cause* IE.

Typical cause values are:

Radio Network Layer Causes:

- Measurement not Supported For The Object
- Measurement Temporarily not Available

Miscellaneous Causes:

- Control Processing Overload
- HW Failure

8.3.11.4 Abnormal Conditions

The allowed combinations of the Dedicated Measurement Type and Report Characteristics Type are shown in the table below marked with "X". For not allowed combinations, the DRNS shall reject the Dedicated Measurement Initiation procedure using the DEDICATED MEASUREMENT INITIATION FAILURE message.

Dedicated	Report Characteristics Type								
Measurement Type	On Demand	Periodic	Event A	Event B	Event C	Event D	Event E	Event F	On Modification
SIR	Х	Х	Х	Х	Х	Х	Х	Х	
SIR Error	Х	Х	Х	Х	Х	Х	Х	Х	
Transmitted Code Power	Х	Х	Х	Х	Х	Х	Х	Х	
RSCP	Х	Х	Х	Х	Х	Х	Х	Х	
Rx Timing Deviation	Х	Х	Х	Х			Х	Х	
Round Trip Time	Х	Х	Х	Х	Х	Х	Х	Х	
Rx Timing Deviation LCR	Х	Х	Х	Х			Х	Х	
HS-SICH Reception Quality	Х	Х	Х	Х			Х	Х	
Angle Of Arrival	Х	Х							

Table 4: Allowed Dedicated Measurement Type and Report Characteristics Type combinations

If the Dedicated Measurement Type received in the *Dedicated Measurement Type* IE is not defined in ref. [11] or [14] to be measured on the Dedicated Measurement Object Type received in the DEDICATED MEASUREMENT INITIATION REQUEST message, the DRNS shall reject the Dedicated Measurement Initiation procedure.

If the *CFN* IE is included in the DEDICATED MEASUREMENT INITIATION REQUEST message and the *Report Characteristics* IE is other than "Periodic" or "On Demand", the DRNS shall reject the Dedicated Measurement Initiation procedure, and the DRNC shall send a DEDICATED MEASUREMENT INITIATION FAILURE message.

8.3.12 Dedicated Measurement Reporting

8.3.12.1 General

This procedure is used by the DRNS to report the results of the successfully initiated measurements requested by the SRNS with the Dedicated Measurement Initiation procedure.

This procedure shall use the signalling bearer connection for the relevant UE Context.

The DRNC may initiate the Dedicated Measurement Reporting procedure at any time after establishing a Radio Link.

8.3.12.2 Successful Operation



Figure 22: Dedicated Measurement Reporting procedure, Successful Operation

If the requested measurement reporting criteria are met, the DRNS shall initiate the Dedicated Measurement Reporting procedure. If the measurement was initiated (by the Dedicated Measurement Initiation procedure) for multiple dedicated measurement objects, the DRNC may include dedicated measurement values in the *Dedicated Measurement Value Information* IE for multiple objects in the DEDICATED MEASUREMENT REPORT message.

The *Measurement ID* IE shall be set to the Measurement ID provided by the SRNC when initiating the measurement with the Dedicated Measurement Initiation procedure.

If the achieved measurement accuracy does not fulfil the given accuracy requirement specified in ref. [23] and [24] or the measurement is temporarily not available in case Measurement Recovery Behavior is supported, the Measurement not available shall be reported in the *Dedicated Measurement Value Information* IE in the DEDICATED MEASUREMENT REPORT message, otherwise the DRNC shall include the *Dedicated Measurement Value* IE within the *Dedicated Measurement Value Information* IE. If the DRNC was configured to perform the Measurement Recovery Behavior, the DRNC shall indicate Measurement Available to the SRNC when the achieved measurement accuracy again fulfils the given accuracy requirement (see ref. [23] and [24]) and include the *Measurement Recovery Report Indicator* IE in the DEDICATED MEASUREMENT REPORT message if the requested measurement reporting criteria are not met.

If the CFN Reporting Indicator when initiating the measurement with the Dedicated Measurement Initiation procedure was set to "FN Reporting Required", the DRNC shall include the *CFN* IE in the DEDICATED MEASUREMENT REPORT message. The reported CFN shall be the CFN at the time when the dedicated measurement value was reported by the layer 3 filter, referred to as point C in the measurement model [26].

[TDD - If the measurement was made on a particular DPCH, the DEDICATED MEASUREMENT REPORT message shall include the DPCH ID of that DPCH in the *DPCH ID* IE.]

[TDD - If the measurement was made on a particular HS-SICH, the DEDICATED MEASUREMENT INITIATION RESPONSE message shall include the ID of that HS-SICH in the *HS-SICH ID* IE.]

8.3.12.3 Abnormal Conditions

8.3.13 Dedicated Measurement Termination

8.3.13.1 General

This procedure is used by the SRNS to terminate a measurement previously requested by the Dedicated Measurement Initiation procedure.

This procedure shall use the signalling bearer connection for the relevant UE Context.

The Dedicated Measurement Termination procedure shall not be initiated if a Prepared Reconfiguration exists, as defined in subclause 3.1.

8.3.13.2 Successful Operation



Figure 23: Dedicated Measurement Termination procedure, Successful Operation

This procedure is initiated with a DEDICATED MEASUREMENT TERMINATION REQUEST message, sent from the SRNC to the DRNC.

Upon receipt, the DRNS shall terminate reporting of dedicated measurements corresponding to the received *Measurement ID* IE.

8.3.13.3 Abnormal Conditions

8.3.14 Dedicated Measurement Failure

8.3.14.1 General

This procedure is used by the DRNS to notify the SRNS that a measurement previously requested by the Dedicated Measurement Initiation procedure can no longer be reported. When partial reporting is allowed and supported, this procedure shall be used to report that measurement for one or more RL/RLS can no longer be reported.

This procedure shall use the signalling bearer connection for the relevant UE Context.

The DRNC may initiate the Dedicated Measurement Failure procedure at any time after establishing a Radio Link.

8.3.14.2 Successful Operation



Figure 24: Dedicated Measurement Failure procedure, Successful Operation

This procedure is initiated with a DEDICATED MEASUREMENT FAILURE INDICATION message, sent from the DRNC to the SRNC, to inform the SRNC that a previously requested dedicated measurement can no longer be reported. The DRNC has locally terminated the indicated measurement. The DRNC shall include in the DEDICATED MEASUREMENT FAILURE INDICATION message the reason for the failure in the *Cause* IE.

The DRNS shall include Unsuccessful RL Information IE or the Unsuccessful RL Set Information IE for the concerned RL or RLS if partial reporting is allowed and it is supported. The DRNS shall include the Individual Cause IE set to an appropriate value if it differs from the value of the Cause IE.

Typical cause values are:

Miscellaneous Causes:

- Control Processing Overload
- HW Failure
- O&M Intervention

8.3.14.3 Abnormal Conditions

-

8.3.15 Downlink Power Control [FDD]

8.3.15.1 General

The purpose of this procedure is to balance the DL transmission powers of one or more radio links for one UE.

This procedure shall use the signalling bearer connection for the relevant UE Context.

The Downlink Power Control procedure may be initiated by the SRNC at any time after establishing a Radio Link. If the SRNC has initiated in this DRNS the deletion of the last Radio Link for this UE context, the Downlink Power Control procedure shall not be initiated.

8.3.15.2 Successful Operation



Figure 25: Downlink Power Control procedure, Successful Operation

The Downlink Power Control procedure is initiated by the SRNC sending a DL POWER CONTROL REQUEST message to the DRNC.

The Power Adjustment Type IE defines the characteristic of the power adjustment.

If the value of the *Power Adjustment Type* IE is "Common", the DRNS shall set the Power Balancing Adjustment Type of the UE Context set to "Common". As long as the Power Balancing Adjustment Type of the UE Context is set to "Common", the DRNS shall perform the power adjustment (see below) for all existing and future radio links for the UE Context and use a common DL reference power level.

If the value of the *Power Adjustment Type* IE is "Individual", the DRNS shall set the Power Balancing Adjustment Type of the UE Context set to "Individual". The DRNS shall perform the power adjustment (see below) for all radio links addressed in the message using the given DL Reference Power per RL. If the Power Balancing Adjustment Type of the UE Context was set to "Common" before this message was received, power balancing on all radio links not addressed by the DL POWER CONTROL REQUEST message shall remain to be executed in accordance with the existing power balancing parameters which are now considered RL individual parameters. Power balancing will not be started on future radio links without a specific request.

If the value of the *Power Adjustment Type* IE is "None", the DRNS shall set the Power Balancing Adjustment Type of the UE Context set to "None" and the DRNS shall suspend on going power adjustments for all radio links for the UE Context.

If the *Inner Loop DL PC Status* IE is present and set to "Active", the DRNS shall activate inner loop DL power control for all radio links for the UE Context. If the *Inner Loop DL PC Status* IE is present and set to "Inactive", the DRNS shall deactivate inner loop DL power control for all radio links for the UE Context according to ref. [10].

Power Adjustment

The power balancing adjustment shall be superimposed on the inner loop power control adjustment (see ref. [10]) if activated. The power balancing adjustment shall be such that:

$$\sum P_{bal} = (1 - r)(P_{ref} + P_{P-CPICH} - P_{init})$$
 with an accuracy of ±0.5 dB

where the sum is performed over an adjustment period corresponding to a number of frames equal to the value of the *Adjustment Period* IE, P_{ref} is the value of the *DL Reference Power* IE, $P_{P-CPICH}$ is the power used on the primary CPICH, P_{init} is the code power of the last slot of the previous adjustment period and r is given by the *Adjustment Ratio* IE. If the last slot of the previous adjustment period is within a transmission gap due to compressed mode, P_{init} shall be set to the same value as the code power of the slot just before the transmission gap.

The adjustment within one adjustment period shall in any case be performed with the constraints given by the *Max Adjustment Step* IE and the DL TX power range set by the DRNC.

The power adjustments shall be started at the first slot of a frame with CFN modulo the value of *Adjustment Period* IE equal to 0 and shall be repeated for every adjustment period and shall be restarted at the first slot of a frame with CFN=0, until a new DL POWER CONTROL REQUEST message is received or the RL is deleted.

8.3.15.3 Abnormal Conditions

8.3.16 Compressed Mode Command [FDD]

8.3.16.1 General

The Compressed Mode Command procedure is used to activate or deactivate the compressed mode in the DRNS for one UE-UTRAN connection. This procedure shall use the signalling bearer connection for the relevant UE Context.

The Compressed Mode Command procedure shall not be initiated if a Prepared Reconfiguration exists, as defined in subclause 3.1.

8.3.16.2 Successful Operation



Figure 26: Compressed Mode Command procedure, Successful Operation

The procedure is initiated by the SRNC sending a COMPRESSED MODE COMMAND message to the DRNC.

Upon receipt of the COMPRESSED MODE COMMAND message from the SRNC and at the CFN indicated in the *CM Configuration Change CFN* IE, the DRNS shall deactivate all the ongoing Transmission Gap Pattern Sequences. From that moment on all Transmission Gap Pattern Sequences included in *Transmission Gap Pattern Sequence Status* IE repetitions (if present) shall be started when the indicated *TGCFN* IE elapses. The *CM Configuration Change CFN* IE in the *Active Pattern Sequence Information* IE and *TGCFN* IE for each sequence refer to the next coming CFN with that value.

If the values of the *CM Configuration Change CFN* IE and the *TGCFN* IE are equal, the concerned Transmission Gap Pattern Sequence shall be started immediately at the CFN with a value equal to the value received in the *CM Configuration Change CFN* IE.

If the concerned UE Context is configured to use F-DPCH in the downlink, the DRNS shall ignore, when activating the Transmission Gap Pattern Sequence(s), the downlink compressed mode method information, if existing, for the concerned Transmission Gap Pattern Sequence(s) in the Compressed Mode Configuration.

8.3.16.3 Abnormal Conditions

8.3.17 Downlink Power Timeslot Control [TDD]

8.3.17.1 General

The purpose of this procedure is to provide the DRNS with updated DL Timeslot ISCP values to use when deciding the DL TX Power for each timeslot.

This procedure shall use the signalling bearer connection for the relevant UE Context.

The Downlink Power Timeslot Control procedure can be initiated by the SRNC at any time after establishing a Radio Link. If the SRNC has initiated deletion of the last Radio Link in this DRNS, the Downlink Power Timeslot Control procedure shall not be initiated.

8.3.17.2 Successful Operation



Figure 26A: Downlink Power Timeslot Control procedure, Successful Operation

The Downlink Power Timeslot Control procedure is initiated by the SRNC sending a DL POWER TIMESLOT CONTROL REQUEST message to the DRNC.

Upon receipt of the DL POWER TIMESLOT CONTROL REQUEST message, the DRNS shall use the included [3.84Mcps TDD - *DL Timeslot ISCP Info* IE] [1.28Mcps TDD - *DL Timeslot ISCP Info* LCR IE] value when deciding the DL TX Power for each timeslot as specified in [22], i.e. it shall reduce the DL TX power in those downlink timeslots of the radio link in which the interference is low, and increase the DL TX power in those timeslots in which the interference is high, while keeping the total downlink power in the radio link unchanged.

If the *Primary CCPCH RSCP Delta* IE is included, the DRNS shall assume that the reported value for Primary CCPCH RSCP is in the negative range as per [24], and the value is equal to the *Primary CCPCH RSCP Delta* IE. If the *Primary CCPCH RSCP Delta* IE is not included and the *Primary CCPCH RSCP IE* is included, the DRNS shall assume that the reported value is in the non-negative range as per [24], and the value is equal to the *Primary CCPCH RSCP Delta* IE. If the *Primary CCPCH RSCP Delta* IE is not included and the *Primary CCPCH RSCP* IE is included, the DRNS shall assume that the reported value is in the non-negative range as per [24], and the value is equal to the *Primary CCPCH RSCP* IE. The DRNS should use the indicated value for HS-DSCH scheduling and transmit power adjustment.

8.3.17.3 Abnormal Conditions

-

8.3.18 Radio Link Pre-emption

8.3.18.1 General

This procedure is started by the DRNS when resources need to be freed.

This procedure shall use the signalling bearer connection for the UE Context associated with the RL to be pre-empted.

The DRNS may initiate the Radio Link Pre-emption procedure at any time after establishing a Radio Link.

8.3.18.2 Successful Operation




Figure 26B: Radio Link Pre-emption procedure, Successful Operation

When DRNC detects that one or more Radio Link(s) should be pre-empted (see Annex A), it shall send the RADIO LINK PREEMPTION REQUIRED INDICATION message to the SRNC. If all Radio Links for a UE Context should be pre-empted, the *RL Information* IE shall not be included in the message. If one or several but not all Radio Link(s) should be pre-empted for an UE Context, the Radio Link(s) that should be pre-empted shall be indicated in the *RL Information* IE. The Radio Link(s) that should be pre-empted, should be deleted by the SRNC.

[FDD – If only the E-DCH traffic on a Radio Link should be pre-empted, the DRNC shall indicate the EDCH MAC-d flows that should be pre-empted by including the *E-DCH MAC-d Flow Specific Information* IE in the RADIO LINK PREEMPTION REQUIRED INDICATION message.]

When only the HS-DSCH traffic on a Radio Link should be pre-empted, the DRNC shall indicate the HS-DSCH MACd flow(s) that should be pre-empted by including the *HS-DSCH MAC-d Flow Specific Information* IE in the RADIO LINK PREEMPTION REQUIRED INDICATION message.

8.3.18.3 Abnormal Conditions

8.3.19 Radio Link Congestion

8.3.19.1 General

This procedure is started by the DRNS when resource congestion is detected and the rate of one or more DCHs, corresponding to one or more radio links, is preferred to be limited in the UL and/or DL. This procedure is also used by the DRNC to indicate to the SRNC any change of the UL/DL resource congestion situation, affecting these radio links. This procedure shall use the signalling bearer connection for the relevant UE Context.

The Radio Link Congestion procedure shall not be initiated if a Prepared Reconfiguration exists, as defined in subclause 3.1.

8.3.19.2 Successful Operation



Figure 26C: Radio Link Congestion procedure, Successful Operation

Start of an UL/DL Resource Congestion Situation

When the DRNC detects the start of a UL/DL resource congestion situation and prefers the rate of one or more DCHs for one or more Radio Link(s) to be limited below the maximum rate currently configured in the UL/DL TFS, it shall send the RADIO LINK CONGESTION INDICATION message to the SRNC. The DRNC shall indicate the cause of the congestion in the *Congestion Cause* IE and shall indicate all the Radio Links for which the rate of a DCH needs to be reduced. For each DCH within the RL with UL congestion, the DRNC shall indicate the desired maximum UL data rate with the *Allowed UL Rate* IE in the *Allowed Rate Information* IE. For each DCH within the RL with DL congestion, the DRNC shall indicate the desired maximum DL data rate with the *Allowed DL Rate* IE in the *Allowed Rate Information* IE.

[FDD – For each E-DCH MAC-d flow within the RL with UL congestion, the DRNC shall indicate all the MAC-d flows for which the rate cannot be fullfilled.]

When receiving the RADIO LINK CONGESTION INDICATION message the SRNC should reduce the rate in accordance with the *Congestion Cause* IE and the indicated *Allowed DL Rate* IE and/or *Allowed UL Rate* IE for a DCH.

Change of UL/DL Resource Congestion Situation

The DRNC shall indicate any change of the UL/DL resource congestion situation by sending the RADIO LINK CONGESTION INDICATION message in which the new allowed rate(s) of the DCHs are indicated by the *Allowed Rate Information* IE. In the case that for at least one DCH the new allowed rate is lower than the previously indicated allowed rate for that DCH, the *Congestion Cause* IE, indicating the cause of the congestion, shall also be included.

When receiving a RADIO LINK CONGESTION INDICATION message indicating a further rate decrease on any DCH(s) on any RL, the SRNC should reduce the rate in accordance with the indicated congestion cause and the indicated allowed rate(s) for the DCH(s).

End of UL/DL Resource Congestion Situation

The end of an UL resource congestion situation, affecting a specific RL, shall be indicated by including the TF corresponding to the highest data rate in the *Allowed UL Rate* IE in the *Allowed Rate Information* IE for the concerned RL. The end of a DL resource congestion situation, affecting a specific RL, shall be indicated by including the TF with the highest data rate in the *Allowed DL Rate* IE in the *Allowed Rate Information* IE for the concerned RL.

8.3.19.3 Abnormal Conditions

-

8.3.20 Radio Link Activation

8.3.20.1 General

This procedure is used to activate or de-activate the DL transmission on the Uu interface regarding selected RLs.

8.3.20.2 Successful Operation



Figure 26D: Radio Link Activation procedure

This procedure is initiated by sending the RADIO LINK ACTIVATION COMMAND message from the SRNC to the DRNC. This procedure shall use the signalling bearer connection for the relevant UE Context.

Upon receipt, the DRNS shall for each concerned RL:

- if the Delayed Activation Update IE indicates "Activate":
 - if the Activation Type IE equals "Unsynchronised":
 - [FDD start transmission on the new RL after synchronisation is achieved in the DL user plane as specified in [4].]
 - [TDD start transmission on the new RL immediately as specified in [4].]
 - if the Activation Type IE equals "Synchronised":
 - [FDD start transmission on the new RL after synchronisation is achieved in the DL user plane as specified in [4], however never before the CFN indicated in the *Activation CFN* IE.]
 - [TDD start transmission on the new RL at the CFN indicated in the *Activation CFN* IE as specified in [4].]
 - [FDD the DRNS shall apply the power level indicated in the *Initial DL Tx Power* IE to the transmission on each DL DPCH or on the F-DPCH of the RL when starting transmission until either UL synchronisation on the Uu interface is achieved for the RLS or power balancing is activated. During this period no inner loop power control shall be performed and, unless activated by the DL POWER CONTROL REQUEST message, no power balancing shall be performed. The DL power shall then vary according to the inner loop power control (see ref.[10], subclause 5.2.1.2) and downlink power balancing adjustments (see 8.3.7).]
 - [TDD the DRNS shall apply the power level indicated in the *Initial DL Tx Power* IE to the transmission on each DL DPCH and on each Time Slot of the RL when starting transmission until the UL synchronisation on

the Uu interface is achieved for the RL. No inner loop power control shall be performed during this period. The DL power shall then vary according to the inner loop power control (see ref.[22], subclause 4.2.3.3).]

- [FDD if the *Propagation Delay* IE is included, the DRNS may use this information to speed up the detection of UL synchronisation on the Uu interface.]
- [FDD if the *First RLS Indicator* IE is included, it indicates if the concerned RL shall be considered part of the first RLS established towards this UE. The *First RLS Indicator* IE shall be used by the DRNS to determine the initial TPC pattern in the DL of the concerned RL and all RLs which are part of the same RLS, as described in [10], section 5.1.2.2.1.2.]
- if the *Delayed Activation Update* IE indicates "Deactivate":
 - stop DL transmission immediately if the Deactivation Type IE equals "Unsynchronised", or at the CFN indicated by the Deactivation CFN IE if the Deactivation Type IE equals "Synchronised".

8.3.20.3 Abnormal Conditions

[FDD - If the *Delayed Activation Update* IE is included in the RADIO LINK ACTIVATION COMMAND message, it indicates "Activate" and the *First RLS Indicator* IE is not included, the DRNC shall initiate the ERROR INDICATION procedure.]

8.3.21 Radio Link Parameter Update

8.3.21.1 General

The Radio Link Parameter Update procedure is executed by the DRNS to update parameters related to HS-DSCH on a radio link for a UE-UTRAN connection or to update phase reference on a list of the radio links.

This procedure shall use the signalling bearer connection for the relevant UE context.

The Radio Link Parameter Update procedure shall not be initiated if a Prepared Reconfiguration exists, as defined in subclause 3.1.

8.3.21.2 Successful Operation



Figure 26E: Radio Link Parameter Update Indication, Successful Operation

The Radio Link Parameter Update procedure is initiated by the DRNS by sending the RADIO LINK PARAMETER UPDATE INDICATION message to the SRNC.

HS-DSCH related Parameter(s) Updating:

If RADIO LINK PARAMETER UPDATE INDICATION message is used to update the parameters related to HS-DSCH, it contains suggested value(s) of the HS-DSCH related parameter(s) that should be reconfigured on the radio link.

If the DRNS needs to update HS-DSCH related parameters, the DRNS shall initiate RADIO LINK PARAMETER UPDATE INDICATION message including [FDD - *HS-DSCH FDD Update Information* IE] [TDD - *HS-DSCH TDD Update Information* IE].

If the DRNS needs to allocate new HS-SCCH Codes, the DRNS shall initiate RADIO LINK PARAMETER UPDATE INDICATION message including *HS-SCCH Code Change Indicator* IE.

[FDD - If the DRNS needs to update the CQI Feedback Cycle k, CQI Repetition Factor, ACK-NACK Repetition Factor, CQI Power Offset, ACK Power Offset and/or NACK Power Offset, the DRNS shall initiate RADIO LINK PARAMETER UPDATE INDICATION message including *CQI Feedback Cycle k* IE, *CQI Repetition Factor* IE, *ACK NACK Repetition Factor* IE, *CQI Power Offset* IE, *ACK Power Offset* IE and/or *NACK Power Offset* IE.]

[TDD - If the DRNS needs to update the TDD ACK-NACK Power Offset the DRNS shall initiate RADIO LINK PARAMETER UPDATE INDICATION message including *TDD ACK-NACK Power Offset* IE.]

[FDD – Phase Reference Handling]:

[FDD – If DRNS needs to update phase reference for the channel estimation for one or several Radio Links, the DRNC shall initiate RADIO LINK PARAMETER UPDATE INDICATION message including *Phase Reference Update Information* IE for the concerned RL(s).]

[FDD – E-DCH]:

[FDD – If DRNS needs to update E-DCH related parameters, the DRNC shall initiate RADIO LINK PARAMETER UPDATE INDICATION message including *E-DCH FDD Update Information* IE.]

[FDD - If the DRNS needs to update the HARQ process allocation for non-scheduled transmission and/or HARQ process allocation for scheduled Transmission, the DRNS shall initiate RADIO LINK PARAMETER UPDATE INDICATION message including the *HARQ Process Allocation For 2ms Non-Scheduled Transmission* Grant IE for the concerned MAC-d Flows and/or *HARQ Process Allocation For 2ms Scheduled Transmission* Grant IE.]

8.3.21.3 Abnormal Conditions

_

8.3.22 UE Measurement Initiation [TDD]

8.3.22.1 General

This procedure is used by a DRNC to request the initiation of UE measurements by the SRNC.

This procedure shall use the signalling bearer connection for the relevant UE Context.

The UE Measurement Initiation procedure shall not be initiated if a Prepared Reconfiguration exists, as defined in subclause 3.1.

8.3.22.2 Successful Operation




Figure 26F: UE Measurement Initiation procedure, Successful Operation

The procedure is initiated with a UE MEASUREMENT INITIATION REQUEST message sent from the DRNC to the SRNC.

Upon receipt the SRNC shall, provided that it determines that the measurement can be performed by the UE, initiate and forward the requested UE measurement according to the parameters given in the UE MEASUREMENT INITIATION REQUEST message. If the UE MEASUREMENT INITIATION REQUEST message includes the *UE*

Measurement Parameter Modification Allowed IE with a value of "Parameter Modification Allowed" the *UE Measurement Report Characteristics* IE and the *Measurement Filter Coefficient* IE, if it is included, are suggested values, otherwise the values of these parameters must be fulfilled.

[3.84 Mcps TDD - If the *UE Measurement Timeslot Information HCR* IE is provided, the measurement request shall apply for the requested timeslot(s) individually. If the *UE Measurement Timeslot Information HCR* IE are not provided the SRNC may choose the timeslots for measurements that apply to individual timeslots.]

[1.28 Mcps TDD – If the *UE Measurement Timeslot Information LCR* IE is provided, the measurement request shall apply for the requested timeslot(s) individually. If the *UE Measurement Timeslot Information LCR* IE are not provided the SRNC may choose the timeslots for measurements that apply to individual timeslots.]

If the UE MEASUREMENT INITIATION REQUEST message includes the *Allowed Queuing Time* IE the SRNC may queue the request for a time period not to exceed the value of the *Allowed Queuing Time* IE before starting to execute the request.

The SRNC is required to perform reporting for a UE measurement object, in accordance with the conditions provided in the UE MEASUREMENT INITIATION REQUEST message, as long as the object exists. If no UE measurement object(s) for which a measurement is defined exists any more, the SRNC shall terminate the measurement locally without reporting this to the DRNC.

If at the start of the measurement, the reporting criteria are fulfilled for any of Event 1h, Event 1i,Event 6a, Event 6b, Event 6c, or Event 6d, the SRNC shall initiate the UE Measurement Reporting procedure immediately, and then continue with the measurements as specified in the UE MEASUREMENT INITIATION REQUEST message

At the start of a periodic measurement, the SRNC shall not initiate UE Measurement Reporting procedure until the next measurement is received from the UE, even if measurement data is available.

Report characteristics

The UE Measurement Report Characteristics IE indicates how the reporting of the dedicated measurement shall be performed. See [16].

Higher layer filtering

The *Measurement Filter Coefficient* IE indicates how filtering of the dedicated measurement values shall be performed before measurement event evaluation and reporting. If the *Measurement Filter Coefficient* IE is not present, *a* shall be set to 1 (no filtering). The use of the *Measurement Filter Coefficient* IE is shown in [16].


Response message

If the SRNC was able to initiate the measurement requested by the DRNC it shall respond with the UE MEASUREMENT INITIATION RESPONSE message. The message shall include the same Measurement ID that was used in the UE MEASUREMENT INITIATION REQUEST message.

If the DRNC allowed parameter modification and the SRNC modified the *Measurement Filter Coefficient* IE the SRNC shall include the modified value in the UE MEASUREMENT INTIATION RESPONSE message.

If the DRNC allowed parameter modification and the SRNC modified the *UE Measurement Report Characteristics* IE the SRNC shall include the modified value in the UE MEASUREMENT INTIATION RESPONSE message.

8.3.22.3 Unsuccessful Operation





If the requested measurement cannot be initiated, the SRNC shall send a UE MEASUREMENT INITIATION FAILURE message. The message shall include the same *Measurement ID* IE that was used in the UE MEASUREMENT INITIATION REQUEST message and shall include the *Cause* IE set to an appropriate value.

Typical cause values are:

Radio Network Layer Causes:

- Measurement not Supported For The Object
- Measurement Temporarily not Available
- Measurement Repetition Rate not Compatible with Current Measurements
- UE not Capable to Implement Measurement

Miscellaneous Causes:

- Control Processing Overload
- HW Failure

8.3.22.4 Abnormal Conditions

8.3.23 UE Measurement Reporting [TDD]

8.3.23.1 General

This procedure is used by the SRNC to report the results of the successfully initiated measurements requested by the DRNC with the UE Measurement Initiation procedure.

This procedure shall use the signalling bearer connection for the relevant UE Context.

The SRNC may initiate the UE Measurement Reporting procedure at any time after establishing a Radio Link.

8.3.23.2 Successful Operation



Figure 26H: UE Measurement Reporting procedure, Successful Operation

If the requested measurement reporting criteria was met in the UE and reported to the SRNC, the SRNC shall initiate the UE Measurement Reporting procedure. The *Measurement ID* IE shall be set to the Measurement ID provided by the DRNC when initiating the measurement with the UE Measurement Initiation procedure.

If Primary CCPCH RSCP is being reported:

- If the *Primary CCPCH RSCP Delta* IE is included, the DRNC shall assume that the reported value for Primary CCPCH RSCP is in the negative range as per [24], and the value is equal to the *Primary CCPCH RSCP Delta* IE.
- If the *Primary CCPCH RSCP Delta* IE is not included the DRNC shall assume that the reported value is in the non negative range as per [24], and the value is equal to the *Primary CCPCH RSCP* IE

If the achieved measurement accuracy does not fulfil the given accuracy requirement specified in ref. [24], the Measurement not available shall be reported in the *UE Measurement Value Information* IE in the UE MEASUREMENT REPORT message, otherwise the SRNC shall include the *UE Measurement Value* IE within the *UE Measurement Value Information* IE.

8.3.23.3 Abnormal Conditions

_

8.3.24 UE Measurement Termination [TDD]

8.3.24.1 General

This procedure is used by the DRNC to terminate a measurement previously requested by the UE Measurement Initiation procedure.

This procedure shall use the signalling bearer connection for the relevant UE Context.

The UE Measurement Termination procedure shall not be initiated if a Prepared Reconfiguration exists, as defined in subclause 3.1.

8.3.24.2 Successful Operation



Figure 26I: UE Measurement Termination procedure, Successful Operation

This procedure is initiated with a UE MEASUREMENT TERMINATION REQUEST message, sent from the DRNC to the SRNC.

Upon receipt, the SRNC shall terminate forwarding of UE measurements corresponding to the received *Measurement ID* IE.

8.3.24.3 Abnormal Conditions

-

8.3.25 UE Measurement Failure [TDD]

8.3.25.1 General

This procedure is used by the SRNC to notify the DRNC that a measurement previously requested by the UE Measurement Initiation procedure can no longer be reported.

This procedure shall use the signalling bearer connection for the relevant UE Context.

The SRNC may initiate the UE Measurement Failure procedure at any time after establishing a Radio Link.

8.3.25.2 Successful Operation

SR	NC DRI	NC
	UE MEASUREMENT FAILURE INDICATION	

Figure 26J: UE Measurement Failure procedure, Successful Operation

This procedure is initiated with a UE MEASUREMENT FAILURE INDICATION message, sent from the SRNC to the DRNC, to inform the DRNC that a previously requested UE measurement can no longer be reported. The SRNC has locally terminated the forwarding of the indicated measurement. The SRNC shall include in the UE MEASUREMENT FAILURE INDICATION message the reason for the failure in the *Cause* IE.

Typical cause values are:

Miscellaneous Causes:

- Control Processing Overload
- HW Failure
- O&M Intervention

8.3.25.3 Abnormal Conditions

8.3.26 Iur Invoke Trace

8.3.26.1 General

The purpose of the Iur Invoke Trace procedure is to inform the DRNC that it should begin a Trace Session for a given UE Context according to the Trace Parameters indicated by the SRNC. This procedure is used for Trace Parameter Propagation in the Signalling Based Activation mechanism as defined in [48] and [49].

This procedure shall use the signalling bearer mode specified below.

8.3.26.2 Successful Operation



Figure 26K: lur Invoke Trace procedure, Successful Operation

The Iur Invoke Trace procedure is invoked by the SRNC by sending an IUR INVOKE TRACE message to the DRNC.

When the concerned UE is utilising one or more radio links in the DRNC the message shall be sent using the connection oriented service of the signalling bearer and no further identification of the UE Context in the DRNC is required. If on the other hand, the UE is not utilising any radio link the message shall be sent using the connectionless service of the signalling bearer and the *D*-*RNTI* IE shall be included in the message to identify the UE Context in the DRNC.

Upon receiving the IUR INVOKE TRACE message, the DRNC should begin a Trace Recording Session according to the parameters indicated in the IUR INVOKE TRACE message.

If the *List Of Interfaces To Trace* IE is included in the IUR INVOKE TRACE message, the DRNC shall trace, for the concerned UE Context, the interfaces indicated by the *List Of Interfaces To Trace* IE. Otherwise, the DRNC shall trace, for the concerned UE Context, the Iur and Iub interfaces.

The values of the *UE Identity* IE, *Trace Reference* IE and *Trace Recording Session Reference* IE are used to tag the Trace Record to allow simpler construction of the total record by the entity which combines Trace Records.

If the DRNC does not support the requested value "Minimum" or "Medium" of the *Trace Depth* IE, the DRNC should begin a Trace Recording Session with maximum Trace Depth.

The DRNC may not start a Trace Recording Session if there are insufficient resources available within the DRNC.

8.3.26.3 Abnormal Conditions

-

8.3.27 Iur Deactivate Trace

8.3.27.1 General

The purpose of the Iur Deactivate Trace procedure is to inform the DRNC that it should stop a Trace Session for the concerned UE Context and the indicated Trace Reference. This procedure is used for the Signalling Based Deactivation mechanism as defined in [48] and [49].

This procedure shall use the signalling bearer mode specified below.

8.3.27.2 Successful Operation



Figure 26L: lur Invoke Trace procedure, Successful Operation

The Iur Deactivate Trace procedure is invoked by the SRNC by sending an IUR DEACTIVATE TRACE message to the DRNC.

When the concerned UE is utilising one or more radio links in the DRNC the message shall be sent using the connection oriented service of the signalling bearer and no further identification of the UE Context in the DRNC is required. If on the other hand, the UE is not utilising any radio link the message shall be sent using the connectionless service of the signalling bearer and the *D*-*RNTI* IE shall be included in the message to identify the UE Context in the DRNC.

Upon receiving the IUR DEACTIVATE TRACE message, the DRNC shall stop for the concerned UE Context any ongoing Trace Recording Session for the Trace Session identified by the *Trace Reference* IE.

8.3.27.3 Abnormal Conditions

8.4 Common Transport Channel Procedures

8.4.1 Common Transport Channel Resources Initialisation

8.4.1.1 General

The Common Transport Channel Resources Initialisation procedure is used by the SRNC for the initialisation of the Common Transport Channel user plane towards the DRNC and/or for the initialisation of the Common Transport Channel resources in the DRNC to be used by a UE.

This procedure shall use the connectionless mode of the signalling bearer.

8.4.1.2 Successful Operation

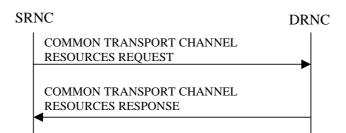


Figure 27: Common Transport Channel Resources Initialisation procedure, Successful Operation

The SRNC initiates the procedure by sending the message COMMON TRANSPORT CHANNEL RESOURCES REQUEST message to the DRNC.

If the value of the *Transport Bearer Request Indicator* IE is set to "Bearer Requested", the DRNC shall store the received *Transport Bearer ID* IE. The DRNC may use the *Transport Layer Address* and *Binding ID* IEs included in the COMMON TRANSPORT CHANNEL RESOURCES REQUEST message received from the SRNC when establishing a transport bearer for the common transport channel. In addition, the DRNC shall include its own *Binding ID* IE and *Transport Layer Address* IE in the COMMON TRANSPORT CHANNEL RESOURCES RESPONSE message.

If the value of the *Transport Bearer Request Indicator* IE is set to" Bearer not Requested", the DRNC shall use the transport bearer indicated by the *Transport Bearer ID* IE.

If the *C-ID* IE is included in the COMMON TRANSPORT CHANNEL RESOURCES REQUEST message, the DRNC shall allocate a C-RNTI for the indicated cell and include the *C-RNTI* IE in the COMMON TRANSPORT CHANNEL RESOURCES RESPONSE message.

If the *C-ID* IE is included in the COMMON TRANSPORT CHANNEL RESOURCES REQUEST message, the DRNC shall include the *FACH Info for UE Selected S-CCPCH* IE valid for the cell indicated by the *C-ID* IE and the corresponding *C-ID* IE in the COMMON TRANSPORT CHANNEL RESOURCES RESPONSE message. If the *C-ID* IE is not included in the COMMON TRANSPORT CHANNEL RESOURCES REQUEST message, the DRNC shall include the *FACH Info for UE Selected S-CCPCH* IE valid for the cell where the UE is located and the corresponding *C-ID* IE. The DRNC shall include the *FACH Scheduling Priority* IE and *FACH Initial Window Size* IE in the *FACH Flow Control Information* IE of the *FACH Info for UE Selected S-CCPCH* IE for each priority class that the DRNC has determined shall be used. The DRNC may include several *MAC-c/sh SDU Length* IEs for each priority class.

If the DRNS has any RACH and/or FACH resources previously allocated for the UE in another cell than the cell in which resources are currently being allocated, the DRNS shall release the previously allocated RACH and/or FACH resources.

If the DRNS has successfully reserved the required resources, the DRNC shall respond to the SRNC with the COMMON TRANSPORT CHANNEL RESOURCES RESPONSE message.

If the *Permanent NAS UE Identity* IE is present in the COMMON TRANSPORT CHANNEL RESOURCES REQUEST message, the DRNS shall store the information for the considered UE Context for the lifetime of the UE Context.

If the COMMON TRANSPORT CHANNEL RESOURCES REQUEST message includes a *C-ID* IE corresponding to a cell reserved for operator use and the Permanent NAS UE Identity is available in the DRNC for the considered UE Context, the DRNC shall use this information to determine whether it can reserve resources on a common transport channel in this cell or not.

If the *MBMS Bearer Service List* IE is included in the COMMON TRANSPORT CHANNEL RESOURCES REQUEST message, the DRNC shall perform the UE Linking as specified in [50], section 5.1.6. If an MBMS session for some MBMS bearer services contained in the UE Link is ongoing in the cell identified by the *C-ID* IE, the DRNC shall include in the *Active MBMS Bearer Service List* IE the *Transmission Mode* IE for each of these active MBMS bearer services in the COMMON TRANPORT CHANNEL RESOURCES RESPONSE message.

8.4.1.3 Unsuccessful Operation

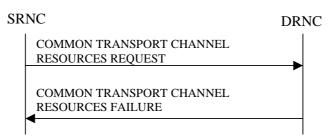


Figure 28: Common Transport Channel Resources Initialisation procedure, Unsuccessful Operation

If the *Transport Bearer Request Indicator* IE is set to "Bearer Requested" and the DRNC is not able to provide a Transport Bearer, the DRNC shall reject the procedure and respond to the SRNC with the COMMON TRANSPORT CHANNEL RESOURCES FAILURE message, including the reason for the failure in the *Cause* IE.

If the COMMON TRANSPORT CHANNEL RESOURCES REQUEST message contains a *C-ID* IE corresponding to a cell reserved for operator use and the Permanent NAS UE Identity is not available for the considered UE Context, the DRNC shall reject the procedure and send the COMMON TRANSPORT CHANNEL RESOURCES FAILURE message, including the reason for the failure in the *Cause* IE.

Typical cause values are:

Radio Network Layer Causes:

- Common Transport Channel Type not Supported;
- Cell reserved for operator use.

Transport Layer Causes:

- Transport Resource Unavailable.

8.4.1.4 Abnormal Conditions

If the COMMON TRANSPORT CHANNEL RESOURCES REQUEST message contains the *Transport Layer Address* IE or the *Binding ID* IE, and not both are present for a transport channel intended to be established, the DRNC shall reject the procedure using the COMMON TRANSPORT CHANNEL RESOURCES FAILURE message.

8.4.2 Common Transport Channel Resources Release

8.4.2.1 General

This procedure is used by the SRNC to request release of Common Transport Channel Resources for a given UE in the DRNS. The SRNC uses this procedure either to release the UE Context from the DRNC (and thus both the D-RNTI and the C-RNTI) or to release only the C-RNTI.

This procedure shall use the connectionless mode of the signalling bearer.

8.4.2.2 Successful Operation



Figure 29: Common Transport Channel Resources Release procedure, Successful Operation

The SRNC initiates the Common Transport Channel Resources Release procedure by sending the COMMON TRANSPORT CHANNEL RESOURCES RELEASE REQUEST message to the DRNC. Upon receipt of the message the DRNC shall release the UE Context identified by the D-RNTI and all its related RACH and/or FACH resources, unless the UE is using dedicated resources (DCH, [TDD - USCH and/or DSCH]) in the DRNS in which case the DRNC shall release only the C-RNTI and all its related RACH and/or FACH resources allocated for the UE.

8.4.2.3 Abnormal Conditions

_

8.5 Global Procedures

8.5.1 Error Indication

8.5.1.1 General

The Error Indication procedure is initiated by a node to report detected errors in a received message, provided they cannot be reported by an appropriate response message.

This procedure shall use the signalling bearer mode specified below.

8.5.1.2 Successful Operation



Figure 30: Error Indication procedure, Successful Operation

When the conditions defined in clause 10 are fulfilled, the Error Indication procedure is initiated by an ERROR INDICATION message sent from the receiving node. This message shall use the same mode of the signalling bearer and the same signalling bearer connection (if connection oriented) as the message that triggers the procedure.

When the ERROR INDICATION message is sent from a DRNC to an SRNC using connectionless mode of the signalling bearer, the *S-RNTI* IE shall be included in the message if the UE Context addressed by the *D-RNTI* IE which was received in the message triggering the Error Indication procedure exists. When the ERROR INDICATION message is sent from an SRNC to a DRNC using connectionless mode of the signalling bearer, the *D-RNTI* IE shall be included in the message if available.

When a message using connectionless mode of the signalling bearer is received in the DRNC and there is no UE Context in the DRNC as indicated by the *D-RNTI* IE, the DRNC shall include the D-RNTI from the received message

in the *D-RNTI* IE and set the *Cause* IE to "Unknown RNTI" in the ERROR INDICATION message, unless another handling is specified in the procedure text for the affected procedure.

When a message using connectionless mode of the signalling bearer is received in the SRNC and there is no UE in the SRNC as indicated by the *S-RNTI* IE, the SRNC shall include the *S-RNTI* from the received message in the *S-RNTI* IE and set the *Cause* IE to "Unknown RNTI" in the ERROR INDICATION message, unless another handling is specified in the procedure text for the affected procedure.

The ERROR INDICATION message shall include either the *Cause* IE, or the *Criticality Diagnostics* IE, or both the *Cause* IE and the *Criticality Diagnostics* IE to indicate the reason for the error indication.

Typical cause values for the ERROR INDICATION message are:

Protocol Causes:

- Transfer Syntax Error
- Abstract Syntax Error (Reject)
- Abstract Syntax Error (Ignore and Notify)
- Message not Compatible with Receiver State
- Unspecified

8.5.1.2.1 Successful Operation for lur-g

The RNC₁/BSS₁ and RNC₂/BSS₂ shall use the error indication procedure as specified in section 8.5.1.2.

8.5.1.3 Abnormal Conditions

-

8.5.2 Common Measurement Initiation

8.5.2.1 General

This procedure is used by an RNC to request the initiation of measurements of common resources to another RNC. The requesting RNC is referred to as RNC_1 and the RNC to which the request is sent is referred to as RNC_2 .

This procedure uses the signalling bearer connection for the relevant Distant RNC Context.

8.5.2.2 Successful Operation




Figure 30A: Common Measurement Initiation procedure, Successful Operation

The procedure is initiated with a COMMON MEASUREMENT INITIATION REQUEST message sent from the RNC₁ to the RNC₂.

Upon receipt, the RNC₂ shall initiate the requested measurement according to the parameters given in the request.

Unless specified below, the meaning of the parameters are given in other specifications.

[TDD - If the [3.84 Mcps TDD - *Time Slot* IE] [1.28 Mcps - *Time Slot LCR* IE] is present in the COMMON MEASUREMENT INITIATION REQUEST message, the measurement request shall apply to the requested time slot individually.]

Common measurement type

If the Common Measurement Type IE is set to "SFN-SFN Observed Time Difference", then:

- The RNC₂ shall initiate the SFN-SFN Observed Time Difference measurements between the reference cell identified by the *Reference Cell Identifier* IE and the neighbouring cells identified by the *UTRAN Cell Identifier* IE (*UC-ID*) in the *Neighbouring Cell Measurement Information* IE.
- [3.84 Mcps TDD The RNC₂ shall perform the measurement using the time slot specified in the *Time Slot* IE in the *Neighbouring TDD Cell Measurement Information* IE and using the midamble shift and burst type specified in the *Midamble Shift And Burst Type* IE in the *Neighbouring TDD Cell Measurement Information* IE, If *Time Slot* IE and *Midamble Shift And Burst Type* IE are not available in the *Neighbouring TDD Cell Measurement Information* IE, If *Time Slot* IE and *Midamble Shift And Burst Type* IE are not available in the *Neighbouring TDD Cell Measurement Information* IE, the RNC₂ may use any appropriate time slots, midamble shifts and burst types to make the measurement.]

If the *Common Measurement Type* IE is set to "load", the RNC₂ shall initiate measurements of uplink and downlink load on the measured object identified by the *Reference Cell Identifier* IE. If either uplink or downlink load satisfies the requested report characteristics, the RNC₂ shall report the result of both uplink and downlink measurements.

If the *Common Measurement Type* IE is set to "UTRAN GPS Timing of Cell Frames for UE Positioning", "transmitted carrier power", "received total wide band power", or "UL timeslot ISCP" the RNC₂ shall initiate measurements on the measured object identified by the *Reference Cell Identifier* IE.

If the *Common Measurement Type* IE is set to "RT load", the RNC₂ shall initiate measurements of uplink and downlink estimated share of RT (Real Time) traffic of the load of the measured object. If either uplink or downlink RT load satisfies the requested report characteristics, the RNC₂ shall report the result of both uplink and downlink measurements.

If the *Common Measurement Type* IE is set to "NRT load Information", the RNC₂ shall initiate measurements of uplink and downlink NRT (Non Real Time) load situation on the measured object. If either uplink or downlink NRT load satisfies the requested report characteristics, the RNC₂ shall report the result of both uplink and downlink measurements.

Report characteristics

The Report Characteristics IE indicates how the reporting of the measurement shall be performed. See also Annex B.

If the *Report Characteristics* IE is set to "On Demand" and if the *SFN* IE is not provided, the RNC₂ shall report the result of the requested measurement immediately in the COMMON MEASUREMENT INITIATION RESPONSE message. If the *SFN* IE is provided, it indicates the frame for which the measurement value shall be provided. The provided measurement value shall be the one reported by the layer 3 filter, referred to as point C in the measurement model [26]. Furthermore, if the *SFN* IE is present and if the *Common Measurement Type* IE is set to "SFN-SFN Observed Time Difference ", then the *SFN* IE relates to the Radio Frames of the Reference Cell identified by the *Reference Cell Identifier* IE.

If the *Report Characteristics* IE is set to "Periodic" and if the *SFN* IE is not provided, the RNC₂ shall immediately and periodically initiate a Common Measurement Reporting procedure for this measurement, with a frequency as specified by the *Report Periodicity* IE. If the *SFN* IE is provided, the RNC₂ shall initiate a Common Measurement Reporting procedure for this measurement at the SFN indicated in the *SFN* IE, and shall repeat this initiation periodically thereafter with a frequency as specified by the *Report Periodicity* IE. The provided measurement value shall be the one reported by the layer 3 filter, referred to as point C in the measurement model [26]. Furthermore, if the *SFN* IE is present and if the *Common Measurement Type* IE is set to "SFN-SFN Observed Time Difference ", then the *SFN* IE relates to the Radio Frames of the Reference Cell identified by the *Reference Cell Identifier* IE.

If the *Report Characteristics* IE is set to "Event A", the RNC₂ shall initiate the Common Measurement Reporting procedure when the measured entity rises above the requested threshold, as specified by the *Measurement Threshold* IE, and then stays above the threshold for the requested hysteresis time, as specified by the *Measurement Hysteresis Time* IE. If the *Measurement Hysteresis Time* IE is not included, the RNC₂ shall use the value zero for the hysteresis time.

If the *Report Characteristics* IE is set to "Event B", the RNC₂ shall initiate the Common Measurement Reporting procedure when the measured entity falls below the requested threshold, as specified by the *Measurement Threshold* IE,

3GPP TS 25.423 version 6.11.0 Release 6

133

and then stays below the threshold for the requested hysteresis time, as specified by the *Measurement Hysteresis Time* IE. If the *Measurement Hysteresis Time* IE is not included, the RNC_2 shall use the value zero for the hysteresis time.

If the *Report Characteristics* IE is set to "Event C", the RNC₂ shall initiate the Common Measurement Reporting procedure when the measured entity rises more than the requested threshold specified by the *Measurement Increase/Decrease Threshold* IE, and only when this rise occurs within the requested rising time specified by the *Measurement Change Time* IE. After reporting this type of event, the RNC₂ shall not initiate the next C event reporting for the same measurement during the subsequent time specified by the *Measurement Change Time* IE.

If the *Report Characteristics* IE is set to "Event D", the RNC₂ shall initiate the Common Measurement Reporting procedure when the measured entity falls more than the requested threshold specified by the *Measurement Increase/Decrease Threshold* IE, and only when this fall occurs within the requested falling time specified by the *Measurement Change Time* IE. After reporting this type of event, the RNC₂ shall not initiate the next D event reporting for the same measurement during the subsequent time specified by the *Measurement Change Time* IE.

If the *Report Characteristics* IE is set to "Event E", the RNC₂shall initiate the Common Measurement Reporting procedure when the measured entity rises above the *Measurement Threshold 1* IE and stays above the threshold for the *Measurement Hysteresis Time* IE (Report A). When the conditions for Report A are met and if the *Report Periodicity* IE is provided, the RNC₂ shall initiate the Common Measurement Reporting procedure periodically with the requested report frequency specified by the *Report Periodicity* IE. If the conditions for Report A have been met and the measured entity falls below the *Measurement Threshold 2* IE and stays below the threshold for the *Measurement Hysteresis Time* IE, the RNC₂ shall initiate the Common Measurement Reporting procedure (Report B) and shall terminate any corresponding periodic reporting. If the *Measurement Threshold 2* IE is not present, the RNC₂ shall use the value of the *Measurement Threshold 1* IE instead. If the *Measurement Hysteresis Time* IE is not included, the RNC₂ shall use the value zero as hysteresis times for both Report A and Report B.

If the *Report Characteristics* IE is set to "Event F", the RNC₂ shall initiate the Common Measurement Reporting procedure when the measured entity falls below the *Measurement Threshold 1* IE and stays below the threshold for the *Measurement Hysteresis Time* IE (Report A). When the conditions for Report A are met and if the *Report Periodicity* IE is provided, the RNC₂ shall initiate the Measurement Reporting procedure periodically with the requested report frequency specified by the *Report Periodicity* IE. If the conditions for Report A have been met and the measured entity rises above the *Measurement Threshold* 2 IE and stays above the threshold for the *Measurement Hysteresis Time* IE, the RNC₂ shall initiate the Common Measurement Reporting procedure (Report B) and shall terminate any corresponding periodic reporting. If the *Measurement Threshold* 2 IE is not present, the RNC₂ shall use the value of the *Measurement Threshold* 1 IE instead. If the *Measurement Hysteresis Time* IE is not included, the RNC₂ shall use the value zero as hysteresis times for both Report A and Report B.

If the *Report Characteristics* IE is set to "On Modification" and if the *SFN* IE is not provided, the RNC₂ shall report the result of the requested measurement immediately. If the *SFN* IE is provided, it indicates the frame for which the first measurement value shall be provided. The provided measurement value shall be the one reported by the layer 3 filter, referred to as point C in the measurement model [26]. Furthermore, if the *SFN* IE is present and if the *Common Measurement Type* IE is set to "SFN-SFN Observed Time Difference", then the *SFN* IE relates to the Radio Frames of the Reference Cell identifier IE. Following the first measurement report, the RNC₂ shall initiate the Common Measurement Reporting procedure in accordance to the following conditions:

- 1. If the Common Measurement Type IE is set to "UTRAN GPS Timing of Cell Frames for UE Positioning":
 - If the T_{UTRAN-GPS} Change Limit IE is included in the T_{UTRAN-GPS} Measurement Threshold Information IE, the RNC₂ shall calculate the change of T_{UTRAN-GPS} value (F_n) each time a new measurement result is received after point C in the measurement model [25]. The RNC₂ shall initiate the Common Measurement Reporting procedure and set n equal to zero when the absolute value of F_n rises above the threshold indicated by the T_{UTRAN-GPS} Change Limit IE. The change of T_{UTRAN-GPS} value (F_n) is calculated according to the following:

 $F_n=0$ for n=0

 $F_n = (M_n - M_{n-1}) \mod 37158912000000 - ((SFN_n - SFN_{n-1}) \mod 4096) *10*3.84*10^3*16 + F_{n-1} \qquad for \ n > 0$

 F_n is the change of the T_{UTRAN-GPS} value expressed in unit [1/16 chip] when n measurement results have been received after the first Common Measurement Reporting at initiation or after the last event was triggered.

 M_n is the latest measurement result received after point C in the measurement model [25], measured at SFN_n.

 M_{n-1} is the previous measurement result received after point C in the measurement model [25], measured at SFN_{n-1}.

 M_1 is the first measurement result received after point C in the measurement model [25], after first Common Measurement Reporting at initiation or after the last event was triggered.

 M_0 is equal to the value reported in the first Common Measurement Reporting at initiation or in the Common Measurement Reporting when the event was triggered.

- If the *Predicted T_{UTRAN-GPS} Deviation Limit* IE is included in the $T_{UTRAN-GPS}$ Measurement Threshold Information IE, the RNC₂ shall update the P_n and F each time a new measurement result is received after point C in the measurement model [25]. The RNC₂ shall initiate the Common Measurement Reporting procedure and set n equal to zero when F_n rises above the threshold indicated by the *Predicted T_{UTRAN-GPS} Deviation Limit* IE. The P_n and F_n are calculated according to the following:

 $P_n=b$ for n=0

 $P_n = ((a/16) * ((SFN_n - SFN_{n-1}) \mod 4096) / 100 + ((SFN_n - SFN_{n-1}) \mod 4096) * 10*3.84*10^3*16 + P_{n-1}) \mod 3715891200000 \text{ for } n > 0$

 $F_n = min((M_n - P_n) \mod 37158912000000, (P_n - M_n) \mod 37158912000000)$ for n > 0

 P_n is the predicted T_{UTRAN-GPS} value when n measurement results have been received after the first Common Measurement Reporting at initiation or after the last event was triggered.

a is the last reported T_{UTRAN-GPS} Drift Rate value.

b is the last reported T_{UTRAN-GPS} value.

 F_n is the deviation of the last measurement result from the predicted T_{UTRAN-GPS} value (P_n) when n measurements have been received after the first Common Measurement Reporting at initiation or after the last event was triggered.

 M_n is the latest measurement result received after point C in the measurement model [25, measured at SFN_n.

 M_1 is the first measurement result received after point C in the measurement model [25], after first Common Measurement Reporting at initiation or after the last event was triggered.

The $T_{UTRAN-GPS}$ Drift Rate is determined by the RNS₂ in an implementation-dependent way after point B (see model of physical layer measurements in [26]).

- 2. If the Common Measurement Type IE is set to "SFN-SFN Observed Time Difference":
 - If the SFN-SFN Change Limit IE is included in the SFN-SFN Measurement Threshold Information IE, the RNC₂ shall calculate the change of SFN-SFN value (F_n) each time a new measurement result is received after point C in the measurement model [25]. The RNC₂ shall initiate the Common Measurement Reporting procedure in order to report the particular SFN-SFN measurement which has triggered the event and set n equal to zero when the absolute value of F_n rises above the threshold indicated by the SFN-SFN Change Limit IE. The change of the SFN-SFN value is calculated according to the following:

 $F_n=0$ for n=0

 $[FDD - F_n = (M_n - a) \mod 614400 \quad for n > 0]$

 $[\text{TDD} - F_n = (M_n - a) \mod 40960 \quad for n > 0]$

 F_n is the change of the SFN-SFN value expressed in unit [1/16 chip] when n measurement results have been received after the first Common Measurement Reporting at initiation or after the last event was triggered.

a is the last reported SFN-SFN.

 M_n is the latest measurement result received after point C in the measurement model [25], measured at SFN_n.

 M_1 is the first measurement result received after point C in the measurement model [25], after the first Common Measurement Reporting at initiation or after the last event was triggered.

If the *Predicted SFN-SFN Deviation Limit* IE is included in the *SFN-SFN Measurement Threshold Information* IE, the RNC₂ shall each time a new measurement result is received after point C in the measurement model [25], update the P_n and F_n . The RNC₂ shall initiate the Common Measurement Reporting

procedure in order to report the particular SFN-SFN measurement which has triggered the event and set n equal to zero when F_n rises above the threshold indicated by the *Predicted SFN-SFN Deviation Limit* IE. The P_n and F_n are calculated according to the following:

$$P_n = b$$
 for $n = 0$

 $[FDD - P_n = ((a/16) * ((SFN_n - SFN_{n-1}) \mod 4096)/100 + P_{n-1}) \mod 614400 \quad for \quad n > 0]$

 $[FDD - F_n = min((M_n - P_n) \mod 614400, (P_n - M_n) \mod 614400) \quad for n > 0]$

 $[TDD - P_n = ((a/16) * (15*(SFN_n - SFN_{n-1})mod \ 4096 + (TS_n - TS_{n-1}))/1500 + P_{n-1}) \ mod \ 40960 \ for \ n>0]$

 $[TDD - F_n = min((M_n - P_n) \mod 40960, (P_n - M_n) \mod 40960) \quad for n > 0]$

 P_n is the predicted SFN-SFN value when n measurement results have been received after the first Common Measurement Reporting at initiation or after the last event was triggered.

a is the last reported *SFN-SFN* Drift Rate value.

b is the last reported SFN-SFN value.

 F_n is the deviation of the last measurement result from the predicted *SFN-SFN* value (P_n) when n measurements have been received after first Common Measurement Reporting at initiation or after the last event was triggered.

 M_n is the latest measurement result received after point C in the measurement model [25], measured at the [TDD - the Time Slot TS_n of] the Frame SFN_n.

 M_1 is the first measurement result received after point C in the measurement model [25], after first Common Measurement Reporting at initiation or after the last event was triggered.

The SFN-SFN Drift Rate is determined by the RNS_2 in an implementation-dependent way after point B (see model of physical layer measurements in [26]).

If the *Report Characteristics* IE is not set to "On Demand", the RNC_2 is required to perform reporting for a common measurement object, in accordance with the conditions provided in the COMMON MEASUREMENT INITIATION REQUEST message, as long as the object exists. If no common measurement object(s) for which a measurement is defined exists any more, the RNC_2 shall terminate the measurement locally without reporting this to RNC_1 .

If at the start of the measurement, the reporting criteria are fulfilled for any of Event A, Event B, Event E or Event F, the RNC₂ shall initiate a Measurement Reporting procedure immediately, and then continue with the measurements as specified in the COMMON MEASUREMENT INITIATION REQUEST message.

Common measurement accuracy

If the *Common Measurement Type* IE is set to "UTRAN GPS Timing of Cell Frames for UE Positioning", then the RNC₂ shall use the *UTRAN GPS Timing Measurement Minimum Accuracy Class* IE included in the *Report Characteristics* IE according to the following:.

- If the UTRAN GPS Timing Measurement Minimum Accuracy Class IE indicates "Class A", then the concerned RNC₂ shall perform the measurement with the highest supported accuracy within the accuracy classes A, B or C.
- If the *UTRAN GPS Timing Measurement Minimum Accuracy Class* IE indicates the "Class B", then the concerned RNC₂ shall perform the measurements with the highest supported accuracy within the accuracy classes B and C.
- If the *UTRAN GPS Timing Measurement Minimum Accuracy Class* IE indicates "Class C", then the concerned RNC₂ shall perform the measurements with the highest supported accuracy according to class C.
- If the *Common Measurement Type* IE is set to "SFN-SFN Observed Time Difference", then the concerned RNC₂ shall initiate the SFN-SFN observed Time Difference measurements between the reference cell identified by *UC-ID* IE and the neighbouring cells identified by their UC-ID. The *Report Characteristics* IE applies to each of these measurements.

Higher layer filtering

The *Measurement Filter Coefficient* IE indicates how filtering of the measurement values shall be performed before measurement event evaluation and reporting.

The averaging shall be performed according to the following formula.

 $F_n = (1-a) \cdot F_{n-1} + a \cdot M_n$

The variables in the formula are defined as follows

 F_n is the updated filtered measurement result

 F_{n-1} is the old filtered measurement result

 M_n is the latest received measurement result from physical layer measurements, the unit used for M_n is the same unit as the reported unit in the COMMON MEASUREMENT INITIATION RESPONSE, COMMON MEASUREMENT REPORT messages or the unit used in the event evaluation (i.e. same unit as for Fn).

 $a = 1/2^{(k/2)}$ -, where k is the parameter received in the *Measurement Filter Coefficient* IE. If the *Measurement Filter Coefficient* IE is not present, *a* shall be set to 1 (no filtering).

In order to initialise the averaging filter, F_0 is set to M_1 when the first measurement result from the physical layer measurement is received.

Measurement Recovery Behavior:

If the *Measurement Recovery Behavior* IE is included in the COMMON MEASUREMENT INITIATION REQUEST message, the RNC₂ shall, if Measurement Recovery Behavior is supported, include the *Measurement Recovery Support Indicator* IE in the COMMON MEASUREMENT INITIATION RESPONSE message and perform the Measurement Recovery Behavior as described in subclause 8.5.3.2.

Response message

If the RNC₂ was able to initiate the measurement requested by RNC, it shall respond with the COMMON MEASUREMENT INITIATION RESPONSE message. The message shall include the same Measurement ID that was used in the COMMON MEASUREMENT INITIATION REQUEST message.

In the case in which the Report Characteristics IE is set to "On Demand" or "On Modification":

- The COMMON MEASUREMENT INITIATION RESPONSE message shall include the *Common Measurement Object Type* IE containing the measurement result. It shall also include the *Common Measurement Achieved Accuracy* IE if the *Common Measurement Type* IE is set to "UTRAN GPS Timing of Cell Frames for UE positioning".

- If the *Common Measurement Type* IE is not set to "SFN-SFN Observed Time Difference" and if the *SFN Reporting Indicator* IE is set to "FN Reporting Required", then the RNC₂ shall include the *SFN* IE in the COMMON MEASUREMENT INITIATION RESPONSE message,. The reported SFN shall be the SFN at the time when the measurement value was reported by the layer 3 filter, referred to as point C in the measurement model [26]. If the *Common Measurement Type* IE is set to "SFN-SFN Observed Time Difference", then the *SFN Reporting Indicator* IE is ignored.

- If the *Common Measurement Type* IE is set to "SFN-SFN Observed Time Difference", then the RNC₂ shall report all the available measurements in the *Successful Neighbouring cell SFN-SFN Observed Time Difference Measurement Information* IE, and the RNC₂ shall report the neighbouring cells with no measurement result available in the *Unsuccessful Neighbouring cell SFN-SFN Observed Time Difference Measurement Information* IE. For all available measurement results, the RNC₂ shall include in the *Successful Neighbouring Cell SFN-SFN Observed Time Difference Measurement Information* IE. For all available measurement results, the RNC₂ shall include in the *Successful Neighbouring Cell SFN-SFN Observed Time Difference Measurement Information* IE the *SFN-SFN Quality* IE and the *SFN-SFN Drift Rate Quality* IE, if available.

If the Common Measurement Type IE is set to "UTRAN GPS Timing of Cell Frames for UE Positioning" and the Report Characteristics IE is set to "On Demand" or "On Modification", the RNC₂ shall include in the $T_{UTRAN-GPS}$ Measurement Value Information IE the $T_{UTRAN-GPS}$ Quality IE and the $T_{UTRAN-GPS}$ Drift Rate Quality IE, if available.

8.5.2.2.1 Successful Operation for lur-g

The procedure is initiated with a COMMON MEASUREMENT INITIATION REQUEST message sent from the RNC₁ to the BSS₂ or from the BSS₁ to the RNC₂/BSS₂.

Upon receipt, the RNC₂/BSS₂ shall initiate the requested measurement according to the parameters given in the request.

Common measurement type on Iur-g

If the *Common Measurement Type* IE is set to "load", the RNC₂/BSS₂ shall initiate measurements and report results as described in section 8.5.2.2.

If the *Common Measurement Type* IE is set to "RT load", the RNC₂/BSS₂ shall initiate measurements and report results as described in section 8.5.2.2.

If the *Common Measurement Type* IE is set to "NRT load Information", the RNC₂/BSS₂ shall initiate measurements and report results as described in section 8.5.2.2.

Report characteristics on Iur-g

The *Report Characteristics* IE indicates how the reporting of the measurement shall be performed. This IE is used as described in section 8.5.2.2.

Response message for Iur-g

If the RNC₂/BSS₂ was able to initiate the measurement requested by RNC₁/BSS₁ it shall respond with the COMMON MEASUREMENT INITIATION RESPONSE message sent. The message shall include the same Measurement ID that was used in the measurement request. Only in the case when the *Report Characteristics* IE is set to "On Demand", the COMMON MEASUREMENT INITIATION RESPONSE message shall contain the measurement result.

8.5.2.3 Unsuccessful Operation




Figure 30B: Common Measurement Initiation procedure, Unsuccessful Operation

If the requested measurement cannot be initiated, the RNC₂ shall send a COMMON MEASUREMENT INITIATION FAILURE message. The message shall include the same *Measurement ID* IE that was used in the COMMON MEASUREMENT INITIATION REQUEST message and shall include the *Cause* IE set to an appropriate value.

Typical cause values are as follows:

Radio Network Layer Cause

- Measurement not supported for the object.
- Measurement Temporarily not Available

8.5.2.4 Abnormal Conditions

If the COMMON MEASUREMENT INITIATION REQUEST message contains the *SFN-SFN Measurement Threshold Information* IE (in the *Measurement Threshold* IE contained in the *Report Characteristics* IE) and it does not contain at least one IE, the RNC₂ shall reject the procedure using the COMMON MEASUREMENT INITIATION FAILURE message.

If the COMMON MEASUREMENT INITIATION REQUEST message contains the $T_{UTRAN-GPS}$ Measurement Threshold Information IE (in the Measurement Threshold IE contained in the Report Characteristics IE) and it does not

contain at least one IE, the RNC₂ shall reject the procedure using the COMMON MEASUREMENT INITIATION FAILURE message.

If the Common Measurement Type IE is set to "UTRAN GPS Timing of Cell Frames for UE positioning", but the $T_{UTRAN-GPS}$ Measurement Minimum Accuracy Class IE in the Common Measurement Accuracy IE is not included in the COMMON MEASUREMENT INITIATION REQUEST message, the RNC₂ shall reject the Common Measurement Initiation procedure using the COMMON MEASUREMENT INITIATION FAILURE message.

If the *Common Measurement Type* IE is not set to "UTRAN GPS Timing of Cell Frames for UE Positioning" and the *Common Measurement Accuracy* IE is included in the COMMON MEASUREMENT INITIATION REQUEST message, the RNC₂ shall reject the Common Measurement Initiation procedure using the COMMON MEASUREMENT INITIATION FAILURE message.

If the Common Measurement Type received in the *Common Measurement Type* IE is not "load", "RT load" or "NRT load Information", and if the Common Measurement Type received in the *Common Measurement Type* IE is not defined in ref. [11] or [15] to be measured on the Common Measurement Object Type indicated in the COMMON MEASUREMENT INITIATION REQUEST message the RNC₂ shall reject the Common Measurement Initiation procedure using the COMMON MEASUREMENT INITIATION FAILURE message.

If the *Common Measurement Type* IE is set to "SFN-SFN Observed Time Difference", but the *Neighbouring Cell Measurement Information* IE is not received in the COMMON MEASUREMENT INITIATION REQUEST message, the RNC₂ shall reject the Common Measurement Initiation procedure using the COMMON MEASUREMENT INITIATION FAILURE message.

The allowed combinations of the Common Measurement Type and Report Characteristics Type are shown in the table below marked with "X". For not allowed combinations, the RNC₂ shall reject the Common Measurement Initiation procedure using the COMMON MEASUREMENT INITIATION FAILURE message.

Common	Report characteristics type								
measurement type	On Demand	Periodic	Event A	Event B	Event C	Event D	Event E	Event F	On Modification
Received total wide band power	Х	X	х	Х	Х	х	Х	х	
Transmitted Carrier Power	Х	х	х	Х	Х	х	Х	х	
UL Timeslot ISCP	Х	Х	Х	Х	Х	Х	Х	Х	
Load	Х	Х	Х	Х	Х	Х	Х	Х	
UTRAN GPS Timing of Cell Frames for UE Positioning	X	X							X
SFN-SFN Observed Time Difference	Х	Х							X
RT load	Х	Х	Х	Х	Х	Х	Х	Х	
NRT load Information	Х	Х	Х	Х	Х	Х	Х	Х	
UpPTS interference	Х	Х	Х	Х	Х	Х	Х	Х	

 Table 5: Allowed Common Measurement Type and Report Characteristics Type Combinations

[TDD - If the Common Measurement Type requires the Time Slot Information but the [3.84Mcps TDD - *Time Slot* IE] [1.28Mcps TDD – *Time Slot* LCR IE] is not provided in the COMMON MEASUREMENT INITIATION REQUEST message the RNS₂ shall reject the Common Measurement Initiation procedure using the COMMON MEASUREMENT INITIATION FAILURE message.]

If the *SFN* IE is included in the COMMON MEASUREMENT INITIATION REQUEST message and the *Report Characteristics* IE is other than "Periodic", "On Demand" or "On Modification", the RNS₂ shall reject the Common Measurement Initiation procedure using the COMMON MEASUREMENT INITIATION FAILURE message.

8.5.2.4.1 Abnormal Conditions for lur-g

The measurements which can be requested on the Iur and Iur-g interfaces are shown in the table below marked with 'X'.

Common Measurement Type	Interface			
	lur	lur-g		
Received total wide band power	Х			
Transmitted Carrier Power	Х			
UL Timeslot ISCP	Х			
Load	Х	Х		
UTRAN GPS Timing of Cell	Х			
Frames for LCS				
SFN-SFN Observed Time	Х			
Difference				
RT load	Х	Х		
NRT load Information	X	Х		

Table 6: Allowed Common measurement type on lur and lur-g interfaces

If the RNC₂ receives from the BSS₁ a COMMON MEASUREMENT INITIATION REQUEST message in which a measurement, which is not applicable on the Iur-g interface, is requested, the RNC₂ shall reject the Common Measurement Initiation procedure.

If the BSS_2 receives from the BSS_1 / RNC_1 a COMMON MEASUREMENT INITIATION REQUEST message in which a measurement, which is not applicable on the Iur-g interface, is requested, the BSS_2 shall reject the Common Measurement Initiation procedure.

If the RNC₂ receives from the BSS₁ a COMMON MEASUREMENT INITIATION REQUEST message in which the *SFN reporting indicator* IE is set to "FN Reporting Required", the RNC₂ shall ignore that IE.

If the BSS_2 receives from the BSS_1 / RNC_1 a COMMON MEASUREMENT INITIATION REQUEST message in which the *SFN reporting indicator* IE is set to "FN Reporting Required", the BSS_2 shall ignore that IE.

The allowed combinations of the Common measurement type and Report characteristics type are shown in the table in section 8.5.2.4 marked with 'X'. For not allowed combinations, the RNC₂/BSS₂ shall reject the Common Measurement Initiation procedure.

8.5.3 Common Measurement Reporting

8.5.3.1 General

This procedure is used by an RNC to report the result of measurements requested by another RNC using the Common Measurement Initiation.

This procedure uses the signalling bearer connection for the relevant Distant RNC Context.

8.5.3.2 Successful Operation



Figure 30C: Common Measurement Reporting procedure, Successful Operation

If the requested measurement reporting criteria are met, the RNC₂ shall initiate the Common Measurement Reporting procedure. Unless specified below, the meaning of the parameters are given in other specifications.

The *Measurement ID* IE shall be set to the Measurement ID provided by RNC_1 when initiating the measurement with the Common Measurement Initiation procedure.

3GPP TS 25.423 version 6.11.0 Release 6

140

If the achieved measurement accuracy does not fulfil the given accuracy requirement (see ref. [23] and [24]) or the measurement is temporarily not available in case Measurement Recovery Behavior is supported, the *Common Measurement Value Information* IE shall indicate Measurement not Available. If the RNC₂ was configured to perform the Measurement Recovery Behavior, the RNC₂ shall indicate Measurement Available to the RNC₁ when the achieved measurement accuracy again fulfils the given accuracy requirement (see ref. [23] and [24]) and include the *Measurement Recovery Report Indicator* IE in the COMMON MEASUREMENT REPORT message if the requested measurement reporting criteria are not met.

For measurements included in the Successful Neighbouring Cell SFN-SFN Observed Time Difference Measurement Information IE, the RNC₂ shall include the SFN-SFN Quality IE and the SFN-SFN Drift Rate Quality IE if available.

If the Common Measurement Type provided by RNC₁ when initiating the measurement with the Common Measurement Initiation procedure was "UTRAN GPS Timing of Cell Frames for UE Positioning", then the RNC₂ shall include in the $T_{UTRAN-GPS}$ Measurement Value Information IE the $T_{UTRAN-GPS}$ Quality IE and the $T_{UTRAN-GPS}$ Drift Rate Quality IE, if available.

8.5.3.2.1 Successful Operation for lur-g

If the requested measurement reporting criteria are met, the RNC_2/BSS_2 shall initiate a Measurement Reporting procedure. Unless specified below, the meaning of the parameters are given in other specifications.

The *Common Measurement ID* IE shall be set to the Common Measurement ID provided by RNC_1/BSS_1 when initiating the measurement with the Common Measurement Initiation procedure.

If the Common measurement type provided by RNC₁ when initiating the measurement with the Common Measurement Initiation procedure was "SFN-SFN Observed Time Difference", then RNC₂ shall include in the COMMON MEASUREMENT REPORT all the available measurements in the *Successful Neighbouring cell SFN-SFN Observed Time Difference Measurement Information* IE and shall include the neighbouring cells with no measurement result available in the *Unsuccessful Neighbouring cell SFN-SFN Observed Time Difference Measurement Information* IE.

If the Common measurement type provided by RNC₁ when initiating the measurement with the Common Measurement Initiation procedure was not set to "SFN-SFN Observed Time Difference" and the SFN Reporting Indicator when initiating the measurement was set to "FN Reporting Required", the RNC₂ shall include the *SFN* IE in the COMMON MEASUREMENT REPORT message. The reported SFN shall be the SFN at the time when the measurement value was reported by the layer 3 filter, referred to as point C in the measurement model [26]. If the *Common Measurement Type* IE is set to "SFN-SFN Observed Time Difference", then the *SFN Reporting Indicator* IE is ignored.

8.5.3.3 Abnormal Conditions

8.5.4 Common Measurement Termination

8.5.4.1 General

This procedure is used by an RNC to terminate a measurement previously requested by the Common Measurement Initiation procedure.

This procedure uses the signalling bearer connection for the relevant Distant RNC Context.

8.5.4.2 Successful Operation



Figure 30D: Common Measurement Termination procedure, Successful Operation

This procedure is initiated with a COMMON MEASUREMENT TERMINATION REQUEST message.

Upon receipt, RNC₂ shall terminate reporting of common measurements corresponding to the received *Measurement ID* IE.

8.5.4.2.1 Successful Operation for lur-g

The RNC_1/BSS_1 and RNC_2/BSS_2 shall use the Common Measurement Termination procedure as specified in section 8.5.4.2.

8.5.4.3 Abnormal Conditions

8.5.5 Common Measurement Failure

8.5.5.1 General

This procedure is used by an RNC to notify another RNC that a measurement previously requested by the Common Measurement Initiation procedure can no longer be reported.

This procedure uses the signalling bearer connection for the relevant Distant RNC Context.

8.5.5.2 Successful Operation



Figure 30E: Common Measurement Failure procedure, Successful Operation

This procedure is initiated with a COMMON MEASUREMENT FAILURE INDICATION message, sent from RNC₂ to RNC₁ to inform the RNC₁ that a previously requested measurement can no longer be reported. RNC₂ has locally terminated the indicated measurement. The RNC₂ shall include in the COMMON MEASUREMENT FAILURE INDICATION message the reason for the failure in the *Cause* IE.

8.5.5.2.1 Successful Operation for lur-g

The RNC_1/BSS_1 and RNC_2/BSS_2 shall use the Common Measurement Failure procedure as specified in section 8.5.5.2.

8.5.5.3 Abnormal Conditions

8.5.6 Information Exchange Initiation

8.5.6.1 General

This procedure is used by an RNC to request the initiation of an information exchange with another RNC.

This procedure uses the signalling bearer connection for the relevant Distant RNC Context.

8.5.6.2 Successful Operation




Figure 30F: Information Exchange Initiation procedure, Successful Operation

The procedure is initiated with an INFORMATION EXCHANGE INITIATION REQUEST message sent from RNC₁ to RNC₂.

Upon receipt, the RNC_2 shall provide the requested information according to the parameters given in the request. Unless specified below, the meaning of the parameters are given in other specifications.

If the *Information Exchange Object Type* is set to "MBMS Bearer Service" and the *Information Type Item* IE is set to "MBMS Bearer Service Full Address", the RNC₂ shall report for each TMGI included in the received *MBMS Bearer Service Identifiers List* IE, the Access Point Name and the IP Multicast Address corresponding to this TMGI in the *MBMS Bearer Service Identifiers List* IE in the INFORMATION EXCHANGE INITIATION RESPONSE message.

Information Report Characteristics:

The Information Report Characteristics IE indicates how the reporting of the information shall be performed.

If the *Information Report Characteristics* IE is set to "On Demand", the RNC₂ shall report the requested information immediately.

If the *Information Report Characteristics* IE is set to "Periodic", the RNC₂ shall report the requested information immediately and then shall periodically initiate the Information Reporting procedure for all the requested information, with the report frequency indicated by the *Information Report Periodicity* IE.

If the *Information Report Characteristics* IE is set to "On Modification", the RNC₂ shall report the requested information immediately if available. If the requested information is not available at the moment of receiving the INFORMATION EXCHANGE INITIATION REQUEST message, but expected to become available after some acquisition time, the RNC₂ shall initiate the Information Reporting procedure when the requested information becomes available. The RNC₂ shall then initiate the Information Reporting procedure in accordance to the following conditions:

- If the *Information Type Item* IE is set to "IPDL Parameters", the RNC₂ shall initiate the Information Reporting procedure when any change in the parameters occurs.
- If the *Information Type Item* IE is set to "DGPS Corrections", the RNC₂ shall initiate the Information Reporting procedure for this specific Information Type when either the PRC has drifted from the previously reported value more than the threshold indicated in the *PRC Deviation* IE in the *Information Threshold* IE or a change has occurred in the IODE.
- If the *Information Type Item* IE is set to "GPS Information" and the *GPS Information Item* IE includes "GPS Navigation Model & Recovery Assistance", the RNC₂ shall initiate the Information Reporting procedure for this specific GPS Information Item when a change has occurred regarding either the IODC or the list of visible satellites, identified by the *Sat ID* IEs.
- If the *Information Type Item* IE is set to "GPS Information" and the *GPS Information Item* IE includes "GPS Ionospheric Model", the RNC₂ shall initiate the Information Reporting procedure for this specific GPS Information Item when any change has occurred.
- If the Information Type Item IE is set to "GPS Information" and the GPS Information Item IE includes "GPS UTC Model", the RNC₂ shall initiate the Information Reporting procedure for this specific GPS Information Item when a change has occurred in the t_{ot} or WN_t parameter.

- If the *Information Type Item* IE is set to "GPS Information" and the *GPS Information Item* IE includes "GPS Almanac", the RNC₂ shall initiate the Information Reporting procedure for this specific GPS Information Item when a change in the t_{oa} or WN_a parameter has occurred.
- If the *Information Type Item* IE is set to "GPS Information" and the *GPS Information Item* IE includes "GPS Real-Time Integrity", the RNC₂ shall initiate the Information Reporting procedure for this specific GPS Information Item when any change has occurred.
- If the *Information Type* IE is set to "Cell Capacity Class", the RNC₂ shall initiate the Information Reporting procedure for uplink and downlink cell capacity class when any change has occurred. If either uplink or downlink cell capacity class satisfies the requested report characteristics, the RNC₂ shall report the result of both uplink and downlink cell capacity information.
- If any of the above *Information Type* IEs becomes temporarily unavailable, the RNC₂ shall initiate the Information Reporting procedure for this specific Information Item by indicating "Information Not Available" in the *Requested Data Value Information* IE. If the Information becomes available again, the RNC₂ shall initiate the Information Reporting procedure for this specific Information.
- If the *Information Type* IE is set to "NACC related data", the RNC₂ shall initiate the Information Reporting procedure for NACC related data if any change has occurred.
- If the *Information Type* IE is set to "Inter-frequency Cell Information", the RNC₂ shall initiate the Information Reporting procedure for this specific Information Item when any change has occurred to the inter-frequency cell information broadcasted in the SIB11 or SIB12.

Response message:

If the RNC₂ is able to determine the information requested by the RNC₁, it shall respond with the INFORMATION EXCHANGE INITIATION RESPONSE message. The message shall include the *Information Exchange ID* IE set to the same value that was included in the INFORMATION EXCHANGE INITIATION REQUEST message. When the *Report Characteristics* IE is set to or "On Modification" or "Periodic", the INFORMATION EXCHANGE INITIATION RECHANGE INITIATION RESPONSE message shall contain the *Requested Data Value* IE if the data are available. When the *Report Characteristics* IE is set to "On Demand", the INFORMATION EXCHANGE INITIATION RESPONSE message shall contain the *Requested Data Value* IE.

8.5.6.2.1 Successful Operation for lur-g

The procedure is initiated with an INFORMATION EXCHANGE INITIATION REQUEST message sent from BSS₁ to BSS₂/RNC₂ or by RNC₁ to BSS₂.

Upon receipt, the BSS_2/RNC_2 shall provide the requested information according to the parameters given in the request. Unless specified below, the meaning of the parameters are given in other specifications.

Information Report Characteristics on Iur-g:

If the *Information Type Item* IE is set to "Cell Capacity Class", the RNC₂/BSS₂ shall initiate measurements and report results as described in section 8.5.6.2.

The *Information Report Characteristics* IE indicates how the reporting of the information shall be performed. This IE is used as described in section 8.5.6.2.

8.5.6.3 Unsuccessful Operation




Figure 30G: Information Exchange Initiation procedure, Unsuccessful Operation

If the requested Information Type received in the *Information Type* IE indicates a type of information that RNC₂ cannot provide, the RNC₂ shall reject the Information Exchange Initiation procedure.

If the requested information provision cannot be accessed, the RNC₂ shall reject the procedure and shall send the INFORMATION EXCHANGE INITIATION FAILURE message.

The message shall include the *Information Exchange ID* IE set to the same value that was used in the INFORMATION EXCHANGE INITIATION REQUEST message and the *Cause* IE set to an appropriate value.

Typical cause values are as follows:

Radio Network Layer Cause:

- Information temporarily not available.
- Information Provision not supported for the object.

8.5.6.4 Abnormal Conditions

If the *Information Report Characteristics* IE is set to "On Modification", and the *Information Type Item* IE is set to "DGPS Corrections", but the *Information Threshold* IE is not received in the INFORMATION EXCHANGE INITIATION REQUEST message, the RNC₂ shall reject the Information Exchange Initiation procedure and shall send the INFORMATION EXCHANGE INITIATION FAILURE message.

If the *Information Exchange Object Type* IE is set to a value other than "GSM Cell" and the *Information Type Item* IE set to "NACC related data" the RNC₂ shall reject the Information Exchange Initiation procedure and shall send the INFORMATION EXCHANGE INITIATION FAILURE message.

If the *Information Type Item* IE is set to the value "MBMS Bearer Service Full Address" and the *Information Exchange Object Type* IE is not set to "MBMS Bearer Service", the RNC₂ shall reject the Information Exchange Initiation procedure and shall send the INFORMATION EXCHANGE INITIATION FAILURE message.

The allowed combinations of the Information type and Information Report Characteristics type are shown in the table below marked with "X". For not allowed combinations, the RNC₂ shall reject the Information Exchange Initiation procedure using the INFORMATION EXCHANGE INITIATION FAILURE message.

Table 6a: Allowed Information Type and Information Report Characteristics type combinations

Туре	Information Report Characteristics Type						
	On Demand	Periodic	On Modification				
UTRAN Access Point Position with Altitude Information	Х						
UTRAN Access Point Position	Х						
IPDL Parameters	Х	Х	Х				
GPS Information	Х	Х	Х				
DGPS Corrections	Х	Х	Х				
GPS RX Pos	Х						
SFN-SFN	Х						
Measurement Reference Point Position							
Cell Capacity Class	Х		Х				
NACC related data	Х		Х				
MBMS Bearer Service Full Address	Х						
Inter-frequency Cell Information	Х		Х				

8.5.6.4.1 Abnormal Conditions for lur-g

The information types that can be requested on the Iur and Iur-g interfaces are shown in the table below marked with 'X'. For information types that are not applicable on the Iur-g interface, the BSS shall reject the Information Exchange Initiation procedure.

Table 7: Allowed Information	types on l	ur and	lur-g interfaces
------------------------------	------------	--------	------------------

Information Type	Int	erface
	lur	lur-g
UTRAN Access Point Position	Х	
with Altitude Information		
UTRAN Access Point Position	Х	
IPDL Parameters	Х	
DGPS Corrections	Х	
GPS Information	Х	
GPS RX Pos	Х	
SFN-SFN Measurement	Х	
Reference Point Position		
Cell Capacity Class	Х	Х
NACC related data	Х	
MBMS Bearer Service Full	Х	
Address		
Inter-frequency Cell Information	X	

8.5.7 Information Reporting

8.5.7.1 General

This procedure is used by a RNC to report the result of information requested by another RNC using the Information Exchange Initiation.

This procedure uses the signalling bearer connection for the relevant Distant RNC Context.

146

8.5.7.2 Successful Operation



Figure 30H: Information Reporting procedure, Successful Operation

If the requested information reporting criteria are met, the RNC_2 shall initiate an Information Reporting procedure. Unless specified below, the meaning of the parameters are given in other specifications.

The *Information Exchange ID* IE shall be set to the Information Exchange ID provided by the RNC_1 when initiating the information exchange with the Information Exchange Initiation procedure.

The Requested Data Value IE shall include at least one IE containing the data to be reported.

8.5.7.2.1 Successful Operation for lur-g

The RNC_1/BSS_1 and RNC_2/BSS_2 shall use the Information Reporting procedure as specified in section 8.5.7.2.

8.5.7.3 Abnormal Conditions

8.5.8 Information Exchange Termination

8.5.8.1 General

This procedure is used by a RNC to terminate the information exchange requested using the Information Exchange Initiation.

This procedure uses the signalling bearer connection for the relevant Distant RNC Context.

8.5.8.2 Successful Operation



Figure 30I: Information Exchange Termination procedure, Successful Operation

This procedure is initiated with a INFORMATION EXCHANGE TERMINATION REQUEST message.

Upon receipt, the RNC₂ shall terminate the information exchange corresponding to the *Information Exchange ID* IE provided by the RNC₁ when initiating the information exchange with the Information Exchange Initiation procedure.

8.5.8.2.1 Successful Operation for lur-g

The RNC_1/BSS_1 and RNC_2/BSS_2 shall use the Information Exchange Termination procedure as specified in section 8.5.8.2.

147

8.5.8.3 Abnormal Conditions

8.5.9 Information Exchange Failure

8.5.9.1 General

This procedure is used by a RNC to notify another that the information exchange it previously requested using the Information Exchange Initiation can no longer be reported.

This procedure uses the signalling bearer connection for the relevant Distant RNC Context.

8.5.9.2 Successful Operation



Figure 30J: Information Exchange Failure procedure, Successful Operation

This procedure is initiated with a INFORMATION EXCHANGE FAILURE INDICATION message, sent from the RNC₂ to the RNC₁, to inform the RNC₁ that information previously requested by the Information Exchange Initiation procedure can no longer be reported. The RNC₂ shall include in the INFORMATION EXCHANGE FAILURE INDICATION message the *Information Exchange ID* IE set to the same value provided by the RNC₁ when initiating the information exchange with the Information Exchange Initiation procedure, and the RNC₂ shall include the *Cause* IE set to an appropriate value.

Typical cause values are as follows:

Radio Network Layer Cause:

Information temporarily not available.

8.5.9.2.1 Successful Operation for lur-g

The RNC₁/BSS₁ and RNC₂/BSS₂ shall use the Information Exchange Failure procedure as specified in section 8.5.9.2.

8.5.10 Reset

8.5.10.1 General

The purpose of the reset procedure is to align the resources in RNC_1 and RNC_2 in the event of an abnormal failure.

The procedure uses connectionless signalling.

8.5.10.2 Successful Operation

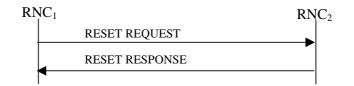


Figure 30K: Reset procedure, Successful Operation

The procedure is initiated with a RESET REQUEST message sent from the RNC1 to the RNC2.

3GPP TS 25.423 version 6.11.0 Release 6

If the *Reset Indicator* IE is set to "Context", then:

- For all indicated UE Contexts identified by the *S-RNTI* IE, the RNC₂ in the role of DRNC, shall remove all the indicated UE Contexts and all the radio resources allocated for these UE Contexts. In addition, the RNC₂ shall take actions according to Annex D.2.

- For all indicated UE Contexts identified by the *D*-*RNTI* IE, the RNC₂ in the role of SRNC, shall remove the information related to the RNC₁ for all indicated UE Contexts and the radio resources allocated for these UE Contexts.

If the Reset Indicator IE is set to "Context Group", then:

- For all indicated UE Context Groups identified by the *S-RNTI Group* IE, the RNC₂ in the role of DRNC, shall remove all the indicated UE Contexts and all the radio resources allocated for these UE Contexts. In addition, the RNC₂ shall take actions according to Annex D.2.

If the *Reset Indicator* IE is set to "All Contexts", then the RNC₂ shall:

- In the role of DRNC, remove all the UE Contexts for which the RNC₁ is the SRNC and all the radio resources allocated for these UE Contexts. In addition, the RNC₂ shall take actions according to Annex D.2.

- In the role of SRNC, remove the information related to the RNC_1 for all the UE Contexts and all the radio resources allocated for these UE Contexts.

For all the removed UE Contexts and for all the UE Contexts for which the RNC_2 has removed information related to the RNC_1 , the RNC_2 shall also initiate release of the dedicated or common user plane resources that were involved in these UE Contexts. After clearing all related resources, the RNC_2 shall return the RESET RESPONSE message to the RNC_1 .

8.5.10.3 Abnormal Conditions

If the RESET message is received, any other ongoing procedure (except another Reset procedure) on same Iur interface related to a context indicated explicitly or implicitly in the message shall be aborted.

8.5.11 Direct Information Transfer

8.5.11.1 General

This procedure is used by an RNC to transfer information to another RNC spontaneously.

This procedure shall use the connectionless mode of signalling bearer.

8.5.11.2 Successful Operation



Figure 30L: Direct Information Transfer procedure, Successful Operation

The procedure is initiated with an DIRECT INFORMATION TRANSFER message sent from RNC1 to RNC2.

If the initiating RNC of this procedure is RNC₁, RNC₁ shall provide appropriate information in the *Provided Information* IE.

MBMS Channel Type Indication:

149

At the start time of a session for an MBMS bearer service, if the RNC₁ is in the DRNC role for some UEs whose UE Link contains the concerned MBMS bearer service and whose SRNC is RNC_2 and if the channel type is determined by the RNC₁ for certain cells in the DRNS, the procedure shall be initiated by the RNC₁ to the RNC₂. In this case, the RNC₁ shall include in the *Provided Information* IE the *Channel Type Information* IE in the DIRECT INFORMATION TRANSFER message.

During a session of an MBMS bearer service, if the RNC₁ is in the DRNC role for some UEs whose UE Link contains the concerned MBMS bearer service and whose SRNC is RNC₂, then the RNC₁ may initiate this procedure to indicate channel type change for the MBMS bearer service in certain cells. In this case, the RNC₁ shall include in the *Provided Information* IE the *Channel Type Information* IE in the DIRECT INFORMATION TRANSFER message.

The RNC₁ shall include the available information within the *PTM Cell List* IE, the *PTP Cell List* IE and/or the *Not Provided Cell List* IE in the *Channel Type Information* IE.

MBMS Preferred Frequency Layer Indication:

At the start time of a session for an MBMS bearer service, if the RNC₁ is in the DRNC role for at least one CELL_DCH UE whose UE Link contains the concerned MBMS bearer service and whose SRNC is RNC₂ and if the preferred frequency layer is determined by the RNC₁ for certain cells that host at least one of these CELL_DCH UEs whose SRNC is RNC₂, the procedure shall be initiated by the RNC₁ to the RNC₂. In this case, the RNC₁ shall include in the *Provided Information* IE the *Preferred Frequency Layer Information* IE in the DIRECT INFORMATION TRANSFER message.

If some of the cells controlled by RNC₁ that host at least one of these CELL_DCH UEs whose SRNC is RNC₂ are configured with different preferred frequencies, the *Additional Preferred Frequency* IE as well as *Default Preferred Frequency* IE shall be included in the *Preferred Frequency Layer Information* IE. In this case, for each preferred frequency different from the *Default Preferred Frequency* IE, one *Additional Preferred Frequency* IE shall be included containing at least one *Corresponding Cells* IE.

8.6 MBMS Procedures

8.6.1 MBMS Attach

8.6.1.1 General

The MBMS Attach procedure is used by the SRNC to either create a UE Link/URA Link in the DRNC or inform the DRNC about any addition of one or several MBMS bearer services in an already stored UE Link or URA Link.

This procedure shall use the signalling bearer mode specified below.

8.6.1.2 Successful Operation

SR	NC	DRNC
	MBMS ATTACH COMMAND	

Figure 31: MBMS Attach procedure, Successful Operation

The SRNC initiates the procedure by sending the message MBMS ATTACH COMMAND message to the DRNC.

When the UE is utilising one or more radio links in the DRNC, the message shall be sent using the connection oriented service of the signalling bearer and no further identification of the UE Context in the DRNC is required. If the UE is not utilising any radio link, the message shall be sent using the connectionless service of the signalling bearer.

150

If no *UE State* IE is included in the message or the *UE State* IE is set to "CELL_FACH/CELL_PCH", the DRNC shall perform the UE Linking as specified in [50], section 5.1.6.

If the UE State IE is set to "URA_PCH", the DRNC shall perform the URA Linking as specified in [50], section 5.1.10.

8.6.1.3 Abnormal Conditions

-

8.6.2 MBMS Detach

8.6.2.1 General

The MBMS Detach procedure is used by the SRNC to either delete a UE Link/URA Link in the DRNC or to inform DRNC about any removal of one or several MBMS bearer services in an already stored UE link or URA Link.

This procedure shall use the signalling bearer mode specified below.

8.6.2.2 Successful Operation



Figure 32: MBMS Detach procedure, Successful Operation

The SRNC initiates the procedure by sending the message MBMS DETACH COMMAND message to the DRNC.

When the UE is utilising one or more radio links in the DRNC, the message shall be sent using the connection oriented service of the signalling bearer and no further identification of the UE Context in the DRNC is required. If the UE is not utilising any radio link, the message shall be sent using the connectionless service of the signalling bearer.

If no *UE State* IE is included in the message or the *UE State* IE is set to "CELL_FACH/CELL_PCH", the DRNC shall perform the UE De-linking as specified in [50], section 5.1.6.

If the *UE State* IE is set to "URA_PCH", the DRNC shall perform the URA De-linking as specified in [50], section 5.1.10.

8.6.2.3 Abnormal Conditions

_

9 Elements for RNSAP Communication

9.1 Message Functional Definition and Content

9.1.1 General

This subclause defines the structure of the messages required for the RNSAP protocol in tabular format. The corresponding ASN.1 definition is presented in subclause 9.3. In case there is contradiction between the tabular format in subclause 9.1 and the ASN.1 definition, the ASN.1 shall take precedence, except for the definition of conditions for the presence of conditional IEs, in which the tabular format shall take precedence.

NOTE: The messages have been defined in accordance to the guidelines specified in [28].

9.1.2 Message Contents

9.1.2.1 Presence

An information element can be of the following types:

Μ	IEs marked as Mandatory (M) shall always be included in the message.
0	IEs marked as Optional (O) may or may not be included in the message.
С	IEs marked as Conditional (C) shall be included in a message only if the condition is satisfied. Otherwise the IE shall not be included.

In the case of an Information Element group, the group is preceded by a name for the info group (in bold). It is also indicated how many times a group may be repeated in the message and whether the group is conditional. Each group may be also repeated within one message. The presence field of the Information Elements inside one group defines if the Information Element is mandatory, optional or conditional if the group is present.

9.1.2.2 Criticality

Each information element or Group of information elements may have criticality information applied to it. Following cases are possible:

-	No criticality information is applied explicitly.
YES	Criticality information is applied. 'YES' is usable only for non-repeatable information elements.
GLOBAL	The information element and all its repetitions together have one common criticality information.
	'GLOBAL' is usable only for repeatable information elements.
EACH	Each repetition of the information element has its own criticality information. It is not allowed to assign
	different criticality values to the repetitions. 'EACH' is usable only for repeatable information elements.

9.1.2.3 Range

The Range column indicates the allowed number of copies of repetitive IEs/IE groups.

9.1.2.4 Assigned Criticality

This column provides the actual criticality information as defined in subclause 10.3.2, if applicable.

9.1.3 RADIO LINK SETUP REQUEST

9.1.3.1 FDD Message

IE/Group Name	Presence	Range	IE Type and Reference	Semantics Description	Criticality	Assigned Criticality
Message Type	М		9.2.1.40		YES	reject
Transaction ID	М		9.2.1.59		_	,
SRNC-ID	М		RNC-ID		YES	reject
			9.2.1.50			
S-RNTI	М		9.2.1.53		YES	reject
D-RNTI	0		9.2.1.24		YES	reject
Allowed Queuing Time	0		9.2.1.2		YES	reject
UL DPCH Information		1			YES	reject
>UL Scrambling Code	Μ		9.2.2.53		-	
>Min UL Channelisation Code Length	М		9.2.2.25		_	
>Max Number of UL	C –		9.2.2.24		-	
DPDCHs	CodeLen					
>Puncture Limit	М		9.2.1.46	For the UL.	—	
>TFCS	М		9.2.1.63		_	
>UL DPCCH Slot Format	М		9.2.2.52		_	
>Uplink SIR Target	0		Uplink SIR 9.2.1.69		-	
>Diversity mode	М		9.2.2.8		-	
>Not Used	0		NULL		-	
>Not Used	0		NULL		_	
>DPC Mode	0		9.2.2.12A		YES	reject
>UL DPDCH Indicator for E-	C-		9.2.2.52A		YES	reject
DCH operation	EDCHInfo					_
DL DPCH Information		01			YES	reject
>TFCS	М		9.2.1.63		_	
>DL DPCH Slot Format	М		9.2.2.9		-	
>Number of DL Channelisation Codes	М		9.2.2.26A		_	
>TFCI Signalling Mode	М		9.2.2.46		_	
>TFCI Presence	C- SlotFormat		9.2.1.55		_	
>Multiplexing Position	M		9.2.2.26		_	
>Power Offset Information		1	0.2.20		_	
>>PO1	М		Power Offset 9.2.2.30	Power offset for the TFCI bits.	_	
>>PO2	М		Power Offset 9.2.2.30	Power offset for the TPC bits.	-	
>>PO3	М		Power Offset 9.2.2.30	Power offset for the pilot bits.	-	
>FDD TPC Downlink Step Size	М		9.2.2.16		_	
>Limited Power Increase	Μ		9.2.2.21A		-	
>Inner Loop DL PC Status	М		9.2.2.21a		-	
DCH Information	М		DCH FDD Information 9.2.2.4A		YES	reject
RL Information		1 <maxn oofRLs></maxn 			EACH	notify
>RL ID	М		9.2.1.49		-	
>C-ID	M		9.2.1.6		-	
>First RLS Indicator	M		9.2.2.16A		-	
>Frame Offset	M		9.2.1.30		-	
>Chip Offset	М	1	9.2.2.1		-	

IE/Group Name	Presence	Range	IE Type and Reference	Semantics Description	Criticality	Assigned Criticality
- Propagation Dalay	0		9.2.2.33			
>Propagation Delay >Diversity Control Field	0 C-		9.2.2.33		_	
	NotFirstRL		9.2.1.20		_	
>Initial DL TX Power	0		DL Power		-	
	0		9.2.1.21A			
>Primary CPICH Ec/No >Not Used	0		9.2.2.32 NULL		_	
>Transmit Diversity Indicator	C-		9.2.2.48		_	
	Diversity mode					
>Enhanced Primary CPICH Ec/No	0		9.2.2.131		YES	ignore
>RL Specific DCH Information	0		9.2.1.49A		YES	ignore
>Delayed Activation	0		9.2.1.19Aa		YES	reject
>Cell Portion ID	0		9.2.1.19Aa 9.2.2.E		YES	ignore
>RL specific E-DCH	0		9.2.2.1 9.2.2.35a		YES	reject
Information						_
>E-DCH RL Indication	0		9.2.2.4E		YES	reject
Transmission Gap Pattern Sequence Information	0		9.2.2.47A		YES	reject
Active Pattern Sequence Information	0		9.2.2.A		YES	reject
Permanent NAS UE Identity	0	1	9.2.1.73		YES	ignore
DL Power Balancing	0		9.2.2.10A		YES	ignore
Information HS-DSCH Information	0		HS-DSCH		YES	reject
			FDD Information 9.2.2.19a			
HS-PDSCH RL ID	C – InfoHSDS CH		RL ID 9.2.1.49		YES	reject
MBMS Bearer Service List		0 <maxn oofMBMS ></maxn 			GLOBAL	notify
>TMGI	М	-	9.2.1.80		_	
E-DPCH Information		01	0.2.1100		YES	reject
>Maximum Set of E-	М		9.2.2.24e		-	10,000
DPDCHs			0.0.4.40			
>Puncture Limit >E-TFCS Information	M		9.2.1.46 9.2.2.4G		_	
>E-TFCS momauon >E-TTI	M		9.2.2.4G 9.2.2.4J		_	
>E-DPCCH Power Offset	M		9.2.2.4J 9.2.2.4K		_	
>E-RGCH 2-Index-Step	M		9.2.2.4K 9.2.2.64		_	
Threshold					_	
>E-RGCH 3-Index-Step Threshold	М		9.2.2.65		-	
>HARQ Info for E-DCH	М		9.2.2.66		_	
>HS-DSCH Configured Indicator	М		9.2.2.19C		_	
E-DCH FDD Information	C- EDCHInfo		9.2.2.4B		YES	reject
Serving E-DCH RL	0	1	9.2.2.38C		YES	reject
F-DPCH Information		01			YES	reject
>Power Offset Information		1	ľ		_	í í
>>PO2	М		Power Offset	Power offset for the TPC	_	
>FDD TPC Downlink Step	M		9.2.2.30 9.2.2.16	bits.	_	
Size >Limited Power Increase	M		9.2.2.21A		_	
>Inner Loop DL PC Status	M	+	9.2.2.21A 9.2.2.21a			
SINNER LOOD LIL DU'Statue						

IE/Group Name	Presence	Range	IE Type and Reference	Semantics Description	Criticality	Assigned Criticality
Adjustment Allowed						
DCH Indicator For E-DCH- HSDPA Operation	0		9.2.2.67		YES	reject

Condition	Explanation
CodeLen	The IE shall be present if Min UL Channelisation Code length IE
	equals to 4
SlotFormat	The IE shall be present if the DL DPCH Slot Format IE is equal to
	any of the values from 12 to 16.
NotFirstRL	The IE shall be present if the RL is not the first one in the RL
	Information IE.
Diversity mode	The IE shall be present if Diversity Mode IE in UL DPCH Information
	IE is not equal to "none".
InfoHSDSCH	This IE shall be present if HS-DSCH Information IE is present.
EDCHInfo	This IE shall be present if E-DPCH Information IE is present.

Range bound Explanation	
maxnoofRLs	Maximum number of RLs for one UE.
maxnoofMBMS	Maximum number of MBMS bearer services that a UE can join.

9.1.3.2 TDD Message

IE/Group Name	Presence	Range	IE Type and Reference	Semantics Description	Criticality	Assigned Criticality
Message Type	М		9.2.1.40		YES	reject
Transaction ID	M		9.2.1.59		-	Tejeci
SRNC-ID	M		RNC-ID		YES	reject
SKNEID			9.2.1.50		120	reject
S-RNTI	М		9.2.1.53		YES	reject
D-RNTI	0		9.2.1.24		YES	reject
UL Physical Channel	- U	1	0.2.1.21		YES	reject
Information		,			120	reject
>Maximum Number of Timeslots	М		9.2.3.3A	For the UL	_	
>Minimum Spreading Factor	М		9.2.3.4A	For the UL	_	
>Maximum Number of UL	M		9.2.3.3B			
Physical Channels per Timeslot			0.2.0.00			
>Support of 8PSK	0		9.2.3.7H	Applicable to 1.28Mcps TDD only	YES	ignore
DL Physical Channel		1			YES	reject
Information		1				
>Maximum Number of Timeslots	М		9.2.3.3A	For the DL	_	
>Minimum Spreading Factor	М	1	9.2.3.4A	For the DL	_	
>Maximum Number of DL	М		9.2.3.3C		_	
Physical Channels						
>Maximum Number of DL Physical Channels per Timeslot	0		9.2.3.3D		YES	ignore
>Support of 8PSK	0		9.2.3.7H	Applicable to 1.28Mcps TDD only	YES	ignore
Allowed Queuing Time	0		9.2.1.2	TDD only	YES	reject
UL CCTrCH Information		0 <maxno< td=""><td>3.2.1.2</td><td>For DCH</td><td>EACH</td><td>notify</td></maxno<>	3.2.1.2	For DCH	EACH	notify
		ofCCTrCH s>		and USCH	LAON	notiny
>CCTrCH ID	М		9.2.3.2		_	
>TFCS	M		9.2.1.63	For the UL.	_	
>TFCI Coding	M		9.2.3.11		_	
>Puncture Limit	M		9.2.1.46			
>TDD TPC Uplink Step Size	Ö		9.2.3.10a	Mandatory for 1.28Mcps TDD, not applicable to 3.84Mcps TDD	YES	reject
DL CCTrCH Information		0 <maxno ofCCTrCH s></maxno 		For DCH and DSCH	EACH	notify
>CCTrCH ID	М		9.2.3.2		_	
>TFCS	M	1	9.2.1.63	For the DL.	_	
>TFCI Coding	M	1	9.2.3.11		_	
>Puncture Limit	M	1	9.2.1.46			
>TDD TPC Downlink Step Size	M		9.2.3.10		_	
>TPC CCTrCH List		0 <maxno CCTrCHs></maxno 		List of uplink CCTrCH which provide TPC	-	
>>TPC CCTrCH ID	М		CCTrCH ID 9.2.3.2		_	
DCH Information	0		DCH TDD Information		YES	reject

			9.2.3.2A			
DSCH Information	0		DSCH		YES	reject
			TDD			,
			Information			
			9.2.3.3a			
USCH Information	0		9.2.3.15		YES	reject
RL Information		1			YES	reject
>RL ID	М		9.2.1.49		-	
>C-ID	М		9.2.1.6		-	
>Frame Offset	Μ		9.2.1.30		-	
>Special Burst Scheduling	М		9.2.3.7D		-	
>Primary CCPCH RSCP	0		9.2.3.5		_	
>DL Time Slot ISCP Info	0		9.2.3.2D	Applicable to 3.84Mcps TDD only	-	
>DL Time Slot ISCP Info LCR	0		9.2.3.2F	Applicable to 1.28Mcps TDD only	YES	reject
>TSTD Support Indicator	0		9.2.3.13F	Applicable to 1.28Mcps TDD only	YES	ignore
>RL Specific DCH Information	0		9.2.1.49A		YES	ignore
>Delayed Activation	0		9.2.1.19Aa		YES	reject
>UL Synchronisation Parameters LCR		01		Mandatory for 1.28Mcps	YES	reject
				TDD. Not Applicable to 3.84Mcps TDD.		
>>Uplink Synchronisation Step Size	Μ		9.2.3.13J		_	
>>Uplink Synchronisation Frequency	М		9.2.3.131		-	
>Primary CCPCH RSCP Delta	0		9.2.3.5a		YES	ignore
Permanent NAS UE Identity	0		9.2.1.73		YES	ignore
HS-DSCH Information	0		HS-DSCH TDD Information 9.2.3.3aa		YES	reject
HS-PDSCH RL ID	C - InfoHSDS CH		RL ID 9.2.1.49		YES	reject
PDSCH-RL-ID	0		RL ID 9.2.1.49		YES	ignore
MBMS Bearer Service List		0 <maxno ofMBMS></maxno 			GLOBAL	notify
>TMGI	М		9.2.1.80		—	

Condition	Explanation
InfoHSDSCH	This IE shall be present if HS-DSCH Information IE is present.

Range bound	Explanation
maxnoofCCTrCHs	Maximum number of CCTrCH for one UE.
maxnoofMBMS	Maximum number of MBMS bearer services that a UE can join.

9.1.4 RADIO LINK SETUP RESPONSE

9.1.4.1 FDD Message

IE/Group Name	Presence	Range	IE Type and Reference	Semantics Description	Criticality	Assigned Criticality
Message Type	М		9.2.1.40		YES	reject
Transaction ID	M		9.2.1.59		-	10,000
D-RNTI	0		9.2.1.24		YES	ignore
CN PS Domain Identifier	0		9.2.1.12		YES	ignore
CN CS Domain Identifier	0		9.2.1.11		YES	ignore
RL Information Response		1 <maxno ofRLs></maxno 	0.2.111		EACH	ignore
>RL ID	M		9.2.1.49		_	
>RL Set ID	M		9.2.2.35		_	
>URA Information	0		9.2.1.70B		_	
>SAI	M		9.2.1.52		_	
>Cell GAI	0		9.2.1.5A			
>UTRAN Access Point	0		9.2.1.70A		_	
Position					_	
>Received Total Wide Band Power	М		9.2.2.35A		—	
>Not Used	0		NULL		-	
>DL Code Information	М		FDD DL Code Information 9.2.2.14A		_	
>CHOICE Diversity	М		5.2.2.14/(-	
Indication		1				
>>Combining					_	
>>>RL ID	M		9.2.1.49	Reference RL ID for the combining	-	
>>>DCH Information Response	0		9.2.1.16A		YES	ignore
>>>E-DCH FDD Information Response	0		9.2.2.4C		YES	ignore
>>Non Combining or First RL					_	
>>>DCH Information Response	М		9.2.1.16A		_	
>>>E-DCH FDD Information Response	0		9.2.2.4C		YES	ignore
>SSDT Support Indicator	М	1	9.2.2.43		_	
>Maximum Uplink SIR	M		Uplink SIR 9.2.1.69		_	
>Minimum Uplink SIR	М		Uplink SIR 9.2.1.69		_	
>Closed Loop Timing Adjustment Mode	0		9.2.2.3A		_	
>Maximum Allowed UL Tx Power	М		9.2.1.35		-	
>Maximum DL TX Power	М		DL Power 9.2.1.21A		-	
>Minimum DL TX Power	М		DL Power 9.2.1.21A		-	
>Primary Scrambling Code	0	1	9.2.1.45		_	
>UL UARFCN	0		UARFCN 9.2.1.66	Corresponds to Nu in ref. [6]	_	
>DL UARFCN	0		UARFCN 9.2.1.66	Corresponds to Nd in ref. [6]	-	
>Primary CPICH Power	М		9.2.1.44		_	
>Not Used	0		NULL		_	

IE/Group Name	Presence	Range	IE Type and Reference	Semantics Description	Criticality	Assigned Criticality
>Neighbouring UMTS Cell Information	0		9.2.1.41A		-	
>Neighbouring GSM Cell Information	0		9.2.1.41C		-	
>PC Preamble	Μ		9.2.2.27a		_	
>SRB Delay	М		9.2.2.39A		-	
>Cell GA Additional Shapes	0		9.2.1.5B		YES	ignore
>DL Power Balancing Activation Indicator	0		9.2.2.10B		YES	ignore
>HCS Prio	0		9.2.1.30N		YES	ignore
>Primary CPICH Usage For Channel Estimation	0		9.2.2.32A		YES	ignore
>Secondary CPICH Information	0		9.2.2.38A		YES	ignore
>E-DCH RL Set ID	0		RL Set ID 9.2.2.35		YES	ignore
>E-DCH FDD DL Control Channel Information	0		9.2.2.4D		YES	ignore
>Active MBMS Bearer Service List		0 <maxno ofActiveM BMS></maxno 			GLOBAL	ignore
>>TMGI	М		9.2.1.80		_	
>>Transmission Mode	0		9.2.1.81		_	
>>Preferred Frequency Layer	0		UARFCN 9.2.1.66		_	
>Initial DL DPCH Timing Adjustment	0		DL DPCH Timing Adjustment 9.2.2.9A		YES	ignore
Uplink SIR Target	0		Uplink SIR 9.2.1.69		YES	ignore
Criticality Diagnostics	0		9.2.1.13		YES	ignore
HS-DSCH-RNTI	0		9.2.1.30P		YES	ignore
HS-DSCH Information Response	0		HS-DSCH FDD Information Response 9.2.2.19b		YES	ignore

Range bound	Explanation
maxnoofRLs	Maximum number of RLs for one UE.
maxnoofActiveMBMS	Maximum number of MBMS bearer services that are active in parallel.

9.1.4.2 TDD Message

IE/Group Name	Presence	Range	IE Type and	Semantics Description	Criticality	Assigned Criticality
			Reference			
Message Type	М		9.2.1.40		YES	reject
Transaction ID	М		9.2.1.59		-	
D-RNTI	0		9.2.1.24		YES	ignore
CN PS Domain Identifier	0		9.2.1.12		YES	ignore
CN CS Domain Identifier	0		9.2.1.11		YES	ignore
RL Information Response		01		Mandatory for 3.84Mcps TDD , not applicable to 1.28Mcps TDD	YES	ignore
>RL ID	М		9.2.1.49		_	
>URA Information	0		9.2.1.70B		-	
>SAI	Μ		9.2.1.52		_	
>Cell GAI	0		9.2.1.5A		-	
>UTRAN Access Point Position	0		9.2.1.70A		-	
>UL Time Slot ISCP Info	М		9.2.3.13D		_	
>Maximum Uplink SIR	M		Uplink SIR 9.2.1.69		-	
>Minimum Uplink SIR	М		Uplink SIR 9.2.1.69		-	
>Maximum Allowed UL Tx Power	М		9.2.1.35		Ι	
>Maximum DL TX Power	М		DL Power 9.2.1.21A		_	
>Minimum DL TX Power	М		DL Power 9.2.1.21A		-	
>UARFCN	0		UARFCN 9.2.1.66	Corresponds to Nt in ref. [7]	-	
>Cell Parameter ID	0		9.2.1.8		_	
>Sync Case	0		9.2.1.54		_	
>SCH Time Slot	C-Case2		9.2.1.51		_	
>SCTD Indicator	0		9.2.1.78			
>PCCPCH Power		-				
	M		9.2.1.43			
>Timing Advance Applied	M		9.2.3.12A		_	
>Alpha Value	M		9.2.3.a		_	
>UL PhysCH SF Variation	М		9.2.3.13B		_	
>Synchronisation Configuration	М		9.2.3.7E		_	
>Secondary CCPCH Info TDD	0		9.2.3.7B		_	
>UL CCTrCH Information		0 <maxno ofCCTrCH s></maxno 		For DCH	GLOBAL	ignore
>>CCTrCH ID	М		9.2.3.2		-	
>>UL DPCH Information		01			YES	ignore
>>>Repetition Period	М	1	9.2.3.7			
>>>Repetition Length	M		9.2.3.6			
>>>TDD DPCH Offset	M	1	9.2.3.8A			
>>>UL Timeslot Information	M		9.2.3.13C		_	
>>Uplink SIR Target CCTrCH	0		Uplink SIR 9.2.1.69		YES	ignore
0011011		0	3.2.1.03	For DCH	GLOBAL	ignore
>DL CCTrCH Information		0 <maxno ofCCTrCH</maxno 				-
>DL CCTrCH Information	DA	ofCCTrCH s>	0.2.2.2			-
	M	ofCCTrCH	9.2.3.2		 YES	ignore

IE/Group Name	Presence	Range	IE Type	Semantics	Criticality	Assigned
			and Reference	Description		Criticality
>>>Repetition Length	М		9.2.3.6		_	
>>>TDD DPCH Offset	M		9.2.3.8A		_	
>>>DL Timeslot	M		9.2.3.2C			
Information						
>>CCTrCH Maximum DL TX Power	0		DL Power 9.2.1.21A	Maximum allowed power on DPCH	YES	ignore
>>CCTrCH Minimum DL TX Power	0		DL Power 9.2.1.21A	Minimum allowed power on DPCH	YES	ignore
>DCH Information Response	0		9.2.1.16A		YES	ignore
>DSCH Information	_	0			GLOBAL	ignore
Response		<maxnoof DSCHs></maxnoof 				3
>>DSCH ID	М		9.2.3.3ae		_	
>>DSCH Flow Control Information	М		9.2.3.3ag		_	
>>Binding ID	0		9.2.1.3		_	
>>Transport Layer Address	0		9.2.1.62		_	
>>Transport Format Management	М		9.2.3.13		_	
>USCH Information		0			GLOBAL	ignore
Response		<maxnoof USCHs></maxnoof 				-
>>USCH ID	М		9.2.3.14		-	
>>Binding ID	0		9.2.1.3		-	
>>Transport Layer Address	0		9.2.1.62		_	
>>Transport Format Management	М		9.2.3.13		_	
>Neighbouring UMTS Cell Information	0		9.2.1.41A		_	
>Neighbouring GSM Cell Information	0		9.2.1.41C		_	
>Cell GA Additional Shapes	0		9.2.1.5B		YES	ignore
>HCS Prio	0		9.2.1.30N		YES	ignore
>Time Slot for SCH	C-Case1		Time Slot 9.2.1.56		YES	ignore
Uplink SIR Target	М		Uplink SIR 9.2.1.69		YES	ignore
Criticality Diagnostics	0		9.2.1.13		YES	ignore
RL Information Response LCR		01		Mandatory for 1.28Mcps TDD, not applicable to 1.28Mcps TDD	YES	ignore
>RL ID	М		9.2.1.49		_	
>URA Information	М		9.2.1.70B		-	
>SAI	М		9.2.1.52		-	
>Cell GAI	0	<u>_</u>	9.2.1.5A		–	<u>_</u>
>UTRAN Access Point Position	0		9.2.1.70A		-	
>UL Time Slot ISCP Info LCR	М		9.2.3.13H		_	
>Maximum Uplink SIR	М		Uplink SIR 9.2.1.69		_	
>Minimum Uplink SIR	М		Uplink SIR 9.2.1.69		_	
>Maximum Allowed UL Tx Power	М		9.2.1.35		_	
>Maximum DL TX Power	М		DL Power		—	

IE/Group Name	Presence	Range	IE Type and	Semantics Description	Criticality	Assigned Criticality
			Reference			
			9.2.1.21A			
>Minimum DL TX Power	М		DL Power		_	
			9.2.1.21A			
>UARFCN	0		UARFCN	Corresponds	-	
			9.2.1.66	to Nt in ref. [7]		
>Cell Parameter ID	0		9.2.1.8	1.1	_	
>SCTD Indicator	0		9.2.1.78		_	
>PCCPCH Power	M		9.2.1.43		_	
>Alpha Value	M		9.2.3.a		_	
>UL PhysCH SF Variation	M		9.2.3.13B		_	
>Synchronisation	M		9.2.3.7E		_	
Configuration			01210112			
>Secondary CCPCH Info	0		9.2.3.7F		_	
TDD LCR >UL CCTrCH Information		0		E DOLL		·
LCR		0 <maxno ofCCTrCH sLCR></maxno 		For DCH	GLOBAL	ignore
>>CCTrCH ID	М	320172	9.2.3.2			
>>UL DPCH Information	IVI	01	9.2.3.2		 YES	ianoro
>>UL DPCH Information		01			1E2	ignore
>>>Repetition Period	М		9.2.3.7		_	
>>>Repetition Length	M		9.2.3.6		_	
>>>TDD DPCH Offset	M		9.2.3.8A		_	
>>>UL Timeslot	M		9.2.3.13G		_	
Information LCR	101		0.2.0.100			
>>Uplink SIR Target	0		Uplink SIR		YES	ignore
CCTrCH	0		9.2.1.69		120	ignore
>DL CCTrCH Information		0 <maxno< td=""><td>3.2.1.03</td><td>For DCH</td><td>GLOBAL</td><td>ignore</td></maxno<>	3.2.1.03	For DCH	GLOBAL	ignore
LCR		ofCCTrCH sLCR>		TOPDOIN	OLODAL	ignore
>>CCTrCH ID	М	320172	9.2.3.2			
>>DL DPCH Information	IVI	01	9.2.3.2		YES	ignoro
LCR		01			TL5	ignore
>>>Repetition Period	М		9.2.3.7		_	
>>>Repetition Length	M		9.2.3.6			
>>>TDD DPCH Offset	M		9.2.3.8A			
>>>DL Timeslot	M		9.2.3.2E			
Information LCR	IVI		9.2.3.2L			
>>>TSTD Indicator	М		9.2.3.13E			
>DCH Information Response	0		9.2.1.16A		YES	ignoro
>DSCH Information	0	0	9.2.1.10A		GLOBAL	ignore ignore
Response LCR		o <maxnoof DSCHsLC R></maxnoof 			GLOBAL	ignore
>>DSCH ID	М		9.2.3.3ae		_	
>>DSCH Flow Control	M	1	9.2.3.3ag		_	
Information			0.2.0.0dg			
>>Binding ID	0	1	9.2.1.3		_	
>>Transport Layer Address	0	1	9.2.1.62			
>>Transport Format	<u> </u>		9.2.3.13		_	
Management			0.2.0.10			
>USCH Information		0			GLOBAL	ignore
Response LCR		<pre><maxnoof r="" uschslc=""></maxnoof></pre>			GEODINE	ignore
>>USCH ID	М		9.2.3.14		-	
>>Binding ID	0		9.2.1.3		Ι	
>>Transport Layer	0		9.2.1.62		_	
Address		1	I	+		
Address >>Transport Format Management	М		9.2.3.13		-	

IE/Group Name	Presence	Range	IE Type and Reference	Semantics Description	Criticality	Assigned Criticality
>Neighbouring GSM Cell Information	0		9.2.1.41C		-	
>HCS Prio	0		9.2.1.30N		YES	ignore
>Cell GA Additional Shapes	0		9.2.1.5B		YES	ignore
>Uplink Timing Advance Control LCR	М		9.2.3.13K		YES	ignore
HS-DSCH-RNTI	0		9.2.1.30P		YES	ignore
HS-DSCH Information Response	0		HS-DSCH TDD Information Response 9.2.3.3ab		YES	ignore
DSCH-RNTI	0		9.2.3.3ah		YES	ignore
Active MBMS Bearer Service List		0 <maxno ofActiveM BMS></maxno 			GLOBAL	ignore
>TMGI	Μ		9.2.1.80		_	
>Transmission Mode	0		9.2.1.81		_	
>Preferred Frequency Layer	0		UARFCN 9.2.1.66		-	

Condition	Explanation
Case2	The IE shall be present if Sync Case IE is equal to "Case2'.
Case1	This IE shall be present if Sync Case IE is equal to "Case1".

Range bound	Explanation
maxnoofDSCHs	Maximum number of DSCHs for one UE for 3.84Mcps TDD.
maxnoofUSCHs	Maximum number of USCHs for one UE for 3.84Mcps TDD.
maxnoofCCTrCHs	Maximum number of CCTrCH for one UE for 3.84Mcps TDD.
maxnoofDSCHsLCR	Maximum number of DSCHs for one UE for 1.28Mcps TDD.
maxnoofUSCHsLCR	Maximum number of USCHs for one UE for 1.28Mcps TDD.
maxnoofCCTrCHsLCR	Maximum number of CCTrCH for one UE for 1.28Mcps TDD.
maxnoofActiveMBMS	Maximum number of MBMS bearer services that are active in
	parallel.

9.1.5 RADIO LINK SETUP FAILURE

9.1.5.1 FDD Message

IE/Group Name	Presence	Range	IE Type and	Semantics Description	Criticality	Assigned Criticality
			Reference			••••••
Message Type	М		9.2.1.40		YES	reject
Transaction ID	М		9.2.1.59		_	· · ·
D-RNTI	0		9.2.1.24		YES	ignore
CN PS Domain Identifier	0		9.2.1.12		YES	ignore
CN CS Domain Identifier	Ō		9.2.1.11		YES	ignore
CHOICE Cause Level	M		0.2		YES	ignore
>General					-	ignore
>>Cause	М		9.2.1.5		_	
>RL Specific			0.2.110		_	
>>Unsuccessful RL		1 <maxno< td=""><td></td><td></td><td>EACH</td><td>ignore</td></maxno<>			EACH	ignore
Information Response		ofRLs>			LAON	ignore
>>>RL ID	м	0111232	9.2.1.49			
	M		9.2.1.49		_	
>>>Cause >>Successful RL	IVI	0 <maxno< td=""><td>9.2.1.5</td><td></td><td></td><td>innana</td></maxno<>	9.2.1.5			innana
					EACH	ignore
Information Response		ofRLs-1>	0.0.4.40			
>>>RL ID	M		9.2.1.49		_	
>>>RL Set ID	M	ł	9.2.2.35		_	
>>>URA Information	0	l	9.2.1.70B		_	
>>>SAI	M	ļ	9.2.1.52		_	
>>>Cell GAI	0		9.2.1.5A		-	
>>>UTRAN Access Point Position	0		9.2.1.70A		_	
>>>Received Total Wide Band Power	М		9.2.2.35A		_	
>>>Not Used	0		NULL		_	
>>>DL Code Information	M		FDD DL		_	
			Code Information			
			9.2.2.14A			
>>>CHOICE Diversity Indication	М				-	
>>>Combining					_	
>>>>RL ID	Μ		9.2.1.49	Reference RL ID for the combining	-	
>>>>DCH	0		9.2.1.16A		YES	ignore
Information Response		ł				
>>>>E-DCH FDD Information Response	0		9.2.2.4C		YES	ignore
>>>>Non Combining or First RL					_	
>>>>DCH Information Response	М		9.2.1.16A		-	
>>>>E-DCH FDD Information Response	0		9.2.2.4C		YES	ignore
>>>SSDT Support Indicator	М		9.2.2.43		_	
>>>Maximum Uplink SIR	М		Uplink SIR 9.2.1.69		_	
>>>Minimum Uplink SIR	М		Uplink SIR 9.2.1.69		_	
>>>Closed Loop Timing Adjustment Mode	0		9.2.2.3A		_	
>>Maximum Allowed UL Tx Power	М		9.2.1.35		_	
>>>Maximum DL TX Power	М		DL Power 9.2.1.21A		_	
>>>Minimum DL TX	М	1	DL Power			

IE/Group Name	Presence	Range	IE Type and	Semantics Description	Criticality	Assigned Criticality
			Reference	Description		Griticality
Power			9.2.1.21A			
>>>Primary CPICH Power	М		9.2.1.44		-	
>>>Primary Scrambling Code	0		9.2.1.45		-	
>>>UL UARFCN	0		UARFCN 9.2.1.66	Corresponds to Nu in ref. [6]	_	
>>>DL UARFCN	0		UARFCN 9.2.1.66	Corresponds to Nd in ref. [6]	_	
>>>Not Used	0		NULL		-	
>>Neighbouring UMTS Cell Information	0		9.2.1.41A		_	
>>>Neighbouring GSM Cell Information	0		9.2.1.41C		-	
>>>PC Preamble	М	ļ	9.2.2.27a		_	
>>>SRB Delay	Μ	1	9.2.2.39A		_	
>>>Cell GA Additional Shapes	0		9.2.1.5B		YES	ignore
>>>DL Power Balancing Activation Indicator	0		9.2.2.10B		YES	ignore
>>>HCS Prio	0		9.2.1.30N		YES	ignore
>>>Primary CPICH Usage For Channel Estimation	0		9.2.2.32A		YES	ignore
>>>Secondary CPICH Information	0		9.2.2.38A		YES	ignore
>>>E-DCH RL Set ID	0		RL Set ID 9.2.2.35		YES	ignore
>>>E-DCH FDD DL Control Channel Information	0		9.2.2.4D		YES	ignore
>>>Active MBMS Bearer Service List		0 <maxno ofActiveM BMS></maxno 			GLOBAL	ignore
>>>>TMGI	М		9.2.1.80		-	
>>>>Transmission Mode	0		9.2.1.81		_	
>>>Preferred Frequency Layer	0		UARFCN 9.2.1.66		_	
>>>Initial DL DPCH Timing Adjustment	0		DL DPCH Timing Adjustment 9.2.2.9A		YES	ignore
>>HS-DSCH-RNTI	0	1	9.2.1.30P		YES	ignore
>>HS-DSCH Information Response	0		HS-DSCH FDD Information Response 9.2.2.19b		YES	ignore
Uplink SIR Target	0		Uplink SIR 9.2.1.69		YES	ignore
Criticality Diagnostics	0	1	9.2.1.13		YES	ignore

Explanation
Maximum number of RLs for one UE.
Maximum number of MBMS bearer services that are active in parallel.

9.1.5.2 TDD Message

IE/Group Name	Presence	Range	IE Type and Reference	Semantics Description	Criticality	Assigned Criticality
Message Type	М		9.2.1.40		YES	reject
Transaction ID	М		9.2.1.59		-	
CHOICE Cause Level	М				YES	ignore
>General					-	
>>Cause	М		9.2.1.5		-	
>RL Specific					-	
>>Unsuccessful RL Information Response		1			YES	ignore
>>>RL ID	М		9.2.1.49		_	
>>>Cause	М		9.2.1.5		_	
Criticality Diagnostics	0		9.2.1.13		YES	ignore

9.1.6 RADIO LINK ADDITION REQUEST

9.1.6.1 FDD Message

IE/Group Name	Presence	Range	IE Type and Reference	Semantics Description	Criticality	Assigned Criticality
Message Type	Μ		9.2.1.40		YES	reject
Transaction ID	М		9.2.1.59		_	
Uplink SIR Target	M		Uplink SIR 9.2.1.69		YES	reject
RL Information		1 <maxn oofRLs- 1></maxn 			EACH	notify
>RL ID	М		9.2.1.49		-	
>C-ID	М		9.2.1.6		_	
>Frame Offset	М		9.2.1.30		-	
>Chip Offset	М		9.2.2.1		-	
>Diversity Control Field	М		9.2.1.20		-	
>Primary CPICH Ec/No	0		9.2.2.32		-	
>Not Used	0		NULL		-	
>Transmit Diversity Indicator	0		9.2.2.48		_	
>DL Reference Power	0		DL Power 9.2.1.21A	Power on DPCH or on F-DPCH	YES	ignore
>Enhanced Primary CPICH Ec/No	0		9.2.2.131		YES	ignore
>RL Specific DCH Information	0		9.2.1.49A		YES	ignore
>Delayed Activation	0		9.2.1.19Aa		YES	reject
>RL specific E-DCH Information	0		9.2.2.35a		YES	reject
>E-DCH RL Indication	0		9.2.2.4E		YES	reject
>Synchronisation Indicator	0		9.2.2.45A		YES	ignore
Active Pattern Sequence Information	0		9.2.2A 9.2.2.12A	Either all the already active Transmissio n Gap Sequence(s) are addressed (Transmissio n Gap Pattern sequence shall overlap with the existing one) or none of the transmission gap sequences is activated.	YES	reject
Permanent NAS UE Identity	0	1	9.2.1.73		YES	ignore
Serving E-DCH RL	0	1	9.2.2.38C		YES	reject
Initial DL DPCH Timing Adjustment Allowed	0		9.2.2.21b		YES	ignore
HS-DSCH Serving Cell Change Information	0		9.2.2.19f		YES	reject
Serving Cell Change CFN	0		CFN 9.2.1.9		YES	reject
E-DPCH Information		01			YES	reject
>Maximum Set of E-	М	1	9.2.2.24e	1		

DPDCHs				
>Puncture Limit	М	9.2.1.46	_	
>E-TFCS Information	М	9.2.2.4G	_	
>E-TTI	М	9.2.2.4J	_	
>E-DPCCH Power Offset	Μ	9.2.2.4K	_	
>E-RGCH 2-Index-Step	М	9.2.2.64	_	
Threshold				
>E-RGCH 3-Index-Step	М	9.2.2.65	_	
Threshold				
>HARQ Info for E-DCH	Μ	9.2.2.66	—	
>HS-DSCH Configured	М	9.2.2.19C	YES	reject
Indicator				
E-DCH FDD Information	C-	9.2.2.4B	YES	reject
	EDCHInfo			

Condition	Explanation
EDCHInfo	This IE shall be present if E-DPCH Information IE is present.

Range bound	Explanation
maxnoofRLs	Maximum number of radio links for one UE.

9.1.6.2 TDD Message

IE/Group Name	Presence	Range	IE Type and	Semantics Description	Criticality	Assigned Criticality
			Reference	-		_
Message Type	M		9.2.1.40		YES	reject
Transaction ID	Μ		9.2.1.59		_	
RL Information		1			YES	reject
>RL ID	М		9.2.1.49		_	
>C-ID	М		9.2.1.6		_	
>Frame Offset	Μ		9.2.1.30		-	
>Diversity Control Field	Μ		9.2.1.20		_	
>Primary CCPCH RSCP	0		9.2.3.5		_	
>DL Time Slot ISCP Info	0		9.2.3.2D	Applicable to 3.84Mcps TDD only	-	
>DL Time Slot ISCP Info LCR	0		9.2.3.2F	Applicable to 1.28Mcps TDD only	YES	reject
>RL Specific DCH Information	0		9.2.1.49A		YES	ignore
>Delayed Activation	0		9.2.1.19Aa		YES	reject
>UL Synchronisation Parameters LCR		01		Mandatory for 1.28Mcps TDD. Not Applicable to 3.84Mcps TDD.	YES	reject
>>Uplink Synchronisation Step Size	М		9.2.3.13J		-	
>>Uplink Synchronisation Frequency	М		9.2.3.131		-	
> Primary CCPCH RSCP Delta	0		9.2.3.5a		YES	ignore
Permanent NAS UE Identity	0		9.2.1.73		YES	ignore
UL CCTrCH Information		0< maxno ofCCTr CHs >			EACH	notify
>CCTrCH ID	M		9.2.3.2		_	
>TDD TPC Uplink Step Size	0		9.2.3.10a	Applicable to 1.28Mcps TDD only	-	
DL CCTrCH Information		0< maxno ofCCTr CHs >			EACH	notify
>CCTrCH ID	М		9.2.3.2		_	
>TDD TPC Downlink Step Size	0		9.2.3.10		_	
HS-DSCH Information	0		HS-DSCH TDD Information 9.2.3.3aa		YES	reject
HS-PDSCH RL ID	0		RL ID 9.2.1.49		YES	reject

Range bound	Explanation
maxnoofCCTrCHs	Maximum number of CCTrCH for one UE.

9.1.7 RADIO LINK ADDITION RESPONSE

9.1.7.1 FDD Message

IE/Group Name	Presence	Range	IE Type and Reference	Semantics Description	Criticality	Assigned Criticality
Message Type	Μ		9.2.1.40		YES	reject
Transaction ID	М		9.2.1.59		-	
RL Information Response		1 <maxnoof RLs-1></maxnoof 			EACH	ignore
>RL ID	М		9.2.1.49		-	
>RL Set ID	М		9.2.2.35		—	
>URA Information	0		9.2.1.70B		_	
>SAI	М		9.2.1.52		_	
>Cell GAI	0		9.2.1.5A		_	
>UTRAN Access Point Position	0		9.2.1.70A		_	
>Received Total Wide Band Power	М		9.2.2.35A		_	
>Not Used	0		NULL		—	
>DL Code Information	Μ		FDD DL Code Information 9.2.2.14A		YES	ignore
>CHOICE Diversity Indication	М				_	
>>Combining					-	
>>>RL ID	М		9.2.1.49	Reference RL ID	_	
>>>DCH Information Response	0		9.2.1.16A		YES	ignore
>>>E-DCH FDD Information Response	0		9.2.2.4C		YES	ignore
>>Non Combining					_	
>>>DCH Information Response	M		9.2.1.16A		-	
>>>E-DCH FDD Information Response	0		9.2.2.4C		YES	ignore
>SSDT Support Indicator	М		9.2.2.43		-	
>Minimum Uplink SIR	М		Uplink SIR 9.2.1.69		_	
>Maximum Uplink SIR	М		Uplink SIR 9.2.1.69		_	
>Closed Loop Timing Adjustment Mode	0		9.2.2.3A		-	
>Maximum Allowed UL Tx Power	М		9.2.1.35		-	
>Maximum DL TX Power	М		DL Power 9.2.1.21A		-	
>Minimum DL TX Power	М		DL Power 9.2.1.21A		-	
>Neighbouring UMTS Cell Information	0		9.2.1.41A		_	
>Neighbouring GSM Cell Information	0		9.2.1.41C		-	
>PC Preamble	М	1	9.2.2.27a		_	
>SRB Delay	М		9.2.2.39A		_	
>Primary CPICH Power	М		9.2.1.44		_	
>Cell GA Additional Shapes	0		9.2.1.5B		YES	ignore
>DL Power Balancing Activation Indicator	0		9.2.2.10B		YES	ignore
>HCS Prio	0		9.2.1.30N		YES	ignore
>E-DCH RL Set ID	0		RL Set ID		YES	ignore

IE/Group Name	Presence	Range	IE Type and Reference	Semantics Description	Criticality	Assigned Criticality
			9.2.2.35			
>E-DCH FDD DL Control Channel Information	0		9.2.2.4D		YES	ignore
>Active MBMS Bearer Service List		0 <maxnoof ActiveMBM S></maxnoof 			GLOBAL	ignore
>>TMGI	М		9.2.1.80		-	
>>Transmission Mode	0		9.2.1.81		-	
>>Preferred Frequency Layer	0		UARFCN 9.2.1.66		-	
>Initial DL DPCH Timing Adjustment	0		DL DPCH Timing Adjustment 9.2.2.9.A		YES	ignore
Criticality Diagnostics	0		9.2.1.13		YES	ignore
HS-DSCH Serving Cell Change Information Response	0		9.2.2.19g		YES	ignore
E-DCH Serving Cell Change Information Response	0		9.2.2.19h		YES	ignore
MAC-hs Reset Indicator	0		9.2.1.34B		YES	ignore

Range bound	Explanation
maxnoofRLs	Maximum number of radio links for one UE.
maxnoofActiveMBMS	Maximum number of MBMS bearer services that are active in parallel.

9.1.7.2 TDD Message

IE/Group Name	Presence	Range	IE Type and	Semantics Description	Criticality	Assigned Criticality
	M		Reference 9.2.1.40		YES	raia at
Message Type Transaction ID	M		9.2.1.40		TES	reject
RL Information Response		01		Mandatory for 3.84Mcps TDD, not applicable to 1.28Mcps TDD	YES	ignore
>RL ID	М		9.2.1.49		-	
>URA Information	0		9.2.1.70B		-	
>SAI	Μ		9.2.1.52		I	
>Cell GAI	0		9.2.1.5A		-	
>UTRAN Access Point Position	0		9.2.1.70A		-	
>UL Time Slot ISCP Info	М		9.2.3.13D		-	
>Minimum Uplink SIR	М		Uplink SIR 9.2.1.69		-	
>Maximum Uplink SIR	М		Uplink SIR 9.2.1.69		_	
>Maximum Allowed UL Tx Power	М		9.2.1.35		_	
>Maximum DL TX Power	М		DL Power 9.2.1.21A		-	
>Minimum DL TX Power	М		DL Power 9.2.1.21A		-	
>PCCPCH Power	М		9.2.1.43		_	
>Timing Advance Applied	M		9.2.3.12A		_	
>Alpha Value	M		9.2.3.a			
>UL PhysCH SF Variation	M		9.2.3.13B		_	
>Synchronisation Configuration	M		9.2.3.7E		-	
>Secondary CCPCH Info TDD	0		9.2.3.7B		-	
>UL CCTrCH Information		0 <maxnoof CCTrCHs></maxnoof 		For DCH	GLOBAL	ignore
>>CCTrCH ID	М	001101107	9.2.3.2			
>>UL DPCH		01	0.2.0.2		YES	ignore
Information		07			120	ignore
>>>Repetition Period	М		9.2.3.7		_	
>>>Repetition Length	M		9.2.3.6		_	
>>>TDD DPCH Offset	M		9.2.3.8A		_	
>>>UL Timeslot Information	M		9.2.3.13C		-	
>DL CCTrCH Information		0 <maxnoof CCTrCHs></maxnoof 		For DCH	GLOBAL	ignore
>>CCTrCH ID	М		9.2.3.2		_	
>>DL DPCH Information		01			YES	ignore
>>>Repetition Period	М		9.2.3.7		_	
>>>Repetition Length	M		9.2.3.6		_	
>>>TDD DPCH Offset	M		9.2.3.8A		_	
>>>DL Timeslot Information	M		9.2.3.2C		_	
>>CCTrCH Maximum DL TX Power	0		DL Power 9.2.1.21A	Maximum allowed power on DPCH	YES	ignore
>>CCTrCH Minimum DL TX Power	0		DL Power 9.2.1.21A	Minimum allowed power on DPCH	YES	ignore

>>>CHOLE Diversity M >>>ChOLE Diversity M >>>>Combining >>>>>DCH M 9.2.1.49 Reference >>>>DCH O 9.2.1.16A YES ignore hidromation Response >>>>DCH O 9.2.1.16A Nearon Combining >>>DCH Information 0 Nearon Combining >>>DSCH Information 0 >>DSCH Information 0	IE/Group Name	Presence	Range	IE Type and Reference	Semantics Description	Criticality	Assigned Criticality
>>CHOICE Diversity M - - >>>SCombining - - - >>>>Combining 0 9.2.1.49 Reference RL - >>>>DOC Response 0 9.2.1.16A YES ignore >>>>Non Combining - - - - >>>>Non Combining 0 9.2.1.16A - - Information M 9.2.1.16A - - Information M 9.2.1.16A - - >>>DSCH M 9.2.1.16A - - >>>Socons 0 - - - >>>Scoons 0 - - - >>>Sconsore 0 - - - >>>Schon Combining - - - -	>DCH Information		01			_	
>>>>RL ID M 9.2.1.49 Reference RL >>>>>>>>>>>>>>>DCH O 9.2.1.16A YES ignore response 9.2.1.16A >>>>>>>>>>>>>>>>>>>>>>>>>>>>>>>>	Indication	М				-	
>>>DCH O 9.2.1.16A YES ignore >>>Non Combining 9.2.1.16A - - - >>>>Non Combining 9.2.1.16A - - - >>>DCH M 9.2.1.16A - - - >>DSCH Information Response 0 - - - - >>DSCH ID M 9.2.3.38 - - - - - >>>DSCH ID M 9.2.3.38 - <td></td> <td></td> <td></td> <td></td> <td></td> <td>_</td> <td></td>						_	
Information Response M 9.2.1.16A - >>>>Non Combining 0 - - Response 0 - - >DSCH Information Response 0 GLOBAL ignore >>DSCH Information Response 0 - - >>DSCH Information Response 0 - - >>DSCH Information Information M 9.2.3.3ae - >>>DSCH IC Dow Control Information 9.2.3.3ae - - >>>Shan Combining 0 - - - >>>Non Combining 0 - - - >>>>Non Combining 0 - - - >>>>Non Combining 0 - - - >>>SUSCH ID formation 0 - - - >>>Stransport Format M 9.2.3.14 - - >>>Stransport Format M 9.2.1.3 - - >>>Stransport Format M 9.2.1.3 - <td></td> <td>М</td> <td></td> <td>9.2.1.49</td> <td></td> <td>-</td> <td></td>		М		9.2.1.49		-	
>>>DCH M 9.2.1.16A - Information Response 0 cmaxnool DSCH Information 0 cmaxnool DSCHS GLOBAL ignore >>DSCH ID M 9.2.3.3a - - >>DSCH Format M 9.2.3.3a - - >>DSCH For Control Information M 9.2.3.3a - - >>DSCH Flow Control Information M 9.2.3.3ag - - >>DSCH Information M 9.2.1.3 - - >>>Non Combining - - - - >>>Swellinding ID O 9.2.1.62 - - Layer Address - - - - >USCH Information 0 - - - >USCH Information 0 - - - >SUSCH Information 0 - - - >USCH Information 0 9.2.3.13 - - >>VSCH Information 9.2.1.3 - -	Information Response	0		9.2.1.16A		YES	ignore
Response cmaxnoof DSCHs> maxnoof DSCHs> maxnoof DSCHs> maxnoof DSCHs maxnoof D	>>>>DCH Information	M		9.2.1.16A			
>>Transport Format Management M 9.2.3.13 >>>DSCH Flow Control Information M 9.2.3.3ag Information 0 9.2.3.3ag >>>Non Combining 0 9.2.1.3 >>>>Binding ID 0 9.2.1.3 >>>>Transport 0 9.2.1.62 >>>>>Transport 0 9.2.1.62 >USCH Information 0 >>>systransport Format M 9.2.3.14 >>>Transport Format M 9.2.3.13 Management 9.2.3.13 >>>Transport Format M 9.2.3.13 Management 9.2.3.13 >>>Totonsport Format M 9.2.3.13 >>>Tansport Format M 9.2.1.3 >>>Non Combining - - - >>>Non Combining - - - >>>Navin Co			<maxnoof< td=""><td></td><td></td><td>GLOBAL</td><td>ignore</td></maxnoof<>			GLOBAL	ignore
Management Analysis >>DSCH Flow Control M 9.2.3.3ag - Information 9.2.3.3ag - - >>>Non Combining 0 9.2.1.3 - >>>>Binding ID 0 9.2.1.3 - >>>>Sinderses 0 9.2.1.62 - Layer Address - - - >USCH Information 0 - - Response - - - VUSCHID M 9.2.3.14 - >>>Transport Format M 9.2.3.13 - Management 9.2.3.13 - - >>>Non Combining - - - >>>Non Combining - - - >>>>Non Combining - - - >>>>Non Combining - - - >>>>Non Combining - - - >>>>>>>>>>>>>>>>>>>>>>>>>>>>						Ι	
Information O - >>>CHOICE Diversity 0 - - >>>Non Combining - - - >>>>Stransport 0 9.2.1.3 - >>>>Stransport 0 9.2.1.62 - Layer Address - - - >USCH Information 0 - - Response - - - >>USCH Information 0 - - >>USCH Information 0 - - Management 9.2.3.14 - - >>SUSCH Informating 9.2.3.13 - - >>>SUSCH OC Enversity 0 - - Indication 9.2.1.3 - - >>>>Non Combining 9.2.1.3 - - >>>>Non Combining 9.2.1.41A - - >>>>>Non Combining 9.2.1.41A - - >>>>>>>>>>>>>>>>>>>>>>>>>>>>	Management			9.2.3.13		Ι	
Indication - >>>Non Combining - >>>>Binding ID 0 9.2.1.3 - >>>>>Transport 0 9.2.1.62 - >USCH Information Response 0 - - >USCH ID M 9.2.3.14 - >>>Transport Format Management M 9.2.3.13 - >>>Non Combining - - - >>>>Non Combining - - - >>>>>>>>>>Non Combining 0 9.2.1.41A - >>>>>>>>>>>>>>>>>>>>>>>>>>>>	Information	М		9.2.3.3ag		Ι	
>>>>Binding ID O 9.2.1.3 >>>>>Transport O 9.2.1.62 - >USCH Information Response 0 - - >USCH ID M 9.2.3.14 - >>>Transport Format Management M 9.2.3.13 - >>>CHOICE Diversity O - - Indication - - - >>>Non Combining - - - >>>Non Combining - - - >>>>Transport O 9.2.1.3 - - >>>>Transport and the second of the	Indication	0				-	
>>>>Transport Layer Address O 9.2.1.62 >USCH Information Response 0 <maxnoof USCHs> GLOBAL ignore >>USCH ID M 9.2.3.14 - >>USCH ID M 9.2.3.13 - >>USCH ID M 9.2.3.13 - >>Transport Format Management M 9.2.3.13 - >>>CHOICE Diversity Indication O - - >>>Shor Combining - - - >>>>>Stransport O 9.2.1.3 - >>>>>>>>>>>>>>>>>>>>>>>>>>>></maxnoof 						_	
Layer Address 0 0 >USCH Information Response 0 0 >>USCHID M 9.2.3.14 - >>Transport Format Management M 9.2.3.13 - >>CHOICE Diversity 0 - - Indication 0 9.2.1.3 - >>>Non Combining - - - >>>Neighbouring UMTS Cell Information 0 9.2.1.62 - >Neighbouring GSM Cell 0 9.2.1.5B YES ignore >Criticality Diagnostics 0 9.2.1.30N YES ignore >Hoformation 0 9.2.1.3DN YES ignore >Neighbouring GSM Cell 0 9.2.1.3DN YES ignore Criticality Diagnostics 0 9.2.1.3DN YES ignore Criticality Diagnostics 0 9.2.1.3DN YES ignore LCR M 9.2.1.7DB - -						_	
Response <maxnoof USCHs> >>USCH ID M 9.2.3.14 - >>Transport Format Management M 9.2.3.13 - >>>KOICCE Diversity O - - Indication - - - >>>Non Combining - - - >>>>Binding ID O 9.2.1.3 - >>>>>Transport O 9.2.1.41A - >>>>>Transport O 9.2.1.41A - Information 9.2.1.41A - - >Neighbouring GSM Cell O 9.2.1.41C - Information O 9.2.1.30N YES ignore >Criticality Diagnostics O 9.2.1.30N YES ignore Criticality Diagnostics O 9.2.1.30N YES ignore LCR O 9.2.1.30N YES ignore VIRA Information M 9.2.1.49 - - >UR Information M 9.2.1.49 - - >VER Information M</maxnoof 	Layer Address	0		9.2.1.62		_	
>>Transport Format Management M 9.2.3.13 - >>CHOICE Diversity 0 - - Indication - - - >>>Nion Combining - - - >>>>Binding ID 0 9.2.1.3 - >>>>Transport 0 9.2.1.62 - Layer Address 9.2.1.41A - >Neighbouring UMTS Cell 0 9.2.1.41A - Information 0 9.2.1.5B YES ignore >Cell GA Additional Shapes 0 9.2.1.30N YES ignore >HCS Prio 0 9.2.1.30N YES ignore Criticality Diagnostics 0 9.2.1.30N YES ignore LCR 0 9.2.1.30N YES ignore >RL Information Response 01 Mandatory for 1.28Mcps YES ignore LCR M 9.2.1.49 - - - >URA Information M 9.2.1.52 - - >Cell GAI O 9.2.1.70B - -			<maxnoof< td=""><td></td><td></td><td>GLOBAL</td><td>ignore</td></maxnoof<>			GLOBAL	ignore
Management Image (Construction) Image (Construction) Image (Construction) >>>Non Combining Image (Construction) Image (Construction) Image (Construction) Image (Construction) >>>>Transport Image (Construction) Image (Construction) Image (Construction) Image (Construction) >>>>Transport Image (Construction) Image (Construction) Image (Construction) Image (Construction) >Neighbouring UMTS Cell Image (Construction) Image (Construction) Image (Construction) Image (Construction) >Neighbouring GSM Cell Image (Construction) Image (Construction) Image (Construction) Image (Construction) >Neighbouring GSM Cell Image (Construction) Image (Construction) Image (Construction) Image (Construction) Image (Construction) >Cell GA Additional O Image (Construction) Image (Construc						-	
Indication Image: Constraint of the system of the syst	Management			9.2.3.13		_	
>>>Binding ID09.2.1.3>>>>Transport09.2.1.62Layer Address09.2.1.62>Neighbouring UMTS Cell09.2.1.41AInformation9.2.1.41C>Neighbouring GSM Cell09.2.1.5BYESInformation09.2.1.5BYES>HCS Prio09.2.1.30NYESCriticality Diagnostics09.2.1.13YESRL Information Response01Mandatory ror 1.28Mcps TDD, not applicable to 3.84Mcps TDDYES>RL IDM9.2.1.49->URA InformationM9.2.1.5A->Cell GAIO9.2.1.5A->UTRAN Access Point PositionO9.2.1.70A->UL Time Slot ISCP Info LCRM9.2.3.13H->Maximum Uplink SIRMUplink SIR-	Indication	0				_	
>>>>Transport Layer Address09.2.1.62>Neighbouring UMTS Cell Information09.2.1.41A>Neighbouring GSM Cell Information09.2.1.41C>Neighbouring GSM Cell Information09.2.1.5BYES>Cell GA Additional Shapes09.2.1.5BYES>HCS Prio09.2.1.30NYESCriticality Diagnostics09.2.1.3YESRL Information Response LCR01Mandatory statusYESRL InformationM9.2.1.49->RL IDM9.2.1.52->RL IDM9.2.1.52->Cli GAI09.2.1.5A->URA InformationM9.2.1.5A->URA InformationM9.2.1.5A->URA InformationM9.2.1.5A->URA InformationM9.2.1.5A->URA InformationM9.2.3.13H->UL Time Slot ISCP Info LCRM9.2.3.13H->Maximum Uplink SIRMUplink SIR-						_	
Layer AddressImage: Constraint of the system of						-	
InformationImage: Constraint of the system of t	Layer Address					_	
InformationImage: Cell GA Additional ShapesO9.2.1.5BYESignore ignore>HCS PrioO9.2.1.30NYESignoreCriticality DiagnosticsO9.2.1.30NYESignoreRL Information Response LCRO9.2.1.13YESignoreRL Information Response LCRO9.2.1.49YESignore>RL IDM9.2.1.49->>RL InformationM9.2.1.70B->Cridicality DiagnosticsO9.2.1.70B->CRM9.2.1.52->CRM9.2.1.54->URA InformationM9.2.1.54->Cell GAIO9.2.1.70A->UTRAN Access Point PositionO9.2.1.70A->UL Time Slot ISCP Info LCRM9.2.3.13H->Maximum Uplink SIRMUplink SIR-	Information					_	
ShapesO9.2.1.30NYESignoreCriticality DiagnosticsO9.2.1.13YESignoreRL Information Response LCR01Mandatory for 1.28Mcps TDD, not applicable to 3.84Mcps TDDYESignore>RL IDM9.2.1.49>RL InformationM9.2.1.70B>Criticality DiagnosticsM9.2.1.70B>CRM9.2.1.70B>URA InformationM9.2.1.52>Cell GAIO9.2.1.5A>UL Time Slot ISCP Info LCRM9.2.3.13H>Maximum Uplink SIRMUplink SIR	Information					_	
Criticality DiagnosticsO9.2.1.13YESignoreRL Information Response LCR01Mandatory for 1.28Mcps TDD, not applicable to 3.84Mcps TDDYESignore>RL IDM9.2.1.49->URA InformationM9.2.1.70B->URA InformationM9.2.1.52->Cell GAIO9.2.1.5A->UTRAN Access Point PositionO9.2.1.70A->UL Time Slot ISCP Info LCRM9.2.3.13H->Maximum Uplink SIRMUplink SIR-	Shapes	-					ignore
RL Information Response LCR01Mandatory for 1.28Mcps TDD, not applicable to 3.84Mcps TDDYESignore ignore>RL IDM9.2.1.49>URA InformationM9.2.1.70B>SAIM9.2.1.52>Cell GAIO9.2.1.5A>UTRAN Access Point PositionO9.2.1.70A>UL Time Slot ISCP Info LCRM9.2.3.13H>Maximum Uplink SIRMUplink SIR							ignore
>URA Information M 9.2.1.70B - >SAI M 9.2.1.52 - >Cell GAI O 9.2.1.5A - >UTRAN Access Point Position O 9.2.1.70A - >UL Time Slot ISCP Info LCR M 9.2.3.13H - >Maximum Uplink SIR M Uplink SIR -	RL Information Response	0	01	9.2.1.13	for 1.28Mcps TDD, not applicable to 3.84Mcps	YES YES	ignore ignore
SAI M 9.2.1.52 - >Cell GAI O 9.2.1.5A - >UTRAN Access Point O 9.2.1.70A - Position Position - - >UL Time Slot ISCP Info LCR M 9.2.3.13H - >Maximum Uplink SIR M Uplink SIR -		Μ		9.2.1.49		_	
>Cell GAI O 9.2.1.5A - >UTRAN Access Point O 9.2.1.70A - Position 9.2.1.70A - - >UL Time Slot ISCP Info LCR M 9.2.3.13H - >Maximum Uplink SIR M Uplink SIR -							
>UTRAN Access Point O 9.2.1.70A - Position 9.2.3.13H - >UL Time Slot ISCP Info M 9.2.3.13H - LCR M Uplink SIR -						_	
Position Image: Constraint of the second s						_	
LCR Uplink SIR >Maximum Uplink SIR M	Position					_	
	LCR					_	
>Minimum Uplink SIR M Uplink SIR –				9.2.1.69		_	

IE/Group Name	Presence	Range	IE Type and	Semantics Description	Criticality	Assigned Criticality
			Reference			••••••
			9.2.1.69			
>PCCPCH Power	Μ		9.2.1.43		-	
>Maximum Allowed UL Tx Power	М		9.2.1.35		_	
>Maximum DL TX Power	М		DL Power 9.2.1.21A		_	
>Minimum DL TX Power	М		DL Power 9.2.1.21A		-	
>Alpha Value	М		9.2.3.a		_	
>UL PhysCH SF Variation	M		9.2.3.13B		_	
>Synchronisation Configuration	М		9.2.3.7E		_	
>Secondary CCPCH Info TDD LCR	0		9.2.3.7F		_	
>UL CCTrCH Information LCR		0 <maxnoof CCTrCHsLC R></maxnoof 		For DCH	GLOBAL	ignore
>>CCTrCH ID	М		9.2.3.2		_	
>>UL DPCH		01			YES	ignore
Information LCR						
>>>Repetition Period	М		9.2.3.7		-	
>>>Repetition Length	М		9.2.3.6		-	<u>_</u>
>>>TDD DPCH Offset	М		9.2.3.8A		_	
>>>UL Timeslot Information LCR	Μ		9.2.3.13G		_	
>DL CCTrCH Information LCR		0 <maxnoof CCTrCHsLC R></maxnoof 		For DCH	GLOBAL	ignore
>>CCTrCH ID	М		9.2.3.2		_	
>>DL DPCH Information LCR		01	0.2.0.2		YES	ignore
>>>Repetition Period	М		9.2.3.7		_	
>>>Repetition Length	М		9.2.3.6		-	
>>>TDD DPCH Offset	М		9.2.3.8A		_	
>>>DL Timeslot Information LCR	М		9.2.3.2E		_	
>>>TSTD Indicator	Μ		9.2.3.13E		_	
>DCH Information Response	М		9.2.1.16A		_	
>DSCH Information		0			GLOBAL	ignore
Response LCR		<maxnoof DSCHsLCR ></maxnoof 				
>>DSCH ID	М		9.2.3.3ae		_	
>>DSCH Flow Control Information	M		9.2.3.3ag		_	
>>Binding ID	0		9.2.1.3		_	
>>Transport Layer Address	0		9.2.1.62		-	
>>Transport Format Management	М		9.2.3.13		-	
>USCH Information Response LCR		0 <maxnoof USCHsLCR ></maxnoof 			GLOBAL	ignore
>>USCH ID	М	-	9.2.3.14		_	
>>Transport Format Management	M		9.2.3.13		_	
>>CHOICE Diversity Indication	0				_	
>>>Non Combining		+				
>>>Binding ID	0		9.2.1.3		-	
>>>>Transport	0		9.2.1.5			<u> </u>
Layer Address	-					

IE/Group Name	Presence	Range	IE Type and Reference	Semantics Description	Criticality	Assigned Criticality
>Neighbouring UMTS Cell Information	0		9.2.1.41A		_	
>Neighbouring GSM Cell Information	0		9.2.1.41C		-	
>Cell GA Additional Shapes	0		9.2.1.5B		YES	ignore
>HCS Prio	0		9.2.1.30N		YES	ignore
>Uplink Timing Advance Control LCR	М		9.2.3.13K		YES	ignore
Active MBMS Bearer Service List		0 <maxnoof ActiveMBM S></maxnoof 			GLOBAL	ignore
>TMGI	Μ		9.2.1.80		-	
>Transmission Mode	0		9.2.1.81		-	
>Preferred Frequency Layer	0		UARFCN 9.2.1.66		-	
HS-DSCH Information Response	0		HS-DSCH TDD Information Response 9.2.3.3ab		YES	ignore
HS-DSCH-RNTI	0		9.2.1.30P		YES	ignore

Range Bound	Explanation
maxnoofDSCHs	Maximum number of DSCHs for one UE for 3.84Mcps TDD.
maxnoofUSCHs	Maximum number of USCHs for one UE for 3.84Mcps TDD.
maxnoofCCTrCHs	Maximum number of CCTrCHs for one UE for 3.84Mcps TDD.
maxnoofDSCHsLCR	Maximum number of DSCHs for one UE for 1.28Mcps TDD.
maxnoofUSCHsLCR	Maximum number of USCHs for one UE for 1.28Mcps TDD.
maxnoofCCTrCHsLCR	Maximum number of CCTrCH for one UE for 1.28Mcps TDD.
maxnoofActiveMBMS	Maximum number of MBMS bearer services that are active in parallel.

9.1.8 RADIO LINK ADDITION FAILURE

9.1.8.1 FDD Message

IE/Group Name	Presence	Range	IE Type and Reference	Semantics Description	Criticality	Assigned Criticality
Message Type	М		9.2.1.40		YES	reject
Transaction ID	М		9.2.1.59		_	-
CHOICE Cause Level	М				YES	ignore
>General					-	
>>Cause	М		9.2.1.5		—	
>RL Specific					—	
>>Unsuccessful RL Information Response		1 <maxnoof RLs-1></maxnoof 			EACH	ignore
>>>RL ID	М		9.2.1.49		-	
>>>Cause	М		9.2.1.5		-	
>>Successful RL		0 <maxnoof< td=""><td></td><td></td><td>EACH</td><td>ignore</td></maxnoof<>			EACH	ignore
Information Response		RLs-2>				
>>>RL ID	Μ		9.2.1.49		_	
>>>RL Set ID	М		9.2.2.35		_	
>>>URA Information	0		9.2.1.70B		_	
>>>SAI	М		9.2.1.52		_	
>>>Cell GAI	0		9.2.1.5A		—	
>>>UTRAN Access Point Position	0		9.2.1.70A		-	
>>>Received Total Wide Band Power	М		9.2.2.35A		_	
>>>Not Used	0		NULL		-	
>>>DL Code	M		FDD DL		YES	ignore
Information			Code Information 9.2.2.14A			givere
>>>CHOICE Diversity Indication	М				-	
>>>Combining					_	
>>>>RL ID	М		9.2.1.49	Reference RL ID	_	
>>>>DCH Information Response	0		9.2.1.16A		YES	ignore
>>>>E-DCH FDD Information Response	0		9.2.2.4C		YES	ignore
>>>Non Combining					_	
>>>>DCH Information Response	M		9.2.1.16A		_	
>>>>E-DCH FDD Information Response	0		9.2.2.4C		YES	ignore
>>>SSDT Support Indicator	М		9.2.2.43		_	
>>>Minimum Uplink SIR	М		Uplink SIR 9.2.1.69		-	
>>>Maximum Uplink SIR	М		Uplink SIR 9.2.1.69		-	
>>>Closed Loop Timing Adjustment Mode	0		9.2.2.3A		_	
>>>Maximum Allowed UL Tx Power	М		9.2.1.35		_	
>>>Maximum DL TX Power	М		DL Power 9.2.1.21A		_	
>>>Minimum DL TX Power	М		DL Power 9.2.1.21A		_	

IE/Group Name	Presence	Range	IE Type and Reference	Semantics Description	Criticality	Assigned Criticality
>>>Neighbouring UMTS Cell Information	0		9.2.1.41A		_	
>>>Neighbouring GSM Cell Information	0		9.2.1.41C		_	
>>>Primary CPICH Power	M		9.2.1.44		_	
>>>PC Preamble	М		9.2.2.27a		_	
>>>SRB Delay	М		9.2.2.39A		-	
>>>Cell GA Additional Shapes	0		9.2.1.5B		YES	ignore
>>>DL Power Balancing Activation Indicator	0		9.2.2.10B		YES	ignore
>>>HCS Prio	0		9.2.1.30N		YES	ignore
>>>E-DCH RL Set ID	0		RL Set ID 9.2.2.35		YES	ignore
>>>E-DCH FDD DL Control Channel Information	0		9.2.2.4D		YES	ignore
>>>Active MBMS Bearer Service List		0 <maxnoof ActiveMBM S></maxnoof 			GLOBAL	ignore
>>>>TMGI	М		9.2.1.80		-	
>>>>Transmission Mode	0		9.2.1.81		_	
>>>Preferred Frequency Layer	0		UARFCN 9.2.1.66		_	
>>>Initial DL DPCH Timing Adjustment	0		DL DPCH Timing Adjustment 9.2.2.9.A		YES	ignore
Criticality Diagnostics	0		9.2.1.13		YES	ignore
HS-DSCH Serving Cell Change Information Response	0		9.2.2.19g		YES	Ignore
E-DCH Serving Cell Change Information Response	0		9.2.2.19h		YES	Ignore

Range bound	Explanation
maxnoofRLs	Maximum number of radio links for one UE.
maxnoofActiveMBMS	Maximum number of MBMS bearer services that are active in parallel.

9.1.8.2 TDD Message

IE/Group Name	Presence	Range	IE Type and Reference	Semantics Description	Criticality	Assigned Criticality
Message Type	М		9.2.1.40		YES	reject
Transaction ID	М		9.2.1.59		-	
CHOICE Cause Level	М				YES	ignore
>General					-	
>>Cause	М		9.2.1.5		-	
>RL Specific					-	
>>Unsuccessful RL Information Response		1			YES	ignore
>>>RL ID	М		9.2.1.49		-	
>>>Cause	М		9.2.1.5		_	
Criticality Diagnostics	0		9.2.1.13		YES	ignore

9.1.9 RADIO LINK DELETION REQUEST

IE/Group Name	Presence	Range	IE Type and Reference	Semantics Description	Criticality	Assigned Criticality
Message Type	Μ		9.2.1.40		YES	reject
Transaction ID	Μ		9.2.1.59		-	
RL Information		1 <maxno ofRLs></maxno 			EACH	notify
>RL ID	М		9.2.1.49		_	

	Range bound	Explanation
maxnoofRLs		Maximum number of radio links for one UE

9.1.10 RADIO LINK DELETION RESPONSE

IE/Group Name	Presence	Range	IE Type and Reference	Semantics Description	Criticality	Assigned Criticality
Message Type	Μ		9.2.1.40		YES	reject
Transaction ID	М		9.2.1.59		-	
Criticality Diagnostics	0		9.2.1.13		YES	ignore

9.1.11 RADIO LINK RECONFIGURATION PREPARE

9.1.11.1 FDD Message

IE/Group Name	Presence	Range	IE Type and	Semantics Description	Criticality	Assigned Criticality
Maagaga Tura	M		Reference 9.2.1.40		YES	raiaat
Message Type Transaction ID	M		9.2.1.40		TES	reject
Allowed Queuing Time	0		9.2.1.59		YES	reject
UL DPCH Information		01	5.2.1.2		YES	reject
>UL Scrambling Code	0	01	9.2.2.53		-	Teject
>UL SIR Target	0		Uplink SIR		_	
	_		9.2.1.69			
>Min UL Channelisation Code Length	0		9.2.2.25		-	
>Max Number of UL DPDCHs	C – CodeLen		9.2.2.24		_	
>Puncture Limit	0		9.2.1.46	For the UL.	-	
>TFCS	0		9.2.1.63	TFCS for the UL.	-	
>UL DPCCH Slot Format	0		9.2.2.52		-	
>Diversity Mode	0		9.2.2.8		Ι	
>Not Used	0		NULL		Ι	
>Not Used	0		NULL		_	
>UL DPDCH Indicator For E-DCH Operation	0		9.2.2.52A		YES	reject
DL DPCH Information		01			YES	reject
>TFCS	0		9.2.1.63	TFCS for the DL.	_	
>DL DPCH Slot Format	0		9.2.2.9		-	
>Number of DL Channelisation Codes	0		9.2.2.26A		-	
>TFCI Signalling Mode	0		9.2.2.46		_	
>TFCI Presence	C-		9.2.1.55		_	
Maltin Lauis et Da sitis e	SlotFormat		0.0.000			
>Multiplexing Position >Limited Power Increase	0		9.2.2.26 9.2.2.21A			
>DL DPCH Power		01			VES	roioot
Information					YES	reject
>>Power Offset Information		1			-	
>>>PO1	М		Power Offset 9.2.2.30	Power offset for the TFCI bits	_	
>>>PO2	М		Power Offset 9.2.2.30	Power offset for the TPC bits	_	
>>>PO3	М		Power Offset 9.2.2.30	Power offset for the pilot bits	_	
>>FDD TPC Downlink Step Size	М		9.2.2.16		_	
>>Inner Loop DL PC Status	М		9.2.2.21a		_	
DCHs To Modify	0		FDD DCHs To Modify 9.2.2.13C		YES	reject
DCHs To Add	0		DCH FDD Information 9.2.2.4A		YES	reject
DCHs To Delete		0 <maxnoof DCHs></maxnoof 			GLOBAL	reject

IE/Group Name	Presence	Range	IE Type and Reference	Semantics Description	Criticality	Assigned Criticality
>DCH ID	М		9.2.1.16			
RL Information		0 <maxnoof RLs></maxnoof 	3.2.1.10		EACH	reject
>RL ID	М		9.2.1.49		_	
>Not Used	0		NULL		_	
>Not Used	0		NULL		-	
>Transmit Diversity Indicator	C – Diversity mode		9.2.2.48		-	
>DL Reference Power	0		DL Power 9.2.1.21A	Power on DPCH	YES	ignore
>RL Specific DCH Information	0		9.2.1.49A		YES	ignore
>DL DPCH Timing Adjustment	0		9.2.2.9A	Required RL Timing Adjustment	YES	reject
>Phase Reference Update Indicator	0		9.2.2.27B		YES	ignore
>RL specific E-DCH Information	0		9.2.2.35a		YES	reject
>E-DCH RL Indication	0		9.2.2.4E		YES	reject
Transmission Gap Pattern Sequence Information	0		9.2.2.47A		YES	reject
HS-DSCH Information	0		HS-DSCH FDD Information 9.2.2.19a		YES	reject
HS-DSCH Information To Modify	0		9.2.1.30Q		YES	reject
HS-DSCH MAC-d Flows To Add	0		HS-DSCH MAC-d Flows Information 9.2.1.30OA		YES	reject
HS-DSCH MAC-d Flows To Delete	0		9.2.1.30OB		YES	reject
HS-PDSCH RL ID	0		RL ID 9.2.1.49		YES	reject
E-DPCH Information		01			YES	reject
>Maximum Set of E- DPDCHs	0		9.2.2.24e		-	
>Puncture Limit	0		9.2.1.46		_	
>E-TFCS Information	0		9.2.2.4G		_	
>E-TTI	0		9.2.2.4J		_	
>E-DPCCH Power Offset	0		9.2.2.4K		_	
>E-RGCH 2-Index-Step Threshold	0		9.2.2.64		_	
>E-RGCH 3-Index-Step Threshold	0		9.2.2.65		_	
>HARQ Info for E-DCH	0		9.2.2.66		_	
>HS-DSCH Configured Indicator	0		9.2.2.19C		-	
E-DCH FDD Information	0		9.2.2.4B		YES	reject
E-DCH FDD Information to Modify	0		9.2.2.4F		YES	reject
E-DCH MAC-d Flows to Add	0		E-DCH MAC-d flows Information 9.2.2.4MC		YES	reject
E-DCH MAC-d Flows to Delete	0		9.2.2.4MA		YES	reject
Serving E-DCH RL	0	T	9.2.2.38C		YES	reject

IE/Group Name	Presence	Range	IE Type and Reference	Semantics Description	Criticality	Assigned Criticality
F-DPCH Information		01			YES	reject
>Power Offset Information		1			-	
>>PO2	M		Power Offset 9.2.2.30	Power offset for the TPC bits.	_	
>FDD TPC Downlink Step Size	М		9.2.2.16		-	
>Limited Power Increase	Μ		9.2.2.21A		_	
>Inner Loop DL PC Status	М		9.2.2.21a		_	

Condition	Explanation
CodeLen	The IE shall be present only if the Min UL
	Channelisation Code length IE equals to 4.
SlotFormat	The IE shall only be present if the DL DPCH Slot
	Format IE is equal to any of the values from 12 to 16.
Diversity mode	The IE shall be present if Diversity Mode IE is present
	in the UL DPCH Information IE and is not equal to
	"none".

Range bound	Explanation		
maxnoofDCHs	Maximum number of DCHs for a UE.		
maxnoofRLs	Maximum number of RLs for a UE.		

9.1.11.2 TDD Message

IE/Group Name	Presence	Range	IE Type and	Semantics Description	Criticality	Assigned Criticality
			Reference			
Message Type	M		9.2.1.40		YES	reject
Transaction ID	М		9.2.1.59		_	-
Allowed Queuing Time	0		9.2.1.2		YES	reject
UL CCTrCH To Add		0 <maxno ofCCTrCH s></maxno 		For DCH and USCH	EACH	notify
>CCTrCH ID	М		9.2.3.2		_	
>TFCS	M		9.2.1.63	For the UL.	_	
>TFCI Coding	M		9.2.3.11		_	
>Puncture Limit	M		9.2.1.46		_	
>UL SIR Target	0		Uplink SIR 9.2.1.69	Mandatory for 1.28Mcps TDD; not applicable to 3.84Mcps TDD	YES	reject
>TDD TPC Uplink Step Size	0		9.2.3.10a	Mandatory for 1.28Mcps TDD, not applicable to 3.84Mcps TDD	YES	reject
UL CCTrCH To Modify		0 <maxno ofCCTrCH s></maxno 			EACH	notify
>CCTrCH ID	М	0,	9.2.3.2		_	
>TFCS	0		9.2.1.63	For the UL.	_	
>TFCI Coding	0		9.2.3.11			
>Puncture Limit	0		9.2.1.46			
>UL SIR Target	0		Uplink SIR 9.2.1.69	Applicable to 1.28Mcps TDD only	YES	reject
>TDD TPC Uplink Step Size	0		9.2.3.10a	Applicable to 1.28Mcps TDD only	YES	reject
UL CCTrCH to Delete		0 <maxno ofCCTrCH s></maxno 			EACH	notify
>CCTrCH ID	M	1	9.2.3.2		—	
DL CCTrCH To Add		0 <maxno ofCCTrCH s></maxno 		For DCH and DSCH	EACH	notify
>CCTrCH ID	М		9.2.3.2		_	
>TFCS	М		9.2.1.63	For the DL.	_	
>TFCI Coding	М		9.2.3.11		-	
>Puncture Limit	М	1	9.2.1.46		-	
>TPC CCTrCH List		0 <maxno CCTrCHs></maxno 		List of uplink CCTrCH which provide TPC	_	
>>TPC CCTrCH ID	М		CCTrCH ID 9.2.3.2		-	
>TDD TPC Downlink Step Size	0		9.2.3.10		YES	reject
DL CCTrCH To Modify		0 <maxno ofCCTrCH s></maxno 			EACH	notify
>CCTrCH ID	M	1	9.2.3.2		_	
>TFCS	0	1	9.2.1.63	For the DL.	_	
>TFCI Coding	0	1				

IE/Group Name	Presence	Range	IE Type and	Semantics Description	Criticality	Assigned Criticality
			Reference			· · · · · · · · · · · · · · · · · · ·
>Puncture Limit	0		9.2.1.46		_	
>TPC CCTrCH List		0 <maxno CCTrCHs></maxno 		List of uplink CCTrCH which provide TPC	-	
>>TPC CCTrCH ID	М		CCTrCH ID 9.2.3.2		_	
>TDD TPC Downlink Step Size	0		9.2.3.10		YES	reject
DL CCTrCH to Delete		0 <maxno ofCCTrCH s></maxno 			EACH	notify
>CCTrCH ID	М		9.2.3.2		-	
DCHs To Modify	0		TDD DCHs To Modify 9.2.3.8B		YES	reject
DCHs To Add	0		DCH TDD Information 9.2.3.2A		YES	reject
DCHs to Delete		0 <maxno ofDCHs></maxno 			GLOBAL	reject
>DCH ID	М		9.2.1.16		_	
DSCHs To Modify		0 <maxno ofDSCHs></maxno 			GLOBAL	reject
>DSCH ID	М		9.2.3.3ae		_	
>CCTrCH ID	0		9.2.3.2	DL CCTrCH in which the DSCH is mapped.	_	
>TrCH Source Statistics Descriptor	0		9.2.1.65		_	
>Transport Format Set	0		9.2.1.64		_	
>Allocation/Retention Priority	0		9.2.1.1		-	
>Scheduling Priority Indicator	0		9.2.1.51A		-	
>BLER	0		9.2.1.4		_	
>Transport Bearer Request Indicator	M		9.2.1.61		_	
>Traffic Class	0		9.2.1.58A		YES	ignore
>Binding ID	0		9.2.1.3	Shall be ignored if bearer establishmen t with ALCAP.	YES	ignore
>Transport Layer Address	0		9.2.1.62	Shall be ignored if bearer establishmen t with ALCAP.	YES	ignore
DSCHs To Add	0		DSCH TDD Information 9.2.3.3a		YES	reject
DSCHs to Delete		0 <maxno ofDSCHs></maxno 			GLOBAL	reject
>DSCH ID	М		9.2.3.3ae			
USCHs To Modify		0 <maxno ofUSCHs></maxno 			GLOBAL	reject
>USCH ID	Μ		9.2.3.14		_	

IE/Group Name	Presence	Range	IE Type and Reference	Semantics Description	Criticality	Assigned Criticality
>CCTrCH ID	0		9.2.3.2	<u>UL</u> CCTrCH in which the USCH is mapped.	-	
>TrCH Source Statistics Descriptor	0		9.2.1.65		-	
>Transport Format Set	0		9.2.1.64		_	
>Allocation/Retention Priority	0		9.2.1.1		_	
>Scheduling Priority Indicator	0		9.2.1.51A		_	
>BLER	0		9.2.1.4		_	
>Transport Bearer Request Indicator	М		9.2.1.61		-	
>TNL QoS	0		9.2.1.56A		YES	ignore
>RB Info		0 <maxno ofRB></maxno 		All Radio Bearers using this USCH	_	
>>RB Identity	М		9.2.3.5B		_	
>Traffic class	0		9.2.1.58A		YES	ignore
>Binding ID	0		9.2.1.3	Shall be ignored if bearer establishmen t with ALCAP.	YES	ignore
>Transport Layer Address	0		9.2.1.62	Shall be ignored if bearer establishmen t with ALCAP.	YES	ignore
USCHs To Add	0		USCH Information 9.2.3.15		YES	reject
USCHs to Delete		0 <maxno ofUSCHs></maxno 			GLOBAL	reject
>USCH ID	Μ		9.2.3.14		_	
Primary CCPCH RSCP	0		9.2.3.5		YES	ignore
DL Time Slot ISCP Info	0		9.2.3.2D	Applicable to 3.84Mcps TDD only	YES	ignore
DL Time Slot ISCP Info LCR	0		9.2.3.2F	Applicable to 1.28Mcps TDD only	YES	ignore
HS-DSCH Information	0		HS-DSCH TDD Information 9.2.3.3aa		YES	reject
HS-DSCH Information To Modify	0		9.2.1.30Q		YES	reject
HS-DSCH MAC-d Flows To Add	0		HS-DSCH MAC-d Flows Information 9.2.1.30OA		YES	reject
HS-DSCH MAC-d Flows To Delete	0		9.2.1.30OB		YES	reject
HS-PDSCH RL ID	0		RL ID 9.2.1.49		YES	reject
PDSCH-RL-ID	0		RL ID 9.2.1.49		YES	ignore
UL Synchronisation		01		Mandatory	YES	ignore

IE/Group Name	Presence	Range	IE Type and Reference	Semantics Description	Criticality	Assigned Criticality
Parameters LCR				for 1.28Mcps TDD. Not Applicable to 3.84Mcps TDD.		
>Uplink Synchronisation Step Size	М		9.2.3.13J		-	
>Uplink Synchronisation Frequency	М		9.2.3.131		-	
RL Information		0 <maxno ofRLs.</maxno 			YES	ignore
>RL ID	М		9.2.1.49		_	
>RL Specific DCH Information	0		9.2.1.49A		-	
Primary CCPCH RSCP Delta	0		9.2.3.5a		YES	ignore

Range bound	Explanation
maxnoofDCHs	Maximum number of DCHs for a UE.
maxnoofCCTrCHs	Maximum number of CCTrCHs for a UE.
maxnoofDSCHs	Maximum number of DSCHs for one UE.
maxnoofUSCHs	Maximum number of USCHs for one UE.
maxnoofRLs	Maximum number of RLs for one UE

9.1.12 RADIO LINK RECONFIGURATION READY

9.1.12.1 FDD Message

IE/Group Name	Presence	Range	IE Type and Reference	Semantics Description	Criticality	Assigned Criticality
Message Type	М		9.2.1.40		YES	reject
Transaction ID	М		9.2.1.59		-	
RL Information Response		0 <maxno ofRLs></maxno 			EACH	ignore
>RL ID	М		9.2.1.49		-	
>Maximum Uplink SIR	0		Uplink SIR 9.2.1.69		-	
>Minimum Uplink SIR	0		Uplink SIR 9.2.1.69		-	
>Maximum DL TX Power	0		DL Power 9.2.1.21A		-	
>Minimum DL TX Power	0		DL Power 9.2.1.21A		-	
>Not Used	0		NULL		-	
>DL Code Information	0		FDD DL Code Information 9.2.2.14A		YES	ignore
>DCH Information Response	0		9.2.1.16A		YES	ignore
>Not Used	0		NULL		_	
>DL Power Balancing Updated Indicator	0		9.2.2.10D		YES	ignore
>Primary CPICH Usage For Channel Estimation	0		9.2.2.32A		YES	ignore
>Secondary CPICH Information Change	0		9.2.2.38B		YES	ignore
>E-DCH FDD Information Response	0		9.2.2.4C		YES	ignore
>E-DCH RL Set ID	0		RL Set ID 9.2.2.35		YES	ignore
>E-DCH FDD DL Control Channel Information	0		9.2.2.4D		YES	ignore
Criticality Diagnostics	0		9.2.1.13		YES	ignore
HS-DSCH-RNTI	0		9.2.1.30P		YES	ignore
HS-DSCH Information Response	0		HS-DSCH FDD Information Response 9.2.2.19b		YES	ignore
MAC-hs Reset Indicator	0		9.2.1.34B		YES	ignore

Range bound	Explanation		
maxnoofRLs	Maximum number of RLs for a UE.		

9.1.12.2 TDD Message

IE/Group Name	Presence	Range	IE Type and Reference	Semantics Description	Criticality	Assigned Criticality
Message Type	Μ		9.2.1.40		YES	reject
Transaction ID	M		9.2.1.59		-	Teject
RL Information Response		0 <maxnoof RLs></maxnoof 	3.2.1.33	See Note 1 below	YES	ignore
>RL ID	М	TL32	9.2.1.49	DEIOW	_	
>Maximum Uplink SIR	0		Uplink SIR 9.2.1.69		_	
>Minimum Uplink SIR	0		9.2.1.69 Uplink SIR 9.2.1.69		-	
>Maximum DL TX Power	0		DL Power 9.2.1.21A		-	
>Minimum DL TX Power	0		DL Power 9.2.1.21A		-	
>Secondary CCPCH Info TDD	0		9.2.3.7B	Applicable to 3.84Mcps TDD only	_	
>UL CCTrCH Information		0 <maxnoof CCTrCHs></maxnoof 		For DCH	GLOBAL	ignore
>>CCTrCH ID	М		9.2.3.2		_	
>>UL DPCH to be Added		01		Applicable to 3.84Mcps TDD only	YES	ignore
>>>Repetition Period	М		9.2.3.7		_	
>>>Repetition Length	М		9.2.3.6		-	
>>>TDD DPCH Offset	М		9.2.3.8A		-	
>>> Rx Timing Deviation	0		9.2.3.7A		-	
>>>UL Timeslot Information	М		9.2.3.13C		-	
>>UL DPCH to be Modified		01			YES	ignore
>>>Repetition Period	0		9.2.3.7		-	
>>>Repetition Length	0		9.2.3.6		_	
>>>TDD DPCH Offset	0		9.2.3.8A		-	
>>>UL Timeslot Information		0 <maxnoo fTS></maxnoo 		Applicable to 3.84Mcps TDD only	-	
>>>>Time Slot	М		9.2.1.56		_	
>>>>Midamble Shift And Burst Type	0		9.2.3.4		_	
>>>TFCI Presence	0		9.2.1.55		-	
>>>>UL Code Information		0 <maxnoo fDPCHs></maxnoo 			_	
>>>>DPCH ID	М		9.2.3.3		_	
>>>>>TDD Channelisation Code	0		9.2.3.8		-	
>>>UL Timeslot Information LCR		0 <maxnoo fTSLCR></maxnoo 		Applicable to 1.28Mcps TDD only	GLOBAL	ignore
>>>>Time Slot LCR	М		9.2.3.12a		_	
>>>>Midamble Shift LCR	0		9.2.3.4C		-	
>>>>TFCI Presence	0		9.2.1.55		Ι	

IE/Group Name	Presence	Range	IE Type and Reference	Semantics Description	Criticality	Assigned Criticality
>>>>UL Code Information LCR		0 <maxno0 fDPCHLCR></maxno0 			GLOBAL	ignore
>>>>DPCH ID	М		9.2.3.3		_	
>>>>TDD Channelisation Code LCR	0		9.2.3.8a		-	
>>>>> TDD UL DPCH Time Slot Format LCR	0		9.2.3.10C		YES	reject
>>UL DPCH to be Deleted		0 <maxnoof DPCHs></maxnoof 			GLOBAL	ignore
>>>DPCH ID	М		9.2.3.3		-	
>>UL DPCH to be Added LCR		01		Applicable to 1.28Mcps TDD only	YES	ignore
>>>Repetition Period	М		9.2.3.7	•	_	
>>>Repetition Length	М		9.2.3.6		-	
>>>TDD DPCH Offset >>>UL Timeslot Information LCR	M M		9.2.3.8A 9.2.3.13G		-	
>DL CCTrCH Information		0 <maxnoof CCTrCHs></maxnoof 		For DCH	GLOBAL	ignore
>>CCTrCH ID	М		9.2.3.2		_	
>>DL DPCH to be Added		01		Applicable to 3.84Mcps TDD only	YES	ignore
>>>Repetition Period	М		9.2.3.7		-	
>>>Repetition Length	М		9.2.3.6			
>>>TDD DPCH Offset	М		9.2.3.8A		_	
>>>DL Timeslot Information	М		9.2.3.2C		-	
>>DL DPCH to be Modified		01			YES	ignore
>>>Repetition Period	0		9.2.3.7		-	
>>>Repetition Length	0		9.2.3.6		_	
>>>TDD DPCH Offset	0		9.2.3.8A		_	
>>>DL Timeslot Information		0 <maxnoo fTS></maxnoo 		Applicable to 3.84Mcps TDD only	-	
>>>>Time Slot	М		9.2.1.56		_	
>>>>Midamble Shift And Burst Type	0		9.2.3.4		_	
>>>>TFCI Presence	0		9.2.1.55		_	
>>>>DL Code		0 <maxnoo< td=""><td></td><td></td><td>-</td><td></td></maxnoo<>			-	
Information		fDPCHs>	0.000			
>>>>DPCH ID	M		9.2.3.3		—	
>>>>TDD Channelisation Code	0		9.2.3.8		_	
>>>DL Timeslot Information LCR		0 <maxno0 fTSLCR></maxno0 		Applicable to 1.28Mcps TDD only	GLOBAL	ignore
>>>>Time Slot LCR	М		9.2.3.12a		_	
>>>>Midamble Shift LCR	0		9.2.3.4C		-	
>>>>TFCI Presence	0		9.2.1.55		_	
>>>>DL Code		0 <maxnoo< td=""><td></td><td></td><td>GLOBAL</td><td>ignore</td></maxnoo<>			GLOBAL	ignore
Information LCR		fDPCHLCR>				
>>>>DPCH ID	M		9.2.3.3		_	
>>>>TDD Channelisation	0		9.2.3.8a		-	

IE/Group Name	Presence	Range	IE Type and	Semantics Description	Criticality	Assigned Criticality
Code LCR			Reference			
>>>> TDD DL DPCH Time Slot Format LCR	0		9.2.3.8E		YES	reject
>>>>Maximum DL TX Power	0		DL Power 9.2.1.21A	Maximum allowed power on DPCH	YES	ignore
>>>>Minimum DL TX Power	0		DL Power 9.2.1.21A	Minimum allowed power on DPCH	YES	ignore
>>DL DPCH to be		0 <maxnoof< td=""><td></td><td></td><td>GLOBAL</td><td>ignore</td></maxnoof<>			GLOBAL	ignore
Deleted >>>DPCH ID	M	DPCHs>	9.2.3.3			
>>DL DPCH to be Added LCR		01	9.2.3.3	Applicable to 1.28Mcps TDD only	YES	ignore
>>>Repetition Period	М		9.2.3.7	, , , , , , , , , , , , , , , , , , ,	Ι	
>>>Repetition Length	М		9.2.3.6		-	
>>>TDD DPCH Offset	М		9.2.3.8A		-	
>>>DL Timeslot Information LCR	М		9.2.3.2E		_	
>>CCTrCH Maximum DL TX Power	0		DL Power 9.2.1.21A	Maximum allowed power on DPCH Applicable to 3.84Mcps TDD only	YES	ignore
>>CCTrCH Minimum DL TX Power	0		DL Power 9.2.1.21A	Minimum allowed power on DPCH Applicable to 3.84Mcps TDD only	YES	ignore
>DCH Information Response	0		9.2.1.16A		YES	ignore
>DSCH to be Added or Modified		0 <maxnoof DSCHs></maxnoof 			GLOBAL	ignore
>>DSCH ID	М		9.2.3.3ae		_	
>>Transport Format Management	М		9.2.3.13		_	
>>DSCH Flow Control Information	М		9.2.3.3ag		-	
>>Binding ID	0		9.2.1.3		_	
>>Transport Layer Address	0		9.2.1.62		_	
>USCH to be Added or Modified		0 <maxnoof USCHs></maxnoof 			GLOBAL	ignore
>>USCH ID	М		9.2.3.14			
>>Transport Format Management	М		9.2.3.13		_	
>>Binding ID	0		9.2.1.3		_	
>>Transport Layer Address	0		9.2.1.62		-	
>Uplink Timing Advance Control LCR	0		9.2.3.13K	Applicable to 1.28Mcps TDD only	YES	ignore
>Secondary CCPCH Info	0		9.2.3.7F	Applicable to	YES	ignore

IE/Group Name	Presence	Range	IE Type and Reference	Semantics Description	Criticality	Assigned Criticality
TDD LCR				1.28Mcps TDD only		
Criticality Diagnostics	0		9.2.1.13		YES	ignore
HS-DSCH-RNTI	0		9.2.1.30P		YES	ignore
HS-DSCH Information Response	0		HS-DSCH TDD Information Response 9.2.3.3ab		YES	ignore
DSCH-RNTI	0		9.2.3.3ah		YES	ignore
MAC-hs Reset Indicator	0		9.2.1.34B		YES	ignore

Note 1: This information element is a simplified representation of the ASN.1. Repetition 1 and repetition 2 through maxnoofRLs are represented by separate ASN.1 structures with different criticalities.

Range bound	Explanation
maxnoofDSCHs	Maximum number of DSCHs for one UE.
maxnoofUSCHs	Maximum number of USCHs for one UE.
maxnoofCCTrCHs	Maximum number of CCTrCHs for a UE.
maxnoofTS	Maximum number of Timeslots for a UE for 3.84Mcps TDD.
maxnoofDPCHs	Maximum number of DPCH for a UE for 3.84Mcps TDD.
maxnoofTSLCRs	Maximum number of Timeslots for a UE for 1.28Mcps TDD.
maxnoofDPCHLCRs	Maximum number of DPCH for a UE for 1.28Mcps TDD.
maxnoofRLs	Maximum number of RLs for one UE

9.1.13 RADIO LINK RECONFIGURATION COMMIT

IE/Group Name	Presence	Range	IE Type and Reference	Semantics Description	Criticality	Assigned Criticality
Message Type	Μ		9.2.1.40		YES	ignore
Transaction ID	М		9.2.1.59		_	
CFN	М		9.2.1.9		YES	ignore
Active Pattern Sequence Information	0		9.2.2.A	FDD only	YES	ignore

9.1.14 RADIO LINK RECONFIGURATION FAILURE

IE/Group Name	Presence	Range	IE Type and Reference	Semantics Description	Criticality	Assigned Criticality
Message Type	Μ		9.2.1.40		YES	reject
Transaction ID	Μ		9.2.1.59		_	
CHOICE Cause Level	Μ				YES	ignore
>General					_	
>>Cause	Μ		9.2.1.5		_	
>RL Specific					_	
>>RLs Causing Reconfiguration Failure		0 <maxnoof RLs></maxnoof 			EACH	ignore
>>>RL ID	Μ		9.2.1.49		_	
>>>Cause	Μ		9.2.1.5		_	
Criticality Diagnostics	0		9.2.1.13		YES	ignore

Range bound	Explanation
maxnoofRLs	Maximum number of RLs for a UE.

9.1.15 RADIO LINK RECONFIGURATION CANCEL

IE/Group Name	Presence	Range	IE Type and Reference	Semantics Description	Criticality	Assigned Criticality
Message Type	Μ		9.2.1.40		YES	ignore
Transaction ID	М		9.2.1.59		-	

9.1.16 RADIO LINK RECONFIGURATION REQUEST

9.1.16.1 FDD Message

IE/Group Name	Presence	Range	IE Type and Reference	Semantics Description	Criticality	Assigned Criticality
Message Type	М		9.2.1.40		YES	reject
Transaction ID	M		9.2.1.59		-	
Allowed Queuing Time	0		9.2.1.2		YES	reject
UL DPCH Information		01			YES	reject
>TFCS	0		9.2.1.63	TFCS for the UL.	_	
DL DPCH Information		01			YES	reject
>TFCS	0		9.2.1.63	TFCS for the DL.	-	
>TFCI Signalling Mode	0		9.2.2.46		_	
>Limited Power Increase	0		9.2.2.21A		-	
DCHs To Modify	0		FDD DCHs To Modify 9.2.2.13C		YES	reject
DCHs To Add	0		DCH FDD Information 9.2.2.4A		YES	reject
DCHs To Delete		0 <maxno ofDCHs></maxno 			GLOBAL	reject
>DCH ID	М		9.2.1.16		_	
Transmission Gap Pattern Sequence Information	0		9.2.2.47A		YES	reject
RL Information		0 <maxno ofRLs></maxno 			EACH	ignore
>RL ID	М		9.2.1.49		_	
>RL Specific DCH Information	0		9.2.1.49A		_	
>RL specific E-DCH Information	0		9.2.2.35a		YES	reject
>E-DCH RL Indication	0		9.2.2.4E		YES	reject
DL Reference Power Information	0		9.2.2.10C		YES	ignore
HS-DSCH Information	0		HS-DSCH FDD Information 9.2.2.19a		YES	reject
HS-DSCH Information To Modify Unsynchronised	0		9.2.1.30NA		YES	reject
HS-DSCH MAC-d Flows To Add	0		HS-DSCH MAC-d Flows Information 9.2.1.30OA		YES	reject
HS-DSCH MAC-d Flows To Delete	0		9.2.1.30OB		YES	reject
HS-PDSCH RL ID	0		RL ID 9.2.1.49		YES	reject
E-DPCH Information		01			YES	reject
>Maximum Set of E- DPDCHs	0		9.2.2.24e		-	
>Puncture Limit	0		9.2.1.46		_	
>E-TFCS Information	0		9.2.2.4G		_	
>E-TTI	0		9.2.2.4J		-	

>E-DPCCH Power Offset	0	9.2.2.4K	-	
>E-RGCH 2-Index-Step Threshold	0	9.2.2.64	-	
>E-RGCH 3-Index-Step Threshold	0	9.2.2.65	-	
>HARQ Info for E-DCH	0	9.2.2.66	-	
>HS-DSCH Configured Indicator	0	9.2.2.19C	-	
E-DCH FDD Information	0	9.2.2.4B	YES	reject
E-DCH FDD Information to Modify	0	9.2.2.4F	YES	reject
E-DCH MAC-d Flows to Add	0	E-DCH MAC-d flows Information 9.2.2.4MC	YES	reject
E-DCH MAC-d Flows to Delete	0	9.2.2.4MA	YES	reject
Serving E-DCH RL	0	9.2.2.38C	YES	reject

Range Bound	Explanation
maxnoofDCHs	Maximum number of DCHs for one UE.
maxnoofRLs	Maximum number of RLs for a UE.

9.1.16.2 TDD Message

IE/Group Name	Presence	Range	IE Type and Reference	Semantics Description	Criticality	Assigned Criticality
Message Type	М		9.2.1.40		YES	reject
Transaction ID	M		9.2.1.59		-	10,000
Allowed Queuing Time	0		9.2.1.2		YES	reject
UL CCTrCH Information To		0 <maxnoof< td=""><td>0.2.1.1.2</td><td></td><td>EACH</td><td>notify</td></maxnoof<>	0.2.1.1.2		EACH	notify
Modify		CCTrCHs>			2,1011	notify
>CCTrCH ID	М		9.2.3.2		_	
>TFCS	0		9.2.1.63		-	
>UL SIR Target	0		Uplink SIR 9.2.1.69	Applicable to 1.28Mcps TDD only	YES	reject
UL CCTrCH Information to Delete		0 <maxnoof CCTrCHs></maxnoof 			EACH	notify
>CCTrCH ID	М	-	9.2.3.2		_	
DL CCTrCH Information To Modify		0 <maxnoof CCTrCHs></maxnoof 			EACH	notify
>CCTrCH ID	М		9.2.3.2		_	
>TFCS	0		9.2.1.63		_	
DL CCTrCH Information to Delete		0 <maxnoof CCTrCHs></maxnoof 			EACH	notify
>CCTrCH ID	М		9.2.3.2			
DCHs To Modify	0		TDD DCHs To Modify 9.2.3.8B		YES	reject
DCHs To Add	0		DCH TDD Information 9.2.3.2A		YES	reject
DCHs to Delete		0 <maxnoof DCHs></maxnoof 			GLOBAL	reject
>DCH ID	М		9.2.1.16		-	
RL Information		0 <maxnoof RLs></maxnoof 			YES	ignore
>RL ID	М		9.2.1.49		-	
>RL Specific DCH Information	0		9.2.1.49A		_	
UL Synchronisation Parameters LCR		01		Mandatory for 1.28Mcps TDD. Not Applicable to 3.84Mcps TDD.	YES	ignore
>Uplink Synchronisation Step Size	М		9.2.3.13J		_	
>Uplink Synchronisation Frequency	М		9.2.3.131		_	
HS-DSCH Information	0		HS-DSCH TDD Information 9.2.3.3aa		YES	reject
HS-DSCH Information To Modify Unsynchronised	0		9.2.1.30NA		YES	reject
HS-DSCH MAC-d Flows To Add	0		HS-DSCH MAC-d Flows Information 9.2.1.30OA		YES	reject
HS-DSCH MAC-d Flows To Delete	0		9.2.1.30OB		YES	reject
HS-PDSCH RL ID	0		RL ID 9.2.1.49		YES	reject

Range Bound	Explanation
maxnoofCCTrCHs	Maximum number of CCTrCHs for a UE.
maxnoofDCHs	Maximum number of DCHs for one UE.
maxnoofRLs	Maximum number of RLs for one UE

9.1.17 RADIO LINK RECONFIGURATION RESPONSE

9.1.17.1 FDD Message

IE/Group Name	Presence	Range	IE Type and Reference	Semantics Description	Criticality	Assigned Criticality
Message Type	Μ		9.2.1.40		YES	reject
Transaction ID	М		9.2.1.59		—	
RL Information Response		0 <maxno ofRLs></maxno 			EACH	ignore
>RL ID	М		9.2.1.49		—	
>Maximum Uplink SIR	0		Uplink SIR 9.2.1.69		_	
>Minimum Uplink SIR	0		Uplink SIR 9.2.1.69		_	
>Maximum DL TX Power	0		DL Power 9.2.1.21A		_	
>Minimum DL TX Power	0		DL Power 9.2.1.21A		_	
>Not Used	0		NULL		_	
>DCH Information Response	0		9.2.1.16A		YES	ignore
>DL Code Information	0		FDD DL Code Information 9.2.2.14A		YES	ignore
>DL Power Balancing Updated Indicator	0		9.2.2.10D		YES	ignore
>E-DCH FDD Information Response	0		9.2.2.4C		YES	ignore
>E-DCH RL Set ID	0		RL Set ID 9.2.2.35		YES	ignore
>E-DCH FDD DL Control Channel Information	0		9.2.2.4D		YES	ignore
Criticality Diagnostics	0		9.2.1.13		YES	ignore
HS-DSCH-RNTI	0		9.2.1.30P		YES	ignore
HS-DSCH Information Response	0		HS-DSCH FDD Information Response 9.2.2.19b		YES	ignore
MAC-hs Reset Indicator	0		9.2.1.34B		YES	ignore

Range Bound	Explanation
maxnoofRLs	Maximum number of RLs for a UE.

9.1.17.2 TDD Message

IE/Group Name	Presence	Range	IE Type and Reference	Semantics Description	Criticality	Assigned Criticality
Message Type	М		9.2.1.40		YES	reject
Transaction ID	М		9.2.1.59		_	
RL Information Response		0 <maxno ofRLs></maxno 		See note 1 below	YES	ignore
>RL ID	М		9.2.1.49		-	
>Maximum Uplink SIR	0		Uplink SIR 9.2.1.69		-	
>Minimum Uplink SIR	0		Uplink SIR 9.2.1.69		-	
>Maximum DL TX Power	0		DL Power 9.2.1.21A		_	
>Minimum DL TX Power	0		DL Power 9.2.1.21A		_	
>DCH Information Response	0		9.2.1.16A		YES	ignore
>DL CCTrCH Information		0 <maxno ofCCTrCH s></maxno 		For DCH	GLOBAL	ignore
>>CCTrCH ID	М		9.2.3.2			
>>DL DPCH To Modify LCR		01		Applicable to 1.28Mcps TDD only	YES	ignore
>>>DL Timeslot Information LCR		0 <maxno OfTSLCR ></maxno 			-	
>>>>Time Slot LCR	М		9.2.3.12a		_	
>>>>Maximum DL TX Power	0		DL Power 9.2.1.21A	Maximum allowed power on DPCH	-	
>>>>Minimum DL TX Power	0		DL Power 9.2.1.21A	Minimum allowed power on DPCH	_	
>>CCTrCH Maximum DL TX Power	0		DL Power 9.2.1.21A	Maximum allowed power on DPCH Applicable to 3.84Mcps TDD only	YES	ignore
>>CCTrCH Minimum DL TX Power	0		DL Power 9.2.1.21A	Minimum allowed power on DPCH Applicable to 3.84Mcps TDD only	YES	ignore
>Uplink Timing Advance Control LCR	0		9.2.3.13K	Applicable to 1.28Mcps TDD only	YES	ignore
Criticality Diagnostics	0		9.2.1.13		YES	ignore
HS-DSCH-RNTI	0		9.2.1.30P		YES	ignore
HS-DSCH Information Response	0		HS-DSCH TDD Information Response 9.2.3.3ab		YES	ignore
MAC-hs Reset Indicator	0		9.2.3.3ab 9.2.1.34B		YES	ignore
	, U	I	0.2.1.0-10	1	120	ignore

196

Note 1: This information element is a simplified representation of the ASN.1. Repetition 1 and repetition 2 through maxnoofRLs are represented by separate ASN.1 structures with different criticalities.

Range bound	Explanation
maxnoofCCTrCHs	Maximum number of CCTrCHs for a UE.
maxnoofTSLCRs	Maximum number of Timeslots for a UE for 1.28Mcps TDD.
maxnoofRLs	Maximum number of RLs for one UE

9.1.18 RADIO LINK FAILURE INDICATION

IE/Group Name	Presence	Range	IE Type and Reference	Semantics Description	Criticality	Assigned Criticality
Message Type	М		9.2.1.40		YES	ignore
Transaction ID	М		9.2.1.59		_	
CHOICE Reporting Object	M			Object for which the Failure shall be reported.	YES	ignore
>RL					—	
>>RL Information		1 <maxnoofrl s></maxnoofrl 			EACH	ignore
>>>RL ID	Μ		9.2.1.49		-	
>>>Cause	Μ		9.2.1.5		-	
>RLS				FDD only	-	
>>RL Set Information		1 <maxnoofrl Sets></maxnoofrl 			EACH	ignore
>>>RL Set ID	Μ		9.2.2.35		-	
>>>Cause	Μ		9.2.1.5		-	
>CCTrCH				TDD only		
>>RL ID	М		9.2.1.49		_	
>>CCTrCH List		1 <maxnoc CTrCHs></maxnoc 			EACH	ignore
>>>CCTrCH ID	М		9.2.3.2		-	
>>>Cause	М		9.2.1.5		-	

Range bound	Explanation
maxnoofRLs	Maximum number of RLs for one UE.
maxnoofRLSets	Maximum number of RL Sets for one UE.
maxnoofCCTrCHs	Maximum number of CCTrCHs for a UE.

9.1.19 RADIO LINK RESTORE INDICATION

IE/Group Name	Presence	Range	IE Type and	Semantics Description	Criticality	Assigned Criticality
			Reference	Description		Criticality
Message Type	М		9.2.1.40		YES	ignore
Transaction ID	М		9.2.1.59		-	
CHOICE Reporting Object	М			Object for which the Restoration shall be reported.	YES	ignore
>RL				TDD only	_	
>>RL Information		1 <maxno ofRLs></maxno 			EACH	ignore
>>>RL ID	М		9.2.1.49		-	
>RLS				FDD only	-	
>>RL Set Information		1 <maxno ofRLSet s></maxno 			EACH	ignore
>>>RL Set ID	М		9.2.2.35		-	
>CCTrCH				TDD only		
>>RL ID	М		9.2.1.49	-	_	
>>CCTrCH List		1 <max noCCTr CHs></max 			EACH	ignore
>>>CCTrCH ID	М		9.2.3.2		_	

Range bound	Explanation
maxnoofRLs	Maximum number of RLs for one UE.
maxnoofRLSets	Maximum number of RL Sets for one UE.
maxnoofCCTrCHs	Maximum number of CCTrCHs for a UE.

9.1.20 DL POWER CONTROL REQUEST [FDD]

IE/Group Name	Presence	Range	IE Type and Reference	Semantics Description	Criticality	Assigned Criticality
Message Type	М		9.2.1.40		YES	ignore
Transaction ID	М		9.2.1.59		_	
Power Adjustment Type	М		9.2.2.28		YES	ignore
DL Reference Power	C- Common		DL Power 9.2.1.21A		YES	ignore
Inner Loop DL PC Status	0		9.2.2.21a		YES	ignore
DL Reference Power Information	C- Individual	1 <maxnoo fRLs></maxnoo 			EACH	ignore
>RL ID	М		9.2.1.49		_	
>DL Reference Power	М		DL Power 9.2.1.21A		_	
Max Adjustment Step	C- CommonO rIndividual		9.2.2.23		YES	ignore
Adjustment Period	C- CommonO rIndividual		9.2.2.B		YES	ignore
Adjustment Ratio	C- CommonO rIndividual		9.2.2.C		YES	ignore

Condition	Explanation
Common	The IE shall be present if the Power Adjustment Type IE is set to
	'Common'.
Individual	The IE shall be present if the Power Adjustment Type IE is set to
	'Individual'.
CommonOrIndividual	The IE shall be present if the Power Adjustment Type IE is set to
	'Common' or 'Individual'.

Range Bound	Explanation
maxnoofRLs	Maximum number of RLs for one UE.

9.1.21 PHYSICAL CHANNEL RECONFIGURATION REQUEST

9.1.21.1 FDD Message

IE/Group Name	Presence	Range	IE Type and Reference	Semantics Description	Criticality	Assigned Criticality
Message Type	М		9.2.1.40		YES	reject
Transaction ID	М		9.2.1.59		-	
RL Information		1			YES	reject
>RL ID	М		9.2.1.49		_	
>DL Code Information	М		FDD DL Code Information 9.2.2.14A		YES	notify

9.1.21.2 TDD Message

IE/Group Name	Presence	Range	IE Type and Reference	Semantics Description	Criticality	Assigned Criticality
Message Type	М		9.2.1.40		YES	reject
Transaction ID	M		9.2.1.59		-	10,000
RL Information		1	0.2.11.00		YES	reject
>RL ID	М		9.2.1.49		-	10,000
>UL CCTrCH Information		0 <maxnoof< td=""><td></td><td></td><td>GLOBAL</td><td>reject</td></maxnoof<>			GLOBAL	reject
		CCTrCHs>				
>>CCTrCH ID	М		9.2.3.2		-	
>>UL DPCH Information		1			YES	notify
>>>Repetition Period	0		9.2.3.7		-	
>>>Repetition Length	0		9.2.3.6		_	
>>>TDD DPCH Offset	0		9.2.3.8A		-	
>>>UL Timeslot Information		0 <maxno OfTS></maxno 		Applicable to 3.84Mcps TDD only	_	
>>>>Time Slot	М		9.2.1.56	-	_	
>>>>Midamble Shift And Burst Type	0		9.2.3.4		Ι	
>>>>TFCI Presence	0		9.2.1.55		-	
>>>>UL Code Information	0		TDD UL Code Information 9.2.3.10A		_	
>>>UL Timeslot Information LCR		0 <maxno OfTSLCR ></maxno 		Applicable to 1.28Mcps TDD only	GLOBAL	reject
>>>>Time Slot LCR	М		9.2.3.12a		1	
>>>>Midamble Shift LCR	0		9.2.3.4C		-	
>>>>TFCI Presence	0		9.2.1.55		-	
>>>>UL Code Information LCR	0		TDD UL Code Information LCR 9.2.3.10B		_	
>DL CCTrCH Information		0 <maxno ofCCTrCH s></maxno 			GLOBAL	reject
>>CCTrCH ID	Μ		9.2.3.2		-	
>>DL DPCH Information		1			YES	notify
>>>Repetition Period	0		9.2.3.7		-	
>>>Repetition Length	0		9.2.3.6		-	
>>>TDD DPCH Offset	0		9.2.3.8A		-	
>>>DL Timeslot Information		0 <maxno OfTS></maxno 		Applicable to 3.84Mcps TDD only	-	
>>>>Time Slot	М		9.2.1.56			
>>>>Midamble Shift And Burst Type	0		9.2.3.4		-	
>>>>TFCI Presence	0		9.2.1.55		_	
>>>>DL Code Information	0		TDD DL Code Information 9.2.3.8C		_	
>>>DL Timeslot Information LCR		0 <maxno OfTSLCR ></maxno 		Applicable to 1.28Mcps TDD only	GLOBAL	reject
>>>>Time Slot LCR	М		9.2.3.12a		Ι	
>>>>Midamble Shift LCR	0		9.2.3.4C		_	
>>>>TFCI Presence	0		9.2.1.55		_	

>>>>DL Code Information LCR	0		TDD DL Code Information LCR		_	
>HS-PDSCH Timeslot Specific Information		0 <maxno ofDLts></maxno 	9.2.3.8D	Applicable to 3.84Mcps TDD only.	GLOBAL	reject
>>Time Slot	Μ		9.2.1.56		_	
>>Midamble Shift And Burst Type	М		9.2.3.4		-	
>HS-PDSCH Timeslot Specific Information LCR		0 <maxno ofDLtsLCR ></maxno 		Applicable to 1.28Mcps TDD only	GLOBAL	reject
>>Time Slot LCR	Μ		9.2.3.12a		_	
>>Midamble Shift LCR	М		9.2.3.4C		_	

Range bound	Explanation
(00T.0U	
maxnoofCCTrCHs	Maximum number of CCTrCHs for a UE.
maxnoofTS	Maximum number of Timeslots for a UE for 3.84Mcps TDD.
maxnoofTSLCR	Maximum number of Timeslots for a UE for 1.28Mcps TDD.
maxnoofDLts	Maximum number of downlink time slots per Radio Link for
	3.84Mcps TDD.
maxnoofDLtsLCR	Maximum number of Downlink time slots per Radio Link for
	1.28Mcps TDD.

9.1.22 PHYSICAL CHANNEL RECONFIGURATION COMMAND

IE/Group Name	Presence	Range	IE Type and Reference	Semantics Description	Criticality	Assigned Criticality
Message Type	М		9.2.1.40		YES	reject
Transaction ID	М		9.2.1.59		-	
CFN	М		9.2.1.9		YES	ignore
Criticality Diagnostics	0		9.2.1.13		YES	ignore

9.1.23 PHYSICAL CHANNEL RECONFIGURATION FAILURE

IE/Group Name	Presence	Range	IE Type and Reference	Semantics Description	Criticality	Assigned Criticality
Message Type	М		9.2.1.40		YES	reject
Transaction ID	М		9.2.1.59		-	
Cause	М		9.2.1.5		YES	ignore
Criticality Diagnostics	0		9.2.1.13		YES	ignore

9.1.24 UPLINK SIGNALLING TRANSFER INDICATION

9.1.24.1 FDD Message

IE/Group Name	Presence	Range	IE Type and Reference	Semantics Description	Criticality	Assigned Criticality
Message Type	Μ		9.2.1.40		YES	ignore
Transaction ID	Μ		9.2.1.59		_	
UC-ID	Μ		9.2.1.71		YES	ignore
SAI	Μ		9.2.1.52		YES	ignore
Cell GAI	0		9.2.1.5A		YES	ignore
C-RNTI	Μ		9.2.1.14		YES	ignore
S-RNTI	М		9.2.1.53		YES	ignore
D-RNTI	0		9.2.1.24		YES	ignore
Propagation Delay	Μ		9.2.2.33		YES	ignore
STTD Support Indicator	Μ		9.2.2.45		YES	ignore
Closed Loop Mode1 Support Indicator	М		9.2.2.2		YES	ignore
L3 Information	Μ		9.2.1.32		YES	ignore
CN PS Domain Identifier	0		9.2.1.12		YES	ignore
CN CS Domain Identifier	0		9.2.1.11		YES	ignore
URA Information	0		9.2.1.70B		YES	ignore
Cell GA Additional Shapes	0		9.2.1.5B		YES	ignore
DPC Mode Change Support Indicator	0		9.2.2.56		YES	ignore
Common Transport Channel Resources Initialisation Not Required	0		9.2.1.12F		YES	Ignore
Cell Capability Container FDD	0		9.2.2.D		YES	ignore
SNA Information	0		9.2.1.52Ca		YES	ignore
Cell Portion ID	0		9.2.2.E		YES	ignore
Active MBMS Bearer Service List		0 <max noofActiv eMBMS ></max 			GLOBAL	ignore
>TMGI	Μ		9.2.1.80		_	
>Transmission Mode	Μ	Ī	9.2.1.81		_	
Inter-frequency Cell List		0 <max CellsMe as></max 			GLOBAL	ignore
>DL UARFCN	М		UARFCN 9.2.1.66		_	
>UL UARFCN	0		UARFCN 9.2.1.66		_	
>Primary Scrambling Code	Μ		9.2.1.45		_	

Range bound	Explanation
maxnoofActiveMBMS	Maximum number of MBMS bearer services that are active in parallel.
maxCellsMeas	Maximum number of inter-frequency cells measured by a UE.

9.1.24.2 TDD Message

IE/Group Name	Presence	Range	IE Type and Reference	Semantics Description	Criticality	Assigned Criticality
Message Type	М		9.2.1.40		YES	ignore
Transaction ID	Μ		9.2.1.59		_	
UC-ID	Μ		9.2.1.71		YES	ignore
SAI	Μ		9.2.1.52		YES	ignore
Cell GAI	0		9.2.1.5A		YES	Ignore
C-RNTI	Μ		9.2.1.14		YES	ignore
S-RNTI	Μ		9.2.1.53		YES	ignore
D-RNTI	0		9.2.1.24		YES	ignore
Rx Timing Deviation	Μ		9.2.3.7A		YES	ignore
L3 Information	Μ		9.2.1.32		YES	ignore
CN PS Domain Identifier	0		9.2.1.12		YES	ignore
CN CS Domain Identifier	0		9.2.1.11		YES	ignore
URA Information	0		9.2.1.70B		YES	ignore
Cell GA Additional Shapes	0		9.2.1.5B		YES	ignore
Common Transport Channel Resources Initialisation Not Required	0		9.2.1.12F		YES	ignore
Cell Capability Container TDD	0		9.2.3.1a	Applicable to 3.84Mcps TDD only	YES	ignore
Cell Capability Container TDD LCR	0		9.2.3.1b	Applicable to 1.28Mcps TDD only	YES	ignore
SNA Information	0		9.2.1.52Ca	-	YES	ignore
Active MBMS Bearer Service List		0 <max noofActiv eMBMS ></max 			GLOBAL	ignore
>TMGI	Μ		9.2.1.80		_	
>Transmission Mode	М		9.2.1.81		-	

Range bound	Explanation
maxnoofActiveMBMS	Maximum number of MBMS bearer services that are active in
	parallel.

9.1.24A GERAN UPLINK SIGNALLING TRANSFER INDICATION

IE/Group Name	Presence	Range	IE type and reference	Semantics description	Criticality	Assigned Criticality
Message Type	M		9.2.1.40		YES	ignore
Transaction ID	М		9.2.1.59		-	
UC-ID	М		9.2.1.71	UC-ID may be a GERAN cell identifier.	YES	ignore
SAI	М		9.2.1.52		YES	ignore
S-RNTI	М		9.2.1.53		YES	ignore
D-RNTI	0		9.2.1.24		YES	ignore
L3 Information	М		9.2.1.32		YES	ignore
CN PS Domain Identifier	0		9.2.1.12		YES	ignore
CN CS Domain Identifier	0		9.2.1.11		YES	ignore
URA Information	0		9.2.1.70B	URA information may be GRA information	YES	ignore

9.1.25 DOWNLINK SIGNALLING TRANSFER REQUEST

IE/Group Name	Presence	Range	IE Type and Reference	Semantics Description	Criticality	Assigned Criticality
Message Type	М		9.2.1.40		YES	ignore
Transaction ID	М		9.2.1.59		_	
C-ID	М		9.2.1.6	May be a GERAN cell identifier	YES	ignore
D-RNTI	М		9.2.1.24		YES	ignore
L3 Information	М		9.2.1.32		YES	ignore
D-RNTI Release Indication	М		9.2.1.25		YES	ignore
URA-ID	0		9.2.1.70		YES	ignore
MBMS Bearer Service List		0 <maxno ofMBMS></maxno 			GLOBAL	ignore
>TMGI	М		9.2.1.80		_	
Old URA-ID	0		URA-ID		YES	ignore
			9.2.1.70			-
SRNC-ID	C-URA		RNC-ID 9.2.1.50		YES	ignore

Condition	Explanation
URA	The IE shall be present if the URA-ID IE or Old URA-ID IE is present.

Range bound	Explanation
maxnoofMBMS	Maximum number of MBMS bearer services that a UE can join.

9.1.26 RELOCATION COMMIT

IE/Group Name	Presence	Range	IE Type and Reference	Semantics Description	Criticality	Assigned Criticality
Message Type	М		9.2.1.40		YES	ignore
Transaction ID	М		9.2.1.59		-	
D-RNTI	0		9.2.1.24		YES	ignore
RANAP Relocation Information	0		9.2.1.47		YES	ignore

9.1.27 PAGING REQUEST

IE/Group Name	Presence	Range	IE Type and Reference	Semantics Description	Criticality	Assigned Criticality
Message Type	М		9.2.1.40		YES	ignore
Transaction ID	М		9.2.1.59		-	
CHOICE Paging Area	Μ				YES	ignore
>URA					_	
>>URA-ID	М		9.2.1.70	May be a GRA-ID.	_	
>Cell				UTRAN only	_	
>>C-ID	М		9.2.1.6		_	
SRNC-ID	М		RNC-ID 9.2.1.50	May be a BSC-ID.	YES	ignore
S-RNTI	М		9.2.1.53		YES	ignore
IMSI	М		9.2.1.31		YES	ignore
DRX Cycle Length Coefficient	М		9.2.1.26		YES	ignore
CN Originated Page to Connected Mode UE		01			YES	ignore
>Paging Cause	М		9.2.1.41E		_	
>CN Domain Type	М		9.2.1.11A		_	
>Paging Record Type	М		9.2.1.41F		_	

9.1.28 DEDICATED MEASUREMENT INITIATION REQUEST

IE/Group Name	Presence	Range	IE Type and Reference	Semantics Description	Criticality	Assigned Criticality
Message Type	Μ		9.2.1.40		YES	reject
Transaction ID	Μ		9.2.1.59		-	
Measurement ID	Μ		9.2.1.37		YES	reject
CHOICE Dedicated Measurement Object Type	М				YES	reject
>RL					-	
>>RL Information		1 <maxn oofRLs></maxn 			EACH	reject
>>>RL-ID	Μ		9.2.1.49		_	
>>>DPCH ID	0		9.2.3.3	TDD only	_	
>>>HS-SICH Information		0 <maxn oofHSSI CHs></maxn 		TDD only	GLOBAL	reject
>>>HS-SICH ID	Μ		9.2.3.3ad		1	
>RLS				FDD only	-	
>>RL Set Information		1 <maxn oofRLSet s></maxn 			EACH	reject
>>>RL-Set-ID	Μ		9.2.2.35		-	
>ALL RL			NULL		-	
>ALL RLS			NULL	FDD only	_	
Dedicated Measurement Type	Μ		9.2.1.18		YES	reject
Measurement Filter Coefficient	0		9.2.1.36		YES	reject
Report Characteristics	Μ		9.2.1.48		YES	reject
CFN reporting indicator	М		FN reporting indicator 9.2.1.28A		YES	reject
CFN	0		9.2.1.9		YES	reject
Partial Reporting Indicator	0		9.2.1.41Fa		YES	ignore
Measurement Recovery Behavior	0		9.2.1.38A		YES	ignore

Range bound	Explanation
maxnoofRLs	Maximum number of individual RLs a measurement can be started on.
maxnoofRLSets	Maximum number of individual RL Sets a measurement can be started
	on.

9.1.29 DEDICATED MEASUREMENT INITIATION RESPONSE

IE/Group Name	Presence	Range	IE Type and	Semantics Description	Criticality	Assigned Criticality
Maaaa Turaa	M		Reference		VEO	naia at
Message Type Transaction ID	M		9.2.1.40		YES	reject
	M		9.2.1.59		-	•
Measurement ID	М		9.2.1.37		YES	ignore
CHOICE Dedicated Measurement Object Type	0			Dedicated Measurement Object Type the measurement was initiated with	YES	ignore
>RL or ALL RL				See Note 1	-	
>>RL Information		1 <maxno ofRLs></maxno 			EACH	ignore
>>>RL ID	М		9.2.1.49		_	
>>>DPCH ID	0	1	9.2.3.3	TDD only	_	
>>>Dedicated Measurement Value	M		9.2.1.19		_	
>>>CFN	0		9.2.1.9	Dedicated Measuremen t Time Reference	_	
>>>HS-SICH ID	0		9.2.3.3ad	TDD only	YES	reject
>>>Multiple Dedicated Measurement Value Information		0 <maxno ofDPCHsP erRL-1></maxno 		Applicable to 3.84Mcps TDD only	GLOBAL	ignore
>>>DPCH ID	М		9.2.3.3	-	_	
>>>>Dedicated Measurement Value	M		9.2.1.19		-	
>>>Multiple Dedicated Measurement Value Information LCR		0 <maxno ofDPCHsL CRPerRL- 1></maxno 		Applicable to 1.28McpsTD D only	GLOBAL	ignore
>>>>DPCH ID	М		9.2.3.3		_	
>>>>Dedicated	M		9.2.1.19			
	IVI		9.2.1.19		_	
Measurement Value >>>Multiple HS-SICH Measurement Value Information		0 <maxno ofHSSICHs -1></maxno 		TDD only	GLOBAL	ignore
>>>HS-SICH ID	М		9.2.3.3ad			
>>>>Dedicated Measurement Value	М		9.2.1.19		_	
>RLS or ALL RLS				FDD only See Note 2	_	
>>RL Set Information		1 <maxno ofRLSets></maxno 			EACH	ignore
>>>RL Set ID	М		9.2.2.35		_	
>>>Dedicated	M		9.2.1.19		-	
Measurement Value >>>CFN	0		9.2.1.9	Dedicated Measuremen t Time Reference	_	
Criticality Diagnostics	0		9.2.1.13	Neidlende	YES	Ignore
Measurement Recovery Support Indicator	0		9.2.1.38C		YES	ignore

Range bound	Explanation
maxnoofRLs	Maximum number of individual RLs the measurement can be started on.
maxnoofRLSets	Maximum number of individual RL Sets the measurement can be started on.
maxnoofDPCHsPerRL	Maximum number of DPCHs per RL a measurement can be started on for 3.84Mcps TDD
maxnoofDPCHsLCRPerRL	Maximum number of DPCHs per RL a measurement can be started on for 1.28Mcps TDD
maxnoofHSSICHs	Maximum number of HSSICHs per RL a measurement can be started on

Note 1: This is a simplified representation of the ASN.1: there are two different choice tags "RL" and "ALL RL" in the ASN.1, each having exactly the same structure.

Note 2: This is a simplified representation of the ASN.1: there are two different choice tags "RLS" and "ALL RLS" in the ASN.1, each having exactly the same structure.

9.1.30 DEDICATED MEASUREMENT INITIATION FAILURE

IE/Group Name	Presence	Range	IE Type and Reference	Semantics Description	Criticality	Assigned Criticality
Message Type	М		9.2.1.40		YES	reject
Transaction ID	М		9.2.1.59		_	
Measurement ID	М		9.2.1.37		YES	ignore
Cause	М		9.2.1.5		YES	ignore
Criticality Diagnostics	0		9.2.1.13		YES	ignore
CHOICE Dedicated Measurement Object Type	0			Dedicated Measuremen t Object Type the measuremen t was initiated with	YES	ignore
>RL or ALL RL					_	
>>Unsuccessful RL Information		1 <maxno ofRLs></maxno 			EACH	ignore
>>>RL ID	М		9.2.1.49		-	
>>>Individual Cause	0		Cause 9.2.1.5		-	
>>Successful RL		0 <maxno< td=""><td></td><td></td><td>EACH</td><td>ignore</td></maxno<>			EACH	ignore
Information		ofRLs-1>				
>>>RL ID	М		9.2.1.49		_	
>>>DPCH ID	0		9.2.3.3	TDD only	-	
>>>Dedicated Measurement Value	М		9.2.1.19		_	
>>>CFN	0		9.2.1.9	Dedicated Measuremen t Time Reference	_	
>>>HS-SICH ID	0		9.2.3.3ad	TDD only	YES	reject
>RLS or ALL RLS				FDD only	_	
>>Unsuccessful RL Set Information		1 <maxno ofRLSets></maxno 			EACH	ignore
>>>RL Set ID	М		9.2.2.35		_	
>>>Individual Cause	0		Cause 9.2.1.5		-	
>>Successful RL Set Information		0 <maxno ofRLSets- 1></maxno 			EACH	ignore
>>>RL Set ID	М		9.2.2.35		_	
>>>Dedicated Measurement Value	М		9.2.1.19		_	
>>>CFN	0		9.2.1.9	Dedicated Measuremen t Time Reference	-	

Range bound	Explanation
maxnoofRLs	Maximum number of individual RLs the measurement can be started on.
maxnoofRLSets	Maximum number of individual RL Sets the measurement can be started
	on.

9.1.31 DEDICATED MEASUREMENT REPORT

IE/Group Name	Presence	Range	IE Type and Reference	Semantics Description	Criticality	Assigned Criticality
Message Type	М		9.2.1.40		YES	ignore
Transaction ID	Μ		9.2.1.59		_	
Measurement ID	М		9.2.1.37		YES	ignore
CHOICE Dedicated Measurement Object Type	Μ			Dedicated Measuremen t Object Type the measuremen t was initiated with	YES	ignore
>RL or ALL RL				See Note 1	-	
>>RL Information		1 <maxnoo fRLs></maxnoo 			EACH	ignore
>>>RL-ID	М		9.2.1.49		_	
>>>DPCH ID	0		9.2.3.3	TDD only	-	
>>>Dedicated Measurement Value Information	М		9.2.1.19A		_	
>>>HS-SICH ID	0		9.2.3.3ad	TDD only	YES	ignore
>RLS or ALL RLS				FDD only See Note 2	-	
>>RL Set Information		1 <maxnoo fRLSets></maxnoo 			EACH	ignore
>>>RL Set ID	М		9.2.2.35		-	
>>>Dedicated Measurement Value Information	М		9.2.1.19A		_	
Measurement Recovery Reporting Indicator	0		9.2.1.38B		YES	ignore

Range bound	Explanation
maxnoofRLs	Maximum number of individual RLs the measurement can be started
	on.
maxnoofRLSets	Maximum number of individual RL Sets the measurement can be started on.

Note 1: This is a simplified representation of the ASN.1: there are two different choice tags "RL" and "ALL RL" in the ASN.1, each having exactly the same structure.

Note 2: This is a simplified representation of the ASN.1: there are two different choice tags "RLS" and "ALL RLS" in the ASN.1, each having exactly the same structure.

9.1.32 DEDICATED MEASUREMENT TERMINATION REQUEST

IE/Group Name	Presence	Range	IE Type and Reference	Semantics Description	Criticality	Assigned Criticality
Message Type	Μ		9.2.1.40		YES	ignore
Transaction ID	Μ		9.2.1.59		-	
Measurement ID	М		9.2.1.37		YES	ignore

9.1.33 DEDICATED MEASUREMENT FAILURE INDICATION

IE/Group Name	Presence	Range	IE Type and Reference	Semantics Description	Criticality	Assigned Criticality
Message Type	М		9.2.1.40		YES	ignore
Transaction ID	М		9.2.1.59		_	
Measurement ID	М		9.2.1.37		YES	ignore
Cause	М		9.2.1.5		YES	ignore
CHOICE Dedicated Measurement Object Type	0			Dedicated Measuremen t Object Type the measuremen t was initiated with	YES	ignore
>RL or ALL RL					-	
>>Unsuccessful RL Information		1 <maxnoof RLs></maxnoof 			EACH	ignore
>>>RL ID	М		9.2.1.49		-	
>>>Individual Cause	0		Cause 9.2.1.5		-	
>RLS or ALL RLS				FDD only	_	
>>Unsuccessful RL Set Information		1 <maxnoof RLSets></maxnoof 			EACH	ignore
>>>RL Set ID	М		9.2.2.35		-	
>>>Individual Cause	0		Cause 9.2.1.5		-	

Range bound	Explanation
maxnoofRLs	Maximum number of individual RLs the measurement can be started on.
maxnoofRLSets	Maximum number of individual RL Sets the measurement can be started
	on.

9.1.34 COMMON TRANSPORT CHANNEL RESOURCES RELEASE REQUEST

IE/Group Name	Presence	Range	IE Type and Reference	Semantics Description	Criticality	Assigned Criticality
Message Type	М		9.2.1.40		YES	ignore
Transaction ID	М		9.2.1.59		_	
D-RNTI	М		9.2.1.24		YES	ignore

9.1.35 COMMON TRANSPORT CHANNEL RESOURCES REQUEST

IE/Group Name	Presence	Range	IE Type and Reference	Semantics Description	Criticality	Assigned Criticality
Message Type	М		9.2.1.40		YES	reject
Transaction ID	М		9.2.1.59		_	
D-RNTI	Μ		9.2.1.24		YES	reject
C-ID	0		9.2.1.6		YES	reject
Transport Bearer Request Indicator	M		9.2.1.61	Request a new transport bearer or to use an existing bearer for the user plane.	YES	reject
Transport Bearer ID	М		9.2.1.60	Indicates the lur transport bearer to be used for the user plane.	YES	reject
Permanent NAS UE Identity	0		9.2.1.73		YES	ignore
Binding ID	0		9.2.1.3	Shall be ignored if bearer establishme nt with ALCAP.	YES	ignore
Transport Layer Address	0		9.2.1.62	Shall be ignored if bearer establishme nt with ALCAP.	YES	ignore
MBMS Bearer Service List		0 <max noofMB MS></max 			GLOBAL	notify
>TMGI	М		9.2.1.80		_	

Range bound	Explanation					
maxnoofMBMS	Maximum number of MBMS bearer services that a UE can join.					

9.1.36 COMMON TRANSPORT CHANNEL RESOURCES RESPONSE

9.1.36.1 FDD Message

IE/Group Name	Presence	Range	IE Type and Reference	Semantics Description	Criticality	Assigned Criticality
Message Type	М		9.2.1.40		YES	reject
Transaction ID	М		9.2.1.59		-	-
S-RNTI	Μ		9.2.1.53		YES	ignore
C-RNTI	0		9.2.1.14		YES	ignore
FACH Info for UE Selected S-CCPCH		1			YES	ignore
>FACH Flow Control Information	М		9.2.1.26C		YES	ignore
Transport Layer Address	0		9.2.1.62		YES	ignore
Binding Identity	0		9.2.1.3		YES	ignore
Criticality Diagnostics	0		9.2.1.13		YES	ignore
C-ID	М		9.2.1.6		YES	ignore
Active MBMS Bearer Service List		0 <maxnoo fActiveMB MS></maxnoo 			GLOBAL	ignore
>TMGI	Μ		9.2.1.80		_	
>Transmission Mode	М		9.2.1.81		_	

Range bound Explanation			
maxnoofActiveMBMS	Maximum number of MBMS bearer services that are active in		
	parallel.		

9.1.36.2 TDD Message

IE/Group Name	Presence	Range	IE Type and Reference	Semantics Description	Criticality	Assigned Criticality
Message Type	М		9.2.1.40		YES	reject
Transaction ID	Μ		9.2.1.59		-	
S-RNTI	Μ		9.2.1.53		YES	ignore
C-RNTI	0		9.2.1.14		YES	ignore
FACH Info for UE Selected S-CCPCHs		1			YES	ignore
>FACH Flow Control Information	М		9.2.1.26C		YES	ignore
Transport Layer Address	0		9.2.1.62		YES	ignore
Binding Identity	0		9.2.1.3		YES	ignore
Criticality Diagnostics	0		9.2.1.13		YES	ignore
C-ID	Μ		9.2.1.6		YES	ignore
Active MBMS Bearer Service List		0 <maxno ofActiveMB MS></maxno 			GLOBAL	ignore
>TMGI	М		9.2.1.80		_	
>Transmission Mode	М		9.2.1.81		_	

Range bound	Explanation
maxnoofActiveMBMS	Maximum number of MBMS bearer services that are active in
	parallel.

9.1.37 COMMON TRANSPORT CHANNEL RESOURCES FAILURE

IE/Group Name	Presence	Range	IE Type and Reference	Semantics Description	Criticality	Assigned Criticality
Message Type	М		9.2.1.40		YES	reject
Transaction ID	М		9.2.1.59		_	
S-RNTI	М		9.2.1.53		YES	ignore
Cause	М		9.2.1.5		YES	ignore
Criticality Diagnostics	0		9.2.1.13		YES	ignore

9.1.38 COMPRESSED MODE COMMAND [FDD]

IE/Group Name	Presence	Range	IE Type and Reference	Semantics Description	Criticality	Assigned Criticality
Message Type	М		9.2.1.40		YES	ignore
Transaction ID	М		9.2.1.59		-	
Active Pattern Sequence Information	М		9.2.2.A		YES	ignore

9.1.39 ERROR INDICATION

IE/Group Name	Presence	Range	IE Type and	Semantics Description	Criticality	Assigned Criticality
			Reference			
Message Type	Μ		9.2.1.40		YES	ignore
Transaction ID	М		9.2.1.59		-	
Cause	0		9.2.1.5		YES	ignore
Criticality Diagnostics	0		9.2.1.13		YES	ignore
S-RNTI	0		9.2.1.53		YES	ignore
D-RNTI	0		9.2.1.24		YES	ignore

9.1.40 DL POWER TIMESLOT CONTROL REQUEST [TDD]

IE/Group Name	Presence	Range	IE Type and Reference	Semantics Description	Criticality	Assigned Criticality
Message Type	М		9.2.1.40		YES	ignore
Transaction ID	Μ		9.2.1.59		-	
DL Time Slot ISCP Info	0		9.2.3.2D	Mandatory for 3.84Mcps TDD, not applicable to 1.28Mcps TDD	YES	ignore
DL Time Slot ISCP Info LCR	0		9.2.3.2F	Mandatory for 1.28Mcps TDD, not applicable to 3.84Mcps TDD	YES	ignore
Primary CCPCH RSCP	0		9.2.3.5		YES	ignore
Primary CCPCH RSCP Delta	0		9.2.3.5a		YES	ignore

9.1.41 RADIO LINK PREEMPTION REQUIRED INDICATION

IE/Group Name	Presence	Range	IE Type and Reference	Semantics Description	Criticality	Assigned Criticality
Message Type	М		9.2.1.40		YES	ignore
Transaction ID	М		9.2.1.59		_	
RL Information		0 <maxno ofRLs></maxno 			EACH	ignore
>RL ID	М		9.2.1.49		_	
>E-DCH MAC-d Flow Specific Information		0 <maxno ofEDCHM ACdFlows ></maxno 			EACH	ignore
>>E-DCH MAC-d Flow ID	М		9.2.2.4MB		_	
HS-DSCH MAC-d Flow Specific Information		0 <maxno ofMACdFl ows></maxno 			EACH	ignore
>HS-DSCH MAC-d Flow ID	М		9.2.1.300		-	

Range bound	Explanation		
maxnoofRLs	Maximum number of radio links for one UE		
maxnoofMACdFlows	Maximum number of HS-DSCH MAC-d flows		
maxnoofEDCHMACdFlows	Maximum number of E-DCH MAC-d flows		

9.1.42 RADIO LINK CONGESTION INDICATION

IE/Group Name	Presence	Range	IE Type and Reference	Semantics Description	Criticality	Assigned Criticality
Message Type	М		9.2.1.40		YES	ignore
Transaction ID	М		9.2.1.59		-	
Congestion Cause	0		9.2.1.79		YES	ignore
RL Information		1 <maxno ofRLs></maxno 			EACH	ignore
>RL ID	М		9.2.1.49		-	
>DCH Rate Information		1 <maxno ofDCHs></maxno 			EACH	ignore
>>DCH ID	М		9.2.1.16		_	
>>Allowed Rate Information	0		9.2.1.2A		_	
>E-DCH MAC-d Flow Specific Information		0 <maxno ofEDCHM ACdFlows ></maxno 			EACH	ignore
>>E-DCH MAC-d Flow ID	М		9.2.2.4MB		-	

Range bound	Explanation		
maxnoofRLs	Maximum number of Radio Links for one UE		
maxnoofDCHs	Maximum number of DCHs for one UE.		
maxnoofEDCHMACdFlows	Maximum number of E-DCH MAC-d flows		

9.1.43 COMMON MEASUREMENT INITIATION REQUEST

IE/Group Name	Presence	Range	IE Type and Reference	Semantics Description	Criticality	Assigned Criticality
Message Type	М		9.2.1.40		YES	reject
Transaction ID	М		9.2.1.59		_	
Measurement ID	М		9.2.1.37		YES	reject
CHOICE Common Measurement Object Type >Cell	M				YES	reject
>>Reference Cell Identifier	М		UTRAN Cell Identifier 9.2.1.71	May be a GERAN Cell Identifier		
>>Time Slot	0		9.2.1.56	3.84Mcps TDD only	_	
>>Time Slot LCR	0		9.2.3.12a	1.28Mcps TDD only	_	
>>Neighbouring Cell Measurement Information		0 <maxnoof MeasNCells ></maxnoof 		UTRAN only	-	
>>>CHOICE Neighbouring Cell Measurement Information					_	
>>>Neighbourin g FDD Cell Measurement Information				FDD only	-	
>>>>Neighbo uring FDD Cell Measurement Information	M		9.2.1.41G		_	
>>>>Neighbourin g TDD Cell Measurement Information				3.84Mcps TDD only	_	
>>>>Neighbo uring TDD Cell Measurement Information	М		9.2.1.41H		_	
>>>>Additional Neighbouring Cell Measurement Information					-	
>>>>Neighbo uring TDD Cell Measurement InformationLC R				1.28Mcps TDD only	_	
>>>>>Neig hbouring TDD Cell Measureme nt InformationL	М		9.2.1.41Dd		YES	reject
CR Common Measurement	M		9.2.1.12C		YES	reject
Type Measurement Filter	0		9.2.1.41	UTRAN only	YES	reject
Coefficient						
Report Characteristics	M		9.2.1.48		YES	reject
SFN reporting indicator	Μ		FN reporting indicator		YES	reject

		9.2.1.28A			
SFN	0	9.2.1.52A	UTRAN only	YES	reject
Common Measurement Accuracy	0	9.2.1.12A	UTRAN only	YES	reject
Measurement Recovery Behavior	0	9.2.1.38A	UTRAN only	YES	ignore

Range bound	Explanation
maxnoofMeasNCell	Maximum number of neighbouring cells on which
	measurements can be performed.

9.1.44 COMMON MEASUREMENT INITIATION RESPONSE

IE/Group Name	Presence	Range	IE Type and Reference	Semantics Description	Criticality	Assigned Criticality
Message Type	М		9.2.1.40		YES	reject
Transaction ID	М		9.2.1.59		_	
Measurement ID	М		9.2.1.37		YES	ignore
CHOICE Common Measurement Object Type	0			Common Measuremen t Object Type that the measuremen t was initiated with.	YES	ignore
>Cell					_	
>Common Measurement value	М		9.2.1.12D		_	
SFN	0		9.2.1.52A	Common Measuremen t Time Reference, UTRAN only.	YES	ignore
Criticality Diagnostics	0		9.2.1.13		YES	ignore
Common Measurement Achieved Accuracy	0		Common Measurem ent Accuracy 9.2.1.12A	UTRAN only	YES	ignore
Measurement Recovery Support Indicator	0		9.2.1.38C	UTRAN only	YES	ignore

9.1.45 COMMON MEASUREMENT INITIATION FAILURE

IE/Group Name	Presence	Range	IE Type and Reference	Semantics Description	Criticality	Assigned Criticality
Message Type	Μ		9.2.1.40		YES	reject
Transaction ID	Μ		9.2.1.59		-	
Measurement ID	Μ		9.2.1.37		YES	ignore
Cause	М		9.2.1.5		YES	ignore
Criticality Diagnostics	0		9.2.1.13		YES	ignore

9.1.46 COMMON MEASUREMENT REPORT

IE/Group Name	Presence	Range	IE Type and Reference	Semantics Description	Criticality	Assigned Criticality
Message Type	М		9.2.1.40		YES	ignore
Transaction ID	М		9.2.1.59		_	
Measurement ID	М		9.2.1.37		YES	ignore
CHOICE Common Measurement Object Type	Μ			Common Measuremen t Object Type that the measuremen t was initiated with.	YES	ignore
>Cell					_	
>>Common Measurement Value Information	Μ		9.2.1.12E		_	
SFN	0		9.2.1.52A	Common Measuremen t Time Reference, UTRAN only.	YES	ignore
Measurement Recovery Reporting Indicator	0		9.2.1.38B	UTRAN only	YES	ignore

9.1.47 COMMON MEASUREMENT TERMINATION REQUEST

IE/Group Name	Presence	Range	IE Type and Reference	Semantics Description	Criticality	Assigned Criticality
Message Type	М		9.2.1.40		YES	ignore
Transaction ID	М		9.2.1.59		-	
Measurement ID	М		9.2.1.37		YES	ignore

9.1.48 COMMON MEASUREMENT FAILURE INDICATION

IE/Group Name	Presence	Range	IE Type and Reference	Semantics Description	Criticality	Assigned Criticality
Message Type	М		9.2.1.40		YES	ignore
Transaction ID	М		9.2.1.59		_	
Measurement ID	М		9.2.1.37		YES	ignore
Cause	М		9.2.1.5		YES	ignore

9.1.49 INFORMATION EXCHANGE INITIATION REQUEST

IE/Group Name	Presence	Range	IE Type and Reference	Semantics Description	Criticality	Assigned Criticality
Message Type	М		9.2.1.40		YES	reject
Transaction ID	М		9.2.1.59		_	
Information Exchange ID	М		9.2.1.31A		YES	reject
CHOICE Information Exchange Object Type	М				YES	reject
>Cell					_	
>>C-ID	М		9.2.1.6	May be a GERAN cell identifier	-	
>Additional Information Exchange Object Types					-	
>>GSM Cell					_	
>>>CGI	М		9.2.1.5D		-	
>>MBMS Bearer Service					_	
>>>MBMS Bearer Service List		1 <maxno ofMBMS></maxno 			GLOBAL	reject
>>>>TMGI	М		9.2.1.80		_	
Information Type	М		9.2.1.31E		YES	reject
Information Report Characteristics	М		9.2.1.31C		YES	reject

Range bound	Explanation				
maxnoofMBMS	Maximum number of MBMS bearer services that a UE can join.				

9.1.50 INFORMATION EXCHANGE INITIATION RESPONSE

IE/Group Name	Presence	Range	IE Type and Reference	Semantics Description	Criticality	Assigned Criticality
Message Type	М		9.2.1.40		YES	reject
Transaction ID	Μ		9.2.1.59		Ι	
Information Exchange ID	М		9.2.1.31A		YES	ignore
CHOICE Information Exchange Object Type	0				YES	ignore
>Cell					-	
>>Requested Data Value	М		9.2.1.48A		-	
>Additional Information Exchange Object Types					-	
>>MBMS Bearer Service					-	
>>>MBMS Bearer Service List		1 <maxno ofMBMS></maxno 			GLOBAL	ignore
>>>>TMGI	М		9.2.1.80		_	
>>>Requested Data Value	М		9.2.1.48A		-	
Criticality Diagnostics	0		9.2.1.13		YES	ignore

Range bound	Explanation
maxnoofMBMS	Maximum number of MBMS bearer services that a UE can join.

9.1.51 INFORMATION EXCHANGE INITIATION FAILURE

IE/Group Name	Presence	Range	IE Type and Reference	Semantics Description	Criticality	Assigned Criticality
Message Type	М		9.2.1.40		YES	reject
Transaction ID	М		9.2.1.59		-	
Information Exchange ID	М		9.2.1.31A		YES	ignore
Cause	М		9.2.1.5		YES	ignore
Criticality Diagnostics	0		9.2.1.13		YES	ignore

9.1.52 INFORMATION REPORT

IE/Group Name	Presence	Range	IE Type and Reference	Semantics Description	Criticality	Assigned Criticality
Message Type	Μ		9.2.1.40		YES	ignore
Transaction ID	Μ		9.2.1.59		-	
Information Exchange ID	М		9.2.1.31A		YES	ignore
CHOICE Information Exchange Object Type	М				YES	ignore
>Cell					-	
>Requested Data Value Information	М		9.2.1.48B		-	

9.1.53 INFORMATION EXCHANGE TERMINATION REQUEST

IE/Group Name	Presence	Range	IE Type and Reference	Semantics Description	Criticality	Assigned Criticality
Message Type	М		9.2.1.40		YES	ignore
Transaction ID	Μ		9.2.1.59		_	
Information Exchange ID	Μ		9.2.1.31A		YES	ignore

9.1.54 INFORMATION EXCHANGE FAILURE INDICATION

IE/Group Name	Presence	Range	IE Type and Reference	Semantics Description	Criticality	Assigned Criticality
Message Type	М		9.2.1.40		YES	ignore
Transaction ID	Μ		9.2.1.59		-	
Information Exchange ID	М		9.2.1.31A		YES	ignore
Cause	Μ		9.2.1.5		YES	ignore

9.1.55 RESET REQUEST

IE/Group Name	Presence	Range	IE Type and Reference	Semantic s Descripti on	Criticality	Assigned Criticality
Message Type	М		9.2.1.40		YES	reject
Transaction ID	М		9.2.1.59		-	

RNC-ID	М		9.2.1.50	Identity of the sending RNC	YES	reject
CHOICE Reset Indicator	М				YES	reject
>Context					_	
>>Context Information		1 <maxre setContext ></maxre 			EACH	reject
>>>CHOICE Context Type	Μ				-	
>>>SRNTI					_	
>>>>S-RNTI	М		9.2.1.53		_	
>>>DRNTI					_	
>>>>D-RNTI	М		9.2.1.24		_	
>All Contexts			NULL		_	
>Context Group					—	
>>Context Group Information		1 <maxre setContext Groups></maxre 			EACH	reject
>>>S-RNTI Group	М		9.2.1.53a		_	

Range bound	Explanation
maxResetContext	Maximum number of contexts that can be reset by
	one RESET message.
maxResetContextGroups	Maximum number of context groups that can be reset
	by one RESET message.

9.1.56 RESET RESPONSE

IE/Group Name	Presence	Range	IE Type and Reference	Semantics Description	Criticality	Assigned Criticality
Message Type	Μ		9.2.1.40		YES	reject
Transaction ID	М		9.2.1.59		_	
RNC-ID	М		9.2.1.50	Identity of the sending RNC	YES	ignore
Criticality Diagnostics	0		9.2.1.13		YES	ignore

9.1.57 RADIO LINK ACTIVATION COMMAND

9.1.57.1 FDD Message

IE/Group Name	Presence	Range	IE Type and Reference	Semantics Description	Criticality	Assigned Criticality
Message Type	М		9.2.1.46		YES	ignore
Transaction ID	М		9.2.1.62		-	
Delayed activation		1 <maxnoofrl< td=""><td></td><td></td><td>EACH</td><td>ignore</td></maxnoofrl<>			EACH	ignore
Information		S>				
>RL ID	М		9.2.1.49		-	
>Delayed Activation	М		9.2.1.19Ab		-	
Update						

9.1.57.2 TDD Message

IE/Group Name	Presence	Range	IE Type and Reference	Semantics Description	Criticality	Assigned Criticality
Message Type	М		9.2.1.46		YES	ignore
Transaction ID	М		9.2.1.62		-	
Delayed activation		1 <maxnoofrl< td=""><td></td><td></td><td>EACH</td><td>ignore</td></maxnoofrl<>			EACH	ignore
Information		S>				
>RL ID	М		9.2.1.49		-	
>Delayed Activation	М		9.2.1.19Ab		-	
Update						

9.1.58 RADIO LINK PARAMETER UPDATE INDICATION

9.1.58.1 FDD Message

IE/Group name	Presence	Range	IE Type and Reference	Semantic Description	Criticality	Assigned Criticality
Message type	Μ		9.2.1.40		YES	ignore
Transaction ID	М		9.2.1.59		-	
HS-DSCH FDD Update Information	0		9.2.2.19c		YES	ignore
RL Information		0 <max noofRLs</max 			EACH	ignore
		>				
>RL ld	Μ		9.2.1.49		-	
>Phase Reference Update Indicator	0		9.2.2.27B		Ι	
E-DCH FDD Update Information	0		9.2.2.19e		YES	ignore

9.1.58.2 TDD Message

IE/Group name	Presence	Range	IE Type and Reference	Semantic Description	Criticality	Assigned Criticality
Message type	М		9.2.1.40		YES	ignore
Transaction ID	Μ		9.2.1.59		-	
HS-DSCH TDD Update Information	0		9.2.3.3ac		YES	ignore

9.1.59 UE MEASUREMENT INITIATION REQUEST [TDD]

IE/Group Name	Presence	Range	IE Type and Reference	Semantics Description	Criticality	Assigned Criticality
Message Type	М		9.2.1.40		YES	reject
Transaction ID	М		9.2.1.59		-	
Allowed Queing Time	0		9.2.1.2		YES	reject
Measurement ID	М		9.2.1.37		YES	reject
UE Measurement Type	М		9.2.3.13Fh		YES	reject
UE Measurement Timeslot information HCR	0		9.2.3.13Fe	3.84 Mcps TDD only	YES	reject
UE Measurement Timeslot information LCR	0		9.2.3.13Ff	1.28 Mcps TDD only	YES	reject
Measurement Filter Coefficient	0		9.2.1.36		YES	reject
UE Measurement Report Characteristics	М		9.2.3.13Fc		YES	reject
UE Measurement Parameter Modification Allowed	0		9.2.3.13Fb		YES	reject

9.1.60 UE MEASUREMENT INITIATION RESPONSE [TDD]

IE/Group Name	Presence	Range	IE Type and Reference	Semantics Description	Criticality	Assigned Criticality
Message Type	Μ		9.2.1.40		YES	reject
Transaction ID	Μ		9.2.1.59		-	
Measurement ID	M		9.2.1.37		YES	ignore
Measurement Filter Coefficient	0		9.2.1.36		YES	reject
UE Measurement Report Characteristics	0		9.2.3.13Fc		YES	reject
Criticality Diagnostics	0		9.2.1.13		YES	ignore

9.1.61 UE MEASUREMENT INITIATION FAILURE [TDD]

IE/Group Name	Presence	Range	IE Type and Reference	Semantics Description	Criticality	Assigned Criticality
Message Type	М		9.2.1.40		YES	reject
Transaction ID	М		9.2.1.59		_	,
Measurement ID	М		9.2.1.37		YES	ignore
Cause	М		9.2.1.5		YES	ignore
Criticality Diagnostics	0		9.2.1.13		YES	ignore

9.1.62 UE MEASUREMENT REPORT [TDD]

IE/Group Name	Presence	Range	IE Type and Reference	Semantics Description	Criticality	Assigned Criticality
Message Type	М		9.2.1.40		YES	ignore
Transaction ID	М		9.2.1.59		-	
Measurement ID	М		9.2.1.37		YES	ignore
UE Measurement Value	М		9.2.3.13Fj		YES	ignore
Information						-

9.1.63 UE MEASUREMENT TERMINATION REQUEST [TDD]

IE/Group Name	Presence	Range	IE Type and Reference	Semantics Description	Criticality	Assigned Criticality
Message Type	Μ		9.2.1.40		YES	ignore
Transaction ID	М		9.2.1.59		-	
Measurement ID	M		9.2.1.37		YES	ignore

9.1.64 UE MEASUREMENT FAILURE INDICATION [TDD]

IE/Group Name	Presence	Range	IE Type and Reference	Semantics Description	Criticality	Assigned Criticality
Message Type	M		9.2.1.40		YES	ignore
Transaction ID	М		9.2.1.59		-	
Measurement ID	М		9.2.1.37		YES	ignore
Cause	М		9.2.1.5		YES	ignore

9.1.65 IUR INVOKE TRACE

IE/Group Name	Presence	Range	IE Type and Reference	Semantics Description	Criticality	Assigned Criticality
Message Type	М		9.2.1.40		YES	ignore
Transaction ID	Μ		9.2.1.59		_	
D-RNTI	0		9.2.1.24		YES	ignore
Trace Reference	Μ		9.2.1.58c		YES	ignore
UE Identity	Μ		9.2.1.66A		YES	ignore
Trace Recording Session Reference	М		9.2.1.58b		YES	ignore
List Of Interfaces To Trace		0maxnoo fInterfaces			EACH	ignore
>Interface	M		ENUMERA TED (lub, lur,)			
Trace Depth	М		9.2.1.58a		YES	ignore

Range bound	Explanation
maxnoofInterfaces	Maximum of Interfaces to be traced.

9.1.66 IUR DEACTIVATE TRACE

IE/Group Name	Presence	Range	IE Type and Reference	Semantics Description	Criticality	Assigned Criticality
Message Type	М		9.2.1.40		YES	ignore
Transaction ID	Μ		9.2.1.59		_	
D-RNTI	0		9.2.1.24		YES	ignore
Trace Reference	М		9.2.1.58c		YES	ignore

9.1.67 MBMS ATTACH COMMAND

IE/Group Name	Presence	Range	IE Type and Reference	Semantics Description	Criticality	Assigned Criticality
Message Type	М		9.2.1.40		YES	ignore
Transaction ID	М		9.2.1.59		-	
MBMS Bearer Service List		1 <maxno ofMBMS></maxno 			GLOBAL	ignore
>TMGI	М		9.2.1.80		-	
CHOICE UE State	0				YES	ignore
>CELL_FACH/CELL_PCH					-	
>>D-RNTI	М		9.2.1.24		-	
>URA_PCH					-	
>>SRNC-ID	М		RNC-ID		_	
			9.2.1.50			
>>URA-ID	Μ		9.2.1.70		_	

Range bound	Explanation
maxnoofMBMS	Maximum number of MBMS bearer services that a UE can join.

9.1.68 MBMS DETACH COMMAND

IE/Group Name	Presence	Range	IE Type and Reference	Semantics Description	Criticality	Assigned Criticality
Message Type	М		9.2.1.40		YES	ignore
Transaction ID	М		9.2.1.59		-	
MBMS Bearer Service List		1 <maxno ofMBMS></maxno 			GLOBAL	ignore
>TMGI	М		9.2.1.80		-	
CHOICE UE State	0				YES	ignore
>CELL_FACH/CELL_PCH					-	
>>D-RNTI	М		9.2.1.24		-	
>URA_PCH					-	
>>SRNC-ID	М		RNC-ID		-	
			9.2.1.50			
>>URA-ID	М		9.2.1.70		—	

Range bound	Explanation
maxnoofMBMS	Maximum number of MBMS bearer services that a UE can join.

9.1.69 DIRECT INFORMATION TRANSFER

IE/Group Name	Presence	Range	IE Type and Reference	Semantics Description	Criticality	Assigned Criticality
Message Type	М		9.2.1.40		YES	ignore
Transaction ID	Μ		9.2.1.59		-	
RNC-ID	М		9.2.1.50	ID of an RNC which initiates the procedure	YES	ignore
Provided Information	М		9.2.1.85		YES	ignore

9.2 Information Element Functional Definition and Contents

9.2.0 General

Subclause 9.2 presents the RNSAP IE definitions in tabular format. The corresponding ASN.1 definition is presented in subclause 9.3. In case there is a contradiction between the tabular format in subclause 9.2 and the ASN.1 definition, the ASN.1 shall take precedence, except for the definition of conditions for the presence of conditional elements, in which the tabular format shall take precedence.

When specifying information elements which are to be represented by bitstrings, if not otherwise specifically stated in the semantics description of the concerned IE or elsewhere, the following principle applies with regards to the ordering of bits:

- The first bit (leftmost bit) contains the most significant bit (MSB);
- The last bit (rightmost bit) contains the least significant bit (LSB);
- When importing bitstrings from other specifications, the first bit of the bitstring contains the first bit of the concerned information;

9.2.1 Common Parameters

This subclause contains parameters that are common to FDD and TDD.

9.2.1.1 Allocation/Retention Priority

This parameter indicates the priority level in the allocation and retention of transport channel resources in DRNS. DRNS may use the Allocation/Retention priority information of the transport channels composing the RL to prioritise requests for RL Setup/addition and reconfiguration. In similar way, DRNS may use the allocation/Retention priority information of the transport channels composing the RL to prioritise which RL shall be set to failure, in case prioritisation is possible. See Annex A.

IE/Group Name	Presence	Range	IE Type and Reference	Semantics Description
Priority Level	M		INTEGER(0. .15)	This IE indicates the priority of the request. Usage: Value "0" means "Spare"; It shall be treated as a logical error if received. Values between 1 and 14 are ordered in decreasing order of priority, '1' being the highest and '14' the lowest. Value "15" means "No Priority".
Pre-emption Capability	Μ		ENUMERAT ED(shall not trigger pre- emption, may trigger pre-emption)	
Pre-emption Vulnerability	М		ENUMERAT ED(not pre- emptable, pre- emptable)	

9.2.1.2 Allowed Queuing Time

This parameter specifies the maximum queuing time that is allowed in the DRNS until the DRNS must start to execute the request.

IE/Group Name	Presence	Range	IE Type and Reference	Semantics Description
Allowed Queuing Time			INTEGER(1. .60)	Unit: Seconds

9.2.1.2A Allowed Rate Information

The *Allowed Rate Information* IE indicates the TFI corresponding to the highest allowed bit rate for the uplink and/or the downlink of a DCH. The SRNC is allowed to use any rate being lower than or equal to the rate corresponding to the indicated TFI.

IE/Group Name	Presence	Range	IE Type and Reference	Semantics Description
Allowed UL Rate	0		INTEGER(1. .maxTFcount)	"1": TFI 0, "2": TFI 1, "3": TFI 2,
Allowed DL Rate	0		INTEGER(1. .maxTFcount)	"1": TFI 0, "2": TFI 1, "3": TFI 2,

9.2.1.2B Altitude and Direction

This IE contains a description of Altitude and Direction.

IE/Group Name	Presence	Range	IE Type and Reference	Semantics Description
Direction of Altitude	М		ENUMERAT ED(Height, Depth)	
Altitude	M		INTEGER(02 ¹⁵ -1)	The relation between the value (N) and the altitude (a) in meters it describes is $N \le a < N+1$, except for $N=2^{15}-1$ for which the range is extended to include all grater values of (a).

9.2.1.2C Antenna Co-location Indicator

The Antenna Co-location Indicator indicates whether the antenna of the serving and neighbouring cells are approximately co-located.

IE/Group Name	Presence	Range	IE Type and Reference	Semantics Description
Antenna Co-location			ENUMERAT	
Indicator			ED(co-	
			located,)	

9.2.1.3 Binding ID

The Binding ID is the identifier of a user data stream.

In case of transport bearer establishment with ALCAP [3][35], this IE contains the identifier that is allocated at the DRNS and that is unique for each transport bearer under establishment to/from the DRNS.

If the Transport Layer Address contains an IP address [33], this IE contains the UDP port [34] intended to be used for the user plane transport.

IE/Group Name	Presence	Range	IE Type and Reference	Semantics Description
Binding ID			OCTET STRING (14,)	If the Binding ID includes an UDP port, the UDP port is included in octet 1 and 2. The first octet of the UDP port field shall be included in the first octet of the Binding ID.

9.2.1.4 BLER

This Block Error Rate defines the target radio interface Transport Block Error Rate of the transport channel. BLER is used by the DRNS to determine the needed SIR targets, for admission control and power management reasons.

IE/Group Name	Presence	Range	IE Type and Reference	Semantics Description
BLER			INTEGER(-	Step 0.1. (Range –6.30).
			630)	It is the Log10 of the BLER

9.2.1.4A Block STTD Indicator

Void.

9.2.1.4B Burst Mode Parameters

The Burst Mode Parameters IE provides all the relevant information in order to able IPDL in the Burst mode.

IE/Group name	Presence	Range	IE Type and Reference	Semantics Description
Burst Start	М		INTEGER(0. .15)	See [10] and [22]
Burst Length	М		INTEGER(1 025)	See [10] and [22]
Burst freq	М		INTEGER(1. .16)	See [10] and [22]

9.2.1.5 Cause

The purpose of the cause information element is to indicate the reason for a particular event for the whole protocol.

3GPP TS 25.423 version 6.11.0 Release 6

228

IE/Group Name	Presence	Range	IE Type and Reference	Semantics Description
CHOICE Cause Group	М			
SRadio Network Layer SRadio Network Layer Cause	M		ENUMERATED (Unknown C-ID, Cell not Available, Power Level not Supported, UL Scrambling Code Already in Use, DL Radio Resources not Available, Measurement not Supported For The Object, Combining Resources Not Available, Combining not Supported, Reconfiguration not Allowed, Requested Configuration not Supported, Synchronisation Failure, Requested Tx Diversity Mode not Supported, Measurement Temporarily not Available, Unspecified, Invalid CM Settings, Reconfiguration CFN not Elapsed, Number of DL Codes Not Supported, Dedicated Transport Channel Type not Supported, UL Shared Channel Type not Supported, UL Shared Channel Type not Supported, UL Shared Channel Type not Supported, UL Shared Channel Type not Supported, UL Spreading Factor not Supported, Destination Node B, RL Already Activated/Allocated, , Number of UL Codes Not Supported, DPC Mode Change not Supported, Cell reserved for operator use, DPC Mode Change not Supported, Information Provision not Supported, Information Provision not Supported, Cell reserved for operator use, DPC Mode Change not Supported, Cell reserved for operator use, DPC Mode Change not Supported, Information Provision Provision Provision Provision Pr	
>Transport Layer			E-DCH not supported)	
>>Transport Layer Cause	Μ		ENUMERATED (Transport Resource Unavailable, Unspecified,)	
>Protocol				
>>Protocol Cause	Μ		ENUMERATED (Transfer Syntax Error, Abstract Syntax Error (Reject), Abstract Syntax Error (Ignore and Notify), Message not Compatible with Receiver State, Semantic Error, Unspecified, Abstract Syntax Error (Falsely	

		Constructed Message),)
>Misc		
>>Miscellaneous Cause	М	ENUMERATED (Control Processing Overload, Hardware Failure, O&M Intervention, Not enough User Plane Processing Resources, Unspecified,)

The meaning of the different cause values is described in the following table. In general, "not supported" cause values indicate that the concerned capability is missing. On the other hand, "not available" cause values indicate that the concerned capability is present, but insufficient resources were available to perform the requested action.

Radio Network Layer cause	Meaning
Cell not Available	The concerned cell is not available
Cell reserved for operator use	The concerned cell is reserved for operator use
Combining not Supported	The DRNS does not support the RL combining for the concerned cells
Combining Resources Not	The value of the received Diversity Control Field IE was set to "Must",
Available	but the DRNS cannot perform the requested combining
CM not Supported	The concerned cell(s) do not support Compressed Mode
Common Transport Channel Type	The concerned cell(s) do not support the RACH and/or FACH Common
not Supported	Transport Channel Type
Dedicated Transport Channel Type	The concerned cell(s) do not support the Dedicated Transport Channel
not Supported	Туре
Delayed Activation not Supported	The concerned cell(s) do not support delayed activation of RLs
DL Radio Resources not Available	The DRNS does not have sufficient DL radio resources available
DL SF not Supported	The concerned cell(s) do not support the requested DL SF
DL Shared Channel Type not Supported	The concerned cell(s) do not support the Downlink Shared Channel Type
DPC Mode Change not Supported	The concerned cells do not support the DPC mode changes
E-DCH not supported	The concerned cell(s) do not support E-DCH
F-DPCH not supported	The concerned cell(s) do not support the Fractional DPCH
Information Provision not	The RNS doesn"t support provision of the requested information for the
supported for the object	concerned object types
Information temporarily not available	The RNS can temporarily not provide the requested information
Invalid CM Settings	The concerned cell(s) consider the requested Compressed Mode settings invalid
Measurement not Supported For	At least one of the concerned cell(s) does not support the requested
The Object	measurement on the concerned object type
Measurement Repetition Rate not Compatible with Current Measurements	The requested parameters for a forwarded UE measurement are not compatible with the current measurement schedule in the SRNC.
Measurement Temporarily not Available	The DRNS can temporarily not provide the requested measurement value
Number of DL Codes not Supported	The concerned cell(s) do not support the requested number of DL codes
Number of UL Codes not Supported	The concerned cell(s) do not support the requested number of UL codes
Power Level not Supported	A DL power level was requested which the concerned cell(s) do not support
Power Balancing status not compatible	The power balancing status in the SRNC is not compatible with that of the DRNC.
RL Timing Adjustment not Supported	The concerned cell(s) do not support adjustments of the RL timing
Reconfiguration CFN not Elapsed	The requested action cannot be performed due to that a COMMIT
	message was received previously, but the concerned CFN has not yet elapsed
Reconfiguration not Allowed	The SRNC does currently not allow the requested reconfiguration
Requested Configuration not	The concerned cell(s) do not support the requested configuration i.e.

Supported	power levels, Transport Formats, physical channel parameters,
Requested Tx Diversity mode not	The concerned cell(s) do not support the requested transmit diversity
Supported	mode
RL Already Activated/ Allocated	The DRNS has already allocated an RL with the requested RL ID for this
	UE Context
Synchronisation Failure	Loss of UL Uu synchronisation
Transaction not Supported by	The requested action cannot be performed due to lack of support of the
Destination Node B	corresponding action in the destination Node B
UE not Capable to Implement	The UE is not capable to initiate/report a requested measurement due to
Measurement	its current state or capabilities.
UL Radio Resources not Available	The DRNS does not have sufficient UL radio resources available
UL Scrambling Code Already in	The concerned UL scrambling code is already in use for another UE
Use	
UL SF not Supported	The concerned cell(s) do not support the requested minimum UL SF
UL Shared Channel Type not	The concerned cell(s) do not support the Uplink Shared Channel Type
Supported	
Unknown C-ID	The DRNS is not aware of a cell with the provided C-ID
Unknown RNTI	The SRNC or DRNC is not aware of a UE indicated with the provided
	RNTI
Unspecified	Sent when none of the above cause values applies but still the cause is
	Radio Network Layer related

Transport Network Layer cause	Meaning
Transport resource unavailable	The required transport resources are not available
Unspecified	Sent when none of the above cause values applies but still the cause is
	Transport Network Layer related

Protocol cause	Meaning
Abstract Syntax Error (Reject)	The received message included an abstract syntax error and the
	concerned criticality indicated "reject" (see subclause 10.3)
Abstract Syntax Error (Ignore and	The received message included an abstract syntax error and the
Notify)	concerned criticality indicated "ignore and notify" (see subclause 10.3)
Abstract syntax error (falsely	The received message contained IEs or IE groups in wrong order or with
constructed message)	too many occurrences (see subclause 10.3)
Message not Compatible with	The received message was not compatible with the receiver state (see
Receiver State	subclause 10.4)
Semantic Error	The received message included a semantic error (see subclause 10.4)
Transfer Syntax Error	The received message included a transfer syntax error (see subclause
	10.2)
Unspecified	Sent when none of the above cause values applies but still the cause is
	Protocol related

Miscellaneous cause	Meaning
Control Processing Overload	DRNS control processing overload
Hardware Failure	DRNS hardware failure
Not enough User Plane Processing	DRNS has insufficient user plane processing resources available
Resources	
O&M Intervention	Operation and Maintenance intervention related to DRNS equipment
Unspecified	Sent when none of the above cause values applies and the cause is not
	related to any of the categories Radio Network Layer, Transport Network
	Layer or Protocol.

9.2.1.5A Cell Geographical Area Identity (Cell GAI)

The Cell Geographical Area is used to identify the geographical area of a cell. The area is represented as a polygon. See ref. [25].

IE/Group Name	Presence	Range	IE Type and Reference	Semantics Description
Cell GAI Geographical Co-ordinates		1 <maxnoofpoints></maxnoofpoints>		
>Latitude Sign	М		ENUMERAT ED(North, South)	
>Degrees of Latitude	Μ		INTEGER(02 ²³ -1)	The IE value (N) is derived by this formula: $N \le 2^{23} X /90 < N+1$ X being the latitude in degree (0° 90°)
>Degrees of Longitude	М		INTEGER(-2 ²³ 2 ²³ -1)	The IE value (N) is derived by this formula: $N \le 2^{2^4} X / 360 < N+1$ X being the longitude in degree (-180°+180°)

Range bound	Explanation	
maxnoofPoints	Maximum no. of points in polygon.	

9.2.1.5B Cell Geographical Area Additional Shapes (Cell GAI Additional Shapes)

IE/Group Name	Presence	Range	IE Type and Reference	Semantics Description
CHOICE Cell GAI				
Additional Shapes				
>GA Point With				
Uncertainty				
>>GA Point With	M		9.2.1.30A	Ellipsoid point with
Uncertainty				uncertainty circle
>GA Ellipsoid point				
with uncertainty Ellipse				
>>GA Ellipsoid	M		9.2.1.30B	Ellipsoid point with
point with uncertainty				uncertainty Ellipse
Ellipse				
>GA Ellipsoid point				
with altitude				
>>GA Ellipsoid	M		9.2.1.30C	Ellipsoid point with altitude
point with altitude				
>GA Ellipsoid point				
with altitude and				
uncertainty Ellipsoid				
>>GA Ellipsoid	M		9.2.1.30D	Ellipsoid point with altitude
point with altitude				and uncertainty Ellipsoid
and uncertainty				
Ellipsoid				
>GA Ellipsoid Arc				
>>GA Ellipsoid Arc	М		9.2.1.30E	Ellipsoid Arc

This IE is used to provide several descriptions of the geographical area of a cell.

9.2.1.5C Cell Capacity Class Value

The *Cell Capacity Class Value* IE contains the capacity class for both the uplink and downlink. *Cell Capacity Class Value* IE is the value that classifies the cell capacity with regards to the other cells. *Cell Capacity Class Value* IE only indicates resources that are configured for traffic purposes.

IE/Group Name	Presence	Range	IE Type and	Semantics Description
Uplink Cell Capacity Class Value	М		Reference INTEGER(1. .100,)	Value 1 shall indicate the minimum uplink cell capacity, and 100 shall indicate the maximum uplink cell capacity. . There should be linear relation between uplink cell capacity and Uplink Cell
Downlink Cell Capacity Class Value	M		INTEGER(1. .100,)	Capacity Class Value. Value 1 shall indicate the minimum downlink cell capacity, and 100 shall indicate the maximum downlink cell capacity. There should be linear relation between downlink cell capacity and Downlink Cell Capacity Class Value.

9.2.1.5D Cell Global Identifier (CGI)

The Cell Global Identifier IE contains the Cell Global Identity as defined in ref. [1].

IE/Group Name	Presence	Range	IE Type and Reference	Semantics Description
LAI		1		
>PLMN Identity	M		OCTET STRING (3)	 digits 0 to 9, two digits per octet, each digit encoded 0000 to 1001, 1111 used as filler bit 4 to 1 of octet n encoding digit 2n-1 bit 8 to 5 of octet n encoding digit 2n The PLMN Identity consists of 3 digits from MCC followed by either a filler plus 2 digits from MNC (in case of 2 digit MNC) or 3 digits from MNC (in case of a 3 digit MNC).
>LAC	Μ		OCTET STRING (2)	0000 and FFFE not allowed
СІ	Μ		OCTET STRING (2)	

9.2.1.6 Cell Identifier (C-ID)

The C-ID (Cell Identifier) is the identifier of a cell in one RNS.

IE/Group Name	Presence	Range	IE Type and Reference	Semantics Description
C-ID			INTEGER (065535)	

9.2.1.7 Cell Individual Offset

Cell individual offset is an offset that will be applied by UE to the measurement results for a Primary-CPICH[FDD]/ Primary-CCPCH[TDD] or for GSM Carrier RSSI according to [16].

IE/Group Name	Presence	Range	IE Type and Reference	Semantics Description
Cell Individual Offset			INTEGER(-20+20)	-20 -> -10dB -19 -> -9.5dB +20 -> +10dB

9.2.1.8 Cell Parameter ID

The Cell Parameter ID identifies unambiguously the [3.84 Mcps TDD - Code Groups, Scrambling Codes, Midambles and Toffset] [1.28 Mcps TDD - SYNC-DL and SYNC-UL sequences, the scrambling codes and the midamble codes] (see ref. [20]).

IE/Group Name	Presence	Range	IE Type and Reference	Semantics Description
Cell Parameter ID			INTEGER(0. .127,)	

9.2.1.9 CFN

Connection Frame Number for the radio connection, see ref. [17].

IE/Group Name	Presence	Range	IE Type and Reference	Semantics Description
CFN			INTEGER(0. . 255)	

9.2.1.10 CFN Offset

Void

9.2.1.11 CN CS Domain Identifier

Identification of the CN node in the CS Domain.

IE/Group Name	Presence	Range	IE Type and Reference	Semantics Description
PLMN Identity	M		OCTET STRING (3)	 digits 0 to 9, two digits per octet, each digit encoded 0000 to 1001, 1111 used as filler bit 4 to 1 of octet n encoding digit 2n-1 bit 8 to 5 of octet n encoding digit 2n The PLMN Identity consists of 3 digits from MCC followed by either a filler plus 2 digits from MNC (in case of 2 digit MNC) or 3 digits from MNC (in case of a 3 digit MNC).
LAC	Μ		OCTET STRING (2)	0000 and FFFE not allowed

9.2.1.11A CN Domain Type

Identifies the type of core network domain.

IE/Group Name	Presence	Range	IE Type and Reference	Semantics Description
CN Domain Type			ENUMERAT ED(CS domain, PS domain, Don't care,)	See in [16]

9.2.1.12 CN PS Domain Identifier

Identification of the CN Node in the PS Domain.

IE/Group Name	Presence	Range	IE Type and Reference	Semantics Description
PLMN Identity	M		OCTET STRING (3)	 digits 0 to 9, two digits per octet, each digit encoded 0000 to 1001, 1111 used as filler bit 4 to 1 of octet n encoding digit 2n-1 bit 8 to 5 of octet n encoding digit 2n The PLMN Identity consists of 3 digits from MCC followed by either a filler plus 2 digits from MNC (in case of 2 digit MNC) or 3 digits from MNC (in case of a 3 digit MNC).
LAC	М		OCTET STRING (2)	0000 and FFFE not allowed
RAC	М		OCTET STRING (1)	

9.2.1.12A Common Measurement Accuracy

The Common Measurement Accuracy IE indicates the accuracy of the common measurement.

IE/Group Name	Presence	Range	IE Type and Reference	Semantics Description
CHOICE Common Measurement Accuracy	М			
>T _{UTRAN-GPS} Measurement Accuracy Class				
>>TutRAN-GPS Measurement Accuracy Class	М		T _{UTRAN-GPS} Accuracy Class 9.2.1.59B	

9.2.1.12B Common Measurement Object Type

Void.

9.2.1.12C Common Measurement Type

The Common Measurement Type identifies which measurement that shall be performed.

IE/Group Name	Presence	Range	IE Type and Reference	Semantics Description
Common Measurement Type			ENUMERATED (UTRAN GPS Timing of Cell Frames for UE Positioning, SFN-SFN Observed Time Difference, load, transmitted carrier power, received total wide band power, UL timeslot ISCP, , RT Load, NRT Load Information, UpPTS interference)	UL timeslot ISCP shall only be used by TDD. For measurements, which are requested on the lur-g interface, only load, RT Load and NRT Load information are used. "UpPTS interference" is used by 1.28Mcps TDD only

9.2.1.12D Common Measurement Value

The Common Measurement Value shall be the most recent value for this measurement, for which the reporting criteria were met.

IE/Group Name	Presence	Range	IE Type and Reference	Semantics Description	Criticality	Assigned Criticality
CHOICE Common	М				-	
Measurement Value						
> TUTRAN-GPS				UTRAN only	_	
Measurement Value						
Information						
>>T _{UTRAN-GPS}	Μ		9.2.1.59D		-	
Measurement						
Value Information						
> SFN-SFN				UTRAN only	-	
Measurement Value						
Information						
>>SFN-SFN	Μ		9.2.1.52C		-	
Measurement						
Value Information						
>Load Value					_	
>>Load Value	Μ		9.2.1.33A		-	
>Transmitted Carrier				UTRAN only	-	
Power Value						
>>Transmitted	Μ		Transmitted		-	
Carrier Power			Carrier Power			
Value			9.2.1.59A			
>Received Total				UTRAN only	-	
Wide Band Power						
Value						
>>Received Total	М		Received		-	
Wide Band Power			Total Wide			
Value			Band Power			
			9.2.2.35A			
>UL Timeslot ISCP				TDD Only	-	
Value						
>>UL Timeslot	М		UL Timeslot		-	
ISCP Value			ISCP			
			9.2.3.13A		-	
>Additional Common					-	
Measurement Values						
>>RT Load Value	N4		0.04.500			ieur
>>>RT Load	М		9.2.1.50B		YES	ignore
Value >>NRT Load						
>>NRT Load Information Value					-	
>>>NRT Load	M		9.2.1.411		YES	ignore
	IVI		9.2.1.411		162	ignore
Information Value >>UpPTS				1.28Mcps TDD Only		
interference				1.2010/CPS TUD UNIY		
>>>UpPTS	M		INTEGER	According to mapping		
interference Value			(0127,)	in [24]		
			(0121,)	[∠4]		

9.2.1.12E Common Measurement Value Information

The *Common Measurement Value Information* IE provides information both on whether the Common Measurement Value is provided in the message or not and if provided also the Common Measurement Value itself.

IE/Group Name	Presence	Range	IE Type and Reference	Semantics Description
CHOICE Measurement	М			
Availability				
>Measurement Available				
>>Common Measurement	М		9.2.1.12D	
Value				
>Measurement not Available			NULL	

9.2.1.12F Common Transport Channel Resources Initialisation Not Required

If present, this IE indicates that as far as the DRNC is concerned, there is no need to initiate a Common Transport Channel Resources Initialisation procedure if the SRNC wants to allocate common transport channel resources in the new cell.

IE/Group Name	Presence	Range	IE Type and Reference	Semantics Description
Common Transport			ENUMERAT	
Channel Resources			ED(Not	
Initialisation Not Required			Required)	

9.2.1.12G Coverage Indicator

The Coverage Indicator indicates whether the serving and the neighbouring cell are overlapped, i.e. the cells have approximately same coverage area or whether the neighbouring cell covers or contained in the serving cell.

IE/Group Name	Presence	Range	IE Type and Reference	Semantics Description
Coverage Indicator			ENUMERAT	
			ED(Overlap,	
			Covers,	
			Contained	
			in,)	

9.2.1.13 Criticality Diagnostics

The *Criticality Diagnostics* IE is sent by an RNC when parts of a received message have not been comprehended or were missing, or if the message contained logical errors. When applicable, it contains information about which IEs that were not comprehended or were missing.

For further details on how to use the Criticality Diagnostics IE, see Annex C.

IE/Group Name	Presence	Range	IE Type and Reference	Semantics Description	Criticality	Assigned Criticality
Procedure ID		01		Procedure ID is to be used if Criticality Diagnostics is part of Error Indication procedure, and not within the response message of the same procedure that caused the error	-	
>Procedure Code	М		INTEGER(0255		-	
>Ddmode	М		ENUMERATED(FDD, TDD, Common)	Common = common to FDD and TDD. Common Ddmode is also applicable for lur- g procedures listed in section 7.	-	
Triggering Message	0		ENUMERATED(i nitiating message, successful outcome, unsuccessful outcome, outcome, outcome)	The Triggering Message is used only if the Criticality Diagnostics is part of Error Indication.	-	
Procedure Criticality	0		ENUMERATED(r eject, ignore, notify)	This Procedure Criticality is used for reporting the Criticality of the Triggering message (Procedure).	-	
Transaction ID	0		Transaction ID		-	
Information Element Criticality Diagnostics		0 <max noof errors></max 			-	
>IE Criticality	М		ENUMERATED(r eject, ignore, notify)	The IE Criticality is used for reporting the criticality of the triggering IE. The value "Ignore" shall never be used.	-	
>IE ID	M		INTEGER(0655 35)	The IE ID of the not understood or missing IE as defined in the ASN.1 part of the specification.	-	
>Repetition Number	0		INTEGER(0255)	The Repetition Number IE gives • in case of a not understood IE: The number of occurrences of the reported IE up to and including the not understood occurrence • in case of a missing IE: The number of occurrences up to but not including the missing occurrence. Note: All the counted	-	

			occurrences of the reported IE must have the same topdown hierarchical message structure of IEs with assigned criticality above them.		
>Message Structure	0	9.2.1.39A	The Message Structure IE describes the structure in which the not understood or missing IE was detected. This IE is included if the not understood IE is not the top level of the message.	YES	ignore
>Type of Error	М	ENUMERATED(not understood, missing,)		YES	ignore

Range bound	Explanation
maxnooferrors	Maximum number of IE errors allowed to be reported with a single
	message.

9.2.1.14 C-RNTI

C-RNTI (Cell RNTI) is the UE identifier allocated by the DRNS to be used over the radio interface. It is unique in the cell. One UE Context has one unique C-RNTI value allocated in the DRNS.

IE/Group Name	Presence	Range	IE Type and Reference	Semantics Description
C-RNTI			INTEGER(0. .65535)	

9.2.1.14A CTFC

The CTFC is an integer number calculated in accordance with [16], subclause 14.10. Regarding the channel ordering, for all transport channels, "TrCH1" corresponds to the transport channel having the lowest transport channel identity among all configured transport channels on this CCTrCH. "TrCH2" corresponds to the transport channel having the next lowest transport channel identity, and so on.

IE/Group Name	Presence	Range	IE Type and Reference	Semantics Description
CHOICE CTFC Format				
>2 bits long				
>>CTFC value	М		INTEGER (03)	
>4 bits long				
>>CTFC value	М		INTEGER (015)	
>6 bits long				
>>CTFC value	М		INTEGER (063)	
>8 bits long				
>>CTFC value	М		INTEGER (0255)	
>12 bits long				
>>CTFC value	М		INTEGER (04095)	
>16 bits long				
>>CTFC value	М		INTEGER (065535)	
>max nb bits long				
>>CTFC value	М		INTEGER (0maxCTFC)	

Range Bound	Explanation
MaxCTFC	Maximum number of the CTFC value is calculated according to the following: $\sum_{i=1}^{I} (L_i - 1)P_i$
	with the notation according to ref. [16]

9.2.1.15 DCH Combination Indicator

Void

9.2.1.16 DCH ID

The DCH ID is the identifier of an active dedicated transport channel. It is unique for each active DCH among the active DCHs simultaneously allocated for the same UE.

IE/Group Name	Presence	Range	IE Type and Reference	Semantics Description
DCH ID			INTEGER (0255)	

9.2.1.16A DCH Information Response

The DCH Information IE provides information for DCHs that have been established or modified.

IE/Group Name	Presence	Range	IE Type and Reference	Semantics Description	Criticality	Assigned Criticality
DCH Information Response		1 <maxno ofDCHs></maxno 		Several DCHs belonging to the same set of coordinated DCHs may be included.	_	
>DCH ID	Μ		9.2.1.16		—	
>Binding ID	0		9.2.1.3		_	
>Transport Layer Address	0		9.2.1.62		_	
>Allowed Rate Information	0		9.2.1.2A		YES	ignore

Range bound	Explanation
maxnoofDCHs	Maximum number of DCHs for one UE.

9.2.1.17 Dedicated Measurement Object Type

Void.

9.2.1.18 Dedicated Measurement Type

The Dedicated Measurement Type identifies the type of measurement that shall be performed.

IE/Group Name	Presence	Range	IE Type and	Semantics Description
			Reference	
Dedicated Measurement			ENUMERAT	RSCP and HS-SICH
Туре			ED(SIR, SIR	Receptions Quality are used
			Error,	by TDD only, Rx Timing
			Transmitted	Deviation is used by 3.84
			Code Power,	TDD only, Rx Timing
			RSCP, Rx	Deviation LCR is used by
			Timing	1.28 TDD only,
			Deviation,	Round Trip Time, SIR Error
			Round Trip	are used by FDD only.
			Time,, Rx	Angle Of Arrival LCR is used
			Timing	by 1.28Mcps TDD only.
			Deviation	
			LCR, Angle	
			Of Arrival	
			LCR,	
			HS-SICH	
			Reception	
			Quality)	

NOTE: For definitions of the measurement types refer to ref. [11] and [14].

9.2.1.19 Dedicated Measurement Value

The Dedicated Measurement Value shall be the most recent value for this measurement, for which the reporting criteria were met.

IE/Group Name	Presence	Range	IE Type and Reference	Semantics Description	Criticality	Assigned Criticality
CHOICE Dedicated Measurement Value	М				-	
<i>>SIR Value</i> >>SIR Value	M		INTEGER(063)	According to mapping in ref. [23] and [24]		
>SIR Error Value				FDD Only	_	
>>SIR Error Value	М		INTEGER(0125)	According to mapping in [23]	-	
>Transmitted Code Power Value					_	
>>Transmitted Code Power Value	М		INTEGER(0127)	According to mapping in ref. [23] and [24] Values 0 to 9 and 123 to 127 shall not be used.	_	
>RSCP				TDD Only	_	
>>RSCP	М		INTEGER(0127)	According to mapping in ref. [24]	_	
>Rx Timing Deviation Value				3.84Mcps TDD Only	-	
>>Rx Timing Deviation	M		INTEGER(08191)	According to mapping in [24]	-	
>Round Trip Time				FDD Only	-	
>>Round Trip Time	М		INTEGER(032767)	According to mapping in [23]	_	
>Additional Dedicated Measurement Values					_	
>>Rx Timing Deviation Value LCR				1.28Mcps TDD Only	YES	reject
>>>Rx Timing Deviation LCR	М		INTEGER(0511)	According to mapping in [24]	-	
>>Angle of Arrival Value LCR				1.28Mcps TDD only	YES	reject
>>>AOA LCR	М		INTEGER(0719)	According to mapping in [24]	_	
>>>AOA LCR Accuracy Class	Μ		ENUMER ATED(A, B, C, D, E, F, G, H,)	According to mapping in [24]	-	
>>HS-SICH reception quality				Applicable to TDD only	-	
>>>HS-SICH reception quality Value		1			YES	reject
>>>>Failed HS-SICH	М		INTEGER (020)	According to mapping in [24]	_	
>>>Missed HS-SICH	Μ		INTEGER (020)	According to mapping in [24]	-	
>>>Total HS-SICH	М		INTEGER (020)	According to mapping in [24]	_	

9.2.1.19A Dedicated Measurement Value Information

The *Dedicated Measurement Value Information* IE provides information both on whether or not the Dedicated Measurement Value is provided in the message and if provided also the Dedicated Measurement Value itself.

IE/Group Name	Presence	Range	IE Type and Reference	Semantics Description	Criticality	Assigned Criticality
CHOICE Measurement Availability Indicator	М				-	
>Measurement Available					-	
>>Dedicated Measurement Value	М		9.2.1.19		-	
>>CFN	0		9.2.1.9	Dedicated Measuremen t Time Reference	_	
>Measurement not Available			NULL		-	

9.2.1.19Aa Delayed Activation

The *Delayed Activation* IE indicates that the activation of the DL power shall be delayed until an indicated CFN or until a separate activation indication is received.

IE/Group Name	Presence	Range	IE Type and Reference	Semantics Description
CHOICE Delayed Activation	Μ			
> CFN				
>> Activation CFN	Μ		CFN 9.2.1.7	
> Separate Indication			NULL	

9.2.1.19Ab Delayed Activation Update

The Delayed Activation Update IE indicates a change of the activation of the DL power for a specific RL.

IE/Group Name	Presence	Range	IE Type and Reference	Semantics Description
CHOICE Delayed Activation Update	М			
> Activate				
>> CHOICE Activation Type	М			
>>> Synchronised				
>>>> Activation CFN	М		CFN 9.2.1.7	
>>> Unsynchronised			NULL	
>> Initial DL TX Power	М		DL Power 9.2.1.21	
>> First RLS Indicator	0		9.2.2.16A	FDD Only
>> Propagation Delay	0		9.2.2.35	FDD Only
> Deactivate				
>> CHOICE Deactivation type	М			
>>> Synchronised				
>>>> Deactivation CFN	Μ		CFN 9.2.1.7	
>>> Unsynchronised			NULL	

9.2.1.19B DGPS Corrections

The DGPS Corrections IE contains DGPS information used by the UE Positioning A-GPS method. For further details on the meaning of parameters, see [31].

IE/Group Name	Presence	Range	IE Type and Reference	Semantics Description
GPS TOW	М		INTEGER(0. .604799)	Time in seconds. This field indicates the baseline time for which the corrections are valid
Status/Health	М		ENUMERAT ED (UDRE scale 1.0, UDRE scale 0.75, UDRE scale 0.5, UDRE scale 0.3, UDRE scale 0.1, no data, invalid data)	This field indicates the status of the differential corrections
Satellite DGPS Corrections Information		1 <maxnosat></maxnosat>		
>SatID	М		SAT ID 9.2.1.50A	
>IODE	M		BIT STRING(8)	This IE is the sequence number for the ephemeris for the particular satellite. It can be used to determine if new ephemeris is used for calculating the corrections that are provided. This eight- bit IE is incremented for each new set of ephemeris for the satellite and may occupy the numerical range of [0, 239] during normal operations.
>UDRE	M		ENUMERAT ED (UDRE ≤1.0m, 1.0m < UDRE ≤ 4.0m, 4.0m < UDRE ≤ 8.0m, 8.0m < UDRE,)	User Differential Range Error. This field provides an estimate of the uncertainty (1- σ) in the corrections for the particular satellite. The value in this field shall be multiplied by the UDRE Scale Factor in the common Corrections Status/Health field to determine the final UDRE estimate for the particular satellite
>PRC	М		INTEGER(-20472047)	Scaling factor 0.32 meters
>Range Correction Rate	М		INTEGER(- 127 127)	Scaling factor 0.032 m/s

Range Bound	Explanation
maxNoSat	Maximum number of satellites for which information can be
	provided

9.2.1.19C Discard Timer

The *Discard Timer* IE defines the time to live for a MAC-hs SDU starting from the instant of its arrival into an HSDPA Priority Queue. The DRNS shall use this information to discard out-of-date MAC-hs SDUs from the HSDPA Priority Queues.

IE/Group Name	Presence	Range	IE type and	Semantics description
			reference	
Discard Timer			ENUMERAT	Unit: ms
			ED (20, 40,	
			60, 80, 100,	
			120, 140,	
			160, 180,	
			200, 250,	
			300, 400,	
			500, 750,	
			1000, 1250,	
			1500, 1750,	
			2000, 2500,	
			3000, 3500,	
			4000, 4500,	
			5000, 7500,	
)	

9.2.1.20 Diversity Control Field

The Diversity Control Field indicates if the current RL may, must or must not be combined with the already existing RLs.

IE/Group Name	Presence	Range	IE Type and Reference	Semantics Description
Diversity Control Field			ENUMERAT ED(May, Must, Must not,)	

9.2.1.21 Diversity Indication

Void.

9.2.1.21A DL Power

The *DL Power* IE indicates a power level relative to the [FDD - primary CPICH power] [TDD - PCCPCH power] configured in a cell. [FDD - If referred to a DPCH, it indicates the power of the transmitted DPDCH symbols. If referred to an F-DPCH, it indicates the Reference F-DPCH TX Power]. If Transmit Diversity is applied to a downlink physical channel, the *DL Power* IE indicates the power offset between the linear sum of the power for this downlink physical channel on all branches and the [FDD - primary CPICH power] [TDD - PCCPCH power] configured in a cell.

[TDD - If referred to a DPCH, it indicates the power of a spreading factor 16 code, the power for a spreading factor 1 code would be 12 dB higher].

IE/Group Name	Presence	Range	IE Type and Reference	Semantics Description
DL Power			INTEGER (- 350150)	Value = DL Power /10 Unit dB Range –35.0 +15.0 Step 0.1dB

9.2.1.22 Downlink SIR Target

Void

9.2.1.23 DPCH Constant Value

DPCH Constant Value is the power margin used by a UE to set the proper uplink power.

IE/Group Name	Presence	Range	IE Type and Reference	Semantics Description
DPCH Constant Value			INTEGER (- 1010)	Unit dB Granularity 1 dB.

9.2.1.24 D-RNTI

The D-RNTI identifies the UE Context in the DRNC.

IE/Group Name	Presence	Range	IE Type and Reference	Semantics Description
D-RNTI			INTEGER(0. .2^20 –1)	

9.2.1.25 D-RNTI Release Indication

The D-RNTI Release Indication indicates whether or not a DRNC shall release the D-RNTI allocated for a particular UE.

IE/Group Name	Presence	Range	IE Type and Reference	Semantics Description
D-RNTI Release Indication			ENUMERAT	
			ED(Release D-RNTI, not	
			Release	
			D-RNTI)	

9.2.1.26 DRX Cycle Length Coefficient

The DRX Cycle Length Coefficient is used as input for the formula to establish the paging occasions to be used in DRX.

IE/Group Name	Presence	Range	IE Type and Reference	Semantics Description
DRX Cycle Length			INTEGER	Refers to 'k' in the formula as
Coefficient			(39)	specified in ref. [15],
				Discontinuous Reception.

9.2.1.26A DSCH ID

Void.

9.2.1.26Aa DSCH Initial Window Size

Void.

9.2.1.26B DSCH Flow Control Information

Void.

9.2.1.26Ba DSCH-RNTI

Void.

9.2.1.26Bb Extended GSM Cell Individual Offset

Extended GSM Cell individual offset is an offset that will be applied by UE to the measurement results for GSM carrier RSSI according to [16]. It shall be used when the offset exceeds the range of values that can be indicated using the *Cell Individual Offset* IE (Subclause 9.2.1.7).

IE/Group Name	Presence	Range	IE Type and Reference	Semantics Description
Extended GSM Cell Individual			INTEGER (-	Unit in dB. Step size is 1 dB.
Offset			5011	
			1150)	

9.2.1.26C FACH Flow Control Information

The FACH Flow Control Information IE provides flow control information for each scheduling priority class for the FACH FP over Iur.

IE/Group Name	Presence	Range	IE Type and Reference	Semantics Description	Criticality	Assigned Criticality
FACH Flow Control Information		116			_	
>FACH Scheduling Priority	М		Scheduling Priority Indicator 9.2.1.51A		_	
>MAC-c/sh SDU Length		1 <maxnb MAC- c/shSDUL ength></maxnb 			-	
>>MAC-c/sh SDU Length	Μ		9.2.1.34		_	
>FACH Initial Window Size	М		9.2.1.27		-	

Range bound	Explanation
maxNbMAC-c/shSDULength	Maximum number of different MAC-c/sh SDU lengths.

9.2.1.27 FACH Initial Window Size

Indicates the initial number of MAC-c/sh SDUs that may be transmitted before an acknowledgement is received from the DRNC.

IE/Group N	lame Pre	sence	Range	IE Type and Reference	Semantics Description
FACH Initial Wind	low Size			INTEGER(0. .255)	Number of frames (MAC-c/sh SDUs.) 255 = Unlimited number of FACH data frames.

9.2.1.28 FACH Priority Indicator

Void

9.2.1.28A FN Reporting Indicator

Frame Number reporting indicator.

Indicates if the SFN or CFN shall be included together with the reported measurement value.

IE/Group Name	Presence	Range	IE Type and	Semantics Description
			Reference	
FN reporting indicator			ENUMERAT	
			ED(FN	
			reporting	
			required, FN	
			reporting not	
			required)	

9.2.1.29 Frame Handling Priority

This parameter indicates the priority level to be used during the lifetime of the DCH, [TDD - DSCH] for temporary restriction of the allocated resources due overload reason.

IE/Group Name	Presence	Range	IE Type and Reference	Semantics Description
Frame Handling Priority			INTEGER (015)	0=Lowest Priority,
			(010)	15=Highest Priority

9.2.1.30 Frame Offset

Frame Offset is the required offset between the dedicated channel downlink transmission frames (CFN, Connection Frame Number) and the broadcast channel frame offset (Cell Frame Number). The Frame Offset is used in the translation between Connection Frame Number (CFN) on Iub/Iur and least significant 8 bits of SFN (System Frame Number) on Uu. The Frame Offset is UE and cell specific.

IE/Group Name	Presence	Range	IE Type and Reference	Semantics Description
Frame Offset			INTEGER (0255)	Frames

9.2.1.30A GA Point with Uncertainty

This IE contains one of the possible descriptions of a Cell Geographical Area.

IE/Group Name	Presence	Range	IE Type and Reference	Semantics Description
Geographical Coordinates	М		9.2.1.30F	
Uncertainty Code	М		INTEGER(0127)	The uncertainty "r" is derived from the "uncertainty code" k by $r = 10x(1.1^{k}-1)$

9.2.1.30B GA Ellipsoid Point with Uncertainty Ellipse

This IE contains one of the possible descriptions of a Cell Geographical Area.

IE/Group Name	Presence	Range	IE Type and Reference	Semantics Description
Geographical Coordinates	М		9.2.1.30F	
Uncertainty Ellipse	М		9.2.1.68A	
Confidence	М		INTEGER(
			0127)	

9.2.1.30C GA Ellipsoid Point with Altitude

This IE contains one of the possible descriptions of a Cell Geographical Area.

IE/Group Name	Presence	Range	IE Type and Reference	Semantics Description
Geographical Coordinates	М		9.2.1.30F	
Altitude and direction	М		9.2.1.2B	

9.2.1.30D GA Ellipsoid Point with Altitude and Uncertainty Ellipsoid

This IE contains one of the possible descriptions of a Cell Geographical Area.

IE/Group Name	Presence	Range	IE Type and	Semantics Description
			Reference	
Geographical Coordinates	М		9.2.1.30F	
Altitude and direction	М		9.2.1.2B	
Uncertainty Ellipse	М		9.2.1.68A	
Uncertainty Altitude	М		INTEGER(
			0127)	
Confidence	Μ		INTEGER(
			0127)	

9.2.1.30E GA Ellipsoid Arc

This IE contains one of the possible descriptions of a Cell Geographical Area.

IE/Group Name	Presence	Range	IE Type and Reference	Semantics Description
Geographical Coordinates	M		9.2.1.30F	
Inner radius	М		INTEGER(02 ¹⁶ -1)	The relation between the value (N) and the radius (r) in meters it describes is $5N \le r < 5(N+1)$, except for N=2 ¹⁶ -1 for which the range is extended to include all grater values of (r).
Uncertainty radius	М		INTEGER(0127)	The uncertainty "r" is derived from the "uncertainty code" k by $r = 10x(1.1^{k}-1)$
Offset angle	М		INTEGER(0179)	The relation between the value (N) and the angle (a) in degrees it describes is $2N \le a < 2(N+1)$
Included angle	М		INTEGER(0179)	The relation between the value (N) and the angle (a) in degrees it describes is $2N < a \le 2(N+1)$
Confidence	М		INTEGER(0127)	

9.2.1.30F Geographical Coordinates

This IE contains the description of geographical coordinates.

IE/Group Name	Presence	Range	IE Type and Reference	Semantics Description
Latitude Sign	Μ		ENUMERAT ED(North, South)	
Degrees Of Latitude	М		INTEGER(02 ²³ -1)	The IE value (N) is derived by this formula: $N \le 2^{23} X /90 < N+1$ X being the latitude in degree (0° 90°)
Degrees Of Longitude	М		INTEGER(-2 ²³ 2 ²³ -1)	The IE value (N) is derived by this formula: $N \le 2^{2^4} X / 360 < N+1$ X being the longitude in degree (-180°+180°)

9.2.1.30Fa GERAN Cell Capability

The GERAN Cell Capability IE is used to transfer the capabilities of a certain GERAN cell via the Iur interface.

IE/Group Name	Presence	Range	IE type and reference	Semantics description
GERAN Cell Capability	Μ		BIT STRING (16)	Each bit indicates whether a cell supports a particular functionality or not. The value 1 of a bit indicates that the corresponding functionality is supported in a cell and value 0 indicates that the corresponding functionality is not supported in a cell. Each bit is defined as follows. The first bit: A/Gb mode. The second bit: lu mode. Note that undefined bits are considered as a spare bit and spare bits shall be set to 0 by the transmitter and shall be ignored by the receiver.

9.2.1.30Fb GERAN Classmark

The *GERAN Classmark* IE is used to transfer the capabilities of a certain GERAN Iu-mode capable cell via the Iur interface.

IE/Group Name	Presence	Range	IE type and reference	Semantics description
GERAN Classmark	М		OCTET STRING	Contents defined in [38]

9.2.1.30Fc GERAN System Information

The GERAN System Information IE provides GERAN specific information.

IE/Group Name	Presence	Range	IE Type and Reference	Semantics Description
GERAN System Info		1 <maxnrofger ANSI></maxnrofger 		
>GERAN System Info Block	М		OCTET STRING (123)	The first octet contains octet 1 of the GERAN system information block, the

	second octet contains octet 2 of the GERAN system information block and so on.
--	--

Range bound	Explanation
maxNrOfGERANSI	Maximum number of GERAN SI blocks that can be provided as part of NACC information

9.2.1.30G GPS Almanac

This IE provides the information regarding the GPS Almanac. For further details on the meaning of parameters, see [30].

IE/Group name	Presence	Range	IE Type and Reference	Semantics Description
WNa	Μ		BIT STRING(8)	
Satellite Almanac Information	М	1 <maxno OfSatAlma nac></maxno 		See Note 1.
>DataID	Μ		INTEGER (03)	
>SatID	Μ		SAT ID 9.2.1.50A	
>e	Μ		BIT STRING(16)	
>t _{oa}	Μ		BIT STRING(8)	
>δi	Μ		BIT STRING(16)	
>OMEGADOT	Μ		BIT STRING(16)	
>SV Health	Μ		BIT STRING(8)	
>A ^{1/2}	M		BIT STRING(24)	
>OMEGA ₀	M		BIT STRING(24)	
>M ₀	M		BIT STRING(24)	
>00	Μ		BIT STRING(24)	
>af ₀	M		BIT STRING(11)	
>af ₁	M		BIT STRING(11)	
SV Global Health	0		BIT STRING(364)	

Range Bound	Explanation
maxNoOfSatAlmanac	Maximum number of satellite almanacs for which information
	can be provided

Note 1: This information element is a simplified representation of the ASN.1 description. Repetitions 1 through maxNoSat and repetitions maxNoSat+1 through maxNoOfSatAlmanac are represented by separate ASN.1 structures with different criticality.

9.2.1.30H GPS Ionospheric Model

This IE provides the information regarding the GPS Ionospheric Model. For further details on the meaning of parameters, see [30].

IE/Group Name	Presence	Range	IE Type and	Semantics Description
			Reference	
αο	М		BIT	
			STRING(8)	
α1	М		BIT	
			STRING(8)	
α2	М		BIT	
			STRING(8)	
α3	М		BIT	
			STRING(8)	
βο	М		BIT	
			STRING(8)	
β1	М		BIT	
			STRING(8)	
β ₂	М		BIT	
			STRING(8)	
β ₃	М		BIT	
-			STRING(8)	

9.2.1.30I GPS Navigation Model and Time Recovery

This IE contains subframes 1 to 3 of the GPS navigation message. For further details on the meaning of parameters, see [30].

IE/Group Name	Presence	Range	IE Type and Reference	Semantics Description
Navigation Message 1to3		1 <maxnosat></maxnosat>		
>Transmission TOW	М		INTEGER0	Time of the Week when the
			1048575)	message is broadcast.
>SatID	М		SAT ID	
T I NA NA			9.2.1.50A	
>TLM Message	М		BIT	
>TIm Revd (C)	М		STRING(14) BIT	
	IVI		STRING(2)	
>HO-Word	М		BIT	
	101		STRING(22)	
>WN	М		BIT	
			STRING(10)	
>C/A or P on L2	Μ		BIT	
			STRING(2)	
>User Range Accuracy	М		BIT	
Index			STRING(4)	
>SV Health	М		BIT	
			STRING(6)	
>IODC	М		BIT	
			STRING(10)	
>L2 P Data Flag	М		BIT	
			STRING(1)	
>SF 1 Reserved	М		BIT	
. T	М		STRING(87)	
>T _{GD}	IVI		BIT STRING(8)	
< t	M		BIT	
>t _{oc}	101		STRING(16)	
>af ₂	М		BIT	
			STRING(8)	
>af ₁	М		BIT	
			STRING(16)	
>af ₀	М		BIT	
			STRING(22)	
>C _{rs}	М		BIT	
			STRING(16)	
>∆n	М		BIT	
			STRING(16)	
>M ₀	Μ		BIT	
	Μ		STRING(32) BIT	
>C _{uc}	IVI		STRING(16)	
>e	М		BIT	
~0			STRING(32)	
>C _{us}	М		BIT	
			STRING(16)	
>(A) ^{1/2}	М		BIT	
· ·			STRING(32)	
>t _{oe}	М		BIT	
			STRING(16)	
>Fit Interval Flag	М		BIT	
	<u>↓ </u>		STRING(1)	
>AODO	М		BIT	
			STRING(5)	
>C _{ic}	М		BIT STRING(16)	
>OMEGA ₀	Μ		STRING(16) BIT	
	IVI		STRING(32)	
>C _{is}	Μ		BIT	
∠ UIS			STRING(16)	
>i ₀	М		BIT	
F 10			STRING(32)	
>C _{rc}	М		BIT	
-10			STRING(16)	

>00	M	BIT
		STRING(32)
>OMEGAdot	M	BIT
		STRING(24)
>ldot	M	BIT
		STRING(14)
>Spare/zero fill	M	BIT
		STRING(20)

Range Bound	Explanation
maxNoSat	Maximum number of satellites for which information can be
	provided

9.2.1.30J GPS Real-Time Integrity

This IE provides the information regarding the status of the GPS constellation. For further details on the meaning of parameters, see [30].

IE/Group name	Presence	Range	IE Type and Reference	Semantics Description
CHOICE Bad Satellites Presence	Μ			
>Bad Satellites				
>>Satellite Information		1 <maxn oSat></maxn 		
>>>BadSatID	М		SAT ID 9.2.1.50A	
>No Bad Satellites			NULL	

Range Bound	Explanation
MaxNoSat	Maximum number of satellites for which information can be
	provided

9.2.1.30K GPS Receiver Geographical Position (GPS RX Pos)

The GPS Receiver Geographical Position is used to identify the geographical coordinates of a GPS receiver relevant for a certain Information Exchange Object.

IE/Group Name	Presence	Range	IE Type and Reference	Semantics Description
Geographical Coordinates	М		9.2.1.30F	
Altitude and direction	М		9.2.1.2B	

9.2.1.30L GPS UTC Model

This IE provides the information regarding the GPS UTC Model. For further details on the meaning of parameters, see [30].

IE/Group name	Presence	Range	IE Type and Reference	Semantics Description
A ₁	М		BIT STRING(24)	
A ₀	М		BIT STRING(32)	
t _{ot}	М		BIT STRING(8)	
Δt_{LS}	М		BIT STRING(8)	
WNt	М		BIT STRING(8)	
WN _{LSF}	М		BIT STRING(8)	
DN	М		BIT STRING(8)	
Δt_{LSF}	Μ		BIT STRING(8)	

9.2.1.30M Guaranteed Rate Information

The *Guaranteed Rate Information* IE indicates the TFI corresponding to the guaranteed bit rate for the uplink and/or the downlink of a DCH.

IE/Group Name	Presence	Range	IE Type and Reference	Semantics Description
Guaranteed UL Rate	0		INTEGER(1. .maxTFcount)	"1": TFI 0, "2": TFI 1, "3": TFI 2,
Guaranteed DL Rate	0		INTEGER(1. .maxTFcount)	"1": TFI 0, "2": TFI 1, "3": TFI 2,

9.2.1.30N HCS Prio

The HCS Prio is the characteristics of the cell as defined in [15].

IE/Group Name	Presence	Range	IE Type and Reference	Semantics Description
HCS Prio			INTEGER (07)	0=Lowest Priority,
				7=Highest Priority

9.2.1.30NA HS-DSCH Information To Modify Unsynchronised

The *HS-DSCH Information To Modify Unsynchronised* IE is used for modification of HS-DSCH information in a UE Context with the Unsynchronised Radio Link Reconfiguration procedure.

IE/Group Name	Presence	Range	IE Type and Reference	Semantics Description	Criticality	Assigned Criticality
HS-DSCH MAC-d Flow Specific Information		0 <max noofMA CdFlow s></max 	Reference	Description	_	Childanty
>HS-DSCH MAC-d Flow ID	М		9.2.1.30O		_	
>Allocation/Retention Priority	0		9.2.1.1		_	
>Transport Bearer Request Indicator	М		9.2.1.61		_	
>Traffic Class	0		9.2.1.58A		—	
>Binding ID	0		9.2.1.3	Shall be ignored if bearer establishment with ALCAP.	_	
>Transport Layer Address	0		9.2.1.62	Shall be ignored if bearer establishment with ALCAP.	_	
Priority Queue Information		0 <maxn oofPrioQ ueues></maxn 			-	
>Priority Queue ID	Μ		9.2.1.45A		_	
>Scheduling Priority Indicator	0		9.2.1.51A		—	
>Discard Timer	0		9.2.1.19C		—	
>MAC-hs Guaranteed Bit Rate	0		9.2.1.34Aa		_	
CQI Power Offset	0		9.2.2.24b	For FDD only	_	
ACK Power Offset	0		9.2.2.b	For FDD only	_	
NACK Power Offset	0		9.2.2.26a	For FDD only	_	
HS-SCCH Power Offset	0		9.2.2.19d	For FDD only	_	
TDD ACK NACK Power Offset	0		9.2.3.71	For TDD only	—	
HARQ Preamble Mode	0		9.2.2.57	For FDD only	YES	ignore

9.2.1.30Na HS-DSCH Initial Capacity Allocation

The *HS-DSCH Initial Capacity Allocation* IE provides flow control information for each scheduling priority class for the HS-DSCH FP over Iur.

IE/Group Name	Presence	Range	IE Type and Reference	Semantics Description
HS-DSCH Initial Capacity Allocation		1< maxnoofPr ioQueues>		
>Scheduling Priority Indicator	М		9.2.1.51A	
>Maximum MAC-d PDU Size	М		MAC-d PDU Size 9.2.1.34A	
>HS-DSCH Initial Window Size	М		9.2.1.30Nb	

Range Bound	Explanation
maxnoofPrioQueuess	Maximum number of Priority Queues

9.2.1.30Nb HS-DSCH Initial Window Size

Indicates the initial number of MAC-d PDUs that may be transmitted before new credits are received from the DRNC.

IE/Group Name	Presence	Range	IE type and reference	Semantics description
HS-DSCH Initial Window Size			INTEGER (1255)	Number of MAC-d PDUs

9.2.1.300 HS-DSCH MAC-d Flow ID

HS-DSCH MAC-d Flow ID is the unique identifier for one MAC-d flow.

IE/Group Name	Presence	Range	IE Type and Reference	Semantics Description
HS-DSCH MAC-d Flow ID			INTEGER (07)	

9.2.1.30OA HS-DSCH MAC-d Flows Information

The HS-DSCH MAC-d Flows Information IE is used for the establishment of HS-DSCH MAC-d flows for a UE Context.

IE/Group Name	Presence	Range	IE Type and Reference	Semantics Description
HS-DSCH MAC-d Flow Specific Information		1 <maxno ofMACdFI ows></maxno 		
>HS-DSCH MAC-d Flow ID	Μ		9.2.1.30O	
>Allocation/Retention Priority	М		9.2.1.1	
>Traffic Class	Μ		9.2.1.58A	
>Binding ID	0		9.2.1.3	Shall be ignored if bearer establishment with ALCAP.
>Transport Layer Address	0		9.2.1.62	Shall be ignored if bearer establishment with ALCAP.
Priority Queue Information		1 <maxno ofPrioQue ues></maxno 		
>Priority Queue ID	Μ		9.2.1.45A	
>Associated HS-DSCH MAC-d Flow	М		HS-DSCH MAC-d Flow ID 9.2.1.30O	The HS-DSCH MAC-d Flow ID shall be one of the flow IDs defined in the HS-DSCH MAC-d Flow Specific Information of this IE. Multiple Priority Queues can be associated with the same HS- DSCH MAC-d Flow ID.
>Scheduling Priority	М		9.2.1.51A	
Indicator				
>T1	M		9.2.1.54A	
>Discard Timer >MAC-hs Window Size	0		9.2.1.19C	
>MAC-ns Window Size >MAC-hs Guaranteed Bit Rate	M O		9.2.1.34C 9.2.1.34Aa	
>MAC-d PDU Size Index		1 <maxno ofMACdP DUindexes ></maxno 		
>>SID	М		9.2.1.52D	
>>MAC-d PDU Size	М		9.2.1.34A	
>RLC Mode	Μ		9.2.1.48D	

Range Bound	Explanation
maxnoofMACdFlows	Maximum number of HS-DSCH MAC-d flows
maxnoofPrioQueues	Maximum number of Priority Queues
maxnoofMACdPDUindexes	Maximum number of different MAC-d PDU SIDs

9.2.1.30OB HS-DSCH MAC-d Flows To Delete

The HS-DSCH MAC-d Flows To Delete IE is used for the removal of HS-DSCH MAC-d flows from a UE Context.

IE/Group Name	Presence	Range	IE Type and Reference	Semantics Description
HS-DSCH MAC-d Flows To Delete		1 <maxno ofMACdFI ows></maxno 		
>HS-DSCH MAC-d Flow ID	М		9.2.1.300	

Range Bound	Explanation
maxnoofMACdFlows	Maximum number of HS-DSCH MAC-d flows

9.2.1.30Oa HS-DSCH Physical Layer Category

The *HS-DSCH Physical Layer Category* IE defines a set of UE radio access capabilities related to HSDPA, as defined in [42].

IE/Group Name	Presence	Range	IE Type and Reference	Semantics Description
HS-DSCH Physical Layer Category			INTEGER (164,)	

9.2.1.30P HS-DSCH-RNTI

The HS-DSCH-RNTI is needed for the UE-specific CRC in HS-SCCH and HS-DSCH.

IE/Group Name	Presence	Range	IE Type and Reference	Semantics Description
HS-DSCH-RNTI			INTEGER (065535)	

9.2.1.30Q HS-DSCH Information To Modify

The HS-DSCH Information To Modify IE is used for modification of HS-DSCH information in a UE Context.

IE/Group Name	Presence	Range	IE Type and Reference	Semantics Description	Criticality	Assigned Criticality
HS-DSCH MAC-d Flow Specific Information		0 <maxn oofMACd Flows></maxn 			-	
>HS-DSCH MAC-d Flow ID	Μ		9.2.1.30O		_	
>Allocation/Retention Priority	0		9.2.1.1		-	
>Transport Bearer Request Indicator	М		9.2.1.61		-	
>Traffic Class	0		9.2.1.58A		-	
>Binding ID	0		9.2.1.3	Shall be ignored if bearer establishment with ALCAP.	_	
>Transport Layer Address	0		9.2.1.62	Shall be ignored if bearer establishment with ALCAP.	_	
Priority Queue Information		0 <maxn oofPrioQ ueues></maxn 			_	
>CHOICE Priority Queue	М				-	
>>Add Priority Queue	N4		0.04.454		-	
>>>Priority Queue ID >>>Associated HS-DSCH	M		9.2.1.45A HS-DSCH	Shall only	-	
MAC-d Flow	M		MAC-d Flow ID 9.2.1.30O 9.2.1.51A	refer to a HS- DSCH MAC-d flow already existing in the old configuration. Multiple Priority Queues can be associated with the same HS-DSCH MAC-d Flow ID.	_	
Indicator			0			
>>>T1	М		9.2.1.54A		-	
>>>Discard Timer	0		9.2.1.19C	<u> </u>	-	
>>>MAC-hs Window Size	M		9.2.1.34C		_	
>>>MAC-hs Guaranteed Bit Rate	0		9.2.1.34Aa		-	
>>>MAC-d PDU Size Index		1 <maxn oofMACd PDUinde xes></maxn 			-	
>>>SID	M		9.2.1.52D		-	
>>>MAC-d PDU Size	M		9.2.1.34A		-	
>>>RLC Mode	М		9.2.1.48D		-	
>>Modify Priority Queue >>>Priority Queue ID	M		9.2.1.45A	Shall only refer to a Priority Queue already existing in the old configuration.		
>>>Scheduling Priority Indicator	0		9.2.1.51A		-	

IE/Group Name	Presence	Range	IE Type and Reference	Semantics Description	Criticality	Assigned Criticality
>>>T1	0		9.2.1.54A		_	
>>>Discard Timer	0		9.2.1.19C		-	
>>>MAC-hs Window Size	0		9.2.1.34C		_	
>>>MAC-hs Guaranteed Bit Rate	0		9.2.1.34Aa		-	
>>>MAC-d PDU Size Index		0 <maxn oofMACd PDUinde xes></maxn 			-	
>>>SID	М		9.2.1.52D		_	
>>>>MAC-d PDU Size	М		9.2.1.34A		_	
>>Delete Priority Queue					_	
>>>Priority Queue ID	М		9.2.1.45A	Shall only refer to a Priority Queue already existing in the old configuration.	_	
MAC-hs Reordering Buffer Size for RLC-UM	0		9.2.1.34Ab		_	
CQI Feedback Cycle k	0		9.2.2.24a	For FDD only	_	
CQI Repetition Factor	0		9.2.2.24c	For FDD only	-	
ACK-NACK Repetition Factor	0		9.2.2.a	For FDD only	_	
CQI Power Offset	0		9.2.2.24b	For FDD only	_	
ACK Power Offset	0		9.2.2.b	For FDD only	-	
NACK Power Offset	0		9.2.2.26a	For FDD only	—	
HS-SCCH Power Offset	0		9.2.2.19d	For FDD only	—	
HS-SCCH Code Change Grant	0		9.2.1.30S		_	
TDD ACK NACK Power Offset	0		9.2.3.71	For TDD only	-	
HARQ Preamble Mode	0		9.2.2.57	For FDD only	YES	ignore

Range bound	Explanation
maxnoofMACdFlows	Maximum number of MAC-d flows.
maxnoofPrioQueues	Maximum number of Priority Queues.
maxnoofMACdPDUindexes	Maximum number of MAC-d PDU Size Indexes
	(SIDs).

9.2.1.30R HS-SCCH Code Change Indicator

The HS-SCCH Code Change Indicator indicates whether the HS-SCCH Code change is needed or not.

IE/Group Name	Presence	Range	IE type and reference	Semantics description
HS-SCCH Code Change			ENUMERAT	
Indicator			ED (HS- SCCH Code	
			Change	
			needed)	

9.2.1.30S HS-SCCH Code Change Grant

The HS-SCCH Code Change Grant IE indicates that modification of HS-SCCH Codes is granted.

IE/Group Name	Presence	Range	IE Type and Reference	Semantics Description
HS-SCCH Code Change			ENUMERAT	
Grant			ED(Change	
			Granted)	

9.2.1.30T IMEI

The IMEI is a permanent UE Equipment Identity, see ref. [1].

IE/Group Name	Presence	Range	IE Type and Reference	Semantics Description
IMEI			OCTET STRING (SIZE (8))	 hexadecimal digits 0 to F, two hexadecimal digits per octet, each hexadecimal digit encoded 0000 to 1111, 1111 used as filler for bits 8 to 5 of last octet bit 4 to 1 of octet n encoding digit 2n-1 bit 8 to 5 of octet n encoding digit 2n
				shall be 15.

9.2.1.30U IMEISV

The IMEISV is a permanent UE Equipment Identity, see ref. [1].

IE/Group Name	Presence	Range	IE Type and Reference	Semantics Description
IMEISV			OCTET STRING (SIZE (8))	 hexadecimal digits 0 to F, two hexadecimal digits per octet, each hexadecimal digit encoded 0000 to 1111, 1111 used as filler for bits 8 to 5 of last octet bit 4 to 1 of octet n encoding digit 2n-1 bit 8 to 5 of octet n encoding digit 2n
				shall be 16.

9.2.1.31 IMSI

The IMSI is the permanent UE user Identity, see ref. [1].

IE/Group Name	Presence	Range	IE Type and Reference	Semantics Description
IMSI			OCTET STRING (SIZE(38))	-Decimal digits coded in BCD -'1111' used as filler -bit 4 to 1 of octet n is encoding digit 2n-1 -bit 8 to 5 of octet n is encoding digit 2n

9.2.1.31A Information Exchange ID

The Information Exchange ID uniquely identifies any requested information per RNS.

IE/Group Name	Presence	Range	IE Type and Reference	Semantics Description
Information Exchange ID	М		INTEGER(0 2^20-1)	

9.2.1.31B Information Exchange Object Type

Void.

9.2.1.31C Information Report Characteristics

The information report characteristics define how the reporting shall be performed.

IE/Group Name	Presence	Range	IE Type and Reference	Semantics Description
CHOICE Information Report Characteristics Type	М			
>On Demand >Periodic			NULL	
>>CHOICE Information Report Periodicity Scale	М			The frequency with which the Node B shall send information reports.
>>>minute				
>>>Report Periodicity Value	Μ		INTEGER (160,)	
>>>hour				
>>>Report Periodicity Value	Μ		INTEGER (124,)	
>On Modification				
>>Information Threshold	0		9.2.1.31D	

9.2.1.31D Information Threshold

The Information Threshold indicates which kind of information shall trigger the Information Reporting procedure.

IE/Group Name	Presence	Range	IE Type and Reference	Semantics Description	Criticality	Assigned Criticality
CHOICE Information Type Item	М				-	
>DGPS Corrections					-	
>>PRC Deviation	М		ENUMERATED(1, 2, 5, 10,)	PRC deviation in meters from the previously reported value, which shall trigger a report	-	

9.2.1.31E Information Type

The Information Type indicates which kind of information the RNS shall provide.

IE/Group Name	Presence	Range	IE Type and Reference	Semantics Description
Information Type Item	M		ReferenceENUMERATED(UTRANAccess PointPosition withAltitude,UTRANAccess PointPosition,IPDLParameters,GPSInformation,DGPSCorrections,GPS RXPos, SFN-SFNMeasurement ReferencePointPosition,,CellCapacityClass,NACCRelatedData, MBMSBearerService FullAddress,Inter-frequency	For information exchange on the lur-g interface, only the Cell Capacity Class is used.
			Cell Information)	
GPS Information	C-GPS	1 <maxnoofgpstype s></maxnoofgpstype 	,	
>GPS Information Item			ENUMERAT ED (GPS Navigation Model and Time Recovery, GPS Ionospheric Model, GPS UTC Model, GPS UTC Model, GPS Almanac, GPS Real- Time Integrity,)	

Condition	Explanation
GPS	This IE shall be present if the Information Type Item IE
	indicates "GPS Information".

Range Bound	Explanation
maxnoofGPSTypes	Maximum number of GPS Information Types supported in one
	Information Exchange.

9.2.1.31F IPDL Parameters

IE/Group Name	Presence	Range	IE Type and Reference	Semantics Description	Criticality	Assigned Criticality
CHOICE IPDL Parameters					-	
>IPDL FDD Parameters					-	
>>IPDL FDD parameters	М		9.2.2.21B		-	
>IPDL TDD Parameters				Applicable to 3.84Mcps TDD only	-	
>>IPDL TDD parameters	М		9.2.3.4B		-	
>Additional IPDL Parameters					-	
>>IPDL TDD Parameters LCR				Applicable to 1.28Mcps TDD only	-	
>>>IPDL TDD parameters LCR	М		9.2.3.4Bb		YES	reject

9.2.1.31G Inter-frequency Cell Information

This IE contains the inter-frequency cell information of a cell in the DRNS broadcased in SIB11 or SIB12.

IE/Group Name	Presence	Range	IE Type and Reference	Semantics Description
SIB11		02		
>Inter-frequency Cell Indication- SIB11	М		Integer(01)	Value tag in 10.3.7.45 in [16] with the same IE name.
>Inter-frequency Cell List in SIB11		0 <maxcellsib11 OrSIB12></maxcellsib11 		
>>Inter-frequency Cell Id	М		Integer(031)	The order of the inter- frequency cell in SIB11.
>>DL UARFCN	М		UARFCN 9.2.1.66	
>>UL UARFCN	0		UARFCN 9.2.1.66	If this IE is not present, the default duplex distance defined for the operating frequency band shall be used [43]
>>Primary Scrambling Code	Μ		9.2.1.45	
SIB12		02		
>Inter-frequency Cell Indication- SIB12	М			Value tag in 10.3.7.45 in [16] with the same IE name.
>Inter-frequency Cell List in SIB12		0 <maxcellsib11 OrSIB12></maxcellsib11 		
>>Inter-frequency Cell Id			Integer(031)	The order of the inter- frequency cell in SIB12.
>>DL UARFCN	М		UARFCN 9.2.1.66	
>>UL UARFCN	0		UARFCN 9.2.1.66	If this IE is not present, the default duplex distance defined for the operating frequency band shall be used [43]
>>Primary Scrambling Code	М		9.2.1.45	

Range bound	Explanation
maxCellSIB110rSIB12	Maximum number of inter-frequency cells broadcased in SIB11 or
	SIB12.

9.2.1.32 L3 Information

This parameter contains the Layer 3 Information from a Uu message as received from the UE over the Uu interface or the Layer 3 Information for a Uu message to be sent to a UE by the DRNC, as defined in ref. [16].

IE/Group Name	Presence	Range	IE Type and Reference	Semantics Description
L3 Information			BIT STRING	The content is defined in ref. [16]

9.2.1.33 Limited Power Increase

Void.

9.2.1.33A Load Value

The *Load Value* IE contains the total load on the measured object relative to the maximum planned load for both the uplink and downlink. It is defined as the load percentage of the Cell Capacity Class.

IE/Group Name	Presence	Range	IE Type and Reference	Semantics Description
Uplink Load Value	Μ		INTEGER(0. .100)	Value 0 shall indicate the minimum load, and 100 shall indicate the maximum load. Load should be measured on a linear scale.
Downlink Load Value	М		INTEGER(0. .100)	Value 0 shall indicate the minimum load, and 100 shall indicate the maximum load. Load should be measured on a linear scale.

9.2.1.34 MAC-c/sh SDU Length

Indicates the MAC-c/sh SDU Length. Which is used for FACH, [TDD - DSCH and USCH]. There may be multiple MAC-c/sh SDU Lengths per priority class.

ſ	IE/Group Name	Presence	Range	IE Type and Reference	Semantics Description
	MAC-c/sh SDU Length			INTEGER(1. .5000)	Size of the MAC-c/sh SDU in number of bits.

9.2.1.34A MAC-d PDU Size

The MAC-d PDU Size IE provides the size in bits of the MAC-d PDU.

IE/Group Name	Presence	Range	IE Type and Reference	Semantics Description
MAC-d PDU Size			INTEGER (15000,)	

9.2.1.34Aa MAC-hs Guaranteed Bit Rate

The *MAC-hs Guaranteed Bit Rate* IE indicates the guaranteed number of bits per second that Node B should deliver over the air interface under normal operating conditions (provided there is data to deliver).

IE/Group Name	Presence	Range	IE type and reference	Semantics description
MAC-hs Guaranteed Bit			INTEGER	Unit: bit/s
Rate			(02^24-1,	
)	

9.2.1.34Ab MAC-hs Reordering Buffer Size for RLC-UM

The *MAC-hs Reordering Buffer Size for RLC-UM* IE indicates the portion of the buffer in the UE that can be used for RLC-UM traffic (i.e. for Priority Queues whose *RLC Mode* IE is set to "RLC-UM").

IE/Group Name	Presence	Range	IE Type and Reference	Semantics Description
MAC-hs Reordering Buffer Size for RLC-UM			INTEGER (0300,)	Unit: kBytes And N kBytes = N*1024 Bytes. The D R N S shall use this value to avoid the overflow of the UE buffer.

9.2.1.34B MAC-hs Reset Indicator

The MAC-hs Reset Indicator IE indicates that a reset of the MAC-hs is not required.

IE/Group Name	Presence	Range	IE Type and Reference	Semantics Description
MAC-hs Reset Indicator			ENUMERATED (MAC-hs Not Reset)	

9.2.1.34C MAC-hs Window Size

The MAC-hs Window Size IE is used for MAC-hs PDU retransmission as defined in [41].

IE/Group Name	Presence	Range	IE type and reference	Semantics description
MAC-hs Window Size			ENUMERAT ED (4, 6, 8, 12, 16, 24,	
			32,)	

9.2.1.35 Maximum Allowed UL Tx Power

Maximum Allowed UL Tx Power is the maximum power that a UE in a particular cell is allowed to transmit.

IE/Group Name	Presence	Range	IE Type and Reference	Semantics Description
Maximum Allowed UL Tx Power			INTEGER(- 50+33)	dBm

9.2.1.35A Measurement Availability Indicator

Void

9.2.1.35B Measurement Change Time

IE/Group Name	Presence	Range	IE Type and Reference	Semantics Description
Measurement Change Time	М		INTEGER	Unit: ms Rango: 10, 60000 ms
			(16000,)	Range: 1060000 ms Step: 10 ms

9.2.1.36 Measurement Filter Coefficient

The Measurement Filter Coefficient determines the amount of filtering to be applied for measurements.

IE/Group Name	Presence	Range	IE Type and Reference	Semantics Description
Measurement Filter Coefficient			ENUMERAT ED(0, 1, 2, 3, 4, 5, 6, 7, 8, 9, 11, 13, 15, 17, 19,)	

9.2.1.36A Measurement Hysteresis Time

The Measurement Hysteresis Time provides the duration during which a reporting criterion has to be fulfilled for the Measurement Reporting procedure to be triggered.

IE/Group Name	Presence	Range	IE Type and Reference	Semantics Description
Measurement Hysteresis Time			INTEGER (16000,)	Unit: ms Range: 1060000 ms Step: 10 ms

9.2.1.37 Measurement ID

The Measurement ID uniquely identifies a dedicated measurement within a UE Context or a common measurement within a Distant RNC Context [TDD – or a UE measurement within a UE Context].

IE/Group Name	Presence	Range	IE Type and Reference	Semantics Description
Measurement ID			INTEGER(0 2^20-1)	

9.2.1.38 Measurement Increase/Decrease Threshold

The Measurement Increase/Decrease Threshold defines the threshold that shall trigger Event C or D.

IE/Group Name	Presence	Range	IE Type and Reference	Semantics Description	Criticality	Assigned Criticality
CHOICE Measurement Increase/Decrease Threshold >SIR	М				-	
>>SIR	M		INTEGER(062)	0: 0 dB 1: 0.5 dB 2: 1 dB	-	
				62: 31dB		
>SIR Error >>SIR Error	М		INTEGER(0124)	FDD Only 0: 0 dB 1: 0.5 dB 2: 1 dB 	-	
>Transmitted Code Power				124: 62 dB	-	
>>Transmitted Code Power	М		INTEGER(0112 ,)	0: 0 dB 1: 0.5 dB 2: 1 dB 	-	
				112: 56 dB		
<i>>RSCP</i> >>RSCP	М		INTEGER(0126)	TDD Only 0: 0 dB 1: 0.5 dB 2: 1 dB	-	
				126: 63 dB		
>Round Trip Time				FDD Only	-	
>>Round Trip Time	М		INTEGER(0327 66)	0: 0 chips 1: 0.0625 chips 2: 0.1250 chips 32766: 2047.875 chips	-	
>Additional Measurement Thresholds					-	
>>Load				Linite and the second sec	-	
>>>Load	М		INTEGER(0100)	Units are the same as for the Uplink <i>Load</i> <i>Value</i> IE and <i>Downlink Load Value</i> IE.	-	
>>Transmitted Carrier Power					-	
>>>Transmitted Carrier Power	М		INTEGER(0100)	According to mapping in [23] and [24].	YES	reject
>>Received Total Wide Band Power					-	
>>>Received Total Wide Band Power	М		INTEGER(0620)	0: 0dB 1: 0.1dB 2: 0.2dB	YES	reject
>>UL Timeslot ISCP				620: 62dB TDD Only	-	
>>>UL Timeslot ISCP			INTEGER(0126)	0: 0dB 1: 0.5dB 2: 1dB	YES	reject
				 126: 63dB		
>>RT Load					-	

>>>RT Load	M	INTEGER(0100)	Units are the same as for the Uplink RT Load Value IE and Downlink RT Load Value IE.	YES	reject
>>NRT Load Information				-	
>>>NRT Load Information	М	INTEGER(03)		YES	reject
>>UpPTS interference			1.28Mcps TDD Only	-	
>>>UpPTS interference Value	М	INTEGER (0127,)	According to mapping in [24]	YES	reject

9.2.1.38A Measurement Recovery Behavior

This IE controls the Measurement Recovery Behavior.

IE/Group Name	Presence	Range	IE Type and Reference	Semantics Description
Measurement Recovery Behavior			NULL	

9.2.1.38B Measurement Recovery Reporting Indicator

This IE indicates the Measurement Recovery Reporting.

IE/Group Name	Presence	Range	IE Type and Reference	Semantics Description
Measurement Recovery Reporting Indicator			NULL	

9.2.1.38C Measurement Recovery Support Indicator

This IE indicates the Measurement Recovery Support.

IE/Group Name	Presence	Range	IE Type and Reference	Semantics Description
Measurement Recovery Support Indicator			NULL	

9.2.1.39 Measurement Threshold

The Measurement Threshold defines which threshold that shall trigger Event A, B, E, F or On Modification.

IE/Group Name	Presence	Range	IE Type and Reference	Semantics Description	Criticality	Assigned Criticality
CHOICE Measurement Threshold				Description	-	Ontroding
>SIR					-	
>>SIR	М		INTEGER(063)	According to mapping in ref. [23] and [24].	-	
>SIR Error				FDD Only	-	
>>SIR Error	М		INTEGER(0125)	According to mapping in [23]	-	
>Transmitted Carrier Power					-	
>>Transmitted Code Power	М		INTEGER(0127)	According to mapping in ref. [23] and [24].	-	
>RSCP				TDD Only	-	
>>RSCP	М		INTEGER(0127)	According to mapping in ref. [24]	-	
>Rx Timing Deviation				Applicable to 3.84Mcps TDD Only	-	
>>Rx Timing Deviation	М		INTEGER(0819 1)	According to mapping in [24]	-	
>Round Trip Time >>Round Trip	M		INTEGER(0327	FDD Only According to mapping	-	
Time >Additional			67)	in [23]	-	
Measurement Thresholds					_	
>>T _{UTRAN-GPS} Measurement Threshold Information					-	
>>>T _{UTRAN-GPS} Measurement Threshold Information	M		9.2.1.59C		YES	reject
>>SFN-SFN Measurement Threshold Information					-	
>>>SFN-SFN Measurement Threshold Information	М		9.2.1.52B		YES	reject
>>Load				O is the second	- YES	
>>>Load	Μ		INTEGER(0100)	0 is the minimum indicated load, and 100 is the maximum indicated load.	YES	reject
>>Transmitted Carrier Power					-	
>>>Transmitted Carrier Power	Μ		INTEGER(0100)	According to mapping in [23] and [24].	YES	reject
>>Received Total Wide Band Power					-	
>>>Received Total Wide Band Power	M		INTEGER(0621)	According to mapping in [23] and [24].	YES	reject
>>UL Timeslot ISCP				TDD Only	-	
>>>UL Timeslot ISCP	Μ		INTEGER(0127)	According to mapping in [24]	YES	reject
>>RT Load					-	
>>>RT Load	М		INTEGER(0100		YES	reject

Information					
>>>NRT Load Information	М	INTEGER(03)		YES	reject
>>Rx Timing Deviation LCR			Applicable to 1.28Mcps TDD Only		
>>>Rx Timing Deviation LCR	М	INTEGER(0511)	According to mapping in [24]	YES	reject
>>HS-SICH reception quality			Applicable to TDD Only	-	
>>>HS-SICH reception quality	M	INTEGER (020)	According to mapping in [24]	YES	reject
>>UpPTS interference			1.28Mcps TDD Only	_	
>>>UpPTS interference Value	М	INTEGER (0127,)	According to mapping in [24]	YES	reject

9.2.1.39A Message Structure

The *Message Structure* IE gives information for each level with assigned criticality in an hierarchical message structure from top level down to the lowest level above the reported level for the occurred error (reported in the *Information Element Criticality Diagnostics* IE).

IE/Group Name	Presence	Range	IE Type and Reference	Semantics Description	Criticality	Assigned Criticality
Message structure		1 <maxnoo flevels></maxnoo 		The first repetition of the Message Structure IE corresponds to the top level of the message. The last repetition of the Message Structure IE corresponds to the level above the reported level for the occurred error of the message.	-	
>IE ID	M		INTEGER(065535)	The IE ID of this level"s IE containing the not understood or missing IE.	-	
>Repetition Number	0		INTEGER(1256)	The Repetition Number IE gives, if applicable, the number of occurrences of this level"s reported IE up to and including the occurrence containing the not understood or missing IE. Note: All the counted occurrences of the reported IE must have the same topdown hierarchical message structure of IEs with assigned criticality above them.	-	

Range bound	Explanation
maxnooflevels	Maximum no. of message levels to report. The value for
	maxnooflevels is 256.

9.2.1.40 Message Type

The Message Type uniquely identifies the message being sent.

3GPP TS 25.423 version 6.11.0 Release 6

275

IE/Group Name	Presence	Range	IE Type and Reference	Semantics Description
Procedure ID		1		
>Procedure ID >Procedure Code	Μ		INTEGER (0255)	 "0" = Common Transport Channel Resources Initialisation "1" = Common Transport Channel Resources Release "2" = Compressed Mode Command "3" = Downlink Power Control "4" = Downlink Signalling Transfer "6" = Error Indication "7" = Dedicated Measurement Failure "8" = Dedicated Measurement Initiation "9" = Dedicated Measurement Reporting "10" = Dedicated Measurement Reporting "11" = Paging "12" = Physical Channel Reconfiguration "15" = Radio Link Addition "15" = Radio Link Preemption "16" = Radio Link Preemption "18" = Radio Link Restoration "19" = Radio Link Restoration "19" = Radio Link Restoration "20" = Relocation Commit "21" = Synchronised Radio Link Reconfiguration Cancellation "22" = Synchronised Radio Link Reconfiguration Commit "23" = Synchronised Radio Link Reconfiguration Preparation "24" = UnSynchronised Radio Link Reconfiguration "25" = Uplink Signalling Transfer "26" = Common Measurement Failure "27" = Common Measurement Reporting "33" = Information Exchange Failure "34" = Radio Link Congestion "35" = Reset "36" = Radio Link Activation "33" = Information Exchange Initiation "34" = Radio Link Activation "38" = Rad
>Ddmode	М		ENUMERATED(FDD,	Reconfiguration Common = common to FDD and TDD.
Type of Message	М		TDD, Common,)	
. , po or mossage			ng Message, Successful Outcome, Unsuccessful	

9.2.1.41 Multiple URAs Indicator

The Multiple URAs Indicator indicates whether the accessed cell has multiple URAs.

IE/Group Name	Presence	Range	IE Type and Reference	Semantics Description
Multiple URAs Indicator			ENUMERAT ED(Multiple URA s exist, Single URA Exists)	

9.2.1.41a NACC Related Data

The NACC related data IE provides NACC related information for the indicated GSM cell.

IE/Group Name	Presence	Range	IE Type and Reference	Semantics Description
CHOICE GERAN System Info Type	М			
>SI				
>>SI	M		9.2.1.30Fc	GERAN system information SI3, SI13, SI1 [47]
>PSI				
>>PSI	Μ		9.2.1.30Fc	GERAN system information PSI1, PSI2, PSI4 [47]

9.2.1.41A Neighbouring UMTS Cell Information

The *Neighbouring UMTS Cell Information* IE provides information for UMTS Cells that are neighbouring cells to a cell in the DRNC. The neighbouring cell information is provided for each RNC (including the DRNC) that has cells that are neighbouring cells to the cell in the DRNC.

IE/Group Name	Presence	Range	IE Type and Reference	Semantics Description	Criticality	Assigned Criticality
Neighbouring UMTS Cell Information		1 <maxnoof neighbourin gRNCs></maxnoof 			EACH	ignore
>RNC-ID	М		9.2.1.50		-	
>CN PS Domain Identifier	0		9.2.1.12		_	
>CN CS Domain Identifier	0		9.2.1.11		_	
>Neighbouring FDD Cell Information	0		9.2.1.41B		-	
>Neighbouring TDD Cell Information	0		9.2.1.41D		_	
>Neighbouring TDD Cell Information LCR	0		9.2.1.72		YES	ignore

Range bound	Explanation
maxnoofneighbouringRNCs	Maximum number of neighbouring RNCs.

9.2.1.41B Neighbouring FDD Cell Information

The *Neighbouring FDD Cell Information* IE provides information for FDD cells that are a neighbouring cells to a cell in the DRNC.

IE/Group Name	Presence	Range	IE Type and Reference	Semantics Description	Criticality	Assigned Criticality
Neighbouring FDD Cell Information		1 <max noofFDD neighbou rs></max 			_	
>C-ID	Μ		9.2.1.6		-	
>UL UARFCN	Μ		UARFCN 9.2.1.66	Corresponds to Nu in ref. [6]	_	
>DL UARFCN	М		UARFCN 9.2.1.66	Corresponds to Nd in ref. [6]	_	
>Frame Offset	0		9.2.1.30		—	
>Primary Scrambling Code	Μ		9.2.1.45		—	
>Primary CPICH Power	0		9.2.1.44		—	
>Cell Individual Offset	0		9.2.1.7		—	
>Tx Diversity Indicator	Μ		9.2.2.50			
>STTD Support Indicator	0		9.2.2.45		—	
>Closed Loop Mode1 Support Indicator	0		9.2.2.2		-	
>Not Used	0		NULL		-	
>Restriction State Indicator	0		9.2.1.48C		YES	ignore
>DPC Mode Change Support Indicator	0		9.2.2.56		YES	ignore
>Coverage Indicator	0		9.2.1.12G		YES	ignore
>Antenna Co-location Indicator	0		9.2.1.2C		YES	ignore
>HCS Prio	0		9.2.1.30N		YES	ignore
>Cell Capability Container FDD	0		9.2.2.D		YES	ignore
>SNA Information	0		9.2.1.52Ca		YES	ignore
>Frequency Band Indicator	0		9.2.2.59		YES	ignore

Range bound	Explanation
maxnoofFDDneighbours	Maximum number of neighbouring FDD cell for one cell.

9.2.1.41C Neighbouring GSM Cell Information

The *Neighbouring GSM Cell Information* IE provides information for all GSM Cells that are a neighbouring cell to a cell in the DRNC.

Presence	Range	IE Type and Reference	Semantics Description	Criticality	Assigned Criticality
	1 <max noofGS Mneighb ours></max 			GLOBAL	ignore
	1		Cell Global Identity as defined in ref. [1].	-	
	1			_	
М		OCTET STRING (3)	 digits 0 to 9, two digits per octet, each digit encoded 0000 to 1001, 1111 used as filler bit 4 to 1 of octet n encoding digit 2n-1 bit 8 to 5 of octet n encoding digit 2n The PLMN Identity consists of 3 digits from MCC followed by either a filler plus 2 digits from MNC (in case of 2 digit MNC) or 3 digits from MNC (in case of a 3 digit MNC). 		
М		OCTET STRING (2)	0000 and FFFE not	-	
М		OCTET		-	
0		9.2.1.7	The Cell Individual Offset to be used for UEs using DCHs. If the Extended GSM Cell Individual Offset IE is present, the Cell Individual Offset IE shall be set to a) –10dB if the Extended GSM Cell Individual Offset IE is < -10dB and b) 10dB if the Extended GSM Cell Individual Offset IE is > 10dB.	_	
	1		Base Station Identity Code as defined in ref. [1].	-	
Μ		BIT STRING(3)	Network Colour Code.	-	
Μ		BIT STRING(3)	Base Station Colour Code.	-	
М		ENUMERAT ED(DCS 1800 band, PCS 1900 band,)	Indicates whether or not the BCCH ARFCN belongs to the 1800 band or 1900 band of GSM frequencies.	_	
М		INTEGER(0. .1023)	BCCH Frequency as defined in ref. [29].	_	
0		9.2.1.12G		YES	ignore
0		9.2.1.2C		YES	ignore
	M M M O O	I <max< td=""> noofGS Mneighb 0 M</max<>	Image: Constraint of the systemReference1 <max </max noofGS Mneighb ours>111M1MOCTET STRING (3)MOCTET STRING (2)MOCTET STRING (2)MOCTET STRING (2)MOCTET STRING (2)MImage: Constraint of the systemMImage: Constraint of the systemMImage: Constraint of the systemMImage: Constraint of the systemMImage: Constraint of the systemImage: Constraint of the systemImage: Constraint of the systemMImage: Constraint of the systemImage: Constraint of the systemI	Image: Construct of the second seco	Image:

> SNA Information	0	9.2.1.52Ca		YES	ignore
>GERAN Cell Capability	0	9.2.1.30Fa		YES	ignore
>GERAN Classmark	0	9.2.1.30Fb		YES	ignore
>Extended GSM Cell Individual Offset	0	9.2.1.26Bb	The Extended GSM Cell Individual Offset to be used for UEs using DCHs, for values that exceed the range of the <i>Cell</i> <i>Individual Offset</i> IE.	YES	ignore

Range bound	Explanation
maxnoofGSMneighbours	Maximum number of neighbouring GSM cells for one cell.

9.2.1.41D Neighbouring TDD Cell Information

The *Neighbouring TDD Cell Information* IE provides information for 3.84Mcps TDD cells that are a neighbouring cells to a cell in the DRNC.

IE/Group Name	Presence	Range	IE Type and Reference	Semantics Description	Criticality	Assigned Criticality
Neighbouring TDD Cell Information		1 <maxnoo fTDDneighb ours></maxnoo 			-	
>C-ID	М		9.2.1.6		-	
>UARFCN	М		9.2.1.66	Corresponds to Nt in ref. [7]	-	
>Frame Offset	0		9.2.1.30		_	
>Cell Parameter ID	М		9.2.1.8		-	
>Sync Case	М		9.2.1.54		_	
>Time Slot For SCH	C-Case1		Time Slot 9.2.1.56		-	
>SCH Time Slot	C-Case2		9.2.1.51		_	
>SCTD Indicator	М		9.2.1.78		_	
>Cell Individual Offset	0		9.2.1.7		_	
>DPCH Constant Value	0		9.2.1.23		_	
>PCCPCH Power	0		9.2.1.43		_	
>Restriction State Indicator	0		9.2.1.48C		YES	ignore
>Coverage Indicator	0		9.2.1.12G		YES	ignore
>Antenna Co-location Indicator	0		9.2.1.2C		YES	ignore
>HCS Prio	0		9.2.1.30N		YES	ignore
>Cell Capability Container TDD	0		9.2.3.1a		YES	ignore
> SNA Information	0		9.2.1.52Ca		YES	ignore

Condition	Explanation
Case1	The IE shall be present if the Sync Case IE is set to "Case1".
Case2	The IE shall be present if the Sync Case IE is set to "Case2".

Range bound	Explanation
maxnoofTDDneighbours	Maximum number of neighbouring 3.84Mcps TDD cell for one cell.

9.2.1.41Dd Neighbouring TDD Cell Measurement Information LCR

This IE provides information on the 1.28Mcps TDD neighbouring cells used for the purpose of Measurements. Since the measurement can be performed on every time slot and midamble shift, the *Time slot LCR* IE and *Midamble shift LCR* IE shall be included if available.

IE/Group Name	Presence	Range	IE Type and Reference	Semantics Description
UTRAN Cell Identifier	Μ		9.2.1.71	
UARFCN	Μ		9.2.1.66	Corresponds to Nt [15]
Cell Parameter ID	Μ		9.2.1.8	
Time Slot LCR	0		9.2.3.12a	
Midamble shift LCR	0		9.2.3.4C	

9.2.1.41E Paging Cause

Cause for a CN originated page.

IE/Group Name	Presence	Range	IE Type and Reference	Semantics Description
Paging Cause			ENUMERAT ENUMERAT ED(Terminating Conversatio nal Call, Terminating Streaming Call, Terminating Interactive Call, Terminating Background Call, Terminating Low Priority Signalling, , Terminating High Priority Signalling, Terminating – cause unknown	See in [16]

9.2.1.41F Paging Record Type

IE/Group Name	Presence	Range	IE Type and Reference	Semantics Description
Paging Record Type			ENUMERAT ED(IMSI (GSM-MAP), TMSI (GSM- MAP), P- TMSI (GSM- MAP), IMSI (DS-41), TMSI (DS- 41),)	See ref. [16]

9.2.1.41Fa Partial Reporting Indicator

This IE indicates if DRNS may report partially successful measurements.

IE/Group Name	Presence	Range	IE type and reference	Semantics description
Partial Reporting Indicator			ENUMERAT	
			ED(partial	
			reporting	

,	- 11	
1	allowed)	

9.2.1.41G Neighbouring FDD Cell Measurement Information

This IE provides information on the FDD neighbouring cells used for the purpose of Measurements.

IE/Group Name	Presence	Range	IE Type and Reference	Semantics Description
UTRAN Cell Identifier	М		9.2.1.71	
UARFCN	М		9.2.1.66	Corresponds to Nd [6]
Primary Scrambling Code	М		9.2.1.45	

9.2.1.41H Neighbouring TDD Cell Measurement Information

This IE provides information on the 3.84Mcps TDD neighbouring cells used for the purpose of Measurements. Since the measurement can be performed on every time slot and midamble shift, the *Time slot* IE and *Midamble shift and burst type* IE shall be included if available.

IE/Group Name	Presence	Range	IE Type and Reference	Semantics Description
UTRAN Cell Identifier	Μ		9.2.1.71	
UARFCN	Μ		9.2.1.66	Corresponds to Nt [15]
Cell Parameter ID	Μ		9.2.1.8	
Time slot	0		9.2.1.56	
Midamble Shift And Burst Type	0		9.2.3.4	

9.2.1.411 NRT Load Information Value

The *NRT Load Information* IE indicates the load situation on the cell for the Non Real-Time traffic. Non Real Time traffic corresponds to the Interactive and Background traffic classes.

IE/Group Name	Presence	Range	IE Type and Reference	Semantics Description
Uplink NRT Load Information Value	M		INTEGER(0. .3)	Mapping of the status: 0: low: The Uplink NRT load is low. 1: medium: The Uplink NRT load is medium. 2: high: Uplink NRT load is high. Probability to admit a new user is low. 3: overloaded: Uplink NRT overload. The probability to admit a new user is low, packets are discarded and the source is recommended to reduce the data flow.
Downlink NRT Load Information Value	M		INTEGER(0. .3)	Mapping of the status: 0: low: The Downlink NRT load is low. 1: medium: The Downlink NRT load is medium. 2: high: Downlink NRT load is high. Probability to admit a new user is low. 3: overloaded: Downlink NRT overload. The probability to admit a new user is low, packets are discarded and the source is recommended to reduce the data flow.

9.2.1.42 Payload CRC Present Indicator

This parameter indicates whether FP payload 16 bit CRC is used or not.

IE/Group Name	Presence	Range	IE Type and Reference	Semantics Description
Payload CRC Presence			ENUMERAT	
Indicator			ED(CRC Included,	
			CRC not	
			included)	

9.2.1.43 PCCPCH Power

Primary CCPCH power is the power that shall be used for reference power value in a TDD cell. The reference point is the antenna connector. If Transmit Diversity is applied to the Primary CCPCH, the PCCPCH Power is the linear sum of the power that is used for transmitting the PCCPCH on all branches.

IE/Group Name	Presence	Range	IE Type and Reference	Semantics Description
PCCPCH Power			NTEGER (- 150400,)	Unit dBm Range -15.0 to 40.0 dBm, Step size 0.1 dB. -15.0 shall indicate P \leq -15dBm +40.0 shall indicate P \geq 40dBm.

9.2.1.44 Primary CPICH Power

Primary CPICH power is the power that is used for transmitting the Primary CPICH in a cell. The reference point is the antenna connector. If Transmit Diversity is applied to the Primary CPICH, the Primary CPICH Power is the linear sum of the power that is used for transmitting the Primary CPICH on all branches.

IE/Group Name	Presence	Range	IE Type and Reference	Semantics Description
Primary CPICH Power			INTEGER (- 100500)	Value = Primary CPICH Power/10 Unit dBm Range –10.0+50.0 Step 0.1 dB

9.2.1.45 Primary Scrambling Code

The Primary scrambling code to be used in the cell.

IE/Group Name	Presence	Range	IE Type and Reference	Semantics Description
Primary Scrambling Code			INTEGER(0 511)	

9.2.1.45A Priority Queue ID

The *Priority Queue ID* IE provides the identity of the Priority Queue. The Priority Queue ID is unique across all MACd flows that are currently allocated for one UE Context.

IE/Group Name	Presence	Range	IE Type and Reference	Semantics Description
Priority Queue ID			INTEGER (07)	

9.2.1.45B Process Memory Size

The *Process Memory Size* IE is the size of an HARQ process in the DRNS expressed in bits. It provides the maximum number of soft channel bits in the virtual IR buffer [9] or [46].

IE/Group Name	Presence	Range	IE Type and Reference	Semantics Description
Process Memory Size			ENUMERATED (
			800, 1600, 2400, 3200,	
			4000, 4800, 5600, 6400,	
			7200, 8000, 8800, 9600,	
			10400, 11200, 12000,	
			12800, 13600, 14400,	
			15200, 16000, 17600,	
			19200, 20800, 22400,	
			24000, 25600, 27200,	
			28800, 30400, 32000,	
			36000, 40000, 44000,	
			48000, 52000, 56000,	
			60000, 64000, 68000,	
			72000, 76000, 80000,	
			88000, 96000, 104000,	
			112000, 120000, 128000,	
			136000, 144000, 152000,	
			160000, 176000, 192000,	
			208000, 224000, 240000,	
			256000, 272000, 288000,	
			304000,)	

9.2.1.46 Puncture Limit

The maximum amount of puncturing for a transport channel in rate matching.

IE/Group Name	Presence	Range	IE Type and Reference	Semantics Description
Puncture Limit			INTEGER (015)	0: 40% 1: 44 % 14: 96% 15: 100% (no puncturing) [FDD - Value 0 is not applicable for E-DPCH.]

9.2.1.46A QE-Selector

The QE-Selector indicates from which source the value for the quality estimate (QE) shall be taken.

IE/Group Name	Presence	Range	IE Type and Reference	Semantics Description
QE-Selector			ENUMERAT ED(selected,	
			non- selected)	

9.2.1.47 RANAP Relocation Information

This parameter is transparent to the RNSAP. The parameter contains information for the Relocation procedure as defined in [2].

IE/Group Name	Presence	Range	IE Type and Reference	Semantics Description
RANAP Relocation			BIT STRING	The content is defined in ref.
Information				[2].

9.2.1.48 Report Characteristics

The Report Characteristics, defines how the reporting shall be performed.

IE/Group Name	Presence	Range	IE Type and Reference	Semantics Description	Criticality	Assigned Criticality
CHOICE Report	М				_	
Characteristics						
>On Demand >Periodic			NULL		_	
>>Report	M		9.2.1.48a	The		
Periodicity			0.2.1.400	periodicity with which the DRNS shall send measuremen t reports.		
>Event A	N 4		0.0.1.20	The	_	
>>Measurement Threshold	M		9.2.1.39	The threshold for which the DRNS shall trigger a measuremen t report.	_	
>>Measurement	0		9.2.1.36A	•	-	
Hysteresis Time						
>Event B					_	
>>Measurement Threshold	M		9.2.1.39	The threshold for which the DRNS shall trigger a measuremen t report.	_	
>>Measurement Hysteresis Time	0		9.2.1.36A		-	
>Event C >Measurement Increase/Decrease Threshold	M		9.2.1.38			
>>Measurement Change Time	М		9.2.1.35B	The time within which the measuremen t entity shall rise, in order to trigger a measuremen t report.	_	
>Event D					_	
>>Measurement Increase/Decrease Threshold	М		9.2.1.38		_	
>>Measurement Change Time	М		9.2.1.35B	The time within which the measuremen t entity shall fall, in order to trigger a measuremen t report.	_	
>Event E					_	
>>Measurement Threshold 1	M		Measureme nt Threshold 9.2.1.39		_	
>>Measurement Threshold 2	0		Measureme nt Threshold		_	

IE/Group Name	Presence	Range	IE Type and Reference	Semantics Description	Criticality	Assigned Criticality
			9.2.1.39			
>>Measurement Hysteresis Time	0		9.2.1.36A	The hysteresis time in ms	_	
>>Report Periodicity	0		9.2.1.48a	The periodicity with which the DRNS shall send measuremen t reports.	_	
>Event F					—	
>>Measurement Threshold 1	М		Measureme nt Threshold 9.2.1.39		-	
>>Measurement Threshold 2	0		Measureme nt Threshold 9.2.1.39		-	
>Measurement Hysteresis Time	0		9.2.1.36A	The hysteresis time in ms	_	
>>Report Periodicity	0		9.2.1.48a	The periodicity with which the DRNS shall send measuremen t reports.	-	
>Additional Report Characteristics				•	-	
>>On Modification					_	
>>> On Modification		1			YES	reject
>>>>Measure ment Threshold	M		9.2.1.39			

9.2.1.48a Report Periodicity

The Report Periodicity defines the frequency at which the Node B shall send measurement reports.

IE/Group Name	Presence	Range	IE Type and Reference	Semantics Description
CHOICE Report Periodicity Scale	Μ			
>millisecond				
>>Report Periodicity Value	М		INTEGER (16000,)	Unit: ms Range: 1060000 ms Step: 10 ms
>minute				
>>Report Periodicity Value	М		INTEGER (160,)	Unit: min Range: 160 min Step: 1 min

9.2.1.48A Requested Data Value

The Requested Data Value contains the relevant data concerned the ongoing information exchange. *Requested Data Value* IE shall include at least one of the following IE.

IE/Group Name	Presence	Range	IE Type and Reference	Semantics Description	Criticality	Assigned Criticality
UTRAN Access Point Position with Altitude	0		9.2.1.75		-	
IPDL Parameters	0		9.2.1.31F		-	
DGPS Corrections	0		9.2.1.19B		-	
GPS Navigation Model and Time Recovery	0		9.2.1.301		-	
GPS Ionospheric Model	0		9.2.1.30H		-	
GPS UTC Model	0		9.2.1.30L		-	
GPS Almanac	0		9.2.1.30G		-	
GPS Real-Time Integrity	0		9.2.1.30J		-	
GPS RX Pos	0		9.2.1.30K		-	
SFN-SFN Measurement Reference Point Position	0		9.2.1.74		-	
Cell Capacity Class Value	0		9.2.1.5C		YES	ignore
NACC Related Data	0		9.2.1.41a		YES	ignore
MBMS Bearer Service Full Address	0		9.2.1.84		YES	ignore
Inter-frequency Cell Information	0		9.2.1.31G		YES	ignore

9.2.1.48B Requested Data Value Information

The *Requested Data Value Information* IE provides information on whether or not the Requested Data Value is available in the message and also the Requested Data Value itself if available. In case of "Periodic" and "On Modification" reporting, "Information Not Available" shall be used when at least one part of the requested information was not available at the moment of initiating the Information Reporting procedure.

IE/Group Name	Presence	Range	IE Type and Reference	Semantics Description	Criticality	Assigned Criticality
CHOICE Information	Μ				-	
Availability Indicator						
>Information Available					-	
>>Requested Data	М		9.2.1.48A		-	
Value						
>Information not			NULL		-	
Available						

9.2.1.48C Restriction State Indicator

The Restriction state indicator is the identifier indicates whether the cell is "Cell Reserved for Operator Use" or not. It is provided by DRNS and reported to SRNC.

IE/Group Name	Presence	Range	IE Type and Reference	Semantics Description
Restriction state indicator			ENUMERAT ED(Cell Not Reserved for Operator Use, Cell Reserved for Operator Use,)	

9.2.1.48D RLC Mode

The *RLC Mode* IE indicates the RLC Mode used for a Priority Queue.

IE/Group Name	Presence	Range	IE Type and Reference	Semantics Description
RLC Mode			ENUMERAT	
			ED (
			RLC-AM,	
			RLC-UM,)	

9.2.1.49 RL ID

The RL ID is the unique identifier for one RL associated with a UE.

IE/Group Name	Presence	Range	IE Type and Reference	Semantics Description
RL ID			INTEGER	
			(031)	

9.2.1.49A RL Specific DCH Information

The *RL Specific DCH Information* IE provides RL Specific DCH Information for DCHs. In case of a set of co-ordinated DCHs requiring a new transport bearer on Iur, the *Transport Layer Address* IE and the *Binding ID* IE in the *RL Specific DCH Information* IE shall be included only for one of the DCHs in the set of co-ordinated DCHs.

IE/Group Name	Presence	Range	IE Type and Reference	Semantics Description	Criticality	Assigned Criticality
RL Specific DCH Information		1 <maxno ofDCHs></maxno 			-	
>DCH ID	М		9.2.1.16		-	
>Binding ID	0		9.2.1.3	Shall be ignored if bearer establishme nt with ALCAP.	_	
>Transport Layer Address	0		9.2.1.62	Shall be ignored if bearer establishme nt with ALCAP.	_	

Range bound	Explanation
maxnoofDCHs	Maximum number of DCHs for one UE.

9.2.1.50 RNC-ID

This is the identifier of one RNC in UTRAN.

IE/Group Name	Presence	Range	IE Type and Reference	Semantics Description
RNC-ID			INTEGER(0.	
			.4095)	

9.2.1.50A SAT ID

The SAT ID indicates the identity of the satellite.

IE/Group Name	Presence	Range	IE Type and	Semantics Description
			Reference	
SAT ID			INTEGER(0.	Identifies the satellite and is
			.63)	equal to (SV ID No - 1) where
				SV ID No is defined in [30].

9.2.1.50B RT Load Value

The *RT Load Value* IE indicates in percents the ratio of the load generated by Real Time traffic, relative to the measured Load Value. Real Time traffic corresponds to the Conversational and Streaming traffic classes.

IE/Group Name	Presence	Range	IE Type and Reference	Semantics Description
Uplink RT Load Value	М		INTEGER(0.	
			.100)	
Downlink RT Load Value	М		INTEGER(0.	
			.100)	

9.2.1.51 SCH Time Slot

The *SCH Time Slot* IE represents the first time slot (k) of a pair of time slots inside a Radio Frame that is assigned to the Physical Channel SCH. The *SCH Time Slot* IE is only applicable if the value of *Sync Case* IE is Case 2 since in this case the SCH is allocated in TS#k and TS#k+8.

IE/Group Name	Presence	Range	IE Type and Reference	Semantics Description
SCH Time Slot			INTEGER(0. .6)	

9.2.1.51A Scheduling Priority Indicator

Indicates the relative priority of the FACH, [TDD - DSCH, USCH], HS-DSCH [FDD - or E-DCH] data frame. Used by the DRNC when scheduling FACH, [TDD - DSCH, USCH], HS-DSCH [FDD - or E-DCH] traffic.

IE/Group Name	Presence	Range	IE Type and Reference	Semantics Description
Scheduling Priority Indicator			INTEGER(0. .15)	Relative priority of the FACH, [TDD - DSCH, USCH], HS- DSCH [FDD - or E-DCH] data frame: 0=Lowest Priority 15=Highest Priority

9.2.1.52 Service Area Identifier (SAI)

This information element is used to identify an area consisting of one or more cells belonging to the same Location Area. Such an area is called a Service Area and can be used for indicating the location of a UE to the CN. For this protocol, only a Service Area that is defined to be applicable to the PS and CS domains shall be used.

IE/Group Name	Presence	Range	IE Type and Reference	Semantics Description
PLMN Identity	Μ		OCTET STRING (3)	 digits 0 to 9, two digits per octet, each digit encoded 0000 to 1001, 1111 used as filler bit 4 to 1 of octet n encoding digit 2n-1 bit 8 to 5 of octet n encoding digit 2n The PLMN Identity consists of 3 digits from MCC followed by either a filler plus 2 digits from MNC (in case of 2 digit MNC) or 3 digits from MNC (in case of a 3 digit MNC).
LAC	Μ		OCTET STRING (2)	0000 and FFFE not allowed
SAC	М		OCTET STRING (2)	

9.2.1.52A SFN

System Frame Number of the cell, see ref. [17].

IE/Group Name	Presence	Range	IE Type and Reference	Semantics Description
SFN			INTEGER(0. .4095)	

9.2.1.52B SFN-SFN Measurement Threshold Information

The SFN-SFN Measurement Threshold Information defines the related thresholds SFN-SFN Observed Time Difference measurements which shall trigger the Event On Modification.

IE/Group Name	Presence	Range	IE Type and Reference	Semantics Description
SFN-SFN Change Limit	0		INTEGER(1. .256)	Change of SFN-SFN value compared to previously reported value, which shall trigger a new report. Unit in 1/16 chip.
Predicted SFN-SFN Deviation Limit	0		INTEGER(1. .256)	Deviation the Predicted SFN- SFN from the latest measurement result, which shall trigger a new report. Unit in 1/16 chip.

9.2.1.52C SFN-SFN Measurement Value Information

The SFN-SFN Measurement Value Information IE indicates the measurement result related to SFN-SFN Observed Time Difference measurements as well as other related information.

IE/Group Name	Presence	Range	IE Type and Reference	Semantics Description
Successful Neighbouring cell SFN-SFN Observed Time Difference Measurement Information		1 <maxnoofmeasn Cell></maxnoofmeasn 		
>UTRAN Cell Identifier	М		9.2.1.71	
>SFN-SFN Value	М		9.2.1.77	
>SFN-SFN Quality	0		INTEGER(0. .255)	Indicates the standard deviation (std) of the SFN-SFN otd (observed time difference) measurements in 1/16 chip. SFN-SFN Quality = $\sqrt{E[(x-\mu)^2]}$ = std of reported SFN-SFN Value, where x is the reported SFN- SFN Value and μ = E[x] is the expectation value of x.
>SFN-SFN Drift Rate	М		INTEGER(- 100100)	Indicates the SFN-SFN drift rate in 1/256 chip per second. A positive value indicates that the Reference cell clock is running at a greater frequency than the measured neighbouring cell.
>SFN-SFN Drift Rate Quality	0		INTEGER(0. .100)	Indicates the standard deviation (std) of the SFN-SFN drift rate measurements in 1/256 chip per second. SFN-SFN Drift Rate Quality = $\sqrt{E[(x-\mu)^2]}$ = std of reported SFN-SFN Drift Rate, where x is the reported SFN- SFN Drift Rate and μ = E[x] is the expectation value of x.
>SFN-SFN Measurement Time Stamp	М		9.2.1.76	
Unsuccessful Neighbouring cell SFN- SFN Observed Time Difference Measurement Information		0 <maxnoofmeasn Cell-1></maxnoofmeasn 		
>UTRAN Cell Identifier	М		9.2.1.71	

Range bound	Explanation		
maxnoofMeasNCell	Maximum number of neighbouring cells on which		
	measurements can be performed.		

9.2.1.52Ca Shared Network Area (SNA) Information

This information element contains a list of Shared Network Areas, identified by the Shared Network Area Code (SNAC, see [1]) which a certain cell belongs to. For a broader description of the SNA access control see [40].

IE/Group Name	Presence	Range	IE type and	Semantics description
			reference	
PLMN Identity	Μ		OCTET STRING (3)	 digits 0 to 9, two digits per octet, each digit encoded 0000 to 1001, 1111 used as filler bit 4 to 1 of octet n encoding digit 2n-1 bit 8 to 5 of octet n encoding digit 2n The PLMN Identity consists of 3 digits from MCC followed by either a filler plus 2 digits from MNC (in case of 2 digit MNC) or 3 digits from MNC (in case of a 3 digit MNC).
List of SNAs		0 <maxnoofsnas< td=""><td></td><td></td></maxnoofsnas<>		
		>		
> SNAC	M		INTEGER	
			(0 65535)	

Range bound	Explanation
maxnoofSNAs	Maximum number of SNAs one cell can be part of.

9.2.1.52D SID

The SID IE provides the identity of the Size Index.

IE/Group Name	Presence	Range	IE Type and Reference	Semantics Description
SID			INTEGER	
			(07)	

9.2.1.53 S-RNTI

The S-RNTI identifies the UE in the SRNC.

IE/Group Name	Presence	Range	IE Type and Reference	Semantics Description
S-RNTI			INTEGER(0. .2^20 –1)	

9.2.1.53a S-RNTI Group

The S-RNTI Group identifies a group of UEs in the SRNC.

IE/Group Name	Presence	Range	IE Type and Reference	Semantics Description
S-RNTI	М		9.2.1.53	
S-RNTI bit mask index	М		Enumerated(b1, b2,b19,)	

The S-RNTI group is identified by all S-RNTI values whose bits starting from the most significant bit down to, and including, the bit indicated by S-RNTI bit mask index, are equal to the corresponding bits of the S-RNTI in this IE.

The bits of the S-RNTI in this IE that are less significant than the bit position indicated by the S-RNTI bit mask index shall be ignored.

9.2.1.54 Sync Case

The SCH and PCCPCH in a TDD cell are mapped on one or two downlink slots per frame. There are two cases of Sync Case as follows:

- Case 1) SCH and PCCPCH allocated in a single TS#k
- Case 2) SCH allocated in two TS: TS#k and TS#k+8 PCCPCH allocated in TS#k

[1.28Mcps TDD - There is no Sync Case indication needed for 1.28Mcps TDD. If the *Sync Case* IE must be included in a message from DRNC to SRNC used for 1.28Mcps TDD, the DRNC shall indicate Sync Case 1 and the SRNC shall ignore it.]

IE/Group Name	Presence	Range	IE Type and Reference	Semantics Description
Sync Case			INTEGER	
			(12,)	

9.2.1.54A T1

The T1 IE is used as described in ref [41] subclause 11.6.2.3.

	IE/Group Name	Presence	Range	IE type and	Semantics description
				reference	
T1				ENUMERAT	Unit: ms
				ED (10, 20,	Node B may use this value to
				30, 40, 50,	stop the re-transmission of
				60, 70, 80,	the corresponding MAC-hs
				90, 100, 120,	PDU.
				140, 160,	
				200, 300,	
				400,)	

9.2.1.55 TFCI Presence

The TFCI Presence parameter indicates whether the TFCI shall be included. [TDD - If it is present in the timeslot, it will be mapped to the channelisation code defined by [12].]

IE/Group Name	Presence	Range	IE Type and Reference	Semantics Description
TFCI Presence			ENUMERATE	
			D(Present,	
			not present)	

9.2.1.56 Time Slot

The Time Slot represents the time interval assigned to a Physical Channel referred to the start of a Radio Frame.

IE/Group Name	Presence	Range	IE Type and Reference	Semantics Description
Time Slot			INTEGER	
			(014)	

9.2.1.56A TNL QoS

This IE indicates the TNL QoS characteristics of the transport bearer for the uplink data traffic.

When the DS field IE is used, the value of this IE is configurable by the operator.

When the *Generic Traffic Category* IE is used, generic traffic categories are implementation-specific (e.g. they may be determined by the sender from the application parameters). The value assigned to each of these categories and sent in the *Generic Traffic Category* IE is configurable by the operator, as well as the mapping of this value to DS field [44] at the DRNS side.

IE/Group Name	Presence	Range	IE Type and Reference	Semantics Description
CHOICE TNL QoS type	М			
>DS Field				
>>DS field	М		BIT STRING (8)	DS field as defined in [44]. Typically used when the DRNS and its SRNC are in the same DS domain as defined in [45].
>Generic Traffic Category				
>>Generic Traffic Category	М		BIT STRING (8)	

9.2.1.57 ToAWE

ToAWE is the window endpoint. DL data frames are expected to be received before this window endpoint. ToAWE is defined with a positive value relative Latest Time of Arrival (LToA). A data frame arriving after ToAWE gives a Timing Adjustment Control frame response.

IE/Group Name	Presence	Range	IE Type and Reference	Semantics Description
ToAWE			INTEGER	Unit: msec.
			(02559)	

9.2.1.58 ToAWS

ToAWS is the window startpoint. DL data frames are expected to be received after this window startpoint. ToAWS is defined with a positive value relative Time of Arrival Window Endpoint (ToAWE). A data frame arriving before ToAWS gives a Timing Adjustment Control frame response.

IE/Group Name	Presence	Range	IE Type and Reference	Semantics Description
ToAWS			INTEGER (01279)	Unit: msec.

9.2.1.58a Trace Depth

The Trace Depth IE is Trace Configuration Parameter what should be traced by the DRNC on the indicated interfaces.

IE/Group Name	Presence	Range	IE Type and Reference	Semantics Description
Trace Depth			ENUMERATED(Minimum, Medium, Maximum,…)	Meaning of this parameter is described in [49]

9.2.1.58b Trace Recording Session Reference

The *Trace Recording Session Reference* IE provides a Trace Recording Session Reference allocated by the triggering entity.

IE/Group Name	Presence	Range	IE Type and Reference	Semantics Description
Trace Recording Session Reference			INTEGER (065535)	

9.2.1.58c Trace Reference

The Trace Reference IE provides a Trace Reference allocated by the triggering entity.

IE/Group Name	Presence	Range	IE Type and Reference	Semantics Description
Trace Reference			OCTET STRING (SIZE(23))	

9.2.1.58A Traffic Class

This IE indicates the type of application the Radio Bearer is optimised for.

IE/Group Name	Presence	Range	IE Type and Reference	Semantics Description
Traffic Class			ENUMERATED (conversational, streaming, interactive, background,)	

9.2.1.59 Transaction ID

The Transaction ID is used to associate all the messages belonging to the same procedure. Messages belonging to the same procedure shall use the same Transaction ID.

The Transaction ID is determined by the initiating peer of a procedure.

For procedures addressed to a specific UE Context, the Transaction ID shall uniquely identify a procedure among all ongoing parallel procedures for the same UE using the same procedure code, and initiated by the same protocol peer.

For procedures not addressed to a specific UE Context, the Transaction ID shall uniquely identify a procedure among all ongoing parallel procedures using the same procedure code, and initiated by the same protocol peer.

IE/Group Name	Presence	Range	IE Type and Reference	Semantics Description
CHOICE Transaction ID Length				The Transaction ID shall be interpreted for its integer value, not for the type of encoding ('short' or 'long').
>Short				
>>Transaction ID Value	M		INTEGER (0127)	
>Long				
>>Transaction ID Value	М		INTEGER (032767)	

9.2.1.59A Transmitted Carrier Power

The Transmitted Carrier Power IE contains the Transmitted Carrier Power in a cell, as defined in [11] & [14].

IE/Group Name	Presence	Range	IE Type and Reference	Semantics Description
Transmitted Carrier Power			INTEGER(0. .100)	According to mapping in [23] and [24].

9.2.1.59B T_{UTRAN-GPS} Accuracy Class

IE/Group Name	Presence	Range	IE Type and Reference	Semantics Description
T _{UTRAN-GPS} Accuracy Class			ENUMERAT ED(Accuracy Class A, Accuracy Class B, Accuracy Class C,)	More information about Measurement Accuracy Class is included in [23].

9.2.1.59C T_{UTRAN-GPS} Measurement Threshold Information

The T_{UTRAN-GPS} Measurement Threshold Information defines the related thresholds for UTRAN GPS Timing of Cell Frames for UE Positioning measurements shall trigger the Event On Modification.

IE/Group Name	Presence	Range	IE Type and Reference	Semantics Description
T _{UTRAN-GPS} Change Limit	0		INTEGER(1. .256)	Change of T _{UTRAN-GPS} value compared to previously reported value, which shall trigger a new report. Unit in 1/16 chip.
Predicted T _{UTRAN-GPS} Deviation Limit	0		INTEGER(1. .256)	Deviation of the Predicted $T_{UTRAN-GPS}$ from the latest measurement result, which shall trigger a new report. Unit in 1/16 chip.

9.2.1.59D T_{UTRAN-GPS} Measurement Value Information

The T_{UTRAN-GPS} *Measurement Value Information* IE indicates the measurement results related to the UTRAN GPS Timing of Cell Frames for UE Positioning measurements.

IE/Group Name	Presence	Range	IE Type and Reference	Semantics Description
Tutran-gps		1		Indicates the UTRAN GPS Timing of Cell Frames for UE Positioning. According to mapping in [23] and [24]; significant values range from 0 to 37158911999999.
>MS	Μ		INTEGER (016383)	Most Significant Part
>LS	М		INTEGER (04294967 295)	Least Significant Part
T _{UTRAN-GPS} Quality	0		INTEGER(0. .255)	Indicates the standard deviation (std) of the T _{UTRAN-GPS} measurements in 1/16 chip. T _{UTRAN-GPS} Quality = $\sqrt{E[(x-\mu)^2]}$ = std of reported T _{UTRAN-GPS} Value, where x is the reported T _{UTRAN-GPS} Value and μ = E[x] is the expectation value of x.
T _{UTRAN-GPS} Drift Rate	М		INTEGER(- 5050)	Indicates the $T_{UTRAN-GPS}$ drift rate in 1/256 chip per second. A positive value indicates that the UTRAN clock is running at a lower frequency than GPS clock.
T _{UTRAN-GPS} Drift Rate Quality	0		INTEGER(0. .50)	Indicates the standard deviation (std) of the T _{UTRAN-GPS} drift rate measurements in 1/256 chip per second. T _{UTRAN-GPS} Drift Rate Quality = $\sqrt{E[(x-\mu)^2]}$ = std of reported T _{UTRAN-GPS} Drift Rate, where x is the reported T _{UTRAN-GPS} Drift Rate and $\mu = E[x]$ is the expectation value of x.

9.2.1.60 Transport Bearer ID

The Transport Bearer ID uniquely identifies an Iur transport bearer.

IE/Group Name	Presence	Range	IE Type and Reference	Semantics Description
Transport Bearer ID			INTEGER(0. .4095)	

9.2.1.61 Transport Bearer Request Indicator

Indicates whether a new Iur transport bearer needs to be established for carrying the corresponding data stream(s), or whether an existing transport bearer will be used.

IE/Group Name	Presence	Range	IE Type and Reference	Semantics Description
Transport Bearer Request			ENUMERAT	
Indicator			ED(Bearer	
			Requested,	
			Bearer not	
			Requested,	
)	

9.2.1.62 Transport Layer Address

In case of transport bearer establishment with ALCAP [3] [35], this IE contains the address to be used for Transport Network Control Plane signalling to establish the transport bearer according to [3] [35].

In order to allow transport bearer establishment without ALCAP, this IE contains the address of the transport bearer to be used for the user plane transport.

For details on the Transport Address used see [3].

IE/Group Name	Presence	Range	IE Type and Reference	Semantics Description
Transport Layer Address			BIT	
			STRING(11	
			60,)	

9.2.1.63 Transport Format Combination Set (TFCS)

The Transport Format Combination Set is defined as a set of Transport Format Combinations on a Coded Composite Transport Channel. It is the allowed Transport Format Combinations of the corresponding Transport Channels. The DL Transport Format Combination Set is applicable to DL Transport Channels.

IE/Group Name	Presence	Range	IE Type and Reference	Semantics Description
CHOICE TFCS Values	Μ			
>Always Used				This choice is always made.
>>TFCS		1 <maxnooftfcs ></maxnooftfcs 		The first instance of the parameter corresponds to TFCI zero, the second to 1 and so on. [TDD - The first entry (for TFCI 0) should be ignored by the receiver.]
>>>CTFC	М		9.2.1.14A	
>>>CHOICE Gain Factors	C- PhysChan			
>>>>Signalled Gain Factors				
>>>>Gain Factor β _C	Μ		INTEGER(0 15)	 [FDD - For UL DPCCH or control part of PRACH ref. [21].] [TDD - β for UL DPCH mapping in accordance to [13].]
>>>>Gain Factor β _D	М		INTEGER(0 15)	[FDD - For UL DPDCH or data part of PRACH ref. [21].] [TDD - Should be set to 0 by the sender, and shall be ignored by the receiver.]
>>>>Reference TFC nr	0		INTEGER(0 15)	If this TFC is a reference TFC, this IE indicates the reference number
>>>Computed Gain Factors				
>>>>Reference TFC nr	M		INTEGER(0 15)	Indicates the reference TFC to be used to calculate the gain factors for this TFC
>Not Used			NULL	This choice shall never be made by the SRNC and the DRNC shall consider the procedure as failed if it is received.

Condition Explanation	
PhysChan	The choice shall be present if the TFCS concerns a UL DPCH
	[FDD – or PRACH channel].

Range bound	Explanation
maxnoofTFCs	The maximum number of Transport Format Combinations.

9.2.1.64 Transport Format Set

The Transport Format Set is defined as the set of Transport Formats associated to a Transport Channel, e.g. DCH.

[TDD - The Transport Format Set for each transport channel within the same CCTrCH shall have the same value for the 2^{nd} Interleaving Mode IE.]

IE/Group Name	Presence	Range	IE Type and Reference	Semantics Description
Dynamic Transport Format Information		1 <maxtfcount></maxtfcount>		The first instance of the parameter corresponds to TFI zero, the second to 1 and so on.
>Number of Transport Blocks	М		INTEGER (0512)	
>Transport Block Size	C – Blocks		INTEGER (05000)	Unit: Bits
>CHOICE Mode	М			
>>TDD				
>>>Transmission Time Interval Information	C- TTIdynamic	1 <maxttlcount></maxttlcount>		
>>>>Transmission Time Interval	Μ		ENUMERAT ED(10, 20, 40, 80,)	Unit: msec
Semi-static Transport Format Information		1		
>Transmission Time Interval	Μ		ENUMERAT ED (10, 20, 40, 80, dynamic,)	Unit: msec Value "dynamic" for TDD only. For FDD DCH, the value "80" is applicable only when <i>DL</i> <i>DPCH Slot Format</i> IE indicates a slot format with SF=512.
>Type of Channel Coding	M		ENUMERAT ED (No codingTDD, Convolutiona I, Turbo,)	[FDD - The value "No codingTDD" shall be treated as logical error if received]
>Coding Rate	C – Coding		ENUMERAT ED (1/2, 1/3,)	
Rate Matching Attribute	М		INTEGER (1maxRM)	
>CRC size	М		ENUMERAT ED (0, 8, 12, 16, 24,)	
>CHOICE Mode >>TDD	М			
>>>2 nd Interleaving Mode	М		ENUMERAT ED(Frame related, Timeslot related,)	

Condition	Explanation
Blocks	The IE shall be present if the Number of Transport Blocks IE is set
	to a value greater than 0.
Coding	The IE shall be present if Type of Channel Coding IE is set to
	"Convolutional" or "Turbo".
TTIdynamic	The IE shall be present if the Transmission Time Interval IE in the
-	Semi-static Transport Format Information IE is set to "dynamic".

Range bound	Explanation
maxTFcount	The maximum number of different transport formats that can be
	included in the Transport format set for one transport channel.
maxRM	The maximum number that could be set as rate matching attribute
	for a transport channel.
maxTTIcount	The amount of different TTI that are possible for that transport
	format is.

9.2.1.65 TrCH Source Statistics Descriptor

Defines the statistics of the data transmitted in the transport channel. This information may be used in reserving resources in the DRNS.

IE/Group Name	Presence	Range	IE Type and Reference	Semantics Description
TrCH Source Statistics Descriptor			ENUMERAT ED(Speech, RRC, Unknown,)	"Speech" = Statistics of the data corresponds to speech. "RRC" = Statistics of the data corresponds to RRC signalling "Unknown" = The statistics of
				the data is unknown

9.2.1.66 UARFCN

The UTRA Absolute Radio Frequency Channel Number defines the carrier.

IE/Group Name	Presence	Range	IE Type and Reference	Semantics Description
UARFCN			INTEGER(0. .16383,)	Corresponds to: 0.0Hz 3276.6MHz see ref. [6] and ref. [7].

9.2.1.66A UE Identity

The UE Identity IE identifies the UE by one of its Permanent NAS Identifier.

IE/Group Name	Presence	Range	IE Type and Reference	Semantics Description
CHOICE UE Identity	М			
>IMSI				
>>IMSI	М		9.2.1.31	
>IMEI				
>>IMEI	М		9.2.1.30T	
>IMEISV				
>>IMEISV	М		9.2.1.30U	

9.2.1.67 UL FP Mode

This parameter defines if normal or silent mode of the Frame Protocol shall be used for the UL.

IE/Group Name	Presence	Range	IE Type and Reference	Semantics Description
UL FP Mode			ENUMERAT	
			ED(Normal,	
			Silent,)	

9.2.1.68 UL Interference Level

Void

9.2.1.68A Uncertainty Ellipse

This IE contains the uncertainty ellipse used to describe a possible shape of the geographical area of a cell.

IE/Group Name	Presence	Range	IE Type and Reference	Semantics Description
Uncertainty semi-major	Μ		INTEGER(0127)	The uncertainty "r" is derived from the "uncertainty code" k by $r = 10x(1.1^{k}-1)$
Uncertainty semi-minor	Μ		INTEGER(0127)	The uncertainty "r" is derived from the "uncertainty code" k by $r = 10x(1.1^{k}-1)$
Orientation of major axis	М		INTEGER(0179)	The relation between the IE value (N) and the angle (a) in degrees it describes is $2N \le a < 2(N+1)$. The values 90179 shall not be used.

9.2.1.68B Unidirectional DCH Indicator

The Unidirectional DCH Indicator IE indicates that the DCH is unidirectional.

IE/Group Name	Presence	Range	IE Type and Reference	Semantics Description
Unidirectional DCH Indicator			ENUMERATED	
			(Downlink DCH only,	
			Uplink DCH only)	

9.2.1.69 Uplink SIR

The UL SIR indicates a received UL SIR.

IE/Group Name	Presence	Range	IE Type and Reference	Semantics Description
Uplink SIR			INTEGER (- 82173)	Value = Uplink SIR/10 Unit dB Range -8.2+17.3 Step 0.1 dB

9.2.1.70 URA ID

IE/Group Name	Presence	Range	IE Type and Reference	Semantics Description
URA ID			INTEGER(0. .65 535)	

9.2.1.70A UTRAN Access Point Position

The UTRAN Access Point Position indicates the exact geographical position of the base station antenna.

IE/Group Name	Presence	Range	IE Type and Reference	Semantics Description
Latitude Sign	M		ENUMERAT ED(North, South)	
Degrees of Latitude	M		INTEGER(02 ²³ -1)	The IE value (N) is derived by this formula: $N \le 2^{23} X /90 < N+1$ X being the latitude in degree (0° 90°)
Degrees of Longitude	M		INTEGER(-2 ²³ 2 ²³ -1)	The IE value (N) is derived by this formula: $N \le 2^{2^4} X / 360 < N+1$ X being the longitude in degree (-180°+180°)

9.2.1.70B URA Information

The URA Information IE contains URA Information for one cell.

IE/Group Name	Presence	Range	IE Type and Reference	Semantics Description
URA ID	М		9.2.1.70	
Multiple URAs Indicator	М		9.2.1.41	
RNCs with Cells in the Accessed URA		0 <maxrncinura- 1></maxrncinura- 		Other RNCs having at least one cell in the URA identified by the URA ID IE.
>RNC-ID	М		9.2.1.50	

Range Bound	Explanation
maxRNCinURA	Maximum number of RNC in one URA.

9.2.1.70C User Plane Congestion Fields Inclusion

The *User Plane Congestion Fields Inclusion* IE is used by the DRNC to indicate to the SRNC to include in the HS-DSCH Data Frames the User Plane fields related to TNL Congestion Control for HSDPA (namely the Frame Sequence Number and the DRT, see [32]).

IE/Group Name	Presence	Range	IE Type and Reference	Semantics Description
User Plane Congestion Fields			ENUMERATED (
Inclusion			Shall be included)	

9.2.1.71 UTRAN Cell Identifier (UC-ID)

The UC-ID (UTRAN Cell identifier) is the identifier of a cell in one UTRAN.

IE/Group Name	Presence	Range	IE Type and Reference	Semantics Description
RNC-ID	М		9.2.1.50	
C-ID	М		9.2.1.6	

9.2.1.72 Neighbouring TDD Cell Information LCR

The *Neighbouring TDD Cell Information LCR* IE provides information for 1.28Mcps TDD cells that are a neighbouring cells to a cell in the DRNC.

IE/Group Name	Presence	Range	IE Type and Reference	Semantics Description	Criticality	Assigned Criticality
Neighbouring TDD Cell Information LCR		1 <maxno ofLCRTDD neighbour s></maxno 			_	
>C-ID	М		9.2.1.6		_	
>UARFCN	Μ		9.2.1.66	Corresponds to Nt in ref. [7]	-	
>Frame Offset	0		9.2.1.30		-	
>Cell Parameter ID	Μ		9.2.1.8		_	
>SCTD Indicator	Μ		9.2.1.78		_	
>Cell Individual Offset	0		9.2.1.7		_	
>DPCH Constant Value	0		9.2.1.23		_	
>PCCPCH Power	0		9.2.1.43		_	
>Restriction State Indicator	0		9.2.1.48C		—	
>Coverage Indicator	0		9.2.1.12G		YES	ignore
>Antenna Co-location Indicator	0		9.2.1.2C		YES	ignore
>HCS Prio	0		9.2.1.30N		YES	ignore
>Cell Capability Container TDD LCR	0		9.2.3.1b		YES	ignore
> SNA Information	0		9.2.1.52Ca		YES	ignore

Range bound	Explanation
maxnoofLCRTDDneighbours	Maximum number of neighbouring 1.28Mcps TDD cell for one cell.

9.2.1.73 Permanent NAS UE Identity

This element is used to identify the UE in UTRAN.

IE/Group Name	Presence	Range	IE Type and Reference	Semantics Description
Choice Permanent NAS UE Identity				
>IMSI				
>>IMSI	М		9.2.1.31	

9.2.1.74 SFN-SFN Measurement Reference Point Position

The SFN-SFN Measurement Reference Point Position indicates the exact geographical position of the SFN-SFN measurement reference point. The altitude shall be included when available.

IE/Group Name	Presence	Range	IE Type and Reference	Semantics Description
Geographical Coordinates	М		9.2.1.30F	
Altitude and direction	0		9.2.1.2B	

9.2.1.75 UTRAN Access Point Position with Altitude

The UTRAN Access Point Position with Altitude indicates the exact geographical position of the base station antenna. The altitude shall be included when available.

IE/Group Name	Presence	Range	IE Type and Reference	Semantics Description
Geographical Coordinates	М		9.2.1.30F	
Altitude and direction	0		9.2.1.2B	

9.2.1.76 SFN-SFN Measurement Time Stamp

IE/Group Name	Presence	Range	IE Type and Reference	Semantics Description
CHOICE Mode	М			
>FDD				
>>SFN	М		9.2.1.52A	Indicates the SFN of the reference cell at which the measurement has been performed.
>TDD				
>>SFN	М		9.2.1.52A	Indicates the SFN of the reference cell at which the measurement has been performed.
>>Time Slot	М		9.2.1.56	Indicates the Time Slot of the reference cell at which this measurement has been performed.

9.2.1.77 SFN-SFN Value

IE/Group Name	Presence	Range	IE Type and Reference	Semantics Description
CHOICE Mode	Μ			
>FDD				
>>SFN-SFN	Μ		INTEGER(0. . 614399)	According to mapping in [23].
>TDD				
>>SFN-SFN	M		INTEGER(0. . 40961)	According to mapping in [24].

9.2.1.78 SCTD Indicator

Indicates if SCTD antenna diversity is applied or not to the PCCPCH and PICH [3.84Mcps TDD].

IE/Group Name	Presence	Range	IE Type and Reference	Semantics Description
SCTD Indicator			ENUMERAT ED(active, inactive)	

9.2.1.79 Congestion Cause

The Congestion Cause IE indicates the cause of a congestion situation:

IE/Group Name	Presence	Range	IE Type and Reference	Semantics Description
Congestion Cause			ENUMERATED (UTRAN Dynamic Resources, UTRAN Semistatic Resources,)	

The meaning of the different congestion cause values is described in the following table:

Congestion cause	Meaning

UTRAN Dynamic Resources	UL and/or DL resource congestion situation mainly caused by the UL and/or DL UTRAN Dynamic Resources. This type of congestion situation is, e.g. related to the limitation of the DL transmitted carrier power of the cell(s), or the UL Interference situation in the concerned cell(s).
UTRAN Semistatic Resources	UL and/or DL resource congestion situation mainly related to UTRAN Semistatic Resources (e.g. channelisation codes, Node-B resources,).

9.2.1.80 TMGI

The TMGI is the unique identifier for an MBMS bearer service, see ref.[1].

IE/Group Name	Presence	Range	IE Type and Reference	Semantics Description
PLMN Identity	М		OCTET STRING (3)	 digits 0 to 9, two digits per octet, each digit encoded 0000 to 1001, 1111 used as filler bit 4 to 1 of octet n encoding digit 2n-1 bit 8 to 5 of octet n encoding digit 2n The PLMN Identity consists of 3 digits from MCC followed by either a filler plus 2 digits from MNC (in case of 2 digit MNC) or a digits from MNC (in case of a 3 digit MNC).
Service ID	М		OCTET STRING (3)	

9.2.1.81 Transmission Mode

The Transmission Mode IE indicates the transmission mode used for MBMS data transmission in one cell.

IE/Group Name	Presence	Range	IE Type and Reference	Semantics Description
Transmission Mode			ENUMERAT ED(PTP, PTM, Not Provided).	PTP: The MBMS data is transmitted through point to point channel. PTM: The MBMS data is transmitted through point to multipoint channel. Not Provided: The MBMS data is not transmitted in the DRNC.

9.2.1.82 Access Point Name

The APN and IP Multicast Address uniquely identify an MBMS bearer service.

IE/Group Name	Presence	Range	IE Type and Reference	Semantics Description
APN	M		OCTET STRING (1255)	

9.2.1.83 IP Multicast Address

The APN and IP Multicast Address uniquely identify an MBMS bearer service.

IE/Group Name	Presence	Range	IE Type and Reference	Semantics Description
IP Multicast Address	Μ		OCTET STRING (416)	

9.2.1.84 MBMS Bearer Service Full Address

This IE provides the full address of an MBMS Bearer Service otherwise identified by its TMGI.

IE/Group Name	Presence	Range	IE Type and Reference	Semantics Description
Access Point Name	М		9.2.1.82	
IP Multicast Address	М		9.2.1.83	

9.2.1.85 Provided Information

This IE contains the relevant data concerned the direct information transfer procedure. *Provided Information* IE shall include at least one of the following IEs.

IE/Group Name	Presence	Range	IE Type and Reference	Semantics Description
MBMS Channel Type Information	0		9.2.1.86	
MBMS Preferred Frequency Layer Information	0		9.2.1.87	

9.2.1.86 MBMS Channel Type Information

This IE contains the channel types of a MBMS Bearer Service indicated by *TMGI* IE in one or more cells. *MBMS Channel Type Information* IE shall include at least one *C-ID* IE and *Affected UE Information for MBMS* IE in the *PTM Cell List* IE, the *PTP Cell List* IE and/or *Not Provided Cell List* IE.

IE/Group Name	Presence	Range	IE Type and	Semantics Description
-		_	Reference	-
TMGI	М		9.2.1.80	
PTM Cell List		0 <maxnoofcells></maxnoofcells>		
>C-ID	М		9.2.1.6	
>Affected UE Information		0 <maxnoofues></maxnoofues>		
for MBMS				
>>S-RNTI	М		9.2.1.53	
PTP Cell List		0 <maxnoofcells></maxnoofcells>		
>C-ID	М		9.2.1.6	
>Affected UE Information		0 <maxnoofues></maxnoofues>		
for MBMS				
>>S-RNTI	М		9.2.1.53	
Not Provided Cell List		0 <maxnoofcells></maxnoofcells>		
>C-ID	М		9.2.1.6	
>Affected UE Information		0 <maxnoofues></maxnoofues>		
for MBMS				
>>S-RNTI	М		9.2.1.53	

Range Bound	Explanation
maxnoofCells	Maximum number of cells that can be indicated in the corresponding IE.
maxnoofUEs	Maximum number of S-RNTIs that can be indicated per cell in the respective IEs.

9.2.1.87 MBMS Preferred Frequency Layer Information

This IE contains the preferred frequency layer of a MBMS Bearer Service indicated by *TMGI* IE in one or more cells that host at least one CELL_DCH UE whose UE Link contains the concerned MBMS Bearer Service and whose SRNC is different from the CRNC.

IE/Group Name	Presence	Range	IE Type and Reference	Semantics Description
TMGI	М		9.2.1.80	
Preferred Frequency Layer Information				
>Default Preferred	М		UARFCN	
Frequency			9.2.1.66	
>Additional Preferred Frequency		0 <maxnoofaddfr eq></maxnoofaddfr 		Preferred frequencies different from default preferred frequency
>>DL UARFCN	М		UARFCN 9.2.1.66	
>>Corresponding Cells		1 <maxnoofcellsp erFreq></maxnoofcellsp 		
>>>C-ID	М		9.2.1.6	

Range Bound	Explanation
maxnoofAddFreq	Maximum number of additional preferred frequencies different from
	default preferred frequency in an RNC.
maxnoofCellsPerFreq	Maximum number of cells whose preferred frequency is the same.

9.2.2 FDD Specific Parameters

This subclause contains parameters that are specific to FDD.

9.2.2.a ACK-NACK Repetition Factor

The ACK-NACK Repetition Factor IE indicates the consecutive repetition of the ACK and NACK.

IE/Group Name	Presence	Range	IE type and reference	Semantics description
ACK-NACK Repetition			INTEGER	Step: 1
Factor			(1,4,)	

9.2.2.b ACK Power Offset

The *ACK Power Offset* IE indicates Power offset used in the UL between the HS-DPCCH slot carrying HARQ ACK information and the associated DPCCH.

IE/Group Name	Presence	Range	IE type and reference	Semantics description
ACK Power Offset			INTEGER (08,)	According to mapping in ref. [21] subclause 4.2.1.

9.2.2.A Active Pattern Sequence Information

Defines the parameters for the compressed mode gap pattern sequence activation. For details see ref. [16].

IE/Group Name	Presence	Range	IE Type and Reference	Semantics Description
CM Configuration Change CFN	М		CFN 9.2.1.9	
Transmission Gap Pattern Sequence Status		0 <maxtgps></maxtgps>		If the group is not present, none of the pattern sequences are activated.
>TGPSI Identifier	М		INTEGER(1. . <maxtgps >)</maxtgps 	Establish a reference to the compressed mode pattern sequence. Up to <maxtgps> simultaneous compressed mode pattern sequences can be activated.</maxtgps>
>TGPRC	M		INTEGER(0. .511)	The number of transmission gap patterns within the Transmission Gap Pattern Sequence. 0=Infinity.
>TGCFN	М		CFN 9.2.1.9	Connection Frame Number of the first frame of the first pattern 1 within the Transmission Gap Pattern Sequence.

Range bound	Explanation
maxTGPS	Maximum number of active pattern sequences. Value 6.

9.2.2.B Adjustment Period

Adjustment Period IE defines the period to be used for power balancing.

IE/Group Name	Presence	Range	IE Type and Reference	Semantics Description
Adjustment Period			INTEGER (1 256)	Unit: Frames

9.2.2.C Adjustment Ratio

Adjustment Ratio IE (Radj) defines the convergence rate used for the associated Adjustment Period.

IE/Group Name	Presence	Range	IE Type and Reference	Semantics Description
Adjustment Ratio			INTEGER (0 100)	The Adjustment Ratio is given with a granularity of 0.01 0 -> 0.00 1 -> 0.01 100 -> 1.00

9.2.2.Ca Bundling Mode Indicator

The Bundling Mode Indicator indicates whether the bundling shall be done or shall not be done for Iur.

IE/Group Name	Presence	Range	IE Type and Reference	Semantics Description
Bundling Mode Indicator			ENUMERATED (The value "Bundling" is
			Bundling, No	applicable only when E-TTI
			bundling)	indicates "2ms".

9.2.2.D Cell Capability Container FDD

The Cell Capability Container FDD indicates which functionalities a cell supports.

IE/Group Name	Presence	Range	IE Type and	Semantics Description
Cell Capability Container FDD			Reference BIT STRING (32)	Each bit indicates whether a cell supports a particular functionality or not. The value 1 of a bit indicates that the corresponding functionality is supported in a cell and value 0 indicates that the corresponding functionality is not supported in a cell. Each bit is defined as follows. The first bit:Reserved. The second bit: Delayed Activation Support Indicator. The third bit: HS-DSCH Support Indicator. The fourth bit:Reserved. The fifth bit: F-DPCH Support Indicator. The fifth bit: F-DPCH Support Indicator. The sixth bit: E-DCH Support Indicator. The sixth bit: E-DCH Support Indicator. The seventh bit: E-DCH 2sf2and2sf4 and all inferior SFs Support Indicator. The ninth bit: E-DCH 2sf2 and all inferior SFs Support Indicator. The tenth bit: E-DCH 2sf4 and all inferior SFs Support Indicator. The tenth bit: E-DCH 2sf4 and all inferior SFs Support Indicator. The tenth bit: E-DCH sf4 and all inferior SFs Support Indicator. The twelveth bit: E-DCH sf8 and all inferior SFs Support Indicator. The thirteenth bit: E-DCH sf8 and all inferior SFs Support Indicator. The thirteenth bit: E-DCH HARQ IR Combining Support Indicator. The fourteenth bit: E-DCH HARQ Chase Combining Support Indicator. Note that undefined bits are considered as a spare bit and spare bits shall be set to 0 by the transmitter and shall be ignored by the receiver. Note that Reserved bits are not considered as a spare bit and spare bits shall be set to 0 by the transmitter and shall be ignored by the receiver.

9.2.2.E Cell Portion ID

Cell Portion ID is the unique identifier for a cell portion within a cell. See [11].

ſ	IE/Group Name	Presence	Range	IE Type and Reference	Semantics Description
	Cell Portion ID			INTEGER	
				(063,)	

9.2.2.1 Chip Offset

The Chip Offset is defined as the radio timing offset inside a radio frame. The Chip Offset is used as offset for the DL DPCH relative to the Primary CPICH timing for the DL DPCH or for the F-DPCH.

IE/Group Name	Presence	Range	IE Type and Reference	Semantics Description
Chip Offset			INTEGER (038399)	Unit: Chips

9.2.2.2 Closed Loop Mode1 Support Indicator

The Closed Loop Mode1 Support Indicator indicates whether the particular cell is capable to support Closed loop mode1 or not

IE/Group Name	Presence	Range	IE Type and Reference	Semantics Description
Closed Loop Mode1 Support			ENUMERAT	
Indicator			ED(Closed	
			loop mode1	
			Supported,	
			Closed loop	
			mode1 not	
			supported).	

9.2.2.3 Closed Loop Mode2 Support Indicator

Void.

9.2.2.3A Closed Loop Timing Adjustment Mode

Indicates when the phase/amplitude adjustment is performed in the DL in relation to the receipt of the UL feedback command in case of closed loop mode transmit diversity on DPCH.

IE/Group Name	Presence	Range	IE Type and Reference	Semantics Description
Closed Loop Timing Adjustment Mode			ENUMERAT ED(Offset1, Offset2,)	According to [10] subclause 7.1: Offset1 = slot(j+1)mod15 Offset2 = slot(j+2)mod15

9.2.2.4 Compressed Mode Method

Void

9.2.2.4A DCH FDD Information

The DCH FDD Information IE provides information for DCHs to be established.

IE/Group Name	Presence	Range	IE Type and Reference	Semantics Description	Criticality	Assigned Criticality
DCH FDD Information		1 <maxno ofDCHs></maxno 			_	
>Payload CRC Presence Indicator	М		9.2.1.42		_	
>UL FP Mode	М		9.2.1.67		_	
>ToAWS	М		9.2.1.58		_	
>ToAWE	М		9.2.1.57		_	
>DCH Specific Info		1 <maxno ofDCHs></maxno 			_	
>>DCH ID	М		9.2.1.16		_	
>>TrCH Source Statistics Descriptor	М		9.2.1.65		_	
>>Transport Format Set	М		9.2.1.64	For the UL.	_	
>>Transport Format Set	М		9.2.1.64	For the DL.	_	
>>BLER	М		9.2.1.4	For the UL.	_	
>>BLER	М		9.2.1.4	For the DL.	_	
>>Allocation/Retention Priority	М		9.2.1.1		_	
>>Frame Handling Priority	М		9.2.1.29		_	
>>QE-Selector	М		9.2.1.46A		-	
>>DRAC control	М		9.2.2.13		-	
>>Guaranteed Rate Information	0		9.2.1.30M		YES	ignore
>>Traffic Class	М		9.2.1.58A		YES	ignore
>>Unidirectional DCH Indicator	0		9.2.1.68B		YES	reject
>TNL QoS	0		9.2.1.56A		YES	ignore

Range bound	Explanation
maxnoofDCHs	Maximum number of DCHs for one UE.

9.2.2.4B E-DCH FDD Information

The E-DCH FDD Information IE provides information for an E-DCH to be established.

IE/Group Name	Presence	Range	IE Type and Reference	Semantics Description	Criticality	Assigned Criticality
E-DCH MAC-d Flows Information	М		9.2.2.4MC			
HARQ Process Allocation For 2ms Scheduled Transmission Grant	0		HARQ Process Allocation for 2ms TTI 9.2.2.40	If this IE is not included, scheduled transmission in all HARQ processes is allowed.		
E-DCH Maximum Bitrate	0		9.2.2.4MG			
E-DCH Processing Overload Level	0		9.2.2.4MH			
E-DCH Reference Power Offset	0		9.2.2.4MI			

9.2.2.4C E-DCH FDD Information Response

The *E-DCH FDD Information Response* IE provides information for E-DCH MAC-d flows that have been established or modified. It also provides additional E-DCH information determined within the DRNS.

IE/Group Name	Presence	Range	IE Type and Reference	Semantics Description
E-DCH MAC-d Flow Specific Information Response		1 <maxnoof EDCHMACd Flows></maxnoof 		
>E-DCH MAC-d Flow ID	M		9.2.2.4MB	If only HARQ Process Allocation For 2ms Scheduled Transmission Grant IE and this IE (<i>E</i> - DCH MAC-d Flow ID) are present in the <i>E</i> -DCH FDD Information Response IE, the content of this IE shall be considered invalid
>Binding ID	0		9.2.1.3	
>Transport Layer Address	0		9.2.1.62	
>HARQ Process Allocation For 2ms Non- Scheduled Transmission Grant	0		HARQ Process Allocation for 2ms TTI 9.2.2.40	
HARQ Process Allocation For 2ms Scheduled Transmission Grant	0		HARQ Process Allocation for 2ms TTI 9.2.2.4O	

Range bound	Explanation
maxnoofEDCHMACdFlows	Maximum number of E-DCH MAC-d flows.

9.2.2.4D E-DCH FDD DL Control Channel Information

The *E-DCH FDD DL Control Channel Information* IE provides information for E-DCH specific DL Control Channels to be provided to UE via RRC signalling.

IE/Group Name	Presence	Range	IE Type and Reference	Semantics Description
E-AGCH and E-RGCH And E-HICH FDD Scrambling Code	0		DL Scrambling Code 9.2.2.11	Scrambling code on which E- AGCH, E-RGCH and E-HICH are transmitted. 0= Primary scrambling code of the cell 115 = Secondary scrambling code
E-AGCH Channelisation Code	0		FDD DL Channelisation Code Number 9.2.2.14	
Primary E-RNTI	0		E-RNTI 9.2.2.4MF	
Secondary E-RNTI	0		E-RNTI 9.2.2.4MF	
E-RGCH and E-HICH Channelisation Code	0		FDD DL Channelisation Code Number 9.2.2.14	
E-RGCH Signature Sequence	0		INTEGER (0maxnoofSigSe qERGHICH-1)	
E-HICH Signature Sequence	0		INTEGER (0maxnoofSigSe qERGHICH-1)	
Serving Grant Value	0		INTEGER (037,38)	(037) indicates E-DCH serving grant index as defined in [41]; index 38 means zero grant
Primary/Secondary Grant Selector	0		ENUMERATED (Primary, Secondary)	Indicates whether the Serving Grant Value is granted with a primary E-RNTI or a secondary E-RNTI
E-RGCH Release Indicator	0		9.2.2.60	

Range bound	Explanation
maxnoofSigSeqERGHICH	Maximum number Signature Sequences for E-RGCH
	/ E-HICH

9.2.2.4E E-DCH RL Indication

Indicates whether a RL is an E-DCH RL.

IE/Group Name	Presence	Range	IE Type and Reference	Semantics Description
E-DCH RL Indication			ENUMERAT	
			ED(E-DCH,	
			non E-DCH)	

9.2.2.4F E-DCH FDD Information To Modify

The E-DCH FDD Information IE provides information for an E-DCH to be modified.

IE/Group Name	Presence	Range	IE Type	Semantics	Criticality	Assigned
			and Reference	Description		Criticality
E-DCH MAC-d Flow		1 <maxno< th=""><th>Kelefence</th><th></th><th></th><th></th></maxno<>	Kelefence			
Specific Information		ofEDCHM ACdFlows				
>E-DCH MAC-d Flow ID	М		9.2.2.4MB			
>Allocation/Retention Priority	0		9.2.1.1			
>Transport Bearer Request Indicator	М		9.2.1.61			
>TNL QoS	0		9.2.1.56A			
>Maximum Number of Retransmissions for E- DCH	0		9.2.2.24f			
>Traffic Class	0		9.2.1.58A			
>E-DCH HARQ Power Offset FDD	0		9.2.2.4L			
>E-DCH MAC-d Flow Multiplexing List	0		9.2.2.4M			
> CHOICE E-DCH grant type	0					
>>E-DCH Non- Scheduled Transmission Grant						
>>>Maximum Number of Bits per MAC-e PDU for Non-scheduled Transmission	M		9.2.2.4N			
>>>HARQ Process Allocation For 2ms Non-Scheduled Transmission Grant	0		HARQ Process Allocation for 2ms TTI 9.2.2.40			
>>E-DCH Scheduled Transmission Grant			NULL			
>Bundling Mode Indicator	0		9.2.2.Ca			
>E-DCH Logical Channel To Add	0		E-DCH Logical Channel Information 9.2.2.4MD			
>E-DCH Logical Channel			9.2.2.4ME			
To Modify						
>E-DCH Logical Channel To Delete		0< maxnooflo gicalchann els>				
>>Logical Channel ID	М		9.2.2.21D			
HARQ Process Allocation For 2ms Scheduled Transmission Grant	0		HARQ Process Allocation for 2ms TTI			
			9.2.2.40			
E-DCH Maximum Bitrate E-DCH Processing Overload	0		9.2.2.4MG 9.2.2.4MH			
Level E-DCH Reference Power Offset	0		9.2.2.4MI			
MAC-e Reset Indicator	0		9.2.2.21F			
	Ŭ		J	1	1	1

Range bound	Explanation
maxnoofEDCHMACdFlows	Maximum number of E-DCH MAC-d flows.
maxnooflogicalchannels	Maximum number of Logical Channels

9.2.2.4G E-DCH Transport Format Combination Set Information (E-TFCS Information)

Whereas the related Transport Block sizes are standardised in [41] this IE gives details on the referenced Transport Block Size Table, the E-DCH Minimum Set E-TFCI and the Reference E-TFCIs.

IE/Group Name	Presence	Range	IE Type and Reference	Semantics Description
E-TFCI Table Index	М		INTEGER (01,)	Indicates which standardised E-TFCS Transport Block Size Table shall be used. The related tables are specified in [41].
E-DCH Minimum Set E-TFCI	0		INTEGER (0127)	For the concept of 'E-DCH Minimum Set of TFCs' see [41] and [16].
Reference E-TFCI Information		1 <maxnoofrefe TFCls></maxnoofrefe 		
>Reference E-TFCI	М		INTEGER (0127)	
>Reference E-TFCI Power Offset	М		9.2.2.4P	

Range Bound	Explanation
maxnoofRefETFCIs	Maximum number of signalled reference E-TFCIs

9.2.2.4J E-TTI

The E-TTI parameter indicates the Transmission Time Interval for E-DPCH operation.

IE/Group Name	Presence	Range	IE Type and Reference	Semantics Description
E-TTI			ENUMERAT	
			ED (2ms,	
			10ms)	

9.2.2.4K E-DPCCH Power Offset

The E-DPCCH Power Offset is used to calculate the E-DPCCH gain factor β_{ec} as defined in [10], whereas β_{ec} is related to the power difference between DPCCH and E-DPCCH.

IE/Group Name	Presence	Range	IE Type and Reference	Semantics Description
E-DPCCH Power Offset			INTEGER (08)	According to mapping in ref. [21] subclause 4.2.1.3

9.2.2.4KA E-DCH DDI Value

The *E-DCH DDI Value* IE is the Data Description Indicator value identifying a unique combination of E-DCH MAC-d Flow ID and MAC-d PDU Size.

	IE/Group Name	Presence	Range	IE Type and Reference	Semantics Description
E	-DCH DDI Value			INTEGER (062)	

9.2.2.4L E-DCH HARQ Power Offset FDD

The E-DCH HARQ Power Offset FDD is used to calculate the unquantised gain factor for an E-TFC ($\beta_{ed,j,uq}$) as defined in [10].

IE/Group Name	Presence	Range	IE Type and Reference	Semantics Description
E-DCH HARQ Power Offset			INTEGER (06)	According to mapping in ref.
FDD				[21] subclause 4.2.1.3.

9.2.2.4M E-DCH MAC-d Flow Multiplexing List

The E-DCH MAC-d Flow Multiplexing List indicates which E-DCH MAC-d flows are allowed to be multiplexed within a MAC-e PDU with the MAC-d flow it is associated to. If the E-DCH MAC-d Flow Multiplexing List is signalled for an E-DCH MAC-d flow it indicates that E-DCH MAC-d PDUs of this E-DCH MAC-d flow are the first E-DCH MAC-d PDU in the MAC-e PDU. If an E-DCH MAC-d Flow Multiplexing List was already received within a previous Radio Link related procedure and no E-DCH MAC-d Flow Multiplexing List is signalled for a E-DCH MAC-d flow, the DRNS shall continue to use the previously received one. If no E-DCH MAC-d Flow Multiplexing List was ever received for an E-DCH MAC-d flow no restrictions shall be assumed for the related E-DCH MAC-d flow for multiplexing E-DCH MAC-d flows.

IE/Group Name	Presence	Range	IE Type and Reference	Semantics Description
E-DCH MAC-d Flow Multiplexing List			BIT STRING (8)	The first Bit corresponds to E-DCH MAC-d flow 0, the second bit corresponds to E-DCH MAC-d flow 1, etc.

9.2.2.4MA E-DCH MAC-d Flows To Delete

The E-DCH MAC-d Flows To Delete IE is used for the removal of E-DCH MAC-d flows.

IE/Group Name	Presence	Range	IE Type and Reference	Semantics Description
E-DCH MAC-d Flows To Delete		1 <maxno ofEDCHM ACdFlows ></maxno 		
>E-DCH MAC-d Flow ID	М		9.2.2.4MB	

Range Bound	Explanation
maxnoofEDCHMACdFlows	Maximum number of E-DCH MAC-d flows

9.2.2.4MB E-DCH MAC-d Flow ID

The E-DCH MAC-d Flow ID IE is the unique identifier for one MAC-d flow on E-DCH.

IE/Group Name	Presence	Range	IE Type and Reference	Semantics Description
E-DCH MAC-d Flow ID			INTEGER (0 maxnoofEDCHMAC dFlows -1)	

Range Bound	Explanation
maxnoofEDCHMACdFlows	Maximum number of E-DCH MAC-d flows

9.2.2.4MC E-DCH MAC-d Flows Information

The E-DCH MAC-d Flows Information IE is used for the establishment of E-DCH MAC-d flows.

IE/Group Name	Presence	Range	IE Type and Reference	Semantics Description	Criticality	Assigned Criticality
E-DCH MAC-d Flow Specific Information		1 <maxno ofEDCHM ACdFlows ></maxno 				
>E-DCH MAC-d Flow ID	М		9.2.2.4MB			
>Allocation/Retention Priority	0		9.2.1.1			
>TNL QoS	0		9.2.1.56A			
>Payload CRC Presence Indicator	М		9.2.1.42			
>Maximum Number of Retransmissions for E- DCH	М		9.2.2.24f			
>Traffic Class	М		9.2.1.58A			
>E-DCH HARQ Power Offset FDD	М		9.2.2.4L			
>E-DCH MAC-d Flow Multiplexing List	0		9.2.2.4M			
>CHOICE E-DCH grant type	М					
>>E-DCH Non- Scheduled Transmission Grant						
>>> Maximum Number of Bits per MAC-e PDU for Non-scheduled Transmission	Μ		9.2.2.4N			
>>>HARQ Process Allocation For 2ms Non-Scheduled Transmission Grant	0		HARQ Process Allocation for 2ms TTI 9.2.2.40	If this IE is not included, transmission in all HARQ processes is allowed.		
>>E-DCH Scheduled Transmission Grant			NULL			
>Bundling Mode Indicator	0		9.2.2.Ca			
>E-DCH Logical Channel Information	М		9.2.2.4MD			

Range bound	Explanation	
maxnoofEDCHMACdFlows	Maximum number of E-DCH MAC-d flows.	

9.2.2.4MD E-DCH Logical Channel Information

The E-DCH Logical Channel Information IE is used for the establishment of E-DCH Logical Channels.

IE/Group Name	Presence	Range	IE Type and Reference	Semantics Description
E-DCH Logical Channel Information		1 <maxno oflogicalch annels></maxno 		
>Logical Channel ID	Μ		9.2.2.21D	
>Scheduling Priority Indicator	Μ		9.2.1.51A	
>Scheduling Information	Μ		9.2.2.36A	
>MAC-es Guaranteed Bit Rate	0		9.2.2.21E	
>E-DCH DDI Value	М		9.2.2.4KA	If more than 1 MAC-d PDU size is configured for this Logical Channel, the different sizes will use subsequent DDI values starting from this DDI value. Value "0x3F" is reserved
>MAC-d PDU Size List		1< maxnoofM ACdPDUS ize		
>>MAC-d PDU Size	М		9.2.1.34A	

Range Bound	Explanation
maxnooflogicalchannels	Maximum number of logical channels
maxnoofMACdPDUSize	Maximum number of MAC-d PDU size per Logical Channels

9.2.2.4ME E-DCH Logical Channel To Modify

The *E-DCH Logical Channel To Modify* IE is used for the reconfiguration of E-DCH Logical Channels.

IE/Group Name	Presence	Range	IE Type and Reference	Semantics Description
E-DCH Logical Channel Information		1 <maxno oflogicalch annels></maxno 		
>Logical Channel ID	М		9.2.2.21D	
>Scheduling Priority Indicator	0		9.2.1.51A	
>Scheduling Information	0		9.2.2.36A	
>MAC-es Guaranteed Bit Rate	0		9.2.2.21E	
>E-DCH DDI Value	0		9.2.2.4KA	If more than 1 MAC-d PDU size is configured for this Logical Channel, the different sizes will use subsequent DDI values starting from this DDI value. Value "0x3F" is reserved
>MAC-d PDU Size List		0< maxnoofM ACdPDUS ize		
>>MAC-d PDU Size	М		9.2.1.34A	

Range Bound	Explanation
maxnooflogicalchannels	Maximum number of logical channels
maxnoofMACdPDUSize	Maximum number of MAC-d PDU size per Logical Channels

9.2.2.4MF E-RNTI

The E-RNTI IE is needed for the UE (or UE group) specific CRC in E-AGCH, see ref. [52].

IE/Group Name	Presence	Range	IE Type and Reference	Semantics Description
E-RNTI			INTEGER (065535)	

9.2.2.4MG E-DCH Maximum Bitrate

The E-DCH Maximum Bitrate parameter indicates the Maximum Bitrate for an E-DCH.

IE/Group Name	Presence	Range	IE Type and Reference	Semantics Description
E-DCH Maximum Bitrate			INTEGER (05742,)	Bitrate on transport block level. Unit is kbits per second.

9.2.2.4MH E-DCH Processing Overload Level

The *E-DCH Processing Overload Level* IE defines the threshold that determines when DRNS shall indicate processing issue problems to the SRNC.

IE/Group Name	Presence	Range	IE type and reference	Semantics description
E-DCH Processing Overload Level			INTEGER (010,)	Number of consecutive TTIs. The value "0" is a special value, that means infinity, i.e. when this value is used, the DRNS shall never indicate processing issue to the RNC.

9.2.2.4MI E-DCH Reference Power Offset

The E-DCH Reference Power Offset is used to estimate the E-DPDCH power from E-TFCI without decoding MAC-e PDUs.

IE/Group Name	Presence	Range	IE Type and Reference	Semantics Description
E-DCH Reference Power Offset			INTEGER (06)	According to mapping in ref. [21] subclause 4.2.1.3.

9.2.2.4N Maximum Number of Bits per MAC-e PDU for Non-scheduled Transmission

The Maximum Number of Bits per MAC-e PDU for Non-scheduled Transmission indicates the maximum numbers of bits allowed to be included in a MAC-e PDU per E-DCH MAC-d flow configured for non- scheduled transmissions.

IE/Group Name	Presence	Range	IE Type and Reference	Semantics Description
Maximum Number of Bits per			INTEGER (119982)	
MAC-e PDU for Non-				
Scheduled Transmission				

9.2.2.40 HARQ Process Allocation For 2ms TTI

The HARQ Process Allocation for 2ms TTI indicates those HARQ processes that are allowed. MAC-d PDU"s for a MAC-d flow are only allowed to be transmitted in those processes for which the bit is set to '1'.

IE/Group Name	Presence	Range	IE Type and Reference	Semantics Description
HARQ Process Allocation For 2ms TTI			BIT STRING (8)	The first Bit corresponds to HARQ process $ID = 0$, the second bit corresponds to HARQ process $ID = 1$, etc. The HARQ process ID for 2ms TTI is defined in [41], chapter 11.8.1.3.

9.2.2.4P Reference E-TFCI Power Offset

The Reference E-TFCI Power Offset is used to calculate the reference E-TFC gain factor $\beta_{ed,ref}$ as defined in [10].

IE/Group Name	Presence	Range	IE Type and Reference	Semantics Description
Reference E-TFCI Power Offset			INTEGER (029)	According to mapping in ref. [21] subclause 4.2.1.3

9.2.2.5 D-Field Length

Void

9.2.2.6 Diversity Control Field

Void.

9.2.2.7 Diversity Indication

Void.

9.2.2.8 Diversity Mode

Define the diversity mode to be applied.

IE/Group Name	Presence	Range	IE Type and Reference	Semantics Description
Diversity Mode			ENUMERAT ED(None, STTD, Closed loop mode 1, Not Used)	The <i>Diversity Mode</i> IE shall never be set to "Not Used". If received it shall be rejected.

9.2.2.9 DL DPCH Slot Format

Indicates the slot format used in DPCH in DL, according to ref. [8].

IE/Group Name	Presence	Range	IE Type and Reference	Semantics Description
DL DPCH Slot Format			INTEGER (016,)	

9.2.2.9A DL DPCH Timing Adjustment

The DL DPCH Timing Adjustment indicates that a timing adjustment of the related radio link is required or that an Initial DL DPCH Timing Adjustment has been performed by the DRNS. It also indicates whether the timing adjustment

consists of a timing advance or a timing delay with respect to the SFN timing. The adjustment always consists of 256 chips.

IE/Group Name	Presence	Range	IE Type and Reference	Semantics Description
DL DPCH Timing Adjustment			ENUMERAT ED(timing	The size of the timing adjustment is 256 chips.
			advance, timing delay)	

9.2.2.10 DL Power

Void

9.2.2.10A DL Power Balancing Information

The *DL Power Balancing Information* IE provides information for power balancing to be activated in the relevant RL(s).

IE/Group Name	Presence	Range	IE Type and Reference	Semantics Description	Criticality	Assigned Criticality
Power Adjustment Type	М		9.2.2.28		_	
DL Reference Power	C-Common		DL power 9.2.1.21A	Power on DPCH or on F-DPCH	-	
DL Reference Power Information	C-Individual	1 <maxnoof RLs></maxnoof 			_	
>RL ID	М		9.2.1.49		-	
>DL Reference Power	М		DL power 9.2.1.21A	Power on DPCH or on F-DPCH	-	
Max Adjustment Step	C- CommonOrIn dividual		9.2.2.23		-	
Adjustment Period	C- CommonOrIn dividual		9.2.2.B		_	
Adjustment Ratio	C- CommonOrIn dividual		9.2.2.C		_	

Condition	Explanation
Common	The IE shall be present if the <i>Power Adjustment Type</i> IE is set to "Common".
Individual	The IE shall be present if the <i>Power Adjustment Type</i> IE is set to "Individual".
CommonOrIndividual	The IE shall be present if the <i>Power Adjustment Type</i> IE is set to "Common" or "Individual".

Range Bound	Explanation
maxnoofRLs	Maximum number of Radio Links for a UE.

9.2.2.10B DL Power Balancing Activation Indicator

The DL Power Balancing Activation Indicator IE indicates that the power balancing is activated in the RL.

IE/Group Name	Presence	Range	IE Type and Reference	Semantics Description
DL Power Balancing			ENUMERATED(DL	
Activation Indicator			Power Balancing	
			Activated).	

9.2.2.10C DL Reference Power Information

The *DL Reference Power Information* IE provides reference power of the power balancing to be used in the relevant RL(s).

IE/Group Name	Presence	Range	IE Type and Reference	Semantics Description	Criticality	Assigned Criticality
Common DL Reference Power	0		DL power 9.2.1.21A	Power on DPCH or on F-DPCH	-	
Individual DL Reference Power Information		0 <maxnoof RLs></maxnoof 			-	
>RL ID	М		9.2.1.49		_	
>DL Reference Power	М		DL power 9.2.1.21A	Power on DPCH or on F-DPCH	_	

Range bound	Explanation
maxnoofRLs	Maximum number of RLs for a UE.

9.2.2.10D DL Power Balancing Updated Indicator

The *DL Power Balancing Updated Indicator* IE indicates that the power balancing related parameters is updated in the RL.

IE/Group Name	Presence	Range	IE Type and Reference	Semantics Description
DL Power Balancing			ENUMERATED(DL	
Updated Indicator			Power Balancing	
			Updated).	

9.2.2.11 DL Scrambling Code

DL Scrambling code to be used by the RL. One cell may have multiple DL Scrambling codes available.

IE/Group Name	Presence	Range	IE Type and Reference	Semantics Description
DL Scrambling Code			INTEGER (015)	0= Primary scrambling code of the cell 115= Secondary scrambling code

9.2.2.12 Downlink Frame Type

Void

9.2.2.12A DPC Mode

The DPC Mode IE indicates the DPC mode to be applied [10].

IE/Group Name	Presence	Range	IE Type and Reference	Semantics Description
DPC Mode			ENUMERAT TED (Mode0, Mode1,)	Mode0: The DRNS shall estimate the UE transmitted TPC command and update the DL power in every slot Mode1: The DRNS shall estimate the UE transmitted TPC command over three slots and shall update the DL power in every three slots

9.2.2.13 DRAC Control

The possibility to use DRAC control has been removed.

IE/Group Name	Presence	Range	IE Type and Reference	Semantics Description
DRAC Control			ENUMERAT ED (Not Used, Not- Requested)	The DRAC Control IE shall never be set to "Not Used".

9.2.2.13A DSCH FDD Information

Void.

9.2.2.13B DSCH FDD Information Response

Void.

9.2.2.13Bb DSCH-RNTI

Void.

9.2.2.13C FDD DCHs To Modify

The FDD DCHs To Modify IE provides information for DCHs to be modified.

IE/Group Name	Presence	Range	IE Type and Reference	Semantics Description	Criticality	Assigned Criticality
FDD DCHs To Modify		1 <maxno ofDCHs></maxno 			_	
>UL FP Mode	0		9.2.1.67		_	
>ToAWS	0		9.2.1.58		_	
>ToAWE	0		9.2.1.57		-	
>Transport Bearer Request Indicator	Μ		9.2.1.61		-	
>DCH Specific Info		1 <maxno ofDCHs></maxno 			_	
>>DCH ID	Μ		9.2.1.16		_	
>>Transport Format Set	0		9.2.1.64	For the UL.	-	
>>Transport Format Set	0		9.2.1.64	For the DL.	-	
>Allocation/Retention Priority	0		9.2.1.1		-	
>>Frame Handling Priority	0		9.2.1.29		_	
>>Not Used	0		NULL		-	
>>Guaranteed Rate Information	0		9.2.1.30M		YES	ignore
>>Traffic Class	0		9.2.1.58A		YES	ignore
>>Unidirectional DCH Indicator	0		9.2.1.68B		YES	reject
>TNL QoS	0		9.2.1.56A		YES	ignore

Range bound	Explanation
maxnoofDCHs	Maximum number of DCHs for one UE.

9.2.2.13D Enhanced DSCH PC

Void.

9.2.2.13E Enhanced DSCH PC Counter

Void.

9.2.2.13F Enhanced DSCH PC Indicator

Void.

9.2.2.13G Enhanced DSCH PC Wnd

Void.

9.2.2.13H Enhanced DSCH Power Offset

Void.

9.2.2.13I Enhanced Primary CPICH Ec/No

Energy per PN chip divided by the total received power spectral density measured on the Primary CPICH by the UE.

IE/Group Name	Presence	Range	IE Type and Reference	Semantics Description
Enhanced Primary CPICH Ec/No			INTEGER(0. .49)	According to the mapping of the Primary CPICH Ec/Io UE measurement defined in ref. [23] and [24]

9.2.2.14 FDD DL Channelisation Code Number

The DL Channelisation Code Number indicates the DL Channelisation Code number for a specific DL physical channel.

IE/Group Name	Presence	Range	IE Type and Reference	Semantics Description
FDD DL Channelisation Code Number			INTEGER(0. . 511)	According to the mapping in [27]. The maximum value is equal to the DL spreading factor –1

9.2.2.14A FDD DL Code Information

The *FDD DL Code Information* IE provides FDD DL Code information for all DPCHs or for the F-DPCH of one Radio Link.

IE/Group Name	Presence	Range	IE Type and Reference	Semantics Description	Criticality	Assigned Criticality
FDD DL Code Information		1 <maxnoof DLCodes</maxnoof 			_	
>DL Scrambling Code	Μ		9.2.2.11		_	
>FDD DL Channelisation Code Number	М		9.2.2.14		_	
>Transmission Gap Pattern Sequence Scrambling Code Information	0		9.2.2.47B		_	

Range bound	Explanation
maxnoofDLCodes	Maximum number of DL Channelisation Codes for
	one UE.

9.2.2.15 FDD S-CCPCH Offset

Void.

9.2.2.16 FDD TPC Downlink Step Size

This parameter indicates step size for the DL power adjustment.

IE/Group Name	Presence	Range	IE Type and Reference	Semantics Description
FDD TPC Downlink Step			ENUMERAT	
Size			ED(0.5, 1,	
			1.5, 2,)	

9.2.2.16A First RLS Indicator

The First *RLS Indicator* IE indicates if a specific Radio Link and all Radio Links which are part of the same Radio Link Set, shall be considered as the first radio links established towards the UE or not.

IE/Group Name	Presence	Range	IE Type and Reference	Semantics Description
First RLS Indicator			ENUMERAT	
			ED(first RLS,	
			not first RLS)	

9.2.2.17 Gap Position Mode

Void.

9.2.2.18 Gap Period (TGP)

Void.

9.2.2.19 Gap Starting Slot Number (SN)

Void

9.2.2.19a HS-DSCH FDD Information

The HS-DSCH FDD Information IE is used for initial addition of HS-DSCH information to UE Context.

IE/Group Name	Presence	Range	IE Type and Reference	Semantics Description	Criticality	Assigned Criticality
HS-DSCH MAC-d Flows Information	М		9.2.1.30OA		-	
UE Capabilities Information		1			—	
>HS-DSCH Physical Layer Category	М		9.2.1.30Oa		-	
MAC-hs Reordering Buffer Size for RLC-UM	М		9.2.1.34Ab		-	
CQI Feedback Cycle k	Μ		9.2.2.24a		_	
CQI Repetition Factor	C- CQICyclek		9.2.2.24c		-	
ACK-NACK Repetition Factor	М		9.2.2.a		_	
CQI Power Offset	М		9.2.2.24b		_	
ACK Power Offset	Μ		9.2.2.b		_	
NACK Power Offset	Μ		9.2.2.26a		_	
HS-SCCH Power Offset	0		9.2.2.19d		_	
HARQ Preamble Mode	0		9.2.2.57		YES	ignore

Condition	Explanation
CQICyclek	The IE shall be present if the CQI Feedback Cycle k IE is set to
	a value greater than 0.

9.2.2.19b HS-DSCH FDD Information Response

The *HS-DSCH FDD Information Response* IE provides information for HS-DSCH MAC-d flows that have been established or modified. It also provides additional HS-DSCH information determined within the DRNS.

IE/Group Name	Presence	Range	IE Type and Reference	Semantics Description	Criticality	Assigned Criticality
HS-DSCH MAC-d		0 <max< td=""><td></td><td>•</td><td>-</td><td></td></max<>		•	-	
Flow Specific		noofMA				
Information		CdFlow				
Response		S>	0.0.4.000			
>HS-DSCH MAC-d	М		9.2.1.300		-	
Flow ID >Binding ID	0		0.0.1.0			
	0		9.2.1.3 9.2.1.62		_	
>Transport Layer Address	0		9.2.1.02		_	
>HS-DSCH Initial	0		9.2.1.30Na		-	
Capacity Allocation						
HS-SCCH Specific		0 <max< td=""><td></td><td></td><td>-</td><td></td></max<>			-	
Information		noofHS				
Response		SCCHc odes>				
>Code Number	М		INTEGER (0127)		_	
HS-PDSCH And HS-	0		DL Scrambling		_	
SCCH Scrambling	-		Code			
Code			9.2.2.11			
Measurement Power Offset	0		9.2.2.24d		_	
CHOICE HARQ Memory Partitioning	0				_	
>Implicit					_	
>>Number of	М		INTEGER	For HARQ process	_	
Processes			(18,)	IDs going from 0 to		
				'Number of		
				Processes' – 1 the		
				Total number of soft		
				channel bits [42] is		
				partitioned equally		
				between all HARQ		
				processes according		
Frankisi(to the rules in [16].	-	-
>Explicit	1	1		The first instance of	-	
>>HARQ Memory		1 <max< td=""><td></td><td>The first instance of</td><td>-</td><td></td></max<>		The first instance of	-	
Partitioning Information		noofHA		the parameter		
mormation		RQproc esses>		corresponds to HARQ process with identifier		
		62262>		0, the second		
				instance to HARQ		
				process with identifier		
				1, and so on.		
>>>Process	М		9.2.1.45B	See [16]	_	
Memory Size						
User Plane Congestion	0		9.2.1.70C		YES	ignore
Fields Inclusion	-					
HARQ Preamble Mode	0		9.2.2.58		YES	ignore
Activation Indicator	-					3

Range bound	Explanation
maxnoofMACdFlows	Maximum number of MAC-d flows.
maxnoofHSSCCHcodes	Maximum number of HS-SCCH codes.
maxnoofHARQprocesses	Maximum number of HARQ processes.

9.2.2.19c HS-DSCH FDD Update Information

The HS-DSCH FDD Update Information IE provides information for HS-DSCH to be updated. At least one IE shall be presented.

IE/Group name	Presence	Range	IE Type and Reference	Semantic Description	Criticality	Assigned Criticality
HS-SCCH Code Change Indicator	0		9.2.1.30R		-	
CQI Feedback Cycle k	0		9.2.2.24a		-	
CQI Repetition Factor	0		9.2.2.24c		_	
ACK-NACK Repetition Factor	0		9.2.2.a		_	
CQI Power Offset	0		9.2.2.24b		_	
ACK Power Offset	0		9.2.2.b		_	
NACK Power Offset	0		9.2.2.26a		_	

9.2.2.19C HS-DSCH configured indicator

The *HS-DSCH Configured Indicator* IE indicates the configuration of HS-DSCH for the UE. The *HS-DSCH Configured Indicator* IE shall be used for the configuration of the E-DPDCH IQ branch mapping [21].

IE/Group Name	Presence	Range	IE type and reference	Semantics description
HS-DSCH Configured Indicator			ENUMERATED (HS- DSCH configured, HS-DSCH not configured)	Indicator of the HS-DSCH configuration for configuration of the E-DPDCHs IQ branch mapping [21].

9.2.2.19 d HS-SCCH Power Offset

The *HS-SCCH Power Offset* IE indicates the Power offset relative to the pilot bits on the DL DPCCH except when FDPCH is configured.

IE/Group Name	Presence	Range	IE type and reference	Semantics description
HS-SCCH Power Offset			INTEGER (0255)	Step 0.25 dB, range -32- +31.75 dB

9.2.2.19e E-DCH FDD Update Information

The *E-DCH FDD Update Information* IE provides information for E-DCH to be updated. At least one IE shall be present.

IE/Group Name	Presence	Range	IE Type and Reference	Semantics Description
E-DCH MAC-d Flow Specific Update Information		0 <maxnoof EDCHMACd Flows></maxnoof 		
>E-DCH MAC-d Flow ID	М		9.2.2.4MB	
>HARQ Process Allocation For 2ms Non- Scheduled Transmission Grant	0		HARQ Process Allocation for 2ms TTI 9.2.2.40	
HARQ Process Allocation For 2ms Scheduled Transmission Grant	0		HARQ Process Allocation for 2ms TTI 9.2.2.40	

Range bound	Explanation
maxnoofEDCHMACdFlows	Maximum number of E-DCH MAC-d flows.

9.2.2.19f HS-DSCH Serving Cell Change Information

The HS-DSCH Serving Cell Change Information IE contains information which is used in HS-DSCH Serving Cell change.

IE/Group Name	Presence	Range	IE Type and Reference	Semantics Description
HS-PDSCH RL ID	Μ		RL ID 9.2.1.49	
HS-DSCH Information	0		HS-DSCH FDD Information 9.2.2.19a	

9.2.2.19g HS-DSCH Serving Cell Change Information Response

The HS-DSCH Serving Cell Change Information Response IE contains information which is used in HS-DSCH Serving Cell change.

IE/Group Name	Presence	Range	IE Type and Reference	Semantics Description
CHOICE Serving Cell Change				
>Successful				
>>HS-DSCH FDD	Μ		9.2.2.19b	
Information Response				
>>HS-DSCH-RNTI	М		9.2.1.30P	
>Unsuccessful				
>>Cause	М		9.2.1.5	

9.2.2.19h E-DCH Serving Cell Change Information Response

The *E-DCH Serving Cell Change Information Response* IE contains information which is used in E-DCH Serving Cell change.

IE/Group Name	Presence	Range	IE Type and Reference	Semantics Description
CHOICE Serving Cell Change				
>Successful				
>>RL Information Response		0 <maxno ofRLs-1></maxno 		
>>>RL ID	М		9.2.1.49	
>>>E-DCH FDD DL	М		9.2.2.4D	
Control Channel				
Information				
>Unsuccessful				
>>Cause	Μ		9.2.1.5	

9.2.2.20 IB_SG_POS

Void.

9.2.2.21 IB_SG_REP

Void.

9.2.2.21a Inner Loop DL PC Status

The *Inner Loop DL PC Status* IE indicates whether inner loop DL control shall be active or inactive for all radio links for the UE Context.

IE/Group Name	Presence	Range	IE Type and Reference	Semantics Description
Inner Loop DL PC Status			ENUMERAT	
			ED(Active,	
			Inactive)	

9.2.2.21b Initial DL DPCH Timing Adjustment Allowed

The *Initial DL DPCH Timing Adjustment Allowed* IE indicates that the DRNS is allowed to perform a timing adjustment (either a timing advance or a timing delay with respect to the SFN timing) when establishing a radio link.

IE/Group Name	Presence	Range	IE Type and Reference	Semantics Description
Initial DL DPCH Timing			ENUMERATED (
Adjustment Allowed			initial DL DPCH	
			Timing Adjustment	
			Allowed)	

9.2.2.21A Limited Power Increase

The parameter is used for a more efficient use of the inner loop DL power control for non real time data.

If the limited power increase is used, DRNS shall use the limited power increase algorithm as specified in [10], subclause 5.2.

IE/Group Name	Presence	Range	IE Type and Reference	Semantics Description
Limited Power Increase			ENUMERAT	
			ED(Used,	
			Not used ,)	

9.2.2.21B IPDL FDD Parameters

The IPDL FDD Parameters IE provides the information for the IPDL Configuration applied in FDD mode.

IE/Group name	Presence	Range	IE Type and Reference	Semantics Description
IP spacing FDD	М		ENUMERAT ED(5,7,10,1 5,20,30,40,5 0,)	See [10]
IP length	М		ENUMERAT ED(5,10,)	See [10]
IP offset	М		INTEGER(0. .9)	See [10]
Seed	М		INTEGER(0. .63)	See [10]
Burst mode parameters	0		9.2.1.4B	

9.2.2.21C Length of TFCI2

Void.

9.2.2.21D Logical channel ID

The Logical Channel ID IE is used to identify a E-DCH logical channel in Scheduling Information that is sent over Uu.

IE/Group Name	Presence	Range	IE Type and Reference	Semantics Description
Logical Channel ID		INTEGER (115)		

9.2.2.21E MAC-es Guaranteed Bit Rate

The *MAC-es Guaranteed Bit Rate* IE indicates the guaranteed number of bits per second to be delivered over the air interface under normal operating conditions (provided there is data to deliver) for which the Node B shall provide sufficient UL resources.

IE/Group Name	Presence	Range	IE type and reference	Semantics description
MAC-es Guaranteed Bit Rate			INTEGER (02^24- 1,)	Unit: bit/s

9.2.2.21F MAC-e Reset Indicator

Indicates the MAC-e Reset is performed in UE.

IE/Group Name	Presence	Range	IE Type and Reference	Semantics Description
MAC-e Reset Indicator			ENUMERATED (MAC-e Reset)	

9.2.2.22 Max Adjustment Period

Void.

9.2.2.23 Max Adjustment Step

Defines the maximum allowed value for the change of DL power level during a certain number of slots that can be utilised by the downlink power balancing algorithm. *Max Adjustment Step* IE defines a time period, in terms of number

of slots, in which the accumulated power adjustments shall be maximum 1 dB. This value does not include the DL inner loop PC adjustment.

IE/Group Name	Presence	Range	IE Type and Reference	Semantics Description
Max Adjustment Step			INTEGER(1. .10)	Slots

9.2.2.24 Max Number of UL DPDCHs

Maximum number of uplink DPDCHs during the connection. Needed by the rate matching algorithm.

IE/Group Name	Presence	Range	IE Type and Reference	Semantics Description
Max Number of UL DPDCHs			INTEGER (16)	

9.2.2.24a CQI Feedback Cycle k

The CQI Feedback Cycle k IE provides the duration of the CQI feedback cycle.

IE/Grou	up Name	Presence	Range	IE Type and Reference	Semantics Description
CQI Feedbacl	k Cycle k			ENUMERAT ED (0, 2, 4,	Unit ms
				8, 10, 20, 40,	
				80, 160,)	

9.2.2.24b CQI Power Offset

The *CQI Power Offset* IE indicates Power offset used in the UL between the HS-DPCCH slots carrying CQI information and the associated DPCCH.

IE/Group Name	Presence	Range	IE type and reference	Semantics description
CQI Power Offset			INTEGER (08,)	According to mapping in ref. [21] subclause 4.2.1.

9.2.2.24c CQI Repetition Factor

The CQI Repetition Factor IE indicates the consecutive repetition of the CQI.

IE/Group Name	Presence	Range	IE type and reference	Semantics description
CQI Repetition Factor			INTEGER (1,4,)	Step: 1

9.2.2.24d Measurement Power Offset

The Measurement Power Offset IE is used as defined in [10] subclause 6A.2.

IE/Group Name	Presence	Range	IE Type and Reference	Semantics Description
Measurement Power Offset			INTEGER (-1226)	Unit: dB Range: -613dB Step: 0.5dB

9.2.2.24e Maximum Set of E-DPDCHs

The Maximum Set of E-DPDCHs as defined in [9]. Needed by rate matching algorithm.

IE/Group Name	Presence	Range	IE Type and Reference	Semantics Description
Maximum Set of E-DPDCHs			ENUMERATED (vN256, vN128, vN64, vN32, vN16, vN8, vN4, v2xN4, v2xN2, v2xN2,	

9.2.2.24f Maximum Number of Retransmissions for E-DCH

The *Maximum Number of Retransmissions for E-DCH* IE specifies the upper boundary for retransmissions for a single MAC-d flow.

IE/Group Name	Presence	Range	IE Type and Reference	Semantics Description
Maximum Number of Retransmissions for E-DCH			INTEGER (015)	

9.2.2.24A Min DL Channelisation Code Length

Void

9.2.2.25 Min UL Channelisation Code Length

Minimum UL channelisation code length (spreading factor) of a DPDCH during the connection. Needed by rate matching algorithm.

IE/Group Name	Presence	Range	IE Type and Reference	Semantics Description
Min UL Channelisation Code			ENUMERAT	
Length			ED(4,8,16,	
			32,64,128,	
			256)	

9.2.2.26 Multiplexing Position

Multiplexing Position specifies whether fixed or flexible positions of transport channels shall be used in the physical channel.

IE/Group Name	Presence	Range	IE Type and Reference	Semantics Description
Multiplexing Position			ENUMERAT	
			ED(Fixed,	
			Flexible)	

9.2.2.26a NACK Power Offset

The *NACK Power Offset* IE indicates Power offset used in the UL between the HS-DPCCH slot carrying HARQ NACK information and the associated DPCCH.

IE/Group Name	Presence	Range	IE type and reference	Semantics description
NACK Power Offset			INTEGER (08,)	According to mapping in ref. [21] subclause 4.2.1.

9.2.2.26A Number of DL Channelisation Codes

This parameter notifies DRNS of the number of DL channelisation codes required for the Radio Link(s).

IE/Group Name	Presence	Range	IE Type and Reference	Semantics Description
Number of DL Channelisation Codes			INTEGER(1. .8)	

9.2.2.27 Pattern Duration (PD)

Void

9.2.2.27a PC Preamble

Indicates DPDCH power control preamble length see ref. [7].

IE/Group Name	Presence	Range	IE Type and Reference	Semantics Description
PCP Preamble			INTEGER(0. .7,)	In number of frames.

9.2.2.27A PDSCH Code Mapping

Void.

9.2.2.27B Phase Reference Update Indicator

The Phase Reference Update Indicator IE indicates that the phase reference for the radio link needs to be changed.

IE/Group Name	Presence	Range	IE Type and Reference	Semantics Description
Phase Reference Update			ENUMERATED	
indicator			(Phase	
			Reference	
			needs to be	
			changed)	

9.2.2.28 Power Adjustment Type

Defines the characteristic of the power adjustment.

IE/Group Name	Presence	Range	IE Type and Reference	Semantics Description
Power Adjustment Type			ENUMERAT	
			ED(None,	
			Common,	
			Individual)	

9.2.2.29 Power Control Mode (PCM)

Void.

9.2.2.30 Power Offset

This IE defines a power offset relative to the Downlink transmission power of a DPCH in case the UE Context is configured to use DPCH in the downlink or relative to the Reference F-DPCH TX Power in case the UE Context is configured to use F-DPCH in the downlink.

IE/Group Name	Presence	Range	IE Type and Reference	Semantics Description
Power Offset				Unit dB,
			INTEGER(0.	Step 0.25 dB,
			.24)	Range 06 dB

9.2.2.31 Power Resume Mode (PRM)

Void.

9.2.2.31A Preamble Signatures

Void.

9.2.2.32 Primary CPICH Ec/No

Energy per chip divided by the power density per band measured on the Primary CPICH by the terminal.

IE/Group Name	Presence	Range	IE Type and Reference	Semantics Description
Primary CPICH Ec/No			INTEGER(- 30+30)	Unit dB, step 1 dB The value range is typically within the range of -24 dB to 0 dB according to the CPICH Ec/Io UE measurement defined in ref. [23].

9.2.2.32A Primary CPICH Usage For Channel Estimation

The *Primary CPICH Usage For Channel Estimation* IE indicates whether the Primary CPICH may be used for channel estimation or not.

IE/Group Name	Presence	Range	IE Type and Reference	Semantics Description
Primary CPICH Usage For			ENUMERATED	
Channel Estimation			(Primary CPICH	
			may be used,	
			Primary CPICH	
			shall not be	
			used)	

9.2.2.33 Propagation Delay (PD)

Propagation delay is the one-way propagation delay of the radio signal from the UE to the Node B.

IE/Group Name	Presence	Range	IE Type and Reference	Semantics Description
Propagation Delay				Unit: Chips. Step: 3 chips.
			INTEGER(0.	0=0 chips,
			.255)	1=3 chips,

9.2.2.33A PRACH Minimum Spreading Factor

Void.

9.2.2.34 QE-Selector

Void.

9.2.2.34a Qth Parameter

Void.

9.2.2.34A RACH Sub Channel Numbers

Void.

9.2.2.35 RL Set ID

The RL Set ID uniquely identifies one RL Set within a UE Context.

IE/Group Name	Presence	Range	IE Type and Reference	Semantics Description
RL Set ID			INTEGER (031)	

9.2.2.35a RL Specific E-DCH Information

The *RL Specific E-DCH Information* IE provides RL specific E-DCH Information.

IE/Group Name	Presence	Range	IE Type and Reference	Semantics Description
RL Specific E-DCH Information		1 <maxnoofedc HMACdFlows></maxnoofedc 		
>E-DCH MAC-d Flow ID	Μ		9.2.2.4MB	
>Binding ID	0		9.2.1.3	Shall be ignored if bearer establishment with ALCAP.
>Transport Layer Address	0		9.2.1.62	Shall be ignored if bearer establishment with ALCAP.
E-AGCH Power Offset	0		9.2.2.61	
E-RGCH Power Offset	0		9.2.2.62	
E-HICH Power Offset	0		9.2.2.63	

Range Bound	Explanation
maxnoofEDCHMACdFlows	Maximum number of E-DCH MAC-d flows

9.2.2.35A Received Total Wide Band Power

The parameter indicates the Received total wide band power in a cell, see ref. [11].

IE/Group Name	Presence	Range	IE Type and Reference	Semantics Description
Received Total Wide Band Power			INTEGER(0. .621)	According to mapping in [23].

9.2.2.36 S-Field Length

Void.

9.2.2.36A Scheduling Information

The Scheduling Information IE indicates whether the scheduling information is included for the E-DCH logical channel or not.

IE/Group Name	Presence	Range	IE Type and Reference	Semantics Description
Scheduling Information			ENUMERATED (Included, Not Included)	

9.2.2.37 Scrambling Code Change

Void.

9.2.2.37A Scrambling Code Number

Void.

9.2.2.37B Secondary CCPCH Info

Void.

9.2.2.38 Secondary CCPCH Slot Format

Void.

9.2.2.38A Secondary CPICH Information

The Secondary CPICH Information IE provides the information on the Secondary CPICH when it can be used for channel estimation.

IE/Group Name	Presence	Range	IE Type and Reference	Semantics Description
DL Scrambling Code	М		9.2.2.11	
FDD DL Channelisation Code Number	Μ		9.2.2.14	

9.2.2.38B Secondary CPICH Information Change

The Secondary CPICH Information Change IE indicates modification of information of the Secondary CPICH for channel estimation.

IE/Group Name	Presence	Range	IE Type and Reference	Semantics Description
CHOICE Secondary CPICH Information Change	Μ			
>New Secondary CPICH				
>>Secondary CPICH Information	Μ		9.2.2.38A	
>Secondary CPICH Shall Not Be Used			NULL	

9.2.2.38C Serving E-DCH RL

The Serving E-DCH RL IE indicates whether the Serving E-DCH RL is in the DRNS.

IE/Group Name	Presence	Range	IE Type and Reference	Semantics Description
CHOICE Serving E-DCH RL	Μ			
>Serving E-DCH RL in this DRNS				
>>Serving E-DCH RL ID	М		RL ID 9.2.1.49	
>Serving E-DCH RL not in this DRNS			NULL	

9.2.2.39 Slot Number (SN)

Void

9.2.2.39a Split Type

Void.

9.2.2.39A SRB Delay

Indicates the number of frames after the PC Preamble period during which transmission of data on some RRC Signalling Bearers shall be prohibited by UE in accordance with ref. [16].

IE/Group Name	Presence	Range	IE Type and Reference	Semantics Description
SRB Delay			INTEGER(0. .7,)	In number of frames.

9.2.2.40 SSDT Cell Identity

Void.

9.2.2.40A SSDT Cell Identity for EDSCHPC

Void.

9.2.2.41 SSDT Cell Identity Length

Void.

9.2.2.42 SSDT Indication

Void.

9.2.2.43 SSDT Support Indicator

The possibility to use SSDT Support Indicator has been removed.

IE/Group Name	Presence	Range	IE Type and Reference	Semantics Description
SSDT Support Indicator			ENUMERAT ED(Not Used, SSDT not supported).	The SSDT Support Indicator IE shall never be set to "Not Used".

9.2.2.44 STTD Indicator

Void.

9.2.2.45 STTD Support Indicator

The STTD Support Indicator indicates whether the STTD can be applied to DL DPCH and F-DPCH in the cell or not.

IE/Group Name	Presence	Range	IE Type and Reference	Semantics Description
STTD Support Indicator			ENUMERAT	
			ED(STTD	
			Supported,	
			STTD not	
			Supported).	

9.2.2.45A Synchronisation Indicator

The *Synchronisation Indicator* IE indicates that Timing Maintained Synchronisation shall be used at start of Radio Link, see also [10].

IE/Group Name	Presence	Range	IE Type and Reference	Semantics Description
Synchronisation Indicator			ENUMERATED	
			(Timing Maintained	
			Synchronisation,)	

9.2.2.46 TFCI Signalling Mode

This parameter indicates has only one value with any meaning.

IE/Group Name	Presence	Range	IE Type and Reference	Semantics Description
TFCI Signalling Mode			ENUMERAT ED(Normal, Not Used)	The value "Not Used" shall not be used by the SRNC. The procedure shall be rejected by the DRNC if the value "Not Used" is received.

9.2.2.46A TFCI PC Support Indicator

Void.

9.2.2.47 Transmission Gap Distance (TGD)

Void.

9.2.2.47A Transmission Gap Pattern Sequence Information

Defines the parameters for the compressed mode gap pattern sequence. For details see [16].

IE/Group Name	Presence	Range	IE Type and Reference	Semantics Description
Transmission Gap Pattern Sequence Information		1 <maxtgps></maxtgps>		
>TGPSI Identifier	М		INTEGER(1. . <maxtgps >)</maxtgps 	Transmission Gap Pattern Sequence Identifier Establish a reference to the compressed mode pattern sequence. Up to <maxtgps> simultaneous compressed mode pattern sequences can be used.</maxtgps>
>TGSN	Μ		INTEGER(0. .14)	Transmission Gap Starting Slot Number The slot number of the first transmission gap slot within the TGCFN.
>TGL1	М		INTEGER(1. .14)	The length of the first Transmission Gap within the transmission gap pattern expressed in number of slots.
>TGL2	0		INTEGER(1. .14)	The length of the second Transmission Gap within the transmission gap pattern. If omitted, then TGL2=TGL1.
>TGD	M		INTEGER (0, 15 269)	Transmission gap distance indicates the number of slots between the starting slots of two consecutive transmission gaps within a transmission gap pattern. If there is only one transmission gap in the transmission gap pattern, this parameter shall be set to 0 (0 =undefined).
>TGPL1	М		INTEGER(1144,)	The duration of transmission gap pattern 1 in frames.
>Not-to-be-used-1	0		INTEGER(1144,)	This IE shall never be included in the IE group. If received it shall be ignored.
>UL/DL mode	M		ENUMERAT ED(UL only, DL only, UL/DL)	Defines whether only DL, only UL, or combined UL/DL compressed mode is used.
>Downlink Compressed Mode Method	C-DL		ENUMERAT ED(not Used, SF/2, higher layer scheduling,)	Method for generating downlink compressed mode gap The <i>Downlink Compressed</i> <i>Mode Method</i> IE shall never be set to "not Used".
>Uplink Compressed Mode Method	C-UL		ENUMERAT ED(SF/2, higher layer scheduling,)	Method for generating uplink compressed mode gap.
>Downlink Frame Type	M		ENUMERAT ED(A, B,)	Defines if frame type 'A' or 'B' shall be used in downlink compressed mode.
>DeltaSIR1	М		INTEGER(0. .30)	Delta in SIR target value to be set in the DRNS during the frame containing the start of the first transmission gap in the transmission gap pattern (without including the effect of the bit-rate increase) Step 0.1 dB, Range 0-3dB
>DeltaSIRafter1	М		INTEGER (030)	Delta in SIR target value to be set in the DRNS one frame after

			the frame containing the start of the first transmission gap in the transmission gap pattern,. Step 0.1 dB, Range 0-3dB
>DeltaSIR2	0	INTEGER (030)	Delta in SIR target value to be set in the DRNS during the frame containing the start of the second transmission gap in the transmission gap pattern (without including the effect of the bit-rate increase) When omitted, DeltaSIR2 = DeltaSIR1. Step 0.1 dB, Range 0-3dB
>DeltaSIRafter2	0	INTEGER (030)	Delta in SIR target value to be set in the DRNS one frame after the frame containing the start of the second transmission gap in the transmission gap pattern. When omitted, DeltaSIRafter2 = DeltaSIRafter1. Step 0.1 dB, Range 0-3dB

Condition	Explanation
UL	The IE shall be present if the UL/DL mode IE is set to "UL only" or
DL	"UL/DL". The IE shall be present if the UL/DL mode IE is set to "DL only" or
	"UL/DL".

Range bound	Explanation
maxTGPS	Maximum number of transmission gap pattern sequences.

9.2.2.47B Transmission Gap Pattern Sequence Scrambling Code Information

This IE indicates whether or not the alternative scrambling code will be used in the DRNS for the Downlink compressed mode method "SF/2" in the Transmission Gap Pattern Sequence. For details see ref. [16].

IE/Group Name	Presence	Range	IE Type and Reference	Semantics Description
Transmission Gap Pattern Sequence Scrambling Code Information			ENUMERAT ED(code change, no code change)	Code change = alternative scrambling code will be used.

9.2.2.48 Transmit Diversity Indicator

The Transmit Diversity Indicator indicates whether Transmit Diversity shall be active or not.

	IE/Group Name	Presence	Range	IE Type and Reference	Semantics Description
-	Transmit Diversity Indicator			ENUMERAT	
				ED(active,	
				inactive)	

9.2.2.49 Transmit Gap Length (TGL)

Void

9.2.2.50 Tx Diversity Indicator

The Tx Diversity Indicator indicates if the following conditions are satisfied:

- Primary CPICH is broadcast from two antennas
- STTD is applied to Primary CCPCH
- TSTD is applied to Primary SCH and Secondary SCH

IE/Group Name	Presence	Range	IE Type and Reference	Semantics Description
Tx Diversity Indicator			ENUMERAT	
			ED(true,	
			false).	

9.2.2.50A UE Support Of Dedicated Pilots For Channel Estimation

Void.

9.2.2.50B UE Support Of Dedicated Pilots For Channel Estimation Of HS-DSCH

Void.

9.2.2.51 UL/DL Compressed Mode Selection

Void

9.2.2.52 UL DPCCH Slot Format

Indicates the slot format used in DPCCH in UL, according to ref. [8].

	IE/Group Name	Presence	Range	IE Type and Reference	Semantics Description
l	UL DPCCH Slot Format			INTEGER (05,)	

9.2.2.52A UL DPDCH Indicator for E-DCH operation

This IE indicated whether the requested configuration actually contain an UL DPDCH.

IE/Group Name	Presence	Range	IE Type and Reference	Semantics Description
UL DPDCH Indicator for E-			ENUMERAT	
DCH operation			ED (UL- DPDCH present, UL- DPDCH not	
			present)	

9.2.2.53 UL Scrambling Code

The UL Scrambling Code is the scrambling code used by UE. Every UE has its specific UL Scrambling Code.

IE/Group Name	Presence	Range	IE Type and Reference	Semantics Description
UL Scrambling Code Number	М		INTEGER (0 2 ²⁴ -1)	
UL Scrambling Code Length	М		ENUMERAT ED(Short, Long)	

9.2.2.54 Uplink Delta SIR

Void

9.2.2.55 Uplink Delta SIR After

Void

9.2.2.56 DPC Mode Change Support Indicator

The DPC Mode Change Support Indicator IE indicates that the particular cell is capable to support DPC mode change.

IE/Group Name	Presence	Range	IE Type and Reference	Semantics Description
DPC Mode Change Support Indicator			ENUMERATTE D (DPC Mode Change Supported)	

9.2.2.57 HARQ Preamble Mode

The HARQ Preamble Mode IE is used as described as described in ref [10].

IE/Group Name	Presence	Range	IE Type and Reference	Semantics Description
HARQ Preamble Mode			ENUMERATED(mod e0, mode1)	"mode0" means HARQ Preamble Mode =0 "mode1" means HARQ Preamble Mode =1

9.2.2.58 HARQ Preamble Mode Activation Indicator

The HARQ Preamble Activation Indicator indicates if the configured HARQ Preamble Mode has been activated in the DRNS.

IE/Group Name	Presence	Range	IE Type and Reference	Semantics Description
HARQ Preamble Mode			ENUMERAT	
Activation Indicator			ED(HARQ	
			Preamble	
			Mode	
			Activated).	

9.2.2.59 Frequency Band Indicator

The Frequency Band Indicator IE indicates frequency band as defined in [6].

IE/Group Name	Presence	Range	IE type and	Semantics description
			reference	
Frequency Band Indicator			ENUMERAT	
			ED (Band I,	
			Band II,	
			Band III,	
			Band IV,	
			Band V,	
			Band VI,	
			Band VII,	
			Band VIII,	
			Band IX,	
			Band X,	
			Band XI,	
			Band XII,	
			Band XIII,	
			Band XIV,	
			Band XV,	
			Band XVI,	
			Band XVII,	
			Band XVIII,	
			Band XIX,	
			Band XX,	
			Band XXI,	
			Band	
			XXII,)	

9.2.2.60 E-RGCH Release Indicator

Indicates that the E-RGCH is released..

IE/Group Name	Presence	Range	IE Type and Reference	Semantics Description
E-RGCH Release Indicator			ENUMERATED (E- RGCH released)	

9.2.2.61 E-AGCH Power Offset

The *E-AGCH Power Offset* IE indicates the Power offset relative to the pilot bits on the DL DPCCH except when F-DPCH is configured.

IE/Group Name	Presence	Range	IE Type and Reference	Semantics Description
E-AGCH Power Offset			INTEGER (0255,)	Unit: dB Range: -32 +31.75 dB Step: 0.25 dB

9.2.2.62 E-RGCH Power Offset

The *E-RGCH Power Offset* IE indicates the Power offset relative to the pilot bits on the DL DPCCH except when F-DPCH is configured.

IE/Group Name	Presence	Range	IE Type and Reference	Semantics Description
E-RGCH Power Offset			INTEGER (0255,)	Unit: dB Range: -32 +31.75 dB Step: 0.25 dB

9.2.2.63 E-HICH Power Offset

The *E-HICH Power Offset* IE indicates the Power offset relative to the pilot bits on the DL DPCCH except when F-DPCH is configured.

IE/Group Name	Presence	Range	IE Type and Reference	Semantics Description
E-HICH Power Offset			INTEGER (0255,)	Unit: dB Range: -32 +31.75 dB
				Step: 0.25 dB

9.2.2.64 E-RGCH 2-Index-Step Threshold

The E-RGCH 2-index-step-threshold IE is used to determine the Serving Grant.

IE/Group Name	Presence	Range	IE Type and Reference	Semantics Description
E-RGCH 2-Index-Step Threshold			INTEGER (037)	Refers to an index in the 'SG- Table' (see [41]).

9.2.2.65 E-RGCH 3-Index-Step Threshold

The E-RGCH 3-index-step-threshold IE is used to determine the Serving Grant.

IE/Group Name	Presence	Range	IE Type and Reference	Semantics Description	
E-RGCH 3-Index-Step			INTEGER	Refers to an index in the 'SG-	
Threshold			(037)	Table' (see [41]).	

9.2.2.66 HARQ Info for E-DCH

The HARQ Info for E-DCH is used to indicate the use of redundancy version (RV) for the EDCH HARQ transmissions.

IE/Group name	Presence	Range	IE Type and Reference	Semantics description
HARQ Info for E-DCH			ENUMERATED (rv0, rvtable)	"rv0" indicates that the UE will only use E_DCH RV index 0. "rvtable" indicates that the UE will use an RSN based RV index as specified in [9]

9.2.2.67 DCH Indicator For E-DCH-HSDPA Operation

The DCH Indicator For E-DCH-HSDPA Operation parameter indicates whether *DCH Information* IE should be ignored in the message in which the *DCH Indicator For E-DCH-HSDPA Operation* IE is included.

IE/Group Name	Presence	Range	IE Type and Reference	Semantics Description
DCH Indicator For E-DCH- HSDPA Operation			ENUMERATED (DCH not present)	

9.2.3 TDD Specific Parameters

This subclause contains parameters that are specific to TDD.

9.2.3.a Alpha Value

Used to support signalling of cell specific Alpha Value to SRNS.

IE/Group Name	Presence	Range	IE Type and Reference	Semantics Description
Alpha Value			ENUMERAT ED(0, 1/8, 2/8, 3/8, 4/8, 5/8, 6/8, 7/8, 1)	

9.2.3.A Block STTD Indicator

Void.

9.2.3.1 Burst Type

Void.

9.2.3.1a Cell Capability Container TDD

The Cell Capability Container TDD indicates which functionalities a cell supports.

IE/Group Name	Presence	Range	IE Type and Reference	Semantics Description
Cell Capability Container TDD			BIT STRING (32)	Each bit indicates whether a cell supports a particular functionality or not. The value 1 of a bit indicates that the corresponding functionality is supported in a cell and value 0 indicates that the corresponding functionality is not supported in a cell. Each bit is defined as follows. The first bit: Delayed Activation Support Indicator. The second bit: HS-DSCH Support Indicator. The third bit: DSCH Support Indicator. Note that undefined bits are considered as a spare bit and spare bits shall be set to 0 by the transmitter and shall be ignored by the receiver.

9.2.3.1b Cell Capability Container TDD LCR

The Cell Capability Container TDD LCR indicates which functionalities a cell supports.

IE/Group Name	Presence	Range	IE Type and	Semantics Description
			Reference	
Cell Capability Container TDD LCR			BIT STRING (32)	Each bit indicates whether a cell supports a particular functionality or not. The value 1 of a bit indicates that the corresponding functionality is supported in a cell and value 0 indicates that the corresponding functionality is not supported in a cell. Each bit is defined as follows. The first bit: Delayed Activation Support Indicator. The second bit: HS-DSCH Support Indicator. The third bit: DSCH Support Indicator. Note that undefined bits are considered as a spare bit and spare bits shall be set to 0 by the transmitter and shall be ignored by the receiver.

9.2.3.2 CCTrCH ID

The CCTrCH ID identifies unambiguously a CCTrCH inside a Radio Link.

IE/Group Name	Presence	Range	IE Type and Reference	Semantics Description
CCTrCH ID			INTEGER (015)	

9.2.3.2A DCH TDD Information

The DCH TDD Information IE provides information for DCHs to be established.

IE/Group Name	Presence	Range	IE Type and Reference	Semantics Description	Criticality	Assigned Criticality
DCH Information		1 <maxno ofDCHs></maxno 			_	
>Payload CRC Presence Indicator	М		9.2.1.42		_	
>UL FP Mode	М		9.2.1.67		_	
>ToAWS	М		9.2.1.58		_	
>ToAWE	М		9.2.1.57		_	
>DCH Specific Info		1 <maxno ofDCHs></maxno 			_	
>>DCH ID	М		9.2.1.16		_	
>>CCTrCH ID	M		9.2.3.2	UL CCTrCH in which the DCH is mapped	-	
>>CCTrCH ID	M		9.2.3.2	DL CCTrCH in which the DCH is mapped	-	
>>TrCH Source Statistics Descriptor	М		9.2.1.65		_	
>>Transport Format Set	Μ		9.2.1.64	For the UL.	-	
>>Transport Format Set	Μ		9.2.1.64	For the DL.	-	
>>BLER	Μ		9.2.1.4	For the UL.	-	
>>BLER	Μ		9.2.1.4	For the DL.	-	
>Allocation/Retention Priority	М		9.2.1.1		_	
>>Frame Handling Priority	Μ		9.2.1.29		-	
>>QE-Selector	C- CoorDCH		9.2.1.46A		_	
>Guaranteed Rate Information	0		9.2.1.30M		YES	ignore
>>Traffic Class	М		9.2.1.58A		YES	ignore
>Unidirectional DCH Indicator	0		9.2.1.68B		YES	reject
>TNL QoS	0		9.2.1.56A		YES	ignore

Condition	Explanation
CoorDCH	The IE shall be present if this DCH is part of a set of coordinated DCHs (number of instances of the <i>DCH Specific Info</i> IE is greater than 1).

Range bound	Explanation
maxnoofDCHs	Maximum number of DCHs for one UE.

9.2.3.2B DCH TDD Information Response

Void

9.2.3.2C DL Timeslot Information

The DL Timeslot Information IE provides information on the time slot allocation for a DL DPCH.

IE/Group Name	Presence	Range	IE Type and Reference	Semantics Description	Criticality	Assigned Criticality
DL Timeslot Information		1 <maxno OfTS></maxno 			-	
>Time Slot	М		9.2.1.56		-	
>Midamble Shift And Burst Type	М		9.2.3.4		_	
>TFCI Presence	Μ		9.2.1.55		-	
>DL Code Information	М		TDD DL Code Information 9.2.3.8C		_	

Range bound	Explanation
maxnoofTSs	Maximum number of Timeslots for a UE.

9.2.3.2D DL Time Slot ISCP Info

The DL Time Slot ISCP Info IE gives interference level for each DL time slot within the Radio Link.

IE/Group Name	Presence	Range	IE Type and Reference	Semantics Description	Criticality	Assigned Criticality
DL Time Slot ISCP Info		1 <maxno ofDLts></maxno 			-	
>Time Slot	М		9.2.1.56		_	
>DL Timeslot ISCP	М		9.2.3.12		_	

Range bound	Explanation
maxnoofDLts	Maximum number of downlink time slots per Radio Link for 3.84Mcps TDD.

9.2.3.2E DL Timeslot Information LCR

The DL Timeslot Information LCR IE provides information for DL Timeslot to be established for 1.28Mcps TDD.

IE/Group Name	Presence	Range	IE Type and Reference	Semantics Description	Criticality	Assigned Criticality
DL Timeslot Information LCR		1 <maxnoof DLtsLCR></maxnoof 			_	
>Time Slot LCR	М		9.2.3.12a		_	
>Midamble Shift LCR	М		9.2.3.4C		—	
>TFCI Presence	М		9.2.1.57		_	
>DL Code Information LCR	М		TDD DL Code Information LCR 9.2.3.8D		-	
>Maximum DL TX Power	0		DL Power 9.2.1.21A	Maximum allowed power on DPCH	YES	ignore
>Minimum DL TX Power	0		DL Power 9.2.1.21A	Minimum allowed power on DPCH	YES	ignore

Range bound	Explanation
maxnoofDLtSLCR	Maximum number of Downlink time slots per Radio Link for
	1.28Mcps TDD.

9.2.3.2F DL Time Slot ISCP Info LCR

The DL Time Slot ISCP Info LCR IE provides information for DL Interference level for each time slot within the Radio Link for 1.28Mcps TDD.

IE/Group Name	Presence	Range	IE Type and Reference	Semantics Description	Criticality	Assigned Criticality
DL Time Slot ISCP Info LCR		1 <maxnooful tsLCR></maxnooful 			-	
>Time Slot LCR	М		9.2.3.12a		-	
>DL Timeslot ISCP	М		9.2.3.12		_	

Range bound	Explanation
maxnoofULtsLCR	Maximum number of Uplink time slots per Radio Link for 1.28Mcps
	TDD

9.2.3.3 DPCH ID

The DPCH ID identifies unambiguously a DPCH inside a Radio Link.

IE/Group Name	Presence	Range	IE Type and Reference	Semantics Description
DPCH ID			INTEGER (0239)	

9.2.3.3a DSCH TDD Information

The DSCH TDD Information IE provides information for DSCHs to be established.

IE/Group Name	Presence	Range	IE Type and Reference	Semantics Description	Criticality	Assigned Criticality
DSCH TDD Information		1 <maxno ofDSCHs></maxno 			-	
>DSCH ID	Μ		9.2.3.3ae		-	
>CCTrCH ID	М		9.2.3.2	DL CCTrCH in which the DSCH is mapped.	_	
>TrCH Source Statistics Descriptor	М		9.2.1.65		-	
>Transport Format Set	М		9.2.1.64		_	
>Allocation/Retention Priority	М		9.2.1.1		-	
>Scheduling Priority Indicator	М		9.2.1.51A		-	
>BLER	М		9.2.1.4		-	
>Traffic Class	М		9.2.1.58A		YES	ignore
>Binding ID	0		9.2.1.3	Shall be ignored if bearer establishme nt with ALCAP.	YES	ignore
>Transport Layer Address	0		9.2.1.62	Shall be ignored if bearer establishme nt with ALCAP.	YES	ignore

Range bound	Explanation		
maxnoofDSCHs	Maximum number of DSCHs for one UE.		

9.2.3.3aa HS-DSCH TDD Information

The HS-DSCH TDD Information IE is used for initial addition of HS-DSCH information to a UE Context.

IE/Group Name	Presence	Range	IE Type and Reference	Semantics Description
HS-DSCH MAC-d Flows Information	М		9.2.1.30OA	
UE Capabilities Information		1		
>HS-DSCH Physical Layer Category	М		9.2.1.30Oa	
MAC-hs Reordering Buffer Size for RLC-UM	М		9.2.1.34Ab	
TDD ACK NACK Power Offset	М		9.2.3.71	

9.2.3.3ab HS-DSCH TDD Information Response

The *HS-DSCH TDD Information Response* IE provides information for HS-DSCH that have been established or modified. It also provides additional HS-DSCH information determined within the DRNS.

IE/Group Name	Presence	Range	IE Type and Reference	Semantics Description	Criticality	Assigned Criticality
HS-DSCH MAC-d Flow Specific Information Response		0 <maxno ofMACdFl ows></maxno 			_	
>HS-DSCH MAC-d Flow ID	М		9.2.1.300		_	
>Binding ID	0		9.2.1.3		_	
>Transport Layer Address	0		9.2.1.62		_	
>HS-DSCH Initial Capacity Allocation	0		9.2.1.30Na		-	
HS-SCCH Specific Information Response		0 <maxno ofHSSCC Hcodes></maxno 		Not applicable to 1.28 Mcps TDD	GLOBAL	reject
>Time Slot	М		9.2.1.56		-	
>Midamble Shift And Burst Type	М		9.2.3.4		_	
>TDD Channelisation Code	М		9.2.3.8		_	
>HS-SICH Information		1			_	
>>HS SICH ID	М		9.2.3.3ad		_	
>>Time Slot	М		9.2.1.56		_	
>>Midamble Shift And Burst Type	М		9.2.3.4		-	
>>TDD Channelisation Code	М		9.2.3.8		-	
HS-SCCH Specific Information Response LCR		0 <maxno ofHSSCC Hcodes></maxno 		Not applicable to 3.84 Mcps TDD	GLOBAL	reject
>Time Slot LCR	М		9.2.3.12a		_	
>Midamble shift LCR	М		9.2.3.4C		_	
>First TDD Channelisation Code	М		TDD Channelisa tion Code 9.2.3.8		_	
>Second TDD Channelisation Code	Μ		TDD Channelisa tion Code 9.2.3.8		_	
>HS-SICH Information LCR		1			_	
>>HS SICH ID	Μ		9.2.3.3ad		_	
>>Time Slot LCR	Μ		9.2.3.12a		_	
>>Midamble shift LCR	М		9.2.3.4C		_	
>TDD Channelisation Code	М		9.2.3.8		-	
HS-PDSCH Timeslot Specific Information Response		0 <maxno ofDLts></maxno 		Not Applicable to 1.28Mcps TDD.	GLOBAL	reject
>Time Slot	Μ		9.2.1.56		_	
>Midamble Shift And Burst Type	М		9.2.3.4		-	
HS-PDSCH Timeslot Specific Information Response LCR		0 <maxno ofDLtsLCR ></maxno 		Not Applicable to 3.84Mcps TDD.	GLOBAL	reject
>Time Slot LCR	М		9.2.3.12a		_	
>Midamble Shift LCR CHOICE HARQ Memory	M O		9.2.3.4C		-	
Partitioning						
>Implicit >Number of Processes	М		INTEGER (18)	For HARQ process IDs going from 0 to 'Number of		

IE/Group Name	Presence	Range	IE Type and Reference	Semantics Description	Criticality	Assigned Criticality
				Processes' -		
				1 the Total		
				number of		
				soft channel		
				bits [42] is		
				partitioned equally		
				between all		
				HARQ		
				processes		
				according to		
				the rules in		
				[16].		
>Explicit					-	
>>HARQ Memory		1 <maxno< td=""><td></td><td>The first</td><td>_</td><td></td></maxno<>		The first	_	
Partitioning Information		ofHARQpr		instance of		
		ocesses>		the		
				parameter		
				corresponds		
				to HARQ		
				process with identifier 0,		
				the second		
				instance to		
				HARQ		
				process with		
				identifier 1,		
				and so on.		
>>>Process Memory Size	М		9.2.1.45B	See [16]	_	
User Plane Congestion Fields Inclusion	0		9.2.1.70C		YES	ignore

Range bound	Explanation
maxnoofMACdFlows	Maximum number of MAC-d flows.
maxnoofHSSCCHcodes	Maximum number of HS-SCCH codes.
maxnoofDLts	Maximum number of downlink time slots per Radio Link for 3.84Mcps TDD.
maxnoofDLtsLCR	Maximum number of Downlink time slots per Radio Link for 1.28Mcps TDD.
maxnoofHARQprocesses	Maximum number of HARQ processes.

9.2.3.3ac HS-DSCH TDD Update Information

The *HS-DSCH TDD Update Information* IE provides information for HS-DSCH to be updated. At least one IE shall be presented.

IE/Group name	Presence	Range	IE Type and Reference	Semantic Description	Criticality	Assigned Criticality
HS-SCCH Code Change Indicator	0		9.2.1.30R		-	
TDD ACK NACK Power Offset	0		9.2.3.71		-	

9.2.3.3ad HS-SICH ID

The HS-SICH ID identifies unambiguously a HS-SICH.

IE/Group Name	Presence	Range	IE Type and Reference	Semantics Description
HS SICH ID			INTEGER (031)	

9.2.3.3ae DSCH ID

The DSCH ID is the identifier of an active downlink shared channel. It is unique for each active DSCH among the active DSCHs simultaneously allocated for the same UE.

IE/Group Name	Presence	Range	IE Type and Reference	Semantics Description
DSCH ID			INTEGER	
			(0255)	

9.2.3.3af DSCH Initial Window Size

Indicates the initial number of MAC-c/sh SDUs that may be transmitted before new credits are received from the DRNC.

IE/Group Name	Presence	Range	IE type and reference	Semantics description
DSCH Initial Window Size			INTEGER (1255)	Number of MAC-c/sh SDUs: 255 = Unlimited number of MAC-c/sh SDUs.

9.2.3.3ag DSCH Flow Control Information

The DSCH Flow Control Information IE provides flow control information for each scheduling priority class for the DSCH FP over Iur.

IE/Group Name	Presence	Range	IE Type and Reference	Semantics Description	Criticality	Assigned Criticality
DSCH Flow Control Information		116			_	
>DSCH Scheduling Priority	M		Scheduling Priority Indicator 9.2.1.51A		_	
>MAC-c/sh SDU Length		1 <maxnb MAC- c/shSDUL ength></maxnb 			_	
>>MAC-c/sh SDU Length	Μ		9.2.1.34		_	
>DSCH Initial Window Size	0		9.2.3.3af		YES	ignore

Range bound	Explanation
maxNbMAC-c/shSDULength	Maximum number of different MAC-c/sh SDU lengths.

9.2.3.3ah DSCH-RNTI

DSCH-RNTI is the UE identifier allocated by DRNS to be used over the radio interface by UEs having one or several DSCHs and/or USCHs. It is unique within a cell.

IE/Group Name	Presence	Range	IE type and reference	Semantics description
DSCH-RNTI			INTEGER(0. .65535)	

9.2.3.3A Maximum Number of Timeslots

Defines the maximum number of timeslots the UE has the capability of receiving or transmitting. [3.84Mcps TDD – in a frame] [1.28Mcps TDD – in a subframe]

IE/Group Name	Presence	Range	IE Type and Reference	Semantics Description
Maximum Number of			INTEGER	For 1.28Mcps TDD the values 7
Timeslots			(114)	through 14 are not used.

9.2.3.3B Maximum Number of UL Physical Channels per Timeslot

Defines the maximum number of physical channels [3.84Mcps TDD – per frame] [1.28Mcps TDD – per subframe] that the UE is capable to transmit.

IE/Group Name	Presence	Range	IE Type and Reference	Semantics Description
Maximum Number of UL			INTEGER	
Physical Channels per			(12)	
Timeslot				

9.2.3.3C Maximum Number of DL Physical Channels

Defines the maximum number of physical channels [3.84Mcps TDD – per frame] [1.28Mcps TDD – per subframe] that the UE is capable to receive.

IE/Group Name	Presence	Range	IE Type and Reference	Semantics Description
Maximum Number of DL Physical Channels			INTEGER (1224)	For 1.28Mcps TDD the values 97 through 224 are not used.

9.2.3.3D Maximum Number of DL Physical Channels per Timeslot

Defines the maximum number of physical channels per timeslot that the UE is capable to receive.

IE/Group Name	Presence	Range	IE Type and Reference	Semantics Description
Maximum Number of DL			INTEGER	
Physical Channels per			(116)	
Timeslot				

9.2.3.4 Midamble Shift And Burst Type

This information element indicates burst type and midamble allocation.

Three different midamble allocation schemes exist:

- Default midamble: the midamble is allocated by layer 1 depending on the associated channelisation code (DL and UL);
- Common midamble: the midamble is allocated by layer 1 depending on the number of channelisation codes (possible in DL only);
- UE specific midamble: a UE specific midamble is explicitly assigned (DL and UL).

IE/Group Name	Presence	Range	IE Type and Reference	Semantics Description
CHOICE Burst Type				
>Type 1				
>> Midamble Configuration Burst Type 1 And 3	М		ENUMERATED(4, 8, 16)	As defined in [12]
>>Midamble Allocation Mode	М		ENUMERATED(Defa ult midamble, Common midamble, UE specific midamble)	
>>Midamble Shift Long	C-UE		INTEGER(015)	
>Type 2				
>> Midamble Configuration Burst Type 2	М		ENUMERATED (3, 6)	As defined in [12]
>>Midamble Allocation Mode	М		ENUMERATED(Defa ult midamble, Common midamble, UE specific midamble)	
>>Midamble Shift Short	C-UE		INTEGER (015)	
>Type 3				UL only
>> Midamble Configuration Burst Type 1 And 3	M		ENUMERATED (4, 8, 16)	As defined in [12]
>>Midamble Allocation Mode	М		ENUMERATED(Defa ult midamble, UE specific midamble)	
>>Midamble Shift Long	C-UE		INTEGER(015)	

Condition	Explanation		
UE	The IE shall be present if the <i>Midamble Allocation</i> Mode IE is set to "UE-specific midamble".		

9.2.3.4A Minimum Spreading Factor

Defines the minimum spreading factor the UE has the capability of receiving or transmitting.

IE/Group Name	Presence	Range	IE Type and Reference	Semantics Description
Minimum Spreading			INTEGER	
Factor			(116)	

9.2.3.4B IPDL TDD parameters

The IPDL TDD Parameters IE provides the information for the IPDL Configuration applied in 3.84Mcps TDD mode.

IE/Group name	Presence	Range	IE Type and Reference	Semantics Description
IP Spacing TDD	М		ENUMERAT ED(30,40,50 , 70, 100,)	See [22]
IP Start	М		INTEGER(0. .4095)	See [22]
IP Slot	М		INTEGER(0. .14)	See [22]
IP P-CCPCH	М		ENUMERAT ED(Switch off 1 frame, Switch off 2 frames)	See [22]
Burst mode parameters	0		9.2.1.4B	

9.2.3.4Bb IPDL TDD parameters LCR

The *IPDL TDD Parameters LCR* IE provides the information for the IPDL Configuration applied in 1.28Mcps TDD mode.

IE/Group name	Presence	Range	IE Type and Reference	Semantics Description
IP Spacing TDD	М		ENUMERAT ED(30,40,50 , 70, 100,)	See [22]
IP Start	М		INTEGER(0. .4095)	See [22]
IP_Sub	М		ENUMERAT ED(First,Sec ond,Both)	See [22]
Burst mode parameters	0		9.2.1.4B	

9.2.3.4C Midamble shift LCR

This information element indicates midamble allocation in 1.28Mcps TDD.

Three different midamble allocation schemes exist:

- Default midamble: the midamble is allocated by layer 1 depending on the associated channelisation code (DL and UL);
- Common midamble: the midamble is allocated by layer 1 depending on the number of channelisation codes (possible in DL only);
- UE specific midamble: a UE specific midamble is explicitly assigned (DL and UL).

IE/Group name	Presence	Range	IE Type and Reference	Semantics Description
Midamble Allocation Mode	М		ENUMERAT ED(Default midamble, Common midamble, UE specific midamble,)	
Midamble Shift Long	C-UE		INTEGER(0. .15)	
Midamble Configuration LCR	М		ENUMERAT ED (2, 4, 6, 8, 10, 12, 14, 16,)	As defined in [12]

Condition	Explanation		
UE	The IE shall be present if the Midamble Allocation		
	Mode IE is set to "UE-specific midamble".		

9.2.3.4D Neighbouring TDD Cell Information LCR

Void

9.2.3.5 Primary CCPCH RSCP

Received Signal Code Power is the received power on PCCPCH of the target cell after despreading. The reference point for the RSCP is the antenna connector at the UE, see ref. [14].

IE/Group Name	Presence	Range	IE Type and Reference	Semantics Description
Primary CCPCH RSCP			INTEGER(091)	According to mapping of the non-negative values in ref. [24].

9.2.3.5a Primary CCPCH RSCP Delta

Primary CCPCH RSCP Delta is the offset used to report the negative reporting range of P-CCPCH RSCP as per [24].

IE/Group Name	Presence	Range	IE Type and Reference	Semantics Description
Primary CCPCH RSCP Delta			INTEGER(If present, the actual value of
			-51,)	Primary CCPCH RSCP =
				Primary CCPCH RSCP Delta

9.2.3.5A PRACH Midamble

Void.

9.2.3.5B RB Identity

The RB Identity is the identifier of a radio bearer. It is unique for each active Radio bearer among the active radio bearers simultaneously allocated for the same UE.

IE/Group Name	Presence	Range	IE Type and Reference	Semantics Description
RB Identity			INTEGER (031)	In line with [16], ch. 10.3.4.11

9.2.3.6 Repetition Length

The Repetition Length represents the number of consecutive Radio Frames inside a Repetition Period in which the same Time Slot is assigned to the same Physical Channel see ref. [16].

IE/Group Name	Presence	Range	IE Type and Reference	Semantics Description
Repetition Length			INTEGER(163)	

9.2.3.7 Repetition Period

The Repetition Period represents the number of consecutive Radio Frames after which the same assignment scheme of Time Slots to a Physical Channel is repeated. This means that if the Time Slot *K* is assigned to a physical channel in the Radio Frame *J*, it is assigned to the same physical channel also in all the Radio Frames J+n*Repetition Period (where *n* is an integer) see ref. [16].

IE/Group Name	Presence	Range	IE Type and Reference	Semantics Description
Repetition Period			ENUMERATED	
			(1,2,4,8,16,32,6	
			4)	

9.2.3.7A Rx Timing Deviation

Measured Rx Timing Deviation as a basis for timing advance, either measured directly from a RACH burst, or calculated from the Rx Timing Deviation measurement on the USCH by adding the current Timing Advance value. For 1.28Mcps TDD this IE must be set to 0.

IE/Group Name	Presence	Range	IE Type and Reference	Semantics Description
Rx Timing Deviation			INTEGER (0127)	As specified in [5], ch. 6.2.7.6

9.2.3.7B Secondary CCPCH Info TDD

The *Secondary CCPCH Info TDD* IE provides information on the Secondary CCPCH that carries the logical channel SHCCH for the UE.

IE/Group Name	Presence	Range	IE Type and Reference	Semantics Description	Criticality	Assigned Criticality
TFCS	М		9.2.1.63	For the DL.	-	
TFCI Coding	М		9.2.3.11		-	
Secondary CCPCH		0 <maxno ofSCCPC Hs></maxno 			-	
>Time Slot	Μ		9.2.1.56		-	
>Midamble Shift And Burst Type	М		9.2.3.4		-	
>TFCI Presence	М		9.2.1.55		-	
> Secondary CCPCH TDD Code Information	М		9.2.3.7C		_	
>TDD Physical Channel Offset	М		9.2.3.9			
>Repetition Length	М		9.2.3.6		-	
>Repetition Period	Μ		9.2.3.7		-	
FACH		0maxnoo fFACHs			_	
> TFS	М		9.2.1.64	For the DL.	-	
PCH		01			-	
> TFS	М		9.2.1.64	For the DL.	_	

Range bound		Explanation
	maxnoofSCCPCHs	Maximum number of Secondary CCPCHs per CCTrCH.
	maxnoofFACHs	Maximum number of FACHs mapped onto a Secondary CCPCH.

9.2.3.7C Secondary CCPCH TDD Code Information

The Secondary CCPCH TDD Code Information IE provides TDD Channelisation Code information for all SCCPCHs of one Time Slot.

IE/Group Name	Presence	Range	IE Type and Reference	Semantics Description	Criticality	Assigned Criticality
Secondary CCPCH TDD Code Information		1 <maxno OfSCCPC Hs></maxno 			_	
>TDD Channelisation Code	М		9.2.3.8		_	

Range bound	Explanation
maxnoofSCCPCHs	Maximum number of SCCPCHs for one CCTrCH.

9.2.3.7D Special Burst Scheduling

The number of frames between special burst transmissions during DTX.

IE/Group Name	Presence	Range	IE Type and Reference	Semantics Description
Special Burst Scheduling			<i>INTEGE</i> R(1, 2,, 256)	Number of frames between special burst transmissions
				during DTX

9.2.3.7E Synchronisation Configuration

The Synchronisation Configuration parameters that are used by the DRNS in the Radio Link Failure/Restore procedure.

IE/Group Name	Presence	Range	IE Type and Reference	Semantics Description
N_INSYNC_IND	М		<i>INTEGE</i> R(1, 2,, 256)	
N_OUTSYNC_IND	М		<i>INTEGE</i> R(1, 2,, 256)	
T_RLFAILURE	М		ENUMERAT ED(0, 0.1, 0.2,, 25.5)	Unit: seconds

9.2.3.7F Secondary CCPCH Info TDD LCR

The Secondary CCPCH Info TDD LCR IE provides information on the Secondary CCPCH that carries the logical channel SHCCH for the UE.

IE/Group Name	Presence	Range	IE Type and Reference	Semantics Description	Criticality	Assigned Criticality
TFCS	Μ		9.2.1.63	For the DL.	-	
TFCI Coding	Μ		9.2.3.11		-	
Secondary CCPCH		0 <maxno ofSCCPC Hs></maxno 			-	
>Time Slot LCR	Μ		9.2.3.12a		-	
>Midamble Shift LCR	Μ		9.2.3.4C		-	
>TFCI Presence	Μ		9.2.1.55		-	
> Secondary CCPCH TDD Code Information LCR	М		9.2.3.7G		_	
>TDD Physical Channel Offset	М		9.2.3.9			
>Repetition Length	Μ		9.2.3.6		_	
>Repetition Period	Μ		9.2.3.7		_	
FACH		0 <maxno ofFACHs></maxno 			_	
> TFS	М		9.2.1.64	For the DL.	_	
РСН		01			_	
> TFS	М		9.2.1.64	For the DL.	_	

Range bound	Explanation
maxnoofSCCPCHs	Maximum number of Secondary CCPCHs per CCTrCH.
maxnoofFACHs	Maximum number of FACHs mapped onto a Secondary CCPCH.

9.2.3.7G Secondary CCPCH TDD Code Information LCR

The *Secondary CCPCH TDD Code Information LCR* IE provides LCR TDD Channelisation Code information for all SCCPCHs of one Time Slot.

IE/Group Name	Presence	Range	IE Type and Reference	Semantics Description	Criticality	Assigned Criticality
Secondary CCPCH TDD Code Information		1 <maxno OfSCCPC Hs></maxno 			-	
>TDD Channelisation Code LCR	М		9.2.3.8a		-	
>SCCPCH Time Slot Format LCR	М		TDD DL DPCH Time Slot Format LCR 9.2.3.8E		_	

Range bound	Explanation			
maxnoofSCCPCHs	Maximum number of SCCPCHs for one CCTrCH.			

9.2.3.7H Support of 8PSK

The Support of 8PSK IE indicates whether 8PSK is supported or not.

IE/Group Name	Presence	Range	IE Type and Reference	Semantics Description
Support of 8PSK			ENUMERAT	
			ED(supported	
)	

9.2.3.7I TDD ACK NACK Power Offset

The *TDD ACK NACK Power Offset* IE indicates Power offset used in the UL in the HS-SICH between transmissions carrying positive and negative acknowledgements as per [16].

IE/Group Name	Presence	Range	IE type and reference	Semantics description
TDD ACK NACK Power			INTEGER (-	Unit: dB
Offset			78,)	Range: -7+8 dB
				Step: 1 dB

9.2.3.8 TDD Channelisation Code

The Channelisation Code Number indicates which Channelisation Code is used for a given Physical Channel. In TDD the Channelisation Code is an Orthogonal Variable Spreading Factor code that can have a spreading factor of 1, 2, 4, 8 or 16.

IE/Group Name	Presence	Range	IE Type and Reference	Semantics Description
TDD Channelisation Code			ENUMERATED ((1/1), (2/1), (2/2), (4/1), (4/4), (8/1), (8/8), (16/1), (16/16),)	

9.2.3.8a TDD Channelisation Code LCR

The Channelisation Code Number indicates which Channelisation Code is used for a given Physical Channel. In 1.28Mcps TDD the Channelisation Code is an Orthogonal Variable Spreading Factor code, that can have a spreading factor of 1, 2, 4, 8 or 16 and there is a choice between QPSK and 8PSK modulation.

IE/Group Name	Presence	Range	IE Type and Reference	Semantics Description
TDD Channelisation Code	М		ENUMERAT ED((1/1), (2/1), (2/2), (4/1),(4/4),	
			(8/1), (8/8), (16/1) (16/16) ,)	
Modulation	М		ENUMERAT ED(QPSK, 8PSK,)	Modulation options for 1.28Mcps TDD in contrast to 3.84Mcps TDD

9.2.3.8A TDD DPCH Offset

The Offset represents the phase information for the allocation of a group of dedicated physical channels. The *Offset* Type IE = "No Initial Offset" is used when a starting offset is not required and the TDD Physical channel offset for each DPCH in the CCTrCH shall be directly determined from the TDD DPCH Offset. The *Offset Type* IE = "Initial Offset" is used when a starting offset is required. The TDD DPCH Offset shall map to the CFN and the TDD Physical Channel Offset for each DPCH in this CCTrCH shall calculated by TDD DPCH Offset *mod* Repetition period, see ref. [16].

IE/Group Name	Presence	Range	IE Type and Reference	Semantics Description
CHOICE Offset Type				
>Initial Offset				
>>TDD DPCH Offset Value	М		INTEGER	
			(0255)	
>No Initial Offset				
>>TDD DPCH Offset Value	М		INTEGER	
			(063)	

9.2.3.8B TDD DCHs To Modify

The TDD DCHs To Modify IE provides information for DCHs to be modified.

IE/Group Name	Presence	Range	IE Type and Reference	Semantics Description	Criticality	Assigned Criticality
TDD DCHs To Modify		1 <maxno ofDCHs></maxno 			-	
>UL FP Mode	0		9.2.1.67		_	
>ToAWS	0		9.2.1.58		-	
>ToAWE	0		9.2.1.57		_	
>Transport Bearer Request Indicator	М		9.2.1.61		_	
>DCH Specific Info		1 <maxno ofDCHs></maxno 			-	
>>DCH ID	М		9.2.1.16		-	
>>CCTrCH ID	0		9.2.3.2	UL CCTrCH in which the DCH is mapped.	_	
>>CCTrCH ID	0		9.2.3.2	DL CCTrCH in which the DCH is mapped	-	
>>Transport Format Set	0		9.2.1.64	For the UL.	_	
>>Transport Format Set	0		9.2.1.64	For the DL.	_	
>>Allocation/Retention Priority	0		9.2.1.1		_	
>>Frame Handling Priority	0		9.2.1.29		_	
>>Traffic Class	0		9.2.1.58A		YES	ignore
>Guaranteed Rate Information	0		9.2.1.30M		YES	ignore
>TNL QoS	0		9.2.1.56A		YES	ignore

Range bound	Explanation
maxnoofDCHs	Maximum number of DCHs for one UE.

9.2.3.8C TDD DL Code Information

The TDD DL Code Information IE provides TDD DL Code information for all DPCHs of one DL Time Slot.

IE/Group Name	Presence	Range	IE Type and Reference	Semantics Description	Criticality	Assigned Criticality
TDD DL Code Information		1 <maxno OfDPCHs</maxno 			_	
		>				
>DPCH ID	Μ		9.2.3.3		-	
>TDD Channelisation Code	М		9.2.3.8		_	

Range bound	Explanation
maxnoofDPCHs	Maximum number of DPCHs for one CCTrCH.

9.2.3.8D TDD DL Code Information LCR

The TDD DL Code Information LCR IE provides DL Code information for the RL for 1.28Mcps TDD.

IE/Group Name	Presence	Range	IE Type and Reference	Semantics Description	Criticality	Assigned Criticality
TDD DL Code Information LCR		1 <maxnoof DPCHLCR ></maxnoof 			_	
>DPCH ID	М		9.2.3.5		_	
>TDD Channelisation Code LCR	Μ		9.2.3.8a		-	
> TDD DL DPCH Time Slot Format LCR	Μ		9.2.3.8E		-	

Range bound	Explanation
maxnoOfDPCHLCR	Maximum number of DPCH in one CCTrCH for 1.28Mcps TDD

9.2.3.8E TDD DL DPCH Time Slot Format LCR

TDD DL DPCH Time Slot Format LCR indicates the time slot formats used in DL DPCH for 1.28Mcps TDD (see ref. [12]).

IE/Group Name	Presence	Range	IE type and reference	Semantics description
CHOICE Modulation				
> QPSK				
>>QPSK TDD DL DPCH TimeSlot Format LCR	М		INTEGER (024,)	
> 8PSK				
>>8PSK TDD DL DPCH TimeSlot Format LCR	М		INTEGER (024,)	

9.2.3.9 TDD Physical Channel Offset

The TDD Physical Channel Offset represents the phase information for the allocation of a non DPCH physical channel. (CFN mod Repetition Period = TDD Physical Channel Offset) see ref. [16].

IE/Group Name	Presence	Range	IE Type and Reference	Semantics Description
TDD Physical Channel Offset			INTEGER (063)	

9.2.3.10 TDD TPC Downlink Step Size

This parameter indicates step size for the DL power adjustment (see ref [22]).

IE/Group Name	Presence	Range	IE Type and Reference	Semantics Description
TDD TPC Downlink Step			ENUMERAT	Unit: dB
Size			ED(1, 2,	
			3,)	

9.2.3.10a TDD TPC Uplink Step Size

This parameter indicates step size for the UL power adjustment (see ref [22]).

IE/Group Name	Presence	Range	IE Type and Reference	Semantics Description
TDD TPC Uplink Step Size			ENUMERAT ED (1, 2, 3,)	Unit: dB

9.2.3.10A TDD UL Code Information

The TDD UL Code Information IE provides TDD UL Code information for all DPCHs of one UL Time Slot.

IE/Group Name	Presence	Range	IE Type and Reference	Semantics Description	Criticality	Assigned Criticality
TDD UL Code Information		1 <maxno OfDPCHs</maxno 			-	
		>				
>DPCH ID	М		9.2.3.3		—	
>TDD Channelisation Code	М		9.2.3.8		_	

Range bound	Explanation
maxnoofDPCHs	Maximum number of DPCHs for one CCTrCH.

9.2.3.10B TDD UL Code Information LCR

The TDD UL Code Information LCR IE provides information for UL Code to be established for 1.28Mcps TDD.

IE/Group Name	Presence	Range	IE Type and Reference	Semantics Description	Criticality	Assigned Criticality
TDD UL Code Information		1			_	
LCR		<maxno OfDPCH</maxno 				
		LCR>				
>DPCH ID	М	2010	9.2.3.5		-	
>TDD Channelisation Code	М		9.2.3.8a		-	
LCR						
> TDD UL DPCH Time Slot	М		9.2.3.10C		-	
Format LCR						

Range bound	Explanation
maxnoOfDPCHLCR	Maximum number of DPCH in one CCTrCH for 1.28Mcps TDD.

9.2.3.10C TDD UL DPCH Time Slot Format LCR

TDD UL DPCH Time Slot Format LCR indicates the time slot formats used in UL DPCH for 1.28Mcps TDD (see ref. [12]).

IE/Group Name	Presence	Range	IE type and reference	Semantics description
CHOICE Modulation				
> QPSK				
>>QPSK TDD UL DPCH	М		INTEGER	
Time Slot Format LCR			(069,)	
> 8PSK				
>>8PSK TDD UL DPCH	М		INTEGER	
Time Slot Format LCR			(024,)	

9.2.3.11 TFCI Coding

The TFCI Coding describes how the TFCI bits are coded. By default 1 TFCI bit is coded with 4 bits, 2 TFCI bits are coded with 8 bits, 3-5 TFCI bits are coded with 16 bits and 6-10 TFCI bits are coded with 32 bits.

IE/Group Name	Presence	Range	IE Type and Reference	Semantics Description
TFCI Coding			ENUMERATE	
			D(4, 8, 16,	
			32,)	

9.2.3.12 DL Timeslot ISCP

DL Timeslot ISCP is the measured interference in a downlink timeslot at the UE, see ref. [14].

IE/Group Name	Presence	Range	IE Type and Reference	Semantics Description
DL Timeslot ISCP			INTEGER(091)	According to mapping in [24].

9.2.3.12a Time Slot LCR

The Time Slot LCR is the number of the traffic time slot within a 5 ms subframe of LCR TDD.

IE/Group Name	Presence	Range	IE Type and Reference	Semantics Description
Time Slot LCR			INTEGER (06)	

9.2.3.12A Timing Advance Applied

Defines the need for Timing Advance functions such as Rx Timing Deviation measurement in a particular cell.

IE/Group Name	Presence	Range	IE Type and Reference	Semantics Description
Timing Advance Applied			ENUMERAT	
			ED(Yes, No)	

9.2.3.13 Transport Format Management

Defines whether the cell transmits the transport format information via broadcast or whether the transport format information is transmitted to the UE using dedicated RRC procedures

IE/Group Name	Presence	Range	IE Type and Reference	Semantics Description
Transport Format			ENUMERAT	
Management			ED(Cell	
			Based, UE	
			Based,)	

9.2.3.13A UL Timeslot ISCP

UL Timeslot ISCP is the measured interference in a uplink timeslot at the DRNS, see ref. [14].

IE/Group Name	Presence	Range	IE Type and Reference	Semantics Description
UL Timeslot ISCP			INTEGER(0127)	According to mapping in [24].

9.2.3.13B UL PhysCH SF Variation

Indicates whether variation of SF in UL is supported by Radio Link or not.

IE/Group Name	Presence	Range	IE Type and Reference	Semantics Description
UL PhysCH SF Variation			ENUMERAT ED(SF_Vari	
			ation_suppor	
			ted, SF_Variation	
			_NOT_supp orted)	

9.2.3.13C UL Timeslot Information

The UL Timeslot Information IE provides information on the time slot allocation for a UL DPCH.

IE/Group Name	Presence	Range	IE Type and Reference	Semantics Description	Criticality	Assigned Criticality
UL Timeslot Information		1 <maxno OfTS></maxno 			-	
>Time Slot	М		9.2.1.56		_	
>Midamble Shift And Burst Type	М		9.2.3.4		_	
>TFCI Presence	М		9.2.1.55		_	
>UL Code Information	M		TDD UL Code Information 9.2.3.10A		-	

Range bound	Explanation
maxnoofTSs	Maximum number of Timeslots for a UE.

9.2.3.13D UL Time Slot ISCP Info

The UL Time Slot ISCP Info IE gives interference level for each UL time slot within the Radio Link.

IE/Group Name	Presence	Range	IE Type and Reference	Semantics Description	Criticality	Assigned Criticality
UL Time Slot ISCP Info		1 <maxnoof ULts></maxnoof 			-	
>Time Slot	М		9.2.1.56		_	
>UL Timeslot ISCP	М		9.2.3.13A		_	

Range bound	Explanation
maxnoofULts	Maximum number of uplink time slots per Radio Link.

9.2.3.13E TSTD Indicator

Indicates if TSTD shall be active or not for the DL DPCH.

IE/Group Name	Presence	Range	IE Type and Reference	Semantics Description
TSTD Indicator			ENUMERAT ED(active, inactive)	

9.2.3.13F TSTD Support Indicator

Indicates if UE support TSTD or not for DL DPCH.

IE/Group Name	Presence	Range	IE Type and Reference	Semantics Description
TSTD Support Indicator			ENUMERAT ED(TSTD supported, TSTD not supported)	

9.2.3.13Fa UE Measurement Hysteresis Time

The UE Measurement Hysteresis Time provides the duration during which a reporting criterion has to be fulfilled for the UE Measurement Reporting procedure to be triggered, see [16].

IE/Group Name	Presence	Range	IE Type and Reference	Semantics Description
UE Measurement			INTEGER(0	Unit: dB
Hysteresis Time			15)	Range: 07.5 dB
				Step: 0.5 dB

9.2.3.13Fb UE Measurement Parameter Modification Allowed

Indicates if the SRNC may modify the UE measurement parameters based on its existing measurement schedule.

IE/Group Name	Presence	Range	IE Type and Reference	Semantics Description
UE Measurement Parameter Modification			ENUMERAT ED	
Allowed			(Parameter	
			Modification	
			Allowed,)	

9.2.3.13Fc UE Measurement Report Characteristics

The UE Measurement Report Characteristics, defines how the reporting shall be performed. For definition of the event criteria see [16].

IE/Group Name	Presence	Range	IE Type and Reference	Semantics Description
CHOICE UE Report Characteristics				
>Periodic				
>>Amount of Reporting	M		ENUMERAT ED(1, 2, 4, 8, 16, 32, 64, infinity)	
>>Reporting Interval	М		ENUMERAT ED (250, 500, 1000, 2000, 3000, 4000, 6000, 8000, 12000, 16000, 20000, 24000, 28000, 32000, 64000)	Indicates the interval of periodical report interval in milliseconds
>Event 1h				
>>UE Measurement Threshold	М		9.2.3.13Fd	The threshold for which the DRNS shall trigger a measurement report.
>UE Measurement Time to Trigger	М		9.2.3.13Fg	
>>Hysteresis	М		9.2.3.13Fa	
>Event 1i				
>>UE Measurement Threshold	М		9.2.3.13Fd	The threshold for which the DRNS shall trigger a measurement report.
>>UE Measurement Time to Trigger	М		9.2.3.13Fg	
>>Hysteresis	М		9.2.3.13Fa	
>Event 6a				
>>UE Measurement Threshold	М		9.2.3.13Fd	
>>UE Measurement Time to Trigger	М		9.2.3.13Fg	
>Event 6b				
>UE Measurement Threshold	М		9.2.3.13Fd	
>>UE Measurement Time to Trigger >Event 6c	М		9.2.3.13Fg	
>>UE Measurement Time to Trigger	М		9.2.3.13Fg	
>Event 6d				
>>UE Measurement Time to Trigger	М		9.2.3.13Fg	

9.2.3.13Fd UE Measurement Threshold

The Measurement Threshold defines which threshold that shall trigger Event 1h, 1i, 6a or 6b, see [16].

IE/Group Name	Presence	Range	IE Type and Reference	Semantics Description
CHOICE UE Measurement Threshold				
>Timeslot ISCP				
>>Timeslot ISCP	М		INTEGER (-11525)	In dBm
>UE Tx Power				
>>UE Transmitted Power	М		INTEGER(- 5033)	In dBm

9.2.3.13Fe UE Measurement Timeslot Information HCR

The UE Measurement Time Slot Information IE provides information for DL timeslots for the UE to measure, see [16].

IE/Group Name	Presence	Range	IE Type and Reference	Semantics Description
UE Measurement Timeslot Information		1 <maxnoofts></maxnoofts>		
>Time Slot	М		9.2.1.56	
>Burst Type	М		ENUMERAT ED(Type1, Type 2, Type 3,)	

Range bound	Explanation		
maxnoofTSs	Maximum number of Timeslots for a UE for 3.84Mcps TDD.		

9.2.3.13Ff UE Measurement Timeslot Information LCR

The UE Measurement Time Slot Information LCR IE provides information for DL timeslots for the UE to measure, see [16].

IE/Group Name	Presence	Range	IE Type and Reference	Semantics Description
UE Measurement Time Slot Information LCR		1 <maxnooftslcr ></maxnooftslcr 		
>Time Slot LCR	М		9.2.3.12a	

Range bound	Explanation		
maxnoOfTSLCR	Maximum number of Timeslots for a UE for 1.28Mcps TDD		

9.2.3.13Fg UE Measurement Time to Trigger

The UE time to trigger indicates the period of time between the timing of event detection and the timing of sending Measurement Report, see [16].

IE/Group Name	Presence	Range	IE Type and Reference	Semantics Description
UE Measurement Time to	М		ENUMERAT	Time in ms.
trigger			ED(0, 10, 20,	
			40, 60, 80,	
			100, 120,	
			160, 200,	
			240, 320,	
			640, 1280,	
			2560, 5000)	

9.2.3.13Fh UE Measurement Type

The UE Measurement Type identifies the type of measurement that shall be performed see [16].

IE/Group Name	Presence	Range	IE Type and Reference	Semantics Description
UE Measurement Type	М		ENUMERAT	
			ED(Primary	
			CCPCH	
			RSCP, DL	
			Timeslot	
			ISCP, UE	
			Transmitted	
			Power,)	

9.2.3.13Fi UE Measurement Value

The UE Measurement Value shall be the most recent value for this measurement, for which the reporting criteria were met.

IE/Group Name	Presence	Range	IE Type and Reference	Semantics Description
CHOICE UE Measurement	Μ			
Value				
>UE Transmitted Power				
>>UE Transmitted Power list HCR		0 <maxnoofts></maxnoofts>		Mandatory for 3.84Mcps TDD, not applicable to 1.28Mcps TDD
>>>Time Slot	Μ		9.2.1.56	
>>>UE Transmitted Power	Μ		INTEGER (0104)	According to mapping in [24] Values 020 are not used
>>UE Transmitted Power list LCR		0< maxnoOfTSLCR>		Mandatory for 1.28Mcps TDD, not applicable to 3.84Mcps TDD
>>>Time Slot LCR	М		9.2.3.12a	
>>>UE Transmitted Power	М		INTEGER (0104)	According to mapping in [24] Values 020 are not used
>P-CCPCH RSCP				
>>Primary CCPCH RSCP	0		9.2.3.5	According to mapping in [24]
>>Primary CCPCH RSCP Delta	0		9.2.3.5a	According to mapping in [24]
>DL Timeslot ISCP				
>>Timeslot list HCR		0 <maxnoofts></maxnoofts>		Mandatory for 3.84Mcps TDD, not applicable to 1.28Mcps TDD
>>>Time Slot	М		9.2.1.56	
>>>Timeslot ISCP	Μ		9.2.3.12	
>>Timeslot list LCR		0 <maxnooftsl CR></maxnooftsl 		Mandatory for 1.28Mcps TDD, not applicable to 3.84Mcps TDD
>>>Time Slot LCR	М		9.2.3.12a	
>>>Timeslot ISCP	М		9.2.3.12	

Range bound	Explanation
maxnoOfTS	Maximum number of Timeslots for a UE for 3.84Mcps TDD.
maxnoofTSLCR	Maximum number of Timeslots for a UE for 1.28Mcps TDD.

9.2.3.13Fj UE Measurement Value Information

The *UE Measurement Value Information* IE provides information both on whether or not the UE Measurement Value is provided in the message and if provided also the UE Measurement Value itself.

IE/Group Name	Presence	Range	IE Type and Reference	Semantics Description
CHOICE Measurement Availability Indicator	М			
>Measurement Available				
>>UE Measurement Value	М		9.2.3.13Fi	
>Measurement not Available			NULL	

9.2.3.13G UL Timeslot Information LCR

The UL Timeslot Information LCR IE provides information on the timeslot allocation for an UL DPCH.

IE/Group Name	Presence	Range	IE Type and Reference	Semantics Description	Criticality	Assigned Criticality
UL Timeslot Information LCR		1 <maxn oofULts LCR></maxn 	Reference		_	
>Time Slot LCR	М	LONS	9.2.3.12a		_	
>Midamble Shift LCR	М		9.2.3.4C		_	
>TFCI Presence	М		9.2.1.57		-	
>UL Code Information LCR	М		TDD UL Code Information LCR 9.2.3.10B			

Range bound	Explanation
maxnoofULtsLCR	Maximum number of Uplink time slots per Radio Link for 1.28Mcps
	TDD.

9.2.3.13H UL Time Slot ISCP Info LCR

The *UL Time Slot ISCP Info LCR* IE provides information for UL Interference level for each time slot within the Radio Link for 1.28Mcps TDD.

IE/Group Name	Presence	Range	IE Type and Reference	Semantics Description	Criticality	Assigned Criticality
UL Time Slot ISCP Info		1 <maxnooful tsLCR></maxnooful 			-	
>Time Slot LCR	М		9.2.3.12a		-	
>UL Timeslot ISCP	М		9.2.3.26A		_	

Range bound	Explanation
maxnoofULtsLCR	Maximum number of Uplink time slots per Radio Link for 1.28Mcps
	TDD

9.2.3.13I Uplink Synchronisation Frequency

The UL Synchronisation Frequency IE specifies the frequency of the adjustment of the uplink transmission timing.

IE/Group Name	Presence	Range	IE Type and Reference	Semantics Description
Uplink synchronisation			INTEGER (18)	Unit: subframe, step: 1
frequency				

9.2.3.13J Uplink Synchronisation Step Size

The UL Synchronisation Step Size IE specifies the step size to be used for the adjustment of the uplink transmission timing.

IE/Group Name	Presence	Range	IE Type and Reference	Semantics Description
Uplink synchronisation step size			INTEGER (18)	Unit: 1/8 chip, step: 1.

9.2.3.13K Uplink Timing Advance Control LCR

The Uplink Timing Advance Control LCR indicates the parameters which are used to support Uplink Synchronisation for the UE in 1.28Mcps TDD.

IE/Group Name	Presence	Range	IE Type and Reference	Semantics Description
SYNC UL codes bitmap	М		BITSTRING (8)	Each bit indicates the availability of a SYNC_UL code.
FPACH info		1		
>Time Slot LCR	М		9.2.3.12a	
>TDD Channelisation Code LCR	М		9.2.3.8a	
>Midamble Shift LCR	М		9.2.3.4C	
>WT	М		INTEGER (14)	Maximum number of subframes to wait for transmission of FPACH.
PRXupPCHdes	M		INTEGER (-120 – 58,)	Desired UpPCH receive power. Unit: dBm Step size: 1
SYNC UL procedure parameters		1		
>Maximum Sync UL transmissions	М		ENUMERATED (1,2,4,8,)	
>Power Ramp Step	М		INTEGER (03,)	
Mmax	М		INTEGER (132)	Maximum number of synchronisation attempts

9.2.3.14 USCH ID

The USCH ID is the identifier of an uplink shared channel. It is unique among the USCHs simultaneously allocated for the same UE.

IE/Group Name	Presence	Range	IE Type and Reference	Semantics Description
USCH ID			INTEGER (0255)	

9.2.3.15 USCH Information

The USCH Information IE provides information for USCHs to be established.

IE/Group Name	Presenc e	Range	IE Type and Reference	Semantics Description	Criticality	Assigned Criticality
USCH Information		1 to <maxnoofu SCHs></maxnoofu 			-	
>USCH ID	Μ		9.2.3.14		-	
>CCTrCH ID	Μ		9.2.3.2	UL CCTrCH in which the USCH is mapped	_	
>TrCH Source Statistics Descriptor	М		9.2.1.65		-	
>Transport Format Set	Μ		9.2.1.64	For USCH	_	
>Allocation/Retention Priority	Μ		9.2.1.1		_	
>Scheduling Priority Indicator	М		9.2.1.51A		-	
>BLER	Μ		9.2.1.4			
>RB Info		1 <maxnoof RB></maxnoof 		All Radio Bearers using this USCH	_	
>>RB Identity	Μ		9.2.3.5B		_	
>Traffic class	Μ		9.2.1.58A		YES	ignore
>Binding ID	0		9.2.1.3	Shall be ignored if bearer establishme nt with ALCAP.	YES	ignore
>Transport Layer Address	0		9.2.1.62	Shall be ignored if bearer establishme nt with ALCAP.	YES	ignore
>TNL QoS	0		9.2.1.56A		YES	ignore

Range bound	Explanation
maxnoofUSCHs	Maximum number of USCHs for one UE.
maxnoofRBs	Maximum number of Radio Bearers for one UE.

9.3 Message and Information Element Abstract Syntax (with ASN.1)

9.3.0 General

Subclause 9.3 presents the Abstract Syntax of RNSAP protocol with ASN.1. In case there is contradiction between the ASN.1 definition in this subclause and the tabular format in subclause 9.1 and 9.2, the ASN.1 shall take precedence, except for the definition of conditions for the presence of conditional elements, in which the tabular format shall take precedence.

The ASN.1 definition specifies the structure and content of RNSAP messages. RNSAP messages can contain any IEs specified in the object set definitions for that message without the order or number of occurrence being restricted by ASN.1. However, for this version of the standard, a sending entity shall construct a RNSAP message according to the PDU definitions module and with the following additional rules (Note that in the following IE means an IE in the object set with an explicit id. If one IE needed to appear more than once in one object set, then the different occurrences have different IE ids):

- IEs shall be ordered (in an IE container) in the order they appear in object set definitions.
- Object set definitions specify how many times IEs may appear. An IE shall appear exactly once if the presence field in an object has value "mandatory". An IE may appear at most once if the presence field in an object has value "optional" or "conditional". If in a tabular format there is multiplicity specified for an IE (i.e. an IE list) then in the corresponding ASN.1 definition the list definition is separated into two parts. The first part defines an IE container list in which the list elements reside. The second part defines list elements. The IE container list appears as an IE of its own. For this version of the standard an IE container list may contain only one kind of list elements.

If a RNSAP message that is not constructed as defined above is received, this shall be considered as Abstract Syntax Error, and the message shall be handled as defined for Abstract Syntax Error in subclause 10.3.6.

9.3.1 Usage of Private Message Mechanism for Non-standard Use

The private message mechanism for non-standard use may be used:

- for special operator (and/or vendor) specific features considered not to be part of the basic functionality, i.e. the functionality required for a complete and high-quality specification in order to guarantee multivendor inter-operability.
- by vendors for research purposes, e.g. to implement and evaluate new algorithms/features before such features are proposed for standardisation.

The private message mechanism shall not be used for basic functionality. Such functionality shall be standardised.

9.3.2 Elementary Procedure Definitions

-- Elementary Procedure definitions

RNSAP-PDU-Descriptions {

itu-t (0) identified-organization (4) etsi (0) mobileDomain (0)
umts-Access (20) modules (3) rnsap (1) version1 (1) rnsap-PDU-Descriptions (0) }

DEFINITIONS AUTOMATIC TAGS ::=

BEGIN

____ ____ -- IE parameter types from other modules. _ _ IMPORTS Criticality, ProcedureID, TransactionID FROM RNSAP-CommonDataTypes CommonMeasurementFailureIndication, CommonMeasurementInitiationFailure, CommonMeasurementInitiationRequest, CommonMeasurementInitiationResponse, CommonMeasurementReport, CommonMeasurementTerminationRequest, CommonTransportChannelResourcesFailure, CommonTransportChannelResourcesRequest, CommonTransportChannelResourcesReleaseRequest, CommonTransportChannelResourcesResponseFDD, CommonTransportChannelResourcesResponseTDD, CompressedModeCommand, DedicatedMeasurementFailureIndication, DedicatedMeasurementInitiationFailure, DedicatedMeasurementInitiationRequest, DedicatedMeasurementInitiationResponse, DedicatedMeasurementReport, DedicatedMeasurementTerminationRequest, DirectInformationTransfer, DL-PowerControlRequest, DL-PowerTimeslotControlRequest, DownlinkSignallingTransferRequest, ErrorIndication, InformationExchangeFailureIndication, InformationExchangeInitiationFailure, InformationExchangeInitiationReguest, InformationExchangeInitiationResponse, InformationExchangeTerminationRequest, InformationReport, IurDeactivateTrace, IurInvokeTrace, MBMSAttachCommand, MBMSDetachCommand, PagingRequest, PhysicalChannelReconfigurationCommand,

PhysicalChannelReconfigurationFailure, PhysicalChannelReconfigurationReguestFDD, PhysicalChannelReconfigurationReguestTDD, PrivateMessage, RadioLinkActivationCommandFDD. RadioLinkActivationCommandTDD, RadioLinkAdditionFailureFDD, RadioLinkAdditionFailureTDD, RadioLinkAdditionRequestFDD, RadioLinkAdditionRequestTDD, RadioLinkAdditionResponseFDD, RadioLinkAdditionResponseTDD, RadioLinkCongestionIndication, RadioLinkDeletionRequest, RadioLinkDeletionResponse, RadioLinkFailureIndication, RadioLinkParameterUpdateIndicationFDD, RadioLinkParameterUpdateIndicationTDD, RadioLinkPreemptionRequiredIndication, RadioLinkReconfigurationCancel, RadioLinkReconfigurationCommit, RadioLinkReconfigurationFailure, RadioLinkReconfigurationPrepareFDD, RadioLinkReconfigurationPrepareTDD, RadioLinkReconfigurationReadyFDD, RadioLinkReconfigurationReadyTDD, RadioLinkReconfigurationRequestFDD, RadioLinkReconfigurationRequestTDD, RadioLinkReconfigurationResponseFDD, RadioLinkReconfigurationResponseTDD, RadioLinkRestoreIndication, RadioLinkSetupFailureFDD, RadioLinkSetupFailureTDD, RadioLinkSetupRequestFDD, RadioLinkSetupRequestTDD, RadioLinkSetupResponseFDD, RadioLinkSetupResponseTDD, RelocationCommit, ResetRequest, ResetResponse, UEMeasurementFailureIndication, UEMeasurementInitiationFailure, UEMeasurementInitiationRequest, UEMeasurementInitiationResponse, UEMeasurementReport, UEMeasurementTerminationRequest, UplinkSignallingTransferIndicationFDD, UplinkSignallingTransferIndicationTDD, GERANUplinkSignallingTransferIndication FROM RNSAP-PDU-Contents

id-commonMeasurementFailure, id-commonMeasurementInitiation, id-commonMeasurementReporting,

id-commonMeasurementTermination, id-commonTransportChannelResourcesInitialisation, id-commonTransportChannelResourcesRelease, id-compressedModeCommand, id-downlinkPowerControl, id-downlinkSignallingTransfer, id-downlinkPowerTimeslotControl, id-errorIndication, id-informationExchangeFailure, id-informationExchangeInitiation, id-informationReporting, id-informationExchangeTermination, id-iurDeactivateTrace, id-iurInvokeTrace. id-dedicatedMeasurementFailure, id-dedicatedMeasurementInitiation. id-dedicatedMeasurementReporting, id-dedicatedMeasurementTermination, id-directInformationTransfer, id-mBMSAttach. id-mBMSDetach, id-paging, id-physicalChannelReconfiguration, id-privateMessage, id-radioLinkActivation, id-radioLinkAddition. id-radioLinkCongestion, id-radioLinkDeletion, id-radioLinkFailure, id-radioLinkParameterUpdate, id-radioLinkPreemption, id-radioLinkRestoration, id-radioLinkSetup, id-relocationCommit, id-reset, id-synchronisedRadioLinkReconfigurationCancellation, id-synchronisedRadioLinkReconfigurationCommit, id-synchronisedRadioLinkReconfigurationPreparation, id-uEMeasurementFailure, id-uEMeasurementInitiation, id-uEMeasurementReporting, id-uEMeasurementTermination, id-unSynchronisedRadioLinkReconfiguration, id-uplinkSignallingTransfer, id-qERANuplinkSignallingTransfer FROM RNSAP-Constants; _ _ -- Interface Elementary Procedure Class _ _

RNSAP-ELEMENTARY-PROCEDURE ::= CLASS {

```
&InitiatingMessage
    &SuccessfulOutcome
                                  OPTIONAL,
    &UnsuccessfulOutcome
                                     OPTIONAL.
    &Outcome
                              OPTIONAL,
    &procedureID
                          ProcedureID
                                         UNIOUE,
   &criticality
                          Criticality
                                         DEFAULT ignore
WITH SYNTAX {
    INITIATING MESSAGE
                          &InitiatingMessage
    SUCCESSFUL OUTCOME
                          &SuccessfulOutcome]
                              &UnsuccessfulOutcome]
    [UNSUCCESSFUL OUTCOME
    [ OUTCOME
                      &Outcome]
                          &procedureID
    PROCEDURE ID
    [CRITICALITY
                          &criticality]
     _ _
  Interface PDU Definition
_ _
   RNSAP-PDU ::= CHOICE {
   initiatingMessage InitiatingMessage,
    successfulOutcome SuccessfulOutcome,
    unsuccessfulOutcome UnsuccessfulOutcome,
                  Outcome,
   outcome
    . . .
InitiatingMessage ::= SEQUENCE
   procedureID RNSAP-ELEMENTARY-PROCEDURE.&procedureID
                                                         ({RNSAP-ELEMENTARY-PROCEDURES}),
    criticality RNSAP-ELEMENTARY-PROCEDURE.&criticality
                                                         ({RNSAP-ELEMENTARY-PROCEDURES}{@procedureID}),
    transactionID TransactionID,
    value
               RNSAP-ELEMENTARY-PROCEDURE.&InitiatingMessage
                                                            ({RNSAP-ELEMENTARY-PROCEDURES}{@procedureID})
SuccessfulOutcome ::= SEOUENCE
   procedureID RNSAP-ELEMENTARY-PROCEDURE.&procedureID
                                                         ({RNSAP-ELEMENTARY-PROCEDURES}),
    criticality RNSAP-ELEMENTARY-PROCEDURE.&criticality
                                                         ({RNSAP-ELEMENTARY-PROCEDURES}{@procedureID}),
    transactionID TransactionID,
                                                            ({RNSAP-ELEMENTARY-PROCEDURES}{@procedureID})
    value
               RNSAP-ELEMENTARY-PROCEDURE.&SuccessfulOutcome
UnsuccessfulOutcome ::= SEOUENCE {
   procedureID RNSAP-ELEMENTARY-PROCEDURE.&procedureID
                                                         ({RNSAP-ELEMENTARY-PROCEDURES}),
    criticality RNSAP-ELEMENTARY-PROCEDURE.&criticality
                                                         ({RNSAP-ELEMENTARY-PROCEDURES}{@procedureID}),
    transactionID TransactionID,
    value
               RNSAP-ELEMENTARY-PROCEDURE.&UnsuccessfulOutcome ({RNSAP-ELEMENTARY-PROCEDURES}{@procedureID})
Outcome ::= SEQUENCE {
   procedureID RNSAP-ELEMENTARY-PROCEDURE.&procedureID
                                                         ({RNSAP-ELEMENTARY-PROCEDURES}),
                                                         ({RNSAP-ELEMENTARY-PROCEDURES}{@procedureID}),
    criticality RNSAP-ELEMENTARY-PROCEDURE.&criticality
```

```
transactionID TransactionID,
   value
              RNSAP-ELEMENTARY-PROCEDURE.&Outcome
                                                    ({RNSAP-ELEMENTARY-PROCEDURES}{@procedureID})
   _ _
-- Interface Elementary Procedure List
_
        RNSAP-ELEMENTARY-PROCEDURES RNSAP-ELEMENTARY-PROCEDURE ::= {
   RNSAP-ELEMENTARY-PROCEDURES-CLASS-1
   RNSAP-ELEMENTARY-PROCEDURES-CLASS-2
   RNSAP-ELEMENTARY-PROCEDURES-CLASS-3
   . . .
}
RNSAP-ELEMENTARY-PROCEDURES-CLASS-1 RNSAP-ELEMENTARY-PROCEDURE ::= {
   radioLinkSetupFDD
   radioLinkSetupTDD
   radioLinkAdditionFDD
   radioLinkAdditionTDD
   radioLinkDeletion
   synchronisedRadioLinkReconfigurationPreparationFDD
   synchronisedRadioLinkReconfigurationPreparationTDD
   unSynchronisedRadioLinkReconfigurationFDD
   unSynchronisedRadioLinkReconfigurationTDD
   physicalChannelReconfigurationFDD
   physicalChannelReconfigurationTDD
   dedicatedMeasurementInitiation
   commonTransportChannelResourcesInitialisationFDD
   commonTransportChannelResourcesInitialisationTDD
   . . . ,
   commonMeasurementInitiation
   informationExchangeInitiation
   reset
   uEMeasurementInitiation
}
RNSAP-ELEMENTARY-PROCEDURES-CLASS-2 RNSAP-ELEMENTARY-PROCEDURE ::= {
   uplinkSignallingTransferFDD
   uplinkSignallingTransferTDD
   downlinkSignallingTransfer
   relocationCommit
   paging
   synchronisedRadioLinkReconfigurationCommit
   synchronisedRadioLinkReconfigurationCancellation
   radioLinkFailure
   radioLinkPreemption
   radioLinkRestoration
   dedicatedMeasurementReporting
   dedicatedMeasurementTermination
   dedicatedMeasurementFailure
   downlinkPowerControlFDD
```

```
downlinkPowerTimeslotControl
   compressedModeCommandFDD
   commonTransportChannelResourcesRelease
   errorIndication
   privateMessage
   . . . ,
   radioLinkCongestion
   commonMeasurementFailure
   commonMeasurementReporting
   commonMeasurementTermination
   informationExchangeFailure
   informationExchangeTermination
   informationReporting
   radioLinkActivationFDD
   radioLinkActivationTDD
   gERANuplinkSignallingTransfer
   radioLinkParameterUpdateFDD
   radioLinkParameterUpdateTDD
   uEMeasurementReporting
   uEMeasurementTermination
   uEMeasurementFailure
   iurInvokeTrace
   iurDeactivateTrace
   mBMSAttach
   mBMSDetach
   directInformationTransfer
RNSAP-ELEMENTARY-PROCEDURES-CLASS-3 RNSAP-ELEMENTARY-PROCEDURE ::= {
   . . .
    _ _
-- Interface Elementary Procedures
_ _
  radioLinkSetupFDD RNSAP-ELEMENTARY-PROCEDURE ::= {
   INITIATING MESSAGE RadioLinkSetupRequestFDD
   SUCCESSFUL OUTCOME RadioLinkSetupResponseFDD
                         RadioLinkSetupFailureFDD
   UNSUCCESSFUL OUTCOME
                      { procedureCode id-radioLinkSetup, ddMode fdd }
   PROCEDURE ID
   CRITICALITY
                  reiect
}
radioLinkSetupTDD RNSAP-ELEMENTARY-PROCEDURE ::= {
   INITIATING MESSAGE RadioLinkSetupRequestTDD
   SUCCESSFUL OUTCOME RadioLinkSetupResponseTDD
                         RadioLinkSetupFailureTDD
   UNSUCCESSFUL OUTCOME
   PROCEDURE ID
                      { procedureCode id-radioLinkSetup, ddMode tdd }
   CRITICALITY
                  reject
```

```
radioLinkAdditionFDD RNSAP-ELEMENTARY-PROCEDURE ::= {
    INITIATING MESSAGE RadioLinkAdditionRequestFDD
    SUCCESSFUL OUTCOME RadioLinkAdditionResponseFDD
    UNSUCCESSFUL OUTCOME
                           RadioLinkAdditionFailureFDD
                        { procedureCode id-radioLinkAddition , ddMode fdd }
    PROCEDURE ID
    CRITICALITY
                    reject
}
radioLinkAdditionTDD RNSAP-ELEMENTARY-PROCEDURE ::= {
    INITIATING MESSAGE RadioLinkAdditionRequestTDD
    SUCCESSFUL OUTCOME RadioLinkAdditionResponseTDD
    UNSUCCESSFUL OUTCOME
                            RadioLinkAdditionFailureTDD
    PROCEDURE ID
                        { procedureCode id-radioLinkAddition , ddMode tdd }
    CRITICALITY
                    reject
}
radioLinkDeletion RNSAP-ELEMENTARY-PROCEDURE ::=
    INITIATING MESSAGE RadioLinkDeletionRequest
    SUCCESSFUL OUTCOME RadioLinkDeletionResponse
    PROCEDURE ID
                        { procedureCode id-radioLinkDeletion, ddMode common }
    CRITICALITY
                   reject
}
synchronisedRadioLinkReconfigurationPreparationFDD RNSAP-ELEMENTARY-PROCEDURE ::= {
    INITIATING MESSAGE RadioLinkReconfigurationPrepareFDD
    SUCCESSFUL OUTCOME RadioLinkReconfigurationReadyFDD
    UNSUCCESSFUL OUTCOME
                           RadioLinkReconfigurationFailure
                        { procedureCode id-synchronisedRadioLinkReconfigurationPreparation, ddMode fdd }
    PROCEDURE ID
    CRITICALITY
                    reject
}
synchronisedRadioLinkReconfigurationPreparationTDD RNSAP-ELEMENTARY-PROCEDURE ::= {
    INITIATING MESSAGE RadioLinkReconfigurationPrepareTDD
    SUCCESSFUL OUTCOME RadioLinkReconfigurationReadyTDD
                           RadioLinkReconfigurationFailure
    UNSUCCESSFUL OUTCOME
    PROCEDURE ID
                        { procedureCode id-synchronisedRadioLinkReconfigurationPreparation, ddMode tdd }
    CRITICALITY
                    reject
unSynchronisedRadioLinkReconfigurationFDD RNSAP-ELEMENTARY-PROCEDURE ::= {
    INITIATING MESSAGE RadioLinkReconfigurationRequestFDD
    SUCCESSFUL OUTCOME RadioLinkReconfigurationResponseFDD
                           RadioLinkReconfigurationFailure
    UNSUCCESSFUL OUTCOME
                        { procedureCode id-unSynchronisedRadioLinkReconfiguration, ddMode fdd }
    PROCEDURE ID
    CRITICALITY
                    reject
}
unSynchronisedRadioLinkReconfigurationTDD RNSAP-ELEMENTARY-PROCEDURE ::= {
    INITIATING MESSAGE RadioLinkReconfigurationReguestTDD
    SUCCESSFUL OUTCOME RadioLinkReconfigurationResponseTDD
    UNSUCCESSFUL OUTCOME
                            RadioLinkReconfigurationFailure
    PROCEDURE ID
                        { procedureCode id-unSynchronisedRadioLinkReconfiguration, ddMode tdd }
    CRITICALITY
                    reject
```

```
}
physicalChannelReconfigurationFDD RNSAP-ELEMENTARY-PROCEDURE ::= {
    INITIATING MESSAGE PhysicalChannelReconfigurationRequestFDD
    SUCCESSFUL OUTCOME PhysicalChannelReconfigurationCommand
                            PhysicalChannelReconfigurationFailure
    UNSUCCESSFUL OUTCOME
                        { procedureCode id-physicalChannelReconfiguration, ddMode fdd }
    PROCEDURE ID
    CRITICALITY
                    reject
}
physicalChannelReconfigurationTDD RNSAP-ELEMENTARY-PROCEDURE ::= {
    INITIATING MESSAGE PhysicalChannelReconfigurationRequestTDD
    SUCCESSFUL OUTCOME PhysicalChannelReconfigurationCommand
    UNSUCCESSFUL OUTCOME
                            PhysicalChannelReconfigurationFailure
                        { procedureCode id-physicalChannelReconfiguration, ddMode tdd }
    PROCEDURE ID
    CRITICALITY
                    reject
dedicatedMeasurementInitiation RNSAP-ELEMENTARY-PROCEDURE ::= {
    INITIATING MESSAGE DedicatedMeasurementInitiationRequest
    SUCCESSFUL OUTCOME DedicatedMeasurementInitiationResponse
    UNSUCCESSFUL OUTCOME
                           DedicatedMeasurementInitiationFailure
                        { procedureCode id-dedicatedMeasurementInitiation, ddMode common }
    PROCEDURE ID
    CRITICALITY
                    reject
commonTransportChannelResourcesInitialisationFDD RNSAP-ELEMENTARY-PROCEDURE ::= {
    INITIATING MESSAGE CommonTransportChannelResourcesRequest
    SUCCESSFUL OUTCOME CommonTransportChannelResourcesResponseFDD
    UNSUCCESSFUL OUTCOME
                           CommonTransportChannelResourcesFailure
    PROCEDURE ID
                        { procedureCode id-commonTransportChannelResourcesInitialisation, ddMode fdd }
    CRITICALITY
                   reject
commonTransportChannelResourcesInitialisationTDD RNSAP-ELEMENTARY-PROCEDURE ::= {
    INITIATING MESSAGE CommonTransportChannelResourcesRequest
    SUCCESSFUL OUTCOME CommonTransportChannelResourcesResponseTDD
                            CommonTransportChannelResourcesFailure
    UNSUCCESSFUL OUTCOME
                        { procedureCode id-commonTransportChannelResourcesInitialisation, ddMode tdd }
    PROCEDURE ID
    CRITICALITY
                    reject
uplinkSignallingTransferFDD RNSAP-ELEMENTARY-PROCEDURE ::= {
    INITIATING MESSAGE UplinkSignallingTransferIndicationFDD
    PROCEDURE ID
                        { procedureCode id-uplinkSignallingTransfer, ddMode fdd }
    CRITICALITY
                   ignore
}
uplinkSignallingTransferTDD RNSAP-ELEMENTARY-PROCEDURE ::= {
    INITIATING MESSAGE UplinkSignallingTransferIndicationTDD
                        { procedureCode id-uplinkSignallingTransfer, ddMode tdd }
    PROCEDURE ID
    CRITICALITY
                    ignore
```

```
downlinkSignallingTransfer RNSAP-ELEMENTARY-PROCEDURE ::= {
    INITIATING MESSAGE DownlinkSignallingTransferRequest
    PROCEDURE ID
                        { procedureCode id-downlinkSignallingTransfer, ddMode common }
    CRITICALITY
                    ignore
}
relocationCommit RNSAP-ELEMENTARY-PROCEDURE ::= {
    INITIATING MESSAGE RelocationCommit
    PROCEDURE ID
                        { procedureCode id-relocationCommit, ddMode common }
    CRITICALITY
                    ignore
}
paging RNSAP-ELEMENTARY-PROCEDURE ::= {
    INITIATING MESSAGE PagingRequest
                        { procedureCode id-paging, ddMode common }
    PROCEDURE ID
    CRITICALITY
                    ignore
}
synchronisedRadioLinkReconfigurationCommit RNSAP-ELEMENTARY-PROCEDURE ::= {
    INITIATING MESSAGE RadioLinkReconfigurationCommit
    PROCEDURE ID
                        { procedureCode id-synchronisedRadioLinkReconfigurationCommit, ddMode common }
    CRITICALITY
                    ignore
}
synchronisedRadioLinkReconfigurationCancellation RNSAP-ELEMENTARY-PROCEDURE ::= {
    INITIATING MESSAGE RadioLinkReconfigurationCancel
                        { procedureCode id-synchronisedRadioLinkReconfigurationCancellation, ddMode common }
    PROCEDURE ID
    CRITICALITY
                    ignore
ļ
radioLinkFailure RNSAP-ELEMENTARY-PROCEDURE ::= {
    INITIATING MESSAGE RadioLinkFailureIndication
    PROCEDURE ID
                        { procedureCode id-radioLinkFailure, ddMode common }
    CRITICALITY
                    ignore
}
radioLinkPreemption RNSAP-ELEMENTARY-PROCEDURE ::= {
    INITIATING MESSAGE RadioLinkPreemptionRequiredIndication
                        { procedureCode id-radioLinkPreemption, ddMode common }
    PROCEDURE ID
    CRITICALITY
                    ignore
}
radioLinkRestoration RNSAP-ELEMENTARY-PROCEDURE ::= {
    INITIATING MESSAGE RadioLinkRestoreIndication
                        { procedureCode id-radioLinkRestoration, ddMode common ]
    PROCEDURE ID
    CRITICALITY
                    ignore
}
dedicatedMeasurementReporting RNSAP-ELEMENTARY-PROCEDURE ::= {
    INITIATING MESSAGE DedicatedMeasurementReport
    PROCEDURE ID
                        { procedureCode id-dedicatedMeasurementReporting, ddMode common }
    CRITICALITY
                    ignore
```

```
dedicatedMeasurementTermination RNSAP-ELEMENTARY-PROCEDURE ::= {
    INITIATING MESSAGE DedicatedMeasurementTerminationRequest
    PROCEDURE ID
                        { procedureCode id-dedicatedMeasurementTermination, ddMode common }
   CRITICALITY
                    ignore
}
dedicatedMeasurementFailure RNSAP-ELEMENTARY-PROCEDURE ::= {
    INITIATING MESSAGE DedicatedMeasurementFailureIndication
    PROCEDURE ID
                        { procedureCode id-dedicatedMeasurementFailure, ddMode common }
    CRITICALITY
                    ignore
}
radioLinkCongestion RNSAP-ELEMENTARY-PROCEDURE ::= {
    INITIATING MESSAGE RadioLinkCongestionIndication
                        { procedureCode id-radioLinkCongestion, ddMode common }
    PROCEDURE ID
    CRITICALITY
                    ignore
}
downlinkPowerControlFDD RNSAP-ELEMENTARY-PROCEDURE ::= {
    INITIATING MESSAGE DL-PowerControlRequest
    PROCEDURE ID
                        { procedureCode id-downlinkPowerControl, ddMode fdd }
    CRITICALITY
                    ignore
}
downlinkPowerTimeslotControl RNSAP-ELEMENTARY-PROCEDURE ::= {
    INITIATING MESSAGE DL-PowerTimeslotControlRequest
                        { procedureCode id-downlinkPowerTimeslotControl, ddMode tdd }
    PROCEDURE ID
    CRITICALITY
                    ignore
}
compressedModeCommandFDD RNSAP-ELEMENTARY-PROCEDURE ::= {
    INITIATING MESSAGE CompressedModeCommand
    PROCEDURE ID
                        { procedureCode id-compressedModeCommand, ddMode fdd }
    CRITICALITY
                    ignore
}
commonTransportChannelResourcesRelease RNSAP-ELEMENTARY-PROCEDURE ::= {
    INITIATING MESSAGE CommonTransportChannelResourcesReleaseRequest
                        { procedureCode id-commonTransportChannelResourcesRelease, ddMode common }
    PROCEDURE ID
    CRITICALITY
                    ignore
}
errorIndication RNSAP-ELEMENTARY-PROCEDURE ::= {
    INITIATING MESSAGE ErrorIndication
                        { procedureCode id-errorIndication, ddMode common }
    PROCEDURE ID
    CRITICALITY
                    ignore
}
commonMeasurementInitiation RNSAP-ELEMENTARY-PROCEDURE ::= {
    INITIATING MESSAGE
                            CommonMeasurementInitiationRequest
    SUCCESSFUL OUTCOME
                            CommonMeasurementInitiationResponse
    UNSUCCESSFUL OUTCOME
                            CommonMeasurementInitiationFailure
                            { procedureCode id-commonMeasurementInitiation, ddMode common }
    PROCEDURE ID
    CRITICALITY
                            reject
```

```
}
commonMeasurementReporting RNSAP-ELEMENTARY-PROCEDURE ::= {
    INITIATING MESSAGE CommonMeasurementReport
    PROCEDURE ID
                        { procedureCode id-commonMeasurementReporting, ddMode common }
    CRITICALITY
                        ignore
commonMeasurementTermination RNSAP-ELEMENTARY-PROCEDURE ::= {
    INITIATING MESSAGE CommonMeasurementTerminationRequest
                        { procedureCode id-commonMeasurementTermination, ddMode common }
    PROCEDURE ID
    CRITICALITY
                    ignore
}
commonMeasurementFailure RNSAP-ELEMENTARY-PROCEDURE ::= {
    INITIATING MESSAGE CommonMeasurementFailureIndication
                        { procedureCode id-commonMeasurementFailure, ddMode common }
    PROCEDURE ID
    CRITICALITY
                    ignore
}
informationExchangeInitiation RNSAP-ELEMENTARY-PROCEDURE ::= {
    INITIATING MESSAGE
                            InformationExchangeInitiationRequest
                            InformationExchangeInitiationResponse
    SUCCESSFUL OUTCOME
                            InformationExchangeInitiationFailure
    UNSUCCESSFUL OUTCOME
                            { procedureCode id-informationExchangeInitiation, ddMode common }
    PROCEDURE ID
    CRITICALITY
                            reject
}
informationReporting RNSAP-ELEMENTARY-PROCEDURE ::= {
    INITIATING MESSAGE
                            InformationReport
    PROCEDURE ID
                            { procedureCode id-informationReporting, ddMode common }
    CRITICALITY
                            ignore
}
informationExchangeTermination RNSAP-ELEMENTARY-PROCEDURE ::= {
    INITIATING MESSAGE
                            InformationExchangeTerminationRequest
    PROCEDURE ID
                            { procedureCode id-informationExchangeTermination, ddMode common }
    CRITICALITY
                            ignore
informationExchangeFailure RNSAP-ELEMENTARY-PROCEDURE ::= {
                            InformationExchangeFailureIndication
    INITIATING MESSAGE
    PROCEDURE ID
                            { procedureCode id-informationExchangeFailure, ddMode common }
    CRITICALITY
                            ignore
}
privateMessage RNSAP-ELEMENTARY-PROCEDURE ::= {
    INITIATING MESSAGE PrivateMessage
                        { procedureCode id-privateMessage, ddMode common }
    PROCEDURE ID
    CRITICALITY
                    ignore
}
reset RNSAP-ELEMENTARY-PROCEDURE ::= {
    INITIATING MESSAGE
                            ResetRequest
```

```
SUCCESSFUL OUTCOME
                            ResetResponse
                            { procedureCode id-reset, ddMode common }
    PROCEDURE ID
    CRITICALITY
                            reject
}
radioLinkActivationFDD RNSAP-ELEMENTARY-PROCEDURE ::= {
    INITIATING MESSAGE
                            RadioLinkActivationCommandFDD
    PROCEDURE ID
                            { procedureCode id-radioLinkActivation, ddMode fdd }
    CRITICALITY
                            ignore
}
radioLinkActivationTDD RNSAP-ELEMENTARY-PROCEDURE ::= {
    INITIATING MESSAGE
                            RadioLinkActivationCommandTDD
    PROCEDURE ID
                            { procedureCode id-radioLinkActivation, ddMode tdd }
    CRITICALITY
                            ignore
}
gERANuplinkSignallingTransfer RNSAP-ELEMENTARY-PROCEDURE ::= {
    INITIATING MESSAGE GERANUplinkSignallingTransferIndication
    PROCEDURE ID
                        { procedureCode id-gERANuplinkSignallingTransfer, ddMode common }
    CRITICALITY
                    ignore
}
radioLinkParameterUpdateFDD RNSAP-ELEMENTARY-PROCEDURE ::= {
    INITIATING MESSAGE
                            RadioLinkParameterUpdateIndicationFDD
    PROCEDURE ID
                            { procedureCode id-radioLinkParameterUpdate, ddMode fdd }
    CRITICALITY
                            ignore
ļ
radioLinkParameterUpdateTDD RNSAP-ELEMENTARY-PROCEDURE ::=
    INITIATING MESSAGE
                            RadioLinkParameterUpdateIndicationTDD
    PROCEDURE ID
                            { procedureCode id-radioLinkParameterUpdate, ddMode tdd }
    CRITICALITY
                            ignore
}
uEMeasurementInitiation RNSAP-ELEMENTARY-PROCEDURE ::= {
    INITIATING MESSAGE UEMeasurementInitiationRequest
    SUCCESSFUL OUTCOME UEMeasurementInitiationResponse
    UNSUCCESSFUL OUTCOME
                            UEMeasurementInitiationFailure
    PROCEDURE ID
                        { procedureCode id-uEMeasurementInitiation, ddMode tdd }
    CRITICALITY
                    reject
uEMeasurementReporting RNSAP-ELEMENTARY-PROCEDURE ::= {
    INITIATING MESSAGE UEMeasurementReport
    PROCEDURE ID
                        { procedureCode id-uEMeasurementReporting, ddMode tdd }
    CRITICALITY
                    ignore
}
uEMeasurementTermination RNSAP-ELEMENTARY-PROCEDURE ::= {
    INITIATING MESSAGE UEMeasurementTerminationRequest
    PROCEDURE ID
                        { procedureCode id-uEMeasurementTermination, ddMode tdd }
    CRITICALITY
                    ignore
```

```
}
uEMeasurementFailure RNSAP-ELEMENTARY-PROCEDURE ::= {
    INITIATING MESSAGE UEMeasurementFailureIndication
    PROCEDURE ID
                        { procedureCode id-uEMeasurementFailure, ddMode tdd }
    CRITICALITY
                    ignore
}
iurInvokeTrace RNSAP-ELEMENTARY-PROCEDURE ::= {
    INITIATING MESSAGE IurInvokeTrace
    PROCEDURE ID
                        { procedureCode id-iurInvokeTrace, ddMode common }
    CRITICALITY
                        ignore
}
iurDeactivateTrace RNSAP-ELEMENTARY-PROCEDURE ::= {
    INITIATING MESSAGE IurDeactivateTrace
                        { procedureCode id-iurDeactivateTrace, ddMode common }
    PROCEDURE ID
    CRITICALITY
                        ignore
}
mBMSAttach RNSAP-ELEMENTARY-PROCEDURE ::= {
   INITIATING MESSAGE
                           MBMSAttachCommand
    PROCEDURE ID
                            { procedureCode id-mBMSAttach, ddMode common }
    CRITICALITY
                            ignore
}
mBMSDetach RNSAP-ELEMENTARY-PROCEDURE ::= {
    INITIATING MESSAGE
                           MBMSDetachCommand
                            { procedureCode id-mBMSDetach, ddMode common }
    PROCEDURE ID
    CRITICALITY
                            ignore
}
directInformationTransfer RNSAP-ELEMENTARY-PROCEDURE ::= {
                           DirectInformationTransfer
    INITIATING MESSAGE
                            { procedureCode id-directInformationTransfer, ddMode common }
   PROCEDURE ID
   CRITICALITY
                           ignore
}
```

END

PDU Definitions 9.3.3

******* _ _ -- PDU definitions for RNSAP. _ _ RNSAP-PDU-Contents { itu-t (0) identified-organization (4) etsi (0) mobileDomain (0) umts-Access (20) modules (3) rnsap (1) version1 (1) rnsap-PDU-Contents (1) }

392

DEFINITIONS AUTOMATIC TAGS ::= BEGIN ___ -- IE parameter types from other modules. _ _ ******** ____ IMPORTS Active-Pattern-Sequence-Information, Active-MBMS-Bearer-Service-ListFDD, Active-MBMS-Bearer-Service-ListFDD-PFL, Active-MBMS-Bearer-Service-ListTDD, Active-MBMS-Bearer-Service-ListTDD-PFL, AllocationRetentionPriority, AllowedQueuingTime, Allowed-Rate-Information, AlphaValue, AntennaColocationIndicator, BLER, SCTD-Indicator, BindingID, C-ID, C-RNTI, CCTrCH-ID, CFN, CGI, ClosedLoopModel-SupportIndicator, Closedlooptimingadjustmentmode, CN-CS-DomainIdentifier, CN-PS-DomainIdentifier, CNDomainType, Cause, CellCapabilityContainer-FDD, CellCapabilityContainer-TDD, CellCapabilityContainer-TDD-LCR, CellParameterID, CellPortionID, ChipOffset, CommonMeasurementAccuracy, CommonMeasurementType, CommonMeasurementValue, CommonMeasurementValueInformation, CommonTransportChannelResourcesInitialisationNotRequired, CongestionCause, CoverageIndicator, CriticalityDiagnostics, D-RNTI, D-RNTI-ReleaseIndication, DCH-FDD-Information, DCH-ID, DCH-Indicator-For-E-DCH-HSDPA-Operation,

DCH-InformationResponse, DCH-TDD-Information. DL-DPCH-SlotFormat. DL-TimeslotISCP, DL-Power. DL-PowerBalancing-Information, DL-PowerBalancing-ActivationIndicator, DL-PowerBalancing-UpdatedIndicator, DL-ReferencePowerInformation, DL-ScramblingCode, DL-Timeslot-Information, DL-TimeslotLCR-Information, DL-TimeSlot-ISCP-Info. DL-TimeSlot-ISCP-LCR-Information. DPC-Mode. DPC-Mode-Change-SupportIndicator, DPCH-ID, DL-DPCH-TimingAdjustment, DRXCycleLengthCoefficient, DedicatedMeasurementType, DedicatedMeasurementValue, DedicatedMeasurementValueInformation, DelayedActivation, DelayedActivationUpdate, DiversityControlField, DiversityMode, DSCH-FlowControlInformation, DSCH-FlowControlItem, DSCH-TDD-Information, DSCH-ID, DSCH-RNTI, EDCH-FDD-Information, EDCH-FDD-InformationResponse, EDCH-FDD-Information-To-Modify, EDCH-FDD-DL-ControlChannelInformation, EDCH-DDI-Value, EDCH-MACdFlow-ID, EDCH-MACdFlow-Specific-InfoList, EDCH-MACdFlows-To-Delete, EDCH-MACdFlows-Information, EDCH-RL-Indication, EDCH-Serving-RL, E-DCH-Serving-cell-change-informationResponse, EDPCH-Information-FDD, EDPCH-Information-RLReconfPrepare-FDD, EDPCH-Information-RLReconfRequest-FDD, E-DCH-FDD-Update-Information, E-DPCCH-PO, E-RGCH-2-IndexStepThreshold, E-RGCH-3-IndexStepThreshold, E-RNTI, E-TFCS-Information, E-TTI, SchedulingPriorityIndicator,

393

ETSI

Enhanced-PrimaryCPICH-EcNo, FACH-FlowControlInformation. FDD-DCHs-to-Modify. FDD-DL-ChannelisationCodeNumber, FDD-DL-CodeInformation. FDD-TPC-DownlinkStepSize, FirstRLS-Indicator, FNReportingIndicator, FrameHandlingPriority, FrameOffset, GA-AccessPointPosition, GA-Cell, GA-CellAdditionalShapes, HARO-Info-for-E-DCH, HCS-Prio, HSDSCH-Configured-Indicator, HSDSCH-FDD-Information, HSDSCH-FDD-Information-Response, HSDSCH-FDD-Update-Information, HSDSCH-TDD-Update-Information, HSDSCH-Information-to-Modify, HSDSCH-Information-to-Modify-Unsynchronised, HSDSCH-MACdFlow-ID, HSDSCH-MACdFlows-Information, HSDSCH-MACdFlows-to-Delete, HSDSCH-RNTI, HS-DSCH-serving-cell-change-information, HS-DSCH-serving-cell-change-informationResponse, HSDSCH-TDD-Information, HSDSCH-TDD-Information-Response, HS-SICH-ID, IMSI, InformationExchangeID, InformationReportCharacteristics, InformationType, Initial-DL-DPCH-TimingAdjustment-Allowed, InnerLoopDLPCStatus, Inter-Frequency-Cell-List, L3-Information, LimitedPowerIncrease, MaximumAllowedULTxPower, MaxNrDLPhysicalchannels, MaxNrDLPhysicalchannelsTS, MaxNrOfUL-DPCHs, MaxNrTimeslots, MaxNrULPhysicalchannels, MACes-Guaranteed-Bitrate, MaxNr-Retransmissions-EDCH, Max-Set-E-DPDCHs, MeasurementFilterCoefficient, MeasurementID, MeasurementRecoveryBehavior, MeasurementRecoveryReportingIndicator, MeasurementRecoverySupportIndicator,

MBMS-Bearer-Service-List, MidambleAllocationMode. MidambleShiftAndBurstType, MidambleShiftLCR, MinimumSpreadingFactor, MinUL-ChannelisationCodeLength, MultiplexingPosition, NeighbouringFDDCellMeasurementInformation, NeighbouringTDDCellMeasurementInformation, Neighbouring-GSM-CellInformation, Neighbouring-UMTS-CellInformation, NeighbouringTDDCellMeasurementInformationLCR, NrOfDLchannelisationcodes, PagingCause, PagingRecordType, PartialReportingIndicator, PayloadCRC-PresenceIndicator, PCCPCH-Power, PC-Preamble, Permanent-NAS-UE-Identity, Phase-Reference-Update-Indicator, PowerAdjustmentType, PowerOffset, PrimaryCCPCH-RSCP, PrimaryCPICH-EcNo, PrimaryCPICH-Power, Primary-CPICH-Usage-For-Channel-Estimation, PrimaryScramblingCode, PropagationDelay, ProvidedInformation, PunctureLimit, QE-Selector, RANAP-RelocationInformation, RB-Info, RL-ID, RL-Set-ID, RL-Specific-EDCH-Information, RNC-ID, RepetitionLength, RepetitionPeriod, ReportCharacteristics, Received-total-wide-band-power, RequestedDataValue, RequestedDataValueInformation, RL-Specific-DCH-Info, RxTimingDeviationForTA, S-RNTI, S-RNTI-Group, SCH-TimeSlot, SAI, SFN, Secondary-CCPCH-Info-TDD, Secondary-CPICH-Information, Secondary-CPICH-Information-Change,

Secondary-LCR-CCPCH-Info-TDD, SNA-Information, SpecialBurstScheduling, SSDT-SupportIndicator, STTD-SupportIndicator, AdjustmentPeriod, ScaledAdjustmentRatio, MaxAdjustmentStep, SRB-Delay, Support-8PSK, SyncCase, SynchronisationConfiguration, TDD-ChannelisationCode, TDD-DCHs-to-Modify, TDD-DL-Code-Information, TDD-DPCHOffset, TDD-PhysicalChannelOffset, TDD-TPC-DownlinkStepSize, TDD-ChannelisationCodeLCR, TDD-DL-Code-LCR-Information, TDD-UL-Code-Information, TDD-UL-Code-LCR-Information, TFCI-Coding, TFCI-Presence, TFCI-SignallingMode, TimeSlot, TimeSlotLCR, TimingAdvanceApplied, TMGI, TnlQos, TOAWE, TOAWS, TraceDepth, TraceRecordingSessionReference, TraceReference, TrafficClass, TransmitDiversityIndicator, TransportBearerID, TransportBearerRequestIndicator, TFCS, Transmission-Gap-Pattern-Sequence-Information, TransportFormatManagement, TransportFormatSet, TransportLayerAddress, TrCH-SrcStatisticsDescr, TSTD-Indicator, TSTD-Support-Indicator, UARFCN, UC-ID, UEIdentity, UEMeasurementType, UEMeasurementTimeslotInfoHCR, UEMeasurementTimeslotInfoLCR, UEMeasurementReportCharacteristics,

UEMeasurementParameterModAllow, UEMeasurementValueInformation. UE-State. UL-DPCCH-SlotFormat, UL-DPDCHIndicatorEDCH. UL-SIR, UL-FP-Mode, UL-PhysCH-SF-Variation, UL-ScramblingCode, UL-Timeslot-Information, UL-TimeslotLCR-Information, UL-TimeSlot-ISCP-Info, UL-TimeSlot-ISCP-LCR-Info, URA-ID. URA-Information, USCH-ID. USCH-Information, UL-Synchronisation-Parameters-LCR, TDD-DL-DPCH-TimeSlotFormat-LCR, TDD-UL-DPCH-TimeSlotFormat-LCR, MAChs-ResetIndicator, UL-TimingAdvanceCtrl-LCR, TDD-TPC-UplinkStepSize-LCR, PrimaryCCPCH-RSCP-Delta, SynchronisationIndicator FROM RNSAP-IEs PrivateIE-Container{}, ProtocolExtensionContainer{}, ProtocolIE-ContainerList{}, ProtocolIE-ContainerPair { }, ProtocolIE-ContainerPairList{}, ProtocollE-Container{}, ProtocolIE-Single-Container{}, RNSAP-PRIVATE-IES, RNSAP-PROTOCOL-EXTENSION, RNSAP-PROTOCOL-IES, RNSAP-PROTOCOL-IES-PAIR FROM RNSAP-Containers maxCellsMeas, maxNoOfDSCHs, maxNoOfUSCHs, maxNrOfCCTrCHs, maxNrOfDCHs, maxNrOfTS, maxNrOfDPCHs, maxNrOfDPCHsPerRL-1, maxNrOfInterfaces, maxNrOfRLs, maxNrOfRLSets, maxNrOfRLSets-1, maxNrOfRLs-1,

maxNrOfRLs-2,

maxNrOfULTs, maxNrOfDLTs. maxResetContext. maxResetContextGroup, maxNoOfDSCHsLCR. maxNoOfUSCHsLCR, maxNrOfCCTrCHsLCR, maxNrOfTsLCR, maxNrOfDLTsLCR, maxNrOfULTsLCR, maxNrOfDPCHsLCR, maxNrOfDPCHsLCRPerRL-1, maxNrOfLCRTDDNeighboursPerRNC, maxNrOfMeasNCell, maxNrOfMACdFlows, maxNrOfMACdPDUSize, maxNrOfEDCHMACdFlows, maxNrOfHSSICHs, maxNrOfHSSICHs-1, maxNrOfActiveMBMSServices, maxNrOfMBMSServices, maxNrofSigSegERGHICH-1, id-Active-MBMS-Bearer-ServiceFDD, id-Active-MBMS-Bearer-ServiceFDD-PFL, id-Active-MBMS-Bearer-ServiceTDD, id-Active-MBMS-Bearer-ServiceTDD-PFL, id-Active-Pattern-Sequence-Information, id-AdjustmentRatio, id-AllowedQueuingTime, id-AntennaColocationIndicator, id-BindingID, id-C-ID, id-C-RNTI, id-CFN, id-CFNReportingIndicator, id-CN-CS-DomainIdentifier, id-CN-PS-DomainIdentifier, id-Cause, id-CauseLevel-RL-AdditionFailureFDD, id-CauseLevel-RL-AdditionFailureTDD, id-CauseLevel-RL-ReconfFailure, id-CauseLevel-RL-SetupFailureFDD, id-CauseLevel-RL-SetupFailureTDD, id-CCTrCH-InformationItem-RL-FailureInd, id-CCTrCH-InformationItem-RL-RestoreInd, id-CellCapabilityContainer-FDD, id-CellCapabilityContainer-TDD, id-CellCapabilityContainer-TDD-LCR, id-CellPortionID, id-ClosedLoopModel-SupportIndicator, id-CNOriginatedPage-PagingRgst,

id-CommonMeasurementAccuracy,

id-CommonMeasurementObjectType-CM-Rprt,

id-CommonMeasurementObjectType-CM-Rqst, id-CommonMeasurementObjectType-CM-Rsp. id-CommonMeasurementType. id-CommonTransportChannelResourcesInitialisationNotRequired, id-CongestionCause. id-CoverageIndicator, id-CriticalityDiagnostics, id-D-RNTI, id-D-RNTI-ReleaseIndication. id-DCHs-to-Add-FDD, id-DCHs-to-Add-TDD, id-DCH-DeleteList-RL-ReconfPrepFDD, id-DCH-DeleteList-RL-ReconfPrepTDD, id-DCH-DeleteList-RL-ReconfRqstFDD, id-DCH-DeleteList-RL-ReconfRqstTDD, id-DCH-FDD-Information. id-DCH-TDD-Information, id-DCH-Indicator-For-E-DCH-HSDPA-Operation, id-FDD-DCHs-to-Modify, id-TDD-DCHs-to-Modify, id-DCH-InformationResponse, id-DCH-Rate-InformationItem-RL-CongestInd, id-DL-CCTrCH-InformationAddItem-RL-ReconfPrepTDD, id-DL-CCTrCH-InformationDeleteItem-RL-ReconfPrepTDD, id-DL-CCTrCH-InformationModifyItem-RL-ReconfPrepTDD, id-DL-CCTrCH-InformationListIE-RL-ReconfReadyTDD, id-DL-CCTrCH-InformationModifyItem-RL-ReconfRqstTDD, id-DL-CCTrCH-InformationDeleteItem-RL-ReconfRqstTDD, id-DL-CCTrCH-InformationItem-RL-SetupRqstTDD, id-DL-CCTrCH-InformationListIE-PhyChReconfRqstTDD, id-DL-CCTrCH-InformationListIE-RL-AdditionRspTDD, id-DL-CCTrCH-InformationListIE-RL-SetupRspTDD, id-DL-CCTrCH-InformationAddList-RL-ReconfPrepTDD, id-DL-CCTrCH-InformationDeleteList-RL-ReconfPrepTDD, id-DL-CCTrCH-InformationModifyList-RL-ReconfPrepTDD, id-DL-CCTrCH-InformationDeleteList-RL-ReconfRqstTDD, id-DL-CCTrCH-InformationModifyList-RL-ReconfRqstTDD, id-DL-CCTrCH-InformationList-RL-SetupRgstTDD, id-FDD-DL-CodeInformation, id-DL-DPCH-Information-RL-ReconfPrepFDD, id-DL-DPCH-Information-RL-SetupRqstFDD, id-DL-DPCH-Information-RL-ReconfRgstFDD, id-DL-DPCH-InformationItem-PhyChReconfRqstTDD, id-DL-DPCH-InformationItem-RL-AdditionRspTDD, id-DL-DPCH-InformationItem-RL-SetupRspTDD, id-DL-DPCH-InformationAddListIE-RL-ReconfReadyTDD, id-DL-DPCH-InformationDeleteListIE-RL-ReconfReadyTDD, id-DL-DPCH-InformationModifyListIE-RL-ReconfReadyTDD, id-DL-DPCH-TimingAdjustment, id-DL-DPCH-Power-Information-RL-ReconfPrepFDD, id-DL-Physical-Channel-Information-RL-SetupRqstTDD, id-DL-PowerBalancing-Information, id-DL-PowerBalancing-ActivationIndicator, id-DL-PowerBalancing-UpdatedIndicator,

id-DL-ReferencePowerInformation, id-DLReferencePower. id-DLReferencePowerList-DL-PC-Rast. id-DL-ReferencePowerInformation-DL-PC-Rgst, id-DRXCycleLengthCoefficient, id-DedicatedMeasurementObjectType-DM-Fail, id-DedicatedMeasurementObjectType-DM-Fail-Ind, id-DedicatedMeasurementObjectType-DM-Rprt, id-DedicatedMeasurementObjectType-DM-Rqst, id-DedicatedMeasurementObjectType-DM-Rsp, id-DedicatedMeasurementType, id-DelayedActivation, id-DelayedActivationList-RL-ActivationCmdFDD, id-DelayedActivationList-RL-ActivationCmdTDD, id-DelayedActivationInformation-RL-ActivationCmdFDD, id-DelayedActivationInformation-RL-ActivationCmdTDD, id-DPC-Mode, id-DPC-Mode-Change-SupportIndicator, id-DSCHs-to-Add-TDD, id-DSCH-DeleteList-RL-ReconfPrepTDD, id-DSCH-InformationListIE-RL-AdditionRspTDD, id-DSCH-InformationListIEs-RL-SetupRspTDD, id-DSCH-TDD-Information, id-DSCH-ModifyList-RL-ReconfPrepTDD, id-DSCH-RNTI, id-DSCHToBeAddedOrModifiedList-RL-ReconfReadyTDD, id-EDPCH-Information, id-EDCH-RL-Indication, id-EDCH-FDD-Information, id-Serving-EDCHRL-Id, id-EDCH-FDD-DL-ControlChannelInformation, id-EDCH-FDD-InformationResponse, id-E-DCH-FDD-Update-Information, id-EDCH-MACdFlows-To-Add, id-EDCH-FDD-Information-To-Modify, id-EDCH-MACdFlows-To-Delete, id-EDPCH-Information-RLReconfRequest-FDD, id-EDPCH-Information-RLAdditionReg-FDD, id-EDCH-MacdFlowSpecificInformationList-RL-PreemptRequiredInd, id-EDCH-MacdFlowSpecificInformationItem-RL-PreemptRequiredInd, id-EDCH-MacdFlowSpecificInformationList-RL-CongestInd, id-EDCH-MacdFlowSpecificInformationItem-RL-CongestInd, id-Serving-cell-change-CFN, id-E-DCH-Serving-cell-change-informationResponse, id-Enhanced-PrimaryCPICH-EcNo, id-FACH-InfoForUESelectedS-CCPCH-CTCH-ResourceRspFDD, id-FACH-InfoForUESelectedS-CCPCH-CTCH-ResourceRspTDD, id-F-DPCH-Information-RL-ReconfPrepFDD, id-F-DPCH-Information-RL-SetupRqstFDD, id-GA-Cell, id-GA-CellAdditionalShapes, id-GSM-Cell-InfEx-Rqst, id-HCS-Prio, id-HSDSCH-Configured-Indicator,

id-IMSI,

id-HSDSCH-FDD-Information, id-HSDSCH-FDD-Information-Response, id-HSDSCH-FDD-Update-Information. id-HSDSCH-TDD-Update-Information, id-HSDSCH-Information-to-Modify, id-HSDSCH-Information-to-Modify-Unsynchronised, id-HSDSCH-MACdFlows-to-Add, id-HSDSCH-MACdFlows-to-Delete, id-HSDSCHMacdFlowSpecificInformationList-RL-PreemptRequiredInd, id-HSDSCHMacdFlowSpecificInformationItem-RL-PreemptRequiredInd, id-HSDSCH-RNTI, id-HS-DSCH-serving-cell-change-information, id-HS-DSCH-serving-cell-change-informationResponse, id-HSDSCH-TDD-Information. id-HSDSCH-TDD-Information-Response, id-HSPDSCH-RL-ID, id-HSPDSCH-Timeslot-InformationList-PhyChReconfRgstTDD, id-HSPDSCH-Timeslot-InformationListLCR-PhyChReconfRqstTDD, id-HSSICH-Info-DM-Rprt, id-HSSICH-Info-DM-Rgst, id-HSSICH-Info-DM, id-InformationExchangeID, id-InformationExchangeObjectType-InfEx-Rprt, id-InformationExchangeObjectType-InfEx-Rqst, id-InformationExchangeObjectType-InfEx-Rsp, id-InformationReportCharacteristics, id-InformationType, id-Initial-DL-DPCH-TimingAdjustment, id-Initial-DL-DPCH-TimingAdjustment-Allowed, id-InnerLoopDLPCStatus, id-InterfacesToTraceItem,

id-Inter-Frequency-Cell-List, id-L3-Information, id-AdjustmentPeriod, id-ListOfInterfacesToTrace, id-MaxAdjustmentStep, id-MBMS-Bearer-Service-List, id-MBMS-Bearer-Service-List-InfEx-Rsp, id-MeasurementFilterCoefficient, id-MeasurementID, id-MeasurementRecoveryBehavior, id-MeasurementRecoveryReportingIndicator, id-MeasurementRecoverySupportIndicator, id-Multiple-RL-InformationResponse-RL-ReconfReadvTDD, id-NACC-Related-Data, id-Old-URA-ID, id-PagingArea-PagingRqst, id-PartialReportingIndicator, id-PDSCH-RL-ID, id-Permanent-NAS-UE-Identity, id-Phase-Reference-Update-Indicator,

id-PrimCCPCH-RSCP-DL-PC-RqstTDD, id-Primary-CPICH-Usage-For-Channel-Estimation, id-PropagationDelay. id-ProvidedInformation. id-RANAP-RelocationInformation. id-ResetIndicator, id-EDCH-RLSet-Id, id-RL-Information-PhyChReconfRgstFDD, id-RL-Information-PhyChReconfRqstTDD, id-RL-Information-RL-AdditionRgstFDD, id-RL-Information-RL-AdditionRqstTDD, id-RL-Information-RL-DeletionRgst, id-RL-Information-RL-FailureInd. id-RL-Information-RL-ReconfPrepFDD. id-RL-Information-RL-ReconfPrepTDD, id-RL-Information-RL-RestoreInd, id-RL-Information-RL-SetupRqstFDD, id-RL-Information-RL-SetupRgstTDD, id-RL-InformationItem-RL-CongestInd, id-RL-InformationItem-DM-Rprt, id-RL-InformationItem-DM-Rgst, id-RL-InformationItem-DM-Rsp, id-RL-InformationItem-RL-PreemptRequiredInd, id-RL-InformationItem-RL-SetupRgstFDD, id-RL-InformationList-RL-CongestInd, id-RL-InformationList-RL-AdditionRgstFDD, id-RL-InformationList-RL-DeletionRgst, id-RL-InformationList-RL-PreemptRequiredInd, id-RL-InformationList-RL-ReconfPrepFDD, id-RL-InformationResponse-RL-AdditionRspTDD, id-RL-InformationResponse-RL-ReconfReadyTDD, id-RL-InformationResponse-RL-ReconfRspTDD, id-RL-InformationResponse-RL-SetupRspTDD, id-RL-InformationResponseItem-RL-AdditionRspFDD, id-RL-InformationResponseItem-RL-ReconfReadvFDD, id-RL-InformationResponseItem-RL-ReconfRspFDD, id-RL-InformationResponseItem-RL-SetupRspFDD, id-RL-InformationResponseList-RL-AdditionRspFDD, id-RL-InformationResponseList-RL-ReconfReadyFDD, id-RL-InformationResponseList-RL-ReconfRspFDD, id-RL-InformationResponseList-RL-SetupRspFDD, id-RL-ParameterUpdateIndicationFDD-RL-Information-Item, id-RL-ParameterUpdateIndicationFDD-RL-InformationList, id-RL-ReconfigurationFailure-RL-ReconfFail, id-RL-ReconfigurationReguestFDD-RL-InformationList, id-RL-ReconfigurationReguestFDD-RL-Information-IEs, id-RL-ReconfigurationRequestTDD-RL-Information, id-RL-ReconfigurationResponseTDD-RL-Information, id-RL-Specific-DCH-Info, id-RL-Specific-EDCH-Information, id-RL-Set-InformationItem-DM-Rprt, id-RL-Set-InformationItem-DM-Rqst, id-RL-Set-InformationItem-DM-Rsp, id-RL-Set-Information-RL-FailureInd.

id-RL-Set-Information-RL-RestoreInd, id-RL-Set-Successful-InformationItem-DM-Fail. id-RL-Set-Unsuccessful-InformationItem-DM-Fail. id-RL-Set-Unsuccessful-InformationItem-DM-Fail-Ind, id-RL-Successful-InformationItem-DM-Fail. id-RL-Unsuccessful-InformationItem-DM-Fail. id-RL-Unsuccessful-InformationItem-DM-Fail-Ind, id-ReportCharacteristics, id-Reporting-Object-RL-FailureInd, id-Reporting-Object-RL-RestoreInd, id-RNC-ID, id-RxTimingDeviationForTA, id-S-RNTI. id-SAI. id-Secondary-CPICH-Information, id-Secondary-CPICH-Information-Change, id-SFN, id-SFNReportingIndicator, id-SNA-Information, id-SRNC-ID, id-STTD-SupportIndicator, id-SuccessfulRL-InformationResponse-RL-AdditionFailureFDD, id-SuccessfulRL-InformationResponse-RL-SetupFailureFDD, id-TDD-maxNrDLPhysicalchannels, id-TDD-Support-8PSK, id-timeSlot-ISCP, id-TimeSlot-RL-SetupRspTDD, id-TnlOos, id-TraceDepth, id-TraceRecordingSessionReference, id-TraceReference, id-TransportBearerID, id-TransportBearerRequestIndicator, id-TransportLayerAddress, id-UC-ID, id-ContextInfoItem-Reset, id-ContextGroupInfoItem-Reset, id-Transmission-Gap-Pattern-Sequence-Information, id-UEIdentity, id-UEMeasurementType, id-UEMeasurementTimeslotInfoHCR, id-UEMeasurementTimeslotInfoLCR, id-UEMeasurementReportCharacteristics, id-UEMeasurementParameterModAllow, id-UEMeasurementValueInformation, id-UE-State, id-UL-CCTrCH-AddInformation-RL-ReconfPrepTDD, id-UL-CCTrCH-DeleteInformation-RL-ReconfPrepTDD, id-UL-CCTrCH-ModifyInformation-RL-ReconfPrepTDD, id-UL-CCTrCH-InformationDeleteItem-RL-ReconfRqstTDD, id-UL-CCTrCH-InformationModifyItem-RL-ReconfRqstTDD, id-UL-CCTrCH-InformationAddList-RL-ReconfPrepTDD, id-UL-CCTrCH-InformationDeleteList-RL-ReconfPrepTDD, id-UL-CCTrCH-InformationModifyList-RL-ReconfPrepTDD,

id-UL-CCTrCH-InformationDeleteList-RL-ReconfRqstTDD,

id-UL-CCTrCH-InformationModifyList-RL-ReconfRgstTDD. id-UL-CCTrCH-InformationItem-RL-SetupRgstTDD. id-UL-CCTrCH-InformationList-RL-SetupRqstTDD, id-UL-CCTrCH-InformationListIE-PhyChReconfRgstTDD. id-UL-CCTrCH-InformationListIE-RL-AdditionRspTDD, id-UL-CCTrCH-InformationListIE-RL-ReconfReadvTDD, id-UL-CCTrCH-InformationListIE-RL-SetupRspTDD, id-UL-DPCH-Information-RL-ReconfPrepFDD, id-UL-DPCH-Information-RL-ReconfRgstFDD, id-UL-DPCH-Information-RL-SetupRqstFDD, id-UL-DPDCHIndicatorEDCH, id-UL-DPCH-InformationItem-PhyChReconfRgstTDD, id-UL-DPCH-InformationItem-RL-AdditionRspTDD. id-UL-DPCH-InformationItem-RL-SetupRspTDD, id-UL-DPCH-InformationAddListIE-RL-ReconfReadyTDD, id-UL-DPCH-InformationDeleteListIE-RL-ReconfReadyTDD, id-UL-DPCH-InformationModifyListIE-RL-ReconfReadyTDD, id-UL-Physical-Channel-Information-RL-SetupRqstTDD, id-UL-SIRTarget, id-URA-ID, id-URA-Information, id-UnsuccessfulRL-InformationResponse-RL-AdditionFailureFDD, id-UnsuccessfulRL-InformationResponse-RL-AdditionFailureTDD, id-UnsuccessfulRL-InformationResponse-RL-SetupFailureFDD, id-UnsuccessfulRL-InformationResponse-RL-SetupFailureTDD. id-USCHs-to-Add, id-USCH-DeleteList-RL-ReconfPrepTDD, id-USCH-InformationListIE-RL-AdditionRspTDD, id-USCH-InformationListIEs-RL-SetupRspTDD, id-USCH-Information, id-USCH-ModifyList-RL-ReconfPrepTDD, id-USCHToBeAddedOrModifiedList-RL-ReconfReadvTDD, id-DL-Timeslot-ISCP-LCR-Information-RL-SetupRqstTDD, id-RL-LCR-InformationResponse-RL-SetupRspTDD, id-UL-CCTrCH-LCR-InformationListIE-RL-SetupRspTDD, id-UL-DPCH-LCR-InformationItem-RL-SetupRspTDD, id-DL-CCTrCH-LCR-InformationListIE-RL-SetupRspTDD, id-DL-DPCH-LCR-InformationItem-RL-SetupRspTDD, id-DSCH-LCR-InformationListIEs-RL-SetupRspTDD, id-USCH-LCR-InformationListIEs-RL-SetupRspTDD, id-DL-Timeslot-ISCP-LCR-Information-RL-AdditionRgstTDD, id-RL-LCR-InformationResponse-RL-AdditionRspTDD, id-UL-CCTrCH-LCR-InformationListIE-RL-AdditionRspTDD, id-UL-DPCH-LCR-InformationItem-RL-AdditionRspTDD, id-DL-CCTrCH-LCR-InformationListIE-RL-AdditionRspTDD, id-DL-DPCH-LCR-InformationItem-RL-AdditionRspTDD, id-DSCH-LCR-InformationListIEs-RL-AdditionRspTDD, id-USCH-LCR-InformationListIEs-RL-AdditionRspTDD, id-UL-DPCH-LCR-InformationAddListIE-RL-ReconfReadyTDD, id-UL-Timeslot-LCR-InformationModifyList-RL-ReconfReadyTDD, id-DL-DPCH-LCR-InformationAddListIE-RL-ReconfReadyTDD,

id-DL-Timeslot-LCR-InformationModifyList-RL-ReconfReadyTDD, id-UL-Timeslot-LCR-InformationList-PhyChReconfRgstTDD,

protocolExtensions

. . .

id-DL-Timeslot-LCR-InformationList-PhyChReconfRqstTDD, id-timeSlot-ISCP-LCR-List-DL-PC-Rgst-TDD. id-TSTD-Support-Indicator-RL-SetupRostTDD. id-PrimaryCCPCH-RSCP-RL-ReconfPrepTDD, id-DL-TimeSlot-ISCP-Info-RL-ReconfPrepTDD, id-DL-Timeslot-ISCP-LCR-Information-RL-ReconfPrepTDD, id-neighbouringTDDCellMeasurementInformationLCR, id-UL-SIR-Target-CCTrCH-InformationItem-RL-SetupRspTDD, id-UL-SIR-Target-CCTrCH-LCR-InformationItem-RL-SetupRspTDD, id-TrafficClass, id-UL-Synchronisation-Parameters-LCR, id-TDD-DL-DPCH-TimeSlotFormatModifyItem-LCR-RL-ReconfReadyTDD, id-TDD-UL-DPCH-TimeSlotFormatModifyItem-LCR-RL-ReconfReadyTDD, id-MAChs-ResetIndicator. id-UL-TimingAdvanceCtrl-LCR, id-CCTrCH-Maximum-DL-Power-RL-SetupRspTDD, id-CCTrCH-Minimum-DL-Power-RL-SetupRspTDD, id-CCTrCH-Maximum-DL-Power-RL-AdditionRspTDD, id-CCTrCH-Minimum-DL-Power-RL-AdditionRspTDD, id-CCTrCH-Maximum-DL-Power-RL-ReconfReadyTDD, id-CCTrCH-Minimum-DL-Power-RL-ReconfReadvTDD, id-Maximum-DL-Power-TimeslotLCR-InformationModifyItem-RL-ReconfReadyTDD, id-Minimum-DL-Power-TimeslotLCR-InformationModifyItem-RL-ReconfReadyTDD, id-DL-CCTrCH-InformationList-RL-ReconfRspTDD, id-DL-DPCH-InformationModifyItem-LCR-RL-ReconfRspTDD, id-TDD-TPC-UplinkStepSize-LCR-RL-SetupRqstTDD, id-UL-CCTrCH-InformationList-RL-AdditionRqstTDD, id-UL-CCTrCH-InformationItem-RL-AdditionRqstTDD, id-DL-CCTrCH-InformationList-RL-AdditionRqstTDD, id-DL-CCTrCH-InformationItem-RL-AdditionRqstTDD, id-TDD-TPC-UplinkStepSize-InformationAdd-LCR-RL-ReconfPrepTDD, id-TDD-TPC-UplinkStepSize-InformationModify-LCR-RL-ReconfPrepTDD, id-TDD-TPC-DownlinkStepSize-InformationAdd-RL-ReconfPrepTDD, id-TDD-TPC-DownlinkStepSize-InformationModify-RL-ReconfPrepTDD, id-PrimaryCCPCH-RSCP-Delta, id-multiple-DedicatedMeasurementValueList-TDD-DM-Rsp, id-multiple-DedicatedMeasurementValueList-LCR-TDD-DM-Rsp, id-SynchronisationIndicator, id-secondary-LCR-CCPCH-Info-TDD, id-multiple-HSSICHMeasurementValueList-TDD-DM-Rsp FROM RNSAP-Constants; _ _ -- RADIO LINK SETUP REQUEST FDD RadioLinkSetupRequestFDD ::= SEQUENCE { ProtocolIE-Container {{RadioLinkSetupRequestFDD-IEs}}, protocolIEs

OPTIONAL,

ProtocolExtensionContainer {{RadioLinkSetupRequestFDD-Extensions}}

```
RadioLinkSetupRequestFDD-IEs RNSAP-PROTOCOL-IES ::= {
      ID id-SRNC-ID
                                    CRITICALITY reject TYPE RNC-ID
                                                                                         PRESENCE mandatory }
      ID id-S-RNTI
                                    CRITICALITY reject TYPE S-RNTI
                                                                                         PRESENCE mandatory }
      ID id-D-RNTI
                                    CRITICALITY reject TYPE D-RNTI
                                                                                     PRESENCE optional
      ID id-AllowedOueuingTime
                                        CRITICALITY reject TYPE AllowedOueuingTime
                                                                                                 PRESENCE optional } |
      ID id-UL-DPCH-Information-RL-SetupRqstFDD CRITICALITY reject TYPE UL-DPCH-Information-RL-SetupRqstFDD
                                                                                                                 PRESENCE mandatory
      ID id-DL-DPCH-Information-RL-SetupRgstFDD CRITICALITY reject TYPE DL-DPCH-Information-RL-SetupRgstFDD
                                                                                                                 PRESENCE optional }
      ID id-DCH-FDD-Information
                                    CRITICALITY reject TYPE DCH-FDD-Information
                                                                                        PRESENCE mandatory }
      ID id-RL-Information-RL-SetupRgstFDD
                                                CRITICALITY notify TYPE RL-InformationList-RL-SetupRgstFDD
                                                                                                                 PRESENCE mandatory
     ID id-Transmission-Gap-Pattern-Sequence-Information
                                                                CRITICALITY reject TYPE Transmission-Gap-Pattern-Sequence-Information
                                                                                                                                          PRESENCE
    optional }
    { ID id-Active-Pattern-Sequence-Information CRITICALITY reject TYPE Active-Pattern-Sequence-Information PRESENCE optional },
    . . .
UL-DPCH-Information-RL-SetupRqstFDD ::= SEQUENCE
    ul-ScramblingCode
                                    UL-ScramblingCode,
   minUL-ChannelisationCodeLength
                                            MinUL-ChannelisationCodeLength,
    maxNrOfUL-DPCHs
                                    MaxNrOfUL-DPCHs
                                                            OPTIONAL
    -- This IE shall be present if minUL-ChannelisationCodeLength equals to 4 -- ,
    ul-PunctureLimit
                                    PunctureLimit,
    ul-TFCS
                                    TECS.
    ul-DPCCH-SlotFormat
                                    UL-DPCCH-SlotFormat,
    ul-SIRTarget
                                    UL-SIR
                                                    OPTIONAL,
    diversityMode
                                    DiversityMode,
    not-Used-sSDT-CellIdLength
                                    NULL
                                                    OPTIONAL,
    not-Used-s-FieldLength
                                    NULL
                                                    OPTIONAL,
    iE-Extensions
                                    ProtocolExtensionContainer { {UL-DPCH-Information-RL-SetupRgstFDD-ExtIEs} } OPTIONAL,
    . . .
UL-DPCH-Information-RL-SetupRqstFDD-Extles RNSAP-PROTOCOL-EXTENSION ::=
     ID id-DPC-Mode
                                    CRITICALITY reject
                                                            EXTENSION DPC-Mode
                                                                                            PRESENCE optional }
     ID id-UL-DPDCHIndicatorEDCH CRITICALITY reject
                                                            EXTENSION UL-DPDCHIndicatorEDCH PRESENCE conditional },
    -- This IE shall be present if E-DPCH Information IE is present.
    . . .
}
DL-DPCH-Information-RL-SetupRqstFDD ::= SEQUENCE
    + FCS
                                    TFCS,
    dl-DPCH-SlotFormat
                                    DL-DPCH-SlotFormat.
    nrOfDLchannelisationcodes
                                    NrOfDLchannelisationcodes,
    tFCI-SignallingMode
                                    TFCI-SignallingMode,
    tFCI-Presence
                                    TFCI-Presence
                                                            OPTIONAL
    -- This IE shall be present if DL DPCH Slot Format IE is equal to any of the values from 12 to 16 --.
    multiplexingPosition
                                        MultiplexingPosition,
    powerOffsetInformation
                                        PowerOffsetInformation-RL-SetupRqstFDD,
    fdd-dl-TPC-DownlinkStepSize
                                    FDD-TPC-DownlinkStepSize,
    limitedPowerIncrease
                                    LimitedPowerIncrease,
    innerLoopDLPCStatus
                                    InnerLoopDLPCStatus,
    iE-Extensions
                                    ProtocolExtensionContainer { {DL-DPCH-Information-RL-SetupRgstFDD-ExtIEs} } OPTIONAL,
    . . .
```

```
DL-DPCH-Information-RL-SetupRgstFDD-ExtIEs RNSAP-PROTOCOL-EXTENSION ::= {
    . . .
PowerOffsetInformation-RL-SetupRgstFDD ::= SEQUENCE {
                                       PowerOffset,
       pol-ForTFCI-Bits
       po2-ForTPC-Bits
                                       PowerOffset,
       po3-ForPilotBits
                                       PowerOffset.
                                       ProtocolExtensionContainer { { PowerOffsetInformation-RL-SetupRqstFDD-ExtIEs } } OPTIONAL,
       iE-Extensions
       . . .
PowerOffsetInformation-RL-SetupRgstFDD-ExtIEs RNSAP-PROTOCOL-EXTENSION ::= {
    . . .
RL-InformationList-RL-SetupRqstFDD
                                           ::= SEQUENCE (SIZE (1..maxNrOfRLs)) OF Protocolle-Single-Container { {RL-InformationItemIEs-RL-
SetupRqstFDD} }
RL-InformationItemIEs-RL-SetupRqstFDD RNSAP-PROTOCOL-IES ::= {
    { ID id-RL-InformationItem-RL-SetupRqstFDD CRITICALITY notify TYPE RL-InformationItem-RL-SetupRqstFDD
                                                                                                              PRESENCE mandatory }
RL-InformationItem-RL-SetupRqstFDD ::= SEQUENCE {
   rL-ID
                                   RL-ID.
   C-TD
                                   C-ID,
    firstRLS-indicator
                                   FirstRLS-Indicator,
    frameOffset
                                   FrameOffset,
                                   ChipOffset,
    chipOffset
   propagationDelay
                                   PropagationDelay
                                                           OPTIONAL,
   diversityControlField
                                   DiversityControlField
                                                              OPTIONAL
    -- This IE shall be present if the RL is not the first one in the RL-InformationList-RL-SetupRqstFDD --,
   dl-InitialTX-Power
                                   DL-Power
                                                      OPTIONAL,
   primaryCPICH-EcNo
                                   PrimaryCPICH-EcNo
                                                              OPTIONAL,
   not-Used-sSDT-CellID
                                   NULL
                                                  OPTIONAL,
    transmitDiversityIndicator
                                   TransmitDiversityIndicator
                                                                  OPTIONAL,
    -- This IE shall be present unless Diversity Mode IE in UL DPCH Information group is "none"
                                   ProtocolExtensionContainer { {RL-InformationItem-RL-SetupRgstFDD-ExtIEs} } OPTIONAL,
   iE-Extensions
    . . .
RL-InformationItem-RL-SetupRqstFDD-ExtIEs RNSAP-PROTOCOL-EXTENSION ::= {
     ID id-Enhanced-PrimaryCPICH-EcNo CRITICALITY ignore EXTENSION Enhanced-PrimaryCPICH-EcNo PRESENCE optional }
     ID id-RL-Specific-DCH-Info
                                      CRITICALITY ignore EXTENSION RL-Specific-DCH-Info PRESENCE optional }
     ID id-DelayedActivation
ID id-CellPortionID
                                       CRITICALITY reject EXTENSION DelayedActivation
                                                                                               PRESENCE optional }
                                       CRITICALITY ignore EXTENSION CellPortionID
                                                                                               PRESENCE optional }
     ID id-RL-Specific-EDCH-Information
                                                  CRITICALITY reject EXTENSION RL-Specific-EDCH-Information
                                                                                                                       PRESENCE optional }
     ID id-EDCH-RL-Indication
                                                  CRITICALITY reject
                                                                          EXTENSION EDCH-RL-Indication
                                                                                                                       PRESENCE optional },
    . . .
}
RadioLinkSetupRequestFDD-Extensions RNSAP-PROTOCOL-EXTENSION ::= {
    { ID id-Permanent-NAS-UE-Identity
                                                    CRITICALITY ignore EXTENSION Permanent-NAS-UE-Identity
                                                                                                                             PRESENCE optional }
```

```
ID id-DL-PowerBalancing-Information
                                                      CRITICALITY ignore EXTENSION DL-PowerBalancing-Information
                                                                                                                          PRESENCE optional } |
     ID id-HSDSCH-FDD-Information
                                                      CRITICALITY reject EXTENSION HSDSCH-FDD-Information
                                                                                                                          PRESENCE optional }|
     ID id-HSPDSCH-RL-ID
                                                      CRITICALITY reject EXTENSION RL-ID
                                                                                                                          PRESENCE conditional
}|
    -- This IE shall be present if HS-DSCH Information IE is present.
    { ID id-MBMS-Bearer-Service-List
                                                  CRITICALITY notify EXTENSION MBMS-Bearer-Service-List
                                                                                                                     PRESENCE optional }|
     ID id-EDPCH-Information
                                                                                                                     PRESENCE optional }
                                                  CRITICALITY reject
                                                                         EXTENSION EDPCH-Information-FDD
    { ID id-EDCH-FDD-Information
                                                  CRITICALITY reject
                                                                         EXTENSION EDCH-FDD-Information
                                                                                                                     PRESENCE conditional }|
    -- This IE is present if E-DPCH Information IE is present.
    { ID id-Serving-EDCHRL-Id
                                                  CRITICALITY reject
                                                                         EXTENSION EDCH-Serving-RL
                                                                                                                                PRESENCE
optional }|
    -- This IE is present if E-DCHInformation IE is present.
     ID id-F-DPCH-Information-RL-SetupRqstFDD
                                                  CRITICALITY reject EXTENSION F-DPCH-Information-RL-SetupRqstFDD
                                                                                                                     PRESENCE optional }|
     ID id-Initial-DL-DPCH-TimingAdjustment-Allowed
                                                     CRITICALITY ignore EXTENSION Initial-DL-DPCH-TimingAdjustment-Allowed PRESENCE optional }
     ID id-DCH-Indicator-For-E-DCH-HSDPA-Operation
                                                     CRITICALITY reject EXTENSION DCH-Indicator-For-E-DCH-HSDPA-Operation
           PRESENCE optional },
    . . .
F-DPCH-Information-RL-SetupRqstFDD ::= SEQUENCE {
   powerOffsetInformation
                                  PowerOffsetInformation-F-DPCH-RL-SetupRqstFDD,
    fdd-dl-TPC-DownlinkStepSize
                                  FDD-TPC-DownlinkStepSize,
   limitedPowerIncrease
                                  LimitedPowerIncrease,
   innerLoopDLPCStatus
                                  InnerLoopDLPCStatus,
   iE-Extensions
                                  ProtocolExtensionContainer { { F-DPCH-Information-RL-SetupRqstFDD-ExtIEs} }
                                                                                                                          OPTIONAL,
    . . .
F-DPCH-Information-RL-SetupRqstFDD-ExtIEs RNSAP-PROTOCOL-EXTENSION ::= {
    . . .
PowerOffsetInformation-F-DPCH-RL-SetupRqstFDD ::= SEQUENCE {
   po2-ForTPC-Bits
                                  PowerOffset,
   iE-Extensions
                                  ProtocolExtensionContainer { { PowerOffsetInformation-F-DPCH-RL-SetupRqstFDD-ExtIEs } }
                                                                                                                          OPTIONAL,
    . . .
PowerOffsetInformation-F-DPCH-RL-SetupRqstFDD-ExtIEs RNSAP-PROTOCOL-EXTENSION ::= {
    . . .
     -- RADIO LINK SETUP REQUEST TDD
  RadioLinkSetupRequestTDD ::= SEQUENCE {
                                                             {{RadioLinkSetupRequestTDD-IEs}},
   protocolIEs
                                  ProtocolIE-Container
   protocolExtensions
                                  ProtocolExtensionContainer {{RadioLinkSetupRequestTDD-Extensions}}
                                                                                                                    OPTIONAL,
    . . .
```

```
RadioLinkSetupRequestTDD-IEs RNSAP-PROTOCOL-IES ::= {
     ID id-SRNC-ID
                                                        CRITICALITY reject TYPE RNC-ID
                                                                                                                             PRESENCE mandatory }
     ID id-S-RNTI
                                                        CRITICALITY reject TYPE S-RNTI
                                                                                                                             PRESENCE mandatory }
     ID id-D-RNTI
                                                        CRITICALITY reject TYPE D-RNTI
                                                                                                                             PRESENCE optional }
     ID id-UL-Physical-Channel-Information-RL-SetupRqstTDD CRITICALITY reject TYPE UL-Physical-Channel-Information-RL-SetupRqstTDD
                                                                                                                                         PRESENCE
mandatory } |
    { ID id-DL-Physical-Channel-Information-RL-SetupRqstTDD CRITICALITY reject TYPE DL-Physical-Channel-Information-RL-SetupRqstTDD
                                                                                                                                         PRESENCE
mandatory } |
     ID id-AllowedOueuingTime
                                                        CRITICALITY reject TYPE AllowedQueuingTime
                                                                                                                             PRESENCE optional
     ID id-UL-CCTrCH-InformationList-RL-SetupRqstTDD
                                                                                                                             PRESENCE optional
                                                       CRITICALITY notify TYPE UL-CCTrCH-InformationList-RL-SetupRqstTDD
     ID id-DL-CCTrCH-InformationList-RL-SetupRqstTDD
                                                       CRITICALITY notify TYPE DL-CCTrCH-InformationList-RL-SetupRqstTDD
                                                                                                                             PRESENCE optional }
     ID id-DCH-TDD-Information
                                        CRITICALITY reject TYPE DCH-TDD-Information
                                                                                                PRESENCE optional
     ID id-DSCH-TDD-Information
                                        CRITICALITY reject TYPE DSCH-TDD-Information
                                                                                                PRESENCE optional
     ID id-USCH-Information
                                    CRITICALITY reject TYPE USCH-Information
                                                                                        PRESENCE optional }
     ID id-RL-Information-RL-SetupRgstTDD
                                                        CRITICALITY reject TYPE RL-Information-RL-SetupRgstTDD
                                                                                                                             PRESENCE mandatory },
    . . .
UL-Physical-Channel-Information-RL-SetupRqstTDD ::= SEQUENCE {
    maxNrTimeslots-UL
                                    MaxNrTimeslots,
    minimumSpreadingFactor-UL
                                    MinimumSpreadingFactor,
    maxNrULPhysicalchannels
                                    MaxNrULPhysicalchannels,
    iE-Extensions
                                    ProtocolExtensionContainer { {UL-Physical-Channel-InformationItem-RL-SetupRgstTDD-ExtIEs} } OPTIONAL.
    . . .
UL-Physical-Channel-InformationItem-RL-SetupRgstTDD-ExtIEs RNSAP-PROTOCOL-EXTENSION ::= {
    { ID id-TDD-Support-8PSK
                                    CRITICALITY ignore
                                                            EXTENSION Support-8PSK
                                                                                        PRESENCE optional },
    -- Applicable to 1.28Mcps TDD only
    . . .
DL-Physical-Channel-Information-RL-SetupRqstTDD ::= SEQUENCE {
    maxNrTimeslots-DL
                                    MaxNrTimeslots,
    minimumSpreadingFactor-DL
                                    MinimumSpreadingFactor,
    maxNrDLPhysicalchannels
                                    MaxNrDLPhysicalchannels,
                                    ProtocolExtensionContainer { {DL-Physical-Channel-InformationItem-RL-SetupRgstTDD-ExtIEs} } OPTIONAL,
    iE-Extensions
    . . .
DL-Physical-Channel-InformationItem-RL-SetupRqstTDD-ExtIEs RNSAP-PROTOCOL-EXTENSION ::= {
     ID id-TDD-maxNrDLPhysicalchannels
                                                                                                                 PRESENCE optional }
                                            CRITICALITY ignore
                                                                        EXTENSION MaxNrDLPhysicalchannelsTS
    { ID id-TDD-Support-8PSK
                                            CRITICALITY ignore
                                                                        EXTENSION Support-8PSK
                                                                                                              PRESENCE optional },
    -- Applicable to 1.28Mcps TDD only
    . . .
}
UL-CCTrCH-InformationList-RL-SetupRqstTDD
                                                    ::= SEQUENCE (SIZE (1..maxNrOfCCTrCHs)) OF ProtocolIE-Single-Container { { UL-CCTrCH-
InformationItemIEs-RL-SetupRgstTDD } }
UL-CCTrCH-InformationItemIEs-RL-SetupRgstTDD RNSAP-PROTOCOL-IES ::= {
    { ID id-UL-CCTrCH-InformationItem-RL-SetupRqstTDD CRITICALITY notify TYPE UL-CCTrCH-InformationItem-RL-SetupRqstTDD PRESENCE mandatory }
```

```
UL-CCTrCH-InformationItem-RL-SetupRqstTDD ::= SEQUENCE {
    cCTrCH-ID
                                CCTrCH-ID.
    ul-TFCS
                                TFCS,
    tFCI-Coding
                                TFCI-Coding.
                                    PunctureLimit,
    ul-PunctureLimit
                                    ProtocolExtensionContainer { {UL-CCTrCH-InformationItem-RL-SetupRqstTDD-ExtIEs } } OPTIONAL,
    iE-Extensions
    . . .
UL-CCTrCH-InformationItem-RL-SetupRqstTDD-ExtIEs RNSAP-PROTOCOL-EXTENSION ::= {
    { ID id-TDD-TPC-UplinkStepSize-LCR-RL-SetupRqstTDD
                                                            CRITICALITY reject
                                                                                     EXTENSION TDD-TPC-UplinkStepSize-LCR
                                                                                                                                 PRESENCE optional },
    -- Mandatory for 1.28Mcps TDD, not applicable to 3.84Mcps TDD
    . . .
}
                                                    ::= SEQUENCE (SIZE (1..maxNrOfCCTrCHs)) OF ProtocollE-Single-Container { {DL-CCTrCH-
DL-CCTrCH-InformationList-RL-SetupRgstTDD
InformationItemIEs-RL-SetupRgstTDD } 
DL-CCTrCH-InformationItemIEs-RL-SetupRqstTDD RNSAP-PROTOCOL-IES ::= {
    { ID id-DL-CCTrCH-InformationItem-RL-SetupRqstTDD CRITICALITY notify TYPE DL-CCTrCH-InformationItem-RL-SetupRqstTDD PRESENCE mandatory
DL-CCTrCH-InformationItem-RL-SetupRgstTDD ::= SEOUENCE {
    cCTrCH-ID
                                CCTrCH-ID,
   dl-TFCS
                                TFCS.
    tFCI-Coding
                                TFCI-Coding,
    dl-PunctureLimit
                                    PunctureLimit,
                                    TDD-TPC-DownlinkStepSize,
    tdd-TPC-DownlinkStepSize
    cCTrCH-TPCList
                                    CCTrCH-TPCList-RL-SetupRqstTDD OPTIONAL,
                                    ProtocolExtensionContainer { {DL-CCTrCH-InformationItem-RL-SetupRqstTDD-ExtIEs } } OPTIONAL,
   iE-Extensions
    . . .
DL-CCTrCH-InformationItem-RL-SetupRgstTDD-ExtIEs RNSAP-PROTOCOL-EXTENSION ::= {
    . . .
CCTrCH-TPCList-RL-SetupRgstTDD ::= SEOUENCE (SIZE (1..maxNrOfCCTrCHs)) OF CCTrCH-TPCItem-RL-SetupRgstTDD
CCTrCH-TPCItem-RL-SetupRqstTDD ::= SEQUENCE {
    cCTrCH-ID
                                        CCTrCH-ID,
    iE-Extensions
                                        ProtocolExtensionContainer { { CCTrCH-TPCItem-RL-SetupRqstTDD-ExtIEs } } OPTIONAL,
    . . .
}
CCTrCH-TPCItem-RL-SetupRgstTDD-ExtIEs RNSAP-PROTOCOL-EXTENSION ::= {
    . . .
}
RL-Information-RL-SetupRqstTDD ::= SEQUENCE {
   rL-ID
                                RL-ID,
    c-ID
                                C-ID,
    frameOffset
                                FrameOffset,
```

411

specialBurstScheduling SpecialBurstScheduling, primaryCCPCH-RSCP PrimaryCCPCH-RSCP OPTIONAL, dL-TimeSlot-ISCP DL-TimeSlot-ISCP-Info OPTIONAL. --for 3.84Mcps TDD only iE-Extensions ProtocolExtensionContainer { {RL-Information-RL-SetupRgstTDD-ExtIEs} } OPTIONAL, . . . RL-Information-RL-SetupRqstTDD-ExtIEs RNSAP-PROTOCOL-EXTENSION ::= { { ID id-DL-Timeslot-ISCP-LCR-Information-RL-SetupRqstTDD CRITICALITY reject EXTENSION DL-TimeSlot-ISCP-LCR-Information PRESENCE optional }| { ID id-TSTD-Support-Indicator-RL-SetupRqstTDD CRITICALITY ignore TSTD-Support-Indicator PRESENCE EXTENSION optional }| --for 1.28Mcps TDD only { ID id-RL-Specific-DCH-Info CRITICALITY ignore EXTENSION RL-Specific-DCH-Info PRESENCE optional }| ID id-DelayedActivation CRITICALITY reject EXTENSION DelayedActivation PRESENCE optional } ID id-UL-Synchronisation-Parameters-LCR CRITICALITY reject EXTENSION UL-Synchronisation-Parameters-LCR PRESENCE optional }| -- Mandatory for 1.28Mcps TDD, Not Applicable to 3.84Mcps TDD { ID id-PrimaryCCPCH-RSCP-Delta CRITICALITY ignore EXTENSION PrimaryCCPCH-RSCP-Delta PRESENCE optional }, . . . RadioLinkSetupRequestTDD-Extensions RNSAP-PROTOCOL-EXTENSION ::= { ID id-Permanent-NAS-UE-Identity CRITICALITY ignore EXTENSION Permanent-NAS-UE-Identity PRESENCE optional } ID id-HSDSCH-TDD-Information CRITICALITY reject EXTENSION HSDSCH-TDD-Information PRESENCE optional } { ID id-HSPDSCH-RL-ID CRITICALITY reject EXTENSION RL-ID PRESENCE conditional } | -- This IE shall be present if HS-DSCH Information IE is present. ID id-PDSCH-RL-ID CRITICALITY ignore EXTENSION RL-ID PRESENCE optional }| ID id-MBMS-Bearer-Service-List CRITICALITY notify EXTENSION MBMS-Bearer-Service-List PRESENCE optional }, ... -- RADIO LINK SETUP RESPONSE FDD RadioLinkSetupResponseFDD ::= SEQUENCE { protocolIEs ProtocolIE-Container {{RadioLinkSetupResponseFDD-IEs}}, protocolExtensions ProtocolExtensionContainer {{RadioLinkSetupResponseFDD-Extensions}} OPTIONAL, . . . RadioLinkSetupResponseFDD-IEs RNSAP-PROTOCOL-IES ::= { ID id-D-RNTI CRITICALITY ignore TYPE D-RNTI PRESENCE optional ID id-CN-PS-DomainIdentifier CRITICALITY ignore TYPE CN-PS-DomainIdentifier PRESENCE optional ID id-CN-CS-DomainIdentifier CRITICALITY ignore TYPE CN-CS-DomainIdentifier PRESENCE optional ID id-RL-InformationResponseList-RL-SetupRspFDD CRITICALITY ignore TYPE RL-InformationResponseList-RL-SetupRspFDD PRESENCE mandatory } ID id-UL-SIRTarget CRITICALITY ignore TYPE UL-SIR PRESENCE optional } { ID id-CriticalityDiagnostics PRESENCE optional }, CRITICALITY ignore TYPE CriticalityDiagnostics . . .

```
RL-InformationResponseList-RL-SetupRspFDD
                                                ::= SEQUENCE (SIZE (1..maxNrOfRLs)) OF ProtocolIE-Single-Container { {RL-
InformationResponseItemIEs-RL-SetupRspFDD } }
RL-InformationResponseItemIEs-RL-SetupRspFDD RNSAP-PROTOCOL-IES ::= {
    { ID id-RL-InformationResponseItem-RL-SetupRspFDD CRITICALITY ignore TYPE RL-InformationResponseItem-RL-SetupRspFDD PRESENCE mandatory
}
RL-InformationResponseItem-RL-SetupRspFDD ::= SEOUENCE {
    rL-TD
                                    RL-ID,
    rL-Set-TD
                                    RL-Set-ID,
    uRA-Information
                                    URA-Information
                                                        OPTIONAL,
    sAI
                                    SAI,
    qA-Cell
                                    GA-Cell
                                                OPTIONAL.
    qA-AccessPointPosition
                                    GA-AccessPointPosition
                                                                OPTIONAL.
    received-total-wide-band-power Received-total-wide-band-power,
    not-Used-secondary-CCPCH-Info
                                            NULL
                                                        OPTIONAL,
    dl-CodeInformation
                                    FDD-DL-CodeInformation,
    diversityIndication
                                    DiversityIndication-RL-SetupRspFDD,
    sSDT-SupportIndicator
                                    SSDT-SupportIndicator,
    maxUL-SIR
                                    UL-SIR,
    minUL-SIR
                                    UL-SIR,
    closedlooptimingadjustmentmode
                                    Closedlooptimingadjustmentmode
                                                                             OPTIONAL,
    maximumAllowedULTxPower
                                    MaximumAllowedULTxPower,
    maximumDLTxPower
                                    DL-Power,
    minimumDLTxPower
                                    DL-Power,
                                    PrimaryScramblingCode
    primaryScramblingCode
                                                                             OPTIONAL,
    uL-UARFCN
                                    UARFCN
                                                                             OPTIONAL,
    dL-UARFCN
                                    UARFCN
                                                                             OPTIONAL,
    primaryCPICH-Power
                                    PrimaryCPICH-Power,
    not-Used-dSCHInformationResponse
                                        NULL
                                                                             OPTIONAL,
    neighbouring-UMTS-CellInformation
                                        Neighbouring-UMTS-CellInformation
                                                                            OPTIONAL,
    neighbouring-GSM-CellInformation
                                        Neighbouring-GSM-CellInformation
                                                                             OPTIONAL,
    pC-Preamble
                                    PC-Preamble,
    sRB-Delav
                                    SRB-Delay,
                                    ProtocolExtensionContainer { {RL-InformationResponseItem-RL-SetupRspFDD-ExtIEs } } OPTIONAL,
    iE-Extensions
    . . .
RL-InformationResponseItem-RL-SetupRspFDD-ExtIEs RNSAP-PROTOCOL-EXTENSION ::=
    ID id-GA-CellAdditionalShapes
                                                        CRITICALITY ignore EXTENSION GA-CellAdditionalShapes
                                                                                                                                    PRESENCE optional
}|
    ID id-DL-PowerBalancing-ActivationIndicator
                                                        CRITICALITY ignore EXTENSION DL-PowerBalancing-ActivationIndicator
                                                                                                                                    PRESENCE optional
}|
     ID id-HCS-Prio
                                                         CRITICALITY ignore EXTENSION HCS-Prio
                                                                                                                                    PRESENCE optional
}|
    { ID id-Primary-CPICH-Usage-For-Channel-Estimation CRITICALITY ignore EXTENSION Primary-CPICH-Usage-For-Channel-Estimation
                                                                                                                                    PRESENCE
optional }
    { ID id-Secondary-CPICH-Information
                                                         CRITICALITY ignore EXTENSION Secondary-CPICH-Information
                                                                                                                                    PRESENCE
optional }
    { ID id-Active-MBMS-Bearer-ServiceFDD-PFL
                                                             CRITICALITY ignore EXTENSION Active-MBMS-Bearer-Service-ListFDD-PFL
                                                                                                                                             PRESENCE
optional }
    { ID id-EDCH-RLSet-Id
                                                        CRITICALITY ignore EXTENSION RL-Set-ID
                                                                                                                                    PRESENCE
optional }|
```

```
413
```

```
{ ID id-EDCH-FDD-DL-ControlChannelInformation
                                                     CRITICALITY ignore EXTENSION EDCH-FDD-DL-ControlChannelInformation
                                                                                                                            PRESENCE
optional }
    { ID id-Initial-DL-DPCH-TimingAdjustment
                                                     CRITICALITY ignore EXTENSION DL-DPCH-TimingAdjustment
                                                                                                                            PRESENCE optional
},
    . . .
ι
DiversityIndication-RL-SetupRspFDD ::= CHOICE {
    combining
                                  Combining-RL-SetupRspFDD,
   nonCombiningOrFirstRL
                                  NonCombiningOrFirstRL-RL-SetupRspFDD
Combining-RL-SetupRspFDD ::= SEQUENCE {
   rL-ID
                              RL-ID.
   iE-Extensions
                              ProtocolExtensionContainer { { CombiningItem-RL-SetupRspFDD-ExtIEs } } OPTIONAL,
    . . .
CombiningItem-RL-SetupRspFDD-ExtIEs RNSAP-PROTOCOL-EXTENSION ::= {
     ID id-DCH-InformationResponse
                                         CRITICALITY ignore EXTENSION DCH-InformationResponse
                                                                                                  PRESENCE optional }
    { ID id-EDCH-FDD-InformationResponse
                                         CRITICALITY ignore EXTENSION EDCH-FDD-InformationResponse
                                                                                                        PRESENCE optional },
    . . .
}
NonCombiningOrFirstRL-RL-SetupRspFDD ::= SEQUENCE {
    dCH-InformationResponse
                              DCH-InformationResponse,
                              ProtocolExtensionContainer { { NonCombiningOrFirstRLItem-RL-SetupRspFDD-ExtIEs } } OPTIONAL,
   iE-Extensions
    . . .
}
NonCombiningOrFirstRLItem-RL-SetupRspFDD-ExtIEs RNSAP-PROTOCOL-EXTENSION ::= {
    {ID id-EDCH-FDD-InformationResponse
                                         CRITICALITY ignore EXTENSION EDCH-FDD-InformationResponse
                                                                                                        PRESENCE optional },
   . . .
}
RadioLinkSetupResponseFDD-Extensions RNSAP-PROTOCOL-EXTENSION ::= {
     ID id-HSDSCH-RNTI
                                             CRITICALITY ignore
                                                                    EXTENSION HSDSCH-RNTI
                                                                                                                PRESENCE optional }|
     ID id-HSDSCH-FDD-Information-Response
                                             CRITICALITY ignore
                                                                                                                PRESENCE optional },
                                                                    EXTENSION HSDSCH-FDD-Information-Response
    . . .
  _ _
-- RADIO LINK SETUP RESPONSE TDD
RadioLinkSetupResponseTDD ::= SEQUENCE {
   protocolIEs
                                  ProtocolIE-Container
                                                            {{RadioLinkSetupResponseTDD-IEs}},
                                  ProtocolExtensionContainer {{RadioLinkSetupResponseTDD-Extensions}}
   protocolExtensions
                                                                                                                    OPTIONAL,
    . . .
}
```

```
RadioLinkSetupResponseTDD-IEs RNSAP-PROTOCOL-IES ::= {
```

```
ID id-D-RNTI
                                    CRITICALITY ignore TYPE D-RNTI
                                                                                         PRESENCE optional }
      ID id-CN-PS-DomainIdentifier
                                            CRITICALITY ignore TYPE CN-PS-DomainIdentifier
                                                                                                   PRESENCE optional
      ID id-CN-CS-DomainIdentifier
                                            CRITICALITY ignore TYPE CN-CS-DomainIdentifier
                                                                                                   PRESENCE optional
     ID id-RL-InformationResponse-RL-SetupRspTDD CRITICALITY ignore TYPE RL-InformationResponse-RL-SetupRspTDD PRESENCE optional }
    --Mandatory for 3.84Mcps TDD only
     ID id-UL-SIRTarget
                                        CRITICALITY ignore TYPE UL-SIR
                                                                                         PRESENCE mandatory }
    { ID id-CriticalityDiagnostics
                                                                                                   PRESENCE optional },
                                            CRITICALITY ignore TYPE CriticalityDiagnostics
    . . .
}
RL-InformationResponse-RL-SetupRspTDD ::= SEQUENCE {
    rL-TD
                                RL-ID,
    uRA-Information
                                URA-Information
                                                    OPTIONAL.
    sAI
                                SAI.
    gA-Cell
                                GA-Cell
                                            OPTIONAL.
    qA-AccessPointPosition
                                GA-AccessPointPosition OPTIONAL,
                                UL-TimeSlot-ISCP-Info,
    ul-TimeSlot-ISCP-Info
    maxUL-SIR
                                UL-SIR,
    minUL-SIR
                                UL-SIR,
                                MaximumAllowedULTxPower,
    maximumAllowedULTxPower
    maximumDLTxPower
                                DL-Power,
    minimumDLTxPower
                                DL-Power,
    UARFCNforNt
                                UARFCN
                                                    OPTIONAL,
    cellParameterID
                                CellParameterID
                                                    OPTIONAL,
    syncCase
                                SyncCase
                                                    OPTIONAL,
    sCH-TimeSlot
                                SCH-TimeSlot
                                                    OPTIONAL.
    -- This IE shall be present if Sync Case IE is equal to "Case2". --
    sCTD-Indicator
                                SCTD-Indicator OPTIONAL,
    pCCPCH-Power
                                PCCPCH-Power,
                                TimingAdvanceApplied,
    timingAdvanceApplied
    alphaValue
                                AlphaValue,
    ul-PhysCH-SF-Variation
                                UL-PhysCH-SF-Variation,
    synchronisationConfiguration
                                        SynchronisationConfiguration,
    secondary-CCPCH-Info-TDD
                                        Secondary-CCPCH-Info-TDD
                                                                    OPTIONAL,
    ul-CCTrCHInformation
                                        UL-CCTrCHInformationList-RL-SetupRspTDD
                                                                                     OPTIONAL.
    dl-CCTrCHInformation
                                        DL-CCTrCHInformationList-RL-SetupRspTDD
                                                                                     OPTIONAL,
    dCH-InformationResponse
                                        DCH-InformationResponseList-RL-SetupRspTDD OPTIONAL,
    dsch-InformationResponse
                                        DSCH-InformationResponse-RL-SetupRspTDD OPTIONAL,
    usch-InformationResponse
                                        USCH-InformationResponse-RL-SetupRspTDD OPTIONAL,
    neighbouring-UMTS-CellInformation
                                                Neighbouring-UMTS-CellInformation OPTIONAL,
                                                Neighbouring-GSM-CellInformation OPTIONAL,
    neighbouring-GSM-CellInformation
                                    ProtocolExtensionContainer { {RL-InformationResponse-RL-SetupRspTDD-ExtIEs } } OPTIONAL,
    iE-Extensions
    . . .
RL-InformationResponse-RL-SetupRspTDD-ExtIEs RNSAP-PROTOCOL-EXTENSION ::= {
      ID id-GA-CellAdditionalShapes
                                            CRITICALITY ignore EXTENSION
                                                                            GA-CellAdditionalShapes
                                                                                                         PRESENCE optional }|
      ID id-HCS-Prio
                                CRITICALITY ignore EXTENSION HCS-Prio
                                                                                 PRESENCE optional }
     ID id-TimeSlot-RL-SetupRspTDD
                                        CRITICALITY ignore EXTENSION TimeSlot
                                                                                     PRESENCE conditional },
    -- This IE shall be present if Sync Case IE is Case1. --
    . . .
```

UL-CCTrCHInformationList-RL-SetupRspTDD ::= ProtocolIE-Single-Container {{UL-CCTrCHInformationListIEs-RL-SetupRspTDD}}

ETSI

```
UL-CCTrCHInformationListIEs-RL-SetupRspTDD RNSAP-PROTOCOL-IES ::= {
    { ID id-UL-CCTrCH-InformationListIE-RL-SetupRspTDD CRITICALITY ignore TYPE UL-CCTrCHInformationListIE-RL-SetupRspTDD
                                                                                                                                 PRESENCE mandatory
UL-CCTrCHInformationListIE-RL-SetupRspTDD ::= SEQUENCE (SIZE (1..maxNrOfCCTrCHs)) OF UL-CCTrCHInformationItem-RL-SetupRspTDD
UL-CCTrCHInformationItem-RL-SetupRspTDD ::= SEOUENCE {
    cCTrCH-ID
                                CCTrCH-ID,
    ul-DPCH-Information
                                    UL-DPCH-InformationList-RL-SetupRspTDD
                                                                                 OPTIONAL,
                                    ProtocolExtensionContainer { {UL-CCTrCHInformationItem-RL-SetupRspTDD-ExtIEs} } OPTIONAL,
    iE-Extensions
    . . .
}
UL-CCTrCHInformationItem-RL-SetupRspTDD-ExtIEs RNSAP-PROTOCOL-EXTENSION ::= {
    {ID id-UL-SIR-Target-CCTrCH-InformationItem-RL-SetupRspTDD
                                                                    CRITICALITY ignore
                                                                                             EXTENSION UL-SIR
                                                                                                                 PRESENCE optional },
    . . .
UL-DPCH-InformationList-RL-SetupRspTDD ::= ProtocolIE-Single-Container { {UL-DPCH-InformationListIEs-RL-SetupRspTDD} }
UL-DPCH-InformationListIEs-RL-SetupRspTDD RNSAP-PROTOCOL-IES ::= {
    { ID id-UL-DPCH-InformationItem-RL-SetupRspTDD
                                                        CRITICALITY ignore TYPE UL-DPCH-InformationItem-RL-SetupRspTDD PRESENCE mandatory }
UL-DPCH-InformationItem-RL-SetupRspTDD ::= SEQUENCE {
    repetitionPeriod
                                    RepetitionPeriod,
    repetitionLength
                                    RepetitionLength,
                                    TDD-DPCHOffset,
    tDD-DPCHOffset
    uL-Timeslot-Information
                                    UL-Timeslot-Information,
                                    ProtocolExtensionContainer { {UL-DPCH-InformationItem-RL-SetupRspTDD-ExtIEs} } OPTIONAL,
    iE-Extensions
    . . .
UL-DPCH-InformationItem-RL-SetupRspTDD-ExtIEs RNSAP-PROTOCOL-EXTENSION ::= {
    . . .
DL-CCTrCHInformationList-RL-SetupRspTDD ::= Protocolle-Single-Container {{DL-CCTrCHInformationListIEs-RL-SetupRspTDD}}
DL-CCTrCHInformationListIEs-RL-SetupRspTDD RNSAP-PROTOCOL-IES ::= {
    { ID id-DL-CCTrCH-InformationListIE-RL-SetupRspTDD CRITICALITY ignore TYPE DL-CCTrCHInformationListIE-RL-SetupRspTDD PRESENCE mandatory }
DL-CCTrCHInformationListIE-RL-SetupRspTDD ::= SEQUENCE (SIZE (1..maxNrOfCCTrCHs)) OF DL-CCTrCHInformationItem-RL-SetupRspTDD
DL-CCTrCHInformationItem-RL-SetupRspTDD ::= SEQUENCE {
    cCTrCH-ID
                                CCTrCH-ID,
    dl-DPCH-Information
                                    DL-DPCH-InformationList-RL-SetupRspTDD
                                                                                 OPTIONAL,
                                    ProtocolExtensionContainer { {DL-CCTrCHInformationItem-RL-SetupRspTDD-ExtIEs } } OPTIONAL,
    iE-Extensions
    . . .
```

```
DL-CCTrCHInformationItem-RL-SetupRspTDD-ExtIEs RNSAP-PROTOCOL-EXTENSION ::= {
    { ID id-CCTrCH-Maximum-DL-Power-RL-SetupRspTDD
                                                        CRITICALITY ignore
                                                                                                       PRESENCE optional } | -- this is a DCH type
                                                                                EXTENSION DL-Power
CCTrCH power
    { ID id-CCTrCH-Minimum-DL-Power-RL-SetupRspTDD
                                                        CRITICALITY ignore
                                                                                EXTENSION DL-Power
                                                                                                       PRESENCE optional }, -- this is a DCH type
CCTrCH power
    . . .
DL-DPCH-InformationList-RL-SetupRspTDD ::= ProtocolIE-Single-Container { {DL-DPCH-InformationListIEs-RL-SetupRspTDD } }
DL-DPCH-InformationListIEs-RL-SetupRspTDD RNSAP-PROTOCOL-IES ::= {
    { ID id-DL-DPCH-InformationItem-RL-SetupRspTDD
                                                        CRITICALITY ignore TYPE DL-DPCH-InformationItem-RL-SetupRspTDD PRESENCE mandatory }
}
DL-DPCH-InformationItem-RL-SetupRspTDD ::= SEQUENCE {
    repetitionPeriod
                                   RepetitionPeriod,
    repetitionLength
                                    RepetitionLength,
    tDD-DPCHOffset
                                    TDD-DPCHOffset,
    dL-Timeslot-Information
                                    DL-Timeslot-Information,
                                    ProtocolExtensionContainer { {DL-DPCH-InformationItem-RL-SetupRspTDD-ExtIEs } } OPTIONAL,
    iE-Extensions
    . . .
DL-DPCH-InformationItem-RL-SetupRspTDD-ExtIEs RNSAP-PROTOCOL-EXTENSION ::= {
}
DCH-InformationResponseList-RL-SetupRspTDD ::= ProtocollE-Single-Container {{DCH-InformationResponseListIEs-RL-SetupRspTDD}}
DCH-InformationResponseListIEs-RL-SetupRspTDD RNSAP-PROTOCOL-IES ::= {
    { ID id-DCH-InformationResponse CRITICALITY ignore TYPE DCH-InformationResponse PRESENCE mandatory }
DSCH-InformationResponse-RL-SetupRspTDD ::= ProtocolIE-Single-Container {{DSCH-InformationList-RL-SetupRspTDD}}
DSCH-InformationList-RL-SetupRspTDD RNSAP-PROTOCOL-IES ::= {
    { ID id-DSCH-InformationListIEs-RL-SetupRspTDD
                                                        CRITICALITY ignore TYPE DSCH-InformationListIEs-RL-SetupRspTDD PRESENCE mandatory }
DSCH-InformationListIEs-RL-SetupRspTDD ::= SEQUENCE (SIZE(0..maxNoOfDSCHs)) OF DSCHInformationItem-RL-SetupRspTDD
DSCHInformationItem-RL-SetupRspTDD ::= SEQUENCE {
    dsch-ID
                            DSCH-ID,
    dSCH-FlowControlInformation
                                    DSCH-FlowControlInformation,
    bindingID
                            BindingID OPTIONAL,
    transportLayerAddress TransportLayerAddress OPTIONAL,
    transportFormatManagement TransportFormatManagement,
    iE-Extensions
                            ProtocolExtensionContainer { {DSCHInformationItem-RL-SetupRspTDD-ExtIEs} } OPTIONAL,
    . . .
DSCHInformationItem-RL-SetupRspTDD-ExtIEs RNSAP-PROTOCOL-EXTENSION ::= {
    . . .
```

```
USCH-InformationResponse-RL-SetupRspTDD ::= ProtocolIE-Single-Container {{USCH-InformationList-RL-SetupRspTDD}}
USCH-InformationList-RL-SetupRspTDD RNSAP-PROTOCOL-IES ::= {
     ID id-USCH-InformationListIEs-RL-SetupRspTDD
                                                        CRITICALITY ignore TYPE USCH-InformationListIEs-RL-SetupRspTDD PRESENCE mandatory }
}
USCH-InformationListIEs-RL-SetupRspTDD ::= SEQUENCE (SIZE(0..maxNoOfUSCHs)) OF USCHInformationItem-RL-SetupRspTDD
USCHInformationItem-RL-SetupRspTDD ::= SEQUENCE {
    usch-ID
                                USCH-ID,
    bindingID
                                BindingID OPTIONAL,
    transportLayerAddress
                                TransportLayerAddress
                                                        OPTIONAL.
    transportFormatManagement
                                TransportFormatManagement,
                                ProtocolExtensionContainer { {USCHInformationItem-RL-SetupRspTDD-ExtIEs} } OPTIONAL,
    iE-Extensions
    . . .
USCHInformationItem-RL-SetupRspTDD-ExtIEs RNSAP-PROTOCOL-EXTENSION ::= {
    . . .
RadioLinkSetupResponseTDD-Extensions RNSAP-PROTOCOL-EXTENSION ::= {
    { ID id-RL-LCR-InformationResponse-RL-SetupRspTDD CRITICALITY ignore EXTENSION RL-LCR-InformationResponse-RL-SetupRspTDD
                                                                                                                                       PRESENCE
optional}|
    --Mandatory for 1.28Mcps TDD only
     ID id-HSDSCH-RNTI
                                                CRITICALITY ignore
                                                                                                                        PRESENCE optional }
                                                                         EXTENSION HSDSCH-RNTI
      ID id-HSDSCH-TDD-Information-Response
                                                CRITICALITY ignore
                                                                         EXTENSION HSDSCH-TDD-Information-Response
                                                                                                                        PRESENCE optional
      ID id-DSCH-RNTI
                                                CRITICALITY ignore
                                                                         EXTENSION DSCH-RNTI
                                                                                                                        PRESENCE optional }
                                                                             EXTENSION Active-MBMS-Bearer-Service-ListTDD-PFL
    { ID id-Active-MBMS-Bearer-ServiceTDD-PFL
                                                     CRITICALITY ignore
                                                                                                                                 PRESENCE optional },
    . . .
RL-LCR-InformationResponse-RL-SetupRspTDD ::= SEQUENCE {
    rL-ID
                                RL-ID,
    uRA-Information
                                URA-Information,
    sAI
                                SAI,
    qA-Cell
                                GA-Cell
                                            OPTIONAL,
    qA-AccessPointPosition
                                GA-AccessPointPosition OPTIONAL,
    ul-TimeSlot-ISCP-LCR-Info
                                UL-TimeSlot-ISCP-LCR-Info,
    maxUL-SIR
                                UL-SIR,
    minUL-SIR
                                UL-SIR,
    maximumAllowedULTxPower
                                MaximumAllowedULTxPower,
    maximumDLTxPower
                                DL-Power,
    minimumDLTxPower
                                DL-Power,
    uARFCNforNt
                                UARFCN
                                                         OPTIONAL,
    cellParameterID
                                CellParameterID
                                                         OPTIONAL,
    sCTD-Indicator
                        SCTD-Indicator OPTIONAL,
    pCCPCH-Power
                                PCCPCH-Power,
    alphaValue
                                AlphaValue,
    ul-PhysCH-SF-Variation
                                UL-PhysCH-SF-Variation,
    synchronisationConfiguration
                                            SynchronisationConfiguration,
    secondary-LCR-CCPCH-Info-TDD
                                            Secondary-LCR-CCPCH-Info-TDD
                                                                                             OPTIONAL,
    ul-LCR-CCTrCHInformation
                                            UL-LCR-CCTrCHInformationList-RL-SetupRspTDD
                                                                                             OPTIONAL,
```

```
dl-LCR-CCTrCHInformation
                                            DL-LCR-CCTrCHInformationList-RL-SetupRspTDD
                                                                                             OPTIONAL,
    dCH-InformationResponse
                                            DCH-InformationResponseList-RL-SetupRspTDD
                                                                                             OPTIONAL.
    dsch-LCR-InformationResponse
                                            DSCH-LCR-InformationResponse-RL-SetupRspTDD
                                                                                             OPTIONAL.
    usch-LCR-InformationResponse
                                            USCH-LCR-InformationResponse-RL-SetupRspTDD
                                                                                             OPTIONAL.
    neighbouring-UMTS-CellInformation
                                            Neighbouring-UMTS-CellInformation
                                                                                             OPTIONAL.
    neighbouring-GSM-CellInformation
                                            Neighbouring-GSM-CellInformation
                                                                                             OPTIONAL,
                                            ProtocolExtensionContainer { { RL-LCR-InformationResponseList-RL-SetupRspTDD-ExtIEs } }
    iE-Extensions
                                                                                                                                      OPTIONAL,
    . . .
RL-LCR-InformationResponseList-RL-SetupRspTDD-ExtIEs RNSAP-PROTOCOL-EXTENSION ::= {
      ID id-GA-CellAdditionalShapes
                                                    CRITICALITY ignore EXTENSION
                                                                                     GA-CellAdditionalShapes
                                                                                                                  PRESENCE optional }
      ID id-HCS-Prio
                                                    CRITICALITY ignore EXTENSION
                                                                                     HCS-Prio
                                                                                                                  PRESENCE optional }|
     ID id-UL-TimingAdvanceCtrl-LCR
                                                    CRITICALITY ignore EXTENSION
                                                                                    UL-TimingAdvanceCtrl-LCR
                                                                                                                  PRESENCE optional },
    --Mandatory for 1.28Mcps TDD only
UL-LCR-CCTrCHInformationList-RL-SetupRspTDD ::= ProtocolIE-Single-Container {{UL-LCR-CCTrCHInformationListIEs-RL-SetupRspTDD}}
UL-LCR-CCTrCHInformationListIEs-RL-SetupRspTDD RNSAP-PROTOCOL-IES ::= {
    { ID id-UL-CCTrCH-LCR-InformationListIE-RL-SetupRspTDD CRITICALITY ignore TYPE UL-LCR-CCTrCHInformationListIE-RL-SetupRspTDD
                                                                                                                                      PRESENCE
mandatory }
}
UL-LCR-CCTrCHInformationListIE-RL-SetupRspTDD ::= SEQUENCE (SIZE (1..maxNrOfCCTrCHsLCR)) OF UL-LCR-CCTrCHInformationItem-RL-SetupRspTDD
UL-LCR-CCTrCHInformationItem-RL-SetupRspTDD ::= SEOUENCE {
    cCTrCH-ID
                                CCTrCH-ID,
    ul-DPCH-LCR-Information
                                UL-DPCH-LCR-InformationList-RL-SetupRspTDD
                                                                                 OPTIONAL,
    iE-Extensions
                                ProtocolExtensionContainer { {UL-LCR-CCTrCHInformationItem-RL-SetupRspTDD-ExtIEs } } OPTIONAL,
    . . .
UL-LCR-CCTrCHInformationItem-RL-SetupRspTDD-ExtIEs RNSAP-PROTOCOL-EXTENSION ::= {
    {ID id-UL-SIR-Target-CCTrCH-LCR-InformationItem-RL-SetupRspTDD
                                                                         CRITICALITY ignore
                                                                                                 EXTENSION UL-SIR
                                                                                                                     PRESENCE optional },
    . . .
}
UL-DPCH-LCR-InformationList-RL-SetupRspTDD ::= ProtocolIE-Single-Container { {UL-DPCH-LCR-InformationListIEs-RL-SetupRspTDD } }
UL-DPCH-LCR-InformationListIEs-RL-SetupRspTDD RNSAP-PROTOCOL-IES ::= {
      ID id-UL-DPCH-LCR-InformationItem-RL-SetupRspTDD
                                                            CRITICALITY ignore TYPE UL-DPCH-LCR-InformationItem-RL-SetupRspTDD PRESENCE mandatory
}
UL-DPCH-LCR-InformationItem-RL-SetupRspTDD ::= SEOUENCE
    repetitionPeriod
                                    RepetitionPeriod,
    repetitionLength
                                    RepetitionLength,
    tDD-DPCHOffset
                                    TDD-DPCHOffset,
    uL-TimeslotLCR-Information
                                    UL-TimeslotLCR-Information,
    iE-Extensions
                                    ProtocolExtensionContainer { {UL-DPCH-LCR-InformationItem-RL-SetupRspTDD-ExtIEs} } OPTIONAL,
    . . .
```

```
UL-DPCH-LCR-InformationItem-RL-SetupRspTDD-ExtIEs RNSAP-PROTOCOL-EXTENSION ::= {
    . . .
DL-LCR-CCTrCHInformationList-RL-SetupRspTDD ::= ProtocollE-Single-Container {{DL-LCR-CCTrCHInformationListIEs-RL-SetupRspTDD}}
DL-LCR-CCTrCHInformationListIEs-RL-SetupRspTDD RNSAP-PROTOCOL-IES ::= {
    { ID id-DL-CCTrCH-LCR-InformationListIE-RL-SetupRspTDD CRITICALITY ignore TYPE DL-CCTrCH-LCR-InformationListIE-RL-SetupRspTDD PRESENCE
mandatory }
}
DL-CCTrCH-LCR-InformationListIE-RL-SetupRspTDD ::= SEQUENCE (SIZE (1..maxNrOfCCTrCHsLCR)) OF DL-CCTrCH-LCR-InformationItem-RL-SetupRspTDD
DL-CCTrCH-LCR-InformationItem-RL-SetupRspTDD ::= SEQUENCE
    cCTrCH-ID
                               CCTrCH-ID,
    dl-DPCH-LCR-Information
                               DL-DPCH-LCR-InformationList-RL-SetupRspTDD
                                                                                OPTIONAL.
                               ProtocolExtensionContainer { {DL-CCTrCH-LCR-InformationItem-RL-SetupRspTDD-ExtIEs} } OPTIONAL,
   iE-Extensions
    . . .
ļ
DL-CCTrCH-LCR-InformationItem-RL-SetupRspTDD-ExtIEs RNSAP-PROTOCOL-EXTENSION ::= {
    . . .
DL-DPCH-LCR-InformationList-RL-SetupRspTDD ::= ProtocolIE-Single-Container { {DL-DPCH-LCR-InformationListIEs-RL-SetupRspTDD } }
DL-DPCH-LCR-InformationListIEs-RL-SetupRspTDD RNSAP-PROTOCOL-IES ::= {
     ID id-DL-DPCH-LCR-InformationItem-RL-SetupRspTDD
                                                            CRITICALITY ignore TYPE DL-DPCH-LCR-InformationItem-RL-SetupRspTDD PRESENCE mandatory
}
DL-DPCH-LCR-InformationItem-RL-SetupRspTDD ::= SEQUENCE {
    repetitionPeriod
                                   RepetitionPeriod,
                                   RepetitionLength,
   repetitionLength
    tDD-DPCHOffset
                                  TDD-DPCHOffset,
    dL-Timeslot-LCR-Information DL-TimeslotLCR-Information,
    tSTD-Indicator
                                   TSTD-Indicator,
                                    ProtocolExtensionContainer { {DL-DPCH-LCR-InformationItem-RL-SetupRspTDD-ExtIEs } } OPTIONAL,
   iE-Extensions
    . . .
DL-DPCH-LCR-InformationItem-RL-SetupRspTDD-ExtIEs RNSAP-PROTOCOL-EXTENSION ::= {
    . . .
DSCH-LCR-InformationResponse-RL-SetupRspTDD ::= ProtocolIE-Single-Container {{DSCH-LCR-InformationList-RL-SetupRspTDD}}
DSCH-LCR-InformationList-RL-SetupRspTDD RNSAP-PROTOCOL-IES ::= {
    { ID id-DSCH-LCR-InformationListIEs-RL-SetupRspTDD
                                                            CRITICALITY ignore TYPE DSCH-LCR-InformationListIEs-RL-SetupRspTDD PRESENCE mandatory
DSCH-LCR-InformationListIEs-RL-SetupRspTDD ::= SEQUENCE (SIZE(0..maxNoOfDSCHsLCR)) OF DSCH-LCR-InformationItem-RL-SetupRspTDD
```

```
DSCH-LCR-InformationItem-RL-SetupRspTDD ::= SEQUENCE {
   dsch-ID
                          DSCH-ID.
   dSCH-FlowControlInformation
                                 DSCH-FlowControlInformation.
   bindingID
                          BindingID OPTIONAL,
    transportLayerAddress TransportLayerAddress OPTIONAL,
    transportFormatManagement TransportFormatManagement,
                          ProtocolExtensionContainer { {DSCH-LCR-InformationItem-RL-SetupRspTDD-ExtIEs } } OPTIONAL,
   iE-Extensions
    . . .
DSCH-LCR-InformationItem-RL-SetupRspTDD-ExtIEs RNSAP-PROTOCOL-EXTENSION ::= {
    . . .
}
USCH-LCR-InformationResponse-RL-SetupRspTDD ::= ProtocolIE-Single-Container {{USCH-LCR-InformationList-RL-SetupRspTDD}}
USCH-LCR-InformationList-RL-SetupRspTDD RNSAP-PROTOCOL-IES ::= {
    { ID id-USCH-LCR-InformationListIEs-RL-SetupRspTDD
                                                        CRITICALITY ignore TYPE USCH-LCR-InformationListIEs-RL-SetupRspTDD PRESENCE mandatory
USCH-LCR-InformationListIEs-RL-SetupRspTDD ::= SEQUENCE (SIZE(0..maxNoOfUSCHsLCR)) OF USCH-LCR-InformationItem-RL-SetupRspTDD
USCH-LCR-InformationItem-RL-SetupRspTDD ::= SEOUENCE {
   usch-ID
                              USCH-ID,
   bindingID
                              BindingID OPTIONAL,
    transportLayerAddress
                              TransportLayerAddress
                                                    OPTIONAL,
    transportFormatManagement
                             TransportFormatManagement,
                              ProtocolExtensionContainer { {USCH-LCR-InformationItem-RL-SetupRspTDD-ExtIEs } } OPTIONAL,
   iE-Extensions
    . . .
USCH-LCR-InformationItem-RL-SetupRspTDD-ExtIEs RNSAP-PROTOCOL-EXTENSION ::= {
    . . .
    -- RADIO LINK SETUP FAILURE FDD
RadioLinkSetupFailureFDD ::= SEQUENCE {
   protocolIEs
                                 ProtocolIE-Container
                                                            {{RadioLinkSetupFailureFDD-IEs}},
                                 ProtocolExtensionContainer {{RadioLinkSetupFailureFDD-Extensions}}
   protocolExtensions
                                                                                                                  OPTIONAL.
    . . .
}
RadioLinkSetupFailureFDD-IEs RNSAP-PROTOCOL-IES ::= {
     ID id-D-RNTI
                                 CRITICALITY ignore TYPE D-RNTI
                                                                               PRESENCE optional } |
     ID id-CN-PS-DomainIdentifier
                                         CRITICALITY ignore TYPE CN-PS-DomainIdentifier
                                                                                            PRESENCE optional
     ID id-CN-CS-DomainIdentifier
                                         CRITICALITY ignore TYPE CN-CS-DomainIdentifier
                                                                                            PRESENCE optional }
     ID id-CauseLevel-RL-SetupFailureFDD
                                                                          TYPE CauseLevel-RL-SetupFailureFDD
                                                                                                                PRESENCE mandatory } |
                                                    CRITICALITY ignore
     ID id-UL-SIRTarget
                                     CRITICALITY ignore TYPE UL-SIR
                                                                                   PRESENCE optional }
```

InformationResponse-RL-SetupFailureFDD-IEs } }

```
{ ID id-CriticalityDiagnostics
                                            CRITICALITY ignore TYPE CriticalityDiagnostics
                                                                                                   PRESENCE optional },
CauseLevel-RL-SetupFailureFDD ::= CHOICE {
                        GeneralCauseList-RL-SetupFailureFDD,
    generalCause
    rLSpecificCause
                        RLSpecificCauseList-RL-SetupFailureFDD,
    . . .
}
GeneralCauseList-RL-SetupFailureFDD ::= SEQUENCE
    cause
                                                Cause,
    iE-Extensions
                                                ProtocolExtensionContainer { { GeneralCauseItem-RL-SetupFailureFDD-ExtIEs } }
                                                                                                                                 OPTIONAL.
    . . .
GeneralCauseItem-RL-SetupFailureFDD-ExtIEs RNSAP-PROTOCOL-EXTENSION ::= {
}
RLSpecificCauseList-RL-SetupFailureFDD ::= SEQUENCE {
    unsuccessful-RL-InformationRespList-RL-SetupFailureFDD
                                                                 UnsuccessfulRL-InformationResponseList-RL-SetupFailureFDD,
    successful-RL-InformationRespList-RL-SetupFailureFDD
                                                                 SuccessfulRL-InformationResponseList-RL-SetupFailureFDD OPTIONAL,
                                                ProtocolExtensionContainer { { RLSpecificCauseItem-RL-SetupFailureFDD-ExtIEs } } OPTIONAL,
    iE-Extensions
    . . .
RLSpecificCauseItem-RL-SetupFailureFDD-ExtIEs RNSAP-PROTOCOL-EXTENSION ::= {
      ID id-HSDSCH-RNTI
                                                CRITICALITY ignore
                                                                         EXTENSION HSDSCH-RNTI
                                                                                                                        PRESENCE optional }
                                                                                                                        PRESENCE optional },
     ID id-HSDSCH-FDD-Information-Response
                                                CRITICALITY ignore
                                                                         EXTENSION HSDSCH-FDD-Information-Response
    . . .
}
UnsuccessfulRL-InformationResponseList-RL-SetupFailureFDD ::= SEQUENCE (SIZE (1..maxNrOfRLs)) OF ProtocolIE-Single-Container { { UnsuccessfulRL-
InformationResponse-RL-SetupFailureFDD-IEs} }
UnsuccessfulRL-InformationResponse-RL-SetupFailureFDD-IEs RNSAP-PROTOCOL-IES ::= {
    { ID id-UnsuccessfulRL-InformationResponse-RL-SetupFailureFDD
                                                                         CRITICALITY ignore TYPE UnsuccessfulRL-InformationResponse-RL-
SetupFailureFDD
                    PRESENCE mandatory
}
UnsuccessfulRL-InformationResponse-RL-SetupFailureFDD ::= SEQUENCE {
    rL-ID
                                RL-ID,
    cause
                                Cause.
                                    ProtocolExtensionContainer { {UnsuccessfulRL-InformationResponse-RL-SetupFailureFDD-ExtIEs} } OPTIONAL.
    iE-Extensions
    . . .
UnsuccessfulRL-InformationResponse-RL-SetupFailureFDD-ExtIEs RNSAP-PROTOCOL-EXTENSION ::= {
    . . .
SuccessfulRL-InformationResponseList-RL-SetupFailureFDD ::= SEQUENCE (SIZE (0..maxNrOfRLs-1)) OF ProtocolIE-Single-Container { {SuccessfulRL-
```

SuccessfulRL-InformationResponse-RL-SetupFailureFDD-IEs RNSAP-PROTOCOL-IES ::= { { ID id-SuccessfulRL-InformationResponse-RL-SetupFailureFDD CRITICALITY ignore TYPE SuccessfulRL-InformationResponse-RL-SetupFailureFDD PRESENCE mandatory } SuccessfulRL-InformationResponse-RL-SetupFailureFDD ::= SEQUENCE { rL-ID RL-ID, rL-Set-TD RL-Set-ID, uRA-Information URA-Information OPTIONAL, sAT SAI, qA-Cell GA-Cell OPTIONAL, qA-AccessPointPosition GA-AccessPointPosition OPTIONAL, received-total-wide-band-power Received-total-wide-band-power, not-Used-secondary-CCPCH-Info NULL OPTIONAL. dl-CodeInformation FDD-DL-CodeInformation, diversityIndication DiversityIndication-RL-SetupFailureFDD, sSDT-SupportIndicator SSDT-SupportIndicator, maxUL-SIR UL-SIR, minUL-SIR UL-SIR, closedlooptimingadjustmentmode Closedlooptimingadjustmentmode OPTIONAL, maximumAllowedULTxPower MaximumAllowedULTxPower, maximumDLTxPower DL-Power, minimumDLTxPower DL-Power, primaryCPICH-Power PrimaryCPICH-Power, primaryScramblingCode PrimaryScramblingCode OPTIONAL, uL-UARFCN UARFCN OPTIONAL, dL-UARFCN UARFCN OPTIONAL, NULL not-Used-dSCH-InformationResponse-RL-SetupFailureFDD OPTIONAL, Neighbouring-UMTS-CellInformation neighbouring-UMTS-CellInformation OPTIONAL, neighbouring-GSM-CellInformation Neighbouring-GSM-CellInformation OPTIONAL, pC-Preamble PC-Preamble, sRB-Delay SRB-Delay, ProtocolExtensionContainer { {SuccessfulRL-InformationResponse-RL-SetupFailureFDD-ExtIEs} } OPTIONAL, iE-Extensions . . . SuccessfulRL-InformationResponse-RL-SetupFailureFDD-ExtIEs RNSAP-PROTOCOL-EXTENSION ::= { { ID id-GA-CellAdditionalShapes CRITICALITY ignore EXTENSION GA-CellAdditionalShapes PRESENCE optional }| ID id-DL-PowerBalancing-ActivationIndicator CRITICALITY ignore EXTENSION DL-PowerBalancing-ActivationIndicator PRESENCE optional }| { ID id-HCS-Prio PRESENCE optional CRITICALITY ignore EXTENSION HCS-Prio }| { ID id-Primary-CPICH-Usage-For-Channel-Estimation CRITICALITY ignore EXTENSION Primary-CPICH-Usage-For-Channel-Estimation PRESENCE optional } { ID id-Secondary-CPICH-Information CRITICALITY ignore EXTENSION Secondary-CPICH-Information PRESENCE optional } { ID id-Active-MBMS-Bearer-ServiceFDD-PFL CRITICALITY ignore EXTENSION Active-MBMS-Bearer-Service-ListFDD-PFL PRESENCE optional } { ID id-EDCH-RLSet-Id CRITICALITY ignore EXTENSION RL-Set-ID PRESENCE optional } { ID id-EDCH-FDD-DL-ControlChannelInformation CRITICALITY ignore EXTENSION EDCH-FDD-DL-ControlChannelInformation PRESENCE optional }|

423

{ ID id-Initial-DL-DPCH-TimingAdjustment CRITICALITY ignore EXTENSION DL-DPCH-TimingAdjustment PRESENCE optional }, . . . DiversityIndication-RL-SetupFailureFDD ::= CHOICE { combining Combining-RL-SetupFailureFDD, nonCombiningOrFirstRL NonCombiningOrFirstRL-RL-SetupFailureFDD } Combining-RL-SetupFailureFDD ::= SEQUENCE { rL-ID RL-ID, iE-Extensions ProtocolExtensionContainer { { CombiningItem-RL-SetupFailureFDD-ExtIEs} } OPTIONAL, . . . } CombiningItem-RL-SetupFailureFDD-ExtIEs RNSAP-PROTOCOL-EXTENSION ::= { ID id-DCH-InformationResponse CRITICALITY ignore EXTENSION DCH-InformationResponse PRESENCE optional } | { ID id-EDCH-FDD-InformationResponse PRESENCE optional }, CRITICALITY ignore EXTENSION EDCH-FDD-InformationResponse . . . } NonCombiningOrFirstRL-RL-SetupFailureFDD ::= SEQUENCE { dCH-InformationResponse DCH-InformationResponse, ProtocolExtensionContainer { { NonCombiningOrFirstRLItem-RL-SetupFailureFDD-ExtIEs } } OPTIONAL, iE-Extensions . . . } NonCombiningOrFirstRLItem-RL-SetupFailureFDD-ExtIEs RNSAP-PROTOCOL-EXTENSION ::= { { ID id-EDCH-FDD-InformationResponse CRITICALITY ignore EXTENSION EDCH-FDD-InformationResponse PRESENCE optional }, . . . } RadioLinkSetupFailureFDD-Extensions RNSAP-PROTOCOL-EXTENSION ::= { . . . _ _ -- RADIO LINK SETUP FAILURE TDD RadioLinkSetupFailureTDD ::= SEQUENCE { {{RadioLinkSetupFailureTDD-IEs}}, protocolIEs ProtocolIE-Container ProtocolExtensionContainer {{RadioLinkSetupFailureTDD-Extensions}} protocolExtensions OPTIONAL. . . . } RadioLinkSetupFailureTDD-IEs RNSAP-PROTOCOL-IES ::= { ID id-CauseLevel-RL-SetupFailureTDD CRITICALITY ignore TYPE CauseLevel-RL-SetupFailureTDD PRESENCE mandatory } ID id-CriticalityDiagnostics CRITICALITY ignore TYPE CriticalityDiagnostics PRESENCE optional }, . . . }

```
CauseLevel-RL-SetupFailureTDD ::= CHOICE {
   generalCause
                       GeneralCauseList-RL-SetupFailureTDD,
   rLSpecificCause
                       RLSpecificCauseList-RL-SetupFailureTDD,
    . . .
ļ
GeneralCauseList-RL-SetupFailureTDD ::= SEQUENCE {
   cause
                               Cause,
                               ProtocolExtensionContainer { { GeneralCauseItem-RL-SetupFailureTDD-ExtIEs } }
   iE-Extensions
                                                                                                              OPTIONAL,
    . . .
}
GeneralCauseItem-RL-SetupFailureTDD-ExtIEs RNSAP-PROTOCOL-EXTENSION ::= ·
    . . .
RLSpecificCauseList-RL-SetupFailureTDD ::= SEQUENCE {
   unsuccessful-RL-InformationRespItem-RL-SetupFailureTDD Unsuccessful-RL-InformationRespItem-RL-SetupFailureTDD,
                                                          ProtocolExtensionContainer { { RLSpecificCauseItem-RL-SetupFailureTDD-ExtIEs} }
   iE-Extensions
   OPTIONAL,
    . . .
}
RLSpecificCauseItem-RL-SetupFailureTDD-ExtIEs RNSAP-PROTOCOL-EXTENSION ::= {
    . . .
}
Unsuccessful-RL-InformationRespItem-RL-SetupFailureTDD ::= ProtocolIE-Single-Container { {Unsuccessful-RL-InformationRespItemIE-RL-SetupFailureTDD}
}
Unsuccessful-RL-InformationRespItemIE-RL-SetupFailureTDD RNSAP-PROTOCOL-IES ::= {
          id-UnsuccessfulRL-InformationResponse-RL-SetupFailureTDD
                                                                          CRITICALITY ignore TYPE UnsuccessfulRL-InformationResponse-RL-
   { ID
SetupFailureTDD
                   PRESENCE mandatory
}
UnsuccessfulRL-InformationResponse-RL-SetupFailureTDD ::= SEQUENCE {
   rL-ID
                               RL-ID,
   cause
                               Cause,
   iE-Extensions
                                   ProtocolExtensionContainer { {UnsuccessfulRL-InformationResponse-RL-SetupFailureTDD-ExtIEs } } OPTIONAL,
    . . .
UnsuccessfulRL-InformationResponse-RL-SetupFailureTDD-ExtIEs RNSAP-PROTOCOL-EXTENSION ::= {
    . . .
}
RadioLinkSetupFailureTDD-Extensions RNSAP-PROTOCOL-EXTENSION ::= {
    . . .
  _ _
-- RADIO LINK ADDITION REQUEST FDD
```

425

RadioLinkAdditionRequestFDD ::= SEQUENCE { protocolIEs ProtocolIE-Container {{RadioLinkAdditionRequestFDD-IEs}}, ProtocolExtensionContainer {{RadioLinkAdditionRequestFDD-Extensions}} protocolExtensions OPTIONAL, . . . } RadioLinkAdditionRequestFDD-IEs RNSAP-PROTOCOL-IES ::= { CRITICALITY reject TYPE UL-SIR PRESENCE mandatory } ID id-UL-SIRTarget ID id-RL-InformationList-RL-AdditionRqstFDD CRITICALITY notify TYPE RL-InformationList-RL-AdditionRqstFDD PRESENCE mandatory } ID id-Active-Pattern-Sequence-Information CRITICALITY reject TYPE Active-Pattern-Sequence-Information PRESENCE optional }, . . . } ::= SEOUENCE (SIZE (1..maxNrOfRLs-1)) OF ProtocolIE-Single-Container { {RL-Information-RL-RL-InformationList-RL-AdditionRqstFDD AdditionRgstFDD-IEs } } RL-Information-RL-AdditionRqstFDD-IEs RNSAP-PROTOCOL-IES ::= { { ID id-RL-Information-RL-AdditionRqstFDD CRITICALITY notify TYPE RL-Information-RL-AdditionRqstFDD PRESENCE mandatory } RL-Information-RL-AdditionRgstFDD ::= SEQUENCE { rL-ID RL-ID, c-ID C-ID, frameOffset FrameOffset, chipOffset ChipOffset, diversityControlField DiversityControlField, primaryCPICH-EcNo PrimaryCPICH-EcNo OPTIONAL, not-Used-sSDT-CellID NULL OPTIONAL, TransmitDiversityIndicator transmitDiversityIndicator OPTIONAL, iE-Extensions ProtocolExtensionContainer { {RL-Information-RL-AdditionRqstFDD-ExtIEs } } OPTIONAL, . . . RL-Information-RL-AdditionRqstFDD-ExtIEs RNSAP-PROTOCOL-EXTENSION ::= { ID id-DLReferencePower CRITICALITY iqnore EXTENSION DL-Power PRESENCE optional } ID id-Enhanced-PrimaryCPICH-EcNo EXTENSION Enhanced-PrimaryCPICH-EcNo PRESENCE optional }| CRITICALITY ignore ID id-RL-Specific-DCH-Info CRITICALITY ignore EXTENSION RL-Specific-DCH-Info PRESENCE optional } ID id-DelayedActivation CRITICALITY reject EXTENSION DelayedActivation PRESENCE optional } PRESENCE optional }| ID id-RL-Specific-EDCH-Information CRITICALITY reject EXTENSION RL-Specific-EDCH-Information ID id-EDCH-RL-Indication EXTENSION EDCH-RL-Indication PRESENCE CRITICALITY reject optional }| { ID id-SynchronisationIndicator PRESENCE optional }, CRITICALITY ignore EXTENSION SynchronisationIndicator . . . } RadioLinkAdditionRequestFDD-Extensions RNSAP-PROTOCOL-EXTENSION ::= { ID id-DPC-Mode CRITICALITY reject EXTENSION DPC-Mode PRESENCE optional }| ID id-Permanent-NAS-UE-Identity CRITICALITY ignore EXTENSION Permanent-NAS-UE-Identity PRESENCE optional }|

{ ID id-Serving-EDCHRL-Id	CRITICALITY reject	EXTENSION EDCH-Serving-RL		PRESENCE	
optional } { ID id-Initial-DL-DPCH-TimingAdjustment-Allowed	CRITICALITY ignore	EXTENSION Initial-DL-DPCH-Timin	gAdjustment-Allowed	PRESENCE optional	
<pre>} { ID id-HS-DSCH-serving-cell-change-information</pre>	CRITICALITY reject	EXTENSION HS-DSCH-serving-cell-	change-information	PRESENCE optional	
} { ID id-Serving-cell-change-CFN	CRITICALITY reject	EXTENSION CFN		PRESENCE optional	
} { ID id-EDPCH-Information	CRITICALITY reject	EXTENSION EDPCH-Information-RLA	dditionReq-FDD	PRESENCE	
optional } { ID id-EDCH-FDD-Information	CRITICALITY reject	EXTENSION EDCH-FDD-Information		PRESENCE	
optional }, This IE shall be present if E-DPCH Information is present					
}					
ul-PunctureLimitPunctureLimite-TFCS-InformationE-TFCSe-TTIE-TTI,e-DPCCH-POE-DPCCCe-RGCH-2-IndexStepThresholdE-RGCHe-RGCH-3-IndexStepThresholdE-RGCHhARQ-Info-for-E-DCHHARQ-INiE-ExtensionsProtocom	-2-IndexStepThreshold -3-IndexStepThreshold nfo-for-E-DCH,		Req-FDD-ExtIEs} } 0	PTIONAL,	
}					
EDPCH-Information-RLAdditionReq-FDD-ExtIES RNSAP-PROTOCOL-EXTENSION ::= { { ID id-HSDSCH-Configured-Indicator CRITICALITY reject EXTENSION HSDSCH-Configured-Indicator PRESENCE mandatory}, This shall be present for EDPCH configuration with HSDCH }					

 RADIO LINK ADDITION REQUEST TDD					

RadioLinkAdditionRequestTDD ::= SEQUENCE { protocolIEs ProtocolIE-Contain protocolExtensions ProtocolExtensionC }		AdditionRequestTDD-IEs}}, AdditionRequestTDD-Extensions}}	OPTIC	DNAL,	
RadioLinkAdditionRequestTDD-IEs RNSAP-PROTOCOL-IES ::= { { ID id-RL-Information-RL-AdditionRqstTDD CRITICALITY reject TYPE RL-Information-RL-AdditionRqstTDD PRESENCE mandatory }, 					
}					
RL-Information-RL-AdditionRqstTDD ::= SEQUENCE { rL-ID RL-ID,					

```
C-TD
                                   C-ID,
    frameOffset.
                                    FrameOffset.
                                   DiversityControlField,
    diversityControlField
    primaryCCPCH-RSCP
                                    PrimaryCCPCH-RSCP
                                                           OPTIONAL.
    dL-TimeSlot-ISCP-Info
                                    DL-TimeSlot-ISCP-Info
                                                           OPTIONAL.
    --for 3.84Mcps TDD only
                                    ProtocolExtensionContainer { {RL-Information-RL-AdditionRqstTDD-ExtIEs} } OPTIONAL,
    iE-Extensions
    . . .
RL-Information-RL-AdditionRqstTDD-ExtIEs RNSAP-PROTOCOL-EXTENSION ::= {
    { ID id-DL-Timeslot-ISCP-LCR-Information-RL-AdditionRqstTDD CRITICALITY reject
                                                                                       EXTENSION
                                                                                                    DL-TimeSlot-ISCP-LCR-Information
                                                                                                                                       PRESENCE
optional }|
    --for 1.28Mcps TDD only
    { ID id-RL-Specific-DCH-Info
                                       CRITICALITY ignore
                                                               EXTENSION RL-Specific-DCH-Info PRESENCE
                                                                                                             optional }
     ID id-DelayedActivation CRITICALITY reject EXTENSION DelayedActivation PRESENCE optional }
     ID id-UL-Synchronisation-Parameters-LCR
                                                       CRITICALITY reject
                                                                               EXTENSION UL-Synchronisation-Parameters-LCR
                                                                                                                                  PRESENCE
    optional }| -- Mandatory for 1.28Mcps TDD, Not Applicable to 3.84Mcps TDD
    { ID id-PrimaryCCPCH-RSCP-Delta
                                      CRITICALITY ignore
                                                               EXTENSION PrimaryCCPCH-RSCP-Delta
                                                                                                       PRESENCE
                                                                                                                   optional },
    . . .
RadioLinkAdditionRequestTDD-Extensions RNSAP-PROTOCOL-EXTENSION ::= {
     ID id-Permanent-NAS-UE-Identity
                                                   CRITICALITY ignore
                                                                               EXTENSION Permanent-NAS-UE-Identity PRESENCE optional }
     ID id-UL-CCTrCH-InformationList-RL-AdditionRgstTDD
                                                           CRITICALITY notify EXTENSION UL-CCTrCH-InformationList-RL-AdditionRgstTDD PRESENCE
optional } |
    { ID id-DL-CCTrCH-InformationList-RL-AdditionRgstTDD
                                                           CRITICALITY notify EXTENSION DL-CCTrCH-InformationList-RL-AdditionRgstTDD PRESENCE
optional }|
     ID id-HSDSCH-TDD-Information
                                                           CRITICALITY reject EXTENSION HSDSCH-TDD-Information
                                                                                                                      PRESENCE optional }
    { ID id-HSPDSCH-RL-ID
                                                                                                                      PRESENCE optional },
                                                            CRITICALITY reject EXTENSION RL-ID
    . . .
}
                                             := SEQUENCE (SIZE (1..maxNrOfCCTrCHs)) OF Protocolle-Single-Container { {UL-CCTrCH-
UL-CCTrCH-InformationList-RL-AdditionRqstTDD
InformationItemIEs-RL-AdditionRgstTDD} }
UL-CCTrCH-InformationItemIEs-RL-AdditionRqstTDD RNSAP-PROTOCOL-IES ::= {
    { ID id-UL-CCTrCH-InformationItem-RL-AdditionRqstTDD CRITICALITY notify TYPE UL-CCTrCH-InformationItem-RL-AdditionRqstTDD PRESENCE
optional},
    . . .
}
UL-CCTrCH-InformationItem-RL-AdditionRqstTDD ::= SEQUENCE {
    cCTrCH-ID
                               CCTrCH-ID,
    uplinkStepSizeLCR
                               TDD-TPC-UplinkStepSize-LCR
                                                             OPTIONAL,
    -- Applicable to 1.28Mcps TDD only
    iE-Extensions
                               ProtocolExtensionContainer { {UL-CCTrCH-InformationItem-RL-AdditionRgstTDD-ExtIEs} } OPTIONAL,
    . . .
UL-CCTrCH-InformationItem-RL-AdditionRqstTDD-ExtIEs RNSAP-PROTOCOL-EXTENSION ::= {
    . . .
```

428

DL-CCTrCH-InformationList-RL-AdditionRqstTDD ::= SEQUENCE (SIZE (1..maxNrOfCCTrCHs)) OF Protocolle-Single-Container { {DL-CCTrCH-InformationItemIEs-RL-AdditionRqstTDD } } DL-CCTrCH-InformationItemIEs-RL-AdditionRqstTDD RNSAP-PROTOCOL-IES ::= { { ID id-DL-CCTrCH-InformationItem-RL-AdditionRgstTDD CRITICALITY notify TYPE DL-CCTrCH-InformationItem-RL-AdditionRgstTDD PRESENCE optional}, . . . DL-CCTrCH-InformationItem-RL-AdditionRqstTDD ::= SEQUENCE { cCTrCH-ID CCTrCH-ID, downlinkStepSize TDD-TPC-DownlinkStepSize OPTIONAL, iE-Extensions ProtocolExtensionContainer { {DL-CCTrCH-InformationItem-RL-AdditionRqstTDD-ExtIEs} } OPTIONAL, . . . } DL-CCTrCH-InformationItem-RL-AdditionRqstTDD-ExtIEs RNSAP-PROTOCOL-EXTENSION ::= { -- RADIO LINK ADDITION RESPONSE FDD RadioLinkAdditionResponseFDD ::= SEQUENCE { protocolIEs ProtocolIE-Container {{RadioLinkAdditionResponseFDD-IEs}}, ProtocolExtensionContainer {{RadioLinkAdditionResponseFDD-Extensions}} protocolExtensions OPTIONAL, . . . } RadioLinkAdditionResponseFDD-IEs RNSAP-PROTOCOL-IES ::= { { ID id-RL-InformationResponseList-RL-AdditionRspFDD CRITICALITY ignore TYPE RL-InformationResponseList-RL-AdditionRspFDD PRESENCE mandatory } | { ID id-CriticalityDiagnostics CRITICALITY ignore TYPE CriticalityDiagnostics PRESENCE optional }, . . . } RL-InformationResponseList-RL-AdditionRspFDD ::= SEQUENCE (SIZE (1..maxNrOfRLs-1)) OF ProtocolIE-Single-Container { {RL-InformationResponseItemIEs-RL-AdditionRspFDD} } RL-InformationResponseItemIEs-RL-AdditionRspFDD RNSAP-PROTOCOL-IES ::= { { ID id-RL-InformationResponseItem-RL-AdditionRspFDD CRITICALITY ignore TYPE RL-InformationResponseItem-RL-AdditionRspFDD PRESENCE mandatory } } RL-InformationResponseItem-RL-AdditionRspFDD ::= SEQUENCE { rL-ID RL-ID, rL-Set-ID RL-Set-ID, OPTIONAL, uRA-Information URA-Information sAI SAI, qA-Cell GA-Cell OPTIONAL, qA-AccessPointPosition GA-AccessPointPosition OPTIONAL,

received-total-wide-band-power Received-total-wide-band-power, not-Used-secondary-CCPCH-Info NULL OPTIONAL, dl-CodeInformation DL-CodeInformationList-RL-AdditionRspFDD, diversityIndication DiversityIndication-RL-AdditionRspFDD,
sSDT-SupportIndicatorSSDT-SupportIndicator,minUL-SIRUL-SIR,maxUL-SIRUL-SIR,closedlooptimingadjustmentmodeClosedlooptimingadjustmentmode OPTIONAL,maximumAllowedULTxPowerMaximumAllowedULTxPower,maximumDLTxPowerDL-Power,minimumDLTxPowerDL-Power,neighbouring-UMTS-CellInformationNeighbouring-UMTS-CellInformation OPTIONAL,pC-PreamblePC-Preamble,sRB-DelaySRB-Delay,primaryCPICH-PowerPrimaryCPICH-Power,iE-ExtensionsProtoclExtensionContainer { {RL-InformationResponseItem-RL-AdditionRspFDD-ExtIES } OPTIONAL,
}
RL-InformationResponseItem-RL-AdditionRspFDD-Extles RNSAP-PROTOCOL-EXTENSION ::= { { ID id-GA-CellAdditionalShapes CRITICALITY ignore EXTENSION GA-CellAdditionalShapes PRESENCE optional } { ID id-DL-PowerBalancing-ActivationIndicator CRITICALITY ignore EXTENSION DL-PowerBalancing-ActivationIndicator PRESENCE optional } { ID id-Active-MBMS-Bearer-ServiceFDD-PFL CRITICALITY ignore EXTENSION Active-MBMS-Bearer-Service-ListFDD-PFL PRESENCE optional } { ID id-EDCH-RLSet-Id CRITICALITY ignore EXTENSION RL-Set-ID PRESENCE optional } { ID id-EDCH-FDD-DL-ControlChannelInformation CRITICALITY ignore EXTENSION RL-Set-ID PRESENCE optional } { ID id-Initial-DL-DPCH-TimingAdjustment CRITICALITY ignore EXTENSION RL-Set-ID PRESENCE optional }
}
DL-CodeInformationList-RL-AdditionRspFDD ::= ProtocolIE-Single-Container {{ DL-CodeInformationListIEs-RL-AdditionRspFDD }}
DL-CodeInformationListIEs-RL-AdditionRspFDD RNSAP-PROTOCOL-IES ::= { { ID id-FDD-DL-CodeInformation CRITICALITY ignore TYPE FDD-DL-CodeInformation PRESENCE mandatory } }
DiversityIndication-RL-AdditionRspFDD ::= CHOICE {
Combining-RL-AdditionRspFDD ::= SEQUENCE { rL-ID RL-ID, iE-Extensions ProtocolExtensionContainer { { CombiningItem-RL-AdditionRspFDD-ExtIEs } } OPTIONAL,
}
CombiningItem-RL-AdditionRspFDD-ExtIES RNSAP-PROTOCOL-EXTENSION ::= { { ID id-DCH-InformationResponse CRITICALITY ignore EXTENSION DCH-InformationResponse PRESENCE optional } { ID id-EDCH-FDD-InformationResponse CRITICALITY ignore EXTENSION EDCH-FDD-InformationResponse PRESENCE optional },

```
}
NonCombining-RL-AdditionRspFDD ::= SEQUENCE
   dCH-InformationResponse
                                          DCH-InformationResponse,
   iE-Extensions
                                             ProtocolExtensionContainer { { NonCombiningItem-RL-AdditionRspFDD-ExtIEs } } OPTIONAL,
    . . .
NonCombiningItem-RL-AdditionRspFDD-ExtIEs RNSAP-PROTOCOL-EXTENSION ::= {
    { ID id-EDCH-FDD-InformationResponse
                                         CRITICALITY ignore EXTENSION EDCH-FDD-InformationResponse
                                                                                                        PRESENCE optional },
    . . .
}
RadioLinkAdditionResponseFDD-Extensions RNSAP-PROTOCOL-EXTENSION ::= {
    { ID id-HS-DSCH-serving-cell-change-informationResponse CRITICALITY ignore EXTENSION HS-DSCH-serving-cell-change-informationResponse
    PRESENCE optional }
    { ID id-E-DCH-Serving-cell-change-informationResponse CRITICALITY ignore EXTENSION E-DCH-Serving-cell-change-informationResponse
    PRESENCE optional } |
    { ID id-MAChs-ResetIndicator
                                                         CRITICALITY ignore EXTENSION MAChs-ResetIndicator
   PRESENCE optional },
    . . .
    _ _
-- RADIO LINK ADDITION RESPONSE TDD
          RadioLinkAdditionResponseTDD ::= SEQUENCE {
   protocolIEs
                                  ProtocolIE-Container
                                                            {{RadioLinkAdditionResponseTDD-IEs}},
                                  ProtocolExtensionContainer {{RadioLinkAdditionResponseTDD-Extensions}}
   protocolExtensions
                                                                                                                       OPTIONAL,
    . . .
}
RadioLinkAdditionResponseTDD-IEs RNSAP-PROTOCOL-IES ::= {
    { ID id-RL-InformationResponse-RL-AdditionRspTDD
                                                         CRITICALITY ignore TYPE RL-InformationResponse-RL-AdditionRspTDD PRESENCE optional }
    --Mandatory for 3.84Mcps TDD only
    { ID id-CriticalityDiagnostics
                                         CRITICALITY ignore TYPE CriticalityDiagnostics
                                                                                             PRESENCE optional },
    . . .
RL-InformationResponse-RL-AdditionRspTDD ::= SEQUENCE {
   rL-ID
                                      RL-ID,
   uRA-Information
                                      URA-Information
                                                         OPTIONAL,
    sAI
                                      SAI,
   qA-Cell
                                      GA-Cell
                                                 OPTIONAL,
   gA-AccessPointPosition
                                      GA-AccessPointPosition OPTIONAL,
   ul-TimeSlot-ISCP-Info
                                      UL-TimeSlot-ISCP-Info,
   minUL-SIR
                                      UL-SIR,
   maxUL-SIR
                                      UL-SIR,
   maximumAllowedULTxPower
                                      MaximumAllowedULTxPower,
   maximumDLTxPower
                                      DL-Power,
```

```
minimumDLTxPower
                                        DL-Power,
    pCCPCH-Power
                                        PCCPCH-Power.
                                        TimingAdvanceApplied.
    timingAdvanceApplied
    alphaValue
                                        AlphaValue,
    ul-PhysCH-SF-Variation
                                        UL-PhysCH-SF-Variation,
    synchronisationConfiguration
                                        SynchronisationConfiguration,
    secondary-CCPCH-Info-TDD
                                        Secondary-CCPCH-Info-TDD
                                                                                        OPTIONAL,
    ul-CCTrCHInformation
                                        UL-CCTrCHInformationList-RL-AdditionRspTDD
                                                                                        OPTIONAL,
    dl-CCTrCHInformation
                                        DL-CCTrCHInformationList-RL-AdditionRspTDD
                                                                                        OPTIONAL,
                                        DCH-Information-RL-AdditionRspTDD
    dCH-Information
                                                                                        OPTIONAL,
                                        DSCH-InformationResponse-RL-AdditionRspTDD
    dSCH-InformationResponse
                                                                                        OPTIONAL,
                                        USCH-InformationResponse-RL-AdditionRspTDD
    uSCH-InformationResponse
                                                                                        OPTIONAL,
    neighbouring-UMTS-CellInformation
                                        Neighbouring-UMTS-CellInformation OPTIONAL,
    neighbouring-GSM-CellInformation
                                        Neighbouring-GSM-CellInformation OPTIONAL,
    iE-Extensions
                                        ProtocolExtensionContainer { {RL-InformationResponse-RL-AdditionRspTDD-ExtIEs } } OPTIONAL,
RL-InformationResponse-RL-AdditionRspTDD-ExtIEs RNSAP-PROTOCOL-EXTENSION ::=
     ID id-GA-CellAdditionalShapes
                                                                                                        PRESENCE optional }|
                                            CRITICALITY ignore EXTENSION GA-CellAdditionalShapes
     ID id-HCS-Prio
                                CRITICALITY ignore EXTENSION HCS-Prio
                                                                                PRESENCE optional },
    . . .
}
UL-CCTrCHInformationList-RL-AdditionRspTDD ::= ProtocolIE-Single-Container {{UL-CCTrCHInformationListIEs-RL-AdditionRspTDD}}
UL-CCTrCHInformationListIEs-RL-AdditionRspTDD RNSAP-PROTOCOL-IES ::= {
    { ID id-UL-CCTrCH-InformationListIE-RL-AdditionRspTDD CRITICALITY ignore TYPE UL-CCTrCHInformationListIE-RL-AdditionRspTDD
                                                                                                                                      PRESENCE
mandatory }
UL-CCTrCHInformationListIE-RL-AdditionRspTDD ::= SEQUENCE (SIZE (1..maxNrOfCCTrCHs)) OF UL-CCTrCHInformationItem-RL-AdditionRspTDD
UL-CCTrCHInformationItem-RL-AdditionRspTDD ::= SEQUENCE {
    cCTrCH-ID
                                CCTrCH-ID,
    ul-DPCH-Information
                                    UL-DPCH-InformationList-RL-AdditionRspTDD
                                                                                     OPTIONAL,
    iE-Extensions
                                    ProtocolExtensionContainer { { UL-CCTrCHInformationItem-RL-AdditionRspTDD-ExtIEs } } OPTIONAL,
UL-CCTrCHInformationItem-RL-AdditionRspTDD-ExtIEs RNSAP-PROTOCOL-EXTENSION ::= {
    . . .
UL-DPCH-InformationList-RL-AdditionRspTDD ::= ProtocolIE-Single-Container { {UL-DPCH-InformationListIEs-RL-AdditionRspTDD } }
UL-DPCH-InformationListIEs-RL-AdditionRspTDD RNSAP-PROTOCOL-IES ::= {
     ID id-UL-DPCH-InformationItem-RL-AdditionRspTDD
                                                            CRITICALITY ignore TYPE UL-DPCH-InformationItem-RL-AdditionRspTDD PRESENCE mandatory
}
UL-DPCH-InformationItem-RL-AdditionRspTDD ::= SEQUENCE {
    repetitionPeriod
                                    RepetitionPeriod,
                                    RepetitionLength,
    repetitionLength
```

```
tDD-DPCHOffset
                                    TDD-DPCHOffset,
    uL-Timeslot-Information
                                    UL-Timeslot-Information.
    iE-Extensions
                                    ProtocolExtensionContainer { { UL-DPCH-InformationItem-RL-AdditionRspTDD-ExtIEs } } OPTIONAL,
    . . .
UL-DPCH-InformationItem-RL-AdditionRspTDD-ExtIEs RNSAP-PROTOCOL-EXTENSION ::= {
    . . .
DL-CCTrCHInformationList-RL-AdditionRspTDD ::= Protocolle-Single-Container {{DL-CCTrCHInformationListIEs-RL-AdditionRspTDD}}
DL-CCTrCHInformationListIEs-RL-AdditionRspTDD RNSAP-PROTOCOL-IES ::= {
    { ID id-DL-CCTrCH-InformationListIE-RL-AdditionRspTDD CRITICALITY ignore TYPE DL-CCTrCHInformationListIE-RL-AdditionRspTDD
                                                                                                                                       PRESENCE
mandatory }
}
DL-CCTrCHInformationListIE-RL-AdditionRspTDD ::= SEOUENCE (SIZE (1..maxNrOfCCTrCHs)) OF DL-CCTrCHInformationItem-RL-AdditionRspTDD
DL-CCTrCHInformationItem-RL-AdditionRspTDD ::= SEQUENCE {
    CCTrCH-ID
                                CCTrCH-ID,
    dl-DPCH-Information
                                    DL-DPCH-InformationList-RL-AdditionRspTDD
                                                                                     OPTIONAL,
                                    ProtocolExtensionContainer { {DL-CCTrCHInformationItem-RL-AdditionRspTDD-ExtIEs} } OPTIONAL,
    iE-Extensions
    . . .
DL-CCTrCHInformationItem-RL-AdditionRspTDD-ExtIEs RNSAP-PROTOCOL-EXTENSION ::= {
    { ID id-CCTrCH-Maximum-DL-Power-RL-AdditionRspTDD
                                                             CRITICALITY ignore
                                                                                     EXTENSION DL-Power
                                                                                                            PRESENCE optional } | -- this is a DCH
type CCTrCH power
    { ID id-CCTrCH-Minimum-DL-Power-RL-AdditionRspTDD
                                                                                                            PRESENCE optional }, -- this is a DCH
                                                            CRITICALITY ignore
                                                                                     EXTENSION DL-Power
type CCTrCH power
    . . .
DL-DPCH-InformationList-RL-AdditionRspTDD ::= ProtocolIE-Single-Container { {DL-DPCH-InformationListIEs-RL-AdditionRspTDD } }
DL-DPCH-InformationListIEs-RL-AdditionRspTDD RNSAP-PROTOCOL-IES ::= {
      ID id-DL-DPCH-InformationItem-RL-AdditionRspTDD
                                                            CRITICALITY ignore TYPE DL-DPCH-InformationItem-RL-AdditionRspTDD PRESENCE mandatory
}
DL-DPCH-InformationItem-RL-AdditionRspTDD ::= SEQUENCE {
    repetitionPeriod
                                    RepetitionPeriod,
    repetitionLength
                                    RepetitionLength,
    tDD-DPCHOffset
                                    TDD-DPCHOffset,
    dL-Timeslot-Information
                                    DL-Timeslot-Information,
   iE-Extensions
                                    ProtocolExtensionContainer { {DL-DPCH-InformationItem-RL-AdditionRspTDD-ExtIEs} } OPTIONAL.
    . . .
DL-DPCH-InformationItem-RL-AdditionRspTDD-ExtIEs RNSAP-PROTOCOL-EXTENSION ::= {
    . . .
```

```
DCH-Information-RL-AdditionRspTDD ::= SEQUENCE {
    diversityIndication
                                        DiversityIndication-RL-AdditionRspTDD,
    iE-Extensions
                                    ProtocolExtensionContainer { { DCH-Information-RL-AdditionRspTDD-ExtIEs } } OPTIONAL,
    . . .
}
DCH-Information-RL-AdditionRspTDD-ExtIEs RNSAP-PROTOCOL-EXTENSION ::= {
    . . .
DiversityIndication-RL-AdditionRspTDD ::= CHOICE {
    combining
                    Combining-RL-AdditionRspTDD,
    nonCombining
                   NonCombining-RL-AdditionRspTDD
}
Combining-RL-AdditionRspTDD ::= SEQUENCE {
    rL-ID
                                RL-ID,
                                ProtocolExtensionContainer { { CombiningItem-RL-AdditionRspTDD-ExtIEs } } OPTIONAL,
    iE-Extensions
    . . .
CombiningItem-RL-AdditionRspTDD-ExtIEs RNSAP-PROTOCOL-EXTENSION ::= {
    { ID id-DCH-InformationResponse
                                            CRITICALITY ignore EXTENSION DCH-InformationResponse
                                                                                                         PRESENCE optional },
    . . .
}
NonCombining-RL-AdditionRspTDD ::= SEQUENCE {
    dCH-InformationResponse
                                DCH-InformationResponse,
                                     ProtocolExtensionContainer { { NonCombiningItem-RL-AdditionRspTDD-ExtIEs } } OPTIONAL,
    iE-Extensions
    . . .
}
NonCombiningItem-RL-AdditionRspTDD-ExtIEs RNSAP-PROTOCOL-EXTENSION ::= {
    . . .
DSCH-InformationResponse-RL-AdditionRspTDD ::= Protocolle-Single-Container {{DSCH-InformationListles-RL-AdditionRspTDD}}
DSCH-InformationListIEs-RL-AdditionRspTDD RNSAP-PROTOCOL-IES ::= {
    { ID id-DSCH-InformationListIE-RL-AdditionRspTDD
                                                      CRITICALITY ignore TYPE DSCH-InformationListIE-RL-AdditionRspTDD
                                                                                                                              PRESENCE mandatory }
DSCH-InformationListIE-RL-AdditionRspTDD ::= SEQUENCE (SIZE(0..maxNoOfDSCHs)) OF DSCHInformationItem-RL-AdditionRspTDD
DSCHInformationItem-RL-AdditionRspTDD ::= SEQUENCE {
    dsch-ID
                            DSCH-ID,
    transportFormatManagement TransportFormatManagement,
    dSCH-FlowControlInformation
                                    DSCH-FlowControlInformation,
    diversityIndication
                            DiversityIndication-RL-AdditionRspTDD2 OPTIONAL,
    -- diversityIndication present, if CHOICE = nonCombining
    iE-Extensions
                            ProtocolExtensionContainer { {DSCHInformationItem-RL-AdditionRspTDD-ExtIEs} } OPTIONAL,
    . . .
```

```
DSCHInformationItem-RL-AdditionRspTDD-ExtIEs RNSAP-PROTOCOL-EXTENSION ::= {
    . . .
}
DiversityIndication-RL-AdditionRspTDD2 ::= SEQUENCE {
                            BindingID OPTIONAL,
    bindingID
    transportLaverAddress TransportLaverAddress OPTIONAL,
   iE-Extensions
                            ProtocolExtensionContainer { {DiversityIndication-RL-AdditionRspTDD2-ExtIEs } } OPTIONAL,
DiversityIndication-RL-AdditionRspTDD2-ExtIEs RNSAP-PROTOCOL-EXTENSION ::= {
    . . .
USCH-InformationResponse-RL-AdditionRspTDD ::= ProtocolIE-Single-Container {{USCH-InformationListIEs-RL-AdditionRspTDD}}
USCH-InformationListIEs-RL-AdditionRspTDD RNSAP-PROTOCOL-IES ::= {
    { ID id-USCH-InformationListIE-RL-AdditionRspTDD
                                                       CRITICALITY ignore TYPE USCH-InformationListIE-RL-AdditionRspTDD
                                                                                                                              PRESENCE mandatory
}
USCH-InformationListIE-RL-AdditionRspTDD ::= SEQUENCE (SIZE(0..maxNoOfUSCHs)) OF USCHInformationItem-RL-AdditionRspTDD
USCHInformationItem-RL-AdditionRspTDD ::= SEOUENCE {
    uSCH-ID
                            USCH-ID,
    transportFormatManagement TransportFormatManagement,
    diversityIndication
                           DiversityIndication-RL-AdditionRspTDD2 OPTIONAL,
    -- diversityIndication present, if CHOICE = nonCombining
                           ProtocolExtensionContainer { {USCHInformationItem-RL-AdditionRspTDD-ExtIEs } } OPTIONAL,
    iE-Extensions
    . . .
USCHInformationItem-RL-AdditionRspTDD-ExtIEs RNSAP-PROTOCOL-EXTENSION ::= {
    . . .
RadioLinkAdditionResponseTDD-Extensions RNSAP-PROTOCOL-EXTENSION ::= {
    { ID id-RL-LCR-InformationResponse-RL-AdditionRspTDD
                                                            CRITICALITY ignore
                                                                                     EXTENSION
                                                                                                RL-LCR-InformationResponse-RL-AdditionRspTDD
    PRESENCE optional
                       - } |
    --Mandatory for 1.28Mcps TDD only
    { ID id-Active-MBMS-Bearer-ServiceTDD-PFL
                                                            CRITICALITY ignore
                                                                                     EXTENSION Active-MBMS-Bearer-Service-ListTDD-PFL
    PRESENCE optional }
    { ID id-HSDSCH-TDD-Information-Response
                                                            CRITICALITY ignore
                                                                                     EXTENSION HSDSCH-TDD-Information-Response
                                                                                                                                    PRESENCE
optional }|
    { ID id-DSCH-RNTI
                                                            CRITICALITY ignore
                                                                                     EXTENSION DSCH-RNTI
                                                                                                                                    PRESENCE optional
},
    . . .
}
RL-LCR-InformationResponse-RL-AdditionRspTDD ::= SEQUENCE {
    rL-ID
                                RL-ID,
    uRA-Information
                                URA-Information,
    sAI
                                SAI,
    qA-Cell
                                GA-Cell
                                            OPTIONAL,
```

```
gA-AccessPointPosition
                                GA-AccessPointPosition OPTIONAL,
    ul-TimeSlot-ISCP-LCR-Info
                                UL-TimeSlot-ISCP-LCR-Info.
    maxUL-SIR
                                UL-SIR.
    minUL-SIR
                                UL-SIR,
    pCCPCH-Power
                                PCCPCH-Power.
    maximumAllowedULTxPower
                                MaximumAllowedULTxPower,
    maximumDLTxPower
                                DL-Power,
    minimumDLTxPower
                                DL-Power,
    alphaValue
                                AlphaValue,
    ul-PhysCH-SF-Variation
                                UL-PhysCH-SF-Variation,
                                        SynchronisationConfiguration,
    synchronisationConfiguration
    secondary-LCR-CCPCH-Info-TDD
                                        Secondary-LCR-CCPCH-Info-TDD
                                                                                             OPTIONAL,
    ul-CCTrCH-LCR-Information
                                        UL-CCTrCH-LCR-InformationList-RL-AdditionRspTDD
                                                                                             OPTIONAL.
    dl-CCTrCH-LCR-Information
                                        DL-CCTrCH-LCR-InformationList-RL-AdditionRspTDD
                                                                                             OPTIONAL.
    dCH-InformationResponse
                                        DCH-InformationResponseList-RL-AdditionRspTDD
                                                                                             OPTIONAL,
    dsch-LCR-InformationResponse
                                        DSCH-LCR-InformationResponse-RL-AdditionRspTDD
                                                                                            OPTIONAL,
    usch-LCR-InformationResponse
                                            USCH-LCR-InformationResponse-RL-AdditionRspTDD
                                                                                                OPTIONAL,
    neighbouring-UMTS-CellInformation
                                                Neighbouring-UMTS-CellInformation
                                                                                                 OPTIONAL,
                                                Neighbouring-GSM-CellInformation
    neighbouring-GSM-CellInformation
                                                                                              OPTIONAL,
                                                ProtocolExtensionContainer { { RL-LCR-InformationResponseList-RL-AdditionRspTDD-ExtIEs } }
    iE-Extensions
    OPTIONAL,
    . . .
RL-LCR-InformationResponseList-RL-AdditionRspTDD-ExtIEs RNSAP-PROTOCOL-EXTENSION ::= {
      ID id-GA-CellAdditionalShapes
                                        CRITICALITY ignore EXTENSION
                                                                         GA-CellAdditionalShapes
                                                                                                      PRESENCE optional }
      ID id-HCS-Prio
                                        CRITICALITY ignore EXTENSION
                                                                         HCS-Prio
                                                                                                      PRESENCE optional }
     ID id-UL-TimingAdvanceCtrl-LCR
                                        CRITICALITY ignore EXTENSION
                                                                        UL-TimingAdvanceCtrl-LCR
                                                                                                      PRESENCE optional },
    --Mandatory for 1.28Mcps TDD only
    . . .
UL-CCTrCH-LCR-InformationList-RL-AdditionRspTDD ::= ProtocolIE-Single-Container {{UL-CCTrCH-LCR-InformationListIEs-RL-AdditionRspTDD }}
UL-CCTrCH-LCR-InformationListIEs-RL-AdditionRspTDD RNSAP-PROTOCOL-IES ::= {
    { ID id-UL-CCTrCH-LCR-InformationListIE-RL-AdditionRspTDD CRITICALITY ignore TYPE UL-CCTrCH-LCR-InformationListIE-RL-AdditionRspTDD
    PRESENCE mandatory }
}
UL-CCTrCH-LCR-InformationListIE-RL-AdditionRspTDD ::= SEQUENCE (SIZE (1..maxNrOfCCTrCHsLCR)) OF UL-CCTrCH-LCR-InformationItem-RL-AdditionRspTDD
UL-CCTrCH-LCR-InformationItem-RL-AdditionRspTDD ::= SEQUENCE {
    cCTrCH-ID
                                CCTrCH-ID.
    ul-DPCH-LCR-Information
                                        UL-DPCH-LCR-InformationList-RL-AdditionRspTDD
                                                                                             OPTIONAL,
                                    ProtocolExtensionContainer { { UL-CCTrCH-LCR-InformationItem-RL-AdditionRspTDD-ExtIEs } } OPTIONAL,
    iE-Extensions
    . . .
UL-CCTrCH-LCR-InformationItem-RL-AdditionRspTDD-ExtIEs RNSAP-PROTOCOL-EXTENSION ::= {
    . . .
UL-DPCH-LCR-InformationList-RL-AdditionRspTDD ::= ProtocolIE-Single-Container { { UL-DPCH-LCR-InformationListIEs-RL-AdditionRspTDD } }
```

```
UL-DPCH-LCR-InformationListIEs-RL-AdditionRspTDD RNSAP-PROTOCOL-IES ::= {
    { ID id-UL-DPCH-LCR-InformationItem-RL-AdditionRspTDD
                                                                CRITICALITY ignore TYPE UL-DPCH-LCR-InformationItem-RL-AdditionRspTDD PRESENCE
mandatory }
UL-DPCH-LCR-InformationItem-RL-AdditionRspTDD ::= SEQUENCE {
    repetitionPeriod
                                    RepetitionPeriod,
    repetitionLength
                                    RepetitionLength,
    tDD-DPCHOffset
                                    TDD-DPCHOffset,
    uL-TimeslotLCR-Information
                                    UL-TimeslotLCR-Information,
                                    ProtocolExtensionContainer { {UL-DPCH-LCR-InformationItem-RL-AdditionRspTDD-ExtIEs } } OPTIONAL,
    iE-Extensions
    . . .
UL-DPCH-LCR-InformationItem-RL-AdditionRspTDD-ExtIEs RNSAP-PROTOCOL-EXTENSION ::= {
DL-CCTrCH-LCR-InformationList-RL-AdditionRspTDD ::= ProtocolIE-Single-Container {{DL-CCTrCH-LCR-InformationListIEs-RL-AdditionRspTDD}
DL-CCTrCH-LCR-InformationListIEs-RL-AdditionRspTDD RNSAP-PROTOCOL-IES ::= {
    { ID id-DL-CCTrCH-LCR-InformationListIE-RL-AdditionRspTDD CRITICALITY ignore TYPE DL-CCTrCH-LCR-InformationListIE-RL-AdditionRspTDD
PRESENCE mandatory }
}
DL-CCTrCH-LCR-InformationListIE-RL-AdditionRspTDD ::= SEQUENCE (SIZE (1..maxNrOfCCTrCHsLCR)) OF DL-CCTrCH-LCR-InformationItem-RL-AdditionRspTDD
DL-CCTrCH-LCR-InformationItem-RL-AdditionRspTDD ::= SEQUENCE {
    cCTrCH-ID
                                CCTrCH-ID,
    dl-DPCH-LCR-Information
                                DL-DPCH-LCR-InformationList-RL-AdditionRspTDD
                                                                                     OPTIONAL,
    iE-Extensions
                                ProtocolExtensionContainer { {DL-CCTrCH-LCR-InformationItem-RL-AdditionRspTDD-ExtIEs } } OPTIONAL,
    . . .
DL-CCTrCH-LCR-InformationItem-RL-AdditionRspTDD-ExtIEs RNSAP-PROTOCOL-EXTENSION ::= {
    . . .
DL-DPCH-LCR-InformationListIEs-RL-AdditionRspTDD ::= ProtocolIE-Single-Container { {DL-DPCH-LCR-InformationListIEs-RL-AdditionRspTDD } }
DL-DPCH-LCR-InformationListIEs-RL-AdditionRspTDD RNSAP-PROTOCOL-IES ::= {
    { ID id-DL-DPCH-LCR-InformationItem-RL-AdditionRspTDD
                                                                CRITICALITY ignore TYPE DL-DPCH-LCR-InformationItem-RL-AdditionRspTDD PRESENCE
mandatory }
}
DL-DPCH-LCR-InformationItem-RL-AdditionRspTDD ::= SEQUENCE {
    repetitionPeriod
                                    RepetitionPeriod,
    repetitionLength
                                    RepetitionLength,
    tDD-DPCHOffset
                                    TDD-DPCHOffset,
    dL-TimeslotLCR-Information
                                    DL-TimeslotLCR-Information,
    tSTD-Indicator
                                    TSTD-Indicator,
    iE-Extensions
                                    ProtocolExtensionContainer { {DL-DPCH-LCR-InformationItem-RL-AdditionRspTDD-ExtIEs } } OPTIONAL,
    . . .
```

```
DL-DPCH-LCR-InformationItem-RL-AdditionRspTDD-ExtIEs RNSAP-PROTOCOL-EXTENSION ::= {
    . . .
DCH-InformationResponseList-RL-AdditionRspTDD ::= ProtocollE-Single-Container {{DCH-InformationResponseListIEs-RL-AdditionRspTDD}}
DCH-InformationResponseListIEs-RL-AdditionRspTDD RNSAP-PROTOCOL-IES ::= {
    { ID id-DCH-InformationResponse CRITICALITY ignore
                                                           TYPE DCH-InformationResponse PRESENCE mandatory }
DSCH-LCR-InformationResponse-RL-AdditionRspTDD ::= ProtocolIE-Single-Container {{DSCH-LCR-InformationList-RL-AdditionRspTDD}}
DSCH-LCR-InformationList-RL-AdditionRspTDD RNSAP-PROTOCOL-IES ::= {
    { ID id-DSCH-LCR-InformationListIEs-RL-AdditionRspTDD
                                                                CRITICALITY ignore TYPE DSCH-LCR-InformationListIEs-RL-AdditionRspTDD PRESENCE
mandatory }
}
DSCH-LCR-InformationListIEs-RL-AdditionRspTDD ::= SEQUENCE (SIZE(0..maxNoOfDSCHsLCR)) OF DSCH-LCR-InformationItem-RL-AdditionRspTDD
DSCH-LCR-InformationItem-RL-AdditionRspTDD ::= SEQUENCE {
    dsch-ID
                           DSCH-ID,
    dSCH-FlowControlInformation
                                    DSCH-FlowControlInformation,
    bindingID
                           BindingID OPTIONAL,
    transportLayerAddress TransportLayerAddress OPTIONAL,
    transportFormatManagement TransportFormatManagement,
                            ProtocolExtensionContainer { {DSCH-LCR-InformationItem-RL-AdditionRspTDD-ExtIEs } } OPTIONAL,
    iE-Extensions
    . . .
DSCH-LCR-InformationItem-RL-AdditionRspTDD-ExtIEs RNSAP-PROTOCOL-EXTENSION ::= {
    . . .
}
USCH-LCR-InformationResponse-RL-AdditionRspTDD ::= ProtocolIE-Single-Container {{USCH-LCR-InformationList-RL-AdditionRspTDD}}
USCH-LCR-InformationList-RL-AdditionRspTDD RNSAP-PROTOCOL-IES ::= {
    { ID id-USCH-LCR-InformationListIEs-RL-AdditionRspTDD
                                                                CRITICALITY ignore TYPE USCH-LCR-InformationListIEs-RL-AdditionRspTDD PRESENCE
mandatory }
}
USCH-LCR-InformationListIEs-RL-AdditionRspTDD ::= SEQUENCE (SIZE(0..maxNoOfUSCHsLCR)) OF USCH-LCR-InformationItem-RL-AdditionRspTDD
USCH-LCR-InformationItem-RL-AdditionRspTDD ::= SEQUENCE {
    usch-ID
                                USCH-ID,
    transportFormatManagement TransportFormatManagement,
    diversityIndication
                               DiversityIndication-RL-AdditionRspTDD2
                                                                            OPTIONAL,
    iE-Extensions
                               ProtocolExtensionContainer { {USCH-LCR-InformationItem-RL-AdditionRspTDD-ExtIEs } } OPTIONAL,
    . . .
USCH-LCR-InformationItem-RL-AdditionRspTDD-ExtIEs RNSAP-PROTOCOL-EXTENSION ::= {
```

```
-- RADIO LINK ADDITION FAILURE FDD
  RadioLinkAdditionFailureFDD ::= SEOUENCE {
   protocolIEs
                                  ProtocolIE-Container
                                                            {{RadioLinkAdditionFailureFDD-IEs}},
                                  ProtocolExtensionContainer {{RadioLinkAdditionFailureFDD-Extensions}}
   protocolExtensions
                                                                                                                      OPTIONAL,
    . . .
}
RadioLinkAdditionFailureFDD-IEs RNSAP-PROTOCOL-IES ::= {
    { ID id-CauseLevel-RL-AdditionFailureFDD
                                                                                             TYPE CauseLevel-RL-AdditionFailureFDD
                                                             CRITICALITY
                                                                            ignore
           PRESENCE mandatory }
    { ID id-CriticalityDiagnostics
                                         CRITICALITY ignore TYPE CriticalityDiagnostics
                                                                                             PRESENCE optional },
    . . .
}
CauseLevel-RL-AdditionFailureFDD ::= CHOICE {
                      GeneralCauseList-RL-AdditionFailureFDD,
   generalCause
   rLSpecificCause
                      RLSpecificCauseList-RL-AdditionFailureFDD,
    . . .
GeneralCauseList-RL-AdditionFailureFDD ::= SEQUENCE {
   cause
                                             Cause,
                                             ProtocolExtensionContainer { { GeneralCauseItem-RL-AdditionFailureFDD-ExtIEs } }
   iE-Extensions
                                                                                                                               OPTIONAL,
    . . .
GeneralCauseItem-RL-AdditionFailureFDD-ExtIEs RNSAP-PROTOCOL-EXTENSION ::= {
    . . .
RLSpecificCauseList-RL-AdditionFailureFDD ::= SEQUENCE {
    unsuccessful-RL-InformationRespList-RL-AdditionFailureFDD
                                                                UnsuccessfulRL-InformationResponseList-RL-AdditionFailureFDD,
    successful-RL-InformationRespList-RL-AdditionFailureFDD
                                                                SuccessfulRL-InformationResponseList-RL-AdditionFailureFDD OPTIONAL,
   iE-Extensions
                                             ProtocolExtensionContainer { { RLSpecificCauseItem-RL-AdditionFailureFDD-ExtIEs } }
                                                                                                                                  OPTIONAL,
    . . .
RLSpecificCauseItem-RL-AdditionFailureFDD-ExtIEs RNSAP-PROTOCOL-EXTENSION ::= {
    . . .
UnsuccessfulRL-InformationResponseList-RL-AdditionFailureFDD ::= SEQUENCE (SIZE (1..maxNrOfRLs-1)) OF ProtocolIE-Single-Container {
{UnsuccessfulRL-InformationResponse-RL-AdditionFailureFDD-IEs} }
UnsuccessfulRL-InformationResponse-RL-AdditionFailureFDD-IEs RNSAP-PROTOCOL-IES ::= {
    { ID id-UnsuccessfulRL-InformationResponse-RL-AdditionFailureFDD CRITICALITY ignore TYPE UnsuccessfulRL-InformationResponse-RL-
AdditionFailureFDD
                      PRESENCE mandatory }
```

```
UnsuccessfulRL-InformationResponse-RL-AdditionFailureFDD ::= SEQUENCE
    rL-ID
                                    RL-ID.
    cause
                                    Cause.
    iE-Extensions
                                    ProtocolExtensionContainer { { UnsuccessfulRL-InformationResponse-RL-AdditionFailureFDD-ExtIEs } } OPTIONAL,
    . . .
UnsuccessfulRL-InformationResponse-RL-AdditionFailureFDD-ExtIEs RNSAP-PROTOCOL-EXTENSION ::= {
    . . .
}
SuccessfulRL-InformationResponseList-RL-AdditionFailureFDD ::= SEOUENCE (SIZE (0..maxNrOfRLs-2)) OF ProtocollE-Single-Container { {SuccessfulRL-
InformationResponse-RL-AdditionFailureFDD-IEs} }
SuccessfulRL-InformationResponse-RL-AdditionFailureFDD-IEs RNSAP-PROTOCOL-IES ::= {
    { ID id-SuccessfulRL-InformationResponse-RL-AdditionFailureFDD
                                                                         CRITICALITY ignore TYPE SuccessfulRL-InformationResponse-RL-
AdditionFailureFDD
                        PRESENCE mandatory }
}
SuccessfulRL-InformationResponse-RL-AdditionFailureFDD ::= SEQUENCE {
   rL-ID
                                        RL-ID,
    rL-Set-TD
                                        RL-Set-ID.
    uRA-Information
                                        URA-Information
                                                             OPTIONAL,
    αΔT
                                        SAI,
   qA-Cell
                                        GA-Cell
                                                    OPTIONAL.
    qA-AccessPointPosition
                                        GA-AccessPointPosition
                                                                     OPTIONAL,
                                        Received-total-wide-band-power,
    received-total-wide-band-power
    not-Used-secondary-CCPCH-Info
                                                NULL
                                                            OPTIONAL,
    dl-CodeInformation
                                        DL-CodeInformationList-RL-AdditionFailureFDD,
    diversityIndication
                                        DiversityIndication-RL-AdditionFailureFDD,
    -- This IE represents both the Diversity Indication IE and the choice based on the diversity indication as described in
    -- the tabular message format in subclause 9.1.
    sSDT-SupportIndicator
                                        SSDT-SupportIndicator,
   minUL-SIR
                                        UL-SIR,
    maxUL-SIR
                                        UL-SIR,
    closedlooptimingadjustmentmode
                                        Closedlooptimingadjustmentmode OPTIONAL,
    maximumAllowedULTxPower
                                        MaximumAllowedULTxPower,
    maximumDLTxPower
                                        DL-Power,
    minimumDLTxPower
                                        DL-Power,
    neighbouring-UMTS-CellInformation
                                        Neighbouring-UMTS-CellInformation OPTIONAL,
    neighbouring-GSM-CellInformation
                                        Neighbouring-GSM-CellInformation OPTIONAL,
                                        PrimaryCPICH-Power,
    primaryCPICH-Power
                                        PC-Preamble,
    pC-Preamble
    sRB-Delav
                                        SRB-Delay,
    iE-Extensions
                                        ProtocolExtensionContainer { {SuccessfulRL-InformationResponse-RL-AdditionFailureFDD-ExtIEs} } OPTIONAL,
    . . .
}
SuccessfulRL-InformationResponse-RL-AdditionFailureFDD-ExtIEs RNSAP-PROTOCOL-EXTENSION ::= {
     ID id-GA-CellAdditionalShapes
                                                        CRITICALITY ignore EXTENSION GA-CellAdditionalShapes
                                                                                                                                    PRESENCE optional
}|
     ID id-DL-PowerBalancing-ActivationIndicator
                                                        CRITICALITY ignore EXTENSION DL-PowerBalancing-ActivationIndicator
                                                                                                                                    PRESENCE optional
}|
```

```
ID id-HCS-Prio
                                                       CRITICALITY ignore EXTENSION HCS-Prio
                                                                                                                             PRESENCE optional }|
     ID id-Active-MBMS-Bearer-ServiceFDD-PFL
                                                           CRITICALITY ignore EXTENSION Active-MBMS-Bearer-Service-ListFDD-PFL
                                                                                                                                      PRESENCE
optional }
     ID id-EDCH-RLSet-Id
                                                       CRITICALITY ignore EXTENSION RL-Set-ID
                                                                                                                             PRESENCE optional }
     ID id-EDCH-FDD-DL-ControlChannelInformation
                                                       CRITICALITY ignore EXTENSION EDCH-FDD-DL-ControlChannelInformation
                                                                                                                             PRESENCE optional }
     ID id-Initial-DL-DPCH-TimingAdjustment
                                                       CRITICALITY ignore EXTENSION DL-DPCH-TimingAdjustment
                                                                                                                             PRESENCE optional },
    . . .
}
DL-CodeInformationList-RL-AdditionFailureFDD ::= ProtocolIE-Single-Container {{ DL-CodeInformationListIEs-RL-AdditionFailureFDD }}
DL-CodeInformationListIEs-RL-AdditionFailureFDD RNSAP-PROTOCOL-IES ::= {
    { ID id-FDD-DL-CodeInformation CRITICALITY ignore TYPE FDD-DL-CodeInformation
                                                                                      PRESENCE mandatory }
DiversityIndication-RL-AdditionFailureFDD ::= CHOICE {
                                   Combining-RL-AdditionFailureFDD,
    combining
    nonCombining
                                   NonCombining-RL-AdditionFailureFDD
}
Combining-RL-AdditionFailureFDD ::= SEQUENCE {
    rL-ID
                               RL-ID,
                               ProtocolExtensionContainer { { CombiningItem-RL-AdditionFailureFDD-ExtIEs } } OPTIONAL,
    iE-Extensions
    . . .
CombiningItem-RL-AdditionFailureFDD-ExtIEs RNSAP-PROTOCOL-EXTENSION ::= {
     ID id-DCH-InformationResponse
                                           CRITICALITY ignore EXTENSION DCH-InformationResponse
                                                                                                      PRESENCE optional } |
    { ID id-EDCH-FDD-InformationResponse
                                           CRITICALITY ignore EXTENSION EDCH-FDD-InformationResponse
                                                                                                           PRESENCE optional },
    . . .
}
NonCombining-RL-AdditionFailureFDD ::= SEQUENCE {
    dCH-InformationResponse
                               DCH-InformationResponse,
   iE-Extensions
                                               ProtocolExtensionContainer { { NonCombiningItem-RL-AdditionFailureFDD-ExtIEs } } OPTIONAL.
    . . .
}
NonCombiningItem-RL-AdditionFailureFDD-ExtIEs RNSAP-PROTOCOL-EXTENSION ::= {
    { ID id-EDCH-FDD-InformationResponse CRITICALITY ignore EXTENSION EDCH-FDD-InformationResponse
                                                                                                           PRESENCE optional },
    . . .
}
RadioLinkAdditionFailureFDD-Extensions RNSAP-PROTOCOL-EXTENSION ::= {
    { ID id-HS-DSCH-serving-cell-change-informationResponse CRITICALITY ignore EXTENSION HS-DSCH-serving-cell-change-informationResponse
    PRESENCE optional }
    { ID id-E-DCH-Serving-cell-change-informationResponse CRITICALITY ignore EXTENSION E-DCH-Serving-cell-change-informationResponse
    PRESENCE optional },
    . . .
    -- RADIO LINK ADDITION FAILURE TDD
```

```
RadioLinkAdditionFailureTDD ::= SEQUENCE {
                                   ProtocolIE-Container
                                                              {{RadioLinkAdditionFailureTDD-IEs}},
   protocolIEs
                                   ProtocolExtensionContainer {{RadioLinkAdditionFailureTDD-Extensions}}
   protocolExtensions
                                                                                                                          OPTIONAL,
    . . .
}
RadioLinkAdditionFailureTDD-IEs RNSAP-PROTOCOL-IES ::= {
     ID id-CauseLevel-RL-AdditionFailureTDD CRITICALITY ignore TYPE CauseLevel-RL-AdditionFailureTDD PRESENCE mandatory }
    { ID id-CriticalityDiagnostics
                                          CRITICALITY ignore TYPE CriticalityDiagnostics
                                                                                               PRESENCE optional },
    . . .
CauseLevel-RL-AdditionFailureTDD ::= CHOICE {
   generalCause
                      GeneralCauseList-RL-AdditionFailureTDD,
   rLSpecificCause
                       RLSpecificCauseList-RL-AdditionFailureTDD,
    . . .
}
GeneralCauseList-RL-AdditionFailureTDD ::= SEQUENCE {
   cause
                               Cause,
   iE-Extensions
                               ProtocolExtensionContainer { { GeneralCauseItem-RL-AdditionFailureTDD-ExtIEs } }
                                                                                                                 OPTIONAL.
    . . .
GeneralCauseItem-RL-AdditionFailureTDD-ExtIEs RNSAP-PROTOCOL-EXTENSION ::= {
    . . .
RLSpecificCauseList-RL-AdditionFailureTDD ::= SEQUENCE {
    unsuccessful-RL-InformationRespItem-RL-AdditionFailureTDD
                                                              Unsuccessful-RL-InformationRespItem-RL-AdditionFailureTDD,
                                                              ProtocolExtensionContainer { { RLSpecificCauseItem-RL-AdditionFailureTDD-ExtIEs } }
   iE-Extensions
       OPTIONAL,
    . . .
}
RLSpecificCauseItem-RL-AdditionFailureTDD-ExtIEs RNSAP-PROTOCOL-EXTENSION ::= {
    . . .
}
Unsuccessful-RL-InformationRespItem-RL-AdditionFailureTDD ::= ProtocolIE-Single-Container { {Unsuccessful-RL-InformationRespItemIE-RL-
AdditionFailureTDD } }
Unsuccessful-RL-InformationRespItemIE-RL-AdditionFailureTDD RNSAP-PROTOCOL-IES ::= {
    { ID
          id-UnsuccessfulRL-InformationResponse-RL-AdditionFailureTDD CRITICALITY ignore TYPE UnsuccessfulRL-InformationResponse-RL-
AdditionFailureTDD PRESENCE mandatory }
}
UnsuccessfulRL-InformationResponse-RL-AdditionFailureTDD ::= SEQUENCE {
   rL-ID
                               RL-ID,
   cause
                               Cause,
                               ProtocolExtensionContainer { {UnsuccessfulRL-InformationResponse-RL-AdditionFailureTDD-ExtIEs} } OPTIONAL,
   iE-Extensions
```

```
. . .
}
UnsuccessfulRL-InformationResponse-RL-AdditionFailureTDD-ExtIEs RNSAP-PROTOCOL-EXTENSION ::= {
   . . .
}
RadioLinkAdditionFailureTDD-Extensions RNSAP-PROTOCOL-EXTENSION ::= {
   . . .
  *****
_ _
-- RADIO LINK DELETION REQUEST
    RadioLinkDeletionRequest ::= SEQUENCE {
                                                      {{RadioLinkDeletionReguest-IEs}},
   protocolIEs
                               ProtocolIE-Container
                              ProtocolExtensionContainer {{RadioLinkDeletionRequest-Extensions}}
   protocolExtensions
                                                                                                        OPTIONAL,
   . . .
}
RadioLinkDeletionRequest-IEs RNSAP-PROTOCOL-IES ::= {
   { ID id-RL-InformationList-RL-DeletionRqst CRITICALITY notify TYPE RL-InformationList-RL-DeletionRqst
                                                                                                PRESENCE mandatory },
   . . .
}
                                     ::= SEQUENCE (SIZE (1..maxNrOfRLs)) OF ProtocolIE-Single-Container { {RL-Information-RL-DeletionRgst-
RL-InformationList-RL-DeletionRqst
IEs} }
RL-Information-RL-DeletionRqst-IEs RNSAP-PROTOCOL-IES ::= {
   { ID id-RL-Information-RL-DeletionRqst
                                      CRITICALITY notify TYPE RL-Information-RL-DeletionRqst PRESENCE mandatory
}
RL-Information-RL-DeletionRqst ::= SEQUENCE {
   rL-ID
                           RL-ID,
                           ProtocolExtensionContainer { {RL-Information-RL-DeletionRgst-ExtIEs } } OPTIONAL,
   iE-Extensions
   . . .
}
RL-Information-RL-DeletionRqst-ExtIEs RNSAP-PROTOCOL-EXTENSION ::= {
   . . .
}
RadioLinkDeletionRequest-Extensions RNSAP-PROTOCOL-EXTENSION ::= {
   . . .
}
  _ _
-- RADIO LINK DELETION RESPONSE
_ _
```

443

RadioLinkDeletionResponse ::= SEQUENCE { protocollEs ProtocolIE-Container {{RadioLinkDeletionResponse-IEs}}, protocolExtensions ProtocolExtensionContainer {{RadioLinkDeletionResponse-Extensions}} OPTIONAL, . . . ļ RadioLinkDeletionResponse-IES RNSAP-PROTOCOL-IES ::= { { ID id-CriticalityDiagnostics CRITICALITY ignore TYPE CriticalityDiagnostics PRESENCE optional }, . . . } RadioLinkDeletionResponse-Extensions RNSAP-PROTOCOL-EXTENSION ::= { _ _ RADIO LINK RECONFIGURATION PREPARE FDD RadioLinkReconfigurationPrepareFDD ::= SEQUENCE { protocolIEs ProtocolIE-Container {{RadioLinkReconfigurationPrepareFDD-IEs}}, ProtocolExtensionContainer {{RadioLinkReconfigurationPrepareFDD-Extensions}} protocolExtensions OPTIONAL, . . . } RadioLinkReconfigurationPrepareFDD-IEs RNSAP-PROTOCOL-IES ::= { ID id-AllowedQueuingTime CRITICALITY reject TYPE AllowedQueuingTime PRESENCE optional } | ID id-UL-DPCH-Information-RL-ReconfPrepFDD CRITICALITY reject TYPE UL-DPCH-Information-RL-ReconfPrepFDD PRESENCE optional { ID id-DL-DPCH-Information-RL-ReconfPrepFDD CRITICALITY reject TYPE DL-DPCH-Information-RL-ReconfPrepFDD PRESENCE optional ID id-FDD-DCHs-to-Modify CRITICALITY reject TYPE FDD-DCHs-to-Modify PRESENCE optional ID id-DCHs-to-Add-FDD CRITICALITY reject TYPE DCH-FDD-Information PRESENCE optional ID id-DCH-DeleteList-RL-ReconfPrepFDD CRITICALITY reject TYPE DCH-DeleteList-RL-ReconfPrepFDD PRESENCE optional } ID id-RL-InformationList-RL-ReconfPrepFDD CRITICALITY reject TYPE RL-InformationList-RL-ReconfPrepFDD PRESENCE optional } ID id-Transmission-Gap-Pattern-Sequence-Information CRITICALITY reject TYPE Transmission-Gap-Pattern-Sequence-Information PRESENCE optional }, . . . UL-DPCH-Information-RL-ReconfPrepFDD ::= SEQUENCE { ul-ScramblingCode UL-ScramblingCode OPTIONAL, ul-SIRTarget UL-SIR OPTIONAL, minUL-ChannelisationCodeLength MinUL-ChannelisationCodeLength OPTIONAL, maxNrOfUL-DPDCHs MaxNrOfUL-DPCHs OPTIONAL -- This IE shall be present if minUL-ChannelisationCodeLength equals to 4 --, ul-PunctureLimit PunctureLimit OPTIONAL, tFCS TFCS OPTIONAL, ul-DPCCH-SlotFormat UL-DPCCH-SlotFormat OPTIONAL, DiversityMode OPTIONAL, diversityMode not-Used-sSDT-CellIDLength NULL OPTIONAL,

```
not-Used-s-FieldLength
                                                     OPTIONAL,
                                    NULL
    iE-Extensions
                                    ProtocolExtensionContainer { {UL-DPCH-Information-RL-ReconfPrepFDD-ExtIEs } } OPTIONAL,
    . . .
UL-DPCH-Information-RL-ReconfPrepFDD-ExtIEs RNSAP-PROTOCOL-EXTENSION ::= {
    { ID id-UL-DPDCHIndicatorEDCH CRITICALITY reject
                                                             EXTENSION UL-DPDCHIndicatorEDCH PRESENCE optional },
    . . .
}
DL-DPCH-Information-RL-ReconfPrepFDD ::= SEQUENCE {
    t FCS
                                    TFCS
                                            OPTIONAL,
    dl-DPCH-SlotFormat
                                    DL-DPCH-SlotFormat
                                                             OPTIONAL,
    nrOfDLchannelisationcodes
                                    NrOfDLchannelisationcodes OPTIONAL,
    tFCI-SignallingMode
                                    TFCI-SignallingMode
                                                            OPTIONAL,
    tFCI-Presence
                                    TFCI-Presence
                                                             OPTIONAL
    -- This IE shall be present if DL DPCH Slot Format IE is from 12 to 16 --,
    multiplexingPosition
                                    MultiplexingPosition
                                                                 OPTIONAL,
   limitedPowerIncrease
                                    LimitedPowerIncrease
                                                                 OPTIONAL,
    iE-Extensions
                                    ProtocolExtensionContainer { {DL-DPCH-Information-RL-ReconfPrepFDD-ExtIEs} } OPTIONAL,
    . . .
DL-DPCH-Information-RL-ReconfPrepFDD-ExtIEs RNSAP-PROTOCOL-EXTENSION ::= {
    { ID id-DL-DPCH-Power-Information-RL-ReconfPrepFDD CRITICALITY reject EXTENSION DL-DPCH-Power-Information-RL-ReconfPrepFDD PRESENCE optional
    },
    . . .
}
DL-DPCH-Power-Information-RL-ReconfPrepFDD ::= SEQUENCE {
    powerOffsetInformation
                                            PowerOffsetInformation-RL-ReconfPrepFDD,
    fdd-TPC-DownlinkStepSize
                                            FDD-TPC-DownlinkStepSize,
    innerLoopDLPCStatus
                                            InnerLoopDLPCStatus,
                                            ProtocolExtensionContainer { { DL-DPCH-Power-Information-RL-ReconfPrepFDD-ExtIEs } } OPTIONAL,
    iE-Extensions
    . . .
DL-DPCH-Power-Information-RL-ReconfPrepFDD-ExtIEs RNSAP-PROTOCOL-EXTENSION ::= {
    . . .
}
PowerOffsetInformation-RL-ReconfPrepFDD ::= SEQUENCE {
                                            PowerOffset,
   pO1-ForTFCI-Bits
                                            PowerOffset,
   pO2-ForTPC-Bits
                                            PowerOffset,
   pO3-ForPilotBits
    iE-Extensions
                                            ProtocolExtensionContainer { { PowerOffsetInformation-RL-ReconfPrepFDD-ExtIEs } } OPTIONAL,
    . . .
}
PowerOffsetInformation-RL-ReconfPrepFDD-ExtIEs RNSAP-PROTOCOL-EXTENSION ::= {
    . . .
DCH-DeleteList-RL-ReconfPrepFDD
                                            ::= SEQUENCE (SIZE (0..maxNrOfDCHs)) OF DCH-DeleteItem-RL-ReconfPrepFDD
```

DCH-DeleteItem-RL-ReconfPrepFDD ::= SEQUENCE { dCH-ID DCH-ID. iE-Extensions ProtocolExtensionContainer { {DCH-DeleteItem-RL-ReconfPrepFDD-ExtIEs} } OPTIONAL, . . . } DCH-DeleteItem-RL-ReconfPrepFDD-ExtIEs RNSAP-PROTOCOL-EXTENSION ::= { ::= SEQUENCE (SIZE (0..maxNrOfRLs)) OF ProtocolIE-Single-Container { {RL-Information-RL-ReconfPrepFDD-RL-InformationList-RL-ReconfPrepFDD IEs} } RL-Information-RL-ReconfPrepFDD-IEs RNSAP-PROTOCOL-IES ::= { { ID id-RL-Information-RL-ReconfPrepFDD CRITICALITY reject TYPE RL-Information-RL-ReconfPrepFDD PRESENCE mandatory RL-Information-RL-ReconfPrepFDD ::= SEQUENCE { rL-TD RL-ID. not-Used-sSDT-Indication NULT.T. OPTIONAL, NULL not-Used-sSDT-CellIdentity OPTIONAL, transmitDiversityIndicator TransmitDiversityIndicator OPTIONAL, -- This IE shall be present if Diversity Mode IE is present in UL DPCH Information IE and is not equal to "none" ProtocolExtensionContainer { {RL-Information-RL-ReconfPrepFDD-ExtIEs} } OPTIONAL. iE-Extensions . . . RL-Information-RL-ReconfPrepFDD-ExtIEs RNSAP-PROTOCOL-EXTENSION ::= { ID id-DLReferencePower CRITICALITY ignore EXTENSION DL-Power PRESENCE optional } ID id-RL-Specific-DCH-Info CRITICALITY ignore EXTENSION RL-Specific-DCH-Info PRESENCE optional } ID id-DL-DPCH-TimingAdjustment CRITICALITY reject EXTENSION DL-DPCH-TimingAdjustment PRESENCE optional } ID id-Phase-Reference-Update-Indicator CRITICALITY ignore EXTENSION Phase-Reference-Update-Indicator PRESENCE optional } ID id-RL-Specific-EDCH-Information EXTENSION RL-Specific-EDCH-Information PRESENCE optional }| CRITICALITY reject ID id-EDCH-RL-Indication PRESENCE optional }, CRITICALITY reject EXTENSION EDCH-RL-Indication . . . RadioLinkReconfigurationPrepareFDD-Extensions RNSAP-PROTOCOL-EXTENSION ::= { ID id-HSDSCH-FDD-Information CRITICALITY reject EXTENSION HSDSCH-FDD-Information PRESENCE optional} ID id-HSDSCH-Information-to-Modify CRITICALITY reject EXTENSION HSDSCH-Information-to-Modify PRESENCE optional} ID id-HSDSCH-MACdFlows-to-Add CRITICALITY reject EXTENSION HSDSCH-MACdFlows-Information PRESENCE optional} ID id-HSDSCH-MACdFlows-to-Delete CRITICALITY reject EXTENSION HSDSCH-MACdFlows-to-Delete PRESENCE optional} ID id-HSPDSCH-RL-ID PRESENCE optional } CRITICALITY reject EXTENSION RL-ID ID id-EDPCH-Information CRITICALITY reject EXTENSION EDPCH-Information-RLReconfPrepare-FDD PRESENCE optional } | ID id-EDCH-FDD-Information CRITICALITY reject EXTENSION EDCH-FDD-Information PRESENCE optional} ID id-EDCH-FDD-Information-To-Modify CRITICALITY reject EXTENSION EDCH-FDD-Information-To-Modify PRESENCE optional } ID id-EDCH-MACdFlows-To-Add CRITICALITY reject EXTENSION EDCH-MACdFlows-Information PRESENCE optional } ID id-EDCH-MACdFlows-To-Delete PRESENCE optional } | CRITICALITY reject EXTENSION EDCH-MACdFlows-To-Delete ID id-Serving-EDCHRL-Id CRITICALITY reject EXTENSION EDCH-Serving-RL PRESENCE optional } { ID id-F-DPCH-Information-RL-ReconfPrepFDD CRITICALITY reject EXTENSION F-DPCH-Information-RL-ReconfPrepFDD PRESENCE optional},

F-DPCH-Information-RL-ReconfPrepFDD ::= SEQUENCE powerOffsetInformation PowerOffsetInformation-F-DPCH-RL-ReconfPrepFDD, fdd-dl-TPC-DownlinkStepSize FDD-TPC-DownlinkStepSize, limitedPowerIncrease LimitedPowerIncrease, innerLoopDLPCStatus InnerLoopDLPCStatus, iE-Extensions ProtocolExtensionContainer { { F-DPCH-Information-RL-ReconfPrepFDD-ExtIEs } } OPTIONAL, F-DPCH-Information-RL-ReconfPrepFDD-ExtIEs RNSAP-PROTOCOL-EXTENSION ::= { . . . PowerOffsetInformation-F-DPCH-RL-ReconfPrepFDD ::= SEQUENCE { po2-ForTPC-Bits PowerOffset, ProtocolExtensionContainer { { PowerOffsetInformation-F-DPCH-RL-ReconfPrepFDD-ExtIEs } } iE-Extensions OPTIONAL, . . . PowerOffsetInformation-F-DPCH-RL-ReconfPrepFDD-ExtIEs RNSAP-PROTOCOL-EXTENSION ::= { _ _ -- RADIO LINK RECONFIGURATION PREPARE TDD ******* RadioLinkReconfigurationPrepareTDD ::= SEQUENCE { {{RadioLinkReconfigurationPrepareTDD-IEs}}, protocolIEs ProtocolIE-Container protocolExtensions ProtocolExtensionContainer {{RadioLinkReconfigurationPrepareTDD-Extensions}} OPTIONAL, . . . } RadioLinkReconfigurationPrepareTDD-IEs RNSAP-PROTOCOL-IES ::= { ID id-AllowedQueuingTime CRITICALITY reject TYPE AllowedQueuingTime PRESENCE optional } | ID id-UL-CCTrCH-InformationAddList-RL-ReconfPrepTDD CRITICALITY notify TYPE UL-CCTrCH-InformationAddList-RL-ReconfPrepTDDPRESENCE optional ID id-UL-CCTrCH-InformationModifyList-RL-ReconfPrepTDD CRITICALITY notify TYPE UL-CCTrCH-InformationModifyList-RL-ReconfPrepTDD PRESENCE optional } PRESENCE { ID id-UL-CCTrCH-InformationDeleteList-RL-ReconfPrepTDD CRITICALITY notify TYPE UL-CCTrCH-InformationDeleteList-RL-ReconfPrepTDD optional } ID id-DL-CCTrCH-InformationAddList-RL-ReconfPrepTDD CRITICALITY notify TYPE DL-CCTrCH-InformationAddList-RL-ReconfPrepTDDPRESENCE optional ID id-DL-CCTrCH-InformationModifyList-RL-ReconfPrepTDD CRITICALITY notify TYPE DL-CCTrCH-InformationModifyList-RL-ReconfPrepTDD PRESENCE optional } | { ID id-DL-CCTrCH-InformationDeleteList-RL-ReconfPrepTDD CRITICALITY notify TYPE DL-CCTrCH-InformationDeleteList-RL-ReconfPrepTDD PRESENCE optional } | ID id-TDD-DCHs-to-Modify CRITICALITY reject TYPE TDD-DCHs-to-Modify PRESENCE optional { ID id-DCHs-to-Add-TDD CRITICALITY reject TYPE DCH-TDD-Information PRESENCE optional

```
ID id-DCH-DeleteList-RL-ReconfPrepTDD
                                                CRITICALITY reject TYPE DCH-DeleteList-RL-ReconfPrepTDD
                                                                                                              PRESENCE optional }
     ID id-DSCH-ModifyList-RL-ReconfPrepTDD
                                                CRITICALITY reject TYPE DSCH-ModifyList-RL-ReconfPrepTDD
                                                                                                              PRESENCE optional }
     ID id-DSCHs-to-Add-TDD
                                   CRITICALITY reject TYPE DSCH-TDD-Information
                                                                                            PRESENCE optional }
     ID id-DSCH-DeleteList-RL-ReconfPrepTDD
                                                CRITICALITY reject TYPE DSCH-DeleteList-RL-ReconfPrepTDD
                                                                                                              PRESENCE optional }
     ID id-USCH-ModifyList-RL-ReconfPrepTDD
                                                CRITICALITY reject TYPE USCH-ModifyList-RL-ReconfPrepTDD
                                                                                                              PRESENCE optional
                               CRITICALITY reject TYPE USCH-Information
                                                                                    PRESENCE optional } |
     ID id-USCHs-to-Add
     ID id-USCH-DeleteList-RL-ReconfPrepTDD
                                                CRITICALITY reject TYPE USCH-DeleteList-RL-ReconfPrepTDD
                                                                                                              PRESENCE optional },
    . . .
                                                    ::= SEQUENCE (SIZE (0..maxNrOfCCTrCHs)) OF ProtocolIE-Single-Container { {UL-CCTrCH-
UL-CCTrCH-InformationAddList-RL-ReconfPrepTDD
AddInformation-RL-ReconfPrepTDD-IEs } }
UL-CCTrCH-AddInformation-RL-ReconfPrepTDD-IEs RNSAP-PROTOCOL-IES ::= {
    { ID id-UL-CCTrCH-AddInformation-RL-ReconfPrepTDD CRITICALITY notify TYPE UL-CCTrCH-AddInformation-RL-ReconfPrepTDD PRESENCE mandatory
UL-CCTrCH-AddInformation-RL-ReconfPrepTDD ::= SEQUENCE {
    cCTrCH-ID
                                CCTrCH-ID,
    tFCS
                                TFCS,
    tFCI-Coding
                                TFCI-Coding,
                                    PunctureLimit,
    punctureLimit
                                    ProtocolExtensionContainer { {UL-CCTrCH-AddInformation-RL-ReconfPrepTDD-ExtIEs } } OPTIONAL,
    iE-Extensions
    . . .
UL-CCTrCH-AddInformation-RL-ReconfPrepTDD-ExtIEs RNSAP-PROTOCOL-EXTENSION ::= {
    { ID id-UL-SIRTarget
                                CRITICALITY reject
                                                        EXTENSION
                                                                        UL-SIR
                                                                                    PRESENCE optional } |
    -- This IE shall be mandatory for 1.28Mcps TDD, not applicable for 3.84Mcps TDD.
    { ID id-TDD-TPC-UplinkStepSize-InformationAdd-LCR-RL-ReconfPrepTDD CRITICALITY reject EXTENSION TDD-TPC-UplinkStepSize-LCR PRESENCE optional
        },
    -- Mandatory for 1.28Mcps TDD, not applicable to 3.84Mcps TDD
    . . .
UL-CCTrCH-InformationModifyList-RL-ReconfPrepTDD
                                                        ::= SEQUENCE (SIZE (0..maxNrOfCCTrCHs)) OF ProtocollE-Single-Container { {UL-CCTrCH-
ModifyInformation-RL-ReconfPrepTDD-IEs } }
UL-CCTrCH-ModifyInformation-RL-ReconfPrepTDD-IEs RNSAP-PROTOCOL-IES ::= {
    { ID id-UL-CCTrCH-ModifyInformation-RL-ReconfPrepTDD CRITICALITY notify TYPE UL-CCTrCH-ModifyInformation-RL-ReconfPrepTDD PRESENCE
mandatory }
}
UL-CCTrCH-ModifyInformation-RL-ReconfPrepTDD ::= SEQUENCE {
    cCTrCH-ID
                                CCTrCH-ID,
    tFCS
                                TFCS
                                            OPTIONAL,
    tFCI-Coding
                                TFCI-Coding
                                                        OPTIONAL,
    punctureLimit
                                    PunctureLimit
                                                                OPTIONAL,
    iE-Extensions
                                    ProtocolExtensionContainer { {UL-CCTrCH-ModifyInformation-RL-ReconfPrepTDD-ExtIEs} } OPTIONAL,
    . . .
UL-CCTrCH-ModifyInformation-RL-ReconfPrepTDD-ExtIEs RNSAP-PROTOCOL-EXTENSION ::= {
    { ID id-UL-SIRTarget
                                CRITICALITY reject
                                                        EXTENSION
                                                                        UL-SIR
                                                                                    PRESENCE optional } |
```

```
-- This IE shall be applicable for 1.28Mcps TDD only.
    { ID id-TDD-TPC-UplinkStepSize-InformationModify-LCR-RL-ReconfPrepTDD CRITICALITY reject EXTENSION TDD-TPC-UplinkStepSize-LCR PRESENCE
    optional },
    -- Applicable to 1.28Mcps TDD only
    . . .
ļ
UL-CCTrCH-InformationDeleteList-RL-ReconfPrepTDD
                                                     ::= SEOUENCE (SIZE (0..maxNrOfCCTrCHs)) OF Protocolle-Single-Container { {UL-CCTrCH-
DeleteInformation-RL-ReconfPrepTDD-IEs } }
UL-CCTrCH-DeleteInformation-RL-ReconfPrepTDD-IEs RNSAP-PROTOCOL-IES ::= {
    { ID id-UL-CCTrCH-DeleteInformation-RL-ReconfPrepTDD CRITICALITY notify TYPE UL-CCTrCH-DeleteInformation-RL-ReconfPrepTDD PRESENCE
mandatory }
UL-CCTrCH-DeleteInformation-RL-ReconfPrepTDD ::= SEQUENCE {
    cCTrCH-ID
                               CCTrCH-ID,
                                   ProtocolExtensionContainer { {UL-CCTrCH-DeleteInformation-RL-ReconfPrepTDD-ExtIEs } } OPTIONAL,
    iE-Extensions
    . . .
}
UL-CCTrCH-DeleteInformation-RL-ReconfPrepTDD-ExtIEs RNSAP-PROTOCOL-EXTENSION ::= {
DL-CCTrCH-InformationAddList-RL-ReconfPrepTDD
                                                ::= SEQUENCE (SIZE (0..maxNrOfCCTrCHs)) OF Protocolle-Single-Container { {DL-CCTrCH-
AddInformation-RL-ReconfPrepTDD-IEs } }
DL-CCTrCH-AddInformation-RL-ReconfPrepTDD-IEs RNSAP-PROTOCOL-IES ::= {
    { ID id-DL-CCTrCH-InformationAddItem-RL-ReconfPrepTDD CRITICALITY notify TYPE DL-CCTrCH-InformationAddItem-RL-ReconfPrepTDDPRESENCE
mandatory }
}
DL-CCTrCH-InformationAddItem-RL-ReconfPrepTDD ::= SEQUENCE {
    cCTrCH-ID
                               CCTrCH-ID,
    tFCS
                               TFCS,
    tFCI-Coding
                             TFCI-Coding,
    punctureLimit
                               PunctureLimit,
    cCTrCH-TPCList
                                   CCTrCH-TPCAddList-RL-ReconfPrepTDD OPTIONAL,
    iE-Extensions
                                   ProtocolExtensionContainer { {DL-CCTrCH-InformationAddItem-RL-ReconfPrepTDD-ExtIEs } } OPTIONAL,
    . . .
DL-CCTrCH-InformationAddItem-RL-ReconfPrepTDD-ExtIEs RNSAP-PROTOCOL-EXTENSION ::= {
    { ID id-TDD-TPC-DownlinkStepSize-InformationAdd-RL-ReconfPrepTDD CRITICALITY reject EXTENSION TDD-TPC-DownlinkStepSize PRESENCE optional
       },
    . . .
}
CCTrCH-TPCAddList-RL-ReconfPrepTDD ::= SEOUENCE (SIZE (1..maxNrOfCCTrCHs)) OF CCTrCH-TPCAddItem-RL-ReconfPrepTDD
CCTrCH-TPCAddItem-RL-ReconfPrepTDD ::= SEQUENCE {
    cCTrCH-ID
                                   CCTrCH-ID,
    iE-Extensions
                                   ProtocolExtensionContainer { { CCTrCH-TPCAddItem-RL-ReconfPrepTDD-ExtIEs } } OPTIONAL,
```

```
. . .
}
CCTrCH-TPCAddItem-RL-ReconfPrepTDD-ExtIEs RNSAP-PROTOCOL-EXTENSION ::= {
    . . .
}
DL-CCTrCH-InformationModifyList-RL-ReconfPrepTDD
                                                     ::= SEQUENCE (SIZE (0..maxNrOfCCTrCHs)) OF Protocolle-Single-Container { {DL-CCTrCH-
ModifyInformation-RL-ReconfPrepTDD-IEs} }
DL-CCTrCH-ModifyInformation-RL-ReconfPrepTDD-IEs RNSAP-PROTOCOL-IES ::= {
    { ID id-DL-CCTrCH-InformationModifyItem-RL-ReconfPrepTDD CRITICALITY notify TYPE DL-CCTrCH-InformationModifyItem-RL-ReconfPrepTDD PRESENCE
mandatory }
}
DL-CCTrCH-InformationModifyItem-RL-ReconfPrepTDD ::= SEQUENCE {
    cCTrCH-ID
                       CCTrCH-ID,
                             TFCS
    tFCS
                                           OPTIONAL,
    tFCI-Coding
                             TFCI-Coding
                                                       OPTIONAL,
    punctureLimit
                                PunctureLimit
                                                               OPTIONAL,
    cCTrCH-TPCList
                                   CCTrCH-TPCModifyList-RL-ReconfPrepTDD
                                                                               OPTIONAL,
                                   ProtocolExtensionContainer { {DL-CCTrCH-InformationModifyItem-RL-ReconfPrepTDD-ExtIEs } } OPTIONAL,
    iE-Extensions
    . . .
DL-CCTrCH-InformationModifyItem-RL-ReconfPrepTDD-ExtIEs RNSAP-PROTOCOL-EXTENSION ::= {
    { ID id-TDD-TPC-DownlinkStepSize-InformationModify-RL-ReconfPrepTDD CRITICALITY reject
                                                                                               EXTENSION TDD-TPC-DownlinkStepSize PRESENCE
    optional},
    . . .
}
CCTrCH-TPCModifyList-RL-ReconfPrepTDD ::= SEQUENCE (SIZE (1..maxNrOfCCTrCHs)) OF CCTrCH-TPCModifyItem-RL-ReconfPrepTDD
CCTrCH-TPCModifyItem-RL-ReconfPrepTDD ::= SEQUENCE {
                                   CCTrCH-ID,
    cCTrCH-ID
                                   ProtocolExtensionContainer { { CCTrCH-TPCModifyItem-RL-ReconfPrepTDD-ExtIEs } } OPTIONAL,
   iE-Extensions
    . . .
CCTrCH-TPCModifyItem-RL-ReconfPrepTDD-ExtIEs RNSAP-PROTOCOL-EXTENSION ::= {
    . . .
DL-CCTrCH-InformationDeleteList-RL-ReconfPrepTDD
                                                      := SEQUENCE (SIZE (0..maxNrOfCCTrCHs)) OF ProtocollE-Single-Container { {DL-CCTrCH-
DeleteInformation-RL-ReconfPrepTDD-IEs } }
DL-CCTrCH-DeleteInformation-RL-ReconfPrepTDD-IEs RNSAP-PROTOCOL-IES ::= {
    { ID id-DL-CCTrCH-InformationDeleteItem-RL-ReconfPrepTDD CRITICALITY notify TYPE DL-CCTrCH-InformationDeleteItem-RL-ReconfPrepTDD PRESENCE
mandatory }
}
DL-CCTrCH-InformationDeleteItem-RL-ReconfPrepTDD ::= SEQUENCE {
    cCTrCH-ID
                               CCTrCH-ID,
    iE-Extensions
                                   ProtocolExtensionContainer { {DL-CCTrCH-InformationDeleteItem-RL-ReconfPrepTDD-ExtIEs} } OPTIONAL,
```

```
. . .
}
DL-CCTrCH-InformationDeleteItem-RL-ReconfPrepTDD-ExtIEs RNSAP-PROTOCOL-EXTENSION ::= {
    . . .
1
DCH-DeleteList-RL-ReconfPrepTDD
                                            ::= SEQUENCE (SIZE (0..maxNrOfDCHs)) OF DCH-DeleteItem-RL-ReconfPrepTDD
DCH-DeleteItem-RL-ReconfPrepTDD ::= SEQUENCE {
    dCH-ID
                                DCH-ID,
                                ProtocolExtensionContainer { {DCH-DeleteItem-RL-ReconfPrepTDD-ExtIEs} } OPTIONAL,
    iE-Extensions
    . . .
DCH-DeleteItem-RL-ReconfPrepTDD-ExtIEs RNSAP-PROTOCOL-EXTENSION ::= {
    . . .
}
DSCH-ModifyList-RL-ReconfPrepTDD ::= SEQUENCE (SIZE(0..maxNoOfDSCHs)) OF DSCH-ModifyItem-RL-ReconfPrepTDD
DSCH-ModifyItem-RL-ReconfPrepTDD ::= SEQUENCE {
    dSCH-ID
                                        DSCH-ID,
    dl-ccTrCHID
                                        CCTrCH-ID
                                                                         OPTIONAL,
    trChSourceStatisticsDescriptor
                                        TrCH-SrcStatisticsDescr OPTIONAL,
    transportFormatSet
                                        TransportFormatSet
                                                                         OPTIONAL,
    allocationRetentionPriority
                                        AllocationRetentionPriority
                                                                         OPTIONAL,
    schedulingPriorityIndicator
                                        SchedulingPriorityIndicator
                                                                        OPTIONAL,
                                                                         OPTIONAL,
    bLER
                                        BLER
                                        TransportBearerRequestIndicator,
    transportBearerRequestIndicator
    iE-Extensions
                                    ProtocolExtensionContainer { {DSCH-ModifyItem-RL-ReconfPrepTDD-ExtIEs } } OPTIONAL,
    . . .
}
DSCH-ModifyItem-RL-ReconfPrepTDD-ExtIEs RNSAP-PROTOCOL-EXTENSION ::= {
     ID id-TrafficClass
                                    CRITICALITY ignore EXTENSION TrafficClass
                                                                                             PRESENCE optional }
                                                                                                          PRESENCE optional }
    { ID id-BindingID
                                            CRITICALITY ignore
                                                                    EXTENSION BindingID
    -- Shall be ignored if bearer establishment with ALCAP.
    { ID id-TransportLayerAddress
                                                                                TransportLayerAddress
                                                                                                                       optional },
                                            CRITICALITY iqnore
                                                                    EXTENSION
                                                                                                           PRESENCE
    -- Shall be ignored if bearer establishment with ALCAP.
    . . .
DSCH-DeleteList-RL-ReconfPrepTDD ::= SEQUENCE (SIZE(0..maxNoOfDSCHs)) OF DSCH-DeleteItem-RL-ReconfPrepTDD
DSCH-DeleteItem-RL-ReconfPrepTDD ::= SEQUENCE {
    dSCH-ID
                                        DSCH-ID.
    iE-Extensions
                                    ProtocolExtensionContainer { {DSCH-DeleteItem-RL-ReconfPrepTDD-ExtIEs} } OPTIONAL,
    . . .
}
DSCH-DeleteItem-RL-ReconfPrepTDD-ExtIEs RNSAP-PROTOCOL-EXTENSION ::= {
    . . .
}
```

USCH-ModifyList-RL-ReconfPrepTDD ::= SEQUENCE (SIZE(0..maxNoOfUSCHs)) OF USCH-ModifyItem-RL-ReconfPrepTDD

```
USCH-ModifyItem-RL-ReconfPrepTDD ::= SEQUENCE {
    uSCH-ID
                                        USCH-ID.
    ul-ccTrCHID
                                        CCTrCH-ID
                                                                         OPTIONAL,
    trChSourceStatisticsDescriptor
                                        TrCH-SrcStatisticsDescr OPTIONAL,
    transportFormatSet
                                        TransportFormatSet
                                                                         OPTIONAL,
    allocationRetentionPriority
                                        AllocationRetentionPriority
                                                                         OPTIONAL,
    schedulingPriorityIndicator
                                        SchedulingPriorityIndicator
                                                                         OPTIONAL,
    bler
                                        BLER
                                                                         OPTIONAL,
    transportBearerRequestIndicator
                                        TransportBearerRequestIndicator,
    rb-Info
                                        RB-Info
                                                                         OPTIONAL.
    iE-Extensions
                                        ProtocolExtensionContainer { {USCH-ModifyItem-RL-ReconfPrepTDD-ExtIEs} } OPTIONAL,
    . . .
USCH-ModifyItem-RL-ReconfPrepTDD-ExtIEs RNSAP-PROTOCOL-EXTENSION ::= {
      ID id-TrafficClass
                                    CRITICALITY ignore EXTENSION TrafficClass
                                                                                             PRESENCE optional }
    { ID id-BindingID
                                                                    BindingID
                                                                                                                     }|
                                    CRITICALITY ignore EXTENSION
                                                                                 PRESENCE
                                                                                                 optional
    -- Shall be ignored if bearer establishment with ALCAP.
    { ID id-TransportLayerAddress
                                                                                 TransportLayerAddress
                                                                                                                        optional }
                                            CRITICALITY ignore
                                                                     EXTENSION
                                                                                                            PRESENCE
    -- Shall be ignored if bearer establishment with ALCAP.
    { ID id-TnlOos
                                        CRITICALITY
                                                        ignore
                                                                     EXTENSION
                                                                                Tnl0os
                                                                                             PRESENCE
                                                                                                            optional }.
    . . .
USCH-DeleteList-RL-ReconfPrepTDD ::= SEQUENCE (SIZE(0..maxNoOfUSCHs)) OF USCH-DeleteItem-RL-ReconfPrepTDD
USCH-DeleteItem-RL-ReconfPrepTDD ::= SEQUENCE {
    uSCH-ID
                                        USCH-ID.
    iE-Extensions
                                    ProtocolExtensionContainer { { USCH-DeleteItem-RL-ReconfPrepTDD-ExtIEs } } OPTIONAL,
    . . .
}
USCH-DeleteItem-RL-ReconfPrepTDD-ExtIEs RNSAP-PROTOCOL-EXTENSION ::= {
    . . .
RadioLinkReconfigurationPrepareTDD-Extensions RNSAP-PROTOCOL-EXTENSION ::= {
      ID id-PrimaryCCPCH-RSCP-RL-ReconfPrepTDD
                                                                CRITICALITY iqnore
                                                                                         EXTENSION
                                                                                                     PrimaryCCPCH-RSCP PRESENCE optional }
      ID id-DL-TimeSlot-ISCP-Info-RL-ReconfPrepTDD
                                                                CRITICALITY iqnore
                                                                                         EXTENSION
                                                                                                     DL-TimeSlot-ISCP-Info PRESENCE optional }
     ID id-DL-Timeslot-ISCP-LCR-Information-RL-ReconfPrepTDD
                                                                                                     DL-TimeSlot-ISCP-LCR-Information PRESENCE
                                                                CRITICALITY ignore
                                                                                         EXTENSION
optional
         }|
      ID id-HSDSCH-TDD-Information
                                                                                                                              PRESENCE optional } |
                                                                CRITICALITY reject
                                                                                         EXTENSION HSDSCH-TDD-Information
     ID id-HSDSCH-Information-to-Modify
                                                                CRITICALITY reject
                                                                                         EXTENSION HSDSCH-Information-to-Modify
                                                                                                                                   PRESENCE
optional}
      ID id-HSDSCH-MACdFlows-to-Add
                                                CRITICALITY reject
                                                                         EXTENSION HSDSCH-MACdFlows-Information
                                                                                                                           PRESENCE optional }
      ID id-HSDSCH-MACdFlows-to-Delete
                                                CRITICALITY reject
                                                                         EXTENSION HSDSCH-MACdFlows-to-Delete
                                                                                                                     PRESENCE optional } |
      ID id-HSPDSCH-RL-ID
                                                CRITICALITY reject
                                                                         EXTENSION RL-ID
                                                                                                     PRESENCE optional }
                                                                EXTENSION RL-ID
      ID id-PDSCH-RL-ID
                                    CRITICALITY ignore
                                                                                     PRESENCE optional }
      ID id-UL-Synchronisation-Parameters-LCR
                                                        CRITICALITY ignore
                                                                                 EXTENSION UL-Synchronisation-Parameters-LCR
                                                                                                                                    PRESENCE
    optional }| -- Mandatory for 1.28Mcps TDD, Not Applicable to 3.84Mcps TDD
    { ID id-RL-Information-RL-ReconfPrepTDD
                                                CRITICALITY ignore
                                                                         EXTENSION
                                                                                    RL-Information-RL-ReconfPrepTDD
                                                                                                                        PRESENCE
                                                                                                                                    optional }
```

```
{ ID id-PrimaryCCPCH-RSCP-Delta
                                      CRITICALITY ignore
                                                            EXTENSION PrimaryCCPCH-RSCP-Delta
                                                                                                  PRESENCE
                                                                                                             optional },
}
RL-Information-RL-ReconfPrepTDD ::= SEOUENCE (SIZE (1..maxNrOfRLs)) OF RL-InformationIE-RL-ReconfPrepTDD
RL-InformationIE-RL-ReconfPrepTDD ::= SEQUENCE {
   rL-TD
                                      RL-ID,
   rL-Specific-DCH-Info
                                      RL-Specific-DCH-Info
                                                                    OPTIONAL,
   iE-Extensions
                                      ProtocolExtensionContainer { { RL-InformationIE-RL-ReconfPrepTDD-ExtIEs } }
                                                                                                                OPTIONAL,
    . . .
}
RL-InformationIE-RL-ReconfPrepTDD-ExtIEs RNSAP-PROTOCOL-EXTENSION ::= {
    _ _
-- RADIO LINK RECONFIGURATION READY FDD
  *****
RadioLinkReconfigurationReadyFDD ::= SEQUENCE {
   protocolIEs
                                  ProtocolIE-Container
                                                            {{RadioLinkReconfigurationReadyFDD-IEs}},
                                  ProtocolExtensionContainer {{RadioLinkReconfigurationReadyFDD-Extensions}}
   protocolExtensions
                                                                                                                           OPTIONAL,
    . . .
}
RadioLinkReconfigurationReadyFDD-IEs RNSAP-PROTOCOL-IES ::= {
    { ID id-RL-InformationResponseList-RL-ReconfReadyFDD
                                                        CRITICALITY ignore TYPE RL-InformationResponseList-RL-ReconfReadyFDD
                                                                                                                              PRESENCE
optional
         } |
                                         CRITICALITY ignore TYPE CriticalityDiagnostics
    { ID id-CriticalityDiagnostics
                                                                                             PRESENCE optional },
    . . .
}
                                                 ::= SEOUENCE (SIZE (0..maxNrOfRLs)) OF ProtocollE-Single-Container { {RL-InformationResponse-
RL-InformationResponseList-RL-ReconfReadyFDD
RL-ReconfReadyFDD-IEs } }
RL-InformationResponse-RL-ReconfReadyFDD-IEs RNSAP-PROTOCOL-IES ::= {
   { ID id-RL-InformationResponseItem-RL-ReconfReadyFDD CRITICALITY ignore TYPE RL-InformationResponseItem-RL-ReconfReadyFDD
                                                                                                                              PRESENCE
mandatory }
}
RL-InformationResponseItem-RL-ReconfReadyFDD ::= SEQUENCE {
   rL-ID
                                      RL-ID,
   max-UL-SIR
                                      UL-SIR
                                                     OPTIONAL,
   min-UL-SIR
                                     UL-SIR
                                                     OPTIONAL,
   maximumDLTxPower
                                      DL-Power
                                                     OPTIONAL,
   minimumDLTxPower
                                      DL-Power
                                                     OPTIONAL,
   not-Used-secondary-CCPCH-Info
                                             NULL
                                                         OPTIONAL,
   dl-CodeInformationList
                                      DL-CodeInformationList-RL-ReconfReadyFDD
                                                                                   OPTIONAL,
                                      DCH-InformationResponseList-RL-ReconfReadyFDD
   dCHInformationResponse
                                                                                   OPTIONAL,
```

```
not-Used-dSCHsToBeAddedOrModified
                                                     OPTIONAL,
                                      NULL
   iE-Extensions
                                      ProtocolExtensionContainer { {RL-InformationResponseItem-RL-ReconfReadyFDD-ExtIEs } } OPTIONAL,
    . . .
RL-InformationResponseItem-RL-ReconfReadyFDD-ExtIEs RNSAP-PROTOCOL-EXTENSION ::= {
     ID id-DL-PowerBalancing-UpdatedIndicator
                                                     CRITICALITY ignore EXTENSION DL-PowerBalancing-UpdatedIndicator
                                                                                                                      PRESENCE optional } |
     ID id-Primary-CPICH-Usage-For-Channel-Estimation CRITICALITY ignore EXTENSION Primary-CPICH-Usage-For-Channel-Estimation PRESENCE
optional }
    { ID id-Secondary-CPICH-Information-Change
                                                     CRITICALITY ignore EXTENSION Secondary-CPICH-Information-Change
                                                                                                                            PRESENCE
optional }
    { ID id-EDCH-FDD-InformationResponse
                                                     CRITICALITY ignore EXTENSION EDCH-FDD-InformationResponse
                                                                                                                            PRESENCE optional
}|
    { ID id-EDCH-RLSet-Id
                                                     CRITICALITY ignore EXTENSION RL-Set-ID
                                                                                                                            PRESENCE
optional }
    { ID id-EDCH-FDD-DL-ControlChannelInformation
                                                     CRITICALITY ignore EXTENSION EDCH-FDD-DL-ControlChannelInformation
                                                                                                                            PRESENCE
optional }.
}
DL-CodeInformationList-RL-ReconfReadyFDD ::= Protocolle-Single-Container {{ DL-CodeInformationListIEs-RL-ReconfReadyFDD }}
DL-CodeInformationListIEs-RL-ReconfReadyFDD RNSAP-PROTOCOL-IES ::= {
    { ID id-FDD-DL-CodeInformation CRITICALITY ignore TYPE FDD-DL-CodeInformation
                                                                                    PRESENCE mandatory }
DCH-InformationResponseList-RL-ReconfReadyFDD
                                                         ::= ProtocolIE-Single-Container { {DCH-InformationResponseListIEs-RL-ReconfReadyFDD} }
DCH-InformationResponseListIEs-RL-ReconfReadyFDD RNSAP-PROTOCOL-IES ::= {
    { ID id-DCH-InformationResponse
                                      CRITICALITY ignore TYPE DCH-InformationResponse
                                                                                           PRESENCE mandatory
RadioLinkReconfigurationReadyFDD-Extensions RNSAP-PROTOCOL-EXTENSION ::= {
     ID id-HSDSCH-RNTI
                                             CRITICALITY ignore
                                                                                                                 PRESENCE optional }
                                                                    EXTENSION HSDSCH-RNTI
     ID id-HSDSCH-FDD-Information-Response
                                             CRITICALITY ignore
                                                                    EXTENSION HSDSCH-FDD-Information-Response
                                                                                                                 PRESENCE optional }
    ID id-MAChs-ResetIndicator
                                             CRITICALITY ignore
                                                                    EXTENSION MAChs-ResetIndicator
                                                                                                                 PRESENCE optional },
    . . .
    _ _
-- RADIO LINK RECONFIGURATION READY TDD
   RadioLinkReconfigurationReadyTDD ::= SEQUENCE {
   protocolIEs
                                  ProtocolIE-Container
                                                            {{RadioLinkReconfigurationReadyTDD-IEs}},
   protocolExtensions
                                  ProtocolExtensionContainer {{RadioLinkReconfigurationReadyTDD-Extensions}}
                                                                                                                           OPTIONAL,
    . . .
}
RadioLinkReconfigurationReadyTDD-IEs RNSAP-PROTOCOL-IES ::= {
    { ID id-RL-InformationResponse-RL-ReconfReadyTDD
                          CRITICALITY ignore TYPE RL-InformationResponse-RL-ReconfReadyTDD PRESENCE optional
```

```
--This RL-InformationResponse-RL-ReconfReadyTDD is for the first RL repetition in the list.
    --Repetitions 2 and on are defined in Multiple-RL-InformationResponse-RL-ReconfReadyTDD.
    { ID id-CriticalityDiagnostics
                                            CRITICALITY ignore TYPE CriticalityDiagnostics
                                                                                                   PRESENCE optional }.
    . . .
RL-InformationResponse-RL-ReconfReadyTDD ::= SEQUENCE {
    rL-ID
                                    RL-ID,
    max-UL-SIR
                                    UL-STR
                                                     OPTIONAL,
   min-UL-SIR
                                    UL-SIR
                                                     OPTIONAL,
    maximumDLTxPower
                                    DL-Power
                                                    OPTIONAL,
    minimumDLTxPower
                                    DL-Power
                                                     OPTIONAL,
    secondary-CCPCH-Info-TDD
                                    Secondary-CCPCH-Info-TDD
                                                                OPTIONAL.
    ul-CCTrCH-Information
                                    UL-CCTrCH-InformationList-RL-ReconfReadyTDD
                                                                                     OPTIONAL.
    dl-CCTrCH-Information
                                    DL-CCTrCH-InformationList-RL-ReconfReadyTDD OPTIONAL,
                                    DCH-InformationResponseList-RL-ReconfReadyTDD
    dCHInformationResponse
                                                                                     OPTIONAL,
                                    DSCHToBeAddedOrModified-RL-ReconfReadyTDD
    dSCHsToBeAddedOrModified
                                                                                 OPTIONAL,
    uSCHsToBeAddedOrModified
                                    USCHToBeAddedOrModified-RL-ReconfReadyTDD
                                                                                 OPTIONAL,
                                    ProtocolExtensionContainer { {RL-InformationResponse-RL-ReconfReadyTDD-ExtIEs } } OPTIONAL,
    iE-Extensions
    . . .
RL-InformationResponse-RL-ReconfReadyTDD-ExtIEs RNSAP-PROTOCOL-EXTENSION ::= {
    { ID id-UL-TimingAdvanceCtrl-LCR
                                                CRITICALITY ignore EXTENSION
                                                                                 UL-TimingAdvanceCtrl-LCR
                                                                                                                           PRESENCE optional }|
    --For 1.28Mcps TDD only
    { ID id-secondary-LCR-CCPCH-Info-TDD
                                                CRITICALITY ignore EXTENSION
                                                                                 Secondary-LCR-CCPCH-Info-TDD
                                                                                                                           PRESENCE optional },
    --For 1.28Mcps TDD only
    . . .
UL-CCTrCH-InformationList-RL-ReconfReadyTDD
                                                    ::= ProtocollE-Single-Container {{UL-CCTrCHInformationListIEs-RL-ReconfReadyTDD}}
UL-CCTrCHInformationListIEs-RL-ReconfReadyTDD RNSAP-PROTOCOL-IES ::= {
    { ID id-UL-CCTrCH-InformationListIE-RL-ReconfReadyTDD CRITICALITY ignore TYPE UL-CCTrCHInformationListIE-RL-ReconfReadyTDD
                                                                                                                                       PRESENCE
mandatory }
}
UL-CCTrCHInformationListIE-RL-ReconfReadyTDD ::= SEOUENCE (SIZE (0..maxNrOfCCTrCHs)) OF UL-CCTrCH-InformationItem-RL-ReconfReadyTDD
UL-CCTrCH-InformationItem-RL-ReconfReadyTDD ::= SEQUENCE {
    cCTrCH-ID
                                    CCTrCH-ID,
    ul-DPCH-AddInformation
                                    UL-DPCH-InformationAddList-RL-ReconfReadyTDD
                                                                                             OPTIONAL.
    --For 3.84Mcps TDD only
    ul-DPCH-ModifyInformation
                                    UL-DPCH-InformationModifyList-RL-ReconfReadyTDD
                                                                                                 OPTIONAL.
    --For 3.84Mcps TDD only
    ul-DPCH-DeleteInformation
                                    UL-DPCH-InformationDeleteList-RL-ReconfReadvTDD
                                                                                                 OPTIONAL,
    iE-Extensions
                                    ProtocolExtensionContainer { {UL-CCTrCH-InformationItem-RL-ReconfReadvTDD-ExtIEs } } OPTIONAL,
    . . .
UL-CCTrCH-InformationItem-RL-ReconfReadyTDD-ExtIEs RNSAP-PROTOCOL-EXTENSION ::= {
    { ID id-UL-DPCH-LCR-InformationAddListIE-RL-ReconfReadyTDD CRITICALITY ignore
                                                                                         EXTENSION
                                                                                                      UL-DPCH-LCR-InformationAddList-RL-
ReconfReadyTDD
                    PRESENCE optional },
    --For 1.28Mcps TDD only
```

```
. . .
}
UL-DPCH-LCR-InformationAddList-RL-ReconfReadyTDD ::= SEQUENCE {
    repetitionPeriod
                                    RepetitionPeriod,
    repetitionLength
                                    RepetitionLength,
                                    TDD-DPCHOffset,
    tDD-DPCHOffset
    uL-TimeslotLCR-Info
                                    UL-TimeslotLCR-Information,
    iE-Extensions
                                    ProtocolExtensionContainer { { UL-DPCH-LCR-InformationAddItem-RL-ReconfReadyTDD-ExtIEs } } OPTIONAL,
    . . .
UL-DPCH-LCR-InformationAddItem-RL-ReconfReadyTDD-ExtIEs RNSAP-PROTOCOL-EXTENSION ::= {
UL-DPCH-InformationAddList-RL-ReconfReadyTDD ::= ProtocollE-Single-Container {{UL-DPCH-InformationAddListIEs-RL-ReconfReadyTDD}}
UL-DPCH-InformationAddListIEs-RL-ReconfReadyTDD RNSAP-PROTOCOL-IES ::= {
    { ID id-UL-DPCH-InformationAddListIE-RL-ReconfReadyTDD CRITICALITY ignore TYPE UL-DPCH-InformationAddListIE-RL-ReconfReadyTDD
                                                                                                                                          PRESENCE
optional }
UL-DPCH-InformationAddListIE-RL-ReconfReadyTDD ::= SEQUENCE {
    repetitionPeriod
                                    RepetitionPeriod,
    repetitionLength
                                    RepetitionLength,
                                    TDD-DPCHOffset,
    tDD-DPCHOffset
    rxTimingDeviationForTA
                                    RxTimingDeviationForTA
                                                                     OPTIONAL,
    uL-Timeslot-Information
                                    UL-Timeslot-Information,
                                    ProtocolExtensionContainer { {UL-DPCH-InformationAddItem-RL-ReconfReadyTDD-ExtIEs} } OPTIONAL,
    iE-Extensions
    . . .
UL-DPCH-InformationAddItem-RL-ReconfReadyTDD-ExtIEs RNSAP-PROTOCOL-EXTENSION ::= {
    . . .
UL-DPCH-InformationModifyList-RL-ReconfReadyTDD ::= ProtocolIE-Single-Container {{UL-DPCH-InformationModifyListIEs-RL-ReconfReadyTDD}}
UL-DPCH-InformationModifyListIEs-RL-ReconfReadyTDD RNSAP-PROTOCOL-IES ::= {
    { ID id-UL-DPCH-InformationModifyListIE-RL-ReconfReadyTDD CRITICALITY ignore TYPE UL-DPCH-InformationModifyListIE-RL-ReconfReadyTDD
    PRESENCE mandatory }
UL-DPCH-InformationModifyListIE-RL-ReconfReadyTDD::= SEQUENCE {
    repetitionPeriod
                                    RepetitionPeriod
                                                                 OPTIONAL.
    repetitionLength
                                    RepetitionLength
                                                                 OPTIONAL,
    tDD-DPCHOffset
                                    TDD-DPCHOffset
                                                                 OPTIONAL.
    uL-Timeslot-InformationModifyList-RL-ReconfReadyTDD
                                                                UL-Timeslot-InformationModifyList-RL-ReconfReadyTDD
                                                                                                                           OPTIONAL,
    --For 3.84Mcps TDD only
                                    ProtocolExtensionContainer { {UL-DPCH-InformationModifyItem-RL-ReconfReadyTDD-ExtIEs } } OPTIONAL,
    iE-Extensions
    . . .
```

```
UL-DPCH-InformationModifyItem-RL-ReconfReadyTDD-ExtIEs RNSAP-PROTOCOL-EXTENSION ::= {
    { ID id-UL-Timeslot-LCR-InformationModifyList-RL-ReconfReadyTDD CRITICALITY ignore
                                                                                            EXTENSION UL-TimeslotLCR-InformationModifyList-RL-
ReconfReadvTDD
                    PRESENCE optional },
    --For 1.28Mcps TDD only
    . . .
ļ
UL-TimeslotLCR-InformationModifyList-RL-ReconfReadyTDD::= SEOUENCE ( SIZE (1..maxNrOfTsLCR)) OF UL-TimeslotLCR-InformationModifyItem-RL-
ReconfReadyTDD
UL-TimeslotLCR-InformationModifyItem-RL-ReconfReadyTDD ::= SEQUENCE {
    timeSlotLCR
                                    TimeSlotLCR,
    midambleShiftLCR
                                    MidambleShiftLCR
                                                                OPTIONAL.
    t.FCI-Presence
                                    TFCI-Presence
                                                            OPTIONAL,
                                        TDD-UL-Code-LCR-InformationModifyList-RL-ReconfReadyTDD
    tDD-uL-Code-LCR-Information
                                                                                                     OPTIONAL.
    iE-Extensions
                                    ProtocolExtensionContainer { {UL-TimeslotLCR-InformationModifyItem-RL-ReconfReadyTDD-ExtIEs} } OPTIONAL,
    . . .
TDD-UL-Code-LCR-InformationModifyList-RL-ReconfReadyTDD::= SEQUENCE ( SIZE (1..maxNrOfDPCHsLCR)) OF TDD-UL-Code-LCR-InformationModifyItem-RL-
ReconfReadyTDD
TDD-UL-Code-LCR-InformationModifyItem-RL-ReconfReadyTDD ::= SEQUENCE {
    dPCH-ID
                                    DPCH-ID,
    tDD-ChannelisationCodeLCR
                                        TDD-ChannelisationCodeLCR
                                                                        OPTIONAL,
    iE-Extensions
                                    ProtocolExtensionContainer { {TDD-UL-Code-LCR-InformationModifyItem-RL-ReconfReadyTDD-ExtIEs } } OPTIONAL,
    . . .
TDD-UL-Code-LCR-InformationModifyItem-RL-ReconfReadyTDD-ExtIEs RNSAP-PROTOCOL-EXTENSION ::= {
    { ID id-TDD-UL-DPCH-TimeSlotFormatModifyItem-LCR-RL-ReconfReadyTDD CRITICALITY reject
                                                                                                 EXTENSION TDD-UL-DPCH-TimeSlotFormat-LCR
PRESENCE optional },
    . . .
}
UL-TimeslotLCR-InformationModifyItem-RL-ReconfReadyTDD-ExtIEs RNSAP-PROTOCOL-EXTENSION ::= {
    . . .
UL-Timeslot-InformationModifyList-RL-ReconfReadyTDD::= SEQUENCE ( SIZE (1..maxNrOfTS)) OF UL-Timeslot-InformationModifyItem-RL-ReconfReadyTDD
UL-Timeslot-InformationModifyItem-RL-ReconfReadyTDD ::= SEQUENCE
    timeSlot
                                    TimeSlot,
    midambleShiftAndBurstType
                                                MidambleShiftAndBurstType
                                                                                     OPTIONAL,
    tFCI-Presence
                                    TFCI-Presence
                                                            OPTIONAL,
                                                                                             OPTIONAL,
    uL-Code-Information
                                TDD-UL-Code-InformationModifyList-RL-ReconfReadyTDD
                                    ProtocolExtensionContainer { {UL-Timeslot-InformationModifyItem-RL-ReconfReadyTDD-ExtIEs} } OPTIONAL,
    iE-Extensions
    . . .
UL-Timeslot-InformationModifyItem-RL-ReconfReadyTDD-ExtIEs RNSAP-PROTOCOL-EXTENSION ::= {
    . . .
```

```
457
```

TDD-UL-Code-InformationModifyList-RL-ReconfReadyTDD::= SEQUENCE (SIZE (1..maxNrOfDPCHs)) OF TDD-UL-Code-InformationModifyItem-RL-ReconfReadyTDD

```
TDD-UL-Code-InformationModifyItem-RL-ReconfReadyTDD ::= SEQUENCE {
    dPCH-ID
                                    DPCH-ID.
    tDD-ChannelisationCode
                                    TDD-ChannelisationCode
                                                                OPTIONAL.
    iE-Extensions
                                    ProtocolExtensionContainer { { TDD-UL-Code-InformationModifyItem-RL-ReconfReadyTDD-ExtIEs } } OPTIONAL,
    . . .
}
TDD-UL-Code-InformationModifyItem-RL-ReconfReadyTDD-ExtIEs RNSAP-PROTOCOL-EXTENSION ::= {
}
UL-DPCH-InformationDeleteList-RL-ReconfReadyTDD ::= ProtocolIE-Single-Container {{UL-DPCH-InformationDeleteListIEs-RL-ReconfReadyTDD}}
UL-DPCH-InformationDeleteListIEs-RL-ReconfReadyTDD RNSAP-PROTOCOL-IES ::= {
    { ID id-UL-DPCH-InformationDeleteListIE-RL-ReconfReadyTDD CRITICALITY ignore TYPE UL-DPCH-InformationDeleteListIE-RL-ReconfReadyTDD
    PRESENCE mandatory }
}
UL-DPCH-InformationDeleteListIE-RL-ReconfReadyTDD ::= SEQUENCE (SIZE (0..maxNrOfDPCHs)) OF UL-DPCH-InformationDeleteItem-RL-ReconfReadyTDD
UL-DPCH-InformationDeleteItem-RL-ReconfReadyTDD ::= SEOUENCE {
    dPCH-ID
                                DPCH-ID,
    iE-Extensions
                                    ProtocolExtensionContainer { {UL-DPCH-InformationDeleteList-RL-ReconfReadyTDD-ExtIEs} } OPTIONAL,
    . . .
}
UL-DPCH-InformationDeleteList-RL-ReconfReadyTDD-ExtIEs RNSAP-PROTOCOL-EXTENSION ::= {
DL-CCTrCH-InformationList-RL-ReconfReadyTDD
                                                    ::= ProtocollE-Single-Container {{DL-CCTrCHInformationListIEs-RL-ReconfReadyTDD}}
DL-CCTrCHInformationListIEs-RL-ReconfReadyTDD RNSAP-PROTOCOL-IES ::= {
    { ID id-DL-CCTrCH-InformationListIE-RL-ReconfReadyTDD CRITICALITY ignore TYPE DL-CCTrCHInformationListIE-RL-ReconfReadyTDD
                                                                                                                                      PRESENCE
mandatory }
}
DL-CCTrCHInformationListIE-RL-ReconfReadyTDD ::= SEQUENCE (SIZE (0..maxNrOfCCTrCHs)) OF DL-CCTrCH-InformationItem-RL-ReconfReadyTDD
DL-CCTrCH-InformationItem-RL-ReconfReadyTDD ::= SEQUENCE {
    cCTrCH-ID
                                    CCTrCH-ID,
    dl-DPCH-AddInformation
                                    DL-DPCH-InformationAddList-RL-ReconfReadyTDD
                                                                                            OPTIONAL,
    --For 3.84Mcps TDD only
    dl-DPCH-ModifyInformation
                                    DL-DPCH-InformationModifyList-RL-ReconfReadyTDD
                                                                                            OPTIONAL,
    dl-DPCH-DeleteInformation
                                    DL-DPCH-InformationDeleteList-RL-ReconfReadvTDD
                                                                                            OPTIONAL,
    iE-Extensions
                                    ProtocolExtensionContainer { {DL-CCTrCH-InformationItem-RL-ReconfReadyTDD-ExtIEs } } OPTIONAL,
    . . .
DL-CCTrCH-InformationItem-RL-ReconfReadyTDD-ExtIEs RNSAP-PROTOCOL-EXTENSION ::= {
    { ID id-DL-DPCH-LCR-InformationAddListIE-RL-ReconfReadyTDD CRITICALITY ignore
                                                                                                         DL-DPCH-LCR-InformationAddList-RL-
                                                                                            EXTENSION
ReconfReadyTDD
                    PRESENCE optional }
```

```
--For 1.28Mcps TDD only
    { ID id-CCTrCH-Maximum-DL-Power-RL-ReconfReadyTDD
                                                             CRITICALITY ignore EXTENSION DL-Power
                                                                                                                     PRESENCE optional } |
    -- Applicable to 3.84Mcps TDD only, this is a DCH type CCTrCH power
    { ID id-CCTrCH-Minimum-DL-Power-RL-ReconfReadyTDD
                                                             CRITICALITY ignore EXTENSION DL-Power
                                                                                                                     PRESENCE optional },
    -- Applicable to 3.84Mcps TDD only, this is a DCH type CCTrCH power
    . . .
DL-DPCH-LCR-InformationAddList-RL-ReconfReadyTDD ::= SEQUENCE {
    repetitionPeriod
                                    RepetitionPeriod,
    repetitionLength
                                    RepetitionLength,
    tDD-DPCHOffset
                                    TDD-DPCHOffset,
    dL-TimeslotLCR-Info
                                    DL-TimeslotLCR-Information,
    iE-Extensions
                                    ProtocolExtensionContainer { {DL-DPCH-LCR-InformationAddItem-RL-ReconfReadyTDD-ExtIEs } } OPTIONAL,
    . . .
DL-DPCH-LCR-InformationAddItem-RL-ReconfReadyTDD-ExtIEs RNSAP-PROTOCOL-EXTENSION ::= {
    . . .
ι
DL-DPCH-InformationAddList-RL-ReconfReadyTDD ::= Protocolle-Single-Container {{DL-DPCH-InformationAddListIes-RL-ReconfReadyTDD}}
DL-DPCH-InformationAddListIEs-RL-ReconfReadyTDD RNSAP-PROTOCOL-IES ::= {
    { ID id-DL-DPCH-InformationAddListIE-RL-ReconfReadyTDD CRITICALITY ignore TYPE DL-DPCH-InformationAddListIE-RL-ReconfReadyTDD
                                                                                                                                          PRESENCE
mandatory }
DL-DPCH-InformationAddListIE-RL-ReconfReadyTDD ::= SEQUENCE {
                                    RepetitionPeriod,
    repetitionPeriod
    repetitionLength
                                    RepetitionLength,
    tDD-DPCHOffset
                                    TDD-DPCHOffset,
    dL-Timeslot-Information
                                    DL-Timeslot-Information,
                                    ProtocolExtensionContainer { {DL-DPCH-InformationAddItem-RL-ReconfReadyTDD-ExtIEs} } OPTIONAL,
    iE-Extensions
    . . .
DL-DPCH-InformationAddItem-RL-ReconfReadyTDD-ExtIEs RNSAP-PROTOCOL-EXTENSION ::= {
    . . .
DL-DPCH-InformationModifyList-RL-ReconfReadyTDD ::= ProtocolIE-Single-Container {{DL-DPCH-InformationModifyListIEs-RL-ReconfReadyTDD}}
DL-DPCH-InformationModifyListIEs-RL-ReconfReadyTDD RNSAP-PROTOCOL-IES ::= {
    { ID id-DL-DPCH-InformationModifvListIE-RL-ReconfReadyTDD CRITICALITY ignore TYPE DL-DPCH-InformationModifvListIE-RL-ReconfReadyTDD
    PRESENCE mandatory }
}
DL-DPCH-InformationModifyListIE-RL-ReconfReadyTDD ::= SEQUENCE
    repetitionPeriod
                                    RepetitionPeriod
                                                                OPTIONAL,
    repetitionLength
                                    RepetitionLength
                                                                OPTIONAL,
    tDD-DPCHOffset
                                    TDD-DPCHOffset
                                                                 OPTIONAL,
    dL-Timeslot-InformationModifyList-RL-ReconfReadyTDD
                                                                DL-Timeslot-InformationModifyList-RL-ReconfReadyTDD
                                                                                                                           OPTIONAL,
    --For 3.84Mcps TDD only
```

ProtocolExtensionContainer { {DL-DPCH-InformationModifyItem-RL-ReconfReadyTDD-ExtIEs} } OPTIONAL, iE-Extensions . . . DL-DPCH-InformationModifyItem-RL-ReconfReadyTDD-ExtIEs RNSAP-PROTOCOL-EXTENSION ::= { { ID id-DL-Timeslot-LCR-InformationModifyList-RL-ReconfReadyTDD CRITICALITY ignore EXTENSION DL-TimeslotLCR-InformationModifyList-RL-PRESENCE optional }, ReconfReadvTDD --For 1.28Mcps TDD only . . . } DL-TimeslotLCR-InformationModifyList-RL-ReconfReadyTDD::= SEQUENCE (SIZE (1..maxNrOfTsLCR)) OF DL-TimeslotLCR-InformationModifyItem-RL-ReconfReadyTDD DL-TimeslotLCR-InformationModifyItem-RL-ReconfReadyTDD ::= SEQUENCE { timeSlotLCR TimeSlotLCR, MidambleShiftLCR midambleShiftLCR OPTIONAL t.FCI-Presence TFCI-Presence OPTIONAL, tDD-dL-Code-LCR-Information TDD-DL-Code-LCR-InformationModifyList-RL-ReconfReadyTDD OPTIONAL, ProtocolExtensionContainer { {DL-TimeslotLCR-InformationModifyItem-RL-ReconfReadyTDD-ExtIEs} } OPTIONAL, iE-Extensions . . . TDD-DL-Code-LCR-InformationModifyList-RL-ReconfReadyTDD::= SEQUENCE (SIZE (1..maxNrOfDPCHsLCR)) OF TDD-DL-Code-LCR-InformationModifyItem-RL-ReconfReadvTDD TDD-DL-Code-LCR-InformationModifyItem-RL-ReconfReadyTDD ::= SEQUENCE { dPCH-ID DPCH-ID. tDD-ChannelisationCodeLCR TDD-ChannelisationCodeLCR OPTIONAL, ProtocolExtensionContainer { { TDD-DL-Code-LCR-InformationModifyItem-RL-ReconfReadyTDD-ExtIEs } } OPTIONAL, iE-Extensions . . . TDD-DL-Code-LCR-InformationModifyItem-RL-ReconfReadyTDD-ExtIEs RNSAP-PROTOCOL-EXTENSION ::= { { ID id-TDD-DL-DPCH-TimeSlotFormatModifvItem-LCR-RL-ReconfReadvTDD CRITICALITY reject EXTENSION TDD-DL-DPCH-TimeSlotFormat-LCR PRESENCE optional }, . . . } DL-TimeslotLCR-InformationModifyItem-RL-ReconfReadyTDD-ExtIEs RNSAP-PROTOCOL-EXTENSION ::= { ID id-Maximum-DL-Power-TimeslotLCR-InformationModifyItem-RL-ReconfReadyTDD CRITICALITY ignore EXTENSION PRESENCE optional } DL-Power { ID id-Minimum-DL-Power-TimeslotLCR-InformationModifyItem-RL-ReconfReadyTDD CRITICALITY ignore EXTENSION DL-Power PRESENCE optional }, . . . } DL-Timeslot-InformationModifyList-RL-ReconfReadyTDD::= SEQUENCE (SIZE (1..maxNrOfTS)) OF DL-Timeslot-InformationModifyItem-RL-ReconfReadyTDD DL-Timeslot-InformationModifyItem-RL-ReconfReadyTDD ::= SEQUENCE { timeSlot TimeSlot, midambleShiftAndBurstType MidambleShiftAndBurstType OPTIONAL, tFCI-Presence TFCI-Presence OPTIONAL, dL-Code-Information TDD-DL-Code-InformationModifyList-RL-ReconfReadyTDD OPTIONAL, ProtocolExtensionContainer { {DL-Timeslot-InformationModifyItem-RL-ReconfReadyTDD-ExtIEs} } OPTIONAL, iE-Extensions . . .

```
}
DL-Timeslot-InformationModifyItem-RL-ReconfReadyTDD-ExtIEs RNSAP-PROTOCOL-EXTENSION ::= {
}
TDD-DL-Code-InformationModifyList-RL-ReconfReadyTDD::= SEQUENCE ( SIZE (1..maxNrOfDPCHs)) OF TDD-DL-Code-InformationModifyItem-RL-ReconfReadyTDD
TDD-DL-Code-InformationModifyItem-RL-ReconfReadyTDD ::= SEQUENCE {
    dPCH-ID
                                   DPCH-ID,
    tDD-ChannelisationCode
                                   TDD-ChannelisationCode
                                                               OPTIONAL,
    iE-Extensions
                                   ProtocolExtensionContainer { { TDD-DL-Code-InformationModifyItem-RL-ReconfReadyTDD-ExtIEs } } OPTIONAL,
    . . .
TDD-DL-Code-InformationModifyItem-RL-ReconfReadyTDD-ExtIEs RNSAP-PROTOCOL-EXTENSION ::= {
    { ID id-TDD-DL-DPCH-TimeSlotFormatModifyItem-LCR-RL-ReconfReadyTDD CRITICALITY reject EXTENSION TDD-DL-DPCH-TimeSlotFormat-LCR
PRESENCE optional },
    -- This IE shall not be used
    . . .
DL-DPCH-InformationDeleteList-RL-ReconfReadyTDD ::= ProtocolIE-Single-Container {{DL-DPCH-InformationDeleteListIEs-RL-ReconfReadyTDD}
DL-DPCH-InformationDeleteListIEs-RL-ReconfReadyTDD RNSAP-PROTOCOL-IES ::= {
    { ID id-DL-DPCH-InformationDeleteListIE-RL-ReconfReadyTDD CRITICALITY ignore TYPE DL-DPCH-InformationDeleteListIE-RL-ReconfReadyTDD
    PRESENCE mandatory }
DL-DPCH-InformationDeleteListIE-RL-ReconfReadyTDD ::= SEQUENCE (SIZE (0..maxNrOfDPCHs)) OF DL-DPCH-InformationDeleteItem-RL-ReconfReadyTDD
DL-DPCH-InformationDeleteItem-RL-ReconfReadyTDD ::= SEQUENCE {
    dPCH-ID
                               DPCH-ID,
                                    ProtocolExtensionContainer { {DL-DPCH-InformationDeleteList-RL-ReconfReadyTDD-ExtIEs} } OPTIONAL,
    iE-Extensions
    . . .
DL-DPCH-InformationDeleteList-RL-ReconfReadyTDD-ExtIEs RNSAP-PROTOCOL-EXTENSION ::= {
DCH-InformationResponseList-RL-ReconfReadyTDD
                                                           ::= ProtocolIE-Single-Container { {DCH-InformationResponseListIEs-RL-ReconfReadyTDD}
DCH-InformationResponseListIEs-RL-ReconfReadyTDD RNSAP-PROTOCOL-IES ::= {
                                       CRITICALITY ignore TYPE DCH-InformationResponse
    { ID id-DCH-InformationResponse
                                                                                               PRESENCE mandatory
DSCHToBeAddedOrModified-RL-ReconfReadyTDD
                                                   ::= ProtocolIE-Single-Container { {DSCHToBeAddedOrModifiedIEs-RL-ReconfReadyTDD} }
DSCHToBeAddedOrModifiedIEs-RL-ReconfReadyTDD RNSAP-PROTOCOL-IES ::= {
    { ID id-DSCHToBeAddedOrModifiedList-RL-ReconfReadyTDD CRITICALITY ignore TYPE DSCHToBeAddedOrModifiedList-RL-ReconfReadyTDD PRESENCE
mandatory }
```

461

DSCHTOBeAddedOrModifiedList-RL-ReconfReadyTDD ::= SEQUENCE (SIZE (0..maxNoOfDSCHs)) OF DSCHTOBeAddedOrModifiedItem-RL-ReconfReadyTDD

```
DSCHTOBeAddedOrModifiedItem-RL-ReconfReadvTDD ::= SEQUENCE {
   dsch-ID
                          DSCH-ID.
    transportFormatManagement TransportFormatManagement,
   dSCH-FlowControlInformation DSCH-FlowControlInformation,
                           BindingID OPTIONAL,
   bindingID
    transportLaverAddress TransportLaverAddress OPTIONAL,
   iE-Extensions
                          ProtocolExtensionContainer { {DSCHTOBeAddedOrModifiedItem-RL-ReconfReadyTDD-ExtIEs} } OPTIONAL,
DSCHToBeAddedOrModifiedItem-RL-ReconfReadyTDD-ExtIEs RNSAP-PROTOCOL-EXTENSION ::= {
                                                  ::= ProtocollE-Single-Container { { USCHToBeAddedOrModifiedIEs-RL-ReconfReadyTDD }
USCHToBeAddedOrModified-RL-ReconfReadyTDD
}USCHToBeAddedOrModifiedIEs-RL-ReconfReadyTDD RNSAP-PROTOCOL-IES ::= {
    { ID id-USCHToBeAddedOrModifiedList-RL-ReconfReadyTDD CRITICALITY ignore TYPE USCHToBeAddedOrModifiedList-RL-ReconfReadyTDD
                                                                                                                                PRESENCE
mandatory }
}
USCHTOBeAddedOrModifiedList-RL-ReconfReadyTDD ::= SEQUENCE (SIZE (0..maxNoOfUSCHs)) OF USCHTOBeAddedOrModifiedItem-RL-ReconfReadyTDD
USCHTOBEAddedOrModifiedItem-RL-ReconfReadyTDD ::= SEQUENCE {
    uSCH-ID
                           USCH-ID.
    transportFormatManagement TransportFormatManagement,
   bindingID
                          BindingID OPTIONAL,
    transportLayerAddress TransportLayerAddress OPTIONAL,
                          ProtocolExtensionContainer { {USCHToBeAddedOrModifiedItem-RL-ReconfReadyTDD-ExtIEs} } OPTIONAL,
   iE-Extensions
    . . .
USCHToBeAddedOrModifiedItem-RL-ReconfReadyTDD-ExtIEs RNSAP-PROTOCOL-EXTENSION ::= {
    . . .
RadioLinkReconfigurationReadyTDD-Extensions RNSAP-PROTOCOL-EXTENSION ::= {
     ID id-HSDSCH-RNTI
                                              CRITICALITY ignore
                                                                     EXTENSION HSDSCH-RNTI
                                                                                                                  PRESENCE optional }
     ID id-DSCH-RNTI
                                              CRITICALITY ignore
                                                                     EXTENSION DSCH-RNTI
                                                                                                                  PRESENCE optional }
     ID id-HSDSCH-TDD-Information-Response
                                              CRITICALITY ignore
                                                                     EXTENSION HSDSCH-TDD-Information-Response
                                                                                                                  PRESENCE optional }
     ID id-MAChs-ResetIndicator
                                              CRITICALITY ignore
                                                                     EXTENSION MAChs-ResetIndicator
                                                                                                                  PRESENCE optional }
     ID id-Multiple-RL-InformationResponse-RL-ReconfReadyTDD CRITICALITY ignore
                                                                                    EXTENSION Multiple-RL-InformationResponse-RL-
ReconfReadyTDD
                PRESENCE
                             optional},
-- This is for RL repetitions 2 and on in RL list.
    . . .
}
Multiple-RL-InformationResponse-RL-ReconfReadyTDD ::= SEQUENCE (SIZE (1..maxNrOfRLs-1)) OF RL-InformationResponse-RL-ReconfReadyTDD
  -- RADIO LINK RECONFIGURATION COMMIT
```

462

RadioLinkReconfigurationCommit ::= SEQUENCE { protocolIEs ProtocolIE-Container {{RadioLinkReconfigurationCommit-IEs}}, ProtocolExtensionContainer {{RadioLinkReconfigurationCommit-Extensions}} protocolExtensions OPTIONAL, . . . } RadioLinkReconfigurationCommit-IEs RNSAP-PROTOCOL-IES ::= { ID id-CFN CRITICALITY ignore TYPE CFN PRESENCE mandatory }| { ID id-Active-Pattern-Sequence-Information CRITICALITY ignore TYPE Active-Pattern-Sequence-Information PRESENCE optional },--FDD only . . . RadioLinkReconfigurationCommit-Extensions RNSAP-PROTOCOL-EXTENSION ::= { . . . _ _ -- RADIO LINK RECONFIGURATION FAILURE RadioLinkReconfigurationFailure ::= SEQUENCE { {{RadioLinkReconfigurationFailure-IEs}}, protocolIEs ProtocolIE-Container ProtocolExtensionContainer {{RadioLinkReconfigurationFailure-Extensions}} protocolExtensions OPTIONAL, . . . } RadioLinkReconfigurationFailure-IEs RNSAP-PROTOCOL-IES ::= { ID id-CauseLevel-RL-ReconfFailure CRITICALITY ignore TYPE CauseLevel-RL-ReconfFailure PRESENCE mandatory } { ID id-CriticalityDiagnostics CRITICALITY ignore TYPE CriticalityDiagnostics PRESENCE optional }, . . . } CauseLevel-RL-ReconfFailure ::= CHOICE { GeneralCauseList-RL-ReconfFailure, generalCause rLSpecificCause RLSpecificCauseList-RL-ReconfFailure, . . . } GeneralCauseList-RL-ReconfFailure ::= SEQUENCE { cause Cause, iE-Extensions ProtocolExtensionContainer { { GeneralCauseItem-RL-ReconfFailure-ExtIEs } } OPTIONAL, . . . GeneralCauseItem-RL-ReconfFailure-ExtIEs RNSAP-PROTOCOL-EXTENSION ::= { . . . RLSpecificCauseList-RL-ReconfFailure ::= SEQUENCE {

```
OPTIONAL,
   rL-ReconfigurationFailureList-RL-ReconfFailure
                                                   RL-ReconfigurationFailureList-RL-ReconfFailure
   iE-Extensions
                                                   ProtocolExtensionContainer { { RLSpecificCauseItem-RL-ReconfFailure-ExtIEs } }
   OPTIONAL.
   . . .
RLSpecificCauseItem-RL-ReconfFailure-ExtIEs RNSAP-PROTOCOL-EXTENSION ::= {
   . . .
RL-ReconfigurationFailureList-RL-ReconfFailure ::= SEQUENCE (SIZE (0..maxNrOfRLs)) OF ProtocolIE-Single-Container { {RL-ReconfigurationFailure-RL-
ReconfFailure-IEs } }
RL-ReconfigurationFailure-RL-ReconfFailure-IEs RNSAP-PROTOCOL-IES ::= {
   { ID id-RL-ReconfigurationFailure-RL-ReconfFail CRITICALITY ignore TYPE RL-ReconfigurationFailure-RL-ReconfFail PRESENCE mandatory
                                                                                                                              }
}
RL-ReconfigurationFailure-RL-ReconfFail ::= SEQUENCE {
   rL-ID
                             RL-ID,
   cause
                             Cause.
   iE-Extensions
                                 ProtocolExtensionContainer { {RL-ReconfigurationFailure-RL-ReconfFailure-ExtIEs } } OPTIONAL,
   . . .
RL-ReconfigurationFailure-RL-ReconfFailure-ExtIEs RNSAP-PROTOCOL-EXTENSION ::= {
    . . .
}
RadioLinkReconfigurationFailure-Extensions RNSAP-PROTOCOL-EXTENSION ::= {
  ******
_ _
-- RADIO LINK RECONFIGURATION CANCEL
_ _
  *****
RadioLinkReconfigurationCancel ::= SEQUENCE {
                                ProtocolIE-Container
   protocolIEs
                                                          {{RadioLinkReconfigurationCancel-IEs}},
                                ProtocolExtensionContainer {{RadioLinkReconfigurationCancel-Extensions}}
   protocolExtensions
                                                                                                                    OPTIONAL,
   . . .
}
RadioLinkReconfigurationCancel-IEs RNSAP-PROTOCOL-IES ::= {
}
RadioLinkReconfigurationCancel-Extensions RNSAP-PROTOCOL-EXTENSION ::= {
    . . .
```

464

-- RADIO LINK RECONFIGURATION REQUEST FDD RadioLinkReconfigurationReguestFDD ::= SEQUENCE { protocolIEs {{RadioLinkReconfigurationReguestFDD-IEs}}, ProtocolIE-Container ProtocolExtensionContainer {{RadioLinkReconfigurationRequestFDD-Extensions}} protocolExtensions OPTIONAL, . . . } RadioLinkReconfigurationRequestFDD-IEs RNSAP-PROTOCOL-IES ::= { ID id-AllowedQueuingTime CRITICALITY reject TYPE AllowedQueuingTime PRESENCE optional } |

 ID id-UL-DPCH-Information-RL-ReconfRqstFDD
 CRITICALITY reject TYPE UL-DPCH-Information-RL-ReconfRqstFDD PRESENCE optional }

 ID id-DL-DPCH-Information-RL-ReconfRqstFDD
 CRITICALITY reject TYPE DL-DPCH-Information-RL-ReconfRqstFDD PRESENCE optional }

 ID id-UL-DPCH-Information-RL-ReconfRqstFDD CRITICALITY reject TYPE UL-DPCH-Information-RL-ReconfRqstFDD PRESENCE optional } ID id-FDD-DCHs-to-Modify CRITICALITY reject TYPE FDD-DCHs-to-Modify PRESENCE optional ID id-DCHs-to-Add-FDD CRITICALITY reject TYPE DCH-FDD-Information PRESENCE optional ID id-DCH-DeleteList-RL-ReconfRqstFDD CRITICALITY reject TYPE DCH-DeleteList-RL-ReconfRqstFDD PRESENCE optional } ID id-Transmission-Gap-Pattern-Sequence-Information CRITICALITY reject TYPE Transmission-Gap-Pattern-Sequence-Information PRESENCE optional }, . . . UL-DPCH-Information-RL-ReconfRqstFDD ::= SEQUENCE { tFCS TFCS OPTIONAL, ProtocolExtensionContainer { {UL-DPCH-Information-RL-ReconfRqstFDD-ExtIEs} } OPTIONAL, iE-Extensions . . . } UL-DPCH-Information-RL-ReconfRqstFDD-ExtIEs RNSAP-PROTOCOL-EXTENSION ::= { DL-DPCH-Information-RL-ReconfRqstFDD ::= SEQUENCE { TFCS OPTIONAL, tFCS tFCI-SignallingMode TFCI-SignallingMode OPTIONAL, limitedPowerIncrease LimitedPowerIncrease OPTIONAL, iE-Extensions ProtocolExtensionContainer { {DL-DPCH-Information-RL-ReconfRqstFDD-ExtIEs } } OPTIONAL, DL-DPCH-Information-RL-ReconfRqstFDD-ExtIEs RNSAP-PROTOCOL-EXTENSION ::= { . . . ::= SEQUENCE (SIZE (0..maxNrOfDCHs)) OF DCH-DeleteItem-RL-ReconfRgstFDD DCH-DeleteList-RL-ReconfRgstFDD DCH-DeleteItem-RL-ReconfRqstFDD ::= SEQUENCE { dCH-ID DCH-ID, iE-Extensions ProtocolExtensionContainer { {DCH-DeleteItem-RL-ReconfRqstFDD-ExtIEs} } OPTIONAL, . . . } DCH-DeleteItem-RL-ReconfRqstFDD-ExtIEs RNSAP-PROTOCOL-EXTENSION ::= { . . .

}

RadioLinkReconfigurationRequestFDD-Extensions RNSAP-PROTOCOL-EXTENSION ::= { { ID id-RL-ReconfigurationRequestFDD-RL-InformationList CRITICALITY ignore EXTENSION RL-ReconfigurationRequestFDD-RL-InformationList PRESENCE optional} ID id-DL-ReferencePowerInformation CRITICALITY ignore EXTENSION DL-ReferencePowerInformation PRESENCE optional } ID id-HSDSCH-FDD-Information PRESENCE optional } | CRITICALITY reject EXTENSION HSDSCH-FDD-Information ID id-HSDSCH-Information-to-Modify-Unsynchronised CRITICALITY reject EXTENSION HSDSCH-Information-to-Modify-UnsynchronisedPRESENCE optional}| ID id-HSDSCH-MACdFlows-to-Add PRESENCE optional } CRITICALITY reject EXTENSION HSDSCH-MACdFlows-Information ID id-HSDSCH-MACdFlows-to-Delete EXTENSION HSDSCH-MACdFlows-to-Delete PRESENCE optional} CRITICALITY reject ID id-HSPDSCH-RL-ID CRITICALITY reject EXTENSION RL-ID PRESENCE optional } | ID id-EDPCH-Information-RLReconfRequest-FDD CRITICALITY reject EXTENSION EDPCH-Information-RLReconfRequest-FDD PRESENCE optional } | ID id-EDCH-FDD-Information CRITICALITY reject EXTENSION EDCH-FDD-Information PRESENCE optional} ID id-EDCH-FDD-Information-To-Modify EXTENSION EDCH-FDD-Information-To-Modify PRESENCE optional} CRITICALITY reject ID id-EDCH-MACdFlows-To-Add CRITICALITY reject EXTENSION EDCH-MACdFlows-Information PRESENCE optional} ID id-EDCH-MACdFlows-To-Delete PRESENCE optional} CRITICALITY reject EXTENSION EDCH-MACdFlows-To-Delete ID id-Serving-EDCHRL-Id PRESENCE optional }, CRITICALITY reject EXTENSION EDCH-Serving-RL . . . } RL-ReconfigurationRequestFDD-RL-InformationList ::= SEQUENCE (SIZE (0..maxNrOfRLs)) OF ProtocollE-Single-Container { {RL-ReconfigurationRequestFDD-RL-Information-ListItem} } RL-ReconfigurationRequestFDD-RL-Information-ListItem RNSAP-PROTOCOL-IES ::= { { ID id-RL-ReconfigurationRequestFDD-RL-Information-IEs CRITICALITY ignore TYPE RL-ReconfigurationRequestFDD-RL-Information-IEs PRESENCE optional } RL-ReconfigurationReguestFDD-RL-Information-IEs ::= SEQUENCE { rL-ID RL-ID, RL-Specific-DCH-Info OPTIONAL, rL-Specific-DCH-Info iE-Extensions ProtocolExtensionContainer { { RL-ReconfigurationRequestFDD-RL-Information-ExtIEs } } OPTIONAL, . . . RL-ReconfigurationRequestFDD-RL-Information-ExtIEs RNSAP-PROTOCOL-EXTENSION ::= { ID id-RL-Specific-EDCH-Information CRITICALITY reject EXTENSION RL-Specific-EDCH-Information PRESENCE optional } ID id-EDCH-RL-Indication CRITICALITY reject EXTENSION EDCH-RL-Indication PRESENCE optional }, . . . _ _ -- RADIO LINK RECONFIGURATION REQUEST TDD RadioLinkReconfigurationRequestTDD ::= SEQUENCE { protocolIEs ProtocolIE-Container {{RadioLinkReconfigurationReguestTDD-IEs}}, ProtocolExtensionContainer {{RadioLinkReconfigurationRequestTDD-Extensions}} protocolExtensions OPTIONAL, . . .

```
RadioLinkReconfigurationRequestTDD-IES RNSAP-PROTOCOL-IES ::= {
     ID id-AllowedQueuingTime
                                       CRITICALITY reject TYPE AllowedOueuingTime
                                                                                               PRESENCE optional } |
     ID id-UL-CCTrCH-InformationModifyList-RL-ReconfRgstTDD
                                                               CRITICALITY notify TYPE UL-CCTrCH-InformationModifyList-RL-ReconfRqstTDD
                                                                                                                                         PRESENCE
optional }
    { ID id-UL-CCTrCH-InformationDeleteList-RL-ReconfRqstTDD
                                                               CRITICALITY notify TYPE UL-CCTrCH-InformationDeleteList-RL-ReconfRqstTDD PRESENCE
optional } |
    { ID id-DL-CCTrCH-InformationModifyList-RL-ReconfRgstTDD
                                                               CRITICALITY notify TYPE DL-CCTrCH-InformationModifyList-RL-ReconfRgstTDD PRESENCE
optional }
    { ID id-DL-CCTrCH-InformationDeleteList-RL-ReconfRqstTDD
                                                               CRITICALITY notify TYPE DL-CCTrCH-InformationDeleteList-RL-ReconfRqstTDD PRESENCE
optional }
     ID id-TDD-DCHs-to-Modify
                                   CRITICALITY reject TYPE TDD-DCHs-to-Modify
                                                                                   PRESENCE optional
     ID id-DCHs-to-Add-TDD
                               CRITICALITY reject TYPE DCH-TDD-Information
                                                                                   PRESENCE optional
    { ID id-DCH-DeleteList-RL-ReconfRqstTDD
                                               CRITICALITY reject TYPE DCH-DeleteList-RL-ReconfRqstTDD
                                                                                                            PRESENCE optional },
    . . .
}
                                                       ::= SEQUENCE (SIZE (0..maxNrOfCCTrCHs)) OF ProtocollE-Single-Container { {UL-CCTrCH-
UL-CCTrCH-InformationModifyList-RL-ReconfRqstTDD
InformationModifyList-RL-ReconfRqstTDD-IEs} }
UL-CCTrCH-InformationModifyList-RL-ReconfRqstTDD-IEs RNSAP-PROTOCOL-IES ::= {
    { ID id-UL-CCTrCH-InformationModifyItem-RL-ReconfRqstTDD CRITICALITY notify TYPE UL-CCTrCH-InformationModifyItem-RL-ReconfRqstTDD PRESENCE
mandatory }
}
UL-CCTrCH-InformationModifyItem-RL-ReconfRqstTDD ::= SEQUENCE {
                               CCTrCH-ID.
    cCTrCH-ID
    tFCS
                               TFCS
                                           OPTIONAL,
    iE-Extensions
                                   ProtocolExtensionContainer { { UL-CCTrCH-InformationModifyItem-RL-ReconfRqstTDD-ExtIEs } } OPTIONAL,
    . . .
UL-CCTrCH-InformationModifyItem-RL-ReconfRqstTDD-ExtIEs RNSAP-PROTOCOL-EXTENSION ::= {
   { ID id-UL-SIRTarget
                             CRITICALITY reject
                                                     EXTENSION
                                                                                 PRESENCE optional
                                                                    UL-SIR
                                                                                                     }.
    -- Applicable to 1.28Mcps TDD only
    . . .
                                                       ::= SEQUENCE (SIZE (0..maxNrOfCCTrCHs)) OF ProtocollE-Single-Container { {UL-CCTrCH-
UL-CCTrCH-InformationDeleteList-RL-ReconfRqstTDD
InformationDeleteList-RL-ReconfRqstTDD-IEs} }
UL-CCTrCH-InformationDeleteList-RL-ReconfRqstTDD-IEs RNSAP-PROTOCOL-IES ::= {
    { ID id-UL-CCTrCH-InformationDeleteItem-RL-ReconfRqstTDD
                                                             CRITICALITY notify TYPE UL-CCTrCH-InformationDeleteItem-RL-ReconfRqstTDD PRESENCE
mandatory }
}
UL-CCTrCH-InformationDeleteItem-RL-ReconfRqstTDD ::= SEQUENCE {
    cCTrCH-ID
                               CCTrCH-ID,
    iE-Extensions
                                   ProtocolExtensionContainer { { UL-CCTrCH-InformationDeleteItem-RL-ReconfRqstTDD-ExtIEs } } OPTIONAL,
    . . .
UL-CCTrCH-InformationDeleteItem-RL-ReconfRqstTDD-ExtIEs RNSAP-PROTOCOL-EXTENSION ::= {
    . . .
```

DL-CCTrCH-InformationModifyList-RL-ReconfRqstTDD ::= SEQUENCE (SIZE (0..maxNrOfCCTrCHs)) OF ProtocollE-Single-Container { {DL-CCTrCH-InformationModifyList-RL-ReconfRqstTDD-IEs} } DL-CCTrCH-InformationModifyList-RL-ReconfRqstTDD-IEs RNSAP-PROTOCOL-IES ::= { { ID id-DL-CCTrCH-InformationModifyItem-RL-ReconfRgstTDD CRITICALITY notify TYPE DL-CCTrCH-InformationModifyItem-RL-ReconfRgstTDD PRESENCE mandatory } } DL-CCTrCH-InformationModifyItem-RL-ReconfRqstTDD ::= SEQUENCE { cCTrCH-ID CCTrCH-ID, + FCS TECS OPTIONAL, iE-Extensions ProtocolExtensionContainer { {DL-CCTrCH-InformationModifyItem-RL-ReconfRqstTDD-ExtIEs } } OPTIONAL, . . . DL-CCTrCH-InformationModifyItem-RL-ReconfRqstTDD-ExtIEs RNSAP-PROTOCOL-EXTENSION ::= { } DL-CCTrCH-InformationDeleteList-RL-ReconfRqstTDD ::= SEQUENCE (SIZE (0..maxNrOfCCTrCHs)) OF ProtocolIE-Single-Container { {DL-CCTrCH-InformationDeleteList-RL-ReconfRqstTDD-IEs } } DL-CCTrCH-InformationDeleteList-RL-ReconfRqstTDD-IEs RNSAP-PROTOCOL-IES ::= { { ID id-DL-CCTrCH-InformationDeleteItem-RL-ReconfRqstTDD CRITICALITY notify TYPE DL-CCTrCH-InformationDeleteItem-RL-ReconfRqstTDD PRESENCE mandatory } DL-CCTrCH-InformationDeleteItem-RL-ReconfRqstTDD ::= SEQUENCE { cCTrCH-ID CCTrCH-ID, ProtocolExtensionContainer { {DL-CCTrCH-InformationDeleteItem-RL-ReconfRgstTDD-ExtIEs } } OPTIONAL, iE-Extensions . . . DL-CCTrCH-InformationDeleteItem-RL-ReconfRgstTDD-ExtIEs RNSAP-PROTOCOL-EXTENSION ::= { . . . DCH-DeleteList-RL-ReconfRqstTDD ::= SEQUENCE (SIZE(0..maxNrOfDCHs)) OF DCH-DeleteItem-RL-ReconfRqstTDD DCH-DeleteItem-RL-ReconfRqstTDD ::= SEQUENCE { dCH-ID DCH-ID. iE-Extensions ProtocolExtensionContainer { {DCH-DeleteItem-RL-ReconfRqstTDD-ExtIEs } } OPTIONAL, . . . DCH-DeleteItem-RL-ReconfRgstTDD-ExtIEs RNSAP-PROTOCOL-EXTENSION ::= { . . . } RadioLinkReconfigurationRequestTDD-Extensions RNSAP-PROTOCOL-EXTENSION ::= { { ID id-RL-ReconfigurationRequestTDD-RL-Information CRITICALITY ignore EXTENSION Multiple-RL-ReconfigurationRequestTDD-RL-Information PRESENCE optional } | { ID id-HSDSCH-TDD-Information PRESENCE optional } | CRITICALITY reject EXTENSION HSDSCH-TDD-Information

468

{ ID id-HSDSCH-Information-to-Modify-Unsynchronised CRITICALITY reject EXTENSION HSDSCH-Information-to-Modify-UnsynchronisedPRESENCE optional}| ID id-HSDSCH-MACdFlows-to-Add CRITICALITY reject EXTENSION HSDSCH-MACdFlows-Information PRESENCE optional } | ID id-HSDSCH-MACdFlows-to-Delete CRITICALITY reject EXTENSION HSDSCH-MACdFlows-to-Delete PRESENCE optional } | ID id-HSPDSCH-RL-ID CRITICALITY reject PRESENCE optional }, EXTENSION RL-ID . . . Multiple-RL-ReconfigurationRequestTDD-RL-Information ::= SEQUENCE (SIZE (1..maxNrOfRLs)) OF RL-ReconfigurationRequestTDD-RL-Information RL-ReconfigurationRequestTDD-RL-Information ::= SEQUENCE { rL-ID RL-ID, rL-Specific-DCH-Info RL-Specific-DCH-Info OPTIONAL, iE-Extensions ProtocolExtensionContainer { { RL-ReconfigurationRequestTDD-RL-Information-ExtIEs } } OPTIONAL, . . . RL-ReconfigurationRequestTDD-RL-Information-ExtIEs RNSAP-PROTOCOL-EXTENSION ::= { { TD id-UL-Synchronisation-Parameters-LCR CRITICALITY ignore EXTENSION UL-Synchronisation-Parameters-LCR PRESENCE }, -- Mandatory for 1.28Mcps TDD, Not Applicable to 3.84Mcps TDD optional . . . _ _ RADIO LINK RECONFIGURATION RESPONSE FDD **** RadioLinkReconfigurationResponseFDD ::= SEQUENCE { protocolIEs ProtocolIE-Container {{RadioLinkReconfigurationResponseFDD-IEs}}, ProtocolExtensionContainer {{RadioLinkReconfigurationResponseFDD-Extensions}} protocolExtensions OPTIONAL, . . . } RadioLinkReconfigurationResponseFDD-IEs RNSAP-PROTOCOL-IES ::= { { ID id-RL-InformationResponseList-RL-ReconfRspFDD CRITICALITY ignore TYPE RL-InformationResponseList-RL-ReconfRspFDD PRESENCE optional } | { ID id-CriticalityDiagnostics PRESENCE optional }, CRITICALITY ignore TYPE CriticalityDiagnostics . . . } RL-InformationResponseList-RL-ReconfRspFDD ::= SEQUENCE (SIZE (0..maxNrOfRLs)) OF ProtocolIE-Single-Container { {RL-InformationResponse-RL-ReconfRspFDD-IEs } } RL-InformationResponse-RL-ReconfRspFDD-IEs RNSAP-PROTOCOL-IES ::= { { ID id-RL-InformationResponseItem-RL-ReconfRspFDD CRITICALITY ignore TYPE RL-InformationResponseItem-RL-ReconfRspFDD PRESENCE mandatory } } RL-InformationResponseItem-RL-ReconfRspFDD ::= SEQUENCE { rL-ID RL-ID, max-UL-SIR UL-SIR OPTIONAL, min-UL-SIR UL-SIR OPTIONAL,

469

maximumDLTxPower DL-Power OPTIONAL, minimumDLTxPower DL-Power OPTIONAL. not-Used-secondary-CCPCH-Info NULL OPTIONAL. dCHsInformationResponseList DCH-InformationResponseList-RL-ReconfRspFDD OPTIONAL, dL-CodeInformationList-RL-ReconfResp DL-CodeInformationList-RL-ReconfRspFDD OPTIONAL, ProtocolExtensionContainer { {RL-InformationResponseItem-RL-ReconfRspFDD-ExtIEs } } OPTIONAL, iE-Extensions . . . RL-InformationResponseItem-RL-ReconfRspFDD-ExtIEs RNSAP-PROTOCOL-EXTENSION ::= { ID id-DL-PowerBalancing-UpdatedIndicator CRITICALITY ignore EXTENSION DL-PowerBalancing-UpdatedIndicator PRESENCE optional} ID id-EDCH-FDD-InformationResponse CRITICALITY ignore EXTENSION EDCH-FDD-InformationResponse PRESENCE optional } ID id-EDCH-RLSet-Id CRITICALITY ignore EXTENSION RL-Set-ID PRESENCE optional } | ID id-EDCH-FDD-DL-ControlChannelInformation CRITICALITY ignore EXTENSION EDCH-FDD-DL-ControlChannelInformation PRESENCE optional }, . . . DCH-InformationResponseList-RL-ReconfRspFDD ::= ProtocolIE-Single-Container { {DCH-InformationResponseListIEs-RL-ReconfRspFDD} } DCH-InformationResponseListIEs-RL-ReconfRspFDD RNSAP-PROTOCOL-IES ::= { { ID id-DCH-InformationResponse CRITICALITY ignore TYPE DCH-InformationResponse PRESENCE mandatory } DL-CodeInformationList-RL-ReconfRspFDD ::= ProtocolIE-Single-Container {{ DL-CodeInformationListIEs-RL-ReconfRspFDD }} DL-CodeInformationListIEs-RL-ReconfRspFDD RNSAP-PROTOCOL-IES ::= { { ID id-FDD-DL-CodeInformation CRITICALITY ignore TYPE FDD-DL-CodeInformation PRESENCE optional } RadioLinkReconfigurationResponseFDD-Extensions RNSAP-PROTOCOL-EXTENSION ::= { PRESENCE optional } ID id-HSDSCH-RNTI CRITICALITY ignore EXTENSION HSDSCH-RNTI ID id-HSDSCH-FDD-Information-Response CRITICALITY ignore PRESENCE optional } EXTENSION HSDSCH-FDD-Information-Response ID id-MAChs-ResetIndicator CRITICALITY ignore EXTENSION MAChs-ResetIndicator PRESENCE optional }, . . . -- RADIO LINK RECONFIGURATION RESPONSE TDD RadioLinkReconfigurationResponseTDD ::= SEQUENCE { protocolIEs ProtocolIE-Container {{RadioLinkReconfigurationResponseTDD-IEs}}, ProtocolExtensionContainer {{RadioLinkReconfigurationResponseTDD-Extensions}} protocolExtensions OPTIONAL, . . . } RadioLinkReconfigurationResponseTDD-IEs RNSAP-PROTOCOL-IES ::= { { ID id-RL-InformationResponse-RL-ReconfRspTDD CRITICALITY ignore TYPE RL-InformationResponse-RL-ReconfRspTDD PRESENCE optional } --This RL-InformationResponse-RL-ReconfRspTDD is for the first RL repetition in the list. --Repetitions 2 and on are defined in Multiple-RL-InformationResponse-RL-ReconfRspTDD. { ID id-CriticalityDiagnostics CRITICALITY ignore TYPE CriticalityDiagnostics PRESENCE optional },

```
. . .
}
RL-InformationResponse-RL-ReconfRspTDD ::= SEQUENCE {
    rL-ID
                                    RL-ID.
   max-UL-SIR
                                    UL-SIR
                                                    OPTIONAL,
   min-UL-SIR
                                    UL-SIR
                                                    OPTIONAL,
    maximumDLTxPower
                                    DL-Power
                                                    OPTIONAL,
    minimumDLTxPower
                                    DL-Power
                                                    OPTIONAL,
    dCHsInformationResponseList
                                    DCH-InformationResponseList-RL-ReconfRspTDD OPTIONAL,
                                    ProtocolExtensionContainer { {RL-InformationResponse-RL-ReconfRspTDD-ExtIEs} } OPTIONAL,
    iE-Extensions
    . . .
}
RL-InformationResponse-RL-ReconfRspTDD-ExtIEs RNSAP-PROTOCOL-EXTENSION ::= {
    ID id-DL-CCTrCH-InformationList-RL-ReconfRspTDD CRITICALITY ignore EXTENSION DL-CCTrCH-InformationList-RL-ReconfRspTDD
                                                                                                                                   PRESENCE optional
}|
    { ID id-UL-TimingAdvanceCtrl-LCR
                                                        CRITICALITY ignore EXTENSION UL-TimingAdvanceCtrl-LCR
                                                                                                                     PRESENCE optional },
    --For 1.28Mcps TDD only
    . . .
DL-CCTrCH-InformationList-RL-ReconfRspTDD ::= SEQUENCE (SIZE (1..maxNrOfCCTrCHs)) OF DL-CCTrCH-InformationItem-RL-ReconfRspTDD
DL-CCTrCH-InformationItem-RL-ReconfRspTDD ::= SEQUENCE {
    cCTrCH-ID
                                                CCTrCH-ID,
    dl-DPCH-ModifyInformation-LCR
                                                DL-DPCH-InformationModifyList-LCR-RL-ReconfRspTDD
                                                                                                         OPTIONAL,
    --For 1.28Mcps TDD only
    cCTrCH-Maximum-DL-Power
                                                DL-Power
                                                                         OPTIONAL,
    --For 3.84Mcps TDD only, this is a DCH type CCTrCH power
    cCTrCH-Minimum-DL-Power
                                                DL-Power
                                                                         OPTIONAL,
    --For 3.84Mcps TDD only, this is a DCH type CCTrCH power
    iE-Extensions
                                                ProtocolExtensionContainer { { DL-CCTrCH-InformationItem-RL-ReconfRspTDD-ExtIEs } }
                                                                                                                                       OPTIONAL,
    . . .
DL-CCTrCH-InformationItem-RL-ReconfRspTDD-ExtIEs RNSAP-PROTOCOL-EXTENSION ::= {
    . . .
DL-DPCH-InformationModifyList-LCR-RL-ReconfRspTDD ::= ProtocolIE-Single-Container {{ DL-DPCH-InformationModifyListIEs-LCR-RL-ReconfRspTDD }}
DL-DPCH-InformationModifyListIEs-LCR-RL-ReconfRspTDD RNSAP-PROTOCOL-IES ::= {
    {ID id-DL-DPCH-InformationModifyItem-LCR-RL-ReconfRspTDD CRITICALITY ignore TYPE DL-DPCH-InformationModifyItem-LCR-RL-ReconfRspTDD
    PRESENCE optional }.
    . . .
}
DL-DPCH-InformationModifyItem-LCR-RL-ReconfRspTDD ::= SEQUENCE {
   dL-Timeslot-LCR-InformationModifyList-RL-ReconfRqstTDD
                                                                DL-Timeslot-LCR-InformationModifyList-RL-ReconfRspTDD
                                                                                                                              OPTIONAL,
   iE-ExtensionsProtocolExtensionContainer { { DL-DPCH-InformationModifyItem-LCR-RL-ReconfRspTDD-ExtIEs } }
                                                                                                                        OPTIONAL,
    . . .
}
```

```
DL-DPCH-InformationModifyItem-LCR-RL-ReconfRspTDD-ExtIEs RNSAP-PROTOCOL-EXTENSION ::= {
DL-Timeslot-LCR-InformationModifyList-RL-ReconfRspTDD ::= SEQUENCE (SIZE (1..maxNrOfDLTsLCR)) OF DL-Timeslot-LCR-InformationModifyItem-RL-
ReconfRspTDD
DL-Timeslot-LCR-InformationModifyItem-RL-ReconfRspTDD
                                                      ::= SEOUENCE
    timeSlotLCR
                                         TimeSlotLCR,
   maxPowerLCR
                                          DL-Power
                                                     OPTIONAL,
   minPowerLCR
                                         DL-Power
                                                     OPTIONAL,
                                          ProtocolExtensionContainer { { DL-Timeslot-LCR-InformationModifyItem-RL-ReconfRspTDD-ExtIEs } }
   iE-Extensions
   OPTIONAL,
    . . .
DL-Timeslot-LCR-InformationModifyItem-RL-ReconfRspTDD-ExtIEs RNSAP-PROTOCOL-EXTENSION ::= {
}
DCH-InformationResponseList-RL-ReconfRspTDD
                                                     ::= ProtocolIE-Single-Container { {DCH-InformationResponseListIEs-RL-ReconfRspTDD} }
DCH-InformationResponseListIEs-RL-ReconfRspTDD RNSAP-PROTOCOL-IES ::= {
    { ID id-DCH-InformationResponse CRITICALITY ignore TYPE DCH-InformationResponse
                                                                                    PRESENCE optional }
RadioLinkReconfigurationResponseTDD-Extensions RNSAP-PROTOCOL-EXTENSION ::= {
                                                                                                                 PRESENCE optional }
     ID id-HSDSCH-RNTI
                                             CRITICALITY ignore
                                                                    EXTENSION HSDSCH-RNTI
     ID id-HSDSCH-TDD-Information-Response
                                             CRITICALITY ignore
                                                                    EXTENSION HSDSCH-TDD-Information-Response
                                                                                                                 PRESENCE optional
     ID id-MAChs-ResetIndicator
                                             CRITICALITY ignore
                                                                    EXTENSION MAChs-ResetIndicator
                                                                                                                 PRESENCE optional }
     ID id-RL-ReconfigurationResponseTDD-RL-Information CRITICALITY ignore
                                                                                EXTENSION Multiple-RL-InformationResponse-RL-ReconfRspTDD
               optional},
    PRESENCE
    . . .
}
Multiple-RL-InformationResponse-RL-ReconfRspTDD ::= SEQUENCE (SIZE (1..maxNrOfRLs-1)) OF RL-InformationResponse-RL-ReconfRspTDD
--Includes the 2<sup>nd</sup> through the max number of radio link information repetitions.
    _ _
-- RADIO LINK FAILURE INDICATION
  RadioLinkFailureIndication ::= SEOUENCE {
   protocolIEs
                                  ProtocolIE-Container
                                                            {{RadioLinkFailureIndication-IEs}},
   protocolExtensions
                                  ProtocolExtensionContainer {{RadioLinkFailureIndication-Extensions}}
                                                                                                                     OPTIONAL.
    . . .
}
RadioLinkFailureIndication-IEs RNSAP-PROTOCOL-IES ::= {
    { ID id-Reporting-Object-RL-FailureInd CRITICALITY ignore TYPE Reporting-Object-RL-FailureInd PRESENCE mandatory
    . . .
}
```

```
Reporting-Object-RL-FailureInd ::= CHOICE {
    rL
                            RL-RL-FailureInd.
    rL-Set
                            RL-Set-RL-FailureInd, --FDD only
    . . . ,
    cCTrCH
                            CCTrCH-RL-FailureInd --TDD only
RL-RL-FailureInd
                            ::= SEQUENCE {
                                            RL-InformationList-RL-FailureInd,
    rL-InformationList-RL-FailureInd
    iE-Extensions
                                            ProtocolExtensionContainer { { RLItem-RL-FailureInd-ExtIEs } } OPTIONAL,
    . . .
}
RLItem-RL-FailureInd-ExtIEs RNSAP-PROTOCOL-EXTENSION ::= {
                                            ::= SEQUENCE (SIZE (1..maxNrOfRLs)) OF ProtocolIE-Single-Container { {RL-Information-RL-FailureInd-IEs}
RL-InformationList-RL-FailureInd
RL-Information-RL-FailureInd-IEs RNSAP-PROTOCOL-IES ::= {
    { ID id-RL-Information-RL-FailureInd
                                                CRITICALITY ignore TYPE RL-Information-RL-FailureInd
                                                                                                            PRESENCE mandatory }
RL-Information-RL-FailureInd ::= SEQUENCE {
    rL-ID
                                RL-ID,
    cause
                                Cause,
                                    ProtocolExtensionContainer { {RL-Information-RL-FailureInd-ExtIEs } } OPTIONAL,
    iE-Extensions
    . . .
RL-Information-RL-FailureInd-ExtIEs RNSAP-PROTOCOL-EXTENSION ::= {
    . . .
RL-Set-RL-FailureInd
                                ::= SEOUENCE {
                                            RL-Set-InformationList-RL-FailureInd,
    rL-Set-InformationList-RL-FailureInd
    iE-Extensions
                                            ProtocolExtensionContainer { { RL-SetItem-RL-FailureInd-ExtIEs } } OPTIONAL,
    . . .
}
RL-SetItem-RL-FailureInd-ExtIEs RNSAP-PROTOCOL-EXTENSION ::= {
    . . .
RL-Set-InformationList-RL-FailureInd
                                                ::= SEQUENCE (SIZE (1..maxNrOfRLSets)) OF ProtocolIE-Single-Container { {RL-Set-Information-RL-
FailureInd-IEs } }
RL-Set-Information-RL-FailureInd-IEs RNSAP-PROTOCOL-IES ::= {
    { ID id-RL-Set-Information-RL-FailureInd
                                                    CRITICALITY ignore TYPE RL-Set-Information-RL-FailureInd PRESENCE mandatory }
RL-Set-Information-RL-FailureInd ::= SEQUENCE {
```

```
rL-Set-ID
                                  RL-Set-ID,
   cause
                                 Cause.
   iE-Extensions
                                  ProtocolExtensionContainer { {RL-Set-Information-RL-FailureInd-ExtIEs} } OPTIONAL,
    . . .
RL-Set-Information-RL-FailureInd-ExtIEs RNSAP-PROTOCOL-EXTENSION ::= {
    . . .
}
RadioLinkFailureIndication-Extensions RNSAP-PROTOCOL-EXTENSION ::= {
   . . .
}
CCTrCH-RL-FailureInd ::= SEQUENCE {
   rL-ID
                                             RL-ID.
   cCTrCH-InformationList-RL-FailureInd
                                             CCTrCH-InformationList-RL-FailureInd,
                                         ProtocolExtensionContainer { { CCTrCHItem-RL-FailureInd-ExtIEs } }
   iE-Extensions
                                                                                                             OPTIONAL,
    . . .
 ļ
CCTrCHItem-RL-FailureInd-ExtIEs RNSAP-PROTOCOL-EXTENSION ::= {
    . . .
}
CCTrCH-InformationList-RL-FailureInd ::= SEQUENCE (SIZE (1..maxNrOfCCTrCHs)) OF ProtocolIE-Single-Container {{ CCTrCH-InformationItemIE-RL-
FailureInd}
CCTrCH-InformationItemIE-RL-FailureInd RNSAP-PROTOCOL-IES ::= {
          id-CCTrCH-InformationItem-RL-FailureInd
                                                                                      TYPE CCTrCH-InformationItem-RL-FailureInd
    { ID
                                                        CRITICALITY
                                                                        ignore
    PRESENCE mandatory}
}
CCTrCH-InformationItem-RL-FailureInd ::= SEQUENCE {
   cCTrCH-ID
                                             CCTrCH-ID,
                                             Cause,
   cause
   iE-Extensions
                                             ProtocolExtensionContainer { { CCTrCH-InformationItem-RL-FailureInd-ExtIEs } }
                                                                                                                           OPTIONAL,
 }
CCTrCH-InformationItem-RL-FailureInd-ExtIEs RNSAP-PROTOCOL-EXTENSION ::= {
    . . .
    _ _
-- RADIO LINK PREEMPTION REOUIRED INDICATION
_ _
  *****
RadioLinkPreemptionRequiredIndication ::= SEQUENCE {
   protocolIEs
                                 ProtocolIE-Container
                                                            {{RadioLinkPreemptionRequiredIndication-IEs}},
   protocolExtensions
                                 ProtocolExtensionContainer {{RadioLinkPreemptionRequiredIndication-Extensions}}
                                                                                                                               OPTIONAL,
   . . .
```

```
}
RadioLinkPreemptionRequiredIndication-IEs RNSAP-PROTOCOL-IES ::= {
    { ID id-RL-InformationList-RL-PreemptRequiredInd CRITICALITY ignore TYPE RL-InformationList-RL-PreemptRequiredInd PRESENCE optional },
    . . .
}
RL-InformationList-RL-PreemptRequiredInd
                                                   ::= SEOUENCE (SIZE (1..maxNrOfRLs)) OF ProtocolIE-Single-Container { {RL-InformationItemIEs-RL-
PreemptRequiredInd } }
RL-InformationItemIEs-RL-PreemptRequiredInd RNSAP-PROTOCOL-IES ::= {
    { ID id-RL-InformationItem-RL-PreemptRequiredInd
                                                           CRITICALITY ignore TYPE RL-InformationItem-RL-PreemptRequiredInd
                                                                                                                                   PRESENCE
mandatory }
RL-InformationItem-RL-PreemptRequiredInd::= SEQUENCE {
    rL-ID
                                RL-ID,
                                ProtocolExtensionContainer { {RL-Information-RL-PreemptRequiredInd-ExtIEs} } OPTIONAL,
    iE-Extensions
    . . .
RL-Information-RL-PreemptRequiredInd-ExtIEs RNSAP-PROTOCOL-EXTENSION ::= {
    { ID id-EDCH-MacdFlowSpecificInformationList-RL-PreemptRequiredInd CRITICALITY ignore EXTENSION EDCH-MacdFlowSpecificInformationList-RL-
PreemptRequiredInd PRESENCE optional },
    . . .
}
RadioLinkPreemptionRequiredIndication-Extensions RNSAP-PROTOCOL-EXTENSION ::= {
    { ID id-HSDSCHMacdFlowSpecificInformationList-RL-PreemptRequiredInd CRITICALITY iqnore EXTENSION HSDSCHMacdFlowSpecificInformationList-RL-
PreemptRequiredInd PRESENCE optional },
    . . .
}
HSDSCHMacdFlowSpecificInformationList-RL-PreemptRequiredInd ::= SEQUENCE (SIZE (1.. maxNrOfMACdFlows)) OF ProtocollE-Single-Container {
{HSDSCHMacdFlowSpecificInformationItemIEs-RL-PreemptRequiredInd} }
HSDSCHMacdFlowSpecificInformationItemIEs-RL-PreemptRequiredInd RNSAP-PROTOCOL-IES ::= {
    { ID id-HSDSCHMacdFlowSpecificInformationItem-RL-PreemptRequiredInd CRITICALITY ignore TYPE HSDSCHMacdFlowSpecificInformationItem-RL-
PreemptRequiredInd PRESENCE mandatory }
}
HSDSCHMacdFlowSpecificInformationItem-RL-PreemptRequiredInd ::= SEQUENCE {
    hSDSCH-MACdFlow-ID
                                            HSDSCH-MACdFlow-ID,
    iE-Extensions
                                ProtocolExtensionContainer { { HSDSCHMacdFlowSpecificInformation-RL-PreemptRequiredInd-ExtIEs } } OPTIONAL,
    . . .
HSDSCHMacdFlowSpecificInformation-RL-PreemptRequiredInd-ExtIEs RNSAP-PROTOCOL-EXTENSION ::= {
    . . .
EDCH-MacdFlowSpecificInformationList-RL-PreemptRequiredInd ::= SEQUENCE (SIZE (1.. maxNrOfEDCHMACdFlows)) OF ProtocolIE-Single-Container { {EDCH-
MacdFlowSpecificInformationItemIEs-RL-PreemptRequiredInd} }
```

```
EDCH-MacdFlowSpecificInformationItemIEs-RL-PreemptRequiredInd RNSAP-PROTOCOL-IES ::= {
   { ID id-EDCH-MacdFlowSpecificInformationItem-RL-PreemptRequiredInd
                                                                    CRITICALITY ignore TYPE EDCH-MacdFlowSpecificInformationItem-RL-
PreemptRequiredInd PRESENCE mandatory }
}
EDCH-MacdFlowSpecificInformationItem-RL-PreemptRequiredInd ::= SEQUENCE {
   eDCH-MACdFlow-ID
                             EDCH-MACdFlow-ID,
   iE-Extensions
                              ProtocolExtensionContainer { { EDCH-MacdFlowSpecificInformation-RL-PreemptRequiredInd-ExtIEs } } OPTIONAL,
   . . .
EDCH-MacdFlowSpecificInformation-RL-PreemptRequiredInd-ExtIEs RNSAP-PROTOCOL-EXTENSION ::= {
   . . .
  _ _
-- RADIO LINK RESTORE INDICATION
  RadioLinkRestoreIndication ::= SEQUENCE {
   protocolIEs
                                 ProtocolIE-Container
                                                           {{RadioLinkRestoreIndication-IEs}},
   protocolExtensions
                                 ProtocolExtensionContainer {{RadioLinkRestoreIndication-Extensions}}
                                                                                                                    OPTIONAL.
   . . .
}
RadioLinkRestoreIndication-IEs RNSAP-PROTOCOL-IES ::= {
   { ID id-Reporting-Object-RL-RestoreInd CRITICALITY ignore TYPE Reporting-Object-RL-RestoreInd
                                                                                                 PRESENCE mandatory },
   . . .
}
Reporting-Object-RL-RestoreInd ::= CHOICE {
   rL
                         RL-RL-RestoreInd, --TDD only
   rL-Set
                         RL-Set-RL-RestoreInd, --FDD only
   . . . ,
   cCTrCH
                         CCTrCH-RL-RestoreInd --TDD only
RL-RL-RestoreInd ::= SEQUENCE {
   rL-InformationList-RL-RestoreInd
                                         RL-InformationList-RL-RestoreInd,
   iE-Extensions
                                         ProtocolExtensionContainer { { RLItem-RL-RestoreInd-ExtIEs} } OPTIONAL,
   . . .
}
RLItem-RL-RestoreInd-ExtIEs RNSAP-PROTOCOL-EXTENSION ::= {
   . . .
}
                                         ::= SEQUENCE (SIZE (1..maxNrOfRLs)) OF ProtocolIE-Single-Container { {RL-Information-RL-RestoreInd-IEs}
RL-InformationList-RL-RestoreInd
}
RL-Information-RL-RestoreInd-IEs RNSAP-PROTOCOL-IES ::= {
```

```
{ ID id-RL-Information-RL-RestoreInd
                                                CRITICALITY ignore TYPE RL-Information-RL-RestoreInd
                                                                                                             PRESENCE mandatory }
}
RL-Information-RL-RestoreInd ::= SEQUENCE {
    rL-ID
                                RL-ID.
                                    ProtocolExtensionContainer { {RL-Information-RL-RestoreInd-ExtIEs } } OPTIONAL,
    iE-Extensions
    . . .
}
RL-Information-RL-RestoreInd-ExtIEs RNSAP-PROTOCOL-EXTENSION ::= {
    . . .
}
RL-Set-RL-RestoreInd ::= SEQUENCE {
   rL-Set-InformationList-RL-RestoreInd
                                            RL-Set-InformationList-RL-RestoreInd,
   iE-Extensions
                                            ProtocolExtensionContainer { { RL-SetItem-RL-RestoreInd-ExtIEs } } OPTIONAL,
    . . .
}
RL-SetItem-RL-RestoreInd-ExtIEs RNSAP-PROTOCOL-EXTENSION ::= {
    . . .
RL-Set-InformationList-RL-RestoreInd
                                                ::= SEOUENCE (SIZE (1..maxNrOfRLSets)) OF ProtocollE-Single-Container { {RL-Set-Information-RL-
RestoreInd-IEs } }
RL-Set-Information-RL-RestoreInd-IEs RNSAP-PROTOCOL-IES ::= {
    { ID id-RL-Set-Information-RL-RestoreInd
                                                    CRITICALITY ignore TYPE RL-Set-Information-RL-RestoreInd PRESENCE mandatory }
RL-Set-Information-RL-RestoreInd ::= SEQUENCE {
   rL-Set-ID
                                    RL-Set-ID,
   iE-Extensions
                                    ProtocolExtensionContainer { {RL-Set-Information-RL-RestoreInd-ExtIEs} } OPTIONAL,
    . . .
}
RL-Set-Information-RL-RestoreInd-ExtIEs RNSAP-PROTOCOL-EXTENSION ::= {
    . . .
}
RadioLinkRestoreIndication-Extensions RNSAP-PROTOCOL-EXTENSION ::= {
    . . .
CCTrCH-RL-RestoreInd ::= SEOUENCE {
   rL-ID
                                                RL-ID,
    cCTrCH-InformationList-RL-RestoreInd
                                                CCTrCH-InformationList-RL-RestoreInd,
                                            ProtocolExtensionContainer { { CCTrCHItem-RL-RestoreInd-ExtIEs } }
   iE-Extensions
                                                                                                                      OPTIONAL,
    . . .
CCTrCHItem-RL-RestoreInd-ExtIEs RNSAP-PROTOCOL-EXTENSION ::= {
    . . .
}
```

CCTrCH-InformationList-RL-RestoreInd ::= SEQUENCE (SIZE (1..maxNrOfCCTrCHs)) OF ProtocolIE-Single-Container {{ CCTrCH-InformationItemIE-RL-RestoreInd} } CCTrCH-InformationItemIE-RL-RestoreInd RNSAP-PROTOCOL-IES ::= { { ID id-CCTrCH-InformationItem-RL-RestoreInd ignore TYPE CCTrCH-InformationItem-RL-RestoreInd CRITICALITY PRESENCE mandatory } } CCTrCH-InformationItem-RL-RestoreInd ::= SEQUENCE { CCTrCH-ID CCTrCH-ID, ProtocolExtensionContainer { { CCTrCH-InformationItem-RL-RestoreInd-ExtIEs } } iE-Extensions OPTIONAL, . . . CCTrCH-InformationItem-RL-RestoreInd-ExtIEs RNSAP-PROTOCOL-EXTENSION ::= { . . . _ _ -- DOWNLINK POWER CONTROL REQUEST DL-PowerControlRequest ::= SEQUENCE {{DL-PowerControlRequest-IEs}}, protocolIEs ProtocolIE-Container protocolExtensions ProtocolExtensionContainer {{DL-PowerControlRequest-Extensions}} OPTIONAL, . . . } DL-PowerControlRequest-IEs RNSAP-PROTOCOL-IES ::= { ID id-PowerAdjustmentType CRITICALITY ignore TYPE PowerAdjustmentType PRESENCE mandatory } { ID id-DLReferencePower CRITICALITY ignore TYPE DL-Power PRESENCE conditional} -- This IE shall be present if Power Adjustment Type IE equals to 'Common' CRITICALITY ignore TYPE InnerLoopDLPCStatus { ID id-InnerLoopDLPCStatus PRESENCE optional } | { ID id-DLReferencePowerList-DL-PC-Rqst CRITICALITY ignore TYPE DL-ReferencePowerInformationList-DL-PC-Rqst PRESENCE conditional} -- This IE shall be present if Power Adjustment Type IE equals to 'Individual' { ID id-MaxAdjustmentStep CRITICALITY ignore TYPE MaxAdjustmentStep PRESENCE conditional } -- This IE shall be present if Power Adjustment Type IE equals to 'Common' or 'Individual' { ID id-AdjustmentPeriod CRITICALITY ignore TYPE AdjustmentPeriod PRESENCE conditional } | -- This IE shall be present if Power Adjustment Type IE equals to 'Common' or 'Individual' { ID id-AdjustmentRatio CRITICALITY ignore TYPE ScaledAdjustmentRatio PRESENCE conditional }, -- This IE shall be present if Power Adjustment Type IE equals to 'Common' or 'Individual' . . . DL-ReferencePowerInformationList-DL-PC-Rqst ::= SEQUENCE (SIZE (1..maxNrOfRLs)) OF ProtocollE-Single-Container { {DL-ReferencePowerInformation-DL-PC-Rqst-IEs } } DL-ReferencePowerInformation-DL-PC-Rqst-IEs RNSAP-PROTOCOL-IES ::= { { ID id-DL-ReferencePowerInformation-DL-PC-Rgst CRITICALITY ignore TYPE DL-ReferencePowerInformation-DL-PC-Rgst PRESENCE mandatory }

DL-ReferencePowerInformation-DL-PC-Rqst ::= SEQUENCE { rL-ID RL-ID. dl-Reference-Power DL-Power. iE-Extensions ProtocolExtensionContainer { {DL-ReferencePowerInformation-DL-PC-Rgst-ExtIEs } } OPTIONAL, . . . ļ DL-ReferencePowerInformation-DL-PC-Rqst-ExtIEs RNSAP-PROTOCOL-EXTENSION ::= { DL-PowerControlRequest-Extensions RNSAP-PROTOCOL-EXTENSION ::= { . . . -- DOWNLINK POWER TIMESLOT CONTROL REQUEST TDD DL-PowerTimeslotControlRequest ::= SEQUENCE { {{DL-PowerTimeslotControlRequest-IEs}}, protocolIEs ProtocolIE-Container protocolExtensions ProtocolExtensionContainer {{DL-PowerTimeslotControlRequest-Extensions}} OPTIONAL, . . . } DL-PowerTimeslotControlRequest-IEs RNSAP-PROTOCOL-IES ::= { { ID id-timeSlot-ISCP CRITICALITY ignore TYPE DL-TimeSlot-ISCP-Info PRESENCE optional}, --Mandatory for 3.84Mcps TDD only . . . } DL-PowerTimeslotControlRequest-Extensions RNSAP-PROTOCOL-EXTENSION ::= { { ID id-timeSlot-ISCP-LCR-List-DL-PC-Rqst-TDD CRITICALITY ignore EXTENSION DL-TimeSlot-ISCP-LCR-Information PRESENCE optional } --Mandatory for 1.28Mcps TDD only { ID id-PrimCCPCH-RSCP-DL-PC-RqstTDD CRITICALITY ignore EXTENSION PrimaryCCPCH-RSCP PRESENCE optional } ID id-PrimaryCCPCH-RSCP-Delta CRITICALITY iqnore EXTENSION PrimaryCCPCH-RSCP-Delta PRESENCE optional }, . . . _ _ -- PHYSICAL CHANNEL RECONFIGURATION REQUEST FDD PhysicalChannelReconfigurationRequestFDD ::= SEQUENCE { protocolIEs ProtocolIE-Container {{PhysicalChannelReconfigurationRequestFDD-IEs}}, ProtocolExtensionContainer {{PhysicalChannelReconfigurationRequestFDD-Extensions}} protocolExtensions OPTIONAL, . . . }

PhysicalChannelReconfigurationRequestFDD-IEs RNSAP-PROTOCOL-IES ::= {

```
479
```

```
{ ID id-RL-Information-PhyChReconfRqstFDD CRITICALITY reject TYPE RL-Information-PhyChReconfRqstFDD
                                                                                                       PRESENCE mandatory },
RL-Information-PhyChReconfRgstFDD ::= SEQUENCE {
   rL-ID
                              RL-ID,
   dl-CodeInformation
                                  DL-CodeInformationList-PhyChReconfRqstFDD,
   iE-Extensions
                                  ProtocolExtensionContainer { {RL-Information-PhyChReconfRqstFDD-ExtIEs } } OPTIONAL,
    . . .
RL-Information-PhyChReconfRqstFDD-ExtIEs RNSAP-PROTOCOL-EXTENSION ::= {
    . . .
DL-CodeInformationList-PhyChReconfRqstFDD
                                             ::= ProtocolIE-Single-Container { {DL-CodeInformationListIEs-PhyChReconfRgstFDD} }
DL-CodeInformationListIEs-PhyChReconfRqstFDD RNSAP-PROTOCOL-IES ::= {
    ID id-FDD-DL-CodeInformation CRITICALITY notify TYPE FDD-DL-CodeInformation PRESENCE mandatory
PhysicalChannelReconfigurationRequestFDD-Extensions RNSAP-PROTOCOL-EXTENSION ::= {
     _ _
-- PHYSICAL CHANNEL RECONFIGURATION REQUEST TDD
          PhysicalChannelReconfigurationRequestTDD ::= SEQUENCE {
   protocolIEs
                                  ProtocolIE-Container
                                                            {{PhysicalChannelReconfigurationRequestTDD-IEs}},
                                  ProtocolExtensionContainer {{PhysicalChannelReconfigurationRequestTDD-Extensions}}
   protocolExtensions
                                                                                                                                  OPTIONAL
    . . .
PhysicalChannelReconfigurationRequestTDD-IEs RNSAP-PROTOCOL-IES ::=
    { ID id-RL-Information-PhyChReconfRgstTDD CRITICALITY reject TYPE RL-Information-PhyChReconfRgstTDD PRESENCE mandatory },
    . . .
}
RL-Information-PhyChReconfRqstTDD ::= SEQUENCE {
   rL-TD
                              RL-ID,
   ul-CCTrCH-Information
                                     UL-CCTrCH-InformationList-PhvChReconfRgstTDD
                                                                                   OPTIONAL,
   dl-CCTrCH-Information
                                     DL-CCTrCH-InformationList-PhyChReconfRqstTDD
                                                                                   OPTIONAL,
   iE-Extensions
                                  ProtocolExtensionContainer { {RL-Information-PhyChReconfRqstTDD-ExtIEs} } OPTIONAL,
    . . .
RL-Information-PhyChReconfRqstTDD-ExtIEs RNSAP-PROTOCOL-EXTENSION ::= {
    { ID id-HSPDSCH-Timeslot-InformationList-PhyChReconfRqstTDD
                                                                CRITICALITY reject EXTENSION HSPDSCH-Timeslot-InformationList-
PhyChReconfRqstTDD
                      PRESENCE optional } |
    --For 3.84Mcps TDD only
```

```
{ ID id-HSPDSCH-Timeslot-InformationListLCR-PhyChReconfRgstTDD CRITICALITY reject EXTENSION HSPDSCH-Timeslot-InformationListLCR-
PhyChReconfRqstTDD PRESENCE optional },
    --For 1.28Mcps TDD only
    . . .
}
                                                    ::= ProtocollE-Single-Container { {UL-CCTrCH-InformationListIEs-PhyChReconfRqstTDD} }
UL-CCTrCH-InformationList-PhyChReconfRqstTDD
UL-CCTrCH-InformationListIEs-PhyChReconfRqstTDD RNSAP-PROTOCOL-IES ::= {
    { ID id-UL-CCTrCH-InformationListIE-PhyChReconfRqstTDD
                                                                CRITICALITY reject TYPE UL-CCTrCH-InformationListIE-PhyChReconfRqstTDD
                                                                                                                                            PRESENCE
mandatory }
}
UL-CCTrCH-InformationListIE-PhyChReconfRgstTDD ::= SEOUENCE (SIZE (1..maxNrOfCCTrCHs)) OF UL-CCTrCH-InformationItem-PhyChReconfRgstTDD
UL-CCTrCH-InformationItem-PhyChReconfRqstTDD ::= SEQUENCE {
    cCTrCH-ID
                                    CCTrCH-ID,
    ul-DPCH-Information
                                    UL-DPCH-InformationList-PhyChReconfRgstTDD,
    iE-Extensions
                                    ProtocolExtensionContainer { {UL-CCTrCH-InformationItem-PhyChReconfRgstTDD-ExtIEs} } OPTIONAL,
    . . .
UL-CCTrCH-InformationItem-PhyChReconfRqstTDD-ExtIEs RNSAP-PROTOCOL-EXTENSION ::= {
    . . .
UL-DPCH-InformationList-PhyChReconfRqstTDD ::= ProtocolIE-Single-Container {{UL-DPCH-InformationListIEs-PhyChReconfRqstTDD}}
UL-DPCH-InformationListIEs-PhyChReconfRqstTDD RNSAP-PROTOCOL-IES ::= {
    { ID id-UL-DPCH-InformationItem-PhyChReconfRqstTDD CRITICALITY notify TYPE UL-DPCH-InformationItem-PhyChReconfRqstTDD
                                                                                                                                PRESENCE mandatory }
UL-DPCH-InformationItem-PhyChReconfRqstTDD ::= SEQUENCE {
    repetitionPeriod
                                    RepetitionPeriod
                                                            OPTIONAL,
    repetitionLength
                                    RepetitionLength
                                                            OPTIONAL,
    tDD-DPCHOffset
                                    TDD-DPCHOffset
                                                            OPTIONAL,
    uL-Timeslot-InformationList-PhyChReconfRqstTDD
                                                            UL-Timeslot-InformationList-PhyChReconfRqstTDD
                                                                                                              OPTIONAL,
    --For 3.84Mcps TDD only
                                    ProtocolExtensionContainer { {UL-DPCH-InformationItem-PhyChReconfRqstTDD-ExtIEs } } OPTIONAL,
    iE-Extensions
    . . .
UL-DPCH-InformationItem-PhyChReconfRqstTDD-ExtIEs RNSAP-PROTOCOL-EXTENSION ::= {
    { ID id-UL-Timeslot-LCR-InformationList-PhyChReconfRqstTDD CRITICALITY reject
                                                                                        EXTENSION UL-TimeslotLCR-InformationList-
PhyChReconfRgstTDD
                        PRESENCE optional },
    --For 1.28Mcps TDD only
    . . .
}
UL-TimeslotLCR-InformationList-PhyChReconfRgstTDD::= SEOUENCE ( SIZE (1..maxNrOfTsLCR)) OF UL-TimeslotLCR-InformationItem-PhyChReconfRgstTDD
UL-TimeslotLCR-InformationItem-PhyChReconfRqstTDD ::= SEQUENCE {
    timeSlotLCR
                                    TimeSlotLCR,
    midambleShiftLCR
                                    MidambleShiftLCR
                                                            OPTIONAL,
```

```
tFCI-Presence
                                    TFCI-Presence
                                                        OPTIONAL,
    uL-Code-LCR-Information
                                    TDD-UL-Code-LCR-Information
                                                                     OPTIONAL.
    iE-Extensions
                                    ProtocolExtensionContainer { { UL-TimeslotLCR-InformationItem-PhyChReconfRgstTDD-ExtIEs } } OPTIONAL,
    . . .
UL-TimeslotLCR-InformationItem-PhyChReconfRqstTDD-ExtIEs RNSAP-PROTOCOL-EXTENSION ::= {
    . . .
UL-Timeslot-InformationList-PhyChReconfRqstTDD::= SEQUENCE ( SIZE (1..maxNrOfTS)) OF UL-Timeslot-InformationItem-PhyChReconfRqstTDD
UL-Timeslot-InformationItem-PhyChReconfRgstTDD ::= SEQUENCE {
    timeSlot
                                    TimeSlot.
    midambleShiftAndBurstType
                                                MidambleShiftAndBurstType
                                                                                 OPTIONAL,
    tFCI-Presence
                                    TFCI-Presence
                                                        OPTIONAL,
    uL-Code-Information
                                TDD-UL-Code-Information
                                                            OPTIONAL,
                                    ProtocolExtensionContainer { {UL-Timeslot-InformationItem-PhyChReconfRgstTDD-ExtIEs} } OPTIONAL,
    iE-Extensions
    . . .
UL-Timeslot-InformationItem-PhyChReconfRqstTDD-ExtIEs RNSAP-PROTOCOL-EXTENSION ::= {
DL-CCTrCH-InformationList-PhyChReconfRqstTDD
                                                    ::= ProtocollE-Single-Container { {DL-CCTrCH-InformationListIEs-PhyChReconfRqstTDD }
DL-CCTrCH-InformationListIEs-PhyChReconfRqstTDD RNSAP-PROTOCOL-IES ::= {
    { ID id-DL-CCTrCH-InformationListIE-PhyChReconfRqstTDD
                                                                CRITICALITY reject TYPE DL-CCTrCH-InformationListIE-PhyChReconfRqstTDD
                                                                                                                                             PRESENCE
mandatory }
}
DL-CCTrCH-InformationListIE-PhyChReconfRqstTDD ::= SEQUENCE (SIZE (1..maxNrOfCCTrCHs)) OF DL-CCTrCH-InformationItem-PhyChReconfRqstTDD
DL-CCTrCH-InformationItem-PhyChReconfRqstTDD ::= SEQUENCE {
    cCTrCH-ID
                                    CCTrCH-ID,
    dl-DPCH-Information
                                    DL-DPCH-InformationList-PhyChReconfRqstTDD,
                                    ProtocolExtensionContainer { {DL-CCTrCH-InformationItem-PhyChReconfRgstTDD-ExtIEs} } OPTIONAL,
    iE-Extensions
    . . .
DL-CCTrCH-InformationItem-PhyChReconfRqstTDD-ExtIEs RNSAP-PROTOCOL-EXTENSION ::= {
    . . .
DL-DPCH-InformationList-PhyChReconfRqstTDD ::= ProtocolIE-Single-Container {{DL-DPCH-InformationListIEs-PhyChReconfRqstTDD}}
DL-DPCH-InformationListIEs-PhyChReconfRqstTDD RNSAP-PROTOCOL-IES ::= {
    { ID id-DL-DPCH-InformationItem-PhyChReconfRqstTDD CRITICALITY notify TYPE DL-DPCH-InformationItem-PhyChReconfRqstTDD
                                                                                                                                 PRESENCE mandatory
}
DL-DPCH-InformationItem-PhyChReconfRqstTDD ::= SEQUENCE {
                                    RepetitionPeriod
    repetitionPeriod
                                                            OPTIONAL,
    repetitionLength
                                    RepetitionLength
                                                            OPTIONAL,
```

482

```
tDD-DPCHOffset
                                    TDD-DPCHOffset
                                                             OPTIONAL,
    dL-Timeslot-InformationList-PhyChReconfRqstTDD
                                                             DL-Timeslot-InformationList-PhyChReconfRqstTDD
                                                                                                               OPTIONAL.
    iE-Extensions
                                    ProtocolExtensionContainer { {DL-DPCH-InformationItem-PhyChReconfRgstTDD-ExtIEs } } OPTIONAL,
    . . .
DL-DPCH-InformationItem-PhyChReconfRqstTDD-ExtIEs RNSAP-PROTOCOL-EXTENSION ::= {
    { ID id-DL-Timeslot-LCR-InformationList-PhyChReconfRqstTDD CRITICALITY reject
                                                                                         EXTENSION DL-TimeslotLCR-InformationList-
PhyChReconfRqstTDD
                        PRESENCE optional },
    --For 1.28Mcps TDD only
    . . .
}
DL-TimeslotLCR-InformationList-PhyChReconfRgstTDD::= SEOUENCE ( SIZE (1..maxNrOfTsLCR)) OF DL-TimeslotLCR-InformationItem-PhyChReconfRgstTDD
DL-TimeslotLCR-InformationItem-PhyChReconfRqstTDD ::= SEQUENCE {
    timeSlotLCR
                                    TimeSlotLCR,
    midambleShiftLCR
                                    MidambleShiftLCR
                                                             OPTIONAL,
    tFCI-Presence
                                    TFCI-Presence
                                                         OPTIONAL,
    dL-Code-LCR-Information
                                    TDD-DL-Code-LCR-Information
                                                                     OPTIONAL,
    iE-Extensions
                                    ProtocolExtensionContainer { {DL-TimeslotLCR-InformationItem-PhyChReconfRqstTDD-ExtIEs } } OPTIONAL,
    . . .
DL-TimeslotLCR-InformationItem-PhyChReconfRqstTDD-ExtIEs RNSAP-PROTOCOL-EXTENSION ::= {
    . . .
}
DL-Timeslot-InformationList-PhyChReconfRqstTDD::= SEQUENCE ( SIZE (1..maxNrOfTS)) OF DL-Timeslot-InformationItem-PhyChReconfRqstTDD
DL-Timeslot-InformationItem-PhyChReconfRgstTDD ::= SEQUENCE {
    timeSlot
                                    TimeSlot,
    midambleShiftAndBurstType
                                                MidambleShiftAndBurstType
                                                                                 OPTIONAL,
                                    TFCI-Presence
                                                        OPTIONAL,
    tFCI-Presence
    dL-Code-Information
                                TDD-DL-Code-Information
                                                             OPTIONAL,
    iE-Extensions
                                    ProtocolExtensionContainer { {DL-Timeslot-InformationItem-PhyChReconfRqstTDD-ExtIEs} } OPTIONAL,
    . . .
DL-Timeslot-InformationItem-PhyChReconfRqstTDD-ExtIEs RNSAP-PROTOCOL-EXTENSION ::= {
    . . .
HSPDSCH-Timeslot-InformationList-PhyChReconfRqstTDD ::= SEQUENCE (SIZE (1..maxNrOfDLTs)) OF HSPDSCH-Timeslot-InformationItem-PhyChReconfRqstTDD
HSPDSCH-Timeslot-InformationItem-PhyChReconfRqstTDD::= SEQUENCE {
    timeslot
                                                    TimeSlot,
    midambleShiftAndBurstType
                                                    MidambleShiftAndBurstType,
    iE-Extensions
                                                     ProtocolExtensionContainer { { HSPDSCH-Timeslot-InformationItem-PhyChReconfRqstTDD-ExtIEs } }
            OPTIONAL,
    . . .
```

HSPDSCH-Timeslot-InformationItem-PhyChReconfRqstTDD-ExtIEs RNSAP-PROTOCOL-EXTENSION ::= {

```
483
```

```
. . .
}
HSPDSCH-Timeslot-InformationListLCR-PhyChReconfRgstTDD::= SEQUENCE (SIZE (1..maxNrOfDLTsLCR)) OF HSPDSCH-Timeslot-InformationItemLCR-
PhyChReconfRqstTDD
HSPDSCH-Timeslot-InformationItemLCR-PhyChReconfRqstTDD::= SEQUENCE {
   timeslotLCR
                                          TimeSlotLCR,
   midambleShiftLCR
                                          MidambleShiftLCR,
                                          ProtocolExtensionContainer { { HSPDSCH-Timeslot-InformationItemLCR-PhyChReconfRqstTDD-ExtIEs } }
   iE-Extensions
      OPTIONAL,
   . . .
}
HSPDSCH-Timeslot-InformationItemLCR-PhyChReconfRgstTDD-ExtIEs RNSAP-PROTOCOL-EXTENSION ::= {
PhysicalChannelReconfigurationRequestTDD-Extensions RNSAP-PROTOCOL-EXTENSION ::= {
   . . .
     _ _
-- PHYSICAL CHANNEL RECONFIGURATION COMMAND
  PhysicalChannelReconfigurationCommand ::= SEQUENCE {
                                                        {{PhysicalChannelReconfigurationCommand-IEs}},
   protocolIEs
                               ProtocolIE-Container
                               ProtocolExtensionContainer {{PhysicalChannelReconfigurationCommand-Extensions}}
   protocolExtensions
                                                                                                                      OPTIONAL,
   . . .
}
PhysicalChannelReconfigurationCommand-IEs RNSAP-PROTOCOL-IES ::= {
     ID id-CFN
                           CRITICALITY ignore TYPE CFN
                                                                      PRESENCE mandatory } |
   { ID id-CriticalityDiagnostics
                                      CRITICALITY ignore TYPE CriticalityDiagnostics
                                                                                      PRESENCE optional },
   . . .
}
PhysicalChannelReconfigurationCommand-Extensions RNSAP-PROTOCOL-EXTENSION ::= {
    _ _
-- PHYSICAL CHANNEL RECONFIGURATION FAILURE
_ _
  *******
PhysicalChannelReconfigurationFailure ::= SEQUENCE {
   protocolIEs
                               ProtocolIE-Container
                                                        {{PhysicalChannelReconfigurationFailure-IEs}},
   protocolExtensions
                               ProtocolExtensionContainer {{PhysicalChannelReconfigurationFailure-Extensions}}
                                                                                                                      OPTIONAL,
   . . .
```

```
}
PhysicalChannelReconfigurationFailure-IEs RNSAP-PROTOCOL-IES ::= {
     ID id-Cause
                   CRITICALITY ignore TYPE Cause
                                                                              PRESENCE mandatory } |
    { ID id-CriticalityDiagnostics
                                        CRITICALITY ignore TYPE CriticalityDiagnostics
                                                                                           PRESENCE optional },
   . . .
PhysicalChannelReconfigurationFailure-Extensions RNSAP-PROTOCOL-EXTENSION ::= {
   . . .
   _ _
-- RADIO LINK CONGESTION INDICATION
  RadioLinkCongestionIndication ::= SEQUENCE {
                                                           {{RadioLinkCongestionIndication-IEs}},
   protocolIEs
                                 ProtocolIE-Container
                              ProtocolExtensionContainer {{RadioLinkCongestionIndication-Extensions}}
   protocolExtensions
                                                                                                                      OPTIONAL.
   . . .
}
RadioLinkCongestionIndication-IEs RNSAP-PROTOCOL-IES ::= {
     ID id-CongestionCause
                                            CRITICALITY ignore TYPE CongestionCause
                                                                                                      PRESENCE optional } |
    { ID id-RL-InformationList-RL-CongestInd CRITICALITY ignore TYPE RL-InformationList-RL-CongestInd
                                                                                                      PRESENCE mandatory },
   . . .
}
RL-InformationList-RL-CongestInd
                                        ::= SEOUENCE (SIZE (1..maxNrOfRLs)) OF ProtocolIE-Single-Container { {RL-InformationItemIEs-RL-
CongestInd } }
RL-InformationItemIEs-RL-CongestInd RNSAP-PROTOCOL-IES ::= {
    { ID id-RL-InformationItem-RL-CongestInd
                                                CRITICALITY ignore TYPE RL-InformationItem-RL-CongestInd PRESENCE mandatory }
RL-InformationItem-RL-CongestInd ::= SEQUENCE {
   rL-ID
                                     RL-ID,
   dCH-Rate-Information
                             DCH-Rate-Information-RL-CongestInd,
                             ProtocolExtensionContainer { {RL-Information-RL-CongestInd-ExtIEs } } OPTIONAL,
   iE-Extensions
   . . .
DCH-Rate-Information-RL-CongestInd ::= SEQUENCE (SIZE (1..maxNrOfDCHs)) OF ProtocolIE-Single-Container { {DCH-Rate-InformationItemIEs-RL-
CongestInd } }
DCH-Rate-InformationItemIEs-RL-CongestInd RNSAP-PROTOCOL-IES ::= {
    { ID id-DCH-Rate-InformationItem-RL-CongestInd
                                                 CRITICALITY ignore TYPE DCH-Rate-InformationItem-RL-CongestInd
                                                                                                                    PRESENCE mandatory
}
DCH-Rate-InformationItem-RL-CongestInd ::= SEQUENCE {
   dCH-ID
                             DCH-ID,
   allowed-Rate-Information
                             Allowed-Rate-Information OPTIONAL,
```

```
ProtocolExtensionContainer { {DCH-Rate-InformationItem-RL-CongestInd-ExtIEs} } OPTIONAL,
   iE-Extensions
    . . .
DCH-Rate-InformationItem-RL-CongestInd-ExtIEs RNSAP-PROTOCOL-EXTENSION ::= {
   . . .
RL-Information-RL-CongestInd-ExtIEs RNSAP-PROTOCOL-EXTENSION ::= {
   { ID id-EDCH-MacdFlowSpecificInformationList-RL-CongestInd CRITICALITY ignore EXTENSION EDCH-MacdFlowSpecificInformationList-RL-CongestInd
PRESENCE optional },
   . . .
}
RadioLinkCongestionIndication-Extensions RNSAP-PROTOCOL-EXTENSION ::= {
EDCH-MacdFlowSpecificInformationList-RL-CongestInd ::= SEQUENCE (SIZE (1.. maxNrOfEDCHMACdFlows)) OF ProtocolIE-Single-Container { {EDCH-
MacdFlowSpecificInformationItemIEs-RL-CongestInd } }
EDCH-MacdFlowSpecificInformationItemIEs-RL-CongestInd RNSAP-PROTOCOL-IES ::= {
    { ID id-EDCH-MacdFlowSpecificInformationItem-RL-CongestInd
                                                                CRITICALITY ignore TYPE EDCH-MacdFlowSpecificInformationItem-RL-CongestInd
   PRESENCE mandatory }
}
EDCH-MacdFlowSpecificInformationItem-RL-CongestInd ::= SEQUENCE {
   eDCH-MACdFlow-ID
                              EDCH-MACdFlow-ID,
                              ProtocolExtensionContainer { { EDCH-MacdFlowSpecificInformation-RL-CongestInd-ExtIEs } } OPTIONAL,
   iE-Extensions
    . . .
EDCH-MacdFlowSpecificInformation-RL-CongestInd-ExtIEs RNSAP-PROTOCOL-EXTENSION ::= {
   . . .
   -- UPLINK SIGNALLING TRANSFER INDICATION FDD
UplinkSignallingTransferIndicationFDD ::= SEQUENCE {
   protocolIEs
                                 ProtocolIE-Container
                                                            {{UplinkSignallingTransferIndicationFDD-IEs}},
                                 ProtocolExtensionContainer {{UplinkSignallingTransferIndicationFDD-Extensions}}
   protocolExtensions
                                                                                                                              OPTIONAL,
   . . .
}
UplinkSignallingTransferIndicationFDD-IEs RNSAP-PROTOCOL-IES ::= {
     ID id-UC-ID
                                 CRITICALITY ignore TYPE UC-ID
                                                                               PRESENCE mandatory }
                                                                           PRESENCE mandatory
     ID id-SAI
                             CRITICALITY ignore TYPE SAI
     ID id-GA-Cell
                             CRITICALITY ignore TYPE GA-Cell
                                                                           PRESENCE optional }
     ID id-C-RNTI
                                                                               PRESENCE mandatory
                                 CRITICALITY ignore TYPE C-RNTI
     ID id-S-RNTI
                                 CRITICALITY ignore TYPE S-RNTI
                                                                               PRESENCE mandatory }
```

486

ID id-D-RNTI CRITICALITY ignore TYPE D-RNTI PRESENCE optional ID id-PropagationDelay CRITICALITY ignore TYPE PropagationDelay PRESENCE mandatory } ID id-STTD-SupportIndicator CRITICALITY ignore TYPE STTD-SupportIndicator PRESENCE mandatory } ID id-ClosedLoopModel-SupportIndicator CRITICALITY ignore TYPE ClosedLoopModel-SupportIndicator PRESENCE mandatory } ID id-L3-Information CRITICALITY ignore TYPE L3-Information PRESENCE mandatory } ID id-CN-PS-DomainIdentifier CRITICALITY ignore TYPE CN-PS-DomainIdentifier PRESENCE optional } ID id-CN-CS-DomainIdentifier CRITICALITY ignore TYPE CN-CS-DomainIdentifier PRESENCE optional } ID id-URA-Information CRITICALITY ignore TYPE URA-Information PRESENCE optional }, UplinkSignallingTransferIndicationFDD-Extensions RNSAP-PROTOCOL-EXTENSION ::= { ID id-GA-CellAdditionalShapes CRITICALITY ignore EXTENSION GA-CellAdditionalShapes PRESENCE optional } ID id-DPC-Mode-Change-SupportIndicator CRITICALITY ignore EXTENSION DPC-Mode-Change-SupportIndicator PRESENCE optional } ID id-CommonTransportChannelResourcesInitialisationNotRequired CRITICALITY ignore EXTENSION CommonTransportChannelResourcesInitialisationNotRequired PRESENCE optional } CRITICALITY ignore EXTENSION CellCapabilityContainer-FDD ID id-CellCapabilityContainer-FDD PRESENCE optional ID id-SNA-Information CRITICALITY ignore EXTENSION SNA-Information PRESENCE optional } ID id-CellPortionID CRITICALITY ignore EXTENSION CellPortionID PRESENCE optional } ID id-Active-MBMS-Bearer-ServiceFDD PRESENCE optional } | CRITICALITY ignore EXTENSION Active-MBMS-Bearer-Service-ListFDD ID id-Inter-Frequency-Cell-List CRITICALITY ignore EXTENSION Inter-Frequency-Cell-List PRESENCE optional }, . . . UPLINK SIGNALLING TRANSFER INDICATION TDD UplinkSignallingTransferIndicationTDD ::= SEQUENCE { protocolIEs ProtocolIE-Container {{UplinkSignallingTransferIndicationTDD-IEs}}, protocolExtensions ProtocolExtensionContainer {{UplinkSignallingTransferIndicationTDD-Extensions}} OPTIONAL, . . . UplinkSignallingTransferIndicationTDD-IEs RNSAP-PROTOCOL-IES ::= { ID id-UC-ID CRITICALITY ignore TYPE UC-ID PRESENCE mandatory ID id-SAI CRITICALITY ignore TYPE SAI PRESENCE mandatory } ID id-GA-Cell CRITICALITY ignore TYPE GA-Cell PRESENCE optional } PRESENCE mandatory ID id-C-RNTI CRITICALITY ignore TYPE C-RNTI ID id-S-RNTI CRITICALITY ignore TYPE S-RNTI PRESENCE mandatory CRITICALITY ignore TYPE D-RNTI PRESENCE optional ID id-D-RNTI ID id-RxTimingDeviationForTA CRITICALITY ignore TYPE RxTimingDeviationForTA PRESENCE mandatory } ID id-L3-Information CRITICALITY ignore TYPE L3-Information PRESENCE mandatory ID id-CN-PS-DomainIdentifier CRITICALITY ignore TYPE CN-PS-DomainIdentifier PRESENCE optional CRITICALITY ignore TYPE CN-CS-DomainIdentifier ID id-CN-CS-DomainIdentifier PRESENCE optional ID id-URA-Information CRITICALITY ignore TYPE URA-Information PRESENCE optional }, UplinkSignallingTransferIndicationTDD-Extensions RNSAP-PROTOCOL-EXTENSION ::= { ID id-GA-CellAdditionalShapes CRITICALITY ignore EXTENSION GA-CellAdditionalShapes PRESENCE optional }

487

{ ID id-CommonTransportChannelResourcesInitialisationNotRequired CRITICALITY ignore EXTENSION CommonTransportChannelResourcesInitialisationNotRequired PRESENCE optional }| CRITICALITY ignore EXTENSION CellCapabilityContainer-TDD { ID id-CellCapabilityContainer-TDD PRESENCE optional }| -- Applicable to 3.84Mcps TDD only { ID id-CellCapabilityContainer-TDD-LCR CRITICALITY ignore EXTENSION CellCapabilityContainer-TDD-LCR PRESENCE optional }| -- Applicable to 1.28Mcps TDD only ID id-SNA-Information CRITICALITY ignore EXTENSION SNA-Information PRESENCE optional } { ID id-Active-MBMS-Bearer-ServiceTDD CRITICALITY ignore EXTENSION Active-MBMS-Bearer-Service-ListTDD PRESENCE optional }, . . . _ _ -- DOWNLINK SIGNALLING TRANSFER REQUEST DownlinkSignallingTransferRequest ::= SEQUENCE { {{DownlinkSignallingTransferRequest-IEs}}, protocolIEs ProtocolIE-Container protocolExtensions ProtocolExtensionContainer {{DownlinkSignallingTransferRequest-Extensions}} OPTIONAL . . . } DownlinkSignallingTransferRequest-IEs RNSAP-PROTOCOL-IES ::= { { ID id-C-ID CRITICALITY ignore TYPE C-ID PRESENCE mandatory } | -- May be a GERAN cell identifier { ID id-D-RNTI CRITICALITY ignore TYPE D-RNTI PRESENCE mandatory } PRESENCE mandatory } | ID id-L3-Information CRITICALITY ignore TYPE L3-Information { ID id-D-RNTI-ReleaseIndication CRITICALITY ignore TYPE D-RNTI-ReleaseIndication PRESENCE mandatory }, . . . } DownlinkSignallingTransferRequest-Extensions RNSAP-PROTOCOL-EXTENSION ::= { ID id-URA-ID CRITICALITY ignore EXTENSION URA-ID PRESENCE optional} ID id-MBMS-Bearer-Service-List CRITICALITY ignore EXTENSION MBMS-Bearer-Service-List PRESENCE optional } ID id-Old-URA-ID CRITICALITY ignore EXTENSION URA-ID PRESENCE optional } ID id-SRNC-ID CRITICALITY ignore EXTENSION RNC-ID PRESENCE conditional }, -- This IE shall be present if the URA-ID IE or Old URA-ID IE is present. . . . } -- RELOCATION COMMIT RelocationCommit ::= SEQUENCE { {{RelocationCommit-IEs}}, protocolIEs ProtocolIE-Container protocolExtensions ProtocolExtensionContainer {{RelocationCommit-Extensions}} OPTIONAL, . . . }

RelocationCommit-IEs RNSAP-PROTOCOL-IES ::= { CRITICALITY ignore TYPE D-RNTI ID id-D-RNTI PRESENCE optional } ID id-RANAP-RelocationInformation CRITICALITY ignore TYPE RANAP-RelocationInformation PRESENCE optional }, . . . } RelocationCommit-Extensions RNSAP-PROTOCOL-EXTENSION ::= { . . . ***** _ _ -- PAGING REOUEST PagingRequest ::= SEQUENCE { {{PagingRequest-IEs}}, protocolIEs ProtocolIE-Container ProtocolExtensionContainer {{PagingRequest-Extensions}} protocolExtensions OPTIONAL, . . . } PagingRequest-IEs RNSAP-PROTOCOL-IES ::= { ID id-PagingArea-PagingRqst CRITICALITY ignore TYPE PagingArea-PagingRgst PRESENCE mandatory } | ID id-SRNC-ID CRITICALITY ignore TYPE RNC-ID PRESENCE mandatory -- May be a BSC-Id. CRITICALITY ignore TYPE S-RNTI CRITICALITY ignore TYPE IMSI ID id-S-RNTI PRESENCE mandatory ID id-IMSI PRESENCE mandatory } ID id-DRXCycleLengthCoefficient CRITICALITY ignore TYPE DRXCycleLengthCoefficient PRESENCE mandatory }| { ID id-CNOriginatedPage-PagingRqst CRITICALITY ignore TYPE CNOriginatedPage-PagingRqst PRESENCE optional }, . . . } PagingArea-PagingRqst ::= CHOICE { uRA URA-PagingRqst, -- May be a GRA-ID. cell Cell-PagingRgst, -- UTRAN only . . . URA-PagingRgst ::= SEQUENCE { uRA-ID URA-ID, ProtocolExtensionContainer { { URAItem-PagingRqst-ExtIEs } } OPTIONAL, iE-Extensions . . . } URAItem-PagingRqst-ExtIEs RNSAP-PROTOCOL-EXTENSION ::= { . . . } Cell-PagingRgst ::= SEOUENCE { c-ID C-ID, iE-Extensions ProtocolExtensionContainer { { CellItem-PagingRqst-ExtIEs } } OPTIONAL, . . . }

```
CellItem-PagingRgst-ExtIEs RNSAP-PROTOCOL-EXTENSION ::= {
   . . .
}
CNOriginatedPage-PagingRgst::= SEQUENCE {
   pagingCause
                             PagingCause,
   cNDomainType
                              CNDomainType,
   pagingRecordType
                             PagingRecordType,
                              ProtocolExtensionContainer { { CNOriginatedPage-PagingRqst-ExtIEs } } OPTIONAL,
   iE-Extensions
   . . .
}
CNOriginatedPage-PagingRqst-ExtIEs RNSAP-PROTOCOL-EXTENSION ::= {
   . . .
}
PagingRequest-Extensions RNSAP-PROTOCOL-EXTENSION ::= {
    . . .
  _ _
-- DEDICATED MEASUREMENT INITIATION REQUEST
_ _
        DedicatedMeasurementInitiationRequest ::= SEQUENCE {
                                 ProtocolIE-Container
                                                           {{DedicatedMeasurementInitiationReguest-IEs}},
   protocolIEs
   protocolExtensions
                                 ProtocolExtensionContainer {{DedicatedMeasurementInitiationRequest-Extensions}}
                                                                                                                              OPTIONAL,
   . . .
}
DedicatedMeasurementInitiationRequest-IEs RNSAP-PROTOCOL-IES ::= {
                                                                                      PRESENCE mandatory } |
     ID id-MeasurementID
                                     CRITICALITY reject TYPE MeasurementID
    ID id-DedicatedMeasurementObjectType-DM-Rqst CRITICALITY reject TYPE DedicatedMeasurementObjectType-DM-Rqst PRESENCE mandatory
     ID id-DedicatedMeasurementType
                                                                                                 PRESENCE mandatory }
                                             CRITICALITY reject TYPE DedicatedMeasurementType
     ID id-MeasurementFilterCoefficient
                                             CRITICALITY reject TYPE MeasurementFilterCoefficient
                                                                                                      PRESENCE optional }
     ID id-ReportCharacteristics
                                         CRITICALITY reject TYPE ReportCharacteristics
                                                                                           PRESENCE mandatory
     ID id-CFNReportingIndicator
                                         CRITICALITY reject TYPE FNReportingIndicator
                                                                                            PRESENCE mandatory }
    { ID id-CFN
                                         CRITICALITY reject TYPE CFN
                                                                                            PRESENCE optional
                                                                                                              },
   . . .
}
DedicatedMeasurementObjectType-DM-Rqst ::= CHOICE {
   rL
                         RL-DM-Rast,
   rLS
                         RL-Set-DM-Rqst,
   allRL
                         All-RL-DM-Rqst,
   allRLS
                         All-RL-Set-DM-Rgst,
   . . .
RL-DM-Rqst ::= SEQUENCE {
```

```
rL-InformationList-DM-Rqst
                                    RL-InformationList-DM-Rqst,
    iE-Extensions
                                    ProtocolExtensionContainer { { RLItem-DM-Rgst-ExtIEs } } OPTIONAL,
    . . .
RLItem-DM-Rqst-ExtIEs RNSAP-PROTOCOL-EXTENSION ::= {
    . . .
                                            ::= SEQUENCE (SIZE (1..maxNrOfRLs)) OF ProtocolIE-Single-Container { {RL-Information-DM-Rqst-IEs} }
RL-InformationList-DM-Rqst
RL-Information-DM-Rgst-IEs RNSAP-PROTOCOL-IES ::= {
    { ID id-RL-InformationItem-DM-Rgst
                                            CRITICALITY reject TYPE RL-InformationItem-DM-Rgst
                                                                                                      PRESENCE mandatory }
RL-InformationItem-DM-Rqst ::= SEQUENCE {
    rL-ID
                                RL-ID,
    dPCH-ID
                                DPCH-ID
                                            OPTIONAL,
                                    ProtocolExtensionContainer { {RL-InformationItem-DM-Rgst-ExtIEs } } OPTIONAL,
    iE-Extensions
    . . .
RL-InformationItem-DM-Rqst-ExtIEs RNSAP-PROTOCOL-EXTENSION ::= {
    { ID id-HSSICH-Info-DM-Rqst
                                   CRITICALITY reject
                                                                    EXTENSION HSSICH-Info-DM-Rast
                                                                                                                        PRESENCE optional },
    -- TDD only
    . . .
}
HSSICH-Info-DM-Rgst ::= SEQUENCE (SIZE (1..maxNrOfHSSICHs)) OF HS-SICH-ID
RL-Set-DM-Rqst ::= SEQUENCE {
   rL-Set-InformationList-DM-Rqst RL-Set-InformationList-DM-Rqst,
   iE-Extensions
                                    ProtocolExtensionContainer { { RL-SetItem-DM-Rgst-ExtIEs } } OPTIONAL,
    . . .
RL-SetItem-DM-Rqst-ExtIEs RNSAP-PROTOCOL-EXTENSION ::= {
    . . .
                                                ::= SEQUENCE (SIZE (1..maxNrOfRLSets)) OF ProtocolIE-Single-Container { {RL-Set-Information-DM-
RL-Set-InformationList-DM-Rqst
Rqst-IEs} }
RL-Set-Information-DM-Rqst-IEs RNSAP-PROTOCOL-IES ::= {
    { ID id-RL-Set-InformationItem-DM-Rqst CRITICALITY reject TYPE RL-Set-InformationItem-DM-Rqst
                                                                                                              PRESENCE mandatory
RL-Set-InformationItem-DM-Rqst ::= SEQUENCE {
   rL-Set-ID
                                    RL-Set-ID,
                                    ProtocolExtensionContainer { {RL-Set-InformationItem-DM-Rgst-ExtIEs} } OPTIONAL,
    iE-Extensions
    . . .
}
RL-Set-InformationItem-DM-Rqst-ExtIEs RNSAP-PROTOCOL-EXTENSION ::= {
```

```
. . .
}
All-RL-DM-Rqst ::= NULL
All-RL-Set-DM-Rgst ::= NULL
DedicatedMeasurementInitiationRequest-Extensions RNSAP-PROTOCOL-EXTENSION ::= {
     ID id-PartialReportingIndicator
                                         CRITICALITY ignore
                                                                   EXTENSION
                                                                              PartialReportingIndicator
                                                                                                                         PRESENCE optional
           id-MeasurementRecoveryBehavior
     ID
                                                    CRITICALITY ignore
                                                                                  EXTENSION MeasurementRecoveryBehavior
                                                                                                                         PRESENCE optional
    ł,
    . . .
        -- DEDICATED MEASUREMENT INITIATION RESPONSE
  DedicatedMeasurementInitiationResponse ::= SEQUENCE {
                                 ProtocolIE-Container
                                                           {{DedicatedMeasurementInitiationResponse-IEs}},
   protocolIEs
                                 ProtocolExtensionContainer {{DedicatedMeasurementInitiationResponse-Extensions}}
   protocolExtensions
                                                                                                                              OPTIONAL,
    . . .
}
DedicatedMeasurementInitiationResponse-IEs RNSAP-PROTOCOL-IES ::= {
     ID id-MeasurementID
                                    CRITICALITY ignore TYPE MeasurementID
                                                                                     PRESENCE mandatory }
     ID id-DedicatedMeasurementObjectType-DM-Rsp CRITICALITY ignore TYPE DedicatedMeasurementObjectType-DM-Rsp PRESENCE optional }
     ID id-CriticalityDiagnostics
                                    CRITICALITY ignore TYPE CriticalityDiagnostics
                                                                                           PRESENCE optional },
    . . .
}
DedicatedMeasurementObjectType-DM-Rsp ::= CHOICE {
   rLs
                         RL-DM-Rsp,
   rLS
                          RL-Set-DM-Rsp,
   allRL
                         RL-DM-Rsp,
                         RL-Set-DM-Rsp,
   allRLS
    . . .
}
RL-DM-Rsp ::= SEQUENCE {
   rL-InformationList-DM-Rsp
                                 RL-InformationList-DM-Rsp,
                                 ProtocolExtensionContainer { { RLItem-DM-Rsp-ExtIEs } } OPTIONAL,
   iE-Extensions
    . . .
}
RLItem-DM-Rsp-ExtIEs RNSAP-PROTOCOL-EXTENSION ::= {
    . . .
}
RL-Set-DM-Rsp ::= SEQUENCE {
   rL-Set-InformationList-DM-Rsp RL-Set-InformationList-DM-Rsp,
```

```
ProtocolExtensionContainer { { RL-SetItem-DM-Rsp-ExtIEs } } OPTIONAL,
    iE-Extensions
    . . .
RL-SetItem-DM-Rsp-ExtIEs RNSAP-PROTOCOL-EXTENSION ::= {
    . . .
RL-InformationList-DM-Rsp
                                           ::= SEQUENCE (SIZE (1..maxNrOfRLs)) OF ProtocolIE-Single-Container { {RL-Information-DM-Rsp-IEs} }
RL-Information-DM-Rsp-IEs RNSAP-PROTOCOL-IES ::= {
    { ID id-RL-InformationItem-DM-Rsp
                                           CRITICALITY ignore TYPE RL-InformationItem-DM-Rsp PRESENCE mandatory
}
RL-InformationItem-DM-Rsp ::= SEQUENCE {
    rL-ID
                               RL-ID.
    dPCH-ID
                               DPCH-ID
                                                    OPTIONAL,
    dedicatedMeasurementValue
                                       DedicatedMeasurementValue,
    CFN
                                CFN
                                                    OPTIONAL,
    iE-Extensions
                                   ProtocolExtensionContainer { {RL-InformationItem-DM-Rsp-ExtIEs } } OPTIONAL,
    . . .
RL-InformationItem-DM-Rsp-ExtIEs RNSAP-PROTOCOL-EXTENSION ::= {
    {ID id-HSSICH-Info-DM
                               CRITICALITY reject
                                                               EXTENSION HS-SICH-ID
                                                                                           PRESENCE optional}
    -- TDD only
    { ID id-multiple-DedicatedMeasurementValueList-TDD-DM-Rsp
                                                                   CRITICALITY ignore EXTENSION Multiple-DedicatedMeasurementValueList-TDD-DM-Rsp
    PRESENCE optional }|
    -- Applicable to 3.84Mcps TDD only. This list of dedicated measurement values is used for the 2nd and beyond measurements of a RL when multiple
dedicated measurement values need to be reported.
    { ID id-multiple-DedicatedMeasurementValueList-LCR-TDD-DM-Rsp CRITICALITY ignore EXTENSION Multiple-DedicatedMeasurementValueList-LCR-
TDD-DM-Rsp PRESENCE optional }|
    -- Applicable to 1.28Mcps TDD only. This list of dedicated measurement values is used for the 2nd and beyond measurements of a RL when multiple
dedicated measurement values need to be reported.
    { ID id-multiple-HSSICHMeasurementValueList-TDD-DM-Rsp CRITICALITY ignore EXTENSION Multiple-HSSICHMeasurementValueList-TDD-DM-Rsp
    PRESENCE optional },
    -- TDD only. This list of HS-SICH measurement values is used for the 2nd and beyond measurements of a RL when multiple HS-SICH measurement
values need to be reported.
    . . .
RL-Set-InformationList-DM-Rsp ::= SEOUENCE (SIZE (1..maxNrOfRLSets)) OF ProtocollE-Single-Container { {RL-Set-Information-DM-Rsp-IEs} }
RL-Set-Information-DM-Rsp-IEs RNSAP-PROTOCOL-IES ::= {
    { ID id-RL-Set-InformationItem-DM-Rsp
                                             CRITICALITY ignore TYPE RL-Set-InformationItem-DM-Rsp
                                                                                                         PRESENCE mandatory
RL-Set-InformationItem-DM-Rsp ::= SEQUENCE {
    rL-Set-ID
                                    RL-Set-ID,
    dedicatedMeasurementValue
                                   DedicatedMeasurementValue,
    CFN
                                   CEN
                                                               OPTIONAL,
    iE-Extensions
                                    ProtocolExtensionContainer { {RL-Set-InformationItem-DM-Rspns-ExtIEs } } OPTIONAL,
    . . .
```

}

493

```
RL-Set-InformationItem-DM-Rspns-ExtIEs RNSAP-PROTOCOL-EXTENSION ::= {
    . . .
DedicatedMeasurementInitiationResponse-Extensions RNSAP-PROTOCOL-EXTENSION ::= {
    { ID
           id-MeasurementRecoverySupportIndicator
                                                        CRITICALITY ignore
                                                                                 EXTENSION MeasurementRecoverySupportIndicator PRESENCE optional
    },
    . . .
}
Multiple-DedicatedMeasurementValueList-TDD-DM-Rsp ::= SEQUENCE (SIZE (1.. maxNrOfDPCHsPerRL-1)) OF Multiple-DedicatedMeasurementValueItem-TDD-DM-
Rsp
Multiple-DedicatedMeasurementValueItem-TDD-DM-Rsp ::= SEQUENCE
    dPCH-ID
                                        DPCH-ID,
    dedicatedMeasurementValue
                                        DedicatedMeasurementValue,
    iE-Extensions
                                        ProtocolExtensionContainer { { Multiple-DedicatedMeasurementValueItem-TDD-DM-Rsp-ExtIEs } }
                                                                                                                                       OPTIONAL,
    . . .
Multiple-DedicatedMeasurementValueItem-TDD-DM-Rsp-ExtIEs RNSAP-PROTOCOL-EXTENSION ::= {
    . . .
}
Multiple-DedicatedMeasurementValueList-LCR-TDD-DM-Rsp ::= SEOUENCE (SIZE (1.. maxNrOfDPCHsLCRPerRL-1)) OF Multiple-DedicatedMeasurementValueItem-
LCR-TDD-DM-Rsp
Multiple-DedicatedMeasurementValueItem-LCR-TDD-DM-Rsp ::= SEQUENCE {
    dPCH-ID
                                        DPCH-ID,
    dedicatedMeasurementValue
                                        DedicatedMeasurementValue,
    iE-Extensions
                                        ProtocolExtensionContainer { { Multiple-DedicatedMeasurementValueItem-LCR-TDD-DM-Rsp-ExtIEs } }
    OPTIONAL,
    . . .
Multiple-DedicatedMeasurementValueItem-LCR-TDD-DM-Rsp-ExtIEs RNSAP-PROTOCOL-EXTENSION ::= {
    . . .
}
Multiple-HSSICHMeasurementValueList-TDD-DM-Rsp ::= SEQUENCE (SIZE (1.. maxNrOfHSSICHs-1)) OF Multiple-HSSICHMeasurementValueItem-TDD-DM-Rsp
Multiple-HSSICHMeasurementValueItem-TDD-DM-Rsp ::= SEQUENCE {
   hsSICH-ID
                                        HS-SICH-ID,
   dedicatedMeasurementValue
                                        DedicatedMeasurementValue,
   iE-Extensions
                                        ProtocolExtensionContainer { { Multiple-HSSICHMeasurementValueItem-TDD-DM-Rsp-ExtIEs } }
                                                                                                                                    OPTIONAL,
    . . .
Multiple-HSSICHMeasurementValueItem-TDD-DM-Rsp-ExtIEs RNSAP-PROTOCOL-EXTENSION ::= {
    . . .
```

ETSI

```
-- DEDICATED MEASUREMENT INITIATION FAILURE
  DedicatedMeasurementInitiationFailure ::= SEOUENCE {
   protocolIEs
                                 ProtocolIE-Container
                                                            {{DedicatedMeasurementInitiationFailure-IEs}},
                                 ProtocolExtensionContainer {{DedicatedMeasurementInitiationFailure-Extensions}}
   protocolExtensions
                                                                                                                               OPTIONAL,
    . . .
}
DedicatedMeasurementInitiationFailure-IEs RNSAP-PROTOCOL-IES ::= {
     ID id-MeasurementID
                                     CRITICALITY ignore TYPE MeasurementID
                                                                                       PRESENCE mandatory } |
                                                                               PRESENCE mandatory } |
     ID id-Cause
                                 CRITICALITY ignore TYPE Cause
     ID id-CriticalityDiagnostics
                                         CRITICALITY ignore TYPE CriticalityDiagnostics
                                                                                            PRESENCE optional },
    . . .
}
DedicatedMeasurementInitiationFailure-Extensions RNSAP-PROTOCOL-EXTENSION ::= {
    { ID id-DedicatedMeasurementObjectType-DM-Fail CRITICALITY ignore EXTENSION DedicatedMeasurementObjectType-DM-Fail PRESENCE optional },
    . . .
}
DedicatedMeasurementObjectType-DM-Fail ::= CHOICE {
   rL
                          RL-DM-Fail,
   rLS
                          RL-Set-DM-Fail,
   allRL
                          RL-DM-Fail,
                          RL-Set-DM-Fail,
   allRLS
    . . .
RL-DM-Fail ::= SEQUENCE {
   rL-unsuccessful-InformationRespList-DM-Fail
                                                RL-Unsuccessful-InformationRespList-DM-Fail,
   rL-successful-InformationRespList-DM-Fail
                                                 RL-Successful-InformationRespList-DM-Fail
                                                                                               OPTIONAL,
   iE-Extensions
                                 ProtocolExtensionContainer { { RLItem-DM-Fail-ExtIEs } } OPTIONAL,
RLItem-DM-Fail-ExtIEs RNSAP-PROTOCOL-EXTENSION ::= {
    . . .
RL-Set-DM-Fail ::= SEOUENCE {
   rL-Set-unsuccessful-InformationRespList-DM-Fail RL-Set-Unsuccessful-InformationRespList-DM-Fail,
   rL-Set-successful-InformationRespList-DM-Fail RL-Set-Successful-InformationRespList-DM-Fail
                                                                                                  OPTIONAL,
   iE-Extensions
                                 ProtocolExtensionContainer { { RL-SetItem-DM-Fail-ExtIEs } } OPTIONAL,
    . . .
}
RL-SetItem-DM-Fail-ExtIEs RNSAP-PROTOCOL-EXTENSION ::= {
    . . .
```

```
RL-Unsuccessful-InformationRespList-DM-Fail
                                                    ::= SEQUENCE (SIZE (1..maxNrOfRLs)) OF ProtocolIE-Single-Container { {RL-Unsuccessful-
InformationResp-DM-Fail-IEs } }
RL-Unsuccessful-InformationResp-DM-Fail-IES RNSAP-PROTOCOL-IES ::= {
    { ID id-RL-Unsuccessful-InformationItem-DM-Fail
                                                        CRITICALITY ignore TYPE RL-Unsuccessful-InformationItem-DM-Fail
                                                                                                                             PRESENCE mandatory }
RL-Unsuccessful-InformationItem-DM-Fail ::= SEQUENCE {
    rL-TD
                                RL-ID,
    individualcause
                                Cause OPTIONAL,
                                ProtocolExtensionContainer { {RL-Unsuccessful-InformationItem-DM-Fail-ExtIEs} } OPTIONAL,
    iE-Extensions
    . . .
RL-Unsuccessful-InformationItem-DM-Fail-ExtIEs RNSAP-PROTOCOL-EXTENSION ::= {
    . . .
RL-Successful-InformationRespList-DM-Fail
                                                    ::= SEQUENCE (SIZE (1..maxNrOfRLs-1)) OF ProtocolIE-Single-Container { {RL-Successful-
InformationResp-DM-Fail-IEs} }
RL-Successful-InformationResp-DM-Fail-IES RNSAP-PROTOCOL-IES ::= {
    { ID id-RL-Successful-InformationItem-DM-Fail
                                                      CRITICALITY ignore TYPE RL-Successful-InformationItem-DM-Fail PRESENCE mandatory }
RL-Successful-InformationItem-DM-Fail ::= SEQUENCE {
    rL-ID
                                RL-ID.
    dPCH-ID
                                DPCH-ID
                                                    OPTIONAL,
    dedicatedMeasurementValue
                                DedicatedMeasurementValue,
    CFN
                                CFN
                                                    OPTIONAL,
                                ProtocolExtensionContainer { {RL-Successful-InformationItem-DM-Fail-ExtIEs} } OPTIONAL,
    iE-Extensions
    . . .
RL-Successful-InformationItem-DM-Fail-ExtIEs RNSAP-PROTOCOL-EXTENSION ::= {
    {ID id-HSSICH-Info-DM
                                CRITICALITY reject
                                                                EXTENSION HS-SICH-ID
                                                                                            PRESENCE optional },
    -- TDD only
    . . .
}
RL-Set-Unsuccessful-InformationRespList-DM-Fail
                                                            ::= SEQUENCE (SIZE (1..maxNrOfRLSets)) OF ProtocolIE-Single-Container { {RL-Set-
Unsuccessful-InformationResp-DM-Fail-IEs} }
RL-Set-Unsuccessful-InformationResp-DM-Fail-IES RNSAP-PROTOCOL-IES ::= {
    { ID id-RL-Set-Unsuccessful-InformationItem-DM-Fail
                                                            CRITICALITY ignore TYPE RL-Set-Unsuccessful-InformationItem-DM-Fail
                                                                                                                                      PRESENCE
mandatory }
RL-Set-Unsuccessful-InformationItem-DM-Fail ::= SEQUENCE {
    rL-Set-ID
                                    RL-Set-ID,
    individualcause
                                    Cause
                                                OPTIONAL,
    iE-Extensions
                                    ProtocolExtensionContainer { {RL-Set-Unsuccessful-InformationItem-DM-Failns-ExtIEs } OPTIONAL,
    . . .
```

```
}
RL-Set-Unsuccessful-InformationItem-DM-Failns-ExtIEs RNSAP-PROTOCOL-EXTENSION ::= {
   . . .
}
                                                       ::= SEQUENCE (SIZE (1..maxNrOfRLSets-1)) OF ProtocolIE-Single-Container { {RL-Set-
RL-Set-Successful-InformationRespList-DM-Fail
Successful-InformationResp-DM-Fail-IEs } }
RL-Set-Successful-InformationResp-DM-Fail-IEs RNSAP-PROTOCOL-IES ::= {
   { ID id-RL-Set-Successful-InformationItem-DM-Fail
                                                        CRITICALITY ignore TYPE RL-Set-Successful-InformationItem-DM-Fail
                                                                                                                          PRESENCE
mandatory }
}
RL-Set-Successful-InformationItem-DM-Fail ::= SEOUENCE {
   rL-Set-ID
                                 RL-Set-ID,
   dedicatedMeasurementValue
                                 DedicatedMeasurementValue,
                                                           OPTIONAL,
                                 CFN
   CFN
   iE-Extensions
                                 ProtocolExtensionContainer { {RL-Set-Successful-InformationItem-DM-Failns-ExtIEs } } OPTIONAL,
   . . .
RL-Set-Successful-InformationItem-DM-Failns-ExtIEs RNSAP-PROTOCOL-EXTENSION ::= {
   . . .
  _ _
-- DEDICATED MEASUREMENT REPORT
  DedicatedMeasurementReport ::= SEQUENCE {
                                                           {{DedicatedMeasurementReport-IEs}},
   protocolIEs
                                 ProtocolIE-Container
   protocolExtensions
                                 ProtocolExtensionContainer {{DedicatedMeasurementReport-Extensions}}
                                                                                                                   OPTIONAL.
   . . .
}
DedicatedMeasurementReport-IEs RNSAP-PROTOCOL-IES ::= {
     ID id-MeasurementID
                                     CRITICALITY ignore TYPE MeasurementID
                                                                                      PRESENCE mandatory } |
    { ID id-DedicatedMeasurementObjectType-DM-Rprt CRITICALITY ignore TYPE DedicatedMeasurementObjectType-DM-Rprt PRESENCE mandatory },
   . . .
DedicatedMeasurementObjectType-DM-Rprt ::= CHOICE {
   rLs
                         RL-DM-Rprt,
   rLS
                         RL-Set-DM-Rprt,
   allRL
                         RL-DM-Rprt,
   allRLS
                         RL-Set-DM-Rprt,
   . . .
}
RL-DM-Rprt ::= SEQUENCE {
   rL-InformationList-DM-Rprt
                                 RL-InformationList-DM-Rprt,
```

```
497
```

```
ProtocolExtensionContainer { { RLItem-DM-Rprt-ExtIEs } } OPTIONAL,
    iE-Extensions
    . . .
RLItem-DM-Rprt-ExtIEs RNSAP-PROTOCOL-EXTENSION ::= {
    . . .
RL-Set-DM-Rprt ::= SEQUENCE {
   rL-Set-InformationList-DM-Rprt RL-Set-InformationList-DM-Rprt,
                                    ProtocolExtensionContainer { { RL-SetItem-DM-Rprt-ExtIEs } } OPTIONAL,
   iE-Extensions
    . . .
}
RL-SetItem-DM-Rprt-ExtIEs RNSAP-PROTOCOL-EXTENSION ::= {
                                            ::= SEQUENCE (SIZE (1..maxNrOfRLs)) OF ProtocolIE-Single-Container { {RL-Information-DM-Rprt-IEs} }
RL-InformationList-DM-Rprt
RL-Information-DM-Rprt-IEs RNSAP-PROTOCOL-IES ::= {
    { ID id-RL-InformationItem-DM-Rprt
                                            CRITICALITY ignore TYPE RL-InformationItem-DM-Rprt
                                                                                                     PRESENCE mandatory }
}
RL-InformationItem-DM-Rprt ::= SEQUENCE {
   rL-ID
                                RL-ID.
    dPCH-ID
                                DPCH-ID
                                                    OPTIONAL,
    dedicatedMeasurementValueInformation
                                            DedicatedMeasurementValueInformation,
                                    ProtocolExtensionContainer { {RL-InformationItem-DM-Rprt-ExtIEs } } OPTIONAL,
   iE-Extensions
    . . .
RL-InformationItem-DM-Rprt-ExtIEs RNSAP-PROTOCOL-EXTENSION ::= {
    {ID id-HSSICH-Info-DM-Rprt
                                  CRITICALITY ignore
                                                                    EXTENSION HS-SICH-ID
                                                                                                 PRESENCE optional },
    -- TDD only
    . . .
}
RL-Set-InformationList-DM-Rprt
                                                ::= SEQUENCE (SIZE (1..maxNrOfRLSets)) OF ProtocolIE-Single-Container { {RL-Set-Information-DM-
Rprt-IEs} }
RL-Set-Information-DM-Rprt-IEs RNSAP-PROTOCOL-IES ::= {
    { ID id-RL-Set-InformationItem-DM-Rprt
                                            CRITICALITY ignore TYPE RL-Set-InformationItem-DM-Rprt
                                                                                                              PRESENCE mandatory }
}
RL-Set-InformationItem-DM-Rprt ::= SEQUENCE {
   rL-Set-ID
                                    RL-Set-ID,
    dedicatedMeasurementValueInformation
                                            DedicatedMeasurementValueInformation,
   iE-Extensions
                                    ProtocolExtensionContainer { {RL-Set-InformationItem-DM-Rprt-ExtIEs} } OPTIONAL,
    . . .
}
RL-Set-InformationItem-DM-Rprt-ExtIEs RNSAP-PROTOCOL-EXTENSION ::= {
    . . .
```

```
}
DedicatedMeasurementReport-Extensions RNSAP-PROTOCOL-EXTENSION ::= {
   { ID id-MeasurementRecoveryReportingIndicator
                                                   CRITICALITY ignore
                                                                        EXTENSION MeasurementRecoveryReportingIndicator PRESENCE
optional },
   . . .
       -- DEDICATED MEASUREMENT TERMINATION REQUEST
DedicatedMeasurementTerminationRequest ::= SEQUENCE {
   protocolIEs
                      ProtocolIE-Container
                                                      {{DedicatedMeasurementTerminationRequest-IEs}},
                              ProtocolExtensionContainer {{DedicatedMeasurementTerminationReguest-Extensions}}
   protocolExtensions
                                                                                                                    OPTIONAL,
   . . .
}
DedicatedMeasurementTerminationRequest-IEs RNSAP-PROTOCOL-IES ::= {
   { ID id-MeasurementID
                        CRITICALITY ignore TYPE MeasurementID
                                                                               PRESENCE mandatory },
   . . .
}
DedicatedMeasurementTerminationRequest-Extensions RNSAP-PROTOCOL-EXTENSION ::= {
   . . .
     _ _
-- DEDICATED MEASUREMENT FAILURE INDICATION
  DedicatedMeasurementFailureIndication ::= SEQUENCE {
   protocolIEs
                            ProtocolIE-Container
                                                      {{DedicatedMeasurementFailureIndication-IEs}},
                              ProtocolExtensionContainer {{DedicatedMeasurementFailureIndication-Extensions}}
   protocolExtensions
                                                                                                                   OPTIONAL,
   . . .
}
DedicatedMeasurementFailureIndication-IEs RNSAP-PROTOCOL-IES ::= {
    ID id-MeasurementID
                                  CRITICALITY ignore TYPE MeasurementID
                                                                               PRESENCE mandatory }
                                                                        PRESENCE mandatory },
   { ID id-Cause
                              CRITICALITY ignore TYPE Cause
   . . .
DedicatedMeasurementFailureIndication-Extensions RNSAP-PROTOCOL-EXTENSION ::= {
   { ID id-DedicatedMeasurementObjectType-DM-Fail-Ind CRITICALITY ignore EXTENSION DedicatedMeasurementObjectType-DM-Fail-Ind PRESENCE optional
   },
   . . .
}
DedicatedMeasurementObjectType-DM-Fail-Ind ::= CHOICE {
```

ETSI TS 125 423 V6.11.0 (2006-09)

```
RL-DM-Fail-Ind,
    rL
    rLS
                            RL-Set-DM-Fail-Ind,
    allRL
                            RL-DM-Fail-Ind.
    allRLS
                            RL-Set-DM-Fail-Ind,
    . . .
}
RL-DM-Fail-Ind ::= SEOUENCE {
   rL-unsuccessful-InformationRespList-DM-Fail-Ind
                                                        RL-Unsuccessful-InformationRespList-DM-Fail-Ind,
                                                         ProtocolExtensionContainer { { RLItem-DM-Fail-Ind-ExtIEs } } OPTIONAL,
   iE-Extensions
    . . .
}
RLItem-DM-Fail-Ind-ExtIEs RNSAP-PROTOCOL-EXTENSION ::= {
    . . .
RL-Set-DM-Fail-Ind ::= SEQUENCE {
   rL-Set-unsuccessful-InformationRespList-DM-Fail-Ind
                                                             RL-Set-Unsuccessful-InformationRespList-DM-Fail-Ind,
                                                            ProtocolExtensionContainer { { RL-SetItem-DM-Fail-Ind-ExtIEs } } OPTIONAL,
    iE-Extensions
    . . .
}
RL-SetItem-DM-Fail-Ind-ExtIEs RNSAP-PROTOCOL-EXTENSION ::= {
    . . .
}
RL-Unsuccessful-InformationRespList-DM-Fail-Ind
                                                        ::= SEOUENCE (SIZE (1..maxNrOfRLs)) OF ProtocolIE-Single-Container { {RL-Unsuccessful-
InformationResp-DM-Fail-Ind-IEs } }
RL-Unsuccessful-InformationResp-DM-Fail-Ind-IEs RNSAP-PROTOCOL-IES ::= {
    { ID id-RL-Unsuccessful-InformationItem-DM-Fail-Ind
                                                            CRITICALITY ignore TYPE RL-Unsuccessful-InformationItem-DM-Fail-Ind
                                                                                                                                       PRESENCE
mandatory }
}
RL-Unsuccessful-InformationItem-DM-Fail-Ind ::= SEQUENCE {
    rL-ID
                                RL-ID,
    individualcause
                                Cause
                                            OPTIONAL,
    iE-Extensions
                                ProtocolExtensionContainer { {RL-Unsuccessful-InformationItem-DM-Fail-Ind-ExtIEs } OPTIONAL,
    . . .
}
RL-Unsuccessful-InformationItem-DM-Fail-Ind-ExtIEs RNSAP-PROTOCOL-EXTENSION ::= {
    . . .
RL-Set-Unsuccessful-InformationRespList-DM-Fail-Ind
                                                                ::= SEQUENCE (SIZE (1..maxNrOfRLSets)) OF ProtocolIE-Single-Container { {RL-Set-
Unsuccessful-InformationResp-DM-Fail-Ind-IEs } 
RL-Set-Unsuccessful-InformationResp-DM-Fail-Ind-IEs RNSAP-PROTOCOL-IES ::= {
    { ID id-RL-Set-Unsuccessful-InformationItem-DM-Fail-Ind
                                                                CRITICALITY ignore TYPE RL-Set-Unsuccessful-InformationItem-DM-Fail-Ind PRESENCE
mandatory }
```

500

RL-Set-Unsuccessful-InformationItem-DM-Fail-Ind ::= SEQUENCE { rL-Set-ID RL-Set-ID. individualcause Cause OPTIONAL. iE-Extensions ProtocolExtensionContainer { {RL-Set-Unsuccessful-InformationItem-DM-Fail-Indns-ExtIEs } } OPTIONAL, . . . ļ RL-Set-Unsuccessful-InformationItem-DM-Fail-Indns-ExtIEs RNSAP-PROTOCOL-EXTENSION ::= { _ _ -- COMMON TRANSPORT CHANNEL RESOURCES RELEASE REQUEST CommonTransportChannelResourcesReleaseRequest ::= SEOUENCE { protocolIEs ProtocolIE-Container {{CommonTransportChannelResourcesReleaseRequest-IEs}}, ProtocolExtensionContainer {{CommonTransportChannelResourcesReleaseRequest-Extensions}} protocolExtensions OPTIONAL, . . . CommonTransportChannelResourcesReleaseRequest-IEs RNSAP-PROTOCOL-IES ::= { { ID id-D-RNTI CRITICALITY ignore TYPE D-RNTI PRESENCE mandatory }, . . . } CommonTransportChannelResourcesReleaseRequest-Extensions RNSAP-PROTOCOL-EXTENSION ::= { . . . _ _ -- COMMON TRANSPORT CHANNEL RESOURCES REQUEST CommonTransportChannelResourcesRequest ::= SEQUENCE protocolIEs ProtocolIE-Container {{CommonTransportChannelResourcesRequest-IEs}}, protocolExtensions ProtocolExtensionContainer {{CommonTransportChannelResourcesRequest-Extensions}} OPTIONAL, . . . } CommonTransportChannelResourcesRequest-IEs RNSAP-PROTOCOL-IES ::= { ID id-D-RNTI CRITICALITY reject TYPE D-RNTI PRESENCE mandatory ID id-C-ID CRITICALITY reject TYPE C-ID PRESENCE optional ID id-TransportBearerRequestIndicator CRITICALITY reject TYPE TransportBearerRequestIndicator PRESENCE mandatory } | { ID id-TransportBearerID CRITICALITY reject TYPE TransportBearerID PRESENCE mandatory }, . . . }

CommonTransportChannelResourcesRequest-Extensions RNSAP-PROTOCOL-EXTENSION ::= {

501

PRESENCE optional }| ID id-Permanent-NAS-UE-Identity CRITICALITY ignore EXTENSION Permanent-NAS-UE-Identity ID id-BindingID CRITICALITY ignore EXTENSION BindingID PRESENCE optional } -- Shall be ignored if bearer establishment with ALCAP. { ID id-TransportLayerAddress CRITICALITY ignore TransportLayerAddress PRESENCE optional } EXTENSION -- Shall be ignored if bearer establishment with ALCAP. { ID id-MBMS-Bearer-Service-List CRITICALITY notify EXTENSION MBMS-Bearer-Service-List PRESENCE optional }, ...} _ _ COMMON TRANSPORT CHANNEL RESOURCES RESPONSE FDD CommonTransportChannelResourcesResponseFDD ::= SEQUENCE { protocolIEs ProtocolIE-Container {{CommonTransportChannelResourcesResponseFDD-IEs}}, ProtocolExtensionContainer {{CommonTransportChannelResourcesResponseFDD-Extensions}} protocolExtensions OPTIONAL, . . . } CommonTransportChannelResourcesResponseFDD-IEs RNSAP-PROTOCOL-IES ::= { ID id-S-RNTI CRITICALITY ignore TYPE S-RNTI PRESENCE mandatory ID id-C-RNTI PRESENCE optional CRITICALITY ignore TYPE C-RNTI ID id-FACH-InfoForUESelectedS-CCPCH-CTCH-ResourceRspFDD CRITICALITY ignore TYPE FACH-InfoForUESelectedS-CCPCH-CTCH-ResourceRspFDD PRESENCE mandatory } | ID id-TransportLayerAddress CRITICALITY ignore TYPE TransportLayerAddress PRESENCE optional } | ID id-BindingID CRITICALITY ignore TYPE BindingID PRESENCE optional } | { ID id-CriticalityDiagnostics CRITICALITY ignore TYPE CriticalityDiagnostics PRESENCE optional }, . . . FACH-InfoForUESelectedS-CCPCH-CTCH-ResourceRspFDD ::= SEQUENCE fACH-FlowControlInformation FACH-FlowControlInformation-CTCH-ResourceRspFDD, ProtocolExtensionContainer { {FACH-InfoForUESelectedS-CCPCH-CTCH-ResourceRspFDD-ExtIEs} } OPTIONAL, iE-Extensions . . . FACH-InfoForUESelectedS-CCPCH-CTCH-ResourceRspFDD-ExtIEs RNSAP-PROTOCOL-EXTENSION ::= { } FACH-FlowControlInformation-CTCH-ResourceRspFDD ::= ProtocolIE-Single-Container {{ FACH-FlowControlInformationIEs-CTCH-ResourceRspFDD }} FACH-FlowControlInformationIEs-CTCH-ResourceRspFDD RNSAP-PROTOCOL-IES ::= { { ID id-FACH-FlowControlInformation CRITICALITY ignore TYPE FACH-FlowControlInformation PRESENCE mandatory } CommonTransportChannelResourcesResponseFDD-Extensions RNSAP-PROTOCOL-EXTENSION ::= { ID id-C-ID CRITICALITY ignore PRESENCE mandatory } EXTENSION C-ID { ID id-Active-MBMS-Bearer-ServiceFDD CRITICALITY ignore EXTENSION Active-MBMS-Bearer-Service-ListFDD PRESENCE optional }, . . .

ETSI TS 125 423 V6.11.0 (2006-09)

```
____
  COMMON TRANSPORT CHANNEL RESOURCES RESPONSE TOD
_ _
  CommonTransportChannelResourcesResponseTDD ::= SEQUENCE {
                                                          {{CommonTransportChannelResourcesResponseTDD-IEs}},
   protocolIEs
                                ProtocolIE-Container
   protocolExtensions
                                ProtocolExtensionContainer {{CommonTransportChannelResourcesResponseTDD-Extensions}}
                                                                                                                     OPTIONAL,
CommonTransportChannelResourcesResponseTDD-IEs RNSAP-PROTOCOL-IES ::= {
     ID id-S-RNTI
                                CRITICALITY ignore TYPE S-RNTI
                                                                             PRESENCE mandatory
     ID id-C-RNTI
                                CRITICALITY ignore TYPE C-RNTI
                                                                             PRESENCE optional
     ID id-FACH-InfoForUESelectedS-CCPCH-CTCH-ResourceRspTDD CRITICALITY ignore TYPE FACH-InfoForUESelectedS-CCPCH-CTCH-ResourceRspTDD
   PRESENCE mandatory } |
     ID id-TransportLayerAddress
                                        CRITICALITY ignore TYPE TransportLayerAddress
                                                                                         PRESENCE optional }
     ID id-BindingID
                                CRITICALITY ignore TYPE BindingID
                                                                                PRESENCE optional }
    { ID id-CriticalityDiagnostics
                                        CRITICALITY ignore TYPE CriticalityDiagnostics
                                                                                         PRESENCE optional },
   . . .
FACH-InfoForUESelectedS-CCPCH-CTCH-ResourceRspTDD ::= SEQUENCE {
   fACH-FlowControlInformation
                                FACH-FlowControlInformation-CTCH-ResourceRspTDD,
                                 ProtocolExtensionContainer { {FACH-InfoForUESelectedS-CCPCH-CTCH-ResourceRspTDD-ExtIEs} } OPTIONAL,
   iE-Extensions
   . . .
}
FACH-InfoForUESelectedS-CCPCH-CTCH-ResourceRspTDD-ExtIEs RNSAP-PROTOCOL-EXTENSION ::= {
FACH-FlowControlInformation-CTCH-ResourceRspTDD ::= ProtocolIE-Single-Container {{ FACH-FlowControlInformationIEs-CTCH-ResourceRspTDD }}
FACH-FlowControlInformationIEs-CTCH-ResourceRspTDD RNSAP-PROTOCOL-IES ::= {
   { ID id-FACH-FlowControlInformation CRITICALITY ignore TYPE FACH-FlowControlInformation PRESENCE mandatory }
}
CommonTransportChannelResourcesResponseTDD-Extensions RNSAP-PROTOCOL-EXTENSION ::= {
     ID id-C-ID
                                            CRITICALITY ignore
                                                                  EXTENSION C-ID
                                                                                                               PRESENCE mandatory }
    { ID id-Active-MBMS-Bearer-ServiceTDD
                                            CRITICALITY ignore
                                                                  EXTENSION Active-MBMS-Bearer-Service-ListTDD
                                                                                                               PRESENCE optional },
    _ _
  COMMON TRANSPORT CHANNEL RESOURCES FAILURE
      CommonTransportChannelResourcesFailure ::= SEQUENCE {
   protocolIEs
                                ProtocolIE-Container
                                                          {{CommonTransportChannelResourcesFailure-IEs}},
   protocolExtensions
                                ProtocolExtensionContainer {{CommonTransportChannelResourcesFailure-Extensions}}
                                                                                                                  OPTIONAL,
   . . .
```

} CommonTransportChannelResourcesFailure-IEs RNSAP-PROTOCOL-IES ::= { ID id-S-RNTI CRITICALITY ignore TYPE S-RNTI PRESENCE mandatory ID id-Cause CRITICALITY ignore TYPE Cause PRESENCE mandatory } { ID id-CriticalityDiagnostics CRITICALITY ignore TYPE CriticalityDiagnostics PRESENCE optional }, . . . } CommonTransportChannelResourcesFailure-Extensions RNSAP-PROTOCOL-EXTENSION ::= { . . . } _ _ -- COMPRESSED MODE COMMAND CompressedModeCommand ::= SEQUENCE { protocolIEs ProtocolIE-Container {{CompressedModeCommand-IEs}}, ProtocolExtensionContainer {{CompressedModeCommand-Extensions}} OPTIONAL, protocolExtensions . . . } CompressedModeCommand-IEs RNSAP-PROTOCOL-IES ::= { { ID id-Active-Pattern-Sequence-Information CRITICALITY ignore TYPE Active-Pattern-Sequence-Information PRESENCE mandatory }, . . . } CompressedModeCommand-Extensions RNSAP-PROTOCOL-EXTENSION ::= { . . . _ _ -- ERROR INDICATION ErrorIndication ::= SEQUENCE { protocolIEs ProtocolIE-Container {{ErrorIndication-IEs}}, ProtocolExtensionContainer {{ErrorIndication-Extensions}} protocolExtensions OPTIONAL, . . . } ErrorIndication-IEs RNSAP-PROTOCOL-IES ::= { CRITICALITY ignore TYPE Cause ID id-Cause PRESENCE optional} { ID id-CriticalityDiagnostics CRITICALITY ignore TYPE CriticalityDiagnostics PRESENCE optional }, . . . } ErrorIndication-Extensions RNSAP-PROTOCOL-EXTENSION ::= { { ID id-S-RNTI PRESENCE optional } CRITICALITY ignore EXTENSION S-RNTI

```
PRESENCE optional },
   { ID id-D-RNTI
                                  CRITICALITY ignore EXTENSION D-RNTI
    . . .
  _ _
-- COMMON MEASUREMENT INITIATION REQUEST
_
          *******
CommonMeasurementInitiationRequest ::= SEQUENCE {
   protocolIEs
                          ProtocolIE-Container
                                                 {{CommonMeasurementInitiationRequest-IEs}},
                          ProtocolExtensionContainer {{CommonMeasurementInitiationReguest-Extensions}}
   protocolExtensions
                                                                                                       OPTIONAL,
    . . .
}
CommonMeasurementInitiationRequest-IEs RNSAP-PROTOCOL-IES ::= {
    { ID
          id-MeasurementID
                                                        CRITICALITY reject
                                                                                   TYPE
                                                                                           MeasurementID
                                                                                                                           PRESENCE
   mandatory }|
          id-CommonMeasurementObjectType-CM-Rqst
    { ID
                                                        CRITICALITY reject
                                                                                   TYPE
                                                                                           CommonMeasurementObjectType-CM-Rqst
                                                                                                                                 PRESENCE
   mandatory }|
    { ID id-CommonMeasurementType
                                                                                                                           PRESENCE
                                                        CRITICALITY reject
                                                                                   TYPE
                                                                                           CommonMeasurementType
    mandatory }|
          id-MeasurementFilterCoefficient
                                                                                           MeasurementFilterCoefficient
    { ID
                                                        CRITICALITY reject
                                                                                   TYPE
                                                                                                                           PRESENCE optional
    } |
    -- UTRAN only
   { ID
          id-ReportCharacteristics
                                                        CRITICALITY reject
                                                                                   TYPE
                                                                                           ReportCharacteristics
                                                                                                                           PRESENCE
    mandatory }|
          id-SFNReportingIndicator
                                                                                           FNReportingIndicator
    { ID
                                                        CRITICALITY reject
                                                                                   TYPE
                                                                                                                           PRESENCE
   mandatory
          id-SFN
                                                         CRITICALITY reject
                                                                                   TYPE
                                                                                           SFN
                                                                                                                           PRESENCE optional
     ID
    }|
    -- UTRAN only
    { ID
         id-CommonMeasurementAccuracy
                                                        CRITICALITY reject
                                                                                   TYPE
                                                                                           CommonMeasurementAccuracy
                                                                                                                           PRESENCE optional
    },
    -- UTRAN only
    . . .
CommonMeasurementInitiationRequest-Extensions RNSAP-PROTOCOL-EXTENSION ::= {
    ID id-MeasurementRecoveryBehavior
                                                 CRITICALITY ignore
                                                                               EXTENSION MeasurementRecoveryBehavior
                                                                                                                        PRESENCE optional
  },
    -- UTRAN only
    . . .
}
CommonMeasurementObjectType-CM-Rqst ::= CHOICE {
                                 Cell-CM-Rqst,
   cell
    . . .
}
Cell-CM-Rqst ::= SEQUENCE {
```

```
uC-ID
                                  UC-ID,
    -- May be a GERAN cell identifier
    timeSlot
                                  TimeSlot
                                                 OPTIONAL.
                                                            --3.84Mcps TDD only
    timeSlotLCR
                                  TimeSlotLCR
                                                 OPTIONAL,
                                                            --1.28Mcps TDD only
   neighbouringCellMeasurementInformation
                                                 NeighbouringCellMeasurementInfo
                                                                                    OPTIONAL.
    -- UTRAN only
                                  ProtocolExtensionContainer { { CellItem-CM-Rqst-ExtIEs} }
   iE-Extensions
                                                                                             OPTIONAL,
    . . .
NeighbouringCellMeasurementInfo ::= SEQUENCE (SIZE (1..maxNrOfMeasNCell)) OF
       CHOICE {
               neighbouringFDDCellMeasurementInformation
                                                            NeighbouringFDDCellMeasurementInformation,
               neighbouringTDDCellMeasurementInformation
                                                            NeighbouringTDDCellMeasurementInformation,
               . . . .
               extension-neighbouringCellMeasurementInformation
                                                                 Extension-neighbouringCellMeasurementInformation
Extension-neighbouringCellMeasurementInformation ::= ProtocolIE-Single-Container {{ Extension-neighbouringCellMeasurementInformationIE }}
Extension-neighbouringCellMeasurementInformationIE RNSAP-PROTOCOL-IES ::= {
    { ID id-neighbouringTDDCellMeasurementInformationLCR
                                                       CRITICALITY reject TYPE NeighbouringTDDCellMeasurementInformationLCR PRESENCE
mandatory },
    . . .
CellItem-CM-Rgst-ExtIEs RNSAP-PROTOCOL-EXTENSION ::= {
      COMMON MEASUREMENT INITIATION RESPONSE
_ _
  CommonMeasurementInitiationResponse ::= SEQUENCE {
                                                 {{CommonMeasurementInitiationResponse-IEs}},
    protocolIEs
                          ProtocolIE-Container
                          ProtocolExtensionContainer {{CommonMeasurementInitiationResponse-Extensions}}
   protocolExtensions
                                                                                                        OPTIONAL,
    . . .
}
CommonMeasurementInitiationResponse-IEs RNSAP-PROTOCOL-IES ::= {
           id-MeasurementID
    { ID
                                                     CRITICALITY ignore
                                                                                TYPE
                                                                                       MeasurementID
                                                                                                                            PRESENCE
    mandatorv
              } |
     ID
           id-CommonMeasurementObjectType-CM-Rsp
                                                     CRITICALITY ignore
                                                                                TYPE
                                                                                        CommonMeasurementObjectType-CM-Rsp
                                                                                                                            PRESENCE optional
    ļ
     ID
           id-SFN
                                                     CRITICALITY ignore
                                                                                TYPE
                                                                                       SFN
                                                                                                                            PRESENCE optional
    -- UTRAN only
     ID
           id-CriticalityDiagnostics
                                                     CRITICALITY ignore
                                                                                TYPE
                                                                                        CriticalityDiagnostics
                                                                                                                            PRESENCE optional
     ID
                                                         CRITICALITY reject
                                                                                           CommonMeasurementAccuracy
                                                                                                                            PRESENCE optional
           id-CommonMeasurementAccuracy
                                                                                    TYPE
    ł.
```

```
-- UTRAN only
   . . .
}
CommonMeasurementInitiationResponse-Extensions RNSAP-PROTOCOL-EXTENSION ::= {
         id-MeasurementRecoverySupportIndicator
                                               CRITICALITY ignore
                                                                    EXTENSION MeasurementRecoverySupportIndicator PRESENCE optional
    { ID
   },
   -- UTRAN only
   . . .
CommonMeasurementObjectType-CM-Rsp ::= CHOICE {
   cell
                           Cell-CM-Rsp,
   . . .
Cell-CM-Rsp ::= SEQUENCE {
   commonMeasurementValue
                                        CommonMeasurementValue,
                                         ProtocolExtensionContainer { { CellItem-CM-Rsp-ExtIEs } }
   iE-Extensions
                                                                                             OPTIONAL,
   . . .
}
CellItem-CM-Rsp-ExtIEs RNSAP-PROTOCOL-EXTENSION ::= {
   . . .
  _ _
-- COMMON MEASUREMENT INITIATION FAILURE
_ _
  CommonMeasurementInitiationFailure ::= SEQUENCE {
                                            {{CommonMeasurementInitiationFailure-IEs}},
                       ProtocolIE-Container
   protocolIEs
                       ProtocolExtensionContainer {{CommonMeasurementInitiationFailure-Extensions}}
   protocolExtensions
                                                                                             OPTIONAL.
   . . .
}
CommonMeasurementInitiationFailure-IEs RNSAP-PROTOCOL-IES ::= {
    ID
         id-MeasurementID
                                     CRITICALITY
                                                   ignore
                                                                TYPE
                                                                       MeasurementID
                                                                                             PRESENCE mandatory
                                                                                             PRESENCE mandatory
    ID
         id-Cause
                                     CRITICALITY
                                                   ignore
                                                                TYPE
                                                                       Cause
                                                                                                               }
   { ID
         id-CriticalityDiagnostics
                                     CRITICALITY
                                                   ignore
                                                                TYPE
                                                                       CriticalityDiagnostics
                                                                                             PRESENCE optional },
   . . .
}
CommonMeasurementInitiationFailure-Extensions RNSAP-PROTOCOL-EXTENSION ::= {
   . . .
}
  _ _
-- COMMON MEASUREMENT REPORT
_ _
```

```
CommonMeasurementReport ::= SEQUENCE {
   protocolIEs
                          ProtocolIE-Container
                                                 {{CommonMeasurementReport-IEs}},
   protocolExtensions
                          ProtocolExtensionContainer {{CommonMeasurementReport-Extensions}}
                                                                                            OPTIONAL.
   . . .
ļ
CommonMeasurementReport-IEs RNSAP-PROTOCOL-IES ::= {
     ID
          id-MeasurementID
                                                    CRITICALITY ignore
                                                                               TYPE
                                                                                      MeasurementID
                                                                                                                     PRESENCE mandatory }
     ID
          id-CommonMeasurementObjectType-CM-Rprt
                                                    CRITICALITY ignore
                                                                               TYPE
                                                                                      CommonMeasurementObjectType-CM-Rprt PRESENCE
   mandatory }|
                                                                                                                  PRESENCE optional },
   { ID
          id-SFN
                                                    CRITICALITY ignore
                                                                               TYPE
                                                                                      SFN
   -- UTRAN only
   . . .
CommonMeasurementReport-Extensions RNSAP-PROTOCOL-EXTENSION ::= {
    { ID id-MeasurementRecoveryReportingIndicator
                                                        CRITICALITY ignore
                                                                               EXTENSION
                                                                                         MeasurementRecoveryReportingIndicator
                                                                                                                              PRESENCE
optional },
   -- UTRAN only
   . . .
CommonMeasurementObjectType-CM-Rprt ::= CHOICE {
   cell
                                 Cell-CM-Rprt,
   . . .
Cell-CM-Rprt ::= SEQUENCE {
   commonMeasurementValueInformation CommonMeasurementValueInformation,
                                 ProtocolExtensionContainer {{ CellItem-CM-Rprt-ExtIEs }}
   iE-Extensions
                                                                                            OPTIONAL,
   . . .
 }
CellItem-CM-Rprt-ExtIEs RNSAP-PROTOCOL-EXTENSION ::= {
    . . .
    _ _
  COMMON MEASUREMENT TERMINATION REQUEST
_ _
  *****
CommonMeasurementTerminationRequest ::= SEQUENCE {
   protocolIEs
                          ProtocolIE-Container
                                                 {{CommonMeasurementTerminationRequest-IEs}},
   protocolExtensions
                         ProtocolExtensionContainer {{CommonMeasurementTerminationRequest-Extensions}}
                                                                                                       OPTIONAL,
   . . .
}
CommonMeasurementTerminationRequest-IEs RNSAP-PROTOCOL-IES ::= {
   { ID
          id-MeasurementID
                                     CRITICALITY
                                                                       TYPE
                                                                                                 PRESENCE mandatory },
                                                    ignore
                                                                               MeasurementID
   . . .
```

508

} CommonMeasurementTerminationRequest-Extensions RNSAP-PROTOCOL-EXTENSION ::= { . . . _ COMMON MEASUREMENT FAILURE INDICATION _ _ ____ CommonMeasurementFailureIndication ::= SEQUENCE { protocolIEs ProtocolIE-Container {{CommonMeasurementFailureIndication-IEs}}, ProtocolExtensionContainer {{CommonMeasurementFailureIndication-Extensions}} protocolExtensions OPTIONAL, . . . CommonMeasurementFailureIndication-IEs RNSAP-PROTOCOL-IES ::= { ΤD id-MeasurementID CRITICALITY ignore TYPE MeasurementID PRESENCE mandatory { ID id-Cause CRITICALITY ignore TYPE PRESENCE mandatory Cause }. . . . } CommonMeasurementFailureIndication-Extensions RNSAP-PROTOCOL-EXTENSION ::= { . . . ---INFORMATION EXCHANGE INITIATION REQUEST ___ _ _ InformationExchangeInitiationRequest ::= SEQUENCE { protocolIEs ProtocolIE-Container {{InformationExchangeInitiationRequest-IEs}}, protocolExtensions ProtocolExtensionContainer {{InformationExchangeInitiationRequest-Extensions}} OPTIONAL, . . . } InformationExchangeInitiationRequest-IEs RNSAP-PROTOCOL-IES ::= { ID id-InformationExchangeID CRITICALITY reject TYPE InformationExchangeID PRESENCE mandatory } | id-InformationExchangeObjectType-InfEx-Rqst TYPE InformationExchangeObjectType-InfEx-Rqst { ID CRITICALITY reject PRESENCE mandatory } ID id-InformationType CRITICALITY reject TYPE InformationType PRESENCE mandatory } | ID id-InformationReportCharacteristics CRITICALITY reject TYPE InformationReportCharacteristics PRESENCE mandatory }, . . .

InformationExchangeInitiationRequest-Extensions RNSAP-PROTOCOL-EXTENSION ::= {

```
. . .
}
InformationExchangeObjectType-InfEx-Rqst ::= CHOICE {
   cell
                                                        Cell-InfEx-Rqst,
   . . . ,
   extension-InformationExchangeObjectType-InfEx-Rqst
                                                        Extension-InformationExchangeObjectType-InfEx-Rqst
}
Cell-InfEx-Rqst ::= SEQUENCE {
   c-ID
                                  C-ID, --May be a GERAN cell identifier
                                 ProtocolExtensionContainer { { CellItem-InfEx-Rqst-ExtIEs } }
   iE-Extensions
                                                                                              OPTIONAL,
   . . .
}
CellItem-InfEx-Rqst-ExtIEs RNSAP-PROTOCOL-EXTENSION ::= {
}
Extension-InformationExchangeObjectType-InfEx-Rqst ::= ProtocollE-Single-Container {{ Extension-InformationExchangeObjectType-InfEx-RqstIE }}
Extension-InformationExchangeObjectType-InfEx-RgstIE RNSAP-PROTOCOL-IES ::= {
     ID id-GSM-Cell-InfEx-Rqst CRITICALITY reject TYPE GSM-Cell-InfEx-Rqst
                                                                           PRESENCE mandatory } |
     ID id-MBMS-Bearer-Service-List
                                     CRITICALITY
                                                        reject
                                                                   TYPE
                                                                           MBMS-Bearer-Service-List
                                                                                                       PRESENCE mandatory }
}
GSM-Cell-InfEx-Rqst ::= SEQUENCE {
   cGI
                                  CGI,
   iE-Extensions
                                 ProtocolExtensionContainer { { GSMCellItem-InfEx-Rqst-ExtIEs } }
                                                                                                 OPTIONAL,
   . . .
}
GSMCellItem-InfEx-Rqst-ExtIEs RNSAP-PROTOCOL-EXTENSION ::= {
    . . .
     _ _
-- INFORMATION EXCHANGE INITIATION RESPONSE
_ _
  InformationExchangeInitiationResponse ::= SEQUENCE {
   protocolIEs
                          ProtocolIE-Container
                                                 {{InformationExchangeInitiationResponse-IEs}},
   protocolExtensions
                         ProtocolExtensionContainer {{InformationExchangeInitiationResponse-Extensions}}
                                                                                                         OPTIONAL,
   . . .
}
InformationExchangeInitiationResponse-IEs RNSAP-PROTOCOL-IES ::= {
   { ID id-InformationExchangeID
                                                        CRITICALITY ignore
                                                                                  TYPE
                                                                                          InformationExchangeID
                                                                                                                          PRESENCE
   mandatory }|
```

```
3GPP TS 25.423 version 6.11.0 Release 6
```

```
id-InformationExchangeObjectType-InfEx-Rsp
                                                        CRITICALITY ignore
                                                                                   TYPE
                                                                                           InformationExchangeObjectType-InfEx-Rsp
    { ID
                                                                                                                                   PRESENCE
   optional
              } |
     ID
          id-CriticalityDiagnostics
                                                        CRITICALITY ignore
                                                                                   TYPE
                                                                                           CriticalityDiagnostics
                                                                                                                           PRESENCE optional
    },
    . . .
ļ
InformationExchangeInitiationResponse-Extensions RNSAP-PROTOCOL-EXTENSION ::= {
    . . .
}
InformationExchangeObjectType-InfEx-Rsp ::= CHOICE {
   cell
                              Cell-InfEx-Rsp,
    . . . ,
    extension-InformationExchangeObjectType-InfEx-Rsp
                                                        Extension-InformationExchangeObjectType-InfEx-Rsp
}
Cell-InfEx-Rsp ::= SEQUENCE {
    requestedDataValue
                                  RequestedDataValue,
                                  ProtocolExtensionContainer { { CellItem-InfEx-Rsp-ExtIEs} }
   iE-Extensions
                                                                                               OPTIONAL,
    . . .
}
Cellitem-Infex-Rsp-Extles RNSAP-PROTOCOL-EXTENSION ::= {
    . . .
}
Extension-InformationExchangeObjectType-InfEx-Rsp ::= ProtocolIE-Single-Container {{ Extension-InformationExchangeObjectType-InfEx-RspIE }}
Extension-InformationExchangeObjectType-InfEx-RspIE RNSAP-PROTOCOL-IES ::= {
    { ID id-MBMS-Bearer-Service-List-InfEx-Rsp CRITICALITY
                                                                        TYPE
                                                                               MBMS-Bearer-Service-List-InfEx-Rsp
                                                                                                                  PRESENCE mandatory }
                                                            ignore
}
MBMS-Bearer-Service-List-InfEx-Rsp ::= SEOUENCE (SIZE (1..maxNrOfMBMSServices)) OF MBMS-Bearer-ServiceItemIEs-InfEx-Rsp
MBMS-Bearer-ServiceItemIEs-InfEx-Rsp
                                     ::=SEOUENCE{
   tmqi
          TMGI,
   requestedDataValue
                          RequestedDataValue,
                                  ProtocolExtensionContainer { { MBMS-Bearer-ServiceItem-InfEx-Rsp-ExtIEs } } OPTIONAL,
   iE-Extensions
    . . .
}
MBMS-Bearer-ServiceItem-InfEx-Rsp-ExtIEs
                                         RNSAP-PROTOCOL-EXTENSION ::= {
    . . .
  _ _
-- INFORMATION EXCHANGE INITIATION FAILURE
```

511

InformationExchangeInitiationFailure ::= SEQUENCE { protocolIEs ProtocolIE-Container {{InformationExchangeInitiationFailure-IEs}}, protocolExtensions ProtocolExtensionContainer {{InformationExchangeInitiationFailure-Extensions}} OPTIONAL. . . . } InformationExchangeInitiationFailure-IEs RNSAP-PROTOCOL-IES ::= { ID id-InformationExchangeID CRITICALITY ignore TYPE InformationExchangeID PRESENCE mandatory ID id-Cause CRITICALITY ignore TYPE Cause PRESENCE mandatory } | id-CriticalityDiagnostics PRESENCE optional }, ID CRITICALITY ignore TYPE CriticalityDiagnostics . . . InformationExchangeInitiationFailure-Extensions RNSAP-PROTOCOL-EXTENSION ::= { . . . _ _ -- INFORMATION REPORT _ _ InformationReport ::= SEOUENCE { protocolIEs ProtocolIE-Container {{InformationReport-IEs}}, ProtocolExtensionContainer {{InformationReport-Extensions}} protocolExtensions OPTIONAL, . . . InformationReport-IEs RNSAP-PROTOCOL-IES ::= { { ID id-InformationExchangeID CRITICALITY ignore TYPE InformationExchangeID PRESENCE mandatory } id-InformationExchangeObjectType-InfEx-Rprt CRITICALITY ignore TYPE InformationExchangeObjectType-InfEx-Rprt { ID PRESENCE mandatory }, . . . InformationReport-Extensions RNSAP-PROTOCOL-EXTENSION ::= { . . . } InformationExchangeObjectType-InfEx-Rprt ::= CHOICE { cell Cell-InfEx-Rprt, . . . Cell-InfEx-Rprt ::= SEQUENCE { requestedDataValueInformation RequestedDataValueInformation, iE-Extensions ProtocolExtensionContainer {{ CellItem-InfEx-Rprt-ExtIEs }} OPTIONAL, . . . } CellItem-InfEx-Rprt-ExtIEs RNSAP-PROTOCOL-EXTENSION ::=

. . . } ***** _ _ -- INFORMATION EXCHANGE TERMINATION REQUEST _ InformationExchangeTerminationRequest ::= SEQUENCE { {{InformationExchangeTerminationRequest-IEs}}, protocolIEs ProtocolIE-Container ProtocolExtensionContainer {{InformationExchangeTerminationRequest-Extensions}} protocolExtensions OPTIONAL, . . . } InformationExchangeTerminationRequest-IEs RNSAP-PROTOCOL-IES ::= { id-InformationExchangeID { ID CRITICALITY InformationExchangeID PRESENCE mandatory }, ignore TYPE . . . } InformationExchangeTerminationRequest-Extensions RNSAP-PROTOCOL-EXTENSION ::= { . . . } _ _ -- INFORMATION EXCHANGE FAILURE INDICATION InformationExchangeFailureIndication ::= SEQUENCE { {{InformationExchangeFailureIndication-IEs}}, protocolIEs ProtocolIE-Container ProtocolExtensionContainer {{InformationExchangeFailureIndication-Extensions}} protocolExtensions OPTIONAL. . . . } InformationExchangeFailureIndication-IEs RNSAP-PROTOCOL-IES ::= { ID id-InformationExchangeID CRITICALITY ignore TYPE InformationExchangeID PRESENCE mandatory }| { ID id-Cause CRITICALITY ignore TYPE Cause PRESENCE mandatory }, . . . InformationExchangeFailureIndication-Extensions RNSAP-PROTOCOL-EXTENSION ::= { } ****** _ _ -- RESET REQUEST _ _

```
ResetRequest ::= SEQUENCE {
    protocolIEs
                            ProtocolIE-Container
                                                   {{ResetRequest-IEs}},
    protocolExtensions
                            ProtocolExtensionContainer {{ResetRequest-Extensions}}
                                                                                          OPTIONAL.
    . . .
}
ResetRequest-IEs RNSAP-PROTOCOL-IES ::= {
     ID id-RNC-ID
                                CRITICALITY reject TYPE RNC-ID
                                                                      PRESENCE mandatory }
    { ID id-ResetIndicator
                                CRITICALITY reject
                                                         TYPE
                                                                 ResetIndicator
                                                                                      PRESENCE
                                                                                                  mandatory},
    . . .
}
ResetRequest-Extensions RNSAP-PROTOCOL-EXTENSION ::= {
    . . .
ResetIndicator ::= CHOICE {
                    ContextList-Reset,
    context
    all-contexts
                        NULL,
    . . . ,
    contextGroup
                    ContextGroupList-Reset
ContextList-Reset ::= SEOUENCE {
    contextInfoList-Reset
                                ContextInfoList-Reset,
    iE-Extensions
                                             ProtocolExtensionContainer { {ContextItem-Reset-ExtIEs} }
                                                                                                             OPTIONAL,
    . . .
}
ContextItem-Reset-ExtIEs RNSAP-PROTOCOL-EXTENSION ::= {
    . . .
}
ContextInfoList-Reset ::= SEQUENCE (SIZE (1.. maxResetContext)) OF ProtocolIE-Single-Container {{ ContextInfoItemIE-Reset }}
ContextInfoItemIE-Reset RNSAP-PROTOCOL-IES ::= {
    {ID id-ContextInfoItem-Reset
                                         CRITICALITY reject
                                                                 TYPE ContextInfoItem-Reset
                                                                                                  PRESENCE mandatory }
}
ContextInfoItem-Reset ::= SEQUENCE {
    contextType-Reset
                                ContextType-Reset,
                                ProtocolExtensionContainer { { ContextInfoItem-Reset-ExtIEs } } OPTIONAL,
    iE-Extensions
    . . .
}
ContextInfoItem-Reset-ExtIEs RNSAP-PROTOCOL-EXTENSION ::= {
    . . .
}
ContextType-Reset ::= CHOICE {
    sRNTI
                    S-RNTI,
    drnti
                    D-RNTI,
    . . .
```

```
ContextGroupList-Reset ::= SEQUENCE
   contextGroupInfoList-Reset
                              ContextGroupInfoList-Reset,
   iE-Extensions
                              ProtocolExtensionContainer { {ContextGroupItem-Reset-ExtIEs} }
                                                                                        OPTIONAL,
   . . .
ļ
ContextGroupItem-Reset-ExtIEs RNSAP-PROTOCOL-EXTENSION ::= {
   . . .
}
ContextGroupInfoList-Reset ::= SEQUENCE (SIZE (1.. maxResetContextGroup)) OF ProtocolIE-Single-Container {{ ContextGroupInfoItemIE-Reset }}
ContextGroupInfoItemIE-Reset RNSAP-PROTOCOL-IES ::= {
   {ID id-ContextGroupInfoItem-Reset
                                                          TYPE ContextGroupInfoItem-Reset
                                                                                        PRESENCE mandatory }
                                     CRITICALITY reject
}
ContextGroupInfoItem-Reset ::= SEQUENCE {
   s-RNTI-Group
                           S-RNTI-Group,
                           ProtocolExtensionContainer { { ContextGroupInfoItem-Reset-ExtIEs } }
   iE-Extensions
                                                                                        OPTIONAL,
   . . .
}
ContextGroupInfoItem-Reset-ExtIEs RNSAP-PROTOCOL-EXTENSION ::= {
   . . .
   _ _
-- RESET RESPONSE
ResetResponse ::= SEQUENCE {
   protocolIEs
                       ProtocolIE-Container
                                            {{ResetResponse-IEs}},
                       ProtocolExtensionContainer {{ResetResponse-Extensions}}
   protocolExtensions
                                                                                  OPTIONAL.
   . . .
}
ResetResponse-IEs RNSAP-PROTOCOL-IES ::= {
    ID id-RNC-ID
                           CRITICALITY ignore TYPE RNC-ID
                                                          PRESENCE mandatory }
   { ID id-CriticalityDiagnostics
                                  CRITICALITY
                                                ignore
                                                          TYPE
                                                                 CriticalityDiagnostics
                                                                                        PRESENCE optional },
   . . .
}
ResetResponse-Extensions RNSAP-PROTOCOL-EXTENSION ::= {
   . . .
}
    _ _
-- RADIO LINK ACTIVATION COMMAND FDD
_ _
```

```
RadioLinkActivationCommandFDD ::= SEQUENCE {
   protocollEs
                          ProtocolIE-Container
                                                 {{RadioLinkActivationCommandFDD-IEs}},
   protocolExtensions
                          ProtocolExtensionContainer {{RadioLinkActivationCommandFDD-Extensions}}
                                                                                                    OPTIONAL,
   . . .
ļ
RadioLinkActivationCommandFDD-IEs RNSAP-PROTOCOL-IES ::= {
    { ID id-DelayedActivationList-RL-ActivationCmdFDD
                                                        CRITICALITY ignore TYPE
                                                                                  DelayedActivationInformationList-RL-ActivationCmdFDD
   PRESENCE
              mandatory },
   . . .
}
RadioLinkActivationCommandFDD-Extensions RNSAP-PROTOCOL-EXTENSION ::=
   . . .
DelayedActivationInformationList-RL-ActivationCmdFDD ::= SEQUENCE (SIZE (1..maxNrOfRLs)) OF ProtocolIE-Single-Container
    DelayedActivationInformation-RL-ActivationCmdFDD-IEs } }
DelayedActivationInformation-RL-ActivationCmdFDD-IEs RNSAP-PROTOCOL-IES ::= {
    { ID id-DelayedActivationInformation-RL-ActivationCmdFDD CRITICALITY ignore TYPE DelayedActivationInformation-RL-ActivationCmdFDD PRESENCE
optional
          }
}
DelayedActivationInformation-RL-ActivationCmdFDD ::= SEQUENCE {
   rL-ID
                              RL-ID,
   delayed-activation-update DelayedActivationUpdate,
                              ProtocolExtensionContainer { { DelayedActivationInformation-RL-ActivationCmdFDD-ExtIEs } } OPTIONAL,
   iE-Extensions
    . . .
DelayedActivationInformation-RL-ActivationCmdFDD-ExtIEs RNSAP-PROTOCOL-EXTENSION ::= {
   . . .
   -- RADIO LINK ACTIVATION COMMAND TDD
RadioLinkActivationCommandTDD ::= SEQUENCE {
   protocolIEs
                         ProtocolIE-Container
                                                {{RadioLinkActivationCommandTDD-IEs}},
                         ProtocolExtensionContainer {{RadioLinkActivationCommandTDD-Extensions}}
   protocolExtensions
                                                                                                    OPTIONAL,
   . . .
}
RadioLinkActivationCommandTDD-IEs RNSAP-PROTOCOL-IES ::= {
   { ID id-DelayedActivationList-RL-ActivationCmdTDD
                                                        CRITICALITY ignore TYPE
                                                                                   DelayedActivationInformationList-RL-ActivationCmdTDD
   PRESENCE
              mandatory },
   . . .
```

```
RadioLinkActivationCommandTDD-Extensions RNSAP-PROTOCOL-EXTENSION ::= {
}
DelayedActivationInformationList-RL-ActivationCmdTDD ::= SEQUENCE (SIZE (1..maxNrOfRLs)) OF ProtocollE-Single-Container
     DelayedActivationInformation-RL-ActivationCmdTDD-IEs } }
DelayedActivationInformation-RL-ActivationCmdTDD-IEs RNSAP-PROTOCOL-IES ::= {
    { ID id-DelayedActivationInformation-RL-ActivationCmdTDD
                                                         CRITICALITY ignore TYPE DelayedActivationInformation-RL-ActivationCmdTDD PRESENCE
optional }
}
DelayedActivationInformation-RL-ActivationCmdTDD ::= SEQUENCE {
   rL-ID
                             RL-ID,
   delayed-activation-update DelayedActivationUpdate,
   iE-Extensions
                             ProtocolExtensionContainer { { DelayedActivationInformation-RL-ActivationCmdTDD-ExtIEs } } OPTIONAL,
   . . .
DelayedActivationInformation-RL-ActivationCmdTDD-ExtIEs RNSAP-PROTOCOL-EXTENSION ::= {
    . . .
    _ _
  GERAN UPLINK SIGNALLING TRANSFER INDICATION
        GERANUplinkSignallingTransferIndication ::= SEQUENCE {
   protocolIEs
                                 ProtocolIE-Container
                                                          {{GERANUplinkSignallingTransferIndication-IEs}},
                                 ProtocolExtensionContainer {{GERANUplinkSignallingTransferIndication-Extensions}} OPTIONAL,
   protocolExtensions
   . . .
}
GERANUplinkSignallingTransferIndication-IEs RNSAP-PROTOCOL-IES ::= {
   { ID id-UC-ID
                                    CRITICALITY ignore TYPE UC-ID
                                                                                        PRESENCE mandatory
   -- UC-Id may be GERAN cell identifier.
     ID id-SAI
                                    CRITICALITY ignore TYPE SAI
                                                                                        PRESENCE mandatory
     ID id-S-RNTI
                                    CRITICALITY ignore TYPE S-RNTI
                                                                                        PRESENCE mandatory
                                                                                        PRESENCE optional
     ID id-D-RNTI
                                    CRITICALITY ignore TYPE D-RNTI
                                                                                        PRESENCE mandatory
     ID id-L3-Information
                                    CRITICALITY ignore TYPE L3-Information
     ID id-CN-PS-DomainIdentifier
                                    CRITICALITY ignore TYPE CN-PS-DomainIdentifier
                                                                                        PRESENCE optional
     ID id-CN-CS-DomainIdentifier
                                    CRITICALITY ignore TYPE CN-CS-DomainIdentifier
                                                                                        PRESENCE optional
                                    CRITICALITY ignore TYPE URA-Information
     ID id-URA-Information
                                                                                        PRESENCE optional
   -- URA information may be GRA information
   . . .
}
GERANUplinkSignallingTransferIndication-Extensions RNSAP-PROTOCOL-EXTENSION ::= {
    . . .
```

```
____
-- RADIO LINK PARAMETER UPDATE INDICATION FDD
  RadioLinkParameterUpdateIndicationFDD ::= SEQUENCE {
   protocolIEs
                         ProtocolIE-Container
                                                {{RadioLinkParameterUpdateIndicationFDD-IEs}},
   protocolExtensions
                         ProtocolExtensionContainer {{RadioLinkParameterUpdateIndicationFDD-Extensions}}
                                                                                                             OPTIONAL.
RadioLinkParameterUpdateIndicationFDD-IEs RNSAP-PROTOCOL-IES ::= {
          id-HSDSCH-FDD-Update-Information
                                                                                        HSDSCH-FDD-Update-Information
    { ID
                                                              CRITICALITY ignore TYPE
                                                                                                                          PRESENCE
   optional}
   { ID
          id-RL-ParameterUpdateIndicationFDD-RL-InformationList CRITICALITY ignore TYPE
                                                                                        RL-ParameterUpdateIndicationFDD-RL-InformationList
       PRESENCE optional
                         },
   . . .
RL-ParameterUpdateIndicationFDD-RL-InformationList ::= SEQUENCE (SIZE (1..maxNrOfRLs)) OF ProtocolIE-Single-Container { { RL-
ParameterUpdateIndicationFDD-RL-InformationList-IEs} }
RL-ParameterUpdateIndicationFDD-RL-InformationList-IEs RNSAP-PROTOCOL-IES ::= {
    { ID id-RL-ParameterUpdateIndicationFDD-RL-Information-Item
                                                              CRITICALITY ignore TYPE RL-ParameterUpdateIndicationFDD-RL-Information-Item
   PRESENCE mandatory }
}
RL-ParameterUpdateIndicationFDD-RL-Information-Item::= SEQUENCE {
   rL-ID
                                    RL-ID,
   phase-Reference-Update-Indicator
                                    Phase-Reference-Update-Indicator
                                                                     OPTIONAL,
   iE-Extensions
                                    ProtocolExtensionContainer { { RL-ParameterUpdateIndicationFDD-RL-Information-ExtIEs } } OPTIONAL,
   . . .
RL-ParameterUpdateIndicationFDD-RL-Information-ExtIEs RNSAP-PROTOCOL-EXTENSION ::= {
   . . .
RadioLinkParameterUpdateIndicationFDD-Extensions RNSAP-PROTOCOL-EXTENSION ::= {
   { ID id-E-DCH-FDD-Update-Information
                                       CRITICALITY ignore
                                                              EXTENSION E-DCH-FDD-Update-Information PRESENCE optional },
   . . .
    -- RADIO LINK PARAMETER UPDATE INDICATION TDD
   RadioLinkParameterUpdateIndicationTDD ::= SEQUENCE
   protocolIEs
                         ProtocolIE-Container
                                                {{RadioLinkParameterUpdateIndicationTDD-IEs}},
   protocolExtensions
                         ProtocolExtensionContainer {{RadioLinkParameterUpdateIndicationTDD-Extensions}}
                                                                                                             OPTIONAL,
   . . .
```

RadioLinkParameterUpdateIndicationTDD-IEs RNSAP-PROTOCOL-IES ::= { { ID id-HSDSCH-TDD-Update-Information CRITICALITY HSDSCH-TDD-Update-Information PRESENCE optional }, ignore TYPE . . . } RadioLinkParameterUpdateIndicationTDD-Extensions RNSAP-PROTOCOL-EXTENSION ::= { . . . UE MEASUREMENT INITIATION REQUEST UEMeasurementInitiationReguest ::= SEQUENCE {UEMeasurementInitiationRequest-IEs}}, protocolIEs ProtocolIE-Container protocolExtensions ProtocolExtensionContainer {{UEMeasurementInitiationRequest-Extensions}} OPTIONAL, . . . UEMeasurementInitiationRequest-IEs RNSAP-PROTOCOL-IES ::= { ID id-AllowedOueuingTime CRITICALITY reject TYPE AllowedOueuingTime PRESENCE optional ID id-MeasurementID CRITICALITY reject TYPE MeasurementID PRESENCE mandatory ID id-UEMeasurementType CRITICALITY reject TYPE UEMeasurementType PRESENCE mandatory ID id-UEMeasurementTimeslotInfoHCR TYPE UEMeasurementTimeslotInfoHCR PRESENCE optional CRITICALITY reject ID id-UEMeasurementTimeslotInfoLCR CRITICALITY reject TYPE UEMeasurementTimeslotInfoLCR PRESENCE optional ID id-MeasurementFilterCoefficient CRITICALITY reject TYPE MeasurementFilterCoefficient PRESENCE optional ID id-UEMeasurementReportCharacteristics CRITICALITY reject TYPE UEMeasurementReportCharacteristics PRESENCE mandatory ID id-UEMeasurementParameterModAllow CRITICALITY reject TYPE UEMeasurementParameterModAllow PRESENCE mandatory . . . UEMeasurementInitiationRequest-Extensions RNSAP-PROTOCOL-EXTENSION ::= { . . . UE MEASUREMENT INITIATION RESPONSE _ _ UEMeasurementInitiationResponse ::= SEOUENCE ProtocolIE-Container protocolIEs {{UEMeasurementInitiationResponse-IEs}}, protocolExtensions ProtocolExtensionContainer {{UEMeasurementInitiationResponse-Extensions}} OPTIONAL. . . . } UEMeasurementInitiationResponse-IEs RNSAP-PROTOCOL-IES ::= { ID id-MeasurementID CRITICALITY ignore TYPE MeasurementID PRESENCE mandatory ID id-MeasurementFilterCoefficient CRITICALITY reject TYPE MeasurementFilterCoefficient PRESENCE optional ID id-UEMeasurementReportCharacteristics CRITICALITY reject TYPE UEMeasurementReportCharacteristics PRESENCE optional

```
{ ID id-CriticalityDiagnostics
                                                                                          PRESENCE optional },
                                       CRITICALITY ignore TYPE CriticalityDiagnostics
   . . .
}
UEMeasurementInitiationResponse-Extensions RNSAP-PROTOCOL-EXTENSION ::= {
   . . .
       -- UE MEASUREMENT INITIATION FAILURE
UEMeasurementInitiationFailure ::= SEQUENCE {
   protocolIEs
                             ProtocolIE-Container
                                                    {{UEMeasurementInitiationFailure-IEs}},
                             ProtocolExtensionContainer {{UEMeasurementInitiationFailure-Extensions}}
   protocolExtensions
                                                                                                         OPTIONAL,
   . . .
}
UEMeasurementInitiationFailure-IEs RNSAP-PROTOCOL-IES ::= {
    ID id-MeasurementID
                                    CRITICALITY ignore TYPE MeasurementID
                                                                                   PRESENCE mandatory
    ID id-Cause
                                    CRITICALITY ignore TYPE Cause
                                                                                   PRESENCE mandatory
   { ID id-CriticalityDiagnostics
                                    CRITICALITY ignore TYPE CriticalityDiagnostics
                                                                                   PRESENCE optional },
   . . .
}
UEMeasurementInitiationFailure-Extensions RNSAP-PROTOCOL-EXTENSION ::= {
   . . .
    -- UE MEASUREMENT REPORT
_ _
UEMeasurementReport ::= SEQUENCE {
                                                    {{UEMeasurementReport-IEs}},
   protocolIEs
                             ProtocolIE-Container
   protocolExtensions
                             ProtocolExtensionContainer {{UEMeasurementReport-Extensions}}
                                                                                                OPTIONAL,
   . . .
}
UEMeasurementReport-IEs RNSAP-PROTOCOL-IES ::= {
    ID id-MeasurementID
                                    CRITICALITY ignore TYPE MeasurementID
                                                                                     PRESENCE mandatory
    ID id-UEMeasurementValueInformation CRITICALITY ignore TYPE UEMeasurementValueInformation
                                                                                     PRESENCE mandatory
   . . .
}
UEMeasurementReport-Extensions RNSAP-PROTOCOL-EXTENSION ::= {
   . . .
```

```
____
-- UE MEASUREMENT TERMINATION REQUEST
  ___
UEMeasurementTerminationRequest ::= SEOUENCE {
                                                    {{UEMeasurementTerminationRequest-IEs}},
   protocolIEs
                             ProtocolIE-Container
   protocolExtensions
                             ProtocolExtensionContainer {{UEMeasurementTerminationRequest-Extensions}}
                                                                                                          OPTIONAL.
   . . .
}
UEMeasurementTerminationRequest-IEs RNSAP-PROTOCOL-IES ::= {
   { ID id-MeasurementID
                                CRITICALITY ignore TYPE MeasurementID
                                                                            PRESENCE mandatory },
   . . .
}
UEMeasurementTerminationRequest-Extensions RNSAP-PROTOCOL-EXTENSION ::= {
   . . .
}
  -- UE MEASUREMENT FAILURE INDICATION
  UEMeasurementFailureIndication ::= SEQUENCE {
   protocolIEs
                             ProtocolIE-Container
                                                    {{UEMeasurementFailureIndication-IEs}},
                             ProtocolExtensionContainer {{UEMeasurementFailureIndication-Extensions}}
   protocolExtensions
                                                                                                         OPTIONAL,
   . . .
}
UEMeasurementFailureIndication-IEs RNSAP-PROTOCOL-IES ::= {
                                CRITICALITY ignore TYPE MeasurementID
   { ID id-MeasurementID
                                                                            PRESENCE mandatory }
   { ID id-Cause
                                CRITICALITY ignore TYPE Cause
                                                                            PRESENCE mandatory
                                                                                             },
   . . .
}
UEMeasurementFailureIndication-Extensions RNSAP-PROTOCOL-EXTENSION ::= {
   . . .
    *********
_ _
-- IUR INVOKE TRACE
_ _
  _ _
IurInvokeTrace ::= SEQUENCE {
                                                               {{IurInvokeTrace-IEs}},
   protocolIEs
                                       ProtocolIE-Container
                                       ProtocolExtensionContainer {{IurInvokeTrace-Extensions}}
   protocolExtensions
                                                                                          OPTIONAL,
   . . .
}
```

ETSI

```
IurInvokeTrace-IEs RNSAP-PROTOCOL-IES ::= {
     ID id-D-RNTI
                                             CRITICALITY ignore TYPE D-RNTI
                                                                                                      PRESENCE optional
     ID id-TraceReference
                                             CRITICALITY ignore TYPE TraceReference
                                                                                                      PRESENCE mandatory
     ID id-UEIdentity
                                             CRITICALITY ignore TYPE UEIdentity
                                                                                                      PRESENCE mandatory
     ID id-TraceRecordingSessionReference
                                             CRITICALITY ignore TYPE TraceRecordingSessionReference
                                                                                                      PRESENCE mandatory
     ID id-ListOfInterfacesToTrace
                                            CRITICALITY ignore TYPE ListOfInterfacesToTrace
                                                                                                      PRESENCE optional
    { ID id-TraceDepth
                                             CRITICALITY ignore TYPE TraceDepth
                                                                                                      PRESENCE mandatory
                                                                                                                          }.
   . . .
}
ListOfInterfacesToTrace ::= SEQUENCE (SIZE (1..maxNrOfInterfaces)) OF ProtocolIE-Single-Container {{ InterfacesToBeTracedItemIE }}
InterfacesToBeTracedItemIE RNSAP-PROTOCOL-IES ::= {
   { ID id-InterfacesToTraceItem
                                            CRITICALITY ignore TYPE InterfacesToTraceItem
                                                                                                      PRESENCE mandatory }
InterfacesToTraceItem ::= SEQUENCE {
                         ENUMERATED {iub, iur, ... },
   interface
   iE-Extensions
                         ProtocolExtensionContainer { {InterfacesToTraceItem-ExtIEs} } OPTIONAL,
   . . .
InterfacesToTraceItem-ExtIEs RNSAP-PROTOCOL-EXTENSION ::= {
   . . .
IurInvokeTrace-Extensions RNSAP-PROTOCOL-EXTENSION ::= {
   . . .
  -- IUR DEACTIVATE TRACE
_ _
IurDeactivateTrace ::= SEQUENCE {
                                            ProtocolIE-Container
                                                                       {{IurDeactivateTrace-IEs}},
   protocolIEs
   protocolExtensions
                                            ProtocolExtensionContainer {{IurDeactivateTrace-Extensions}} OPTIONAL,
   . . .
}
IurDeactivateTrace-IEs RNSAP-PROTOCOL-IES ::= {
   { ID id-D-RNTI
                                             CRITICALITY ignore TYPE D-RNTI
                                                                                                      PRESENCE optional
    ID id-TraceReference
                                            CRITICALITY ignore TYPE TraceReference
                                                                                                      PRESENCE mandatory
                                                                                                                          },
   . . .
}
IurDeactivateTrace-Extensions RNSAP-PROTOCOL-EXTENSION ::= {
   . . .
```

ETSI TS 125 423 V6.11.0 (2006-09)

```
____
-- MBMS ATTACH COMMAND
MBMSAttachCommand ::= SEOUENCE {
                                         {{MBMSAttachCommand-IEs}},
   protocolIEs
                      ProtocolIE-Container
   protocolExtensions
                      ProtocolExtensionContainer {{MBMSAttachCommand-Extensions}}
                                                                              OPTIONAL.
   . . .
}
MBMSAttachCommand-IEs RNSAP-PROTOCOL-IES ::= {
    ID id-MBMS-Bearer-Service-List
                                   CRITICALITY
                                                 ignore
                                                          TYPE MBMS-Bearer-Service-List PRESENCE mandatory}
   { ID id-UE-State
                                   CRITICALITY
                                                 ignore
                                                          TYPE
                                                                 UE-State
                                                                                 PRESENCE optional },
   . . .
}
MBMSAttachCommand-Extensions RNSAP-PROTOCOL-EXTENSION ::= {
   . . .
  _ _
-- MBMS DETACH COMMAND
_ _
  *****
MBMSDetachCommand ::= SEQUENCE {
                                          {{MBMSDetachCommand-IEs}},
   protocolIEs
                      ProtocolIE-Container
                      ProtocolExtensionContainer {{MBMSDetachCommand-Extensions}}
   protocolExtensions
                                                                              OPTIONAL,
   . . .
}
MBMSDetachCommand-IEs RNSAP-PROTOCOL-IES ::= {
    ID id-MBMS-Bearer-Service-List CRITICALITY
                                             ignore
                                                       TYPE MBMS-Bearer-Service-List PRESENCE mandatory
   { ID id-UE-State
                                CRITICALITY
                                             ignore
                                                       TYPE UE-State
                                                                               PRESENCE optional },
   . . .
}
MBMSDetachCommand-Extensions RNSAP-PROTOCOL-EXTENSION ::= {
   . . .
  ___
-- DIRECT INFORMATION TRANSFER
_ _
DirectInformationTransfer ::= SEQUENCE {
                                             {{DirectInformationTransfer-IEs}},
   protocolIEs
                    ProtocolIE-Container
   protocolExtensions
                    ProtocolExtensionContainer {{DirectInformationTransfer-Extensions}}
                                                                                                OPTIONAL,
   . . .
}
```

```
DirectInformationTransfer-IEs RNSAP-PROTOCOL-IES ::= {
    ID id-RNC-ID
                            CRITICALITY ignore TYPE RNC-ID
                                                                                  PRESENCE mandatory}
    ID id-ProvidedInformation
                                     CRITICALITY ignore TYPE ProvidedInformation
                                                                                  PRESENCE mandatory } ,
   . . .
}
DirectInformationTransfer-Extensions RNSAP-PROTOCOL-EXTENSION ::= {
   . . .
}
___
-- PRIVATE MESSAGE
___
PrivateMessage ::= SEQUENCE {
            PrivateIE-Container {{PrivateMessage-IEs}},
   privateIEs
   . . .
}
PrivateMessage-IEs RNSAP-PRIVATE-IES ::= {
   . . .
}
END
```

9.3.4 Information Element Definitions

```
_ _
_ _
-- Information Element Definitions
_ _
RNSAP-IEs {
itu-t (0) identified-organization (4) etsi (0) mobileDomain (0)
umts-Access (20) modules (3) rnsap (1) version1 (1) rnsap-IEs (2) }
DEFINITIONS AUTOMATIC TAGS ::=
BEGIN
IMPORTS
   maxCellSIB110rSIB12,
  maxNrOfFACHs,
  maxFACHCountPlus1,
   maxIBSEG,
   maxCellsMeas,
   maxNoOfDSCHs,
   maxNoOfUSCHs,
```

maxNrOfDCHs, maxNrOfDL-Codes, maxNrOfDLTs. maxNrOfDLTsLCR, maxNrOfDPCHs. maxNrOfDPCHsLCR, maxNrOfEDCH-HARQ-PO-QUANTSTEPs, maxNrOfEDCHHARQProcesses2msEDCH, maxNrOfBits-MACe-PDU-non-scheduled, maxNrOfEDPCCH-PO-OUANTSTEPs, maxNrOfRefETFCI-PO-OUANTSTEPs, maxNrOfRefETFCIs, maxNrOfErrors, maxNrOfFDDNeighboursPerRNC, maxNrOfMACcshSDU-Length, maxNrOfNeighbouringRNCs, maxNrOfTDDNeighboursPerRNC, maxNrOfLCRTDDNeighboursPerRNC, maxNrOfTS, maxNrOfTsLCR, maxNrOfULTs, maxNrOfULTsLCR, maxNrOfGSMNeighboursPerRNC, maxRateMatching, maxNrOfPoints, maxNoOfRB, maxNrOfRLs, maxNrOfTFCs, maxNrOfTFs, maxCTFC, maxRNCinURA-1, maxNrOfSCCPCHs, maxTGPS, maxTTI-Count, maxNoGPSTypes, maxNoSat, maxNrOfActiveMBMSServices, maxNrOfCells, maxNrOfSNAs, maxNrOfHARQProc, maxNrOfHSSCCHCodes, maxNrOfMACdFlows, maxNrOfMACdFlows-1, maxNrOfMACdPDUSize, maxNrOfEDCHMACdFlows, maxNrOfEDCHMACdFlows-1, maxNrOfMBMSServices, maxNrOfPDUIndexes, maxNrOfPDUIndexes-1, maxNrOfPrioOueues, maxNrOfPrioQueues-1, maxNrOfSatAlmanac-maxNoSat, maxNrOfGERANSI, maxNrofSigSeqERGHICH-1,

maxNrOfUEs, maxNrOfAddFreq, maxNrOfCellsPerFreq, maxNoOfLogicalChannels,

id-Allowed-Rate-Information. id-AntennaColocationIndicator. id-BindingID, id-Cell-Capacity-Class-Value, id-CellCapabilityContainer-FDD, id-CellCapabilityContainer-TDD, id-CellCapabilityContainer-TDD-LCR, id-CoverageIndicator, id-DPC-Mode-Change-SupportIndicator, id-GERAN-Cell-Capability, id-GERAN-Classmark. id-Guaranteed-Rate-Information, id-HARQ-Preamble-Mode-Activation-Indicator, id-HCS-Prio, id-Inter-Frequency-Cell-Information, id-Load-Value, id-Load-Value-IncrDecrThres, id-Neighbouring-GSM-CellInformation, id-Neighbouring-UMTS-CellInformationItem, id-neighbouring-LCR-TDD-CellInformation, id-NRT-Load-Information-Value, id-NRT-Load-Information-Value-IncrDecrThres. id-OnModification. id-Received-Total-Wideband-Power-Value, id-Received-Total-Wideband-Power-Value-IncrDecrThres, id-RT-Load-Value. id-RT-Load-Value-IncrDecrThres, id-SFNSFNMeasurementThresholdInformation, id-SNA-Information, id-TrafficClass, id-Transmitted-Carrier-Power-Value, id-Transmitted-Carrier-Power-Value-IncrDecrThres, id-TUTRANGPSMeasurementThresholdInformation. id-UL-Timeslot-ISCP-Value, id-UL-Timeslot-ISCP-Value-IncrDecrThres, maxNrOfLevels, maxNrOfMeasNCell, maxNrOfMeasNCell-1, id-MessageStructure, id-RestrictionStateIndicator, id-Rx-Timing-Deviation-Value-LCR, id-TransportLayerAddress, id-TypeOfError, id-Angle-Of-Arrival-Value-LCR, id-IPDL-TDD-ParametersLCR, id-DSCH-InitialWindowSize, id-Maximum-DL-Power-TimeslotLCR-InformationItem, id-MBMS-Bearer-Service-Full-Address, id-Minimum-DL-Power-TimeslotLCR-InformationItem,

id-HS-SICH-Reception-Quality, id-HS-SICH-Reception-Quality-Measurement-Value, id-ExtendedGSMCellIndividualOffset, id-Unidirectional-DCH-Indicator, id-RTLoadValue, id-NRTLoadInformationValue, id-Satellite-Almanac-Information-ExtItem, id-TnlQos, id-UpPTSInterferenceValue, id-NACC-Related-Data, id-HARQ-Preamble-Mode, id-User-Plane-Congestion-Fields-Inclusion, id-FrequencyBandIndicator

FROM RNSAP-Constants

Criticality, ProcedureID, ProtocolIE-ID, TransactionID, TriggeringMessage FROM RNSAP-CommonDataTypes

```
ProtocolIE-Single-Container{},
ProtocolExtensionContainer{},
RNSAP-PROTOCOL-IES,
RNSAP-PROTOCOL-EXTENSION
FROM RNSAP-Containers;
```

-- A

```
AccessPointName
                   ::= OCTET STRING (SIZE (1..255))
AckNack-RepetitionFactor ::= INTEGER (1..4,...)
-- Step: 1
Ack-Power-Offset ::= INTEGER (0..8,...)
-- According to mapping in ref. [21] subclause 4.2.1
Active-MBMS-Bearer-Service-ListFDD ::= SEQUENCE (SIZE (1..maxNrOfActiveMBMSServices)) OF MBMS-Bearer-ServiceItemFDD
Active-MBMS-Bearer-Service-ListFDD-PFL ::= SEOUENCE (SIZE (1..maxNrOfActiveMBMSServices)) OF MBMS-Bearer-ServiceItemFDD-PFL
Active-MBMS-Bearer-Service-ListTDD ::= SEQUENCE (SIZE (1..maxNrOfActiveMBMSServices)) OF MBMS-Bearer-ServiceItemTDD
Active-MBMS-Bearer-Service-ListTDD-PFL ::= SEQUENCE (SIZE (1..maxNrOfActiveMBMSServices)) OF MBMS-Bearer-ServiceItemTDD-PFL
Active-Pattern-Sequence-Information ::= SEQUENCE {
    cMConfigurationChangeCFN
                                    CFN,
    transmission-Gap-Pattern-Sequence-Status Transmission-Gap-Pattern-Sequence-Status-List
                                                                                                 OPTIONAL,
                        ProtocolExtensionContainer { {Active-Pattern-Sequence-Information-ExtIEs} } OPTIONAL,
    iE-Extensions
    . . .
```

```
Active-Pattern-Sequence-Information-ExtIEs RNSAP-PROTOCOL-EXTENSION ::= {
    . . .
}
AdditionalPreferredFrequency ::= SEOUENCE (SIZE (1..maxNrOfAddFreq)) OF AdditionalPreferredFrequencyItem
AdditionalPreferredFrequencyItem ::= SEQUENCE {
    dL-UARFCN
                                   UARFCN,
    correspondingCells
                                   CorrespondingCells,
                                   ProtocolExtensionContainer { { AdditionalPreferredFrequencyItem-ExtIEs } } OPTIONAL,
    iE-Extensions
    . . .
}
AdditionalPreferredFrequencyItem-ExtIEs RNSAP-PROTOCOL-EXTENSION ::= {
}
AdjustmentPeriod
                           ::= INTEGER(1..256)
-- Unit Frame
AffectedUEInformationForMBMS
                               ::= SEQUENCE (SIZE (1..maxNrOfUEs)) OF S-RNTI
AllocationRetentionPriority ::= SEQUENCE {
    priorityLevel
                               PriorityLevel,
    pre-emptionCapability
                               Pre-emptionCapability,
    pre-emptionVulnerability Pre-emptionVulnerability,
                           ProtocolExtensionContainer { {AllocationRetentionPriority-ExtIEs} } OPTIONAL,
    iE-Extensions
    . . .
}
AllocationRetentionPriority-Extles RNSAP-PROTOCOL-EXTENSION ::= {
    . . .
}
Allowed-Rate-Information ::= SEQUENCE {
    allowed-UL-Rate
                     Allowed-Rate OPTIONAL,
    allowed-DL-Rate
                           Allowed-Rate OPTIONAL,
    iE-Extensions
                           ProtocolExtensionContainer { {Allowed-Rate-Information-ExtIEs} } OPTIONAL,
    . . .
}
Allowed-Rate-Information-ExtIEs RNSAP-PROTOCOL-EXTENSION ::= {
    . . .
}
Allowed-Rate
                      ::= INTEGER (1..maxNrOfTFs)
-- "1": TFI 0, "2": TFI 1, "3": TFI 2, ...
AllowedOueuingTime
                         ::= INTEGER (1..60)
-- seconds
AlphaValue
                           ::= INTEGER (0..8)
-- Actual value = Alpha / 8
```

```
Angle-Of-Arrival-Value-LCR ::= SEQUENCE {
    aOA-LCR
                            AOA-LCR,
    aOA-LCR-Accuracy-Class AOA-LCR-Accuracy-Class,
    iE-Extensions
                            ProtocolExtensionContainer { {Angle-Of-Arrival-Value-LCR-ExtIEs} } OPTIONAL,
. . .
}
Angle-Of-Arrival-Value-LCR-ExtIEs RNSAP-PROTOCOL-EXTENSION ::= {
    . . .
}
AOA-LCR ::= INTEGER (0..719)
-- Angle Of Arrival for 1.28Mcps TDD
AOA-LCR-Accuracy-Class ::= ENUMERATED {a,b,c,d,e,f,g,h,...}
AntennaColocationIndicator ::= ENUMERATED {
    co-located,
    . . .
}
-- B
BadSatellites ::= SEQUENCE {
    badSatelliteInformation
                                 SEQUENCE (SIZE (1..maxNoSat)) OF
        SEOUENCE {
            badSAT-ID
                                         SAT-ID,
                                         ProtocolExtensionContainer { { BadSatelliteInformation-ExtIEs } }
            iE-Extensions
                                                                                                                OPTIONAL,
            . . .
       },
                                 ProtocolExtensionContainer { { BadSatellites-ExtIEs } }
    iE-Extensions
                                                                                              OPTIONAL,
    . . .
}
BadSatelliteInformation-ExtIEs RNSAP-PROTOCOL-EXTENSION ::= {
    . . .
}
BadSatellites-ExtIEs RNSAP-PROTOCOL-EXTENSION ::= {
    . . .
Band-Indicator ::= ENUMERATED {
    dcs1800Band,
    pcs1900Band,
    . . .
}
BCC ::= BIT STRING (SIZE (3))
BCCH-ARFCN ::= INTEGER (0..1023)
BetaCD ::= INTEGER (0..15)
```

```
BindingID
                        ::= OCTET STRING (SIZE (1..4,...))
-- If the Binding ID includes an UDP port, the UDP port is included in octet 1 and 2.
BLER
                        ::= INTEGER (-63..0)
-- Step 0.1 (Range -6.3..0). It is the Log10 of the BLER
SCTD-Indicator ::= ENUMERATED {
    active,
    inactive
}
BSIC ::= SEQUENCE {
    nCC
                NCC,
    bCC
                BCC
}
BundlingModeIndicator ::= ENUMERATED
    bundling,
    no-bundling
}
BurstModeParameters ::= SEQUENCE {
    burstStart
                 INTEGER (0..15),
    burstLength
                    INTEGER (10..25),
    burstFreq
                    INTEGER (1..16),
    iE-Extensions
                                ProtocolExtensionContainer { { BurstModeParameters-ExtIEs } }
                                                                                                    OPTIONAL,
    . . .
}
BurstModeParameters-ExtIEs RNSAP-PROTOCOL-EXTENSION ::= {
    . . .
}
-- C
Cause ::= CHOICE {
    radioNetwork
                        CauseRadioNetwork,
    transport
                        CauseTransport,
    protocol
                        CauseProtocol,
                        CauseMisc,
    misc
    . . .
CauseMisc ::= ENUMERATED {
    control-processing-overload,
    hardware-failure,
    om-intervention,
    not-enough-user-plane-processing-resources,
    unspecified,
    . . .
}
CauseProtocol ::= ENUMERATED {
```

}

unknown-RNTI,

ue-not-capable-of-support, f-dpch-not-supported, e-dch-not-supported

measurement-repetition-rate-not-compatible,

transfer-syntax-error, abstract-syntax-error-reject, abstract-syntax-error-ignore-and-notify, message-not-compatible-with-receiver-state, semantic-error. unspecified, abstract-syntax-error-falsely-constructed-message, . . . CauseRadioNetwork ::= ENUMERATED { unknown-C-ID, cell-not-available, power-level-not-supported, ul-scrambling-code-already-in-use, dl-radio-resources-not-available, ul-radio-resources-not-available, measurement-not-supported-for-the-object, combining-resources-not-available, combining-not-supported, reconfiguration-not-allowed, requested-configuration-not-supported, synchronisation-failure, requested-tx-diversity-mode-not-supported, measurement-temporaily-not-available, unspecified, invalid-CM-settings, reconfiguration-CFN-not-elapsed, number-of-DL-codes-not-supported, dedicated-transport-channel-type-not-supported, dl-shared-channel-type-not-supported, ul-shared-channel-type-not-supported, common-transport-channel-type-not-supported, ul-spreading-factor-not-supported, dl-spreading-factor-not-supported, cm-not-supported, transaction-not-supported-by-destination-node-b, rl-already-activated-or-alocated, . . . , number-of-UL-codes-not-supported, cell-reserved-for-operator-use, dpc-mode-change-not-supported, information-temporarily-not-available, information-provision-not-supported-for-the-object, power-balancing-status-not-compatible, delayed-activation-not-supported, rl-timing-adjustment-not-supported,

```
ETSI TS 125 423 V6.11.0 (2006-09)
```

CauseTransport ::= ENUMERATED {
 transport-resource-unavailable,
 unspecified,
 ...
}

CellCapabilityContainer-FDD ::= BIT STRING (SIZE (32))

- -- First bit: Flexible Hard Split Support Indicator
- -- Second bit: Delayed Activation Support Indicator
- -- Third bit: HS-DSCH Support Indicator
- -- Fourth bit: DSCH Support Indicator
- -- Fifth bit: F-DPCH Support Indicator
- -- sixth bit: E-DCH Support Indicator
- -- Seventh bit: E-DCH TTI2ms Support Indicator
- -- Eighth bit: E-DCH 2sf2and2sf4 and all inferior SFs Support Indicator
- -- Ninth bit: E-DCH 2sf2 and all inferior SFs Support Indicator
- -- Tenth bit: E-DCH 2sf4 and all inferior SFs Support Indicator
- -- Eleventh bit: E-DCH sf4 and all inferior SFs Support Indicator
- -- Twelveth bit: E-DCH sf8 and all inferior SFs Support Indicator
- -- Thirteenth bit: E-DCH HARQ IR Combining Support Indicator
- -- Fourteenth bit: E-DCH HARQ Chase Combining Support Indicator
- -- Note that undefined bits are considered as a spare bit and spare bits shall be set to 0 by the transmitter and shall be ignored by the receiver.

531

CellCapabilityContainer-TDD ::= BIT STRING (SIZE (32))

- -- First bit: Delayed Activation Support Indicator
- -- Second bit: HS-DSCH Support Indicator
- -- Third bit: DSCH Support Indicator
- -- Note that undefined bits are considered as a spare bit and spare bits shall be set to 0 by the transmitter and shall be ignored by the receiver.

CellCapabilityContainer-TDD-LCR ::= BIT STRING (SIZE (32))

- -- First bit: Delayed Activation Support Indicator
- -- Second bit: HS-DSCH Support Indicator
- -- Third bit: DSCH Support Indicator
- -- Note that undefined bits are considered as a spare bit and spare bits shall be set to 0 by the transmitter and shall be ignored by the receiver.

```
C-ID ::= INTEGER (0..65535)
```

CCTrCH-ID ::= INTEGER (0..15)

```
}
```

```
CellIndividualOffset ::= INTEGER (-20..20)
```

CellParameterID ::= INTEGER (0..127,...)

CellPortionID ::= INTEGER (0..63,...)

```
CFN ::= INTEGER (0..255)
```

```
CGI ::= SEQUENCE {
```

```
lai
                SEQUENCE {
        pLMN-Identity PLMN-Identity,
        1AC
                        LAC,
                                 ProtocolExtensionContainer { {LAI-ExtIEs} } OPTIONAL,
        iE-Extensions
        . . .
    },
    сI
                    CI,
                            ProtocolExtensionContainer { {CGI-ExtIEs} } OPTIONAL
    iE-Extensions
}
LAI-EXTIES RNSAP-PROTOCOL-EXTENSION ::= {
    . . .
}
CGI-ExtIEs RNSAP-PROTOCOL-EXTENSION ::= {
    . . .
}
ChannelCodingType ::= ENUMERATED {
    no-codingTDD,
    convolutional-coding,
    turbo-coding,
    . . .
}
ChipOffset
                       ::= INTEGER (0..38399)
CI
                    ::= OCTET STRING (SIZE (2))
ClosedLoopModel-SupportIndicator
                                     ::= ENUMERATED {
    closedLoop-Model-Supported,
    closedLoop-Model-not-Supported
}
Closedlooptimingadjustmentmode ::= ENUMERATED {
    adj-1-slot,
    adj-2-slot,
    . . .
}
CodingRate ::= ENUMERATED {
    half,
    third,
    . . .
}
CommonMeasurementAccuracy ::= CHOICE {
    tUTRANGPSMeasurementAccuracyClass
                                             TUTRANGPSAccuracyClass,
    . . .
}
CommonMeasurementType ::= ENUMERATED {
    uTRAN-GPS-timing-of-cell-frames-for-UE-Positioning,
```

```
sFN-SFN-observerd-time-difference,
    load.
    transmitted-carrier-power.
    received-total-wide-band-power,
    uplink-timeslot-iscp,
    . . . ,
    rT-load,
    nRT-load-Information,
    upPTSInterference
-- For measurements on the Iur-q interface, only load, RT Load and NRT Load information are requested.
CommonMeasurementValue ::= CHOICE {
    tUTRANGPSMeasurementValueInformation
                                            TUTRANGPSMeasurementValueInformation,
    sFNSFNMeasurementValueInformation
                                            SFNSFNMeasurementValueInformation,
    loadValue
                                        LoadValue,
    transmittedCarrierPowerValue
                                        INTEGER(0..100),
    receivedTotalWideBandPowerValue
                                        INTEGER(0..621),
    uplinkTimeslotISCPValue
                                        UL-TimeslotISCP,
    . . . .
    extension-CommonMeasurementValue
                                        Extension-CommonMeasurementValue
Extension-CommonMeasurementValue
                                     ::= ProtocolIE-Single-Container {{ Extension-CommonMeasurementValueIE }}
Extension-CommonMeasurementValueIE RNSAP-PROTOCOL-IES ::= {
      ID id-RTLoadValue CRITICALITY ignore TYPE RTLoadValue
                                                                 PRESENCE mandatory }
      ID id-NRTLoadInformationValue CRITICALITY ignore TYPE NRTLoadInformationValue
                                                                                          PRESENCE mandatory } |
     ID id-UpPTSInterferenceValue
                                        CRITICALITY reject TYPE
                                                                     UpPTSInterferenceValue
                                                                                                  PRESENCE mandatory }
}
-- For measurements on the Iur-g interface, only load, RT Load and NRT Load values are reported.
CommonMeasurementValueInformation ::= CHOICE {
    measurementAvailable
                                CommonMeasurementAvailable,
    measurementnotAvailable
                                NULL
}
CommonMeasurementAvailable::= SEQUENCE {
    commonMeasurementValue
                                CommonMeasurementValue,
                                     ProtocolExtensionContainer { { CommonMeasurementAvailableItem-ExtIEs } }
    iE-Extensions
                                                                                                                   OPTIONAL,
    . . .
CommonMeasurementAvailableItem-ExtIEs RNSAP-PROTOCOL-EXTENSION ::= {
    . . .
}
CongestionCause ::= ENUMERATED
    uTRAN-dynamic-resources,
    uTRAN-semistatic-resources,
    . . .
```

```
CommonTransportChannelResourcesInitialisationNotRequired ::= ENUMERATED {
    not-Required
}
CorrespondingCells ::= SEQUENCE (SIZE (1..maxNrOfCellsPerFreg)) OF C-ID
CoverageIndicator ::= ENUMERATED {
    overlap,
    covers,
    containedIn,
    . . .
}
CRC-Size
                        ::= ENUMERATED {
    v0.
    v8,
    v12,
    v16,
    v24,
    . . .
CriticalityDiagnostics ::= SEQUENCE {
    procedureID
                                ProcedureID
                                                     OPTIONAL,
    triggeringMessage
                                TriggeringMessage
                                                         OPTIONAL,
    procedureCriticality
                                Criticality
                                                         OPTIONAL,
    transactionID
                                TransactionID
                                                         OPTIONAL,
    iEsCriticalityDiagnostics
                                     CriticalityDiagnostics-IE-List OPTIONAL,
    iE-Extensions
                                ProtocolExtensionContainer { {CriticalityDiagnostics-ExtIEs } } OPTIONAL,
    . . .
CriticalityDiagnostics-ExtIEs RNSAP-PROTOCOL-EXTENSION ::= {
    . . .
}
CriticalityDiagnostics-IE-List ::= SEQUENCE (SIZE (1..maxNrOfErrors)) OF
    SEQUENCE {
        iECriticality
                                Criticality,
        iE-ID
                                ProtocolIE-ID,
        repetitionNumber
                                RepetitionNumber0
                                                         OPTIONAL,
        iE-Extensions
                                ProtocolExtensionContainer { { CriticalityDiagnostics-IE-List-ExtIEs } } OPTIONAL,
        . . .
    J
CriticalityDiagnostics-IE-List-ExtIEs RNSAP-PROTOCOL-EXTENSION ::= {
    ID id-MessageStructure
                                CRITICALITY ignore
                                                         EXTENSION MessageStructure
                                                                                          PRESENCE optional }
    ID id-TypeOfError
                                CRITICALITY ignore
                                                         EXTENSION TypeOfError
                                                                                          PRESENCE mandatory },
    . . .
}
MessageStructure ::= SEQUENCE (SIZE (1..maxNrOfLevels)) OF
    SEQUENCE {
```

```
iE-ID
                                ProtocolIE-ID,
        repetitionNumber
                                RepetitionNumber1
                                                         OPTIONAL.
                                ProtocolExtensionContainer { {MessageStructure-ExtIEs} } OPTIONAL,
        iE-Extensions
        . . .
    }
MessageStructure-ExtIEs RNSAP-PROTOCOL-EXTENSION ::= {
    . . .
}
CN-CS-DomainIdentifier ::= SEQUENCE {
    pLMN-Identity
                        PLMN-Identity,
    1AC
                        LAC,
    iE-Extensions
                        ProtocolExtensionContainer { {CN-CS-DomainIdentifier-ExtIEs } } OPTIONAL
}
CN-CS-DomainIdentifier-ExtIEs RNSAP-PROTOCOL-EXTENSION ::= {
    . . .
}
CN-PS-DomainIdentifier ::= SEQUENCE {
                       PLMN-Identity,
    pLMN-Identity
    lac
                        LAC,
    rAC
                        RAC,
    iE-Extensions
                        ProtocolExtensionContainer { {CN-PS-DomainIdentifier-ExtIEs } } OPTIONAL
}
CN-PS-DomainIdentifier-ExtIEs RNSAP-PROTOCOL-EXTENSION ::= {
    . . .
}
CNDomainType
                ::= ENUMERATED {
    cs-domain,
    ps-domain,
    dont-care,
    . . .
}
-- See in [16]
CQI-Feedback-Cycle ::= ENUMERATED {v0, v2, v4, v8, v10, v20, v40, v80, v160,...}
CQI-Power-Offset ::= INTEGER (0..8,...)
-- According to mapping in ref. [21] subclause 4.2.1
CQI-RepetitionFactor ::= INTEGER (1..4,...)
-- Step: 1
C-RNTI
                        ::= INTEGER (0..65535)
-- D
DATA-ID ::= INTEGER (0..3)
```

```
DCH-FDD-Information
                        ::= SEQUENCE (SIZE (1..maxNrOfDCHs)) OF DCH-FDD-InformationItem
DCH-FDD-InformationItem ::= SEQUENCE {
    payloadCRC-PresenceIndicator
                                        PayloadCRC-PresenceIndicator,
    ul-FP-Mode
                                        UL-FP-Mode,
    toAWS
                                        TOAWS,
    toAWE
                                        TOAWE,
    dCH-SpecificInformationList
                                        DCH-Specific-FDD-InformationList,
                                        ProtocolExtensionContainer { {DCH-FDD-InformationItem-ExtIEs} } OPTIONAL,
    iE-Extensions
    . . .
DCH-FDD-InformationItem-ExtIEs RNSAP-PROTOCOL-EXTENSION ::= {
    { ID id-TnlOos
                                                                                             optional },
                            CRITICALITY
                                            ignore
                                                         EXTENSION
                                                                     Tnl0os
                                                                                 PRESENCE
    . . .
}
DCH-Specific-FDD-InformationList ::= SEOUENCE (SIZE (1..maxNrOfDCHs)) OF DCH-Specific-FDD-Item
DCH-Specific-FDD-Item ::= SEQUENCE {
    dCH-ID
                                        DCH-ID,
    trCH-SrcStatisticsDescr
                                        TrCH-SrcStatisticsDescr,
    ul-transportFormatSet
                                        TransportFormatSet,
    dl-transportFormatSet
                                        TransportFormatSet,
    ul-BLER
                                        BLER,
    dl-BLER
                                        BLER,
    allocationRetentionPriority
                                        AllocationRetentionPriority,
    frameHandlingPriority
                                        FrameHandlingPriority,
    qE-Selector
                                        OE-Selector,
    dRACControl
                                        DRACControl,
    iE-Extensions
                                        ProtocolExtensionContainer { {DCH-FDD-SpecificItem-ExtIEs } } OPTIONAL,
    . . .
}
DCH-FDD-SpecificItem-ExtIEs RNSAP-PROTOCOL-EXTENSION ::= {
     ID id-Guaranteed-Rate-Information
                                            CRITICALITY ignore EXTENSION Guaranteed-Rate-Information
                                                                                                            PRESENCE optional }
      ID id-TrafficClass
                                            CRITICALITY ignore EXTENSION TrafficClass PRESENCE mandatory}
     ID id-Unidirectional-DCH-Indicator
                                            CRITICALITY reject EXTENSION Unidirectional-DCH-Indicator
                                                                                                            PRESENCE optional },
    . . .
}
DCH-Indicator-For-E-DCH-HSDPA-Operation ::= ENUMERATED {
    dch-not-present
DCH-ID
                        ::= INTEGER (0..255)
DCH-InformationResponse ::= SEQUENCE (SIZE (1..maxNrOfDCHs)) OF DCH-InformationResponseItem
DCH-InformationResponseItem ::= SEQUENCE {
    dCH-ID
                                DCH-ID,
    bindingID
                                BindingID
                                                         OPTIONAL,
    transportLayerAddress
                                TransportLayerAddress
                                                        OPTIONAL,
```

```
ProtocolExtensionContainer { {DCH-InformationResponseItem-ExtIEs} } OPTIONAL,
    iE-Extensions
    . . .
DCH-InformationResponseItem-ExtIEs RNSAP-PROTOCOL-EXTENSION ::= {
    { ID id-Allowed-Rate-Information
                                            CRITICALITY ignore EXTENSION Allowed-Rate-Information
                                                                                                         PRESENCE optional },
    . . .
}
                        ::= SEQUENCE (SIZE (1..maxNrOfDCHs)) OF DCH-TDD-InformationItem
DCH-TDD-Information
DCH-TDD-InformationItem ::= SEQUENCE {
    payloadCRC-PresenceIndicator
                                        PayloadCRC-PresenceIndicator,
    ul-FP-Mode
                                        UL-FP-Mode.
    toAWS
                                        TOAWS,
    toAWE
                                        TOAWE,
    dCH-SpecificInformationList
                                        DCH-Specific-TDD-InformationList,
                                        ProtocolExtensionContainer { {DCH-TDD-InformationItem-ExtIEs} } OPTIONAL,
    iE-Extensions
    . . .
DCH-TDD-InformationItem-ExtIEs RNSAP-PROTOCOL-EXTENSION ::= {
    { ID id-TnlQos
                                        CRITICALITY
                                                         ignore
                                                                     EXTENSION
                                                                                 TnlQos
                                                                                              PRESENCE
                                                                                                         optional },
    . . .
}
DCH-Specific-TDD-InformationList ::= SEOUENCE (SIZE (1..maxNrOfDCHs)) OF DCH-Specific-TDD-Item
DCH-Specific-TDD-Item ::= SEQUENCE {
    dCH-ID
                                        DCH-ID,
    ul-cCTrCH-ID
                                        CCTrCH-ID, -- UL CCTrCH in which the DCH is mapped
    dl-cCTrCH-ID
                                        CCTrCH-ID, -- DL CCTrCH in which the DCH is mapped
    trCH-SrcStatisticsDescr
                                        TrCH-SrcStatisticsDescr,
    ul-transportFormatSet
                                        TransportFormatSet,
    dl-transportFormatSet
                                        TransportFormatSet,
    ul-BLER
                                        BLER,
    dl-BLER
                                        BLER,
    allocationRetentionPriority
                                        AllocationRetentionPriority,
    frameHandlingPriority
                                        FrameHandlingPriority,
    qE-Selector
                                        OE-Selector
                                                             OPTIONAL,
    -- This IE shall be present if DCH is part of set of Co-ordinated DCHs
                                        ProtocolExtensionContainer { {DCH-Specific-TDD-Item-ExtIEs} } OPTIONAL,
    iE-Extensions
    . . .
}
DCH-Specific-TDD-Item-ExtIEs RNSAP-PROTOCOL-EXTENSION ::= {
      ID id-Guaranteed-Rate-Information
                                            CRITICALITY ignore EXTENSION Guaranteed-Rate-Information
                                                                                                            PRESENCE optional }
      ID id-TrafficClass
                                            CRITICALITY ignore EXTENSION TrafficClass PRESENCE mandatory }
     ID id-Unidirectional-DCH-Indicator
                                            CRITICALITY reject EXTENSION Unidirectional-DCH-Indicator
                                                                                                            PRESENCE optional },
    . . .
}
DedicatedMeasurementType ::= ENUMERATED {
    sir,
```

```
sir-error,
    transmitted-code-power,
    rSCP.
    rx-timing-deviation,
    round-trip-time,
    . . . ,
    rx-timing-deviation-LCR,
    angle-Of-Arrival-LCR,
    hs-sich-quality
DedicatedMeasurementValue ::= CHOICE {
    sIR-Value
                        SIR-Value,
    sIR-ErrorValue
                            SIR-Error-Value,
    transmittedCodePowerValue Transmitted-Code-Power-Value,
    rSCP
                       RSCP-Value, -- TDD only
    rxTimingDeviationValue Rx-Timing-Deviation-Value, -- 3.84Mcps TDD only
    roundTripTime
                       Round-Trip-Time-Value, -- FDD only
    . . . ,
    extension-DedicatedMeasurementValue
                                            Extension-DedicatedMeasurementValue
Extension-DedicatedMeasurementValue ::= ProtocolIE-Single-Container {{ Extension-DedicatedMeasurementValueIE }}
Extension-DedicatedMeasurementValueIE RNSAP-PROTOCOL-IES ::= {
      ID id-Rx-Timing-Deviation-Value-LCR CRITICALITY reject TYPE Rx-Timing-Deviation-Value-LCR PRESENCE mandatory }
      ID id-Angle-Of-Arrival-Value-LCR
                                            CRITICALITY reject TYPE Angle-Of-Arrival-Value-LCR PRESENCE mandatory }
    { ID id-HS-SICH-Reception-Quality
                                            CRITICALITY reject TYPE HS-SICH-Reception-Ouality-Value PRESENCE mandatory },
    . . .
}
DedicatedMeasurementValueInformation ::= CHOICE {
    measurementAvailable
                                DedicatedMeasurementAvailable,
                                DedicatedMeasurementnotAvailable
    measurementnotAvailable
}
DedicatedMeasurementAvailable::= SEQUENCE {
    dedicatedmeasurementValue
                                    DedicatedMeasurementValue,
                                    CFN
    CFN
                                                            OPTIONAL,
                                    ProtocolExtensionContainer { { DedicatedMeasurementAvailableItem-ExtIEs} }
    ie-Extensions
                                                                                                                    OPTIONAL,
    . . .
DedicatedMeasurementAvailableItem-ExtIEs RNSAP-PROTOCOL-EXTENSION ::= {
    . . .
DedicatedMeasurementnotAvailable ::= NULL
DelayedActivation ::= CHOICE {
    cfn
                            CFN,
    separate-indication
                            NULL
```

```
DelayedActivationUpdate ::= CHOICE {
    activate
                    Activate-Info,
    deactivate
                    Deactivate-Info
}
Activate-Info ::= SEQUENCE {
    activation-type
                            Execution-Type,
    initial-dl-tx-power
                            DL-Power,
    firstRLS-Indicator
                            FirstRLS-Indicator
                                                                                          OPTIONAL, --FDD Only
                            PropagationDelay
                                                                                          OPTIONAL, --FDD Only
    propagation-delay
    iE-Extensions
                            ProtocolExtensionContainer { { Activate-Info-ExtIEs} }
                                                                                          OPTIONAL,
    . . .
ι
Activate-Info-ExtIEs RNSAP-PROTOCOL-EXTENSION ::= {
    . . .
}
Deactivate-Info ::= SEQUENCE {
    deactivation-type
                            Execution-Type,
    iE-Extensions
                            ProtocolExtensionContainer { { Deactivate-Info-ExtIEs } }
                                                                                              OPTIONAL,
    . . .
}
Deactivate-Info-ExtIEs RNSAP-PROTOCOL-EXTENSION ::= {
    . . .
}
Execution-Type ::= CHOICE {
    synchronised
                    CFN,
    unsynchronised NULL
}
DeltaSIR
                       ::= INTEGER (0..30)
-- Step 0.1 dB, Range 0..3 dB.
DGPSCorrections ::= SEQUENCE {
    gPSTOW
                                             GPSTOW,
                                             GPS-Status-Health,
    gPS-Status-Health
    satellite-DGPSCorrections-Information
                                             SEQUENCE (SIZE (1..maxNoSat)) OF
        SEQUENCE {
            sAT-ID
                                                 SAT-ID,
                                                 BIT STRING (SIZE (8)),
            iode-dgps
            uDRE
                                                 UDRE,
            pRC
                                                 PRC,
            range-Correction-Rate
                                                 Range-Correction-Rate,
                                                 ProtocolExtensionContainer { { Satellite-DGPSCorrections-Information-ExtIEs } }
            iE-Extensions
                                                                                                                                     OPTIONAL,
            . . .
        },
    iE-Extensions
                                     ProtocolExtensionContainer { { DGPSCorrections-ExtIEs } }
                                                                                                    OPTIONAL,
    . . .
```

```
}
Satellite-DGPSCorrections-Information-ExtIEs RNSAP-PROTOCOL-EXTENSION ::= {
            . . .
}
DGPSCorrections-Extles RNSAP-PROTOCOL-EXTENSION ::= {
            . . .
}
DGPSThreshold ::= SEQUENCE {
            pRCDeviation PRCDeviation,
           iE-Extensions
                                                                      ProtocolExtensionContainer { { DGPSThreshold-ExtIEs } }
                                                                                                                                                                                                                                                               OPTIONAL,
            . . .
}
DGPSThreshold-ExtIEs RNSAP-PROTOCOL-EXTENSION ::= {
             . . .
}
DiscardTimer ::= ENUMERATED
{v20,v40,v60,v80,v100,v120,v140,v160,v180,v200,v250,v300,v400,v500,v750,v1000,v1250,v1500,v1750,v2000,v2500,v3000,v3500,v4000,v4500,v5000,v7500,v7500,v1200,v1200,v1200,v1200,v1200,v1200,v1200,v1200,v1200,v1200,v1200,v1200,v1200,v1200,v1200,v1200,v1200,v1200,v1200,v1200,v1200,v1200,v1200,v1200,v1200,v1200,v1200,v1200,v1200,v1200,v1200,v1200,v1200,v1200,v1200,v1200,v1200,v1200,v1200,v1200,v1200,v1200,v1200,v1200,v1200,v1200,v1200,v1200,v1200,v1200,v1200,v1200,v1200,v1200,v1200,v1200,v1200,v1200,v1200,v1200,v1200,v1200,v1200,v1200,v1200,v1200,v1200,v1200,v1200,v1200,v1200,v1200,v1200,v1200,v1200,v1200,v1200,v1200,v1200,v1200,v1200,v1200,v1200,v1200,v1200,v1200,v1200,v1200,v1200,v1200,v1200,v1200,v1200,v1200,v1200,v1200,v1200,v1200,v1200,v1200,v1200,v1200,v1200,v1200,v1200,v1200,v1200,v1200,v1200,v1200,v1200,v1200,v1200,v1200,v1200,v1200,v1200,v1200,v1200,v1200,v1200,v1200,v1200,v1200,v1200,v1200,v1200,v1200,v1200,v1200,v1200,v1200,v1200,v1200,v1200,v1200,v1200,v1200,v1200,v1200,v1200,v1200,v1200,v1200,v1200,v1200,v1200,v1200,v1200,v1200,v1200,v1200,v1200,v1200,v1200,v1200,v1200,v1200,v1200,v1200,v1200,v1200,v1200,v1200,v1200,v1200,v1200,v1200,v1200,v1200,v1200,v1200,v1200,v1200,v1200,v1200,v1200,v1200,v1200,v1200,v1200,v1200,v1200,v1200,v1200,v1200,v1200,v1200,v1200,v1200,v1200,v1200,v1200,v1200,v1200,v1200,v1200,v1200,v1200,v1200,v1200,v1200,v1200,v1200,v1200,v1200,v1200,v1200,v1200,v1200,v1200,v1200,v1200,v1200,v1200,v1200,v1200,v1200,v1200,v1200,v1200,v1200,v1200,v1200,v1200,v1200,v1200,v1200,v1200,v1200,v1200,v1200,v1200,v1200,v1200,v1200,v1200,v1200,v1200,v1200,v1200,v1200,v1200,v1200,v1200,v1200,v1200,v1200,v1200,v1200,v1200,v1200,v1200,v1200,v1200,v1200,v1200,v1200,v1200,v1200,v1200,v1200,v1200,v1200,v1200,v1200,v1200,v1200,v1200,v1200,v1200,v1200,v1200,v1200,v1200,v1200,v1200,v1200,v1200,v1200,v1200,v1200,v1200,v1200,v1200,v1200,v1200,v1200,v1200,v1200,v1200,v1200,v1200,v1200,v1200,v1200,v1200,v1200,v1200,v1200,v1200,v1200,v1200,v1200,v1200,v1200,v1200,v1200,v1200,v1200,v1200,v1200,v1200,v1200,v1200,v1200,
  . . .
}
DiversityControlField
                                                                                                ::= ENUMERATED {
           may,
            must,
            must-not
}
DiversityMode
                                                                               ::= ENUMERATED {
           none,
            sTTD,
            closedLoopMode1,
            not-used-closedLoopMode2,
            . . .
}
DL-DPCH-SlotFormat
                                                                                ::= INTEGER (0..16,...)
DL-DPCH-TimingAdjustment ::= ENUMERATED {
            timing-advance,
            timing-delay
}
DL-Power
                                                                        ::= INTEGER (-350..150)
-- Value = DL-Power / 10
-- Unit dB, Range -35dB .. +15dB, Step 0.1dB
DL-PowerBalancing-Information ::= SEQUENCE {
```

```
powerAdjustmentType
                                        PowerAdjustmentType,
    dLReferencePower
                                        DL-Power
                                                        OPTIONAL,
    -- This IE shall be present if Power Adjustment Type IE equals to 'Common'
    dLReferencePowerList
                                DL-ReferencePowerInformationList
                                                                         OPTIONAL,
    -- This IE shall be present if Power Adjustment Type IE equals to 'Individual'
    maxAdjustmentStep
                                        MaxAdjustmentStep
                                                                OPTIONAL,
    -- This IE shall be present if Power Adjustment Type IE equals to 'Common' or 'Individual'
    adjustmentPeriod
                                        AdjustmentPeriod
                                                                OPTIONAL,
    -- This IE shall be present if Power Adjustment Type IE equals to 'Common' or 'Individual'
    adjustmentRatio
                                        ScaledAdjustmentRatio OPTIONAL,
    -- This IE shall be present if Power Adjustment Type IE equals to 'Common' or 'Individual'
                                        ProtocolExtensionContainer { { DL-PowerBalancing-Information-ExtlEs } } OPTIONAL,
    iE-Extensions
    . . .
DL-PowerBalancing-Information-ExtIEs RNSAP-PROTOCOL-EXTENSION ::= {
    . . .
DL-ReferencePowerInformationList
                                        ::= SEQUENCE (SIZE (1..maxNrOfRLs)) OF DL-ReferencePowerInformationItem
DL-ReferencePowerInformationItem ::= SEQUENCE {
   rL-TD
                                RL-ID,
    dl-Reference-Power
                                DL-Power,
                                ProtocolExtensionContainer { {DL-ReferencePowerInformationItem-ExtIEs } } OPTIONAL.
    iE-Extensions
    . . .
}
DL-ReferencePowerInformationItem-ExtIEs RNSAP-PROTOCOL-EXTENSION ::= {
    . . .
DL-PowerBalancing-ActivationIndicator := ENUMERATED {
    dL-PowerBalancing-Activated
}
DL-PowerBalancing-UpdatedIndicator ::= ENUMERATED {
    dL-PowerBalancing-Updated
DL-ReferencePowerInformation
                              ::= SEOUENCE {
    common-DL-ReferencePowerInformation
                                                DL-Power
                                                                 OPTIONAL,
    individual-DL-ReferencePowerInformation
                                                DL-ReferencePowerInformationList
                                                                                         OPTIONAL,
                                                ProtocolExtensionContainer { { DL-ReferencePowerInformation-ExtIEs } } OPTIONAL,
    iE-Extensions
    . . .
DL-ReferencePowerInformation-ExtIEs RNSAP-PROTOCOL-EXTENSION ::= {
    . . .
D-RNTI
                        ::= INTEGER (0..1048575)
D-RNTI-ReleaseIndication ::= ENUMERATED {
```

```
release-D-RNTI,
   not-release-D-RNTI
}
DL-ScramblingCode
                            ::= INTEGER (0..15)
DL-FrameType ::= ENUMERATED {
    typeA,
    typeB,
    . . .
}
DL-Timeslot-Information ::= SEQUENCE ( SIZE (1..maxNrOfTS)) OF DL-Timeslot-InformationItem
DL-Timeslot-InformationItem ::= SEQUENCE {
    timeSlot
                                    TimeSlot,
   midambleShiftAndBurstType
                                    MidambleShiftAndBurstType,
    tFCI-Presence
                                    TFCI-Presence,
    dL-Code-Information
                                    TDD-DL-Code-Information,
    iE-Extensions
                                    ProtocolExtensionContainer { {DL-Timeslot-InformationItem-ExtIEs } OPTIONAL,
    . . .
}
DL-Timeslot-InformationItem-ExtIEs RNSAP-PROTOCOL-EXTENSION ::= {
    . . .
}
DL-TimeslotLCR-Information ::= SEQUENCE (SIZE (1.. maxNrOfDLTsLCR)) OF DL-TimeslotLCR-InformationItem
DL-TimeslotLCR-InformationItem ::= SEQUENCE {
    timeSlotLCR
                                            TimeSlotLCR,
    midambleShiftLCR
                                            MidambleShiftLCR,
    tFCI-Presence
                                            TFCI-Presence,
    dL-Code-LCR-Information
                                        TDD-DL-Code-LCR-Information,
   iE-Extensions
                                            ProtocolExtensionContainer { { DL-TimeslotLCR-InformationItem-ExtIEs } }
                                                                                                                        OPTIONAL,
    . . .
}
DL-TimeslotLCR-InformationItem-ExtIEs RNSAP-PROTOCOL-EXTENSION ::= {
    { ID id-Maximum-DL-Power-TimeslotLCR-InformationItem
                                                          CRITICALITY iqnore
                                                                                  EXTENSION DL-Power
                                                                                                                        PRESENCE optional }
    -- Applicable to 1.28Mcps TDD only
                                                                                                                        PRESENCE optional },
    { ID id-Minimum-DL-Power-TimeslotLCR-InformationItem
                                                            CRITICALITY ignore
                                                                                  EXTENSION DL-Power
    -- Applicable to 1.28Mcps TDD only
    . . .
}
DL-TimeSlot-ISCP-Info ::= SEQUENCE (SIZE (1..maxNrOfDLTs)) OF DL-TimeSlot-ISCP-InfoItem
DL-TimeSlot-ISCP-InfoItem ::= SEQUENCE {
    timeSlot
                                TimeSlot,
    dL-TimeslotISCP
                                DL-TimeslotISCP,
   iE-Extensions
                                ProtocolExtensionContainer { { DL-TimeSlot-ISCP-InfoItem-ExtIEs } } OPTIONAL,
    . . .
```

```
DL-TimeSlot-ISCP-InfoItem-ExtIEs RNSAP-PROTOCOL-EXTENSION ::= {
    . . .
}
DL-TimeSlot-ISCP-LCR-Information ::= SEQUENCE (SIZE (1..maxNrOfDLTsLCR)) OF DL-TimeSlot-ISCP-LCR-InfoItem
DL-TimeSlot-ISCP-LCR-InfoItem ::= SEQUENCE {
    timeSlotLCR
                                   TimeSlotLCR,
    dL-TimeslotISCP
                                    DL-TimeslotISCP,
    iE-Extensions
                                    ProtocolExtensionContainer { { DL-TimeSlot-ISCP-LCR-InfoItem-ExtIEs } }
                                                                                                              OPTIONAL,
    . . .
 ι
DL-TimeSlot-ISCP-LCR-InfoItem-ExtIEs RNSAP-PROTOCOL-EXTENSION ::= {
    . . .
}
DL-TimeslotISCP
                      ::= INTEGER (0..91)
-- According to mapping in [24]
Downlink-Compressed-Mode-Method
                                   ::= ENUMERATED {
    not-Used-puncturing,
    sFdiv2.
   higher-layer-scheduling,
    . . .
}
DPC-Mode ::= ENUMERATED {
   mode0,
    model,
   . . .
}
DPC-Mode-Change-SupportIndicator ::= ENUMERATED {
   dPC-ModeChangeSupported
}
DPCH-ID
                       ::= INTEGER (0..239)
DPCHConstantValue ::= INTEGER (-10..10)
-- Unit dB, Step 1dB
DRACControl ::= ENUMERATED {
   not-Used-requested,
   not-requested
}
DRXCycleLengthCoefficient
                                       ::= INTEGER (3..9)
-- See in [16]
DSCH-RNTI ::= INTEGER (0..65535)
DSCH-FlowControlInformation ::= SEQUENCE (SIZE(1..16)) OF DSCH-FlowControlItem
```

```
DSCH-FlowControlItem ::= SEQUENCE {
    dSCH-SchedulingPriority
                                        SchedulingPriorityIndicator,
   mAC-c-sh-SDU-Lengths
                                        MAC-c-sh-SDU-LengthList,
   iE-Extensions
                                        ProtocolExtensionContainer { {DSCH-FlowControlItem-ExtIEs } } OPTIONAL,
    . . .
DSCH-FlowControlItem-ExtIEs RNSAP-PROTOCOL-EXTENSION ::= {
    { ID id-DSCH-InitialWindowSize CRITICALITY ignore EXTENSION DSCH-InitialWindowSize PRESENCE optional },
    . . .
}
DSCH-ID
                        ::= INTEGER (0...255)
DSCH-InitialWindowSize
                                ::= INTEGER (1...255)
-- Number of MAC-c/sh SDUs.
-- 255 = Unlimited number of MAC-c/sh SDUs
DSCH-TDD-Information ::= SEQUENCE (SIZE (1..maxNoOfDSCHs)) OF DSCH-TDD-InformationItem
DSCH-TDD-InformationItem ::= SEQUENCE {
    dSCH-TD
                                        DSCH-ID,
    dl-ccTrCHID
                                        CCTrCH-ID, -- DL CCTrCH in which the DSCH is mapped
    trChSourceStatisticsDescriptor
                                        TrCH-SrcStatisticsDescr,
    transportFormatSet
                                        TransportFormatSet,
    allocationRetentionPriority
                                        AllocationRetentionPriority,
    schedulingPriorityIndicator
                                        SchedulingPriorityIndicator,
    bler
                                        BLER,
                                        ProtocolExtensionContainer { {DSCH-TDD-InformationItem-ExtIEs} } OPTIONAL,
    iE-Extensions
    . . .
DSCH-TDD-InformationItem-ExtIEs RNSAP-PROTOCOL-EXTENSION ::= {
    { ID id-TrafficClass
                                            CRITICALITY ignore EXTENSION TrafficClass
                                                                                             PRESENCE mandatory }
    { ID id-BindingID
                                            CRITICALITY ignore EXTENSION BindingID PRESENCE
                                                                                                                     optional }
    -- Shall be ignored if bearer establishment with ALCAP.
    { ID id-TransportLayerAddress
                                            CRITICALITY ignore EXTENSION TransportLayerAddress
                                                                                                                  optional },
                                                                                                      PRESENCE
    -- Shall be ignored if bearer establishment with ALCAP.
    . . .
}
DsField ::= BIT STRING (SIZE (8))
-- E
EDCH-DDI-Value ::= INTEGER (0..62)
EDCH-FDD-DL-ControlChannelInformation ::= SEQUENCE {
    eAGCH-ERGCH-EHICH-FDD-ScramblingCode
                                                        DL-ScramblingCode
                                                                                             OPTIONAL,
                                                         FDD-DL-ChannelisationCodeNumber
    eAGCH-ChannelisationCode
                                                                                             OPTIONAL,
    primary-e-RNTI
                                                        E-RNTI
                                                                                             OPTIONAL,
    secondary-e-RNTI
                                                        E-RNTI
                                                                                             OPTIONAL,
    eRGCH-EHICH-ChannelisationCode
                                                        FDD-DL-ChannelisationCodeNumber,
```

```
eRGCH-SignatureSequence
                                                          ERGCH-SignatureSequence
                                                                                              OPTIONAL,
    eHICH-SignatureSequence
                                                         EHICH-SignatureSequence
                                                                                              OPTIONAL,
    serving-Grant-Value
                                                         E-Serving-Grant-Value
                                                                                              OPTIONAL.
    primary-Secondary-Grant-Selector
                                                         E-Primary-Secondary-Grant-Selector OPTIONAL,
    e-RGCH-Release-Indicator
                                                         E-RGCH-Release-Indicator
                                                                                              OPTIONAL.
    iE-Extensions
                                                         ProtocolExtensionContainer { { EDCH-FDD-DL-ControlChannelInformation-ExtIEs } }
    OPTIONAL,
    . . .
EDCH-FDD-DL-ControlChannelInformation-ExtIEs RNSAP-PROTOCOL-EXTENSION ::= {
    . . .
}
EDCH-FDD-Information ::= SEQUENCE {
    eDCH-MACdFlows-Information
                                                     EDCH-MACdFlows-Information,
    hARO-Process-Allocation-Scheduled-2ms-EDCH
                                                     HARO-Process-Allocation-2ms-EDCH
                                                                                                                             OPTIONAL,
    e-DCH-Maximum-Bitrate
                                                     E-DCH-Maximum-Bitrate
                                                                                                                             OPTIONAL,
    e-DCH-Processing-Overload-Level
                                                     E-DCH-Processing-Overload-Level
                                                                                                                             OPTIONAL,
    e-DCH-Reference-Power-Offset
                                                     E-DCH-Reference-Power-Offset
                                                                                                                            OPTIONAL,
    iE-Extensions
                                                     ProtocolExtensionContainer { { EDCH-FDD-Information-ExtIEs } }
                                                                                                                            OPTIONAL,
    . . .
EDCH-FDD-Information-Extles RNSAP-PROTOCOL-EXTENSION ::= {
    . . .
}
EDCH-FDD-InformationResponse ::= SEQUENCE {
    eDCH-MACdFlow-Specific-InformationResponse
                                                              EDCH-MACdFlow-Specific-InformationResponse,
    hARO-Process-Allocation-Scheduled-2ms-EDCH
                                                             HARO-Process-Allocation-2ms-EDCH
                                                                                                                                            OPTIONAL,
    iE-Extensions
                                                             ProtocolExtensionContainer { { EDCH-FDD-InformationResponse-ExtlEs } }
                                                                                                                                            OPTIONAL,
    . . .
}
EDCH-FDD-InformationResponse-ExtIEs RNSAP-PROTOCOL-EXTENSION ::= {
    . . .
EDCH-MACdFlow-Specific-InformationResponse ::= SEQUENCE (SIZE (1..maxNrOfEDCHMACdFlows)) OF EDCH-MACdFlow-Specific-InformationResponseItem
EDCH-MACdFlow-Specific-InformationResponseItem ::= SEQUENCE {
    eDCH-MACdFlow-ID
                                                     EDCH-MACdFlow-ID,
    bindingID
                                                     BindingID
                                                                                                                             OPTIONAL,
    transportLayerAddress
                                                     TransportLayerAddress
                                                                                                                             OPTIONAL,
    hARO-Process-Allocation-NonSched-2ms-EDCH
                                                     HARO-Process-Allocation-2ms-EDCH
                                                                                                                             OPTIONAL,
    iE-Extensions
                                ProtocolExtensionContainer { {EDCH-MACdFlow-Specific-InformationResponseItem-ExtIEs} } OPTIONAL,
    . . .
}
EDCH-MACdFlow-Specific-InformationResponseItem-ExtIEs RNSAP-PROTOCOL-EXTENSION ::= {
    . . .
```

<pre>EDCH-FDD-Information-To-Modify ::= SEQUENCE { eDCH-MACdFlow-Specific-Information hARQ-Process-Allocation-Scheduled-2ms-EDCH e-DCH-Maximum-Bitrate e-DCH-Processing-Overload-Level e-DCH-Reference-Power-Offset mACeReset-Indicator iE-Extensions }</pre>	EDCH-MACdFlow-Specific-InfoToModifyList, HARQ-Process-Allocation-2ms-EDCH E-DCH-Maximum-Bitrate E-DCH-Processing-Overload-Level E-DCH-Reference-Power-Offset MACeReset-Indicator ProtocolExtensionContainer { { EDCH-FDD-Information-To-Modify-ExtIEs } }	OPTIONAL, OPTIONAL, OPTIONAL, OPTIONAL, OPTIONAL,
EDCH-FDD-Information-To-Modify-ExtIEs RNSAP-PROT	OCOL-EXTENSION ::= {	
<pre>FDCH-FDD-Update-Information ::= SEQUENCE { e-DCH-MACdFlow-Specific-UpdateInformation hARQ-Process-Allocation-Scheduled-2ms-EDCH iE-Extensions }</pre>	E-DCH-MACdFlow-Specific-UpdateInformation HARQ-Process-Allocation-2ms-EDCH ProtocolExtensionContainer { { E-DCH-FDD-Update-Information-ExtIEs } }	OPTIONAL, OPTIONAL, OPTIONAL,
E-DCH-FDD-Update-Information-ExtlEs RNSAP-PROTOC	OL-EXTENSION ::= {	
}		
E-DCH-MACdFlow-Specific-UpdateInformation ::= SEQUENCE (SIZE (1maxNrOfEDCHMACdFlows)) OF E-DCH-MACdFlow-Specific-UpdateInformation-Item E-DCH-MACdFlow-Specific-UpdateInformation-Item ::= SEQUENCE { e-DCH-MACdFlow-ID EDCH-MACdFlow-ID, hARQ-Process-Allocation-NonSched-2ms-EDCH HARQ-Process-Allocation-2ms-EDCH OPTIONAL, iE-Extensions ProtocolExtensionContainer { E-DCH-MACdFlow-Specific-UpdateInformation-Item-ExtIEs} } oPTIONAL, 		
}		
E-DCH-MACdFlow-Specific-UpdateInformation-Item-E }	xtIEs RNSAP-PROTOCOL-EXTENSION ::= {	
e-DCH-Scheduled-Transmission-Grant	E-DCH-Non-Scheduled-Transmission-Grant-Items, NULL,	
}		
E-DCH-HARQ-PO-FDD ::= INTEGER (0 maxNrOfEDCH-HARQ-PO-QUANTSTEPs)		
	ZE (1 mented) Alexander)) OE E DOU LesiselChempeltaformation	

E-DCH-LogicalChannelInformation ::= SEQUENCE (SIZE (1..maxNoOfLogicalChannels)) OF E-DCH-LogicalChannelInformationItem

```
E-DCH-LogicalChannelInformationItem ::= SEQUENCE {
    logicalChannelId
                                    LogicalChannelID,
    schedulingPriorityIndicator
                                     SchedulingPriorityIndicator,
    schedulingInformation
                                     SchedulingInformation,
    mACes-GuaranteedBitRate
                                    MACes-Guaranteed-Bitrate
                                                                     OPTIONAL,
    eDCH-DDI-Value
                                     EDCH-DDI-Value,
    mACd-PDU-Size-List
                                     E-DCH-MACdPDU-SizeList,
    iE-Extensions
                                     ProtocolExtensionContainer { { E-DCH-LogicalChannelInformationItem-ExtIEs } }
                                                                                                                            OPTIONAL,
    . . .
E-DCH-LogicalChannelInformationItem-ExtIEs RNSAP-PROTOCOL-EXTENSION ::= {
    . . .
E-DCH-Maximum-Bitrate ::= INTEGER (0...5742,...)
E-DCH-Processing-Overload-Level ::= INTEGER (0..10,...)
E-DCH-Reference-Power-Offset ::= INTEGER (0.. maxNrOfEDCH-HARQ-PO-QUANTSTEPs)
E-DCH-MACdPDU-SizeList ::= SEQUENCE (SIZE (1..maxNrOfMACdPDUSize)) OF E-DCH-MACdPDU-SizeListItem
E-DCH-MACdPDU-SizeListItem ::= SEQUENCE {
    mACdPDU-Size
                                     MACdPDU-Size,
                                     ProtocolExtensionContainer { { E-DCH-MACdPDU-SizeListItem-ExtIEs } }
    iE-Extensions
                                                                                                                   OPTIONAL,
    . . .
}
E-DCH-MACdPDU-SizeListItem-ExtIEs RNSAP-PROTOCOL-EXTENSION ::= {
    . . .
E-DCH-LogicalChannelToModify ::= SEOUENCE (SIZE (1..maxNoOfLogicalChannels)) OF E-DCH-LogicalChannelToModifyItem
E-DCH-LogicalChannelToModifyItem ::= SEQUENCE {
    logicalChannelId
                                     LogicalChannelID,
    schedulingPriorityIndicator
                                     SchedulingPriorityIndicator
                                                                     OPTIONAL,
                                     SchedulingInformation
    schedulingInformation
                                                                     OPTIONAL,
                                    MACes-Guaranteed-Bitrate
    mACes-GuaranteedBitRate
                                                                     OPTIONAL,
    eDCH-DDI-Value
                                     EDCH-DDI-Value
                                                                     OPTIONAL,
    mACd-PDU-Size-List
                                    E-DCH-MACdPDU-SizeToModifyList,
    iE-Extensions
                                    ProtocolExtensionContainer { { E-DCH-LogicalChannelToModifyItem-ExtIEs } }
                                                                                                                         OPTIONAL,
    . . .
E-DCH-LogicalChannelToModifyItem-ExtIEs RNSAP-PROTOCOL-EXTENSION ::= {
    . . .
}
```

547

ETSI

. . .

548

E-DCH-MACdPDU-SizeToModifyList ::= SEQUENCE (SIZE (0..maxNrOfMACdPDUSize)) OF E-DCH-MACdPDU-SizeListItem E-DCH-LogicalChannelToDelete ::= SEOUENCE (SIZE (1..maxNoOfLogicalChannels)) OF E-DCH-LogicalChannelToDeleteItem E-DCH-LogicalChannelToDeleteItem ::= SEQUENCE { logicalChannelId LogicalChannelID, iE-Extensions ProtocolExtensionContainer { { E-DCH-LogicalChannelToDeleteItem-ExtIEs } } OPTIONAL, E-DCH-LogicalChannelToDeleteItem-ExtIEs RNSAP-PROTOCOL-EXTENSION ::= { LogicalChannelID ::= INTEGER (1..15) EDCH-MACdFlow-ID ::= INTEGER (0..maxNrOfEDCHMACdFlows-1) EDCH-MACdFlows-Information ::= SEQUENCE { eDCH-MACdFlow-Specific-Information EDCH-MACdFlow-Specific-InfoList, ProtocolExtensionContainer { { EDCH-MACdFlow-Information-ExtIEs } } iE-Extensions OPTIONAL, . . . } E-DCH-MACdFlow-Multiplexing-List ::= BIT STRING (SIZE(maxNrOfEDCHMACdFlows)) EDCH-MACdFlow-Information-ExtIEs RNSAP-PROTOCOL-EXTENSION ::= { . . . } EDCH-MACdFlow-Specific-InfoList ::= SEQUENCE (SIZE (1..maxNrOfEDCHMACdFlows)) OF EDCH-MACdFlow-Specific-InfoItem EDCH-MACdFlow-Specific-InfoItem ::= SEQUENCE { eDCH-MACdFlow-ID EDCH-MACdFlow-ID, allocationRetentionPriority AllocationRetentionPriority OPTIONAL, tnl0oS Tnl0os OPTIONAL, PayloadCRC-PresenceIndicator, payloadCRC-PresenceIndicator MaxNr-Retransmissions-EDCH, maxNr-Retransmissions-EDCH trafficClass TrafficClass, E-DCH-HARQ-PO-FDD, eDCH-HARQ-PO-FDD eDCH-MACdFlow-Multiplexing-List E-DCH-MACdFlow-Multiplexing-List OPTIONAL, eDCH-Grant-Type-Information E-DCH-Grant-Type-Information OPTIONAL, bundlingModeIndicator BundlingModeIndicator OPTIONAL, eDCHLogicalChannelInformation E-DCH-LogicalChannelInformation, iE-Extensions ProtocolExtensionContainer { { EDCH-MACdFlow-Specific-InfoItem-ExtIEs } } OPTIONAL. . . . } EDCH-MACdFlow-Specific-InfoItem-ExtIEs RNSAP-PROTOCOL-EXTENSION ::= {

. . .

```
}
EDCH-MACdFlow-Specific-InfoToModifyList ::= SEQUENCE (SIZE (1..maxNrOfEDCHMACdFlows)) OF EDCH-MACdFlow-Specific-InfoToModifyItem
EDCH-MACdFlow-Specific-InfoToModifyItem ::= SEQUENCE {
    eDCH-MACdFlow-ID
                                         EDCH-MACdFlow-ID,
    allocationRetentionPriority
                                        AllocationRetentionPriority
                                                                             OPTIONAL.
    transportBearerRequestIndicator
                                        TransportBearerRequestIndicator,
    tnl0oS
                                        TnlQos
                                                                             OPTIONAL,
                                        MaxNr-Retransmissions-EDCH
    maxNr-Retransmissions-EDCH
                                                                             OPTIONAL,
    trafficClass
                                        TrafficClass
                                                                             OPTIONAL,
    eDCH-HARQ-PO-FDD
                                         E-DCH-HARQ-PO-FDD
                                                                             OPTIONAL,
    eDCH-MACdFlow-Multiplexing-List
                                        E-DCH-MACdFlow-Multiplexing-List
                                                                             OPTIONAL,
    eDCH-Grant-Type-Information
                                        E-DCH-Grant-Type-Information
                                                                             OPTIONAL,
    bundlingModeIndicator
                                         BundlingModeIndicator
                                                                             OPTIONAL,
    eDCH-LogicalChannelToAdd
                                        E-DCH-LogicalChannelInformation
                                                                             OPTIONAL,
    eDCH-LogicalChannelToModify
                                        E-DCH-LogicalChannelToModify
                                                                             OPTIONAL,
    eDCH-LogicalChannelToDelete
                                        E-DCH-LogicalChannelToDelete
                                                                             OPTIONAL,
    iE-Extensions
                                         ProtocolExtensionContainer { { EDCH-MACdFlow-Specific-InfoToModifyItem-ExtIEs } }
                                                                                                                                  OPTIONAL,
    . . .
EDCH-MACdFlow-Specific-InfoToModifyItem-ExtIEs RNSAP-PROTOCOL-EXTENSION ::= {
    . . .
}
EDCH-MACdFlows-To-Delete ::= SEOUENCE (SIZE (1..maxNrOfEDCHMACdFlows)) OF EDCH-MACdFlows-To-Delete-Item
EDCH-MACdFlows-To-Delete-Item ::= SEQUENCE {
    eDCH-MACdFlow-ID
                                         EDCH-MACdFlow-ID,
                                        ProtocolExtensionContainer { { EDCH-MACdFlows-To-Delete-Item-ExtIEs } }
    iE-Extensions
                                                                                                                         OPTIONAL,
    . . .
}
EDCH-MACdFlows-To-Delete-Item-ExtIEs RNSAP-PROTOCOL-EXTENSION ::= {
    . . .
EDCH-RL-Indication ::= ENUMERATED {
    eDCH,
    non-EDCH
}
E-DCH-Non-Scheduled-Transmission-Grant-Items ::= SEQUENCE {
    maxBits-MACe-PDU-non-scheduled
                                                 Max-Bits-MACe-PDU-non-scheduled.
    hARO-Process-Allocation-NonSched-2ms
                                                 HARO-Process-Allocation-2ms-EDCH
    OPTIONAL,
    iE-Extensions
                                                 ProtocolExtensionContainer { { E-DCH-Non-Scheduled-Transmission-Grant-Items-ExtIEs } }
    OPTIONAL,
    . . .
E-DCH-Non-Scheduled-Transmission-Grant-Items-Extles RNSAP-PROTOCOL-EXTENSION ::= {
```

549

ETSI

```
}
E-DCH-TFCI-Table-Index ::= INTEGER (0..1...)
E-DCH-Serving-cell-change-informationResponse ::= SEOUENCE {
    e-DCH-serving-cell-outcome-choice
                                            E-DCH-serving-cell-change-choice,
                                             ProtocolExtensionContainer { { E-DCH-serving-cell-change-informationResponse-ExtIEs } } OPTIONAL,
    iE-Extensions
    . . .
}
E-DCH-serving-cell-change-informationResponse-Extles RNSAP-PROTOCOL-EXTENSION ::= {
    . . .
}
E-DCH-serving-cell-change-choice ::= CHOICE {
    e-DCH-serving-cell-change-successful
                                                 E-DCH-serving-cell-change-successful,
    e-DCH-serving-cell-change-unsuccessful
                                                 E-DCH-serving-cell-change-unsuccessful,
    . . .
}
E-DCH-serving-cell-change-successful ::= SEQUENCE {
    e-DCH-RL-InformationList-Rsp
                                                     E-DCH-RL-InformationList-Rsp,
    iE-Extensions
                                                     ProtocolExtensionContainer { { E-DCH-serving-cell-change-successful-ExtIEs } } OPTIONAL,
    . . .
}
E-DCH-serving-cell-change-successful-ExtIEs RNSAP-PROTOCOL-EXTENSION ::= {
    . . .
E-DCH-RL-InformationList-Rsp ::= SEQUENCE (SIZE (0..maxNrOfRLs)) OF E-DCH-RL-InformationList-Rsp-Item
E-DCH-RL-InformationList-Rsp-Item ::= SEQUENCE {
    e-DCH-reconfigured-RL-Id
                                                 RL-ID,
    e-DCH-FDD-DL-Control-Channel-Info
                                                 EDCH-FDD-DL-ControlChannelInformation,
    iE-Extensions
                                                 ProtocolExtensionContainer { { E-DCH-RL-InformationList-Rsp-Item-ExtIEs } } OPTIONAL,
    . . .
E-DCH-RL-InformationList-Rsp-Item-ExtIEs RNSAP-PROTOCOL-EXTENSION ::= {
    . . .
E-DCH-serving-cell-change-unsuccessful ::= SEQUENCE {
    cause
                                     Cause,
                                     ProtocolExtensionContainer { { E-DCH-serving-cell-change-unsuccessful-ExtIEs } } OPTIONAL,
    iE-Extensions
    . . .
E-DCH-serving-cell-change-unsuccessful-ExtIEs RNSAP-PROTOCOL-EXTENSION ::= {
    . . .
```

```
EDPCH-Information-FDD ::= SEQUENCE {
    maxSet-E-DPDCHs
                                                             Max-Set-E-DPDCHs,
    punctureLimit.
                                                             PunctureLimit.
                                                                 E-TFCS-Information,
    e-TFCS-Information
    e-TTI
                                                             E-TTI,
    e-DPCCH-PO
                                                             E-DPCCH-PO,
    e-RGCH-2-IndexStepThreshold
                                                             E-RGCH-2-IndexStepThreshold,
                                                             E-RGCH-3-IndexStepThreshold,
    e-RGCH-3-IndexStepThreshold
    hARQ-Info-for-E-DCH
                                                             HARQ-Info-for-E-DCH,
    hSDSCH-Configured-Indicator
                                                             HSDSCH-Configured-Indicator,
                                         ProtocolExtensionContainer { { EDPCH-Information-FDD-ExtIEs } }
    iE-Extensions
                                                                                                                OPTIONAL,
    . . .
EDPCH-Information-FDD-ExtIEs RNSAP-PROTOCOL-EXTENSION ::= {
}
EDPCH-Information-RLReconfPrepare-FDD ::= SEQUENCE {
    maxSet-E-DPDCHs
                                                                          OPTIONAL,
                                                 Max-Set-E-DPDCHs
    punctureLimit
                                                 PunctureLimit
                                                                          OPTIONAL,
    e-TFCS-Information
                                                 E-TFCS-Information
                                                                          OPTIONAL,
    e-TTI
                                                 E-TTI
                                                                          OPTIONAL,
                                                                          OPTIONAL,
    e-DPCCH-PO
                                                 E-DPCCH-PO
    e-RGCH-2-IndexStepThreshold
                                                 E-RGCH-2-IndexStepThreshold
                                                                                      OPTIONAL,
    e-RGCH-3-IndexStepThreshold
                                                 E-RGCH-3-IndexStepThreshold
                                                                                      OPTIONAL,
    hARO-Info-for-E-DCH
                                                 HARO-Info-for-E-DCH
                                                                                      OPTIONAL,
    hSDSCH-Configured-Indicator
                                                 HSDSCH-Configured-Indicator
                                                                                      OPTIONAL,
                                         ProtocolExtensionContainer { { EDPCH-Information-RLReconfPrepare-FDD-ExtIEs } }
    iE-Extensions
                                                                                                                                   OPTIONAL,
    . . .
EDPCH-Information-RLReconfPrepare-FDD-ExtIEs RNSAP-PROTOCOL-EXTENSION ::= {
    . . .
}
EDPCH-Information-RLReconfRequest-FDD ::= SEQUENCE
    maxSet-E-DPDCHs
                                                             Max-Set-E-DPDCHs
                                                                                                                                   OPTIONAL,
    punctureLimit
                                                             PunctureLimit
                                                                                                                                   OPTIONAL,
    e-TFCS-Information
                                                             E-TFCS-Information
                                                                                                                                   OPTIONAL,
    e-TTI
                                                             E-TTI
                                                                                                                                   OPTIONAL,
    e-DPCCH-PO
                                                             E-DPCCH-PO
                                                                                                                                   OPTIONAL,
    e-RGCH-2-IndexStepThreshold
                                                             E-RGCH-2-IndexStepThreshold
                                                                                                                                   OPTIONAL,
    e-RGCH-3-IndexStepThreshold
                                                             E-RGCH-3-IndexStepThreshold
                                                                                                                                   OPTIONAL,
    hARO-Info-for-E-DCH
                                                             HARO-Info-for-E-DCH
                                                                                                                                   OPTIONAL,
    hSDSCH-Configured-Indicator
                                                             HSDSCH-Configured-Indicator
                                                                                                                                   OPTIONAL,
                                         ProtocolExtensionContainer { { EDPCH-Information-RLReconfRequest-FDD-ExtIEs } }
    iE-Extensions
                                                                                                                                   OPTIONAL,
    . . .
}
```

EDPCH-Information-RLReconfRequest-FDD-ExtIEs RNSAP-PROTOCOL-EXTENSION ::= {

. . .

```
}
E-DPCCH-PO ::= INTEGER (0..maxNrOfEDPCCH-PO-OUANTSTEPs)
E-Primary-Secondary-Grant-Selector ::= ENUMERATED {
    primary,
    secondary
}
EHICH-SignatureSequence ::= INTEGER (0..maxNrofSigSegERGHICH-1)
E-RGCH-Release-Indicator ::= ENUMERATED {e-RGCHreleased}
ERGCH-SignatureSequence ::= INTEGER (0..maxNrofSigSeqERGHICH-1)
E-Serving-Grant-Value ::= INTEGER (0..38)
E-RGCH-2-IndexStepThreshold ::= INTEGER (0..37)
E-RGCH-3-IndexStepThreshold ::= INTEGER (0..37)
EDCH-Serving-RL ::= CHOICE {
    e-DCH-Serving-RL-in-this-DRNS
                                            EDCH-Serving-RL-in-this-DRNS,
    e-DCH-Serving-RL-not-in-this-DRNS
                                            NULL,
    . . .
}
EDCH-Serving-RL-in-this-DRNS ::= SEQUENCE {
    e-DCH-Serving-RL-Id
                                    RL-ID,
                                    ProtocolExtensionContainer { { EDCH-Serving-RL-in-this-DRNS-ExtIEs } }
    iE-Extensions
                                                                                                                      OPTIONAL,
    . . .
}
EDCH-Serving-RL-in-this-DRNS-ExtIEs RNSAP-PROTOCOL-EXTENSION ::= {
    . . .
}
E-RNTI ::= INTEGER (0..65535)
E-TFCI ::= INTEGER (0..127)
E-TFCS-Information ::= SEQUENCE {
    e-DCH-TFCI-Table-Index
                                                             E-DCH-TFCI-Table-Index,
    e-DCH-Min-Set-E-TFCI
                                                     E-TFCI,
    reference-E-TFCI-Information
                                                     Reference-E-TFCI-Information,
    iE-Extensions
                                                     ProtocolExtensionContainer { {E-TFCS-Information-ExtIEs} }
                                                                                                                         OPTIONAL,
    . . .
}
E-TFCS-Information-ExtIEs RNSAP-PROTOCOL-EXTENSION ::= {
    . . .
}
```

```
E-TTI ::= ENUMERATED {
   ttil0.
    tti2
-- 10ms TTI, 2ms TTI
ļ
E-AGCH-PowerOffset ::= INTEGER (0..255,...)
-- PowerOffset = -32 + offset * 0.25
-- Unit dB, Range -32dB .. +31.75dB, Step +0.25dB
E-RGCH-PowerOffset ::= INTEGER (0..255,...)
-- PowerOffset = -32 + offset * 0.25
-- Unit dB, Range -32dB .. +31.75dB, Step +0.25dB
E-HICH-PowerOffset ::= INTEGER (0..255,...)
-- PowerOffset = -32 + offset * 0.25
-- Unit dB, Range -32dB .. +31.75dB, Step +0.25dB
Enhanced-PrimaryCPICH-EcNo
                                  ::= INTEGER (0..49)
EventA ::= SEQUENCE {
    measurementTreshold
                           MeasurementThreshold,
    measurementHysteresisTime MeasurementHysteresisTime
                                                               OPTIONAL,
                           ProtocolExtensionContainer { {EventA-ExtIEs} } OPTIONAL,
    iE-Extensions
    . . .
}
EventA-ExtIEs RNSAP-PROTOCOL-EXTENSION ::= {
    . . .
}
EventB ::= SEQUENCE {
                           MeasurementThreshold,
   measurementTreshold
    measurementHysteresisTime MeasurementHysteresisTime
                                                               OPTIONAL,
                   ProtocolExtensionContainer { {EventB-ExtIEs} } OPTIONAL,
   iE-Extensions
    . . .
}
EventB-ExtIEs RNSAP-PROTOCOL-EXTENSION ::= {
    . . .
EventC ::= SEOUENCE {
    measurementIncreaseDecreaseThreshold MeasurementIncreaseDecreaseThreshold,
    measurementChangeTime
                               MeasurementChangeTime,
                           ProtocolExtensionContainer { {EventC-ExtIEs} } OPTIONAL,
    iE-Extensions
    . . .
}
EventC-ExtIEs RNSAP-PROTOCOL-EXTENSION ::= {
    . . .
}
```

ETSI

```
EventD ::= SEQUENCE {
   measurementIncreaseDecreaseThreshold
                                            MeasurementIncreaseDecreaseThreshold.
   measurementChangeTime
                                MeasurementChangeTime,
   iE-Extensions
                            ProtocolExtensionContainer { {EventD-ExtIEs} } OPTIONAL,
    . . .
EventD-ExtIEs RNSAP-PROTOCOL-EXTENSION ::= {
    . . .
}
EventE ::= SEQUENCE {
   measurementThreshold1
                                MeasurementThreshold,
   measurementThreshold2
                                MeasurementThreshold
                                                                 OPTIONAL,
   measurementHysteresisTime MeasurementHysteresisTime
                                                                 OPTIONAL,
                            ReportPeriodicity
    reportPeriodicity
                                                        OPTIONAL,
    iE-Extensions
                            ProtocolExtensionContainer { {EventE-ExtIEs} } OPTIONAL,
    . . .
}
EventE-ExtIEs RNSAP-PROTOCOL-EXTENSION ::= {
    . . .
}
EventF ::= SEQUENCE {
                                MeasurementThreshold,
   measurementThreshold1
    measurementThreshold2
                                MeasurementThreshold
                                                                 OPTIONAL,
   measurementHysteresisTime MeasurementHysteresisTime
                                                                 OPTIONAL,
                            ReportPeriodicity
    reportPeriodicity
                                                        OPTIONAL,
                            ProtocolExtensionContainer { {EventF-ExtIEs} } OPTIONAL,
   iE-Extensions
    . . .
}
EventF-ExtIEs RNSAP-PROTOCOL-EXTENSION ::= {
    . . .
}
ExtendedGSMCellIndividualOffset ::= INTEGER (-50..-11|11..50)
-- F
FACH-FlowControlInformation ::= SEQUENCE (SIZE (1..16)) OF FACH-FlowControlInformationItem
FACH-FlowControlInformationItem ::= SEQUENCE {
                                    SchedulingPriorityIndicator,
    fACH-SchedulingPriority
    mAC-c-sh-SDU-Lengths
                                    MAC-c-sh-SDU-LengthList,
    fACH-InitialWindowSize
                                    FACH-InitialWindowSize,
    iE-Extensions
                                    ProtocolExtensionContainer { {FACH-FlowControlInformationItem-ExtIEs} } OPTIONAL,
    . . .
}
FACH-FlowControlInformationItem-ExtIEs RNSAP-PROTOCOL-EXTENSION ::= {
    . . .
```

```
}
FACH-InitialWindowSize
                                ::= INTEGER { unlimited(255) } (0..255)
-- Number of frames MAC-c-sh SDUs.
-- 255 = Unlimited number of FACH data frames
FACH-InformationList ::= SEQUENCE (SIZE(0.. maxNrOfFACHs)) OF FACH-InformationItem
FACH-InformationItem ::= SEQUENCE {
                                    TransportFormatSet,
    transportFormatSet
                                    ProtocolExtensionContainer { { FACH-InformationItem-ExtIEs } } OPTIONAL,
    iE-Extensions
    . . .
}
FACH-InformationItem-ExtIEs RNSAP-PROTOCOL-EXTENSION ::= {
    . . .
FACH-PCH-InformationList ::= SEQUENCE (SIZE(1..maxFACHCountPlus1)) OF FACH-PCH-InformationItem
FACH-PCH-InformationItem ::= SEQUENCE {
    transportFormatSet
                                    TransportFormatSet,
                                    ProtocolExtensionContainer { { FACH-PCH-InformationItem-ExtIEs } } OPTIONAL,
   iE-Extensions
    . . .
}
FACH-PCH-InformationItem-Extles RNSAP-PROTOCOL-EXTENSION ::= {
    . . .
FDD-DCHs-to-Modify
                                ::= SEQUENCE (SIZE (1..maxNrOfDCHs)) OF FDD-DCHs-to-ModifyItem
FDD-DCHs-to-ModifyItem ::= SEQUENCE {
    ul-FP-Mode
                                        UL-FP-Mode
                                                         OPTIONAL,
    toAWS
                                        TOAWS
                                                     OPTIONAL,
    toAWE
                                        TOAWE
                                                     OPTIONAL,
    transportBearerRequestIndicator
                                        TransportBearerRequestIndicator,
    dCH-SpecificInformationList
                                        FDD-DCHs-to-ModifySpecificInformationList,
                                        ProtocolExtensionContainer { {FDD-DCHs-to-ModifyItem-ExtIEs} } OPTIONAL,
    iE-Extensions
    . . .
}
FDD-DCHs-to-ModifyItem-ExtIEs RNSAP-PROTOCOL-EXTENSION ::= {
    { ID id-TnlQos
                                        CRITICALITY
                                                                     EXTENSION ThlQos PRESENCE optional },
                                                         ignore
    . . .
}
FDD-DCHs-to-ModifySpecificInformationList ::= SEQUENCE (SIZE (1..maxNrOfDCHs)) OF FDD-DCHs-to-ModifySpecificItem
FDD-DCHs-to-ModifySpecificItem ::= SEQUENCE {
    dCH-ID
                                    DCH-ID,
    ul-TransportformatSet
                                    TransportFormatSet
                                                             OPTIONAL,
    dl-TransportformatSet
                                    TransportFormatSet
                                                             OPTIONAL,
    allocationRetentionPriority
                                    AllocationRetentionPriority
                                                                     OPTIONAL,
```

```
frameHandlingPriority
                                     FrameHandlingPriority
                                                                 OPTIONAL,
    not-Used-dRACControl
                                                 NULL
                                                             OPTIONAL.
                                     ProtocolExtensionContainer { {FDD-DCHs-to-ModifySpecificItem-ExtIEs} } OPTIONAL,
    iE-Extensions
    . . .
}
FDD-DCHs-to-ModifySpecificItem-ExtIEs RNSAP-PROTOCOL-EXTENSION ::= {
      ID id-Guaranteed-Rate-Information
                                                 CRITICALITY ignore
                                                                         EXTENSION Guaranteed-Rate-Information
                                                                                                                      PRESENCE optional }
      ID id-TrafficClass
                                                 CRITICALITY ignore
                                                                         EXTENSION TrafficClass
                                                                                                                      PRESENCE optional } |
     ID id-Unidirectional-DCH-Indicator
                                                 CRITICALITY reject
                                                                         EXTENSION Unidirectional-DCH-Indicator
                                                                                                                      PRESENCE optional },
    . . .
}
FDD-DL-ChannelisationCodeNumber
                                     ::= INTEGER (0..511)
-- According to the mapping in [27]. The maximum value is equal to the DL spreading factor -1--
FDD-DL-CodeInformation ::= SEOUENCE (SIZE (1..maxNrOfDL-Codes)) OF FDD-DL-CodeInformationItem
FDD-DL-CodeInformationItem ::= SEQUENCE {
    dl-ScramblingCode
                                                                 DL-ScramblingCode,
    fDD-DL-ChannelisationCodeNumber
                                                                 FDD-DL-ChannelisationCodeNumber,
    transmission-Gap-Pattern-Sequence-ScramblingCode-Information
                                                                         Transmission-Gap-Pattern-Sequence-ScramblingCode-Information OPTIONAL,
                                             ProtocolExtensionContainer { {FDD-DL-CodeInformationItem-ExtIEs} } OPTIONAL,
    iE-Extensions
    . . .
FDD-DL-CodeInformationItem-ExtIEs RNSAP-PROTOCOL-EXTENSION ::= {
    . . .
FDD-TPC-DownlinkStepSize ::= ENUMERATED {
    step-size0-5,
    step-sizel,
    step-size1-5,
    step-size2,
    . . .
SchedulingPriorityIndicator
                                        ::= INTEGER \{ lowest(0), highest(15) \} (0..15)
FirstRLS-Indicator ::= ENUMERATED {
    first-RLS.
    not-first-RLS
}
FNReportingIndicator ::= ENUMERATED {
    fN-reporting-required,
    fN-reporting-not-required
}
FPACH-Information ::= SEQUENCE
    timeSlotLCR
                                TimeSlotLCR,
    tDD-ChannelisationCodeLCR
                                TDD-ChannelisationCodeLCR,
    midambleShiftLCR
                                MidambleShiftLCR,
```

```
wΤ
                                 INTEGER (1..4),
    . . .
    }
FrameHandlingPriority
                                ::= INTEGER { lowest(0), highest(15) } (0..15)
FrameOffset
                        ::= INTEGER (0..255)
-- Frames
FrequencyBandIndicator
                            ::= ENUMERATED {
    bandI,
    bandII,
    bandIII,
    bandIV,
    bandV,
    bandVI,
    bandVII,
    bandVIII,
    bandIX,
    bandX,
    bandXI,
    bandXII,
    bandXIII,
    bandXIV,
    bandXV,
    bandXVI,
    bandXVII,
    bandXVIII,
    bandXIX,
    bandXX,
    bandXXI,
    bandXXII,
    . . .
}
-- G
GapLength
                        ::= INTEGER (1..14)
-- Unit Slot
GapDuration
                        ::= INTEGER (1..144,...)
-- Unit Frame
GA-Cell ::= SEQUENCE (SIZE (1..maxNrOfPoints)) OF
    SEQUENCE {
        cell-GAIgeographicalCoordinate
                                             GeographicalCoordinate,
        iE-Extensions
                                ProtocolExtensionContainer { {GA-Cell-ExtIEs} } OPTIONAL,
        . . .
    }
GA-Cell-ExtIEs RNSAP-PROTOCOL-EXTENSION ::= {
    . . .
}
```

```
GA-CellAdditionalShapes ::= CHOICE {
    pointWithUncertainty
                                                     GA-PointWithUnCertainty,
    pointWithUncertaintyEllipse
                                                     GA-PointWithUnCertaintyEllipse,
    pointWithAltitude
                                                     GA-PointWithAltitude,
    pointWithAltitudeAndUncertaintyEllipsoid
                                                     GA-PointWithAltitudeAndUncertaintyEllipsoid,
                                                     GA-EllipsoidArc,
    ellipsoidArc
    . . .
    }
GA-AltitudeAndDirection ::= SEQUENCE {
                            ENUMERATED {height, depth},
    directionOfAltitude
                            INTEGER (0..32767),
    altitude
    . . .
}
GA-EllipsoidArc ::= SEOUENCE {
    geographicalCoordinates
                                 GeographicalCoordinate,
    innerRadius
                                 INTEGER (0..65535),
    uncertaintyRadius
                                 INTEGER (0..127),
    offsetAngle
                                INTEGER (0..179),
    includedAngle
                                 INTEGER (0..179),
    confidence
                                INTEGER (0..127),
                                ProtocolExtensionContainer { { GA-EllipsoidArc-ExtIEs } } OPTIONAL,
    iE-Extensions
    . . .
GA-EllipsoidArc-ExtIEs RNSAP-PROTOCOL-EXTENSION ::= {
    . . .
}
GA-PointWithAltitude ::= SEQUENCE {
    geographicalCoordinates
                                 GeographicalCoordinate,
    altitudeAndDirection
                                 GA-AltitudeAndDirection,
                                ProtocolExtensionContainer { { GA-PointWithAltitude-ExtIEs } } OPTIONAL,
    iE-Extensions
    . . .
}
GA-PointWithAltitude-ExtIEs RNSAP-PROTOCOL-EXTENSION ::= {
    . . .
}
GA-PointWithAltitudeAndUncertaintyEllipsoid ::= SEQUENCE {
    geographicalCoordinates
                                GeographicalCoordinate,
    altitudeAndDirection
                                GA-AltitudeAndDirection,
    uncertaintyEllipse
                                GA-UncertaintyEllipse,
    uncertaintyAltitude
                                INTEGER (0..127),
    confidence
                                INTEGER (0..127),
    iE-Extensions
                                 ProtocolExtensionContainer { { GA-PointWithAltitudeAndUncertaintyEllipsoid-ExtIEs } } OPTIONAL,
    . . .
}
```

```
GA-PointWithAltitudeAndUncertaintyEllipsoid-ExtIEs RNSAP-PROTOCOL-EXTENSION ::= {
```

• • •

}

```
GA-PointWithUnCertaintyEllipse ::= SEQUENCE {
    geographicalCoordinates
                                GeographicalCoordinate,
    uncertaintyEllipse
                                GA-UncertaintyEllipse,
    confidence
                                INTEGER (0..127),
                                ProtocolExtensionContainer { { GA-PointWithUnCertaintyEllipse-ExtIEs } } OPTIONAL,
    iE-Extensions
    . . .
}
GA-PointWithUnCertaintyEllipse-ExtIEs RNSAP-PROTOCOL-EXTENSION ::= {
    . . .
}
GA-UncertaintyEllipse ::= SEQUENCE {
    uncertaintySemi-major
                                INTEGER (0..127),
    uncertaintySemi-minor
                                INTEGER (0..127),
    orientationOfMajorAxis
                                INTEGER (0..179),
                                                    -- The values 90..179 shall not be used.
    . . .
}
GA-PointWithUnCertainty ::=SEQUENCE {
    geographicalCoordinates
                                GeographicalCoordinate,
    uncertaintvCode
                            INTEGER (0..127),
                            ProtocolExtensionContainer { {GA-PointWithUnCertainty-ExtIEs} } OPTIONAL,
    iE-Extensions
    . . .
}
GA-PointWithUnCertainty-ExtIEs RNSAP-PROTOCOL-EXTENSION ::= {
    . . .
GA-AccessPointPosition ::= SEQUENCE {
                                GeographicalCoordinate,
    geographicalCoordinate
    iE-Extensions
                            ProtocolExtensionContainer { {GA-AccessPoint-ExtIEs} } OPTIONAL,
    . . .
}
GA-AccessPoint-ExtIEs RNSAP-PROTOCOL-EXTENSION ::= {
    . . .
}
GeographicalCoordinate ::= SEQUENCE {
                            ENUMERATED { north, south },
    latitudeSign
    latitude
                        INTEGER (0..8388607),
   longitude
                       INTEGER (-8388608..8388607),
    iE-Extensions
                           ProtocolExtensionContainer { {GeographicalCoordinate-ExtIEs } } OPTIONAL,
    . . .
}
GeographicalCoordinate-ExtIEs RNSAP-PROTOCOL-EXTENSION ::= {
    . . .
}
```

```
GERAN-Cell-Capability ::= BIT STRING (SIZE (16))
-- First bit: A/Gb mode --
-- Second bit: Iu mode --
-- Note: undefined bits are considered as a spare bit and spare bits shall be set to 0 by the transmitter and shall be ignored by the receiver. --
                            OCTET STRING
GERAN-Classmark ::=
    -- GERAN Classmark as defined in (38) --
GERAN-SI-Type ::= CHOICE {
                                GERAN-SystemInfo,
    sI
    pSI
                                GERAN-SystemInfo,
    . . .
}
GERAN-SystemInfo ::= SEOUENCE (SIZE (1..maxNrOfGERANSI)) OF
       SEOUENCE {
           qERAN-SI-block
                                OCTET STRING (SIZE (1..23)),
            iE-Extensions
                                ProtocolExtensionContainer { { GERAN-SystemInfo-ExtIEs } }
                                                                                                 OPTIONAL,
            . . .
}
GERAN-SystemInfo-ExtIEs RNSAP-PROTOCOL-EXTENSION ::= {
    . . .
}
GenericTrafficCategory ::= BIT STRING (SIZE (8))
GPS-Almanac ::= SEQUENCE {
    wn<sub>a</sub>-alm
                            BIT STRING (SIZE (8)),
    satellite-Almanac-Information
                                        SEQUENCE (SIZE (1..maxNoSat)) OF
       SEOUENCE {
           data-id
                               DATA-ID,
            sAT-ID
                                SAT-ID,
                               BIT STRING (SIZE (16)),
            gps-e-alm
                               BIT STRING (SIZE (8)),
            gps-toa-alm
            gps-delta-I-alm BIT STRING (SIZE (16)),
           omegadot-alm
                               BIT STRING (SIZE (16)),
            svhealth-alm
                               BIT STRING (SIZE (8)),
            qps-a-sqrt-alm
                               BIT STRING (SIZE (24)),
            omegazero-alm
                               BIT STRING (SIZE (24)),
           m-zero-alm
                               BIT STRING (SIZE (24)),
            qps-omega-alm
                               BIT STRING (SIZE (24)),
            gps-af-zero-alm
                               BIT STRING (SIZE (11)),
           gps-af-one-alm
                               BIT STRING (SIZE (11)),
           iE-Extensions
                                ProtocolExtensionContainer { { Satellite-Almanac-Information-ExtIEs } }
                                                                                                           OPTIONAL,
            . . .
       },
    -- This GPS-Almanac-Information is for the 1st 16 satellites
    sVGlobalHealth-alm
                           BIT STRING (SIZE (364))
                                                        OPTIONAL,
                           ProtocolExtensionContainer { { GPS-Almanac-ExtIEs } }
    iE-Extensions
                                                                                        OPTIONAL,
    . . .
```

```
Satellite-Almanac-Information-ExtIEs RNSAP-PROTOCOL-EXTENSION ::= {
```

```
. . .
}
GPS-Almanac-ExtIEs RNSAP-PROTOCOL-EXTENSION ::= {
    { ID id-Satellite-Almanac-Information-ExtItem CRITICALITY ignore
                                                                            EXTENSION Satellite-Almanac-Information-ExtItem
                                                                                                                                      PRESENCE
   optional},
    . . .
}
Satellite-Almanac-Information-ExtItem ::= SEQUENCE (SIZE (1..maxNrOfSatAlmanac-maxNoSat)) OF
        SEQUENCE {
           data-id
                               DATA-ID,
           sAT-ID
                               SAT-ID,
           qps-e-alm
                               BIT STRING (SIZE (16)),
                             BIT STRING (SIZE (8)),
           qps-toa-alm
           gps-delta-I-alm BIT STRING (SIZE (16)),
           omegadot-alm
                               BIT STRING (SIZE (16)),
           svhealth-alm
                               BIT STRING (SIZE (8)),
           qps-a-sqrt-alm
                               BIT STRING (SIZE (24)),
           omegazero-alm
                               BIT STRING (SIZE (24)),
           m-zero-alm
                               BIT STRING (SIZE (24)),
           gps-omega-alm
                               BIT STRING (SIZE (24)),
           gps-af-zero-alm
                               BIT STRING (SIZE (11)),
           qps-af-one-alm
                               BIT STRING (SIZE (11)),
                               ProtocolExtensionContainer { { Satellite-Almanac-Information-ExtItemIEs} }
           iE-Extensions
                                                                                                              OPTIONAL,
            . . .
-- Includes the GPS-Almanac-Information for the 17<sup>th</sup> through 32<sup>nd</sup> satellites.
Satellite-Almanac-Information-ExtItemIEs RNSAP-PROTOCOL-EXTENSION ::= {
    . . .
}
GPSInformation ::= SEQUENCE (SIZE (1..maxNoGPSTypes)) OF
    SEOUENCE {
        gPSInformationItem
                               ENUMERATED {
           gPS-NavigationModel-and-TimeRecovery,
           qPS-Ionospheric-Model,
           qPS-UTC-Model,
           qPS-Almanac,
           gPS-RealTime-Integrity,
           . . .
        },
                               ProtocolExtensionContainer { { GPSInformation-ExtIEs } }
       iE-Extensions
                                                                                            OPTIONAL,
        . . .
-- This IE shall be present if the Information Type IE indicates "GPS Information"
GPSInformation-ExtIEs RNSAP-PROTOCOL-EXTENSION ::= {
    . . .
}
GPS-Ionospheric-Model ::= SEQUENCE {
    alpha-zero-ionos
                           BIT STRING (SIZE (8)),
```

```
alpha-one-ionos
                            BIT STRING (SIZE (8)),
    alpha-two-ionos
                            BIT STRING (SIZE (8)),
    alpha-three-ionos
                            BIT STRING (SIZE (8)),
    beta-zero-ionos
                            BIT STRING (SIZE (8)),
    beta-one-ionos
                            BIT STRING (SIZE (8)),
    beta-two-ionos
                            BIT STRING (SIZE (8)),
    beta-three-ionos
                            BIT STRING (SIZE (8)),
    iE-Extensions
                            ProtocolExtensionContainer { { GPS-Ionospheric-Model-ExtIEs } }
                                                                                                  OPTIONAL.
    . . .
GPS-Ionospheric-Model-ExtIEs RNSAP-PROTOCOL-EXTENSION ::= {
    . . .
GPS-NavigationModel-and-TimeRecovery ::= SEQUENCE (SIZE (1..maxNoSat)) OF
    SEOUENCE {
       tx-tow-nav
                                        INTEGER (0..1048575),
        sAT-ID
                                        SAT-ID,
        tlm-message-nav
                                        BIT STRING (SIZE (14)),
        tlm-revd-c-nav
                                        BIT STRING (SIZE (2)),
       ho-word-nav
                                        BIT STRING (SIZE (22)),
       w-n-nav
                                        BIT STRING (SIZE (10)),
        ca-or-p-on-12-nav
                                        BIT STRING (SIZE (2)),
       user-range-accuracy-index-nav
                                        BIT STRING (SIZE (4)),
        sv-health-nav
                                        BIT STRING (SIZE (6)),
        iodc-nav
                                        BIT STRING (SIZE (10)),
       12-p-dataflag-nav
                                        BIT STRING (SIZE (1)),
        sfl-reserved-nav
                                        BIT STRING (SIZE (87)),
                                        BIT STRING (SIZE (8)),
        t-qd-nav
        t-oc-nav
                                        BIT STRING (SIZE (16)),
        a-f-2-nav
                                        BIT STRING (SIZE (8)),
        a-f-1-nav
                                        BIT STRING (SIZE (16)),
       a-f-zero-nav
                                        BIT STRING (SIZE (22)),
       c-rs-nav
                                        BIT STRING (SIZE (16)),
       delta-n-nav
                                        BIT STRING (SIZE (16)),
       m-zero-nav
                                        BIT STRING (SIZE (32)),
        c-uc-nav
                                        BIT STRING (SIZE (16)),
        qps-e-nav
                                        BIT STRING (SIZE (32)),
        c-us-nav
                                        BIT STRING (SIZE (16)),
        a-sqrt-nav
                                        BIT STRING (SIZE (32)),
        t-oe-nav
                                        BIT STRING (SIZE (16)),
        fit-interval-flag-nav
                                        BIT STRING (SIZE (1)),
                                        BIT STRING (SIZE (5)),
        aodo-nav
        c-ic-nav
                                        BIT STRING
                                                   (SIZE (16)),
        omega-zero-nav
                                        BIT STRING (SIZE (32)),
        c-is-nav
                                        BIT STRING (SIZE (16)),
        i-zero-nav
                                        BIT STRING (SIZE (32)),
        c-rc-nav
                                        BIT STRING (SIZE (16)),
        qps-omega-nav
                                        BIT STRING (SIZE (32)),
        omegadot-nav
                                        BIT STRING (SIZE (24)),
        idot-nav
                                        BIT STRING (SIZE (14)),
        spare-zero-fill
                                        BIT STRING (SIZE (20)),
        iE-Extensions
                                        ProtocolExtensionContainer { { GPS-NavigationModel-and-TimeRecoveryItem-ExtIEs } }
                                                                                                                               OPTIONAL,
```

```
. . .
    }
GPS-NavigationModel-and-TimeRecoveryItem-ExtIEs RNSAP-PROTOCOL-EXTENSION ::= {
    . . .
}
GPS-RealTime-Integrity ::= CHOICE {
    badSatellites
                                BadSatellites,
    noBadSatellite
                                NULL
}
GPS-RX-POS ::= SEQUENCE {
    geographicalCoordinate
                                GeographicalCoordinate,
    altitudeAndDirection
                                GA-AltitudeAndDirection,
    iE-Extensions
                                ProtocolExtensionContainer { { GPS-RX-POS-ExtIEs } } OPTIONAL,
    . . .
}
GPS-RX-POS-ExtIEs RNSAP-PROTOCOL-EXTENSION ::= {
    . . .
GPS-Status-Health ::= ENUMERATED {
  udre-1-0,
  udre-0-75.
  udre-0-5,
  udre-0-3,
  udre-0-1,
  no-data,
   invalid-data
GPSTOW ::= INTEGER (0..604799)
GPS-UTC-Model ::= SEQUENCE {
    a-one-utc
                          BIT STRING (SIZE (24)),
    a-zero-utc
                          BIT STRING (SIZE (32)),
    t-ot-utc
                         BIT STRING (SIZE (8)),
    delta-t-ls-utc
                         BIT STRING (SIZE (8)),
    w-n-t-utc
                          BIT STRING (SIZE (8)),
    w-n-lsf-utc
                         BIT STRING (SIZE (8)),
    dn-utc
                          BIT STRING (SIZE (8)),
    delta-t-lsf-utcBIT STRING (SIZE (8)),iE-ExtensionsProtocolExtensionContainer { GPS-UTC-Model-ExtIEs} }
                                                                                         OPTIONAL,
    . . .
}
GPS-UTC-Model-ExtIEs RNSAP-PROTOCOL-EXTENSION ::= {
    . . .
}
Guaranteed-Rate-Information ::= SEQUENCE {
    guaranteed-UL-Rate
                                Guaranteed-Rate OPTIONAL,
```

```
guaranteed-DL-Rate
                                Guaranteed-Rate OPTIONAL,
    iE-Extensions
                                ProtocolExtensionContainer { {Guaranteed-Rate-Information-ExtIEs } } OPTIONAL,
    . . .
Guaranteed-Rate-Information-ExtIEs RNSAP-PROTOCOL-EXTENSION ::= {
    . . .
}
Guaranteed-Rate
                      ::= INTEGER (1..maxNrOfTFs)
-- "1": TFI 0, "2": TFI 1, "3": TFI 2, ...
-- H
HARO-Info-for-E-DCH ::= ENUMERATED {
    rv0.
    rvtable
}
HARQ-MemoryPartitioning ::= CHOICE {
    implicit
                    HARQ-MemoryPartitioning-Implicit,
    explicit
                    HARQ-MemoryPartitioning-Explicit,
    . . .
    l
HARQ-MemoryPartitioning-Implicit
                                   ::= SEOUENCE
    number-of-Processes
                                INTEGER (1..8,...),
    iE-Extensions
                                ProtocolExtensionContainer { { HARQ-MemoryPartitioning-Implicit-ExtIEs } }
                                                                                                                   OPTIONAL,
    . . .
}
HARQ-MemoryPartitioning-Implicit-ExtIEs RNSAP-PROTOCOL-EXTENSION ::= {
    . . .
}
HARQ-MemoryPartitioning-Explicit
                                    ::= SEQUENCE {
    hARQ-MemoryPartitioningList
                                        HARQ-MemoryPartitioningList,
                                         ProtocolExtensionContainer { { HARO-MemoryPartitioning-Explicit-ExtIEs } }
    iE-Extensions
                                                                                                                            OPTIONAL,
    . . .
}
HARQ-MemoryPartitioning-Explicit-ExtIEs RNSAP-PROTOCOL-EXTENSION ::= {
    . . .
}
HARQ-MemoryPartitioningList ::= SEQUENCE (SIZE (1..maxNrOfHARQProc)) OF HARQ-MemoryPartitioningItem
HARQ-MemoryPartitioningItem ::= SEQUENCE {
    process-Memory-Size
                                         ENUMERATED
                                         hms800, hms1600, hms2400, hms3200, hms4000,
                                         hms4800, hms5600, hms6400, hms7200, hms8000,
                                         hms8800, hms9600, hms10400, hms11200, hms12000,
                                         hms12800, hms13600, hms14400, hms15200, hms16000,
                                         hms17600, hms19200, hms20800, hms22400, hms24000,
```

```
hms25600, hms27200, hms28800, hms30400, hms32000,
                                        hms36000, hms40000, hms44000, hms48000, hms52000,
                                        hms56000, hms60000, hms64000, hms68000, hms72000,
                                        hms76000, hms80000, hms88000, hms96000, hms104000,
                                        hms112000, hms120000, hms128000, hms136000, hms144000,
                                        hms152000, hms160000, hms176000, hms192000, hms208000,
                                        hms224000, hms240000, hms256000, hms272000, hms288000,
                                        hms304000,...},
    iE-Extensions
                                        ProtocolExtensionContainer { { HARQ-MemoryPartitioningItem-ExtIEs } }
                                                                                                                     OPTIONAL,
    . . .
HARO-MemoryPartitioningItem-ExtIEs RNSAP-PROTOCOL-EXTENSION ::= {
HARO-Preamble-Mode ::= ENUMERATED {
  mode0,
   mode1
}
HARQ-Process-Allocation-2ms-EDCH ::= BIT STRING ( SIZE(maxNrOfEDCHHARQProcesses2msEDCH) )
HARO-Preamble-Mode-Activation-Indicator ::=ENUMERATED
    hargPreambleModeSupported
}
HCS-Prio
           ::= INTEGER (0..7)
-- 0 = lowest priority, ...7 = highest priority
HSDSCH-Configured-Indicator ::= ENUMERATED {
    configured-HS-DSCH,
    no-configured-HS-DSCH
}
HSDSCH-FDD-Information ::= SEQUENCE {
    hSDSCH-MACdFlows-Information
                                                HSDSCH-MACdFlows-Information,
    uE-Capabilities-Info
                                                UE-Capabilities-Info,
    mAChs-Reordering-Buffer-Size-for-RLC-UM
                                                MAChsReorderingBufferSize-for-RLC-UM,
    cgiFeedback-CycleK
                                                COI-Feedback-Cycle,
                                                CQI-RepetitionFactor
    cgiRepetitionFactor
                                                                                             OPTIONAL,
    -- This IE shall be present if the CQI Feedback Cycle k IE is set to a value greater than 0.
    ackNackRepetitionFactor
                                                AckNack-RepetitionFactor,
    cqiPowerOffset
                                                CQI-Power-Offset,
    ackPowerOffset
                                                Ack-Power-Offset,
    nackPowerOffset
                                                Nack-Power-Offset,
   hsscch-PowerOffset
                                                HSSCCH-PowerOffset
                                                                                             OPTIONAL,
    iE-Extensions
                                                ProtocolExtensionContainer { { HSDSCH-FDD-Information-ExtIEs } }
                                                                                                                        OPTIONAL,
    . . .
HSDSCH-FDD-Information-ExtIEs RNSAP-PROTOCOL-EXTENSION ::=
{ ID id-HARQ-Preamble-Mode CRITICALITY ignore
                                                     EXTENSION
                                                                HARQ-Preamble-Mode PRESENCE optional },
    . . .
```

HSDSCH-FDD-Information-Response ::= SEQUENCE { hSDSCH-MACdFlow-Specific-InfoList-Response HSDSCH-MACdFlow-Specific-InfoList-Response OPTIONAL, hSSCCH-Specific-InfoList-Response HSSCCH-FDD-Specific-InfoList-Response OPTIONAL. hSPDSCH-and-HSSCCH-ScramblingCode DL-ScramblingCode OPTIONAL, Measurement-Power-Offset measurement-Power-Offset OPTIONAL. hARO-MemoryPartitioning HARO-MemoryPartitioning OPTIONAL, iE-Extensions ProtocolExtensionContainer { { HSDSCH-FDD-Information-Response-ExtIEs } } OPTIONAL, HSDSCH-FDD-Information-Response-ExtIEs RNSAP-PROTOCOL-EXTENSION ::= { ID id-User-Plane-Congestion-Fields-Inclusion CRITICALITY ignore EXTENSION User-Plane-Congestion-Fields-Inclusion PRESENCE optional } | ID id-HARO-Preamble-Mode-Activation-Indicator CRITICALITY ignore EXTENSION HARO-Preamble-Mode-Activation-Indicator PRESENCE optional }, HSDSCH-Information-to-Modify ::= SEQUENCE hSDSCH-MACdFlow-Specific-InfoList-to-Modify HSDSCH-MACdFlow-Specific-InfoList-to-Modify OPTIONAL, priorityQueue-Info-to-Modify PriorityQueue-InfoList-to-Modify OPTIONAL, mAChs-Reordering-Buffer-Size-for-RLC-UM MAChsReorderingBufferSize-for-RLC-UM OPTIONAL, cqiFeedback-CycleK CQI-Feedback-Cycle OPTIONAL, -- For FDD only cgiRepetitionFactor COI-RepetitionFactor OPTIONAL, -- For FDD only ackNackRepetitionFactor AckNack-RepetitionFactor OPTIONAL, -- For FDD only cqiPowerOffset COI-Power-Offset -- For FDD only OPTIONAL, ackPowerOffset Ack-Power-Offset -- For FDD only OPTIONAL, nackPowerOffset Nack-Power-Offset OPTIONAL, -- For FDD only hsscch-PowerOffset HSSCCH-PowerOffset OPTIONAL, -- For FDD only HSSCCH-Code-Change-Grant hSSCCH-CodeChangeGrant OPTIONAL, TDD-AckNack-Power-Offset tDDAckNackPowerOffset OPTIONAL, -- For TDD only iE-Extensions ProtocolExtensionContainer { { HSDSCH-Information-to-Modify-ExtIEs } } OPTIONAL, . . . HSDSCH-Information-to-Modify-Extles RNSAP-PROTOCOL-EXTENSION ::= { ID id-HARQ-Preamble-Mode CRITICALITY ignore EXTENSION HARQ-Preamble-Mode PRESENCE optional }, . . . HSDSCH-Information-to-Modify-Unsynchronised ::= SEQUENCE hSDSCH-MACdFlow-Specific-InfoList-to-Modify HSDSCH-MACdFlow-Specific-InfoList-to-Modify OPTIONAL. priorityQueueInfotoModifyUnsynchronised PriorityQueue-InfoList-to-Modify-Unsynchronised OPTIONAL, cgiPowerOffset COI-Power-Offset OPTIONAL, -- For FDD only ackPowerOffset Ack-Power-Offset OPTIONAL, -- For FDD only nackPowerOffset Nack-Power-Offset OPTIONAL, -- For FDD only hsscch-PowerOffset HSSCCH-PowerOffset OPTIONAL, -- Only for FDD tDDAckNackPowerOffset TDD-AckNack-Power-Offset OPTIONAL, -- For TDD only iE-Extensions ProtocolExtensionContainer { { HSDSCH-Information-to-Modify-Unsynchronised-ExtIEs } } OPTIONAL, . . .

HSDSCH-Information-to-Modify-Unsynchronised-ExtIEs RNSAP-PROTOCOL-EXTENSION ::= {

. . .

}

```
{ ID id-HARQ-Preamble-Mode CRITICALITY ignore
                                                     EXTENSION
                                                                 HARQ-Preamble-Mode PRESENCE optional },
HSDSCH-MACdFlow-ID ::= INTEGER (0..maxNrOfMACdFlows-1)
HSDSCH-MACdFlow-Specific-InfoList ::= SEQUENCE (SIZE (1..maxNrOfMACdFlows)) OF HSDSCH-MACdFlow-Specific-InfoItem
HSDSCH-MACdFlow-Specific-InfoItem ::= SEQUENCE {
                                        HSDSCH-MACdFlow-ID,
    hSDSCH-MACdFlow-ID
    allocationRetentionPriority
                                        AllocationRetentionPriority,
    trafficClass
                                        TrafficClass,
    bindingID
                                        BindingID
                                                                                 OPTIONAL.
    transportLayerAddress
                                        TransportLayerAddress
                                                                                 OPTIONAL.
    iE-Extensions
                                        ProtocolExtensionContainer { { HSDSCH-MACdFlow-Specific-InfoItem-ExtIEs } }
                                                                                                                           OPTIONAL,
    . . .
HSDSCH-MACdFlow-Specific-InfoItem-ExtIEs RNSAP-PROTOCOL-EXTENSION ::= {
    . . .
HSDSCH-MACdFlow-Specific-InfoList-Response ::= SEQUENCE (SIZE (0..maxNrOfMACdFlows)) OF HSDSCH-MACdFlow-Specific-InfoItem-Response
HSDSCH-MACdFlow-Specific-InfoItem-Response ::= SEQUENCE
    hSDSCH-MACdFlow-ID
                                        HSDSCH-MACdFlow-ID,
    bindingID
                                        BindingID
                                                                                 OPTIONAL,
    transportLayerAddress
                                        TransportLayerAddress
                                                                                 OPTIONAL,
    hSDSCH-Initial-Capacity-Allocation HSDSCH-Initial-Capacity-Allocation
                                                                                 OPTIONAL,
                                        ProtocolExtensionContainer { { HSDSCH-MACdFlow-Specific-InfoItem-Response-ExtIEs } }
    iE-Extensions
                                                                                                                                    OPTIONAL,
    . . .
HSDSCH-MACdFlow-Specific-InfoItem-Response-ExtIEs RNSAP-PROTOCOL-EXTENSION ::= {
    . . .
HSDSCH-MACdFlow-Specific-InfoList-to-Modify ::= SEQUENCE (SIZE (1..maxNrOfMACdFlows)) OF HSDSCH-MACdFlow-Specific-InfoItem-to-Modify
HSDSCH-MACdFlow-Specific-InfoItem-to-Modify ::= SEQUENCE {
    hSDSCH-MACdFlow-ID
                                        HSDSCH-MACdFlow-ID,
    allocationRetentionPriority
                                        AllocationRetentionPriority
                                                                                 OPTIONAL,
    transportBearerRequestIndicator
                                        TransportBearerRequestIndicator,
                                        TrafficClass
    trafficClass
                                                                                 OPTIONAL,
    bindingID
                                        BindingID
                                                                                 OPTIONAL,
    transportLayerAddress
                                        TransportLayerAddress
                                                                                 OPTIONAL,
    iE-Extensions
                                        ProtocolExtensionContainer { { HSDSCH-MACdFlow-Specific-InfoItem-to-Modify-ExtIEs } }
                                                                                                                                        OPTIONAL,
    . . .
HSDSCH-MACdFlow-Specific-InfoItem-to-Modify-Extles RNSAP-PROTOCOL-EXTENSION ::= {
```

```
HSDSCH-MACdFlows-Information ::= SEQUENCE {
    hSDSCH-MACdFlow-Specific-Info
                                                     HSDSCH-MACdFlow-Specific-InfoList,
    priorityOueue-Info
                                                     PriorityOueue-InfoList,
    iE-Extensions
                                                     ProtocolExtensionContainer { { HSDSCH-MACdFlows-Information-ExtIEs } }
                                                                                                                                     OPTIONAL,
    . . .
ļ
HSDSCH-MACdFlows-Information-ExtIEs RNSAP-PROTOCOL-EXTENSION ::= {
    . . .
}
HSDSCH-MACdFlows-to-Delete ::= SEOUENCE (SIZE (1..maxNrOfMACdFlows)) OF HSDSCH-MACdFlows-to-Delete-Item
HSDSCH-MACdFlows-to-Delete-Item ::= SEQUENCE {
    hsDSCH-MACdFlow-ID
                                         HSDSCH-MACdFlow-ID,
                                         ProtocolExtensionContainer { { HSDSCH-MACdFlows-to-Delete-Item-ExtIEs } }
    iE-Extensions
                                                                                                                         OPTIONAL,
    . . .
}
HSDSCH-MACdFlows-to-Delete-Item-ExtIEs RNSAP-PROTOCOL-EXTENSION ::= {
    . . .
HSDSCH-Initial-Capacity-Allocation::= SEQUENCE (SIZE (1..maxNrOfPrioQueues)) OF HSDSCH-Initial-Capacity-AllocationItem
HSDSCH-Initial-Capacity-AllocationItem ::= SEQUENCE {
    schedulingPriorityIndicator
                                    SchedulingPriorityIndicator,
    maximum-MACdPDU-Size
                                    MACdPDU-Size,
    hSDSCH-InitialWindowSize
                                    HSDSCH-InitialWindowSize,
    iE-Extensions
                                    ProtocolExtensionContainer { {HSDSCH-Initial-Capacity-AllocationItem-ExtIEs } } OPTIONAL,
    . . .
}
HSDSCH-Initial-Capacity-AllocationItem-ExtIEs RNSAP-PROTOCOL-EXTENSION ::= {
    . . .
}
HSDSCH-InitialWindowSize
                                    ::= INTEGER (1..255)
-- Number of MAC-d PDUs.
HSDSCH-RNTI ::= INTEGER (0..65535)
HS-DSCH-serving-cell-change-information ::= SEQUENCE {
    hS-PDSCH-RLID
                                RL-ID,
    hSDSCH-FDD-Information
                                HSDSCH-FDD-Information
                                                                                                                      OPTIONAL,
                                ProtocolExtensionContainer { { HS-DSCH-serving-cell-change-information-ExtIEs } }
    iE-Extensions
                                                                                                                      OPTIONAL,
    . . .
}
HS-DSCH-serving-cell-change-information-ExtIEs RNSAP-PROTOCOL-EXTENSION ::= {
    . . .
}
```

```
HS-DSCH-serving-cell-change-informationResponse ::= SEQUENCE {
    hS-DSCH-serving-cell-choice
                                    HS-DSCH-serving-cell-change-choice,
    iE-Extensions
                                     ProtocolExtensionContainer { { HS-DSCH-serving-cell-change-informationResponse-ExtIEs } } OPTIONAL,
    . . .
HS-DSCH-serving-cell-change-informationResponse-ExtIEs RNSAP-PROTOCOL-EXTENSION ::= {
    . . .
}
HS-DSCH-serving-cell-change-choice ::= CHOICE {
    hS-serving-cell-change-successful
                                             HS-serving-cell-change-successful,
    hS-serving-cell-change-unsuccessful
                                             HS-serving-cell-change-unsuccessful,
    . . .
}
HS-serving-cell-change-successful ::= SEQUENCE
    hSDSCH-FDD-Information-Response
                                         HSDSCH-FDD-Information-Response,
    hSDSCH-RNTI
                                         HSDSCH-RNTI,
                                         ProtocolExtensionContainer { { HS-serving-cell-change-successful-ExtIEs } } OPTIONAL,
    iE-Extensions
    . . .
HS-serving-cell-change-successful-ExtIEs RNSAP-PROTOCOL-EXTENSION ::= {
    . . .
HS-serving-cell-change-unsuccessful ::= SEQUENCE {
    cause
                                     Cause,
    iE-Extensions
                                     ProtocolExtensionContainer { { HS-serving-cell-change-unsuccessful-ExtIEs } } OPTIONAL,
    . . .
}
HS-serving-cell-change-unsuccessful-ExtIEs RNSAP-PROTOCOL-EXTENSION ::= {
    . . .
HSDSCH-TDD-Information ::= SEQUENCE {
    hSDSCH-MACdFlows-Information
                                                 HSDSCH-MACdFlows-Information,
    uE-Capabilities-Info
                                                 UE-Capabilities-Info,
    mAChs-Reordering-Buffer-Size-for-RLC-UM
                                                 MAChsReorderingBufferSize-for-RLC-UM,
    tDD-AckNack-Power-Offset
                                                 TDD-AckNack-Power-Offset,
    iE-Extensions
                                                 ProtocolExtensionContainer { { HSDSCH-TDD-Information-ExtIEs } }
                                                                                                                          OPTIONAL,
    . . .
}
HSDSCH-TDD-Information-ExtIEs RNSAP-PROTOCOL-EXTENSION ::= {
    . . .
HSDSCH-TDD-Information-Response ::= SEQUENCE {
```

```
hSDSCH-MACdFlow-Specific-InfoList-Response
                                                     HSDSCH-MACdFlow-Specific-InfoList-Response
                                                                                                      OPTIONAL,
   hSSCCH-TDD-Specific-InfoList-Response
                                                     HSSCCH-TDD-Specific-InfoList-Response
                                                                                                      OPTIONAL,
-- Not Applicable to 1.28Mcps TDD
   hSSCCH-TDD-Specific-InfoList-Response-LCR
                                                     HSSCCH-TDD-Specific-InfoList-Response-LCR
                                                                                                      OPTIONAL,
-- Not Applicable to 3.84Mcps TDD
    hSPDSCH-TDD-Specific-InfoList-Response
                                                     HSPDSCH-TDD-Specific-InfoList-Response
                                                                                                      OPTIONAL,
    hSPDSCH-TDD-Specific-InfoList-Response-LCR
                                                     HSPDSCH-TDD-Specific-InfoList-Response-LCR
                                                                                                      OPTIONAL,
    hARO-MemoryPartitioning
                                                     HARO-MemoryPartitioning
                                                                                                      OPTIONAL,
    iE-Extensions
                                                     ProtocolExtensionContainer { { HSDSCH-TDD-Information-Response-ExtIEs } }
                                                                                                                                        OPTIONAL,
HSDSCH-TDD-Information-Response-ExtIEs RNSAP-PROTOCOL-EXTENSION ::= {
{ ID id-User-Plane-Congestion-Fields-Inclusion CRITICALITY ignore EXTENSION User-Plane-Congestion-Fields-Inclusion
                                                                                                                           PRESENCE optional },
    . . .
HSPDSCH-TDD-Specific-InfoList-Response ::= SEOUENCE (SIZE (0..maxNrOfDLTs)) OF HSPDSCH-TDD-Specific-InfoItem-Response
HSPDSCH-TDD-Specific-InfoItem-Response ::= SEQUENCE {
    timeslot
                                                     TimeSlot,
    midambleShiftAndBurstType
                                                     MidambleShiftAndBurstType,
                                                     ProtocolExtensionContainer { { HSPDSCH-TDD-Specific-InfoItem-Response-ExtIEs } }
   iE-Extensions
    OPTIONAL,
    . . .
HSPDSCH-TDD-Specific-InfoItem-Response-ExtIEs RNSAP-PROTOCOL-EXTENSION ::= {
    . . .
}
HSPDSCH-TDD-Specific-InfoList-Response-LCR ::= SEQUENCE (SIZE (1.. maxNrOfDLTsLCR)) OF HSPDSCH-TDD-Specific-InfoItem-Response-LCR
HSPDSCH-TDD-Specific-InfoItem-Response-LCR ::= SEQUENCE {
    timeslotLCR
                                                 TimeSlotLCR,
   midambleShiftLCR
                                                MidambleShiftLCR,
   iE-Extensions
                                                 ProtocolExtensionContainer { { HSPDSCH-TDD-Specific-InfoItem-Response-LCR-ExtIEs } }
    OPTIONAL,
    . . .
HSPDSCH-TDD-Specific-InfoItem-Response-LCR-ExtIEs RNSAP-PROTOCOL-EXTENSION ::= {
    . . .
}
HSSCCH-FDD-Specific-InfoList-Response ::= SEQUENCE (SIZE (0..maxNrOfHSSCCHCodes)) OF HSSCCH-FDD-Specific-InfoItem-Response
HSSCCH-FDD-Specific-InfoItem-Response ::= SEQUENCE {
    code-Number
                                                     INTEGER (0..127),
                                                     ProtocolExtensionContainer { { HSSCCH-FDD-Specific-InfoItem-Response-ExtIEs } }
    iE-Extensions
    OPTIONAL,
    . . .
```

```
HSSCCH-FDD-Specific-InfoItem-Response-ExtIEs RNSAP-PROTOCOL-EXTENSION ::= {
    . . .
}
HSSCCH-PowerOffset ::= INTEGER (0..255)
-- PowerOffset = -32 + offset * 0.25
-- Unit dB, Range -32dB .. +31.75dB, Step +0.25dB
HSSCCH-TDD-Specific-InfoList-Response ::= SEQUENCE (SIZE (0..maxNrOfHSSCCHCodes)) OF HSSCCH-TDD-Specific-InfoItem-Response
HSSCCH-TDD-Specific-InfoItem-Response ::= SEQUENCE {
    timeslot
                                                     TimeSlot,
    midambleShiftAndBurstType
                                                     MidambleShiftAndBurstType,
    tDD-ChannelisationCode
                                                     TDD-ChannelisationCode,
    hSSICH-Info
                                                     HSSICH-Info,
    iE-Extensions
                                                     ProtocolExtensionContainer { { HSSCCH-TDD-Specific-InfoItem-Response-ExtIEs } }
    OPTIONAL,
    . . .
ļ
HSSCCH-TDD-Specific-InfoItem-Response-ExtIEs RNSAP-PROTOCOL-EXTENSION ::= {
    . . .
}
HSSCCH-TDD-Specific-InfoList-Response-LCR ::= SEQUENCE (SIZE (0..maxNrOfHSSCCHCodes)) OF HSSCCH-TDD-Specific-InfoItem-Response-LCR
HSSCCH-TDD-Specific-InfoItem-Response-LCR ::= SEQUENCE {
    timeslotLCR
                                                 TimeSlotLCR,
    midambleShiftLCR
                                                 MidambleShiftLCR,
    first-TDD-ChannelisationCode
                                                 TDD-ChannelisationCode,
    second-TDD-ChannelisationCode
                                            TDD-ChannelisationCode,
    hSSICH-InfoLCR
                                                 HSSICH-InfoLCR,
    iE-Extensions
                                                 ProtocolExtensionContainer { { HSSCCH-TDD-Specific-InfoItem-Response-LCR-ExtIEs } }
    OPTIONAL,
    . . .
HSSCCH-TDD-Specific-InfoItem-Response-LCR-ExtIEs RNSAP-PROTOCOL-EXTENSION ::= {
    . . .
}
HSSICH-Info ::= SEQUENCE {
    hsSICH-ID
                                                     HS-SICH-ID,
    timeslot
                                                     TimeSlot,
    midambleShiftAndBurstType
                                                     MidambleShiftAndBurstType,
    tDD-ChannelisationCode
                                                     TDD-ChannelisationCode,
    iE-Extensions
                                                     ProtocolExtensionContainer { { HSSICH-Info-ExtIEs } }
                                                                                                                   OPTIONAL,
    . . .
}
HSSICH-Info-Extles RNSAP-PROTOCOL-EXTENSION ::= {
    . . .
}
```

```
HSSICH-InfoLCR ::= SEQUENCE {
    hsSICH-ID
                                                     HS-SICH-ID,
    timeslotLCR
                                                     TimeSlotLCR.
    midambleShiftLCR
                                                     MidambleShiftLCR,
    tDD-ChannelisationCode
                                                 TDD-ChannelisationCode,
                                                     ProtocolExtensionContainer { { HSSICH-Info-LCR-ExtIEs } }
    iE-Extensions
                                                                                                                      OPTIONAL,
    . . .
}
HSSICH-Info-LCR-ExtIEs RNSAP-PROTOCOL-EXTENSION ::= {
    . . .
}
HS-SICH-Reception-Quality-Value ::= SEQUENCE
    failed-HS-SICH
                                HS-SICH-failed,
    missed-HS-SICH
                                HS-SICH-missed,
    total-HS-SICH
                                HS-SICH-total,
                                ProtocolExtensionContainer { { HS-SICH-Reception-Ouality-Value-ExtIEs } } OPTIONAL,
    iE-Extensions
. . .
}
HS-SICH-Reception-Quality-Value-ExtIEs RNSAP-PROTOCOL-EXTENSION ::= {
    . . .
HS-SICH-failed ::= INTEGER (0..20)
HS-SICH-missed ::= INTEGER (0..20)
HS-SICH-total ::= INTEGER (0..20)
HS-SICH-Reception-Quality-Measurement-Value ::= INTEGER (0..20)
-- According to mapping in [23]
HS-SICH-ID ::= INTEGER (0..31)
HSSCCH-CodeChangeIndicator ::= ENUMERATED {
    hsSCCHCodeChangeNeeded
}
HSSCCH-Code-Change-Grant
                            ::= ENUMERATED {
    changeGranted
HSDSCH-FDD-Update-Information ::= SEQUENCE {
    hsSCCHCodeChangeIndicator
                                                     HSSCCH-CodeChangeIndicator
                                                                                                  OPTIONAL,
    cqiFeedback-CycleK
                                                     COI-Feedback-Cvcle
                                                                                                  OPTIONAL,
    cgiRepetitionFactor
                                                     CQI-RepetitionFactor
                                                                                                  OPTIONAL,
    ackNackRepetitionFactor
                                                     AckNack-RepetitionFactor
                                                                                                  OPTIONAL,
    cqiPowerOffset
                                                     COI-Power-Offset
                                                                                                  OPTIONAL,
    ackPowerOffset
                                                     Ack-Power-Offset
                                                                                                  OPTIONAL,
    nackPowerOffset
                                                     Nack-Power-Offset
                                                                                                  OPTIONAL,
                                                     ProtocolExtensionContainer { { HSDSCH-FDD-Update-Information-ExtIEs } }
    iE-Extensions
                                                                                                                                   OPTIONAL,
    . . .
```

```
}
HSDSCH-FDD-Update-Information-ExtIEs RNSAP-PROTOCOL-EXTENSION ::= {
    . . .
}
HSDSCH-TDD-Update-Information ::= SEQUENCE {
    hsSCCHCodeChangeIndicator
                                                     HSSCCH-CodeChangeIndicator
                                                                                                  OPTIONAL,
    tDDAckNackPowerOffset
                                                     TDD-AckNack-Power-Offset
                                                                                                  OPTIONAL,
    iE-Extensions
                                                     ProtocolExtensionContainer { { HSDSCH-TDD-Update-Information-ExtIEs } }
                                                                                                                                  OPTIONAL,
    . . .
}
HSDSCH-TDD-Update-Information-ExtIEs RNSAP-PROTOCOL-EXTENSION ::= {
    . . .
}
-- I
IMEI
            ::= OCTET STRING (SIZE(8))
IMEISV
            ::= OCTET STRING (SIZE(8))
IMSI
            ::= OCTET STRING (SIZE(3..8))
InformationAvailable::= SEQUENCE {
    requestedDataValue
                            RequestedDataValue,
    iE-Extensions
                            ProtocolExtensionContainer { { InformationAvailable-ExtIEs} }
                                                                                                  OPTIONAL,
    . . .
}
InformationAvailable-ExtIEs RNSAP-PROTOCOL-EXTENSION ::= {
    . . .
}
InformationExchangeID ::= INTEGER (0..1048575)
InformationNotAvailable ::= NULL
InformationReportCharacteristics ::= CHOICE {
    onDemand
                            NULL,
                            PeriodicInformation,
    periodic
    onModification
                            OnModificationInformation,
    . . .
}
InformationReportPeriodicity ::= CHOICE {
    min
                    INTEGER (1..60,...),
-- Unit min, Step 1min
    hour
                    INTEGER (1..24,...),
-- Unit hour, Step 1hour
    . . .
}
```

```
InformationThreshold ::= CHOICE {
    dGPSThreshold
                        DGPSThreshold,
    . . .
}
InformationType ::= SEQUENCE {
    informationTypeItem
                            ENUMERATED {
        gA-AccessPointPositionwithAltitude,
        gA-AccessPointPosition,
        iPDLParameters,
        gPSInformation,
        dGPSCorrections,
        qPS-RX-POS,
        sFNSFN-GA-AccessPointPosition,
        . . . ,
        cell-Capacity-Class,
       nACC-Related-Data,
       mBMSBearerServiceFullAddress,
        interFrequencyCellInformation
    },
    gPSInformation
                                GPSInformation
                                                         OPTIONAL,
    iE-Extensions
                                ProtocolExtensionContainer { { InformationType-ExtIEs } }
                                                                                                  OPTIONAL,
    . . .
-- The GPS Information IE shall be present if the Information Exchange Type IE indicates "GPS Information"
-- For information exchange on the Iur-q interface, only the Cell Capacity Class is used.
InformationType-ExtIEs RNSAP-PROTOCOL-EXTENSION ::= {
    . . .
}
Initial-DL-DPCH-TimingAdjustment-Allowed ::= ENUMERATED {
    initial-DL-DPCH-TimingAdjustment-Allowed
}
                       ::= ENUMERATED {active, inactive}
InnerLoopDLPCStatus
IPDLParameters ::= CHOICE {
    iPDL-FDD-Parameters
                                IPDL-FDD-Parameters,
    iPDL-TDD-Parameters
                                IPDL-TDD-Parameters,
                                                         --3.84Mcps TDD only
    . . . ,
    extension-IPDLParameters
                                Extension-IPDLParameters
}
Extension-IPDLParameters
                           ::= ProtocolIE-Single-Container {{ Extension-IPDLParametersIE }}
Extension-IPDLParametersIE RNSAP-PROTOCOL-IES ::= {
    { ID id-IPDL-TDD-ParametersLCR CRITICALITY reject TYPE IPDL-TDD-ParametersLCR PRESENCE mandatory },
    . . .
}
Inter-Frequency-Cell-List := SEQUENCE (SIZE (0..maxCellsMeas)) OF Inter-Frequency-Cell
```

```
Inter-Frequency-Cell ::= SEQUENCE {
    dL-UARFCN
                                UARFCN.
    uL-UARFCN
                                UARFCN
                                            OPTIONAL,
    primaryScramblingCode
                                PrimaryScramblingCode,
                                ProtocolExtensionContainer { {Inter-Frequency-Cell-ExtIEs} }
    iE-Extensions
                                                                                                   OPTIONAL,
    . . .
Inter-Frequency-Cell-ExtIEs RNSAP-PROTOCOL-EXTENSION ::= {
}
Inter-Frequency-Cell-Information ::= SEQUENCE {
    inter-Frequency-Cell-Information-SIB11
                                                Inter-Frequency-Cell-Information-SIB11,
    inter-Frequency-Cell-Information-SIB12
                                                Inter-Frequency-Cell-Information-SIB12,
                                ProtocolExtensionContainer { { Inter-Frequency-Cell-Information-ExtIEs } } OPTIONAL,
   iE-Extensions
    . . .
}
Inter-Frequency-Cell-Information-ExtIEs RNSAP-PROTOCOL-EXTENSION ::= {
    . . .
}
Inter-Frequency-Cell-Information-SIB11 ::= SEQUENCE (SIZE (0..2)) OF Inter-Frequency-Cells-Information-SIB11-Per-Indication
Inter-Frequency-Cell-Information-SIB12 ::= SEQUENCE (SIZE (0..2)) OF Inter-Frequency-Cells-Information-SIB12-Per-Indication
Inter-Frequency-Cells-Information-SIB11-Per-Indication ::= SEQUENCE {
    inter-Frequency-Cell-Indication-SIB11 Inter-Frequency-Cell-Indication,
    inter-Frequency-Cell-List-SIB11
                                        Inter-Frequency-Cell-SIB11-or-SIB12-List,
                                ProtocolExtensionContainer { { Inter-Frequency-Cells-Information-SIB11-Per-Indication-ExtIEs } } OPTIONAL,
    iE-Extensions
    . . .
}
Inter-Frequency-Cells-Information-SIB11-Per-Indication-Extles RNSAP-PROTOCOL-EXTENSION ::= {
    . . .
Inter-Frequency-Cells-Information-SIB12-Per-Indication ::= SEQUENCE {
    inter-Frequency-Cell-Indication-SIB12 Inter-Frequency-Cell-Indication,
                                        Inter-Frequency-Cell-SIB11-or-SIB12-List,
    inter-Frequency-Cell-List-SIB12
    iE-Extensions
                                ProtocolExtensionContainer { { Inter-Frequency-Cells-Information-SIB12-Per-Indication-ExtIEs } } OPTIONAL,
    . . .
Inter-Frequency-Cells-Information-SIB12-Per-Indication-ExtIEs RNSAP-PROTOCOL-EXTENSION ::= {
Inter-Frequency-Cell-Indication ::= INTEGER (0..1)
Inter-Frequency-Cell-SIB11-or-SIB12-List ::= SEQUENCE (SIZE (0..maxCellSIB11OrSIB12)) OF Inter-Frequency-Cell-SIB11-or-SIB12
```

```
ETSI
```

```
Inter-Frequency-Cell-SIB11-or-SIB12 ::= SEQUENCE {
    interFrequencyCellID
                                InterFrequencyCellID,
    dL-UARFCN
                                UARFCN.
    uL-UARFCN
                                UARFCN
                                             OPTIONAL,
    primaryScramblingCode
                                PrimaryScramblingCode,
                                ProtocolExtensionContainer { {Inter-Frequency-Cell-ExtIEs} }
    iE-Extensions
                                                                                                    OPTIONAL,
    . . .
}
InterFrequencyCellID ::= INTEGER (0..31)
IPDL-FDD-Parameters ::= SEQUENCE {
    iPSpacingFDD
                                IPSpacingFDD,
    iPLength
                                IPLength,
    iPOffset
                                IPOffset,
    seed
                                Seed,
    burstModeParameters
                                BurstModeParameters
                                                         OPTIONAL,
    iE-Extensions
                                ProtocolExtensionContainer { { IPDL-FDD-Parameters-ExtIEs } }
                                                                                                    OPTIONAL,
    . . .
IPDL-FDD-Parameters-ExtIEs RNSAP-PROTOCOL-EXTENSION ::= {
    . . .
}
IPDL-TDD-Parameters ::= SEQUENCE {
    iPSpacingTDD
                                IPSpacingTDD,
    iPStart
                                IPStart,
    iPSlot
                                IPSlot,
    iP-P-CCPCH
                                IP-P-CCPCH,
    burstModeParameters
                                BurstModeParameters
                                                         OPTIONAL,
    iE-Extensions
                                ProtocolExtensionContainer { { IPDL-TDD-Parameters-ExtIEs } }
                                                                                                    OPTIONAL,
    . . .
-- The BurstModeParameters IE shall be included if the Idle Periods are arranged in Burst Mode.
IPDL-TDD-Parameters-ExtIEs RNSAP-PROTOCOL-EXTENSION ::= {
    . . .
}
IPDL-TDD-ParametersLCR ::= SEQUENCE {
    iPSpacingTDD
                                IPSpacingTDD,
    iPStart
                                IPStart,
    iPSub
                                IPSub,
    burstModeParameters
                                BurstModeParameters
                                                         OPTIONAL,
    iE-Extensions
                                ProtocolExtensionContainer { { IPDL-TDD-ParametersLCR-ExtIEs } } OPTIONAL,
    . . .
-- The BurstModeParameters IE shall be included if the Idle Periods are arranged in Burst Mode.
```

```
IPDL-TDD-ParametersLCR-ExtIEs RNSAP-PROTOCOL-EXTENSION ::= {
```

```
. . .
}
IPLength ::= ENUMERATED {
    ipl5,
    ipl10,
    . . .
}
IPMulticastAddress ::= OCTET STRING (SIZE (4..16))
IPOffset ::= INTEGER (0..9)
IP-P-CCPCH ::= ENUMERATED {
    switchOff-1-Frame,
    switchOff-2-Frames
}
IPSlot ::= INTEGER (0..14)
IPSpacingFDD ::= ENUMERATED {
    ipsF5,
    ipsF7,
    ipsF10,
    ipsF15,
    ipsF20,
    ipsF30,
    ipsF40,
    ipsF50,
    . . .
}
IPSpacingTDD ::= ENUMERATED {
    ipsT30,
    ipsT40,
    ipsT50,
    ipsT70,
    ipsT100,
    . . .
}
IPStart ::= INTEGER (0..4095)
IPSub ::= ENUMERATED {
    first,
    second,
    both
}
-- J
-- K
-- L
LAC
                    ::= OCTET STRING (SIZE (2)) --(EXCEPT ('0000'H|'FFFE'H))
```

```
LimitedPowerIncrease ::= ENUMERATED {
    used.
    not-used
}
L3-Information
                           ::= BIT STRING
Load-Value-IncrDecrThres ::= INTEGER(0..100)
Load-Value ::= INTEGER(0..100)
LoadValue ::= SEOUENCE {
       uplinkLoadValue
                            INTEGER(0..100),
        downlinkLoadValue INTEGER(0..100)
}
-- M
MaxNrOfUL-DPCHs
                     ::= INTEGER (1..6)
MAC-c-sh-SDU-Length
                           ::= INTEGER (1..5000)
MAC-c-sh-SDU-LengthList ::= SEQUENCE(SIZE(1..maxNrOfMACcshSDU-Length)) OF MAC-c-sh-SDU-Length
MACdPDU-Size ::= INTEGER (1..5000,...)
MACdPDU-Size-IndexList ::= SEOUENCE (SIZE (1..maxNrOfPDUIndexes)) OF MACdPDU-Size-IndexItem
MACdPDU-Size-IndexItem ::= SEQUENCE {
    sID
                                        SID,
    mACdPDU-Size
                                        MACdPDU-Size,
    iE-Extensions
                                        ProtocolExtensionContainer { { MACdPDU-Size-IndexItem-ExtIEs } }
                                                                                                                 OPTIONAL,
    . . .
}
MACdPDU-Size-IndexItem-ExtIEs RNSAP-PROTOCOL-EXTENSION ::= {
    . . .
}
MACdPDU-Size-IndexList-to-Modify ::= SEQUENCE (SIZE (1..maxNrOfPDUIndexes)) OF MACdPDU-Size-IndexItem-to-Modify
MACdPDU-Size-IndexItem-to-Modify ::= SEQUENCE {
    sID
                                        SID,
    mACdPDU-Size
                                        MACdPDU-Size,
    iE-Extensions
                                        ProtocolExtensionContainer { { MACdPDU-Size-IndexItem-to-Modify-ExtIEs } }
                                                                                                                          OPTIONAL,
    . . .
}
MACdPDU-Size-IndexItem-to-Modify-ExtIEs RNSAP-PROTOCOL-EXTENSION ::= {
    . . .
}
MACes-Guaranteed-Bitrate ::= INTEGER (0..16777215,...)
```

MACeReset-Indicator ::= ENUMERATED {mACeReset}

```
MAChsGuaranteedBitRate ::= INTEGER (0..16777215,...)
MAChsReorderingBufferSize-for-RLC-UM ::= INTEGER (0..300,...)
-- Unit kBytes
MAC-hsWindowSize
                        ::= ENUMERATED {v4, v6, v8, v12, v16, v24, v32,...}
MaximumAllowedULTxPower
                           ::= INTEGER (-50..33)
Max-Bits-MACe-PDU-non-scheduled ::= INTEGER(1..maxNrOfBits-MACe-PDU-non-scheduled)
                          ::= INTEGER (1..224)
MaxNrDLPhysicalchannels
-- 1.28Mcps TDD 97 - 224 are unused
MaxNrDLPhysicalchannelsTS := INTEGER (1..16)
MaxNr-Retransmissions-EDCH ::= INTEGER (0..15)
MaxNrTimeslots
                           ::= INTEGER (1..14)
-- 1.28Mcps values 7-14 are unused
MaxNrULPhysicalchannels
                           ::= INTEGER (1..2)
Max-Set-E-DPDCHs ::= ENUMERATED {
    vN256, vN128, vN64, vN32, vN16, vN8, vN4, v2xN4, v2xN2, v2xN2plus2xN4,
    . . .
-- Values releated to [9]
MBMS-Bearer-Service-Full-Address ::= SEQUENCE {
    accessPointName
                                           AccessPointName,
   iPMulticastAddress
                                            IPMulticastAddress,
                                        ProtocolExtensionContainer { { MBMS-Bearer-Service-Full-Address-ExtIEs } }
   iE-Extensions
                                                                                                                          OPTIONAL,
    . . .
}
MBMS-Bearer-Service-Full-Address-ExtIEs RNSAP-PROTOCOL-EXTENSION ::= {
    . . .
}
MBMS-Bearer-Service-List
                          ::= SEQUENCE (SIZE (1..maxNrOfMBMSServices)) OF TMGI
MBMS-Bearer-ServiceItemFDD ::=SEQUENCE{
    tmgi
           TMGI,
    transmissionMode
                      TransmissionMode,
                                    ProtocolExtensionContainer { { MBMS-Bearer-ServiceItemFDD-ExtIEs } } OPTIONAL,
    iE-Extensions
    . . .
}
```

```
MBMS-Bearer-ServiceItemFDD-ExtIEs RNSAP-PROTOCOL-EXTENSION ::= {
    . . .
}
MBMS-Bearer-ServiceItemFDD-PFL ::=SEQUENCE{
    tmgi
           TMGI,
    transmissionMode
                            TransmissionMode
                                                OPTIONAL,
    preferredFrequencyLayer
                                UARFCN
                                                OPTIONAL,
                                    ProtocolExtensionContainer { { MBMS-Bearer-ServiceItemFDD-PFL-ExtIEs } } OPTIONAL,
   iE-Extensions
    . . .
}
MBMS-Bearer-ServiceItemFDD-PFL-ExtIEs RNSAP-PROTOCOL-EXTENSION ::= {
    . . .
}
MBMS-Bearer-ServiceItemTDD ::=SEQUENCE{
    tmgi
          TMGI,
    transmissionMode
                       TransmissionMode,
   iE-Extensions
                                    ProtocolExtensionContainer { { MBMS-Bearer-ServiceItemTDD-ExtIEs } } OPTIONAL,
    . . .
}
MBMS-Bearer-ServiceItemTDD-ExtIEs RNSAP-PROTOCOL-EXTENSION ::= {
    . . .
}
MBMS-Bearer-ServiceItemTDD-PFL ::=SEQUENCE{
    tmgi
          TMGI,
    transmissionMode
                       TransmissionMode
                                            OPTIONAL,
                               UARFCN
                                                OPTIONAL,
    preferredFrequencyLayer
   iE-Extensions
                                    ProtocolExtensionContainer { { MBMS-Bearer-ServiceItemTDD-PFL-ExtIEs } } OPTIONAL,
    . . .
MBMS-Bearer-ServiceItemTDD-PFL-ExtIEs RNSAP-PROTOCOL-EXTENSION ::= {
    . . .
}
MBMSChannelTypeInfo ::= SEQUENCE {
    tMGI
                        TMGI,
    pTM-Cell-List
                       PTMCellList
                                        OPTIONAL,
                      PTPCellList
    pTP-Cell-List
                                        OPTIONAL,
   not-Provided-Cell-List NotProvidedCellList OPTIONAL,
   iE-Extensions ProtocolExtensionContainer { { MBMSChannelTypeInfo-ExtlEs} } OPTIONAL,
    . . .
}
MBMSChannelTypeInfo-ExtIEs RNSAP-PROTOCOL-EXTENSION ::= {
    . . .
}
MBMSChannelTypeCellList ::= SEQUENCE {
    c-ID
                                            C-ID,
```

```
581
```

```
affectedUEInformationForMBMS
                                        AffectedUEInformationForMBMS
                                                                         OPTIONAL,
    iE-Extensions
                                        ProtocolExtensionContainer { { MBMSChannelTypeCellList-ExtIEs } } OPTIONAL,
    . . .
}
MBMSChannelTypeCellList-ExtIEs RNSAP-PROTOCOL-EXTENSION ::= {
    . . .
}
MBMSPreferredFreqLayerInfo ::= SEOUENCE {
    tMGI
                                    TMGI,
    preferredFrequencyLayerInfo
                                    PreferredFrequencyLayerInfo,
    iE-Extensions
                                    ProtocolExtensionContainer { { MBMSPreferredFreqLayerInfo-ExtIEs } } OPTIONAL,
    . . .
MBMSPreferredFreqLayerInfo-ExtIEs RNSAP-PROTOCOL-EXTENSION ::= {
    . . .
}
MeasurementFilterCoefficient ::= ENUMERATED{k0, k1, k2, k3, k4, k5, k6, k7, k8, k9, k11, k13, k15, k17, k19,...}
-- Measurement Filter Coefficient to be used for measurement
MeasurementID
                            ::= INTEGER (0..1048575)
Measurement-Power-Offset ::= INTEGER(-12 .. 26)
-- Actual value = IE value * 0.5
MinimumSpreadingFactor
                            ::= INTEGER (1..16)
MultipleURAsIndicator ::= ENUMERATED {
    multiple-URAs-exist,
    single-URA-exists
}
MaxAdjustmentStep
                            ::= INTEGER(1..10)
-- Unit Slot
MeasurementChangeTime
                            ::= INTEGER (1..6000,...)
-- The MeasurementChangeTime gives the MeasurementChangeTime
-- in number of 10 ms periods.
-- E.g. Value 6000 means 60000ms(1min)
-- Unit is ms, Step is 10 ms
MeasurementHysteresisTime
                                ::= INTEGER (1..6000,...)
-- The MeasurementHysteresisTime gives the
-- MeasurementHysteresisTime in number of 10 ms periods.
-- E.g. Value 6000 means 60000ms(1min)
-- Unit is ms, Step is 10ms
MeasurementIncreaseDecreaseThreshold
                                            ::= CHOICE {
    sir
                                    SIR-Value-IncrDecrThres,
    sir-error
                                    SIR-Error-Value-IncrDecrThres,
```

582

```
transmitted-code-power
                                   Transmitted-Code-Power-Value-IncrDecrThres,
                                   RSCP-Value-IncrDecrThres.
    rscp
    round-trip-time
                                   Round-Trip-Time-IncrDecrThres.
    extension-MeasurementIncreaseDecreaseThreshold
                                                       Extension-MeasurementIncreaseDecreaseThreshold
Extension-MeasurementIncreaseDecreaseThreshold ::= ProtocolIE-Single-Container {{ Extension-MeasurementIncreaseDecreaseThresholdIE }}
Extension-MeasurementIncreaseDecreaseThresholdIE RNSAP-PROTOCOL-IES ::= {
     ID id-Load-Value-IncrDecrThres
                                      CRITICALITY reject TYPE Load-Value-IncrDecrThres PRESENCE mandatory }
    { ID id-Transmitted-Carrier-Power-Value-IncrDecrThres CRITICALITY reject TYPE Transmitted-Carrier-Power-Value-IncrDecrThres
                                                                                                                                    PRESENCE
mandatory }
    { ID id-Received-Total-Wideband-Power-Value-IncrDecrThres CRITICALITY reject TYPE Received-Total-Wideband-Power-Value-IncrDecrThres
    PRESENCE mandatory } |
     ID id-UL-Timeslot-ISCP-Value-IncrDecrThres CRITICALITY reject TYPE UL-Timeslot-ISCP-Value-IncrDecrThres PRESENCE mandatory }
     ID id-RT-Load-Value-IncrDecrThres CRITICALITY reject TYPE RT-Load-Value-IncrDecrThres
                                                                                               PRESENCE mandatory }
     ID id-NRT-Load-Information-Value-IncrDecrThres
                                                      CRITICALITY reject TYPE NRT-Load-Information-Value-IncrDecrThres PRESENCE mandatory }
     ID id-UpPTSInterferenceValue
                                       CRITICALITY reject TYPE
                                                                 UpPTSInterferenceValue
                                                                                               PRESENCE mandatory }
}
MeasurementRecoveryBehavior ::= NULL
MeasurementRecoveryReportingIndicator ::= NULL
MeasurementRecoverySupportIndicator ::= NULL
MeasurementThreshold
                               ::= CHOICE {
    sir
                                   SIR-Value,
    sir-error
                                   SIR-Error-Value,
    transmitted-code-power
                                   Transmitted-Code-Power-Value,
                                   RSCP-Value,
    rscp
    rx-timing-deviation
                                   Rx-Timing-Deviation-Value,
                                   Round-Trip-Time-Value,
    round-trip-time
    . . . .
    extension-MeasurementThreshold Extension-MeasurementThreshold
Extension-MeasurementThreshold ::= ProtocolIE-Single-Container {{ Extension-MeasurementThresholdIE }}
Extension-MeasurementThresholdIE RNSAP-PROTOCOL-IES ::= {
     ID id-TUTRANGPSMeasurementThresholdInformation
                                                       CRITICALITY reject TYPE TUTRANGPSMeasurementThresholdInformation
                                                                                                                           PRESENCE mandatory
     ID id-SFNSFNMeasurementThresholdInformation
                                                                                                                           PRESENCE mandatory
                                                       CRITICALITY reject TYPE SFNSFNMeasurementThresholdInformation
                                                                                                                           PRESENCE mandatory
     TD id-Load-Value
                                                        CRITICALITY reject TYPE Load-Value
     ID id-Transmitted-Carrier-Power-Value
                                                                                                                           PRESENCE mandatory
                                                        CRITICALITY reject TYPE Transmitted-Carrier-Power-Value
     ID id-Received-Total-Wideband-Power-Value
                                                        CRITICALITY reject TYPE Received-Total-Wideband-Power-Value
                                                                                                                           PRESENCE mandatory
     ID id-UL-Timeslot-ISCP-Value
                                                       CRITICALITY reject TYPE UL-Timeslot-ISCP-Value
                                                                                                                           PRESENCE mandatory
     ID id-RT-Load-Value
                                                       CRITICALITY reject TYPE RT-Load-Value
                                                                                                                           PRESENCE mandatory
     ID id-NRT-Load-Information-Value
                                                       CRITICALITY reject TYPE NRT-Load-Information-Value
                                                                                                                           PRESENCE mandatory }
     ID id-Rx-Timing-Deviation-Value-LCR
                                                       CRITICALITY reject TYPE Rx-Timing-Deviation-Value-LCR
                                                                                                                            PRESENCE mandatory }
     ID id-HS-SICH-Reception-Quality-Measurement-Value CRITICALITY reject TYPE HS-SICH-Reception-Quality-Measurement-Value PRESENCE mandatory
     ID id-UpPTSInterferenceValue
                                                       CRITICALITY reject TYPE UpPTSInterferenceValue
                                                                                                                           PRESENCE mandatory
```

ETSI

```
ENUMERATED {v4, v8, v16}
MidambleConfigurationBurstType1And3 ::=
MidambleConfigurationBurstType2 ::=
                                         ENUMERATED {v3, v6}
MidambleConfigurationLCR ::=
                                 ENUMERATED {v2, v4, v6, v8, v10, v12, v14, v16, ...}
MidambleShiftAndBurstType ::=
                                     CHOICE {
    type1
                                         SEOUENCE
        midambleConfigurationBurstType1And3
                                                 MidambleConfigurationBurstType1And3,
        midambleAllocationMode
                                             CHOICE {
            defaultMidamble
                                                 NULL,
            commonMidamble
                                                 NULL,
            ueSpecificMidamble
                                                 MidambleShiftLong,
            . . .
        },
        . . .
    },
                                         SEOUENCE
    type2
        midambleConfigurationBurstType2
                                             MidambleConfigurationBurstType2,
        midambleAllocationMode
                                             CHOICE
            defaultMidamble
                                                 NULL,
            commonMidamble
                                                 NULL,
                                                 MidambleShiftShort,
            ueSpecificMidamble
            . . .
        },
        . . .
   },
    type3
                                         SEOUENCE
        midambleConfigurationBurstTypelAnd3 MidambleConfigurationBurstTypelAnd3,
        midambleAllocationMode
                                         CHOICE ·
            defaultMidamble
                                                 NULL,
            ueSpecificMidamble
                                                 MidambleShiftLong,
            . . .
        },
        . . .
    },
    . .
MidambleShiftLong ::=
                                     INTEGER (0..15)
MidambleShiftShort ::=
                                     INTEGER (0..5)
MidambleShiftLCR ::= SEQUENCE {
    midambleAllocationMode
                                 MidambleAllocationMode,
    midambleShift
                                 MidambleShiftLong
                                                          OPTIONAL,
        -- The IE shall be present if the Midamble Allocation Mode IE is set to "UE specific midamble".
    midambleConfigurationLCR
                                MidambleConfigurationLCR,
    iE-Extensions
                                 ProtocolExtensionContainer { {MidambleShiftLCR-ExtIEs} }
                                                                                                   OPTIONAL,
    . . .
    }
MidambleAllocationMode ::= ENUMERATED {
    defaultMidamble,
```

```
commonMidamble,
    uESpecificMidamble,
    . . .
    }
MidambleShiftLCR-ExtIEs RNSAP-PROTOCOL-EXTENSION ::= {
    . . .
}
MinUL-ChannelisationCodeLength
                                     ::= ENUMERATED {
    v4,
    v8,
    v16.
    v32.
    v64,
    v128,
    v256
}
ModifyPriorityQueue ::= CHOICE {
    addPriorityQueue
                                 PriorityQueue-InfoItem-to-Add,
    modifyPriorityQueue
                                 PriorityQueue-InfoItem-to-Modify,
    deletePriorityQueue
                                 PriorityQueue-Id,
    . . .
}
Modulation ::= ENUMERATED {
    qPSK,
    eightPSK,
    . . .
}
MultiplexingPosition ::= ENUMERATED {
    fixed,
    flexible
}
MAChs-ResetIndicator ::= ENUMERATED{
    mAChs-NotReset
}
-- N
NACC-Related-Data ::= SEQUENCE {
    gERAN-SI-Type
                                 GERAN-SI-Type,
    iE-Extensions
                                 ProtocolExtensionContainer { {NACC-Related-Data-ExtIEs} }
                                                                                                    OPTIONAL,
    . . .
    }
NACC-Related-Data-ExtIEs RNSAP-PROTOCOL-EXTENSION ::= {
    . . .
}
```

585

Nack-Power-Offset ::= INTEGER (0...8,...) -- According to mapping in ref. [21] subclause 4.2.1 NCC ::= BIT STRING (SIZE (3)) Neighbouring-UMTS-CellInformation ::= SEQUENCE (SIZE (1..maxNrOfNeighbouringRNCs)) OF ProtocolIE-Single-Container {{ Neighbouring-UMTS-CellInformationItemIE } } Neighbouring-UMTS-CellInformationItemIE RNSAP-PROTOCOL-IES ::= { { ID id-Neighbouring-UMTS-CellInformationItem CRITICALITY ignore TYPE Neighbouring-UMTS-CellInformationItem PRESENCE mandatory } Neighbouring-UMTS-CellInformationItem ::= SEQUENCE { rNC-ID RNC-ID. cN-PS-DomainIdentifier CN-PS-DomainIdentifier OPTIONAL, cN-CS-DomainIdentifier CN-CS-DomainIdentifier OPTIONAL, neighbouring-FDD-CellInformation Neighbouring-FDD-CellInformation OPTIONAL, neighbouring-TDD-CellInformation Neighbouring-TDD-CellInformation OPTIONAL, iE-Extensions ProtocolExtensionContainer { {Neighbouring-UMTS-CellInformationItem-ExtIEs } } OPTIONAL, . . . Neighbouring-UMTS-CellInformationItem-ExtIEs RNSAP-PROTOCOL-EXTENSION ::= { { ID id-neighbouring-LCR-TDD-CellInformation CRITICALITY ignore EXTENSION Neighbouring-LCR-TDD-CellInformation PRESENCE optional }, . . . Neighbouring-FDD-CellInformation ::= SEQUENCE (SIZE (1..maxNrOfFDDNeighboursPerRNC,...)) OF Neighbouring-FDD-CellInformationItem Neighbouring-FDD-CellInformationItem ::= SEQUENCE { C-TD C-ID, uARFCNforNu UARFCN, uARFCNforNd UARFCN, frameOffset FrameOffset OPTIONAL, primaryScramblingCode PrimaryScramblingCode, primaryCPICH-Power PrimaryCPICH-Power OPTIONAL. cellIndividualOffset CellIndividualOffset OPTIONAL, txDiversityIndicator TxDiversityIndicator, sTTD-SupportIndicator STTD-SupportIndicator OPTIONAL, closedLoopModel-SupportIndicator ClosedLoopModel-SupportIndicator OPTIONAL, OPTIONAL, not-used-closedLoopMode2-SupportIndicator NULL ProtocolExtensionContainer { { Neighbouring-FDD-CellInformationItem-ExtIEs } } OPTIONAL, iE-Extensions . . . Neighbouring-FDD-CellInformationItem-ExtIEs RNSAP-PROTOCOL-EXTENSION ::= { ID id-RestrictionStateIndicator CRITICALITY ignore EXTENSION RestrictionStateIndicator PRESENCE optional } ID id-DPC-Mode-Change-SupportIndicator CRITICALITY ignore DPC-Mode-Change-SupportIndicator PRESENCE optional } EXTENSION ID id-CoverageIndicator CRITICALITY iqnore EXTENSION CoverageIndicator PRESENCE optional } ID id-AntennaColocationIndicator CRITICALITY ignore EXTENSION AntennaColocationIndicator PRESENCE optional } ID id-HCS-Prio CRITICALITY iqnore EXTENSION HCS-Prio PRESENCE optional } ID id-CellCapabilityContainer-FDD EXTENSION CellCapabilityContainer-FDD PRESENCE optional } CRITICALITY ignore ID id-SNA-Information CRITICALITY ignore EXTENSION SNA-Information PRESENCE optional }|

```
{ ID id-FrequencyBandIndicator
                                                    CRITICALITY ignore
                                                                                 EXTENSION FrequencyBandIndicator
                                                                                                                       PRESENCE optional },
NeighbouringFDDCellMeasurementInformation ::= SEQUENCE {
    uC-ID
                                        UC-ID,
    UARFCN
                                        UARFCN,
    primaryScramblingCode
                                        PrimaryScramblingCode,
    iE-Extensions
                                        ProtocolExtensionContainer { { NeighbouringFDDCellMeasurementInformationItem-ExtIEs } } OPTIONAL,
NeighbouringFDDCellMeasurementInformationItem-ExtIEs RNSAP-PROTOCOL-EXTENSION ::= {
}
Neighbouring-GSM-CellInformation ::= ProtocolIE-Single-Container {{ Neighbouring-GSM-CellInformationIE }}
Neighbouring-GSM-CellInformationIE RNSAP-PROTOCOL-IES ::= {
    { ID id-Neighbouring-GSM-CellInformation CRITICALITY ignore TYPE
                                                                            Neighbouring-GSM-CellInformationIEs PRESENCE mandatory }
}
Neighbouring-GSM-CellInformationIEs ::= SEQUENCE ( SIZE (1..maxNrOfGSMNeighboursPerRNC,...)) OF Neighbouring-GSM-CellInformationItem
Neighbouring-GSM-CellInformationItem ::= SEQUENCE {
    cGI
                                        CGI,
    cellIndividualOffset
                                        CellIndividualOffset
                                                                OPTIONAL.
    bSIC
                                        BSIC,
    band-Indicator
                                        Band-Indicator,
    bCCH-ARFCN
                                        BCCH-ARFCN,
                                        ProtocolExtensionContainer { { Neighbouring-GSM-CellInformationItem-ExtIEs } } OPTIONAL,
    iE-Extensions
    . . .
Neighbouring-GSM-CellInformationItem-ExtIEs RNSAP-PROTOCOL-EXTENSION ::= {
      ID id-CoverageIndicator
                                            CRITICALITY ignore
                                                                        EXTENSION CoverageIndicator
                                                                                                                    PRESENCE optional
      ID id-AntennaColocationIndicator
                                            CRITICALITY ignore
                                                                        EXTENSION AntennaColocationIndicator
                                                                                                                    PRESENCE optional
      ID id-HCS-Prio
                                            CRITICALITY ignore
                                                                        EXTENSION HCS-Prio
                                                                                                                    PRESENCE optional
     ID id-SNA-Information
                                            CRITICALITY ignore
                                                                        EXTENSION SNA-Information
                                                                                                                    PRESENCE optional
      ID id-GERAN-Cell-Capability
                                            CRITICALITY ignore
                                                                        EXTENSION GERAN-Cell-Capability
                                                                                                                    PRESENCE optional
      ID id-GERAN-Classmark
                                            CRITICALITY ignore
                                                                        EXTENSION GERAN-Classmark
                                                                                                                    PRESENCE optional
     ID id-ExtendedGSMCellIndividualOffset CRITICALITY ignore
                                                                        EXTENSION ExtendedGSMCellIndividualOffset PRESENCE optional },
    . . .
Neighbouring-TDD-CellInformation ::= SEQUENCE ( SIZE (1..maxNrOfTDDNeighboursPerRNC,...)) OF Neighbouring-TDD-CellInformationItem
Neighbouring-TDD-CellInformationItem ::= SEQUENCE {
    c-ID
                                    C-ID,
    uARFCNforNt
                                    UARFCN,
    frameOffset
                                    FrameOffset
                                                        OPTIONAL,
    cellParameterID
                                    CellParameterID,
    syncCase
                                    SyncCase,
    timeSlot
                                    TimeSlot
                                                        OPTIONAL
```

```
-- This IE shall be present if Sync Case = Case1 -- ,
    sCH-TimeSlot
                                    SCH-TimeSlot
                                                             OPTIONAL
    -- This IE shall be present if Sync Case = Case2 -- ,
    sCTD-Indicator
                           SCTD-Indicator,
    cellIndividualOffset
                                    CellIndividualOffset
                                                             OPTIONAL.
    dPCHConstantValue
                                    DPCHConstantValue OPTIONAL,
    pCCPCH-Power
                                    PCCPCH-Power
                                                             OPTIONAL,
    iE-Extensions
                                    ProtocolExtensionContainer { { Neighbouring-TDD-CellInformationItem-ExtIEs } } OPTIONAL,
    . . .
Neighbouring-TDD-CellInformationItem-ExtIEs RNSAP-PROTOCOL-EXTENSION ::= {
      ID id-RestrictionStateIndicator
                                                    CRITICALITY ignore
                                                                                 EXTENSION RestrictionStateIndicator PRESENCE optional }
      ID id-CoverageIndicator
                                            CRITICALITY ignore
                                                                         EXTENSION CoverageIndicator
                                                                                                                  PRESENCE optional }
      ID id-AntennaColocationIndicator
                                            CRITICALITY ignore
                                                                         EXTENSION AntennaColocationIndicator
                                                                                                                  PRESENCE optional }
      ID id-HCS-Prio
                                            CRITICALITY ignore
                                                                         EXTENSION HCS-Prio
                                                                                                                  PRESENCE optional }
      ID id-CellCapabilityContainer-TDD
                                                    CRITICALITY ignore EXTENSION CellCapabilityContainer-TDD
                                                                                                                        PRESENCE optional }
     ID id-SNA-Information
                                                    CRITICALITY ignore EXTENSION SNA-Information
                                                                                                                  PRESENCE optional },
    . . .
}
NeighbouringTDDCellMeasurementInformation ::= SEQUENCE {
    11C-TD
                                        UC-ID,
    UARFCN
                                        UARFCN,
    cellParameterID
                                        CellParameterID,
    timeSlot
                                        TimeSlot.
                                                                     OPTIONAL.
    midambleShiftAndBurstType
                                        MidambleShiftAndBurstType
                                                                    OPTIONAL,
    iE-Extensions
                                        ProtocolExtensionContainer { { NeighbouringTDDCellMeasurementInformationItem-ExtIEs } } OPTIONAL,
    . . .
NeighbouringTDDCellMeasurementInformationItem-ExtIEs RNSAP-PROTOCOL-EXTENSION ::= {
    . . .
NeighbouringTDDCellMeasurementInformationLCR ::= SEQUENCE {
    uC-ID
                                        UC-ID,
    uARFCN
                                        UARFCN,
    cellParameterID
                                        CellParameterID,
    timeSlotLCR
                                        TimeSlotLCR
                                                                     OPTIONAL,
    midambleShiftLCR
                                        MidambleShiftLCR
                                                                     OPTIONAL,
    iE-Extensions
                                        ProtocolExtensionContainer { { NeighbouringTDDCellMeasurementInformationLCRItem-ExtIEs } } OPTIONAL,
    . . .
NeighbouringTDDCellMeasurementInformationLCRItem-ExtIEs RNSAP-PROTOCOL-EXTENSION ::= {
    . . .
}
Neighbouring-LCR-TDD-CellInformation ::= SEQUENCE (SIZE (1.. maxNrOfLCRTDDNeighboursPerRNC,...)) OF Neighbouring-LCR-TDD-CellInformationItem
Neighbouring-LCR-TDD-CellInformationItem ::= SEQUENCE {
    c-ID
                                    C-ID,
```

```
uARFCNforNt
                                    UARFCN,
    frameOffset.
                                    FrameOffset
                                                         OPTIONAL,
    cellParameterID
                                    CellParameterID.
    sCTD-Indicator
                            SCTD-Indicator,
    cellIndividualOffset
                                    CellIndividualOffset
                                                             OPTIONAL.
    dPCHConstantValue
                                    DPCHConstantValue OPTIONAL,
    pCCPCH-Power
                                    PCCPCH-Power
                                                             OPTIONAL,
    restrictionStateIndicator
                                    RestrictionStateIndicator
                                                                     OPTIONAL,
    iE-Extensions
                                    ProtocolExtensionContainer { { Neighbouring-LCR-TDD-CellInformationItem-ExtIEs } } OPTIONAL,
    . . .
Neighbouring-LCR-TDD-CellInformationItem-ExtIEs RNSAP-PROTOCOL-EXTENSION ::= {
      ID id-CoverageIndicator
                                            CRITICALITY ignore
                                                                     EXTENSION
                                                                                 CoverageIndicator
                                                                                                                     PRESENCE optional }
      ID id-AntennaColocationIndicator
                                                                                 AntennaColocationIndicator
                                                                                                                     PRESENCE optional }
                                            CRITICALITY iqnore
                                                                     EXTENSION
      ID id-HCS-Prio
                                            CRITICALITY ignore
                                                                     EXTENSION
                                                                                 HCS-Prio
                                                                                                                     PRESENCE optional }
      ID id-CellCapabilityContainer-TDD-LCR CRITICALITY ignore
                                                                                 CellCapabilityContainer-TDD-LCR
                                                                                                                     PRESENCE optional
                                                                     EXTENSION
                                                                                 SNA-Information
                                                                                                                     PRESENCE optional },
     ID id-SNA-Information
                                            CRITICALITY ignore
                                                                     EXTENSION
    . . .
}
NotProvidedCellList ::= SEQUENCE (SIZE (1..maxNrOfCells)) OF MBMSChannelTypeCellList
NrOfDLchannelisationcodes ::= INTEGER (1..8)
NrOfTransportBlocks
                            ::= INTEGER (0..512)
NRT-Load-Information-Value-IncrDecrThres ::= INTEGER(0..3)
NRT-Load-Information-Value ::= INTEGER(0..3)
NRTLoadInformationValue ::= SEQUENCE {
        uplinkNRTLoadInformationValue
                                            INTEGER(0..3),
        downlinkNRTLoadInformationValue
                                            INTEGER(0..3)
-- O
OnModification ::= SEQUENCE {
    measurementThreshold
                            MeasurementThreshold,
                            ProtocolExtensionContainer { {OnModification-ExtIEs} } OPTIONAL,
    iE-Extensions
    . . .
OnModification-Extles RNSAP-PROTOCOL-EXTENSION ::= {
    . . .
OnModificationInformation ::= SEQUENCE {
    informationThreshold
                            InformationThreshold
                                                     OPTIONAL,
    iE-Extensions
                            ProtocolExtensionContainer { {OnModificationInformation-ExtIEs} } OPTIONAL,
    . . .
}
```

OnModificationInformation-Extles RNSAP-PROTOCOL-EXTENSION ::= {

```
. . .
-- P
PagingCause ::= ENUMERATED {
    terminating-conversational-call,
    terminating-streaming-call,
    terminating-interactive-call,
    terminating-background-call,
    terminating-low-priority-signalling,
    ...,
    terminating-high-priority-signalling,
    terminating-cause-unknown
-- See in [16]
PagingRecordType ::= ENUMERATED {
    imsi-gsm-map,
    tmsi-gsm-map,
    p-tmsi-gsm-map,
    imsi-ds-41,
    tmsi-ds-41,
    . . .
-- See in [16]
PartialReportingIndicator ::= ENUMERATED {
    partial-reporting-allowed
}
PayloadCRC-PresenceIndicator ::= ENUMERATED {
    crc-included,
    crc-not-included
}
PCCPCH-Power ::= INTEGER (-150..400,...)
-- PCCPCH-power = power * 10
-- If power <= -15 PCCPCH shall be set to -150
-- If power >= 40 PCCPCH shall be set to 400
-- Unit dBm, Range -15dBm .. +40 dBm, Step 0.1dBm
PCH-InformationList ::= SEQUENCE (SIZE(0..1)) OF PCH-InformationItem
PCH-InformationItem ::= SEQUENCE {
    transportFormatSet
                                     TransportFormatSet,
    iE-Extensions
                                     ProtocolExtensionContainer { { PCH-InformationItem-ExtIEs } } OPTIONAL,
    . . .
}
PCH-InformationItem-ExtIEs RNSAP-PROTOCOL-EXTENSION ::= {
    . . .
}
```

```
PC-Preamble ::= INTEGER(0..7,...)
Periodic ::= SEQUENCE {
    reportPeriodicity
                            ReportPeriodicity,
    iE-Extensions
                            ProtocolExtensionContainer { {Periodic-ExtIEs} } OPTIONAL,
    . . .
}
Periodic-ExtIEs RNSAP-PROTOCOL-EXTENSION ::= {
    . . .
}
PeriodicInformation ::= SEQUENCE {
    informationReportPeriodicity
                                         InformationReportPeriodicity,
    iE-Extensions
                                         ProtocolExtensionContainer { {PeriodicInformation-ExtIEs} } OPTIONAL,
    . . .
}
PeriodicInformation-ExtIEs RNSAP-PROTOCOL-EXTENSION ::= {
    . . .
Permanent-NAS-UE-Identity ::= CHOICE {
    imsi
                IMSI,
    . . .
}
Phase-Reference-Update-Indicator ::= ENUMERATED {
    phase-reference-needs-to-be-changed
}
PLMN-Identity ::= OCTET STRING (SIZE(3))
PowerAdjustmentType ::= ENUMERATED {
    none,
    common,
    individual
}
PowerOffset
                        ::= INTEGER (0..24)
PRC ::= INTEGER (-2047..2047)
--pseudo range correction; scaling factor 0.32 meters
PRCDeviation ::= ENUMERATED {
    prcd1,
    prcd2,
    prcd5,
    prcd10,
    . . .
}
Pre-emptionCapability ::= ENUMERATED {
```

```
shall-not-trigger-pre-emption,
   may-trigger-pre-emption
}
Pre-emptionVulnerability ::= ENUMERATED {
    not-pre-emptable,
   pre-emptable
}
PredictedSFNSFNDeviationLimit ::= INTEGER (1..256)
-- Unit chip, Step 1/16 chip, Range 1/16..16 chip
PredictedTUTRANGPSDeviationLimit ::= INTEGER (1..256)
-- Unit chip, Step 1/16 chip, Range 1/16..16 chip
PreferredFrequencyLayerInfo ::= SEQUENCE {
    defaultPreferredFrequency
                                    UARFCN,
    additionalPreferredFrequency
                                    AdditionalPreferredFrequency
                                                                    OPTIONAL,
                                    ProtocolExtensionContainer { { PreferredFrequencyLayerInfo-ExtIEs } } OPTIONAL,
   iE-Extensions
    . . .
PreferredFrequencyLayerInfo-ExtIEs RNSAP-PROTOCOL-EXTENSION ::= {
    . . .
PrimaryCPICH-Power
                         ::= INTEGER (-100..500)
-- step 0.1 (Range -10.0..50.0) Unit is dBm
PrimaryCPICH-EcNo
                           ::= INTEGER (-30..30)
Primary-CPICH-Usage-For-Channel-Estimation ::= ENUMERATED {
  primary-CPICH-may-be-used,
  primary-CPICH-shall-not-be-used
PrimaryCCPCH-RSCP
                           ::= INTEGER (0..91)
-- Mapping of Non Negative values according to maping in [24]
PrimaryCCPCH-RSCP-Delta
                           ::= INTEGER (-5..-1,...)
-- Mapping of Negative values according to maping in [24]
PrimaryScramblingCode
                                ::= INTEGER (0..511)
PriorityLevel
                            ::= INTEGER (0..15)
--0 = spare, 1 = highest priority, ...14 = lowest priority and 15 = no priority
PriorityQueue-Id ::= INTEGER (0..maxNrOfPrioQueues-1)
PriorityQueue-InfoList ::= SEQUENCE (SIZE (1..maxNrOfPrioQueues)) OF PriorityQueue-InfoItem
PriorityQueue-InfoItem ::= SEQUENCE {
   priorityQueue-Id
                                        PriorityQueue-Id,
    associatedHSDSCH-MACdFlow
                                        HSDSCH-MACdFlow-ID,
```

```
schedulingPriorityIndicator
                                         SchedulingPriorityIndicator,
    t.1
                                         Τ1.
    discardTimer
                                         DiscardTimer
                                                                     OPTIONAL.
    mAC-hsWindowSize
                                         MAC-hsWindowSize.
    mAChsGuaranteedBitRate
                                         MAChsGuaranteedBitRate
                                                                      OPTIONAL,
    mACdPDU-Size-Index
                                         MACdPDU-Size-IndexList,
    rLC-Mode
                                         RLC-Mode,
    iE-Extensions
                                         ProtocolExtensionContainer { { PriorityQueue-InfoItem-ExtIEs } }
                                                                                                                   OPTIONAL,
    . . .
PriorityQueue-InfoItem-ExtIEs RNSAP-PROTOCOL-EXTENSION ::= {
    . . .
PriorityOueue-InfoList-to-Modify ::= SEQUENCE (SIZE (1..maxNrOfPrioOueues)) OF ModifyPriorityOueue
PriorityOueue-InfoItem-to-Add ::= SEOUENCE {
    priorityOueue-Id
                                         PriorityOueue-Id,
                                         HSDSCH-MACdFlow-ID,
    associatedHSDSCH-MACdFlow
    schedulingPriorityIndicator
                                         SchedulingPriorityIndicator,
    t1
                                         Τ1,
    discardTimer
                                         DiscardTimer
                                                                                  OPTIONAL,
    mAC-hsWindowSize
                                         MAC-hsWindowSize,
    mAChsGuaranteedBitRate
                                         MAChsGuaranteedBitRate
                                                                                  OPTIONAL,
    mACdPDU-Size-Index
                                         MACdPDU-Size-IndexList,
    rLC-Mode
                                         RLC-Mode,
                                         ProtocolExtensionContainer { { PriorityQueue-InfoItem-to-Add-ExtIEs } }
    iE-Extensions
                                                                                                                         OPTIONAL,
    . . .
PriorityQueue-InfoItem-to-Add-ExtIEs RNSAP-PROTOCOL-EXTENSION ::= {
    . . .
}
PriorityQueue-InfoItem-to-Modify ::= SEQUENCE {
    priorityQueue-Id
                                         PriorityQueue-Id,
    schedulingPriorityIndicator
                                         SchedulingPriorityIndicator
                                                                                  OPTIONAL,
    t1
                                         т1
                                                                                  OPTIONAL,
    discardTimer
                                         DiscardTimer
                                                                                  OPTIONAL,
    mAC-hsWindowSize
                                         MAC-hsWindowSize
                                                                                  OPTIONAL,
    mAChsGuaranteedBitRate
                                         MAChsGuaranteedBitRate
                                                                                  OPTIONAL,
                                         MACdPDU-Size-IndexList-to-Modify
    mACdPDU-Size-Index-to-Modify
                                                                                              OPTIONAL,
                                         ProtocolExtensionContainer { { PriorityQueue-InfoItem-to-Modify-ExtIEs } }
    iE-Extensions
                                                                                                                            OPTIONAL,
    . . .
PriorityQueue-InfoItem-to-Modify-ExtIEs RNSAP-PROTOCOL-EXTENSION ::= {
    . . .
PriorityQueue-InfoList-to-Modify-Unsynchronised ::= SEQUENCE (SIZE (0..maxNrOfPrioQueues)) OF PriorityQueue-InfoItem-to-Modify-Unsynchronised
PriorityQueue-InfoItem-to-Modify-Unsynchronised ::= SEQUENCE {
```

```
priorityQueueId
                                        PriorityQueue-Id,
    schedulingPriorityIndicator
                                        SchedulingPriorityIndicator
                                                                                                                     OPTIONAL,
    discardTimer
                                        DiscardTimer
                                                                                                                     OPTIONAL.
    mAChsGuaranteedBitRate
                                        MAChsGuaranteedBitRate
                                                                                                                     OPTIONAL,
    iE-Extensions
                                        ProtocolExtensionContainer { { PriorityOueue-InfoItem-to-Modify-Unsynchronised-ExtIEs } }
                                                                                                                                      OPTIONAL,
    . . .
PriorityQueue-InfoItem-to-Modify-Unsynchronised-ExtIEs RNSAP-PROTOCOL-EXTENSION ::= {
    . . .
}
PropagationDelay
                     ::= INTEGER (0..255)
ProvidedInformation ::= SEQUENCE {
    mBMSChannelTypeInfo
                           MBMSChannelTypeInfo
                                                        OPTIONAL.
    mBMSPreferredFreqLayerInfo MBMSPreferredFreqLayerInfo
                                                                OPTIONAL,
                                    ProtocolExtensionContainer { { ProvideInformation-ExtIEs } } OPTIONAL,
    iE-Extensions
    . . .
ProvideInformation-ExtIEs RNSAP-PROTOCOL-EXTENSION ::= {
    . . .
PunctureLimit
                           ::= INTEGER (0..15)
-- 0: 40%; 1: 44%; ... 14: 96%; 15: 100
-- 0 is not applicable for E-DPCH
PTMCellList ::= SEQUENCE (SIZE (1..maxNrOfCells)) OF MBMSChannelTypeCellList
PTPCellList ::= SEQUENCE (SIZE (1..maxNrOfCells)) OF MBMSChannelTypeCellList
-- O
QE-Selector ::= ENUMERATED {
    selected,
    non-selected
}
-- R
RAC
                    ::= OCTET STRING (SIZE(1))
RANAP-RelocationInformation
                              ::= BIT STRING
Range-Correction-Rate ::= INTEGER (-127..127)
-- scaling factor 0.032 m/s
RateMatchingAttribute
                                ::= INTEGER (1..maxRateMatching)
RB-Identity
                                ::= INTEGER (0..31)
```

```
RB-Info ::= SEQUENCE (SIZE(1..maxNoOfRB)) OF RB-Identity
Received-Total-Wideband-Power-Value ::= Received-total-wide-band-power
Received-Total-Wideband-Power-Value-IncrDecrThres ::= INTEGER(0..620)
-- Unit dB Step 0.1dB
-- e.g. value 100 means 10dB
Reference-E-TFCI-Information ::= SEQUENCE (SIZE (1..maxNrOfRefETFCIs)) OF Reference-E-TFCI-Information-Item
Reference-E-TFCI-Information-Item ::= SEQUENCE {
    reference-E-TFCI
                                    E-TFCI,
    reference-E-TFCI-PO
                                    Reference-E-TFCI-PO,
    iE-Extensions
                                    ProtocolExtensionContainer { { Reference-E-TFCI-Information-Item-ExtIEs } }
                                                                                                                      OPTIONAL,
    . . .
}
Reference-E-TFCI-Information-Item-ExtIEs RNSAP-PROTOCOL-EXTENSION ::= {
    . . .
}
Reference-E-TFCI-PO ::= INTEGER (0.. maxNrOfRefETFCI-PO-QUANTSTEPs)
RefTFCNumber ::= INTEGER (0..15)
RepetitionLength
                            ::= INTEGER (1..63)
RepetitionPeriod ::= ENUMERATED {
    v1,
    v2,
    v4,
    v8,
    v16,
    v32,
    v64
RepetitionNumber0 ::= INTEGER (0..255)
RepetitionNumber1 ::= INTEGER (1..256)
ReportCharacteristics ::= CHOICE {
    onDemand
                        NULL,
    periodic
                        Periodic,
    eventA
                        EventA,
    eventB
                        EventB,
    eventC
                        EventC,
                        EventD,
    eventD
                        EventE,
    eventE
    eventF
                        EventF,
    . . . ,
    extension-ReportCharacteristics
                                         Extension-ReportCharacteristics
```

595

Extension-ReportCharacteristics ::= ProtocolIE-Single-Container {{ Extension-ReportCharacteristicsIE }}

```
Extension-ReportCharacteristicsIE RNSAP-PROTOCOL-IES ::= {
    { ID id-OnModification CRITICALITY reject TYPE OnModification
                                                                         PRESENCE mandatory }
}
ReportPeriodicity ::= CHOICE {
    ten-msec
                            INTEGER (1..6000,...),
-- The Report Periodicity gives the reporting periodicity in number of 10 ms periods.
-- E.g. value 6000 means 60000ms (i.e. 1min)
-- Unit ms, Step 10ms
    min
                    INTEGER (1..60,...),
-- Unit min, Step 1min
    . . .
RequestedDataValue ::= SEQUENCE {
    qA-AccessPointPositionwithAltitude
                                                GA-AccessPointPositionwithOptionalAltitude OPTIONAL,
    iPDLParameters
                                                IPDLParameters
                                                                                             OPTIONAL,
    dGPSCorrections
                                                DGPSCorrections
                                                                                             OPTIONAL,
    gPS-NavigationModel-and-TimeRecovery
                                                GPS-NavigationModel-and-TimeRecovery
                                                                                             OPTIONAL,
    gPS-Ionospheric-Model
                                                GPS-Ionospheric-Model
                                                                                             OPTIONAL,
    gPS-UTC-Model
                                                GPS-UTC-Model
                                                                                             OPTIONAL,
    qPS-Almanac
                                                GPS-Almanac
                                                                                             OPTIONAL,
    gPS-RealTime-Integrity
                                                GPS-RealTime-Integrity
                                                                                             OPTIONAL,
    qPS-RX-POS
                                                GPS-RX-POS
                                                                                             OPTIONAL.
    sFNSFN-GA-AccessPointPosition
                                                GA-AccessPointPositionwithOptionalAltitude OPTIONAL,
                                                ProtocolExtensionContainer { { RequestedDataValue-ExtIEs } }
    iE-Extensions
                                                                                                                  OPTIONAL,
    . . .
RequestedDataValue-ExtIEs RNSAP-PROTOCOL-EXTENSION ::= {
      ID id-Cell-Capacity-Class-Value
                                                     CRITICALITY ignore EXTENSION Cell-Capacity-Class-Value
                                                                                                                           PRESENCE optional }
      ID id-NACC-Related-Data
                                                     CRITICALITY ignore EXTENSION NACC-Related-Data
                                                                                                                           PRESENCE optional }
                                                                                                                           PRESENCE optional }
      ID id-MBMS-Bearer-Service-Full-Address
                                                    CRITICALITY ignore EXTENSION MBMS-Bearer-Service-Full-Address
    ID id-Inter-Frequency-Cell-Information
                                                    CRITICALITY ignore EXTENSION Inter-Frequency-Cell-Information
                                                                                                                           PRESENCE optional },
    . . .
}
RequestedDataValueInformation ::= CHOICE {
    informationAvailable
                                InformationAvailable,
    informationNotAvailable
                                InformationNotAvailable
RestrictionStateIndicator ::= ENUMERATED {
    cellNotResevedForOperatorUse,
    cellResevedForOperatorUse,
    . . .
RL-ID
                        ::= INTEGER (0..31)
RL-Set-ID
                        ::= INTEGER (0..31)
```

596

RL-Specific-DCH-Info ::= SEQUENCE (SIZE (1..maxNrOfDCHs)) OF RL-Specific-DCH-Info-Item RL-Specific-DCH-Info-Item ::= SEQUENCE { dCH-id DCH-ID, bindingID BindingID OPTIONAL, -- Shall be ignored if bearer establishment with ALCAP. transportLayerAddress TransportLayerAddress OPTIONAL, -- Shall be ignored if bearer establishment with ALCAP. iE-Extensions ProtocolExtensionContainer { { RL-Specific-DCH-Info-Item-ExtIEs } } OPTIONAL, . . . RL-Specific-DCH-Info-Item-ExtIEs RNSAP-PROTOCOL-EXTENSION ::= { . . . RL-Specific-EDCH-Information ::= SEQUENCE { rL-Specific-EDCH-Info RL-Specific-EDCH-Info, E-AGCH-PowerOffset e-AGCH-PowerOffset OPTIONAL, e-RGCH-PowerOffset E-RGCH-PowerOffset OPTIONAL, e-HICH-PowerOffset E-HICH-PowerOffset OPTIONAL, ProtocolExtensionContainer { { RL-Specific-EDCH-Information-Item-ExtIEs } } OPTIONAL, iE-Extensions . . . RL-Specific-EDCH-Information-Item-ExtIEs RNSAP-PROTOCOL-EXTENSION ::= { . . . RL-Specific-EDCH-Info ::= SEQUENCE (SIZE (1..maxNrOfEDCHMACdFlows)) OF RL-Specific-EDCH-InfoItem RL-Specific-EDCH-InfoItem ::= SEQUENCE { eDCH-MACdFlow-ID EDCH-MACdFlow-ID, bindingID BindingID OPTIONAL, -- Shall be ignored if bearer establishment with ALCAP. transportLayerAddress TransportLayerAddress OPTIONAL, -- Shall be ignored if bearer establishment with ALCAP. iE-Extensions ProtocolExtensionContainer { { RL-Specific-EDCH-Info-Item-ExtIEs } } OPTIONAL, . . . RL-Specific-EDCH-Info-Item-ExtIEs RNSAP-PROTOCOL-EXTENSION ::= { . . . RLC-Mode ::= ENUMERATED { rLC-AM, rLC-UM, . . . } RNC-ID ::= INTEGER (0..4095)

```
Round-Trip-Time-IncrDecrThres ::= INTEGER(0..32766)
Round-Trip-Time-Value ::= INTEGER(0..32767)
-- According to mapping in [23]
RSCP-Value ::= INTEGER (0..127)
-- According to mapping in [24]
RSCP-Value-IncrDecrThres ::= INTEGER (0..126)
Received-total-wide-band-power
                                            ::= INTEGER (0..621)
-- According to mapping in [23]
RT-Load-Value-IncrDecrThres ::= INTEGER(0..100)
RT-Load-Value ::= INTEGER(0..100)
RTLoadValue ::= SEQUENCE {
        uplinkRTLoadValue
                                INTEGER(0..100),
        downlinkRTLoadValue
                                INTEGER(0..100)
}
RxTimingDeviationForTA
                                    ::= INTEGER (0..127)
-- As specified in [5], ch. 6.2.7.6
-- For 1.28Mcps TDD this IE must be set to 0.
Rx-Timing-Deviation-Value ::= INTEGER (0..8191)
--According to mapping in [24][3.84Mcps TDD only]
Rx-Timing-Deviation-Value-LCR ::= INTEGER (0..511)
--According to mapping in [24][1.28Mcps TDD only]
-- S
SAC
                    ::= OCTET STRING (SIZE (2))
SAI ::= SEQUENCE {
    pLMN-Identity
                        PLMN-Identity,
    lac
                        LAC,
    sAC
                        SAC,
                        ProtocolExtensionContainer { {SAI-ExtIEs} } OPTIONAL
    iE-Extensions
SAI-ExtIEs RNSAP-PROTOCOL-EXTENSION ::= {
    . . .
}
SAT-ID ::= INTEGER (0..63)
SCH-TimeSlot
                           ::= INTEGER (0..6)
ScaledAdjustmentRatio
                                ::= INTEGER(0..100)
-- AdjustmentRatio = ScaledAdjustmentRatio / 100
```

```
SchedulingInformation
                                ::= ENUMERATED {
    included.
    not-included
}
Secondary-CCPCH-Info-TDD::= SEQUENCE {
    dl-TFCS
                                             TFCS,
    tFCI-Coding
                                             TFCI-Coding,
    secondary-CCPCH-TDD-InformationList
                                             Secondary-CCPCH-TDD-InformationList,
    fACH-InformationList
                                             FACH-InformationList,
    pCH-InformationList
                                             PCH-InformationList,
                                             ProtocolExtensionContainer { { Secondary-CCPCH-Info-TDD-ExtIEs } } OPTIONAL,
    iE-Extensions
    . . .
Secondary-CCPCH-Info-TDD-ExtIEs RNSAP-PROTOCOL-EXTENSION ::= {
    . . .
}
Secondary-CPICH-Information ::= SEQUENCE {
  dl-ScramblingCode
                                             DL-ScramblingCode,
   fDD-DL-ChannelisationCodeNumber
                                             FDD-DL-ChannelisationCodeNumber,
                                             ProtocolExtensionContainer { { Secondary-CPICH-Information-ExtIEs } } OPTIONAL,
  iE-Extensions
    . . .
Secondary-CPICH-Information-ExtIEs RNSAP-PROTOCOL-EXTENSION ::= {
    . . .
Secondary-CPICH-Information-Change ::= CHOICE {
new-secondary-CPICH
                                     Secondary-CPICH-Information,
secondary-CPICH-shall-not-be-used NULL,
. . .
}
Secondary-LCR-CCPCH-Info-TDD::= SEQUENCE {
    dl-TFCS
                                             TFCS,
    tFCI-Coding
                                             TFCI-Coding,
    secondary-LCR-CCPCH-TDD-InformationList Secondary-LCR-CCPCH-TDD-InformationList,
    fACH-InformationList
                                             FACH-InformationList,
    pCH-InformationList
                                             PCH-InformationList,
                                             ProtocolExtensionContainer { { Secondary-LCR-CCPCH-Info-TDD-ExtIEs } } OPTIONAL,
    iE-Extensions
    . . .
Secondary-LCR-CCPCH-Info-TDD-ExtIEs RNSAP-PROTOCOL-EXTENSION ::= {
    . . .
Secondary-CCPCH-TDD-InformationList ::= SEQUENCE (SIZE(0.. maxNrOfSCCPCHs)) OF Secondary-CCPCH-TDD-InformationItem
Secondary-CCPCH-TDD-InformationItem ::= SEQUENCE {
```

```
599
```

```
timeSlot
                                    TimeSlot,
    midambleShiftAndBurstType
                                    MidambleShiftAndBurstType,
    tFCI-Presence
                                    TFCI-Presence.
    secondary-CCPCH-TDD-Code-Information
                                                         Secondary-CCPCH-TDD-Code-Information,
    tDD-PhysicalChannelOffset
                                    TDD-PhysicalChannelOffset,
    repetitionLength
                                    RepetitionLength,
                                    RepetitionPeriod,
    repetitionPeriod
                                    ProtocolExtensionContainer { { Secondary-CCPCH-TDD-InformationItem-ExtIEs } } OPTIONAL,
    iE-Extensions
Secondary-CCPCH-TDD-InformationItem-ExtIEs RNSAP-PROTOCOL-EXTENSION ::= {
    . . .
Secondary-LCR-CCPCH-TDD-InformationList ::= SEOUENCE (SIZE(0.. maxNrOfSCCPCHs)) OF Secondary-LCR-CCPCH-TDD-InformationItem
Secondary-LCR-CCPCH-TDD-InformationItem ::= SEQUENCE {
    timeSlotLCR
                                                 TimeSlotLCR,
    midambleShiftLCR
                                                MidambleShiftLCR,
    tFCI-Presence
                                                TFCI-Presence,
    secondary-LCR-CCPCH-TDD-Code-Information
                                                Secondary-LCR-CCPCH-TDD-Code-Information,
    tDD-PhysicalChannelOffset
                                                 TDD-PhysicalChannelOffset,
    repetitionLength
                                                 RepetitionLength,
    repetitionPeriod
                                                RepetitionPeriod,
    iE-Extensions
                                                 ProtocolExtensionContainer { { Secondary-LCR-CCPCH-TDD-InformationItem-ExtIEs } } OPTIONAL,
    . . .
Secondary-LCR-CCPCH-TDD-InformationItem-ExtIEs RNSAP-PROTOCOL-EXTENSION ::= {
    . . .
}
Secondary-CCPCH-TDD-Code-Information ::= SEQUENCE ( SIZE (1..maxNrOfSCCPCHs)) OF Secondary-CCPCH-TDD-Code-InformationItem
Secondary-CCPCH-TDD-Code-InformationItem ::= SEQUENCE {
    tDD-ChannelisationCode
                                    TDD-ChannelisationCode,
                                    ProtocolExtensionContainer { {Secondary-CCPCH-TDD-Code-InformationItem-ExtIEs} } OPTIONAL,
    iE-Extensions
    . . .
Secondary-CCPCH-TDD-Code-InformationItem-ExtIEs RNSAP-PROTOCOL-EXTENSION ::= {
    . . .
}
Secondary-LCR-CCPCH-TDD-Code-Information ::= SEQUENCE ( SIZE (1..maxNrOfSCCPCHs)) OF Secondary-LCR-CCPCH-TDD-Code-InformationItem
Secondary-LCR-CCPCH-TDD-Code-InformationItem ::= SEQUENCE {
    tDD-ChannelisationCodeLCR
                                    TDD-ChannelisationCodeLCR,
    s-CCPCH-TimeSlotFormat-LCR
                                    TDD-DL-DPCH-TimeSlotFormat-LCR,
                                    ProtocolExtensionContainer { {Secondary-LCR-CCPCH-TDD-Code-InformationItem-ExtIEs } OPTIONAL,
    iE-Extensions
    . . .
```

```
Secondary-LCR-CCPCH-TDD-Code-InformationItem-ExtIEs RNSAP-PROTOCOL-EXTENSION ::= {
    . . .
SecondInterleavingMode ::= ENUMERATED {
    frame-related,
    timeslot-related,
    . . .
}
Seed ::= INTEGER (0..63)
Service-ID ::= OCTET STRING (SIZE (3))
SFN ::= INTEGER (0..4095)
SFNSFN-FDD ::= INTEGER(0..614399)
SFNSFN-TDD ::= INTEGER(0..40961)
GA-AccessPointPositionwithOptionalAltitude ::= SEQUENCE
    geographicalCoordinate
                                                GeographicalCoordinate,
    altitudeAndDirection
                                                GA-AltitudeAndDirection OPTIONAL,
   iE-Extensions
                                                 ProtocolExtensionContainer { { GA-AccessPointPositionwithOptionalAltitude-ExtIEs } } OPTIONAL,
    . . .
GA-AccessPointPositionwithOptionalAltitude-ExtIEs RNSAP-PROTOCOL-EXTENSION ::= {
    . . .
SFNSFNChangeLimit ::= INTEGER (1..256)
-- Unit chip, Step 1/16 chip, Range 1/16..16 chip
SFNSFNDriftRate ::= INTEGER (-100..100)
-- Unit chip/s, Step 1/256 chip/s, Range -100/256..+100/256 chip/s
SFNSFNDriftRateQuality ::= INTEGER (0..100)
-- Unit chip/s, Step 1/256 chip/s, Range 0..100/256 chip/s
SFNSFNMeasurementThresholdInformation::= SEQUENCE {
    sFNSFNChangeLimit
                                        SFNSFNChangeLimit
                                                                             OPTIONAL,
    predictedSFNSFNDeviationLimit
                                        PredictedSFNSFNDeviationLimit
                                                                             OPTIONAL,
                                    ProtocolExtensionContainer { { SFNSFNMeasurementThresholdInformation-ExtIEs } }
    iE-Extensions
                                                                                                                        OPTIONAL,
    . . .
SFNSFNMeasurementThresholdInformation-ExtIEs RNSAP-PROTOCOL-EXTENSION ::= {
    . . .
}
SFNSFNMeasurementValueInformation ::= SEQUENCE {
    successfullNeighbouringCellSFNSFNObservedTimeDifferenceMeasurementInformation
                                                                                         SEQUENCE (SIZE(1..maxNrOfMeasNCell)) OF
```

```
SEQUENCE {
            uC-ID
                        UC-ID,
            sFNSFNValue
                                         SFNSFNValue,
            sFNSFNQuality
                                         SFNSFNQuality
                                                                          OPTIONAL,
            sFNSFNDriftRate
                                         SFNSFNDriftRate,
            sFNSFNDriftRateOuality
                                         SFNSFNDriftRateOuality
                                                                      OPTIONAL,
            sFNSFNTimeStampInformation SFNSFNTimeStampInformation,
            iE-Extensions
                                         ProtocolExtensionContainer { {
SuccessfullNeighbouringCellSFNSFNObservedTimeDifferenceMeasurementInformationItem-ExtIEs } }
                                                                                                   OPTIONAL,
            . . .
       },
    unsuccessfull Neighbouring {\tt CellSFNSFNObservedTimeDifferenceMeasurementInformation}
                                                                                          SEQUENCE (SIZE(0..maxNrOfMeasNCell-1)) OF
        SEQUENCE {
            uC-ID
                        UC-ID.
            iE-Extensions
                                 ProtocolExtensionContainer { {    UnsuccessfullNeighbouringCellSFNSFNObservedTimeDifferenceMeasurementInformationItem-
ExtIEs} }
                OPTIONAL,
            . . .
       },
                        ProtocolExtensionContainer { { SFNSFNMeasurementValueInformationItem-ExtIEs } }
    iE-Extensions
                                                                                                              OPTIONAL,
    . . .
SFNSFNMeasurementValueInformationItem-ExtIEs RNSAP-PROTOCOL-EXTENSION ::= {
    . . .
}
SuccessfullNeighbouringCellSFNSFNObservedTimeDifferenceMeasurementInformationItem-ExtIEs RNSAP-PROTOCOL-EXTENSION ::= {
    . . .
}
UnsuccessfullNeighbouringCellSFNSFNObservedTimeDifferenceMeasurementInformationItem-ExtIEs RNSAP-PROTOCOL-EXTENSION ::= {
    . . .
}
SFNSFNQuality ::= INTEGER (0..255)
-- Unit chip, Step 1/16 chip, Range 0.. 255/16 chip
SFNSFNTimeStampInformation ::= CHOICE {
    sFNSFNTimeStamp-FDD
                            SFN,
    sFNSFNTimeStamp-TDD
                            SFNSFNTimeStamp-TDD,
    . . .
SFNSFNTimeStamp-TDD::= SEQUENCE {
    sFN
                        SFN,
    timeSlot
                        TimeSlot,
    iE-Extensions
                                     ProtocolExtensionContainer { { SFNSFNTimeStamp-ExtIEs} } OPTIONAL,
    . . .
```

```
SFNSFNTimeStamp-ExtIEs RNSAP-PROTOCOL-EXTENSION ::= {
    . . .
}
SFNSFNValue ::= CHOICE {
    sFNSFN-FDD
                    SFNSFN-FDD,
    sFNSFN-TDD
                    SFNSFN-TDD,
    . . .
}
SID ::= INTEGER (0..maxNrOfPDUIndexes-1)
SIR-Error-Value
                      ::= INTEGER (0..125)
SIR-Error-Value-IncrDecrThres ::= INTEGER (0..124)
SIR-Value
                      ::= INTEGER (0..63)
-- According to mapping in [11]/[14]
SIR-Value-IncrDecrThres ::= INTEGER (0..62)
SNA-Information ::= SEQUENCE {
   pLMN-Identity PLMN-Identity,
  listOfSNAs
                       ListOfSNAs
                                                                        OPTIONAL,
                       ProtocolExtensionContainer { { SNA-Information-ExtIEs } } OPTIONAL,
  iE-Extensions
   . . .
}
SNA-Information-ExtIEs RNSAP-PROTOCOL-EXTENSION ::= {
    . . .
}
ListOfSNAs ::= SEQUENCE (SIZE (1.. maxNrOfSNAs)) OF SNACode
SNACode ::= INTEGER (0..65535)
SpecialBurstScheduling ::= INTEGER (1..256)
S-RNTI
                       ::= INTEGER (0..1048575)
-- From 0 to 2^20-1
S-RNTI-Group
                       ::= SEQUENCE {
    sRNTI
                           S-RNTI,
    sRNTI-BitMaskIndex
                           ENUMERATED {
       b1,
       b2,
       b3,
       b4,
       b5,
       b6,
       b7,
```

```
b8,
       b9.
       b10.
       b11,
       b12,
       b13,
       b14,
       b15,
       b16,
       b17,
       b18,
       b19,...
SRB-Delay ::= INTEGER(0..7,...)
SSDT-SupportIndicator ::= ENUMERATED {
    not-Used-sSDT-supported,
    sSDT-not-supported
}
STTD-SupportIndicator ::= ENUMERATED {
    sTTD-Supported,
    sTTD-not-Supported
}
Support-8PSK ::= ENUMERATED {
    v8PSK-Supported
}
SyncCase ::= INTEGER (1..2,...)
SynchronisationConfiguration ::= SEQUENCE {
   n-INSYNC-IND
                   INTEGER (1..256),
    n-OUTSYNC-IND
                         INTEGER (1..256),
                           INTEGER (0..255),
    t-RLFAILURE
-- Unit seconds, Range 0s .. 25.5s, Step 0.1s
                           ProtocolExtensionContainer { { SynchronisationConfiguration-ExtIEs } }
    iE-Extensions
                                                                                                    OPTIONAL,
    . . .
}
SynchronisationConfiguration-ExtIEs RNSAP-PROTOCOL-EXTENSION ::= {
    . . .
}
SYNC-UL-ProcParameters ::= SEQUENCE {
    maxSYNC-UL-transmissions
                                    ENUMERATED {v1, v2, v4, v8, ...},
   powerRampStep
                                    INTEGER (0..3, ...),
    . . .
    }
```

-- T

T1 ::= ENUMERATED {v10,v20,v30,v40,v50,v60,v70,v80,v90,v100,v120,v140,v160,v200,v300,v400,...}

```
TDD-AckNack-Power-Offset ::= INTEGER (-7..8,...)
-- Unit dB, Range -7dB .. +8dB, Step 1dB
```

TDD-ChannelisationCode ::= ENUMERATED { chCodeldiv1, chCode2div1, chCode2div2, chCode4div1, chCode4div2, chCode4div3, chCode4div4, chCode8div1, chCode8div2, chCode8div3, chCode8div4, chCode8div5, chCode8div6, chCode8div7, chCode8div8, chCode16div1, chCode16div2, chCode16div3, chCode16div4, chCode16div5, chCode16div6, chCode16div7, chCode16div8, chCode16div9, chCode16div10, chCode16div11, chCode16div12, chCode16div13, chCode16div14, chCode16div15, chCode16div16, . . . } TDD-ChannelisationCodeLCR ::= SEQUENCE { tDD-ChannelisationCode TDD-ChannelisationCode, modulation Modulation, -- Modulation options for 1.28Mcps TDD in contrast to 3.84Mcps TDD . . . } TDD-DCHs-to-Modify ::= SEQUENCE (SIZE (1..maxNrOfDCHs)) OF TDD-DCHs-to-ModifyItem TDD-DCHs-to-ModifyItem ::= SEQUENCE { ul-FP-Mode UL-FP-Mode OPTIONAL, toAWS TOAWS OPTIONAL, toAWE TOAWE OPTIONAL,

```
transportBearerRequestIndicator
                                        TransportBearerRequestIndicator,
    dCH-SpecificInformationList
                                        TDD-DCHs-to-ModifySpecificInformationList,
    iE-Extensions
                                        ProtocolExtensionContainer { {TDD-DCHs-to-ModifyItem-ExtIEs} } OPTIONAL,
    . . .
TDD-DCHs-to-ModifyItem-ExtIEs RNSAP-PROTOCOL-EXTENSION ::= {
    { ID id-TnlOos
                                        CRITICALITY
                                                                     EXTENSION
                                                                                 TnlQos PRESENCE optional },
                                                         ignore
    . . .
}
TDD-DCHs-to-ModifySpecificInformationList ::= SEQUENCE (SIZE (1..maxNrOfDCHs)) OF TDD-DCHs-to-ModifySpecificItem
TDD-DCHs-to-ModifySpecificItem ::= SEQUENCE {
    dCH-ID
                                    DCH-ID,
    ul-CCTrCH-ID
                                    CCTrCH-ID
                                                     OPTIONAL,
    dl-CCTrCH-ID
                                    CCTrCH-ID
                                                     OPTIONAL,
    ul-TransportformatSet
                                    TransportFormatSet OPTIONAL,
    dl-TransportformatSet
                                    TransportFormatSet OPTIONAL,
    allocationRetentionPriority
                                    AllocationRetentionPriority OPTIONAL,
    frameHandlingPriority
                                     FrameHandlingPriority OPTIONAL,
    iE-Extensions
                                    ProtocolExtensionContainer { {TDD-DCHs-to-ModifySpecificItem-ExtIEs} } OPTIONAL,
    . . .
TDD-DCHs-to-ModifySpecificItem-ExtIEs RNSAP-PROTOCOL-EXTENSION ::= {
     ID id-Guaranteed-Rate-Information
                                                                                                            PRESENCE optional }|
                                            CRITICALITY ignore EXTENSION Guaranteed-Rate-Information
     ID id-TrafficClass
                                CRITICALITY ignore EXTENSION TrafficClass
                                                                                 PRESENCE optional },
    . . .
}
TDD-DL-Code-Information ::= SEQUENCE ( SIZE (1..maxNrOfDPCHs)) OF TDD-DL-Code-InformationItem
TDD-DL-Code-InformationItem ::= SEQUENCE {
    dPCH-ID
                                    DPCH-ID,
    tDD-ChannelisationCode
                                    TDD-ChannelisationCode,
    iE-Extensions
                                    ProtocolExtensionContainer { {TDD-DL-Code-InformationItem-ExtIEs} } OPTIONAL,
TDD-DL-Code-InformationItem-ExtIEs RNSAP-PROTOCOL-EXTENSION ::= {
    . . .
TDD-DL-Code-LCR-Information ::= SEQUENCE (SIZE (1..maxNrOfDPCHsLCR)) OF TDD-DL-Code-LCR-InformationItem
TDD-DL-Code-LCR-InformationItem ::= SEOUENCE {
    dPCH-ID
                                            DPCH-ID,
    tdd-ChannelisationCodeLCR
                                            TDD-ChannelisationCodeLCR.
    tdd-DL-DPCH-TimeSlotFormat-LCR
                                            TDD-DL-DPCH-TimeSlotFormat-LCR,
                                            ProtocolExtensionContainer { { TDD-DL-Code-LCR-InformationItem-ExtIEs } }
    iE-Extensions
                                                                                                                           OPTIONAL,
    . . .
```

```
TDD-DL-Code-LCR-InformationItem-ExtIEs RNSAP-PROTOCOL-EXTENSION ::= {
    . . .
}
TDD-DL-DPCH-TimeSlotFormat-LCR ::= CHOICE {
                                OPSK-DL-DPCH-TimeSlotFormatTDD-LCR,
    qPSK
    eightPSK
                                EightPSK-DL-DPCH-TimeSlotFormatTDD-LCR,
    . . .
}
QPSK-DL-DPCH-TimeSlotFormatTDD-LCR ::= INTEGER(0..24,...)
EightPSK-DL-DPCH-TimeSlotFormatTDD-LCR ::= INTEGER(0..24,...)
TDD-DPCHOffset ::= CHOICE {
    initialOffset
                        INTEGER (0..255),
    noinitialOffset
                        INTEGER (0..63)
}
TDD-PhysicalChannelOffset
                                ::= INTEGER (0..63)
TDD-TPC-DownlinkStepSize ::= ENUMERATED {
    step-sizel,
    step-size2,
    step-size3,
    . . .
}
TDD-TPC-UplinkStepSize-LCR ::= ENUMERATED {
    step-sizel,
    step-size2,
    step-size3,
    . . .
}
TDD-UL-Code-Information ::= SEQUENCE ( SIZE (1..maxNrOfDPCHs)) OF TDD-UL-Code-InformationItem
TDD-UL-Code-InformationItem ::= SEQUENCE {
    dPCH-ID
                                    DPCH-ID,
    tDD-ChannelisationCode
                                     TDD-ChannelisationCode,
                                    ProtocolExtensionContainer { {TDD-UL-Code-InformationItem-ExtIEs} } OPTIONAL,
    iE-Extensions
    . . .
TDD-UL-Code-InformationItem-ExtIEs RNSAP-PROTOCOL-EXTENSION ::= {
    . . .
}
TDD-UL-Code-LCR-Information ::= SEQUENCE (SIZE (1..maxNrOfDPCHsLCR)) OF TDD-UL-Code-LCR-InformationItem
TDD-UL-Code-LCR-InformationItem ::= SEQUENCE {
    dPCH-ID
                                             DPCH-ID,
    tdd-ChannelisationCodeLCR
                                             TDD-ChannelisationCodeLCR,
    tdd-UL-DPCH-TimeSlotFormat-LCR
                                             TDD-UL-DPCH-TimeSlotFormat-LCR,
```

```
ProtocolExtensionContainer { { TDD-UL-Code-LCR-InformationItem-ExtIEs } }
    iE-Extensions
                                                                                                                            OPTIONAL,
    . . .
}
TDD-UL-Code-LCR-InformationItem-ExtIEs RNSAP-PROTOCOL-EXTENSION ::= {
    . . .
}
TDD-UL-DPCH-TimeSlotFormat-LCR ::= CHOICE {
                                QPSK-UL-DPCH-TimeSlotFormatTDD-LCR,
    qPSK
    eightPSK
                                EightPSK-UL-DPCH-TimeSlotFormatTDD-LCR,
    . . .
}
OPSK-UL-DPCH-TimeSlotFormatTDD-LCR ::= INTEGER(0..69,...)
EightPSK-UL-DPCH-TimeSlotFormatTDD-LCR ::= INTEGER(0..24,...)
TFCI-Coding ::= ENUMERATED {
    v4,
    v8,
    v16,
    v32,
    . . .
TFCI-Presence ::= ENUMERATED {
    present,
    not-present
}
TFCI-SignallingMode ::= ENUMERATED {
    normal,
    not-Used-split
-- The value "Not Used" shall not be used by the SRNC. The procedure shall be rejected by the DRNC if the value "Not Used" is received.
                    ::= INTEGER (0|15..269)
TGD
-- 0 = Undefined, only one transmission gap in the transmission gap pattern sequence
                    ::= INTEGER (0..511)
TGPRC
-- 0 = infinity
TGPSID
                    ::= INTEGER (1.. maxTGPS)
TGSN
                    ::= INTEGER (0..14)
TimeSlot
                        ::= INTEGER (0..14)
TimeSlotLCR ::= INTEGER (0..6)
TimingAdvanceApplied ::= ENUMERATED {
    yes,
    no
```

```
}
SynchronisationIndicator ::= ENUMERATED {
    timingMaintainedSynchronisation,
    . . .
}
      ::= SEQUENCE {
TMGI
    plmn-id
                PLMN-Identity,
    service-id Service-ID,
    iE-Extensions
                                    ProtocolExtensionContainer { { TMGI-ExtIEs} }
                                                                                         OPTIONAL,
    . . .
}
TMGI-ExtIEs RNSAP-PROTOCOL-EXTENSION ::= {
    . . .
}
TnlOos ::= CHOICE {
    dsField
                                DsField,
    genericTrafficCategory
                                GenericTrafficCategory,
    . . .
}
TOAWE
                        ::= INTEGER (0..2559)
TOAWS
                        ::= INTEGER (0..1279)
TraceDepth
                                ::= ENUMERATED {
   minimum,
   medium,
    maximum,
    . . .
}
TraceRecordingSessionReference ::= INTEGER (0..65535)
TraceReference
                                ::= OCTET STRING (SIZE (2..3))
TrafficClass ::= ENUMERATED {
    conversational,
    streaming,
    interactive,
    background,
    . . .
}
Transmission-Gap-Pattern-Sequence-Information ::= SEQUENCE (SIZE (1..maxTGPS)) OF
    SEQUENCE {
        tGPSID
                        TGPSID,
        tGSN
                        TGSN,
        tGL1
                        GapLength,
        tGL2
                        GapLength OPTIONAL,
        tGD
                        TGD,
```

ETSI

```
tGPL1
                        GapDuration,
       not-to-be-used-1
                                    GapDuration OPTIONAL,
           -- This IE shall never be included in the SEQUENCE. If received it shall be ignored
       uL-DL-mode
                        UL-DL-mode,
        downlink-Compressed-Mode-Method
                                            Downlink-Compressed-Mode-Method
                                                                                 OPTIONAL.
            -- This IE shall be present if the value of the UL/DL mode IE is "DL only" or "UL/DL"
       uplink-Compressed-Mode-Method
                                            Uplink-Compressed-Mode-Method
                                                                                 OPTIONAL,
            -- This IE shall be present if the value of the UL/DL mode IE is "UL only" or "UL/DL"
       dL-FrameType
                            DL-FrameType,
        delta-SIR1
                        DeltaSIR,
       delta-SIR-after1
                           DeltaSIR,
       delta-SIR2
                        DeltaSIR
                                    OPTIONAL,
       delta-SIR-after2
                           DeltaSIR
                                        OPTIONAL,
       iE-Extensions
                                ProtocolExtensionContainer { { Transmission-Gap-Pattern-Sequence-Information-ExtIEs } } OPTIONAL,
        . . .
    ļ
Transmission-Gap-Pattern-Sequence-Information-ExtIEs RNSAP-PROTOCOL-EXTENSION ::= {
    . . .
l
Transmission-Gap-Pattern-Sequence-ScramblingCode-Information
                                                                ::= ENUMERATED{
   code-change,
   nocode-change
Transmission-Gap-Pattern-Sequence-Status-List ::= SEQUENCE (SIZE (0..maxTGPS)) OF
    SEQUENCE {
        tGPSID
                        TGPSID,
        tGPRC
                        TGPRC,
        tGCFN
                        CFN.
                            ProtocolExtensionContainer { { Transmission-Gap-Pattern-Sequence-Status-List-ExtIEs } } OPTIONAL,
       iE-Extensions
        . . .
}
Transmission-Gap-Pattern-Sequence-Status-List-ExtIEs RNSAP-PROTOCOL-EXTENSION ::= {
    . . .
}
TransmissionMode
                    ::=ENUMERATED {
   p-t-p,
   p-t-m,
   not-provided,
    . . .
TransmissionTimeIntervalDynamic ::= ENUMERATED {
   msec-10.
   msec-20,
   msec-40,
   msec-80,
    . . .
```

TransmissionTimeIntervalSemiStatic ::= ENUMERATED {

```
msec-10.
    msec-20.
    msec-40,
    msec-80,
    dynamic,
    . . .
}
TransmitDiversityIndicator ::= ENUMERATED {
    active,
    inactive
}
Transmitted-Carrier-Power-Value ::= INTEGER(0..100)
-- according to mapping in [23] and [24]
Transmitted-Carrier-Power-Value-IncrDecrThres ::= INTEGER(0..100)
-- according to mapping in [23] and [24]
TUTRANGPS ::= SEQUENCE {
                INTEGER (0..16383),
    ms-part
                INTEGER (0..4294967295)
    ls-part
}
TUTRANGPSChangeLimit ::= INTEGER (1..256)
-- Unit chip, Step 1/16 chip, Range 1/16..16 chip
TUTRANGPSDriftRate ::= INTEGER (-50..50)
-- Unit chip/s, Step 1/256 chip/s, Range -50/256..+50/256 chip/s
TUTRANGPSDriftRateQuality ::= INTEGER (0..50)
-- Unit chip/s, Step 1/256 chip/s, Range 0..50/256 chip/s
TUTRANGPSAccuracyClass ::= ENUMERATED {
    accuracy-class-A,
    accuracy-class-B,
    accuracy-class-C,
    . . .
}
TUTRANGPSMeasurementThresholdInformation ::= SEQUENCE {
    tUTRANGPSChangeLimit
                                             TUTRANGPSChangeLimit
                                                                                      OPTIONAL,
    predictedTUTRANGPSDeviationLimit
                                             PredictedTUTRANGPSDeviationLimit
                                                                                      OPTIONAL,
                                    ProtocolExtensionContainer { { TUTRANGPSMeasurementThresholdInformation-ExtIEs } }
    iE-Extensions
                                                                                                                            OPTIONAL,
    . . .
}
TUTRANGPSMeasurementThresholdInformation-ExtIEs RNSAP-PROTOCOL-EXTENSION ::= {
    . . .
}
TUTRANGPSMeasurementValueInformation ::= SEQUENCE {
```

```
tUTRANGPS
                                         TUTRANGPS,
        tUTRANGPSOuality
                                         TUTRANGPSOuality
                                                                          OPTIONAL,
        tUTRANGPSDriftRate
                                         TUTRANGPSDriftRate,
        tUTRANGPSDriftRateOuality
                                         TUTRANGPSDriftRateOuality
                                                                          OPTIONAL,
        iEe-Extensions
                                         ProtocolExtensionContainer { { TUTRANGPSMeasurementValueInformationItem-ExtIEs } }
                                                                                                                                OPTIONAL.
        . . .
TUTRANGPSMeasurementValueInformationItem-ExtIEs RNSAP-PROTOCOL-EXTENSION ::= {
    . . .
}
TUTRANGPSOuality ::= INTEGER (0..255)
-- Unit chip, Step 1/16 chip, Range 0.. 255/16 chip
TransportBearerID
                        ::= INTEGER (0..4095)
TransportBearerRequestIndicator
                                    ::= ENUMERATED
    bearer-requested,
    bearer-not-requested,
    . . .
}
TransportBlockSize
                            ::= INTEGER (0..5000)
-- Unit is bits
TransportFormatCombination-Beta ::= CHOICE {
    signalledGainFactors
                           SEOUENCE {
       betaC
                                BetaCD,
       betaD
                                BetaCD,
        refTFCNumber
                                RefTFCNumber
                                                 OPTIONAL,
        iE-Extensions
                                ProtocolExtensionContainer { { SignalledGainFactors-ExtIEs } } OPTIONAL,
        . . .
    },
                            RefTFCNumber,
    refTFCNumber
    . . .
}
SignalledGainFactors-ExtIEs RNSAP-PROTOCOL-EXTENSION ::= {
    . . .
}
TFCS ::= SEQUENCE {
    tFCSvalues
                        CHOICE {
                                     TFCS-TFCSList,
       no-Split-in-TFCI
       not-Used-split-in-TFCI
                                    NULL,
        -- This choice shall never be made by the SRNC and the DRNC shall consider the procedure as failed if it is received.
        . . .
    },
                        ProtocolExtensionContainer { { TFCS-ExtIEs} }
    iE-Extensions
                                                                              OPTIONAL,
    . . .
```

```
TFCS-ExtIEs RNSAP-PROTOCOL-EXTENSION ::= {
    . . .
}
TFCS-TFCSList ::= SEQUENCE (SIZE (1..maxNrOfTFCs)) OF
    SEQUENCE {
       CTFC
                            TFCS-CTFC,
       tFC-Beta
                        TransportFormatCombination-Beta
                                                            OPTIONAL,
       -- The IE shall be present if the TFCS concerns a UL DPCH [FDD - or PRACH channel in FDD]
                            ProtocolExtensionContainer { { TFCS-TFCSList-ExtIEs} }
       iE-Extensions
                                                                                         OPTIONAL,
    . . .
}
TFCS-TFCSList-ExtIEs RNSAP-PROTOCOL-EXTENSION ::= {
    . . .
}
TFCS-CTFC ::= CHOICE {
                                        INTEGER (0..3),
   ctfc2bit
   ctfc4bit
                                        INTEGER (0..15),
    ctfc6bit
                                        INTEGER (0..63),
    ctfc8bit
                                        INTEGER (0..255),
    ctfc12bit
                                        INTEGER (0..4095),
    ctfc16bit
                                        INTEGER (0..65535),
    ctfcmaxbit
                                        INTEGER (0..maxCTFC)
}
TransportFormatSet ::= SEQUENCE {
    dynamicParts
                            TransportFormatSet-DynamicPartList,
    semi-staticPart
                            TransportFormatSet-Semi-staticPart,
                            ProtocolExtensionContainer { {TransportFormatSet-ExtIEs} } OPTIONAL,
   iE-Extensions
    . . .
}
TransportFormatSet-ExtIEs RNSAP-PROTOCOL-EXTENSION ::= {
    . . .
}
TransportFormatSet-DynamicPartList ::= SEQUENCE (SIZE (1..maxNrOfTFs)) OF
    SEQUENCE {
       nrOfTransportBlocks
                                NrOfTransportBlocks,
                                TransportBlockSize
       transportBlockSize
                                                         OPTIONAL
       -- This IE shall be present if nrOfTransportBlocks is greater than 0 --,
                           TransportFormatSet-ModeDP,
       mode
                                ProtocolExtensionContainer { {TransportFormatSet-DynamicPartList-ExtIEs} } OPTIONAL,
       iE-Extensions
        . . .
    }
TransportFormatSet-DynamicPartList-ExtIEs RNSAP-PROTOCOL-EXTENSION ::= {
    . . .
}
TransportFormatSet-ModeDP ::= CHOICE {
                        TDD-TransportFormatSet-ModeDP,
    tdd
```

```
notApplicable
                        NULL,
    . . .
}
TDD-TransportFormatSet-ModeDP ::= SEQUENCE {
    transmissionTimeIntervalInformation
                                             TransmissionTimeIntervalInformation
                                                                                      OPTIONAL,
    -- This IE shall be present if the 'Transmission Time Interval' of the 'Semi-static Transport Format Information' is 'dynamic'. Otherwise it is
absent.
    iE-Extensions
                                             ProtocolExtensionContainer { {TDD-TransportFormatSet-ModeDP-ExtIEs } } OPTIONAL,
    . . .
    }
TDD-TransportFormatSet-ModeDP-ExtIEs RNSAP-PROTOCOL-EXTENSION ::= {
    . . .
TransmissionTimeIntervalInformation ::= SEQUENCE (SIZE (1..maxTTI-Count)) OF
    SEQUENCE {
                                    TransmissionTimeIntervalDynamic,
        transmissionTimeInterval
        iE-Extensions
                                ProtocolExtensionContainer { { TransmissionTimeIntervalInformation-ExtIEs } } OPTIONAL,
        . . .
TransmissionTimeIntervalInformation-ExtIEs RNSAP-PROTOCOL-EXTENSION ::= {
    . . .
}
Transmitted-Code-Power-Value ::= INTEGER (0..127)
-- According to mapping in [11]/[14]
Transmitted-Code-Power-Value-IncrDecrThres ::= INTEGER (0..112,...)
TransportFormatManagement ::= ENUMERATED {
    cell-based,
    ue-based,
    . . .
}
TransportFormatSet-Semi-staticPart ::= SEQUENCE {
    transmissionTime
                            TransmissionTimeIntervalSemiStatic,
    channelCoding
                            ChannelCodingType,
                        CodingRate
    codingRate
                                                 OPTIONAL
    -- This IE shall be present if channelCoding is 'convolutional' or 'turbo' --,
    rateMatcingAttribute
                                RateMatchingAttribute,
    cRC-Size
                        CRC-Size,
    mode
                        TransportFormatSet-ModeSSP,
    iE-Extensions
                            ProtocolExtensionContainer { {TransportFormatSet-Semi-staticPart-ExtIEs} } OPTIONAL,
    . . .
TransportFormatSet-Semi-staticPart-ExtIEs RNSAP-PROTOCOL-EXTENSION ::= {
    . . .
}
```

}

```
TransportFormatSet-ModeSSP ::= CHOICE {
    tdd
                    SecondInterleavingMode,
    notApplicable
                            NULL,
    . . .
}
TransportLayerAddress
                                 ::= BIT STRING (SIZE(1..160, ...))
TrCH-SrcStatisticsDescr
                             ::= ENUMERATED {
    speech,
    rRC,
    unknown,
    . . .
TSTD-Indicator ::= ENUMERATED {
    active,
    inactive
}
TSTD-Support-Indicator ::= ENUMERATED {
    tSTD-supported,
    tSTD-not-supported
}
TxDiversityIndicator
                        ::= ENUMERATED {
    true,
    false
}
TypeOfError ::= ENUMERATED {
    not-understood,
    missing,
    . . .
}
-- U
UARFCN
                        ::= INTEGER (0..16383,...)
-- Corresponds to: 0.0Hz..3276.6Mhz. See [7], [43]
UDRE ::= ENUMERATED {
    lessThan1,
    between1-and-4,
    between4-and-8,
    over8,
    . . .
}
UE-Capabilities-Info ::= SEQUENCE {
    hSDSCH-Physical-Layer-Category
                                         INTEGER (1...64,...),
                                         ProtocolExtensionContainer { { UE-Capabilities-Info-ExtIEs } }
    iE-Extensions
    . . .
```

OPTIONAL,

```
UE-Capabilities-Info-ExtIEs RNSAP-PROTOCOL-EXTENSION ::= {
    . . .
}
                            ::= CHOICE {
UEIdentity
    imsi
                IMSI,
    imei
                IMEI,
    imeisv
                IMEISV,
    . . .
UEMeasurementHysteresisTime ::= INTEGER (0..15)
    -- Unit dB
    -- Range 0..7.5 dB
    -- Step 0.5 dB
UEMeasurementParameterModAllow ::= ENUMERATED {
    parameterModificationAllowed,
    . . .
}
UEMeasurementReportCharacteristics ::= CHOICE {
    periodic
                        UEMeasurementReportCharacteristicsPeriodic,
    event1h
                        UEMeasurementReportCharacteristicsEvent1h,
    event1i
                        UEMeasurementReportCharacteristicsEvent1i,
                        UEMeasurementReportCharacteristicsEvent6a,
    event6a
    event6b
                        UEMeasurementReportCharacteristicsEvent6b,
    event6c
                        UEMeasurementReportCharacteristicsEvent6c,
    event6d
                        UEMeasurementReportCharacteristicsEvent6d,
    . . . .
    extension-ReportCharacteristics
                                         UEMeasurementReportCharacteristics-Extension
}
UEMeasurementReportCharacteristicsEvent1h ::= SEOUENCE {
                                UEMeasurementThreshold,
    uEMeasurementTreshold
    uEMeasurementTimeToTrigger UEMeasurementTimeToTrigger,
    uEMeasurementHysteresisTime UEMeasurementHysteresisTime
    iE-Extensions
                                ProtocolExtensionContainer { { UEMeasurementReportCharacteristicsEventlh-ExtIEs } } OPTIONAL,
    . . .
}
UEMeasurementReportCharacteristicsEvent1h-ExtIEs RNSAP-PROTOCOL-EXTENSION ::= {
    . . .
UEMeasurementReportCharacteristicsEventli ::= SEOUENCE {
    uEMeasurementTreshold
                                UEMeasurementThreshold,
    uEMeasurementTimeToTrigger UEMeasurementTimeToTrigger,
    uEMeasurementHysteresisTime UEMeasurementHysteresisTime
                                ProtocolExtensionContainer { { UEMeasurementReportCharacteristicsEventli-ExtIEs } } OPTIONAL,
    iE-Extensions
    . . .
```

```
UEMeasurementReportCharacteristicsEventli-ExtIEs RNSAP-PROTOCOL-EXTENSION ::= {
UEMeasurementReportCharacteristicsEvent6a ::= SEQUENCE {
                                UEMeasurementThreshold,
    uEMeasurementTreshold
    uEMeasurementTimeToTrigger UEMeasurementTimeToTrigger,
    iE-Extensions
                                ProtocolExtensionContainer { { UEMeasurementReportCharacteristicsEvent6a-ExtIEs } } OPTIONAL,
    . . .
UEMeasurementReportCharacteristicsEvent6a-ExtIEs RNSAP-PROTOCOL-EXTENSION ::= {
    . . .
UEMeasurementReportCharacteristicsEvent6b ::= SEQUENCE {
    uEMeasurementTreshold
                                UEMeasurementThreshold,
    uEMeasurementTimeToTrigger UEMeasurementTimeToTrigger,
    iE-Extensions
                                ProtocolExtensionContainer { { UEMeasurementReportCharacteristicsEvent6b-ExtIEs } } OPTIONAL,
    . . .
UEMeasurementReportCharacteristicsEvent6b-ExtIEs RNSAP-PROTOCOL-EXTENSION ::= {
    . . .
UEMeasurementReportCharacteristicsEvent6c ::= SEOUENCE {
    uEMeasurementTimeToTrigger UEMeasurementTimeToTrigger,
                                ProtocolExtensionContainer { { UEMeasurementReportCharacteristicsEvent6c-ExtIEs } } OPTIONAL,
    iE-Extensions
    . . .
UEMeasurementReportCharacteristicsEvent6c-ExtIEs RNSAP-PROTOCOL-EXTENSION ::= {
    . . .
UEMeasurementReportCharacteristicsEvent6d ::= SEQUENCE {
    uEMeasurementTimeToTrigger UEMeasurementTimeToTrigger,
                                ProtocolExtensionContainer { { UEMeasurementReportCharacteristicsEvent6d-ExtIEs } } OPTIONAL,
    iE-Extensions
    . . .
}
UEMeasurementReportCharacteristicsEvent6d-ExtIEs RNSAP-PROTOCOL-EXTENSION ::= {
    . . .
UEMeasurementReportCharacteristicsPeriodic ::= SEQUENCE
    amountofReporting
                            UEMeasurementReportCharacteristicsPeriodicAmountofReporting,
    reportingInterval
                            UEMeasurementReportCharacteristicsPeriodicReportingInterval,
    iE-Extensions
                            ProtocolExtensionContainer { { UEMeasurementReportCharacteristicsPeriodic-ExtIEs } } OPTIONAL,
    . . .
```

```
UEMeasurementReportCharacteristicsPeriodicAmountofReporting::= ENUMERATED {
```

```
r1,
    r2,
    r4.
    r8,
    r16,
    r32,
    r64,
    rInfinity
}
UEMeasurementReportCharacteristicsPeriodicReportingInterval::= ENUMERATED {
    r250,
    r500,
    r1000,
    r2000,
    r3000,
    r4000,
    r6000,
    r8000,
    r12000,
    r16000,
   r20000,
   r24000,
    r28000,
   r32000,
    r64000
}
UEMeasurementReportCharacteristicsPeriodic-ExtIEs RNSAP-PROTOCOL-EXTENSION ::= {
    . . .
}
UEMeasurementReportCharacteristics-Extension ::= ProtocolIE-Single-Container {{ UEMeasurementReportCharacteristics-ExtensionIE }}
UEMeasurementReportCharacteristics-ExtensionIE RNSAP-PROTOCOL-IES ::= {
    . . .
}
UEMeasurementThreshold
                                ::= CHOICE {
    timeslotISCP
                                    UEMeasurementThresholdDLTimeslotISCP,
                                    UEMeasurementThresholdUETransmitPower,
    uETransmitPower
    . . . ,
    extension-UEMeasurementThreshold
                                        UEMeasurementThreshold-Extension
}
UEMeasurementThresholdDLTimeslotISCP ::=
                                            INTEGER(-115..-25)
UEMeasurementThresholdUETransmitPower ::= INTEGER(-50..33)
UEMeasurementThreshold-Extension
                                  ::= ProtocolIE-Single-Container {{ UEMeasurementThreshold-ExtensionIE }}
UEMeasurementThreshold-ExtensionIE RNSAP-PROTOCOL-IES ::= {
    . . .
}
```

```
UEMeasurementTimeslotInfoHCR::= SEQUENCE (SIZE (1..maxNrOfTS)) OF UEMeasurementTimeslotInfoHCR-IEs
UEMeasurementTimeslotInfoHCR-IEs ::= SEQUENCE {
    timeSlot
                                    TimeSlot,
    burstType
                                    UEMeasurementTimeslotInfoHCRBurstType,
    iE-Extensions
                                    ProtocolExtensionContainer { { UEMeasurementTimeslotInfoHCR-IEs-ExtIEs} }
                                                                                                                 OPTIONAL,
    . . .
}
UEMeasurementTimeslotInfoHCRBurstType ::= ENUMERATED {
    type1,
    type2,
    type3,
    . . .
}
UEMeasurementTimeslotInfoHCR-IEs-ExtIEs RNSAP-PROTOCOL-EXTENSION ::= {
    . . .
}
UEMeasurementTimeslotInfoLCR::= SEQUENCE (SIZE (1..maxNrOfTsLCR)) OF UEMeasurementTimeslotInfoLCR-IEs
UEMeasurementTimeslotInfoLCR-IEs ::= SEOUENCE {
    timeSlot
                                    TimeSlotLCR,
    iE-Extensions
                                    ProtocolExtensionContainer { { UEMeasurementTimeslotInfoLCR-IEs-ExtIEs } } OPTIONAL,
    . . .
}
UEMeasurementTimeslotInfoLCR-IEs-ExtIEs RNSAP-PROTOCOL-EXTENSION ::= {
    . . .
}
UEMeasurementTimeToTrigger ::= ENUMERATED {
    r0,
    r10,
    r20,
    r40,
    r60,
    r80,
    r100,
    r120,
    r160,
    r200,
    r240,
    r320,
    r640,
    r1280,
    r2560,
    r5000
}
UEMeasurementType ::= ENUMERATED {
```

```
primary-CCPCH-RSCP,
    dL-Timeslot-ISCP,
    uE-Transmitted-power,
    . . .
UEMeasurementValue ::= CHOICE {
    uE-Transmitted-Power
                                UE-MeasurementValue-UE-Transmitted-Power,
    primary-CCPCH-RSCP
                                UE-MeasurementValue-Primary-CCPCH-RSCP,
    dL-Timeslot-ISCP
                                UE-MeasurementValue-DL-Timeslot-ISCP,
    . . . .
    extension-UEMeasurementValue
                                        UEMeasurementValue-Extension
}
UE-MeasurementValue-UE-Transmitted-Power ::= SEQUENCE {
    uEMeasurementTransmittedPowerListHCR
                                                 UEMeasurementValueTransmittedPowerListHCR
                                                                                              OPTIONAL,
-- Mandatory for 3.84Mcps TDD, Not applicable for 1.28Mcps TDD
                                                 UEMeasurementValueTransmittedPowerListLCR
    uEMeasurementTransmittedPowerListLCR
                                                                                              OPTIONAL,
-- Mandatory for 1.28Mcps TDD, Not applicable for 3.84Mcps TDD
                                                 ProtocolExtensionContainer { { UE-MeasurementValue-UE-Transmitted-Power-ExtIEs } }
    iE-Extensions
                                                                                                                                        OPTIONAL,
    . . .
}
UE-MeasurementValue-UE-Transmitted-Power-ExtIEs RNSAP-PROTOCOL-EXTENSION ::= {
    . . .
}
UEMeasurementValueTransmittedPowerListHCR ::= SEOUENCE (SIZE (1..maxNrOfTS)) OF UEMeasurementValueTransmittedPowerListHCR-IEs
UEMeasurementValueTransmittedPowerListHCR-IEs ::= SEQUENCE {
    timeSlot
                                    TimeSlot,
    uETransmitPower
                                    INTEGER(0..104),
    -- mapping according to [24], values 0..20 not used
                                                 ProtocolExtensionContainer { { UEMeasurementValueTransmittedPowerListHCR-IEs-ExtIEs } }
    iE-Extensions
    OPTIONAL,
    . . .
UEMeasurementValueTransmittedPowerListHCR-IEs-ExtIEs RNSAP-PROTOCOL-EXTENSION ::= {
    . . .
UEMeasurementValueTransmittedPowerListLCR ::= SEQUENCE (SIZE (1..maxNrOfTsLCR)) OF UEMeasurementValueTransmittedPowerListLCR-IEs
UEMeasurementValueTransmittedPowerListLCR-IEs ::= SEOUENCE {
    timeSlotLCR
                                    TimeSlotLCR,
    uETransmitPower
                                    INTEGER(0..104),
    -- mapping according to [24], values 0..20 not used
    iE-Extensions
                                                 ProtocolExtensionContainer { { UEMeasurementValueTransmittedPowerListLCR-IEs-ExtIEs } }
    OPTIONAL,
    . . .
UEMeasurementValueTransmittedPowerListLCR-IEs-ExtIEs RNSAP-PROTOCOL-EXTENSION ::= {
```

```
. . .
}
UE-MeasurementValue-Primary-CCPCH-RSCP::= SEQUENCE
    primaryCCPCH-RSCP
                                        PrimaryCCPCH-RSCP
                                                                        OPTIONAL,
   primaryCCPCH-RSCP-Delta
                                        PrimaryCCPCH-RSCP-Delta
                                                                        OPTIONAL,
   iE-Extensions
                                        ProtocolExtensionContainer { { UE-MeasurementValue-Primary-CCPCH-RSCP-ExtIEs } }
                                                                                                                             OPTIONAL,
    . . .
}
UE-MeasurementValue-Primary-CCPCH-RSCP-ExtIEs RNSAP-PROTOCOL-EXTENSION ::= {
    . . .
UE-MeasurementValue-DL-Timeslot-ISCP ::= SEQUENCE {
    uEMeasurementTimeslotISCPListHCR UEMeasurementValueTimeslotISCPListHCR
                                                                                    OPTIONAL,
-- Mandatory for 3.84Mcps TDD, Not applicable for 1.28Mcps TDD
    uEMeasurementTimeslotISCPListLCR
                                       UEMeasurementValueTimeslotISCPListLCR
                                                                                    OPTIONAL,
-- Mandatory for 1.28Mcps TDD, Not applicable for 3.84Mcps TDD
    iE-Extensions
                                                ProtocolExtensionContainer { { UE-MeasurementValue-DL-Timeslot-ISCP-ExtIEs } }
                                                                                                                                   OPTIONAL
    . . .
}
UE-MeasurementValue-DL-Timeslot-ISCP-ExtIEs RNSAP-PROTOCOL-EXTENSION ::= {
    . . .
}
UEMeasurementValueTimeslotISCPListHCR ::= SEQUENCE (SIZE (1..maxNrOfTS)) OF UEMeasurementValueTimeslotISCPListHCR-IEs
UEMeasurementValueTimeslotISCPListHCR-IEs ::= SEQUENCE {
    timeSlot
                                   TimeSlot,
    dL-TimeslotISCP
                                    DL-TimeslotISCP,
                                    ProtocolExtensionContainer { { UEMeasurementValueTimeslotISCPListHCR-IEs-ExtIEs } } OPTIONAL,
   iE-Extensions
    . . .
}
UEMeasurementValueTimeslotISCPListHCR-IEs-ExtIEs RNSAP-PROTOCOL-EXTENSION ::= {
UEMeasurementValueTimeslotISCPListLCR ::= SEQUENCE (SIZE (1..maxNrOfTsLCR)) OF UEMeasurementValueTimeslotISCPListLCR-IEs
UEMeasurementValueTimeslotISCPListLCR-IEs ::= SEQUENCE {
   timeSlotLCR
                                   TimeSlotLCR,
    dL-TimeslotISCP
                                    DL-TimeslotISCP,
   iE-Extensions
                                    ProtocolExtensionContainer { { UEMeasurementValueTimeslotISCPListLCR-IEs-ExtIEs } } OPTIONAL,
    . . .
UEMeasurementValueTimeslotISCPListLCR-IEs-ExtIEs RNSAP-PROTOCOL-EXTENSION ::= {
    . . .
```

```
UEMeasurementValue-Extension := ProtocolIE-Single-Container {{ UEMeasurementValue-ExtensionIE }}
```

```
UEMeasurementValue-ExtensionIE RNSAP-PROTOCOL-IES ::= {
    . . .
}
UEMeasurementValueInformation ::= CHOICE {
    measurementAvailable
                                 UEMeasurementValueInformationAvailable,
    measurementnotAvailable
                                 UEMeasurementValueInformationnotAvailable
}
UEMeasurementValueInformationAvailable::= SEQUENCE {
    uEmeasurementValue
                                UEMeasurementValue,
    ie-Extensions
                                 ProtocolExtensionContainer { { UEMeasurementValueInformationAvailableItem-ExtIEs } }
                                                                                                                          OPTIONAL,
    . . .
}
UEMeasurementValueInformationAvailableItem-ExtIEs RNSAP-PROTOCOL-EXTENSION ::= {
    . . .
}
UEMeasurementValueInformationnotAvailable ::= NULL
UE-State ::= CHOICE {
    cell-fach-pch
                                                                  Cell-Fach-Pch-State,
    ura-pch
                                                                  Ura-Pch-State,
    . . .
}
Cell-Fach-Pch-State ::= SEQUENCE {
    d-RNTI
                                     D-RNTI,
    iE-Extensions
                                     ProtocolExtensionContainer { { Cell-Fach-Pch-State-ExtIEs } }
                                                                                                       OPTIONAL,
    . . .
}
Cell-Fach-Pch-State-ExtIEs RNSAP-PROTOCOL-EXTENSION ::= {
    . . .
}
Ura-Pch-State ::= SEQUENCE {
    srnc-id
                                     RNC-ID,
    ura-id
                                     URA-ID,
                                     ProtocolExtensionContainer { { Ura-Pch-State-ExtIEs } }
    iE-Extensions
                                                                                                   OPTIONAL,
    . . .
}
Ura-Pch-State-ExtIEs RNSAP-PROTOCOL-EXTENSION ::= {
    . . .
}
```

```
UL-DL-mode ::= ENUMERATED {
```

```
ul-only,
    dl-only,
    both-ul-and-dl
UL-DPDCHIndicatorEDCH ::= ENUMERATED {
    uL-DPDCH-present,
    uL-DPDCH-not-present}
UL-Timeslot-Information::= SEQUENCE ( SIZE (1..maxNrOfTS)) OF UL-Timeslot-InformationItem
UL-Timeslot-InformationItem ::= SEQUENCE {
    timeSlot
                                    TimeSlot.
    midambleShiftAndBurstType
                                    MidambleShiftAndBurstType,
    tFCI-Presence
                                    TFCI-Presence,
    uL-Code-Information
                                    TDD-UL-Code-Information,
                                    ProtocolExtensionContainer { {UL-Timeslot-InformationItem-ExtIEs } OPTIONAL,
    iE-Extensions
    . . .
}
UL-Timeslot-InformationItem-ExtIEs RNSAP-PROTOCOL-EXTENSION ::= {
    . . .
}
UL-TimeslotLCR-Information ::= SEQUENCE (SIZE (1..maxNrOfULTsLCR)) OF UL-TimeslotLCR-InformationItem
UL-TimeslotLCR-InformationItem ::= SEQUENCE {
    timeSlotLCR
                                             TimeSlotLCR,
    midambleShiftLCR
                                            MidambleShiftLCR,
    tFCI-Presence
                                            TFCI-Presence,
    uL-Code-LCR-InformationList
                                        TDD-UL-Code-LCR-Information,
    iE-Extensions
                                             ProtocolExtensionContainer { { UL-TimeslotLCR-InformationItem-ExtIEs } }
                                                                                                                         OPTIONAL,
    . . .
}
UL-TimeslotLCR-InformationItem-ExtIEs RNSAP-PROTOCOL-EXTENSION ::= {
    . . .
UL-TimeSlot-ISCP-Info ::= SEQUENCE (SIZE (1..maxNrOfULTs)) OF UL-TimeSlot-ISCP-InfoItem
UL-TimeSlot-ISCP-InfoItem ::= SEQUENCE {
    timeSlot
                                TimeSlot,
    uL-TimeslotISCP
                                UL-TimeslotISCP,
                                ProtocolExtensionContainer { { UL-TimeSlot-ISCP-InfoItem-ExtIEs } } OPTIONAL,
    iE-Extensions
    . . .
}
UL-TimeSlot-ISCP-InfoItem-ExtIEs RNSAP-PROTOCOL-EXTENSION ::= {
    . . .
}
UL-TimeSlot-ISCP-LCR-Info ::= SEQUENCE (SIZE (1..maxNrOfULTsLCR)) OF
                                                                         UL-TimeSlot-ISCP-LCR-InfoItem
```

```
UL-TimeSlot-ISCP-LCR-InfoItem ::= SEQUENCE {
    timeSlotLCR
                                    TimeSlotLCR.
    iSCP
                                    UL-Timeslot-ISCP-Value.
    iE-Extensions
                                    ProtocolExtensionContainer { { UL-TimeSlot-ISCP-LCR-InfoItem-ExtIEs } }
                                                                                                                OPTIONAL,
    . . .
 ļ
UL-TimeSlot-ISCP-LCR-InfoItem-ExtIEs RNSAP-PROTOCOL-EXTENSION ::= {
    . . .
}
UL-Timeslot-ISCP-Value ::= UL-TimeslotISCP
UL-Timeslot-ISCP-Value-IncrDecrThres ::= INTEGER(0..126)
-- Unit dB. Step 0.5dB
-- e.g. Value 100 means 50dB
UL-TimingAdvanceCtrl-LCR ::= SEQUENCE {
    sync-UL-codes-bitmap
                                                 BIT STRING (SIZE(8)),
    fPACH-info
                                                 FPACH-Information,
    prxUpPCHdes
                                                 INTEGER (-120 .. -58, ...),
    syncUL-procParameter
                                                 SYNC-UL-ProcParameters,
    mMax
                                                 INTEGER (1..32),
    . . .
    }
Uplink-Compressed-Mode-Method ::= ENUMERATED {
    sFdiv2,
    higher-layer-scheduling,
    . . .
}
UL-SIR
                        ::= INTEGER (-82..173)
-- The UL-SIR gives the UL-SIR in number of 0.1 dB steps.
-- E.g. Value 173 means 17.3 dB
-- Unit dB. Step 0.1 dB.
UC-ID ::= SEQUENCE {
    rNC-ID
                        RNC-ID,
    c-ID
                        C-ID,
                            ProtocolExtensionContainer { {UC-ID-ExtIEs} } OPTIONAL,
    iE-Extensions
    . . .
UC-ID-ExtIEs RNSAP-PROTOCOL-EXTENSION ::= {
    . . .
}
UL-DPCCH-SlotFormat
                            ::= INTEGER (0..5,...)
UL-FP-Mode ::= ENUMERATED {
    normal,
    silent,
    . . .
```

```
}
UL-PhysCH-SF-Variation ::= ENUMERATED {
    sf-variation-supported,
    sf-variation-not-supported
}
UL-ScramblingCode ::= SEQUENCE {
    ul-ScramblingCodeNumber
                                UL-ScramblingCodeNumber,
    ul-ScramblingCodeLength
                                UL-ScramblingCodeLength,
    iE-Extensions
                            ProtocolExtensionContainer { {UL-ScramblingCode-ExtIEs} } OPTIONAL
}
UL-ScramblingCode-ExtIEs RNSAP-PROTOCOL-EXTENSION ::= {
    . . .
}
UL-ScramblingCodeLength ::= ENUMERATED {
    short,
    long
UL-ScramblingCodeNumber
                                ::= INTEGER (0..16777215)
UL-Synchronisation-Parameters-LCR ::= SEQUENCE {
    uL-Synchronisation-StepSize
                                        UL-Synchronisation-StepSize,
    uL-Synchronisation-Frequency
                                            UL-Synchronisation-Frequency,
                                     ProtocolExtensionContainer { { UL-Synchronisation-Parameters-LCR-ExtIEs } }
    iE-Extensions
                                                                                                                        OPTIONAL,
    . . .
}
UL-Synchronisation-Parameters-LCR-ExtIEs RNSAP-PROTOCOL-EXTENSION ::= {
    . . .
}
UL-Synchronisation-StepSize ::= INTEGER (1..8)
UL-Synchronisation-Frequency ::= INTEGER (1..8)
UL-TimeslotISCP
                        ::= INTEGER (0..127)
-- According to mapping in [14]
UpPTSInterferenceValue ::= INTEGER (0..127,...)
Unidirectional-DCH-Indicator
                                ::= ENUMERATED {
    downlink-DCH-only,
    uplink-DCH-only
}
URA-ID
                        ::= INTEGER (0..65535)
URA-Information ::= SEQUENCE {
    uRA-ID
                                        URA-ID,
    multipleURAsIndicator
                                        MultipleURAsIndicator,
```

```
rNCsWithCellsInTheAccessedURA-List RNCsWithCellsInTheAccessedURA-List OPTIONAL,
    iE-Extensions
                                        ProtocolExtensionContainer { {URA-Information-ExtIEs} } OPTIONAL,
    . . .
URA-Information-ExtIEs RNSAP-PROTOCOL-EXTENSION ::= {
    . . .
}
RNCsWithCellsInTheAccessedURA-List ::= SEQUENCE (SIZE (1..maxRNCinURA-1)) OF RNCsWithCellsInTheAccessedURA-Item
RNCsWithCellsInTheAccessedURA-Item ::= SEQUENCE {
    rNC-ID
                                    RNC-ID.
   iE-Extensions
                                    ProtocolExtensionContainer { {RNCsWithCellsInTheAccessedURA-Item-ExtIEs} } OPTIONAL,
    . . .
}
RNCsWithCellsInTheAccessedURA-Item-ExtIEs RNSAP-PROTOCOL-EXTENSION ::= {
    . . .
}
USCH-ID
                        ::= INTEGER (0..255)
USCH-Information ::= SEQUENCE (SIZE (1..maxNoOfUSCHs)) OF USCH-InformationItem
USCH-InformationItem ::= SEQUENCE {
    uSCH-ID
                                        USCH-ID,
    ul-CCTrCH-ID
                                        CCTrCH-ID,
    trChSourceStatisticsDescriptor
                                        TrCH-SrcStatisticsDescr,
    transportFormatSet
                                        TransportFormatSet,
    allocationRetentionPriority
                                        AllocationRetentionPriority,
    schedulingPriorityIndicator
                                        SchedulingPriorityIndicator,
    rb-Info
                                        RB-Info,
                                        ProtocolExtensionContainer { {USCH-InformationItem-ExtIEs } } OPTIONAL,
    iE-Extensions
    . . .
USCH-InformationItem-ExtIEs RNSAP-PROTOCOL-EXTENSION ::= {
     ID id-TrafficClass
                                CRITICALITY ignore EXTENSION TrafficClass
                                                                                 PRESENCE mandatory }|
    { ID id-BindingID
                                            CRITICALITY iqnore
                                                                     EXTENSION
                                                                                 BindingID PRESENCE
                                                                                                                      optional }
    -- Shall be ignored if bearer establishment with ALCAP.
    { ID id-TransportLayerAddress
                                            CRITICALITY ignore
                                                                     EXTENSION
                                                                                 TransportLayerAddress
                                                                                                            PRESENCE
                                                                                                                        optional },
    -- Shall be ignored if bearer establishment with ALCAP.
    . . .
}
User-Plane-Congestion-Fields-Inclusion
                                          ::= ENUMERATED { shall-be-included
-- V
-- W
-- X
-- Y
-- Z
```

END

```
Common Definitions
9.3.5
   *
- -
-- Common definitions
_ _
RNSAP-CommonDataTypes {
itu-t (0) identified-organization (4) etsi (0) mobileDomain (0)
umts-Access (20) modules (3) rnsap (1) version1 (1) rnsap-CommonDataTypes (3) }
DEFINITIONS AUTOMATIC TAGS ::=
BEGIN
    ____
-- Extension constants
_ _
maxPrivateIEs
                                INTEGER ::= 65535
maxProtocolExtensions
                                INTEGER ::= 65535
maxProtocolIEs
                                INTEGER ::= 65535
___
-- Common Data Types
___
Criticality
          ::= ENUMERATED { reject, ignore, notify }
          ::= ENUMERATED { optional, conditional, mandatory }
Presence
PrivateIE-ID ::= CHOICE {
  local
               INTEGER (0.. maxPrivateIEs),
  global
               OBJECT IDENTIFIER
}
ProcedureCode
          ::= INTEGER (0..255)
ProcedureID ::= SEQUENCE {
  procedureCode
                  ProcedureCode,
  ddMode
                ENUMERATED { tdd, fdd, common, ... }
}
          ::= INTEGER (0..maxProtocolIEs)
ProtocolIE-ID
TransactionID
           ::= CHOICE {
```

```
shortTransActionId INTEGER (0..127),
longTransActionId INTEGER (0..32767)
```

TriggeringMessage ::= ENUMERATED { initiating-message, successful-outcome, unsuccessful-outcome, outcome }

627

END

}

9.3.6 Constant Definitions

```
**********
_ _
-- Constant definitions
_ _
RNSAP-Constants {
itu-t (0) identified-organization (4) etsi (0) mobileDomain (0)
umts-Access (20) modules (3) rnsap (1) version1 (1) rnsap-Constants (4) }
DEFINITIONS AUTOMATIC TAGS ::=
BEGIN
IMPORTS
   ProcedureCode,
   ProtocolIE-ID
FROM RNSAP-CommonDataTypes;
    _ _
-- Elementary Procedures
_ _
  {\it id-commonTransportChannelResourcesInitialisation}
                                                   ProcedureCode ::= 0
id-commonTransportChannelResourcesRelease
                                                   ProcedureCode ::= 1
id-compressedModeCommand
                                                   ProcedureCode ::= 2
id-downlinkPowerControl
                                                   ProcedureCode ::= 3
id-downlinkPowerTimeslotControl
                                                   ProcedureCode ::= 4
id-downlinkSignallingTransfer
                                                   ProcedureCode ::= 5
id-errorIndication
                                                   ProcedureCode ::= 6
id-dedicatedMeasurementFailure
                                                   ProcedureCode ::= 7
id-dedicatedMeasurementInitiation
                                                   ProcedureCode ::= 8
id-dedicatedMeasurementReporting
                                                   ProcedureCode ::= 9
id-dedicatedMeasurementTermination
                                                   ProcedureCode ::= 10
                                                   ProcedureCode ::= 11
id-paging
id-physicalChannelReconfiguration
                                                   ProcedureCode ::= 12
id-privateMessage
                                                   ProcedureCode ::= 13
id-radioLinkAddition
                                                   ProcedureCode ::= 14
id-radioLinkCongestion
                                                   ProcedureCode ::= 34
id-radioLinkDeletion
                                                   ProcedureCode ::= 15
id-radioLinkFailure
                                                   ProcedureCode ::= 16
```

id-radioLinkPreemption		ProcedureCode ::= 17
id-radioLinkRestoration		ProcedureCode ::= 18
id-radioLinkSetup		ProcedureCode ::= 19
id-relocationCommit		ProcedureCode ::= 20
id-synchronisedRadioLinkReconfiguration	Cancellation	ProcedureCode ::= 21
id-synchronisedRadioLinkReconfiguration	Commit	ProcedureCode ::= 22
id-synchronisedRadioLinkReconfiguration	Preparation	ProcedureCode ::= 23
id-unSynchronisedRadioLinkReconfigurati	-	ProcedureCode ::= 24
id-uplinkSignallingTransfer		ProcedureCode ::= 25
id-commonMeasurementFailure		ProcedureCode ::= 26
id-commonMeasurementInitiation		ProcedureCode ::= 27
		ProcedureCode ::= 28
id-commonMeasurementReporting		
id-commonMeasurementTermination		ProcedureCode ::= 29
id-informationExchangeFailure		ProcedureCode ::= 30
id-informationExchangeInitiation		ProcedureCode ::= 31
id-informationReporting		ProcedureCode ::= 32
id-informationExchangeTermination		ProcedureCode ::= 33
id-reset		ProcedureCode ::= 35
id-radioLinkActivation		ProcedureCode ::= 36
id-gERANuplinkSignallingTransfer		ProcedureCode ::= 37
id-radioLinkParameterUpdate		ProcedureCode ::= 38
id-uEMeasurementFailure		ProcedureCode ::= 39
id-uEMeasurementInitiation		ProcedureCode ::= 40
id-uEMeasurementReporting		ProcedureCode ::= 41
id-uEMeasurementTermination		ProcedureCode ::= 42
id-iurDeactivateTrace		ProcedureCode ::= 43
id-iurInvokeTrace		ProcedureCode ::= 44
id-mBMSAttach		ProcedureCode ::= 45
id-mBMSDetach		ProcedureCode ::= 46
id-directInformationTransfer		ProcedureCode ::= 48
************************************	*****	* * * * *
Lists		
************************************	* * * * * * * * * * * * * * * * * * * *	* * * * * *
maxCellSIB110rSIB12	INTEGER ::= 32	
maxCellsMeas	INTEGER ::= 8	
maxRateMatching	INTEGER ::= 256	
maxNoOfDSCHs	INTEGER ::= 10	
maxNoOfDSCHsLCR	INTEGER $::= 10$	
maxNoOfRB	INTEGER $::= 32$	
maxNoOfUSCHs	INTEGER ::= 10	
maxNoOfUSCHsLCR	INTEGER ::= 10	
maxNrOfTFCs	INTEGER ::= 1024	
maxNrOfTFs	INTEGER ::= 32	
maxNrOfCCTrCHs	INTEGER ::= 16	
maxNrOfCCTrCHsLCR	INTEGER ::= 16	
maxNrOfDCHs	INTEGER ::= 128	
maxNrOfDL-Codes	INTEGER ::= 8	
maxNrOfDPCHs	INTEGER ::= 240	
maxNrOfDPCHsPerRL-1	INTEGER ::= 239	maxNrofCCTrCH*maxNrOfULTs-1
maxNrOfDPCHsLCR	INTEGER ::= 240	

629	
-----	--

maxNrOfDPCHsLCRPerRL-1	INTEGER ::= 95 maxNrofCCTrCH*maxNrOfULTsLCR-1
maxNrOfErrors	INTEGER ::= 256
maxNrOfMACcshSDU-Length	INTEGER ::= 16
maxNrOfMBMSServices	INTEGER ::= 128
maxNrOfActiveMBMSServices	INTEGER ::= 256
maxNrOfPoints	INTEGER ::= 15
maxNrOfRLs	INTEGER ::= 16
maxNrOfRLSets	INTEGER ::= maxNrOfRLs
maxNrOfRLSets-1	INTEGER ::= 15 maxNrOfRLSets - 1
maxNrOfRLs-1	INTEGER ::= 15 maxNrOfRLs - 1 INTEGER ::= 14 maxNrOfRLs - 2
maxNrOfRLs-2 maxNrOfUEs	INTEGER := 14 MAXNFOLKLS - 2 INTEGER := 4096
maxNrOfULTs	INTEGER ::= 15
maxNrOfULTsLCR	INTEGER ::= 6
maxNrOfDLTs	INTEGER ::= 15
maxNrOfDLTsLCR	INTEGER ::= 6
maxNCinURA-1	INTEGER ::= 15
maxTTI-Count	INTEGER ::= 4
maxCTFC	INTEGER ::= 16777215
maxNrOfNeighbouringRNCs	INTEGER ::= 10
maxNrOfFDDNeighboursPerRNC	INTEGER ::= 256
maxNrOfGSMNeighboursPerRNC	INTEGER ::= 256
maxNrOfTDDNeighboursPerRNC	INTEGER ::= 256
maxNrOfFACHs	INTEGER ::= 8
maxNrOfLCRTDDNeighboursPerRNC	INTEGER ::= 256
maxFACHCountPlus1	INTEGER ::= 10
maxIBSEG	INTEGER ::= 16
maxNrOfSCCPCHs	INTEGER ::= 8
maxTGPS	INTEGER ::= 6
maxNrOfTS	INTEGER ::= 15
maxNrOfLevels	INTEGER ::= 256
maxNrOfTsLCR	INTEGER ::= 6
maxNoSat	INTEGER ::= 16
maxNoGPSTypes	INTEGER ::= 8
maxNrOfMeasNCell	INTEGER ::= 96
maxNrOfMeasNCell-1	INTEGER ::= 95 maxNrOfMeasNCell - 1
maxResetContext	INTEGER ::= 250
maxResetContextGroup	INTEGER ::= 32
maxNrOfHARQProc	INTEGER ::= 8
maxNrOfHSSCCHCodes	INTEGER ::= 4
maxNrOfHSSICHs	INTEGER ::= 4
maxNrOfHSSICHs-1	INTEGER ::= 3
maxNrOfMACdFlows	INTEGER ::= 8
maxNrOfMACdFlows-1	INTEGER ::= 7 maxNrOfMACdFlows - 1
maxNrOfMACdPDUSize	INTEGER ::= 32
maxNrOfPDUIndexes	INTEGER ::= 8
maxNrOfPDUIndexes-1	INTEGER ::= 7 maxNrOfPDUIndexes - 1
maxNrOfPrioQueues	INTEGER ::= 8
maxNrOfPrioQueues-1	INTEGER ::= 7 maxNrOfPrioQueues - 1
maxNrOfSNAs	INTEGER ::= 65536
maxNrOfSatAlmanac-maxNoSat	INTEGER ::= 16
maxNrOfGERANSI	INTEGER ::= 8
maxNrOfInterfaces	INTEGER ::= 16
maxNrofSigSeqERGHICH-1	INTEGER ::= 39

maxNrOfCells	INTEGER ::= 65536
maxNrOfAddFreq	INTEGER ::= 8
maxNrOfCellsPerFreq	INTEGER ::= 65536
maxNrOfEDCHMACdFlows-1	INTEGER ::= 7
maxNrOfEDCH-HARQ-PO-QUANTSTEPs	INTEGER ::= 6
maxNrOfEDPCCH-PO-QUANTSTEPs	INTEGER ::= 8
maxNrOfEDCHHARQProcesses2msEDCH	INTEGER ::= 8
maxNrOfBits-MACe-PDU-non-scheduled	INTEGER ::= 19982
maxNrOfRefETFCIs	INTEGER ::= 8
maxNrOfRefETFCI-PO-QUANTSTEPs	INTEGER ::= 29
maxNrOfEDCHMACdFlows	INTEGER ::= 8
maxNoOfLogicalChannels	INTEGER ::= 16

--

-- IEs

--

id-AllowedOueuingTime id-Allowed-Rate-Information id-AntennaColocationIndicator id-BindingID id-C-ID id-C-RNTI id-Cell-Capacity-Class-Value id-CFN id-CN-CS-DomainIdentifier id-CN-PS-DomainIdentifier id-Cause id-CoverageIndicator id-CriticalityDiagnostics id-ContextInfoItem-Reset id-ContextGroupInfoItem-Reset id-D-RNTT id-D-RNTI-ReleaseIndication id-DCHs-to-Add-FDD id-DCHs-to-Add-TDD id-DCH-DeleteList-RL-ReconfPrepFDD id-DCH-DeleteList-RL-ReconfPrepTDD id-DCH-DeleteList-RL-ReconfRqstFDD id-DCH-DeleteList-RL-ReconfRqstTDD id-DCH-FDD-Information id-DCH-TDD-Information id-FDD-DCHs-to-Modify id-TDD-DCHs-to-Modify id-DCH-InformationResponse id-DCH-Rate-InformationItem-RL-CongestInd id-DL-CCTrCH-InformationAddItem-RL-ReconfPrepTDD id-DL-CCTrCH-InformationListIE-RL-ReconfReadyTDD id-DL-CCTrCH-InformationDeleteItem-RL-ReconfRqstTDD id-DL-CCTrCH-InformationItem-RL-SetupRgstTDD id-DL-CCTrCH-InformationListIE-PhyChReconfRqstTDD

ProtocolIE-ID ::= 4 ProtocolIE-ID ::= 42 ProtocolIE-ID ::= 309 ProtocolIE-ID ::= 5 ProtocolIE-ID ::= 6 ProtocolIE-ID ::= 7 ProtocolIE-ID ::= 303 ProtocolIE-ID ::= 8 ProtocolIE-ID ::= 9 ProtocolIE-ID ::= 10 ProtocolIE-ID ::= 11 ProtocolIE-ID ::= 310 ProtocolIE-ID ::= 20 ProtocolIE-ID ::= 211 ProtocolIE-ID ::= 515 ProtocolIE-ID ::= 21 ProtocolIE-ID ::= 22 ProtocolIE-ID ::= 26 ProtocolIE-ID ::= 27 ProtocolIE-ID ::= 30 ProtocolIE-ID ::= 31 ProtocolIE-ID ::= 32 ProtocolIE-ID ::= 33 ProtocolIE-ID ::= 34 ProtocolIE-ID ::= 35 ProtocolIE-ID ::= 39 ProtocolIE-ID ::= 40 ProtocolIE-ID ::= 43 ProtocolIE-ID ::= 38 ProtocolIE-ID ::= 44 ProtocolIE-ID ::= 45 ProtocolIE-ID ::= 46 ProtocolIE-ID ::= 47 ProtocolIE-ID ::= 48

id-DL-CCTrCH-InformationListIE-RL-AdditionRspTDD id-DL-CCTrCH-InformationListIE-RL-SetupRspTDD id-DL-CCTrCH-InformationAddList-RL-ReconfPrepTDD id-DL-CCTrCH-InformationDeleteList-RL-ReconfRgstTDD id-DL-CCTrCH-InformationList-RL-SetupRgstTDD id-FDD-DL-CodeInformation id-DL-DPCH-Information-RL-ReconfPrepFDD id-DL-DPCH-Information-RL-SetupRgstFDD id-DL-DPCH-Information-RL-ReconfRqstFDD id-DL-DPCH-InformationItem-PhyChReconfRgstTDD id-DL-DPCH-InformationItem-RL-AdditionRspTDD id-DL-DPCH-InformationItem-RL-SetupRspTDD id-DL-DPCH-TimingAdjustment id-DLReferencePower id-DLReferencePowerList-DL-PC-Rqst id-DL-ReferencePowerInformation-DL-PC-Rqst id-DPC-Mode id-DRXCycleLengthCoefficient id-DedicatedMeasurementObjectType-DM-Fail-Ind id-DedicatedMeasurementObjectType-DM-Fail id-DedicatedMeasurementObjectType-DM-Rprt id-DedicatedMeasurementObjectType-DM-Rqst id-DedicatedMeasurementObjectType-DM-Rsp id-DedicatedMeasurementType id-FACH-InfoForUESelectedS-CCPCH-CTCH-ResourceRspFDD id-FACH-InfoForUESelectedS-CCPCH-CTCH-ResourceRspTDD id-Guaranteed-Rate-Information id-IMSI id-HCS-Prio id-L3-Information id-AdjustmentPeriod id-MaxAdjustmentStep id-MeasurementFilterCoefficient id-MessageStructure id-MeasurementID id-Neighbouring-GSM-CellInformation id-Neighbouring-UMTS-CellInformationItem id-NRT-Load-Information-Value id-NRT-Load-Information-Value-IncrDecrThres id-PagingArea-PagingRgst id-FACH-FlowControlInformation id-PartialReportingIndicator id-Permanent-NAS-UE-Identity id-PowerAdjustmentType id-RANAP-RelocationInformation id-RL-Information-PhyChReconfRgstFDD id-RL-Information-PhyChReconfRgstTDD id-RL-Information-RL-AdditionRqstFDD id-RL-Information-RL-AdditionRgstTDD id-RL-Information-RL-DeletionRgst id-RL-Information-RL-FailureInd id-RL-Information-RL-ReconfPrepFDD id-RL-Information-RL-RestoreInd id-RL-Information-RL-SetupRgstFDD

631

ProtocolIE-ID ::= 49 ProtocolIE-ID ::= 50 ProtocolIE-ID ::= 51 ProtocolIE-ID ::= 52 ProtocolIE-ID ::= 53 ProtocolIE-ID ::= 54 ProtocolIE-ID ::= 59 ProtocolIE-ID ::= 60 ProtocolTE-TD ::= 61 ProtocolIE-ID ::= 62 ProtocolIE-ID ::= 63 ProtocolIE-ID ::= 64 ProtocolIE-ID ::= 278 ProtocolIE-ID ::= 67 ProtocolIE-ID ::= 68 ProtocolIE-ID ::= 69 ProtocolIE-ID ::= 12 ProtocolIE-ID ::= 70 ProtocolIE-ID ::= 470 ProtocolIE-ID ::= 471 ProtocolTE-TD := 71ProtocolIE-ID ::= 72 ProtocolTE-TD := 73ProtocolIE-ID ::= 74 ProtocolIE-ID ::= 82 ProtocolIE-ID ::= 83 ProtocolIE-ID ::= 41 ProtocolIE-ID ::= 84 ProtocolIE-ID ::= 311 ProtocolIE-ID ::= 85 ProtocolIE-ID ::= 90 ProtocolIE-ID ::= 91 ProtocolIE-ID ::= 92 ProtocolIE-ID ::= 57 ProtocolIE-ID ::= 93 ProtocolIE-ID ::= 13 ProtocolIE-ID ::= 95 ProtocolIE-ID ::= 305 ProtocolIE-ID ::= 306 ProtocolIE-ID ::= 102 ProtocolIE-ID ::= 103 ProtocolIE-ID ::= 472 ProtocolIE-ID ::= 17 ProtocolIE-ID ::= 107 ProtocolIE-ID ::= 109 ProtocolIE-ID ::= 110 ProtocolIE-ID ::= 111 ProtocolIE-ID ::= 112 ProtocolIE-ID ::= 113 ProtocolIE-ID ::= 114 ProtocolIE-ID ::= 115 ProtocolIE-ID ::= 116 ProtocolIE-ID ::= 117 ProtocolIE-ID ::= 118

id-RL-Information-RL-SetupRqstTDD id-RL-InformationItem-RL-CongestInd id-RL-InformationItem-DM-Rprt id-RL-InformationItem-DM-Rqst id-RL-InformationItem-DM-Rsp id-RL-InformationItem-RL-PreemptRequiredInd id-RL-InformationItem-RL-SetupRgstFDD id-RL-InformationList-RL-CongestInd id-RL-InformationList-RL-AdditionRgstFDD id-RL-InformationList-RL-DeletionRgst id-RL-InformationList-RL-PreemptRequiredInd id-RL-InformationList-RL-ReconfPrepFDD id-RL-InformationResponse-RL-AdditionRspTDD id-RL-InformationResponse-RL-ReconfReadvTDD id-RL-InformationResponse-RL-SetupRspTDD id-RL-InformationResponseItem-RL-AdditionRspFDD id-RL-InformationResponseItem-RL-ReconfReadyFDD id-RL-InformationResponseItem-RL-ReconfRspFDD id-RL-InformationResponseItem-RL-SetupRspFDD id-RL-InformationResponseList-RL-AdditionRspFDD id-RL-InformationResponseList-RL-ReconfReadyFDD id-RL-InformationResponseList-RL-ReconfRspFDD id-RL-InformationResponse-RL-ReconfRspTDD id-RL-InformationResponseList-RL-SetupRspFDD id-RL-ReconfigurationFailure-RL-ReconfFail id-RL-Set-InformationItem-DM-Rprt id-RL-Set-InformationItem-DM-Rgst id-RL-Set-InformationItem-DM-Rsp id-RL-Set-Information-RL-FailureInd id-RL-Set-Information-RL-RestoreInd id-RL-Set-Successful-InformationItem-DM-Fail id-RL-Set-Unsuccessful-InformationItem-DM-Fail id-RL-Set-Unsuccessful-InformationItem-DM-Fail-Ind id-RL-Successful-InformationItem-DM-Fail id-RL-Unsuccessful-InformationItem-DM-Fail id-RL-Unsuccessful-InformationItem-DM-Fail-Ind id-ReportCharacteristics id-Reporting-Object-RL-FailureInd id-Reporting-Object-RL-RestoreInd id-RT-Load-Value id-RT-Load-Value-IncrDecrThres id-S-RNTI id-ResetIndicator id-RNC-TD id-SAI id-SRNC-ID id-SuccessfulRL-InformationResponse-RL-AdditionFailureFDD id-SuccessfulRL-InformationResponse-RL-SetupFailureFDD id-TransportBearerID id-TransportBearerRequestIndicator id-TransportLayerAddress id-TypeOfError id-UC-ID id-UL-CCTrCH-AddInformation-RL-ReconfPrepTDD

ProtocolIE-ID ::= 119 ProtocolIE-ID ::= 55 ProtocolIE-ID ::= 120 ProtocolIE-ID ::= 121 ProtocolIE-ID ::= 122 ProtocolIE-ID ::= 2 ProtocolIE-ID ::= 123 ProtocolIE-ID ::= 56 ProtocolIE-ID ::= 124 ProtocolIE-ID ::= 125 ProtocolIE-ID ::= 1 ProtocolIE-ID ::= 126 ProtocolIE-ID ::= 127 ProtocolIE-ID ::= 128 ProtocolIE-ID ::= 129 ProtocolIE-ID ::= 130 ProtocolIE-ID ::= 131 ProtocolIE-ID ::= 132 ProtocolIE-ID ::= 133 ProtocolIE-ID ::= 134 ProtocolTE-TD := 135ProtocolIE-ID ::= 136 ProtocolIE-ID ::= 28 ProtocolIE-ID ::= 137 ProtocolIE-ID ::= 141 ProtocolIE-ID ::= 143 ProtocolIE-ID ::= 144 ProtocolIE-ID ::= 145 ProtocolIE-ID ::= 146 ProtocolIE-ID ::= 147 ProtocolIE-ID ::= 473 ProtocolIE-ID ::= 474 ProtocolIE-ID ::= 475 ProtocolIE-ID ::= 476 ProtocolIE-ID ::= 477 ProtocolIE-ID ::= 478 ProtocolIE-ID ::= 152 ProtocolIE-ID ::= 153 ProtocolIE-ID ::= 154 ProtocolIE-ID ::= 307 ProtocolIE-ID ::= 308 ProtocolIE-ID ::= 155 ProtocolIE-ID ::= 244 ProtocolIE-ID ::= 245 ProtocolIE-ID ::= 156 ProtocolIE-ID ::= 157 ProtocolIE-ID ::= 159 ProtocolIE-ID ::= 160 ProtocolIE-ID ::= 163 ProtocolIE-ID ::= 164 ProtocolIE-ID ::= 165 ProtocolIE-ID ::= 140 ProtocolIE-ID ::= 166 ProtocolIE-ID ::= 167

id-UL-CCTrCH-InformationAddList-RL-ReconfPrepTDD id-UL-CCTrCH-InformationItem-RL-SetupRgstTDD id-UL-CCTrCH-InformationList-RL-SetupRgstTDD id-UL-CCTrCH-InformationListIE-PhyChReconfRgstTDD id-UL-CCTrCH-InformationListIE-RL-AdditionRspTDD id-UL-CCTrCH-InformationListIE-RL-ReconfReadyTDD id-UL-CCTrCH-InformationListIE-RL-SetupRspTDD id-UL-DPCH-Information-RL-ReconfPrepFDD id-UL-DPCH-Information-RL-ReconfRqstFDD id-UL-DPCH-Information-RL-SetupRgstFDD id-UL-DPCH-InformationItem-PhyChReconfRqstTDD id-UL-DPCH-InformationItem-RL-AdditionRspTDD id-UL-DPCH-InformationItem-RL-SetupRspTDD id-UL-DPCH-InformationAddListIE-RL-ReconfReadvTDD id-UL-SIRTarget id-URA-Information id-UnsuccessfulRL-InformationResponse-RL-AdditionFailureFDD id-UnsuccessfulRL-InformationResponse-RL-SetupFailureFDD id-UnsuccessfulRL-InformationResponse-RL-SetupFailureTDD id-Active-Pattern-Sequence-Information id-AdjustmentRatio id-CauseLevel-RL-AdditionFailureFDD id-CauseLevel-RL-AdditionFailureTDD id-CauseLevel-RL-ReconfFailure id-CauseLevel-RL-SetupFailureFDD id-CauseLevel-RL-SetupFailureTDD id-DL-CCTrCH-InformationDeleteItem-RL-ReconfPrepTDD id-DL-CCTrCH-InformationModifyItem-RL-ReconfPrepTDD id-DL-CCTrCH-InformationModifyItem-RL-ReconfRqstTDD id-DL-CCTrCH-InformationDeleteList-RL-ReconfPrepTDD id-DL-CCTrCH-InformationModifyList-RL-ReconfPrepTDD id-DL-CCTrCH-InformationModifyList-RL-ReconfRqstTDD id-DL-DPCH-InformationAddListIE-RL-ReconfReadvTDD id-DL-DPCH-InformationDeleteListIE-RL-ReconfReadyTDD id-DL-DPCH-InformationModifyListIE-RL-ReconfReadyTDD id-DSCHs-to-Add-TDD id-Unused-ProtocolIE-ID-216 id-DSCH-DeleteList-RL-ReconfPrepTDD id-Unused-ProtocolIE-ID-218 id-Unused-ProtocolIE-ID-219 id-DSCH-InformationListIE-RL-AdditionRspTDD id-DSCH-InformationListIEs-RL-SetupRspTDD id-DSCH-TDD-Information id-Unused-ProtocolTE-TD-223 id-Unused-ProtocolIE-ID-226 id-DSCH-ModifyList-RL-ReconfPrepTDD id-Unused-ProtocolIE-ID-228 id-Unused-ProtocolIE-ID-324 id-Unused-ProtocolIE-ID-229 id-DSCHToBeAddedOrModifiedList-RL-ReconfReadyTDD id-Unused-ProtocolIE-ID-29 id-Unused-ProtocolIE-ID-225 id-GA-Cell

id-GA-CellAdditionalShapes

ProtocolIE-ID ::= 169 ProtocolIE-ID ::= 171 ProtocolIE-ID ::= 172 ProtocolIE-ID ::= 173 ProtocolIE-ID ::= 174 ProtocolIE-ID ::= 175 ProtocolIE-ID ::= 176 ProtocolIE-ID ::= 177 ProtocolIE-ID ::= 178 ProtocolIE-ID ::= 179 ProtocolIE-ID ::= 180 ProtocolIE-ID ::= 181 ProtocolIE-ID ::= 182 ProtocolIE-ID ::= 183 ProtocolIE-ID ::= 184 ProtocolIE-ID ::= 185 ProtocolIE-ID ::= 188 ProtocolIE-ID ::= 189 ProtocolIE-ID ::= 190 ProtocolIE-ID ::= 193 ProtocolIE-ID ::= 194 ProtocolIE-ID ::= 197 ProtocolIE-ID ::= 198 ProtocolIE-ID ::= 199 ProtocolIE-ID ::= 200 ProtocolIE-ID ::= 201 ProtocolIE-ID ::= 205 ProtocolIE-ID ::= 206 ProtocolIE-ID ::= 207 ProtocolIE-ID ::= 208 ProtocolIE-ID ::= 209 ProtocolIE-ID ::= 210 ProtocolIE-ID ::= 212 ProtocolIE-ID ::= 213 ProtocolIE-ID ::= 214 ProtocolIE-ID ::= 215 ProtocolIE-ID ::= 216 ProtocolIE-ID ::= 217 ProtocolIE-ID ::= 218 ProtocolIE-ID ::= 219 ProtocolIE-ID ::= 220 ProtocolIE-ID ::= 221 ProtocolIE-ID ::= 222 ProtocolIE-ID ::= 223 ProtocolIE-ID ::= 226 ProtocolIE-ID ::= 227 ProtocolIE-ID ::= 228 ProtocolIE-ID ::= 324 ProtocolIE-ID ::= 229 ProtocolIE-ID ::= 230 ProtocolIE-ID ::= 29 ProtocolIE-ID ::= 225 ProtocolIE-ID ::= 232 ProtocolIE-ID ::= 3

634

id-Unused-ProtocolIE-ID-246 id-Transmission-Gap-Pattern-Sequence-Information id-UL-CCTrCH-DeleteInformation-RL-ReconfPrepTDD id-UL-CCTrCH-ModifyInformation-RL-ReconfPrepTDD id-UL-CCTrCH-InformationModifyItem-RL-ReconfRgstTDD id-UL-CCTrCH-InformationDeleteList-RL-ReconfPrepTDD id-UL-CCTrCH-InformationModifyList-RL-ReconfPrepTDD id-UL-CCTrCH-InformationModifyList-RL-ReconfRgstTDD id-UL-CCTrCH-InformationDeleteItem-RL-ReconfRqstTDD id-UL-CCTrCH-InformationDeleteList-RL-ReconfRgstTDD id-UL-DPCH-InformationDeleteListIE-RL-ReconfReadyTDD id-UL-DPCH-InformationModifyListIE-RL-ReconfReadyTDD id-UnsuccessfulRL-InformationResponse-RL-AdditionFailureTDD id-USCHs-to-Add id-USCH-DeleteList-RL-ReconfPrepTDD id-USCH-InformationListIE-RL-AdditionRspTDD id-USCH-InformationListIEs-RL-SetupRspTDD id-USCH-Information id-USCH-ModifyList-RL-ReconfPrepTDD id-USCHToBeAddedOrModifiedList-RL-ReconfReadyTDD id-DL-Physical-Channel-Information-RL-SetupRqstTDD id-UL-Physical-Channel-Information-RL-SetupRqstTDD id-ClosedLoopModel-SupportIndicator id-Unused-ProtocolIE-ID-277 id-STTD-SupportIndicator id-CFNReportingIndicator id-CNOriginatedPage-PagingRgst id-InnerLoopDLPCStatus id-PropagationDelay id-RxTimingDeviationForTA id-timeSlot-ISCP id-CCTrCH-InformationItem-RL-FailureInd id-CCTrCH-InformationItem-RL-RestoreInd id-CommonMeasurementAccuracy id-CommonMeasurementObjectType-CM-Rprt id-CommonMeasurementObjectType-CM-Rqst id-CommonMeasurementObjectType-CM-Rsp id-CommonMeasurementType id-CongestionCause id-SFN id-SFNReportingIndicator id-InformationExchangeID id-InformationExchangeObjectType-InfEx-Rprt id-InformationExchangeObjectType-InfEx-Rqst id-InformationExchangeObjectType-InfEx-Rsp id-InformationReportCharacteristics id-InformationType id-neighbouring-LCR-TDD-CellInformation id-DL-Timeslot-ISCP-LCR-Information-RL-SetupRgstTDD id-RL-LCR-InformationResponse-RL-SetupRspTDD id-UL-CCTrCH-LCR-InformationListIE-RL-SetupRspTDD id-UL-DPCH-LCR-InformationItem-RL-SetupRspTDD id-DL-CCTrCH-LCR-InformationListIE-RL-SetupRspTDD id-DL-DPCH-LCR-InformationItem-RL-SetupRspTDD

ProtocolIE-ID ::= 246 ProtocolIE-ID ::= 255 ProtocolIE-ID ::= 256 ProtocolIE-ID ::= 257 ProtocolIE-ID ::= 258 ProtocolIE-ID ::= 259 ProtocolIE-ID ::= 260 ProtocolIE-ID ::= 261 ProtocolIE-ID ::= 262 ProtocolIE-ID ::= 263 ProtocolIE-ID ::= 264 ProtocolIE-ID ::= 265 ProtocolIE-ID ::= 266 ProtocolIE-ID ::= 267 ProtocolIE-ID ::= 268 ProtocolIE-ID ::= 269 ProtocolIE-ID ::= 270 ProtocolIE-ID ::= 271 ProtocolIE-ID ::= 272 ProtocolIE-ID ::= 273 ProtocolIE-ID ::= 274 ProtocolIE-ID ::= 275 ProtocolIE-ID ::= 276 ProtocolIE-ID ::= 277 ProtocolIE-ID ::= 279 ProtocolIE-ID ::= 14 ProtocolIE-ID ::= 23 ProtocolIE-ID ::= 24 ProtocolIE-ID ::= 25 ProtocolIE-ID ::= 36 ProtocolIE-ID ::= 37 ProtocolIE-ID ::= 15 ProtocolIE-ID ::= 16 ProtocolIE-ID ::= 280 ProtocolIE-ID ::= 281 ProtocolIE-ID ::= 282 ProtocolIE-ID ::= 283 ProtocolIE-ID ::= 284 ProtocolIE-ID ::= 18 ProtocolIE-ID ::= 285 ProtocolIE-ID ::= 286 ProtocolIE-ID ::= 287 ProtocolIE-ID ::= 288 ProtocolIE-ID ::= 289 ProtocolIE-ID ::= 290 ProtocolIE-ID ::= 291 ProtocolIE-ID ::= 292 ProtocolIE-ID ::= 58 ProtocolIE-ID ::= 65 ProtocolIE-ID ::= 66 ProtocolIE-ID ::= 75 ProtocolIE-ID ::= 76 ProtocolIE-ID ::= 77 ProtocolIE-ID ::= 78

ProtocolIE-ID ::= 79

ProtocolIE-ID ::= 80

ProtocolIE-ID ::= 81

ProtocolIE-ID ::= 86

ProtocolIE-ID ::= 87

ProtocolIE-ID ::= 88

ProtocolIE-ID ::= 89

ProtocolIE-ID ::= 94

ProtocolIE-ID ::= 96

ProtocolIE-ID ::= 97

ProtocolIE-ID ::= 98

ProtocolIE-ID ::= 100

ProtocolIE-ID ::= 101

ProtocolIE-ID ::= 104

ProtocolIE-ID ::= 105

ProtocolIE-ID ::= 106

ProtocolIE-ID ::= 138

ProtocolIE-ID ::= 139

ProtocolIE-ID ::= 142

ProtocolIE-ID ::= 233

ProtocolIE-ID ::= 234

ProtocolIE-ID ::= 235

ProtocolIE-ID ::= 236

ProtocolIE-ID ::= 237

ProtocolIE-ID ::= 238

ProtocolIE-ID ::= 239

ProtocolIE-ID ::= 240

ProtocolIE-ID ::= 241

ProtocolIE-ID ::= 242

ProtocolIE-ID ::= 243

ProtocolIE-ID ::= 293

ProtocolIE-ID ::= 19

ProtocolIE-ID ::= 247

ProtocolIE-ID ::= 295

ProtocolIE-ID ::= 202

ProtocolIE-ID ::= 203

ProtocolIE-ID ::= 204

ProtocolIE-ID ::= 249

ProtocolIE-ID ::= 296

ProtocolIE-ID ::= 297

ProtocolIE-ID ::= 298

ProtocolIE-ID ::= 299

ProtocolIE-ID ::= 224

ProtocolIE-ID ::= 252

ProtocolIE-ID ::= 300

ProtocolIE-ID ::= 301

ProtocolIE-ID ::= 302

ProtocolIE-ID ::= 317

ProtocolIE-ID ::= 318

ProtocolIE-ID ::= 319

ProtocolIE-ID ::= 321

ProtocolIE-ID ::= 250

ProtocolIE-ID ::= 312

ProtocolIE-ID ::= 313

id-DSCH-LCR-InformationListIEs-RL-SetupRspTDD id-USCH-LCR-InformationListIEs-RL-SetupRspTDD id-DL-Timeslot-ISCP-LCR-Information-RL-AdditionRgstTDD id-RL-LCR-InformationResponse-RL-AdditionRspTDD id-UL-CCTrCH-LCR-InformationListIE-RL-AdditionRspTDD id-UL-DPCH-LCR-InformationItem-RL-AdditionRspTDD id-DL-CCTrCH-LCR-InformationListIE-RL-AdditionRspTDD id-DL-DPCH-LCR-InformationItem-RL-AdditionRspTDD id-DSCH-LCR-InformationListIEs-RL-AdditionRspTDD id-USCH-LCR-InformationListIEs-RL-AdditionRspTDD id-UL-DPCH-LCR-InformationAddListIE-RL-ReconfReadyTDD id-UL-Timeslot-LCR-InformationModifyList-RL-ReconfReadyTDD id-DL-DPCH-LCR-InformationAddListIE-RL-ReconfReadyTDD id-DL-Timeslot-LCR-InformationModifyList-RL-ReconfReadyTDD id-UL-Timeslot-LCR-InformationList-PhyChReconfRgstTDD id-DL-Timeslot-LCR-InformationList-PhyChReconfRgstTDD id-timeSlot-ISCP-LCR-List-DL-PC-Rqst-TDD id-TSTD-Support-Indicator-RL-SetupRgstTDD id-RestrictionStateIndicator id-Load-Value id-Load-Value-IncrDecrThres id-OnModification id-Received-Total-Wideband-Power-Value id-Received-Total-Wideband-Power-Value-IncrDecrThres id-SFNSFNMeasurementThresholdInformation id-Transmitted-Carrier-Power-Value id-Transmitted-Carrier-Power-Value-IncrDecrThres id-TUTRANGPSMeasurementThresholdInformation id-UL-Timeslot-ISCP-Value id-UL-Timeslot-ISCP-Value-IncrDecrThres id-Rx-Timing-Deviation-Value-LCR id-DPC-Mode-Change-SupportIndicator id-Unused-ProtocolIE-ID-247 id-Unused-ProtocolIE-ID-295 id-PrimaryCCPCH-RSCP-RL-ReconfPrepTDD id-DL-TimeSlot-ISCP-Info-RL-ReconfPrepTDD id-DL-Timeslot-ISCP-LCR-Information-RL-ReconfPrepTDD id-DSCH-RNTI id-DL-PowerBalancing-Information id-DL-PowerBalancing-ActivationIndicator id-DL-PowerBalancing-UpdatedIndicator id-DL-ReferencePowerInformation id-Enhanced-PrimaryCPICH-EcNo id-IPDL-TDD-ParametersLCR id-CellCapabilityContainer-FDD id-CellCapabilityContainer-TDD id-CellCapabilityContainer-TDD-LCR id-RL-Specific-DCH-Info id-RL-ReconfigurationRequestFDD-RL-InformationList id-RL-ReconfigurationReguestFDD-RL-Information-IEs id-RL-ReconfigurationReguestTDD-RL-Information id-CommonTransportChannelResourcesInitialisationNotRequired id-DelayedActivation id-DelayedActivationList-RL-ActivationCmdFDD

ETSI

636

id-DelayedActivationInformation-RL-ActivationCmdFDD ProtocolIE-ID ::= 314 id-DelayedActivationList-RL-ActivationCmdTDD ProtocolIE-ID ::= 315 id-DelayedActivationInformation-RL-ActivationCmdTDD ProtocolIE-ID ::= 316 id-neighbouringTDDCellMeasurementInformationLCR ProtocolIE-ID ::= 251 id-UL-SIR-Target-CCTrCH-InformationItem-RL-SetupRspTDD ProtocolIE-ID ::= 150 id-UL-SIR-Target-CCTrCH-LCR-InformationItem-RL-SetupRspTDD ProtocolIE-ID ::= 151 id-PrimCCPCH-RSCP-DL-PC-RgstTDD ProtocolIE-ID ::= 451 ProtocolIE-ID ::= 452 id-HSDSCH-FDD-Information id-HSDSCH-FDD-Information-Response ProtocolIE-ID ::= 453 id-HSDSCH-FDD-Update-Information ProtocolIE-ID ::= 466 id-HSDSCH-Information-to-Modify ProtocolIE-ID ::= 456 id-HSDSCHMacdFlowSpecificInformationList-RL-PreemptRequiredInd ProtocolIE-ID ::= 516 id-HSDSCHMacdFlowSpecificInformationItem-RL-PreemptRequiredInd ProtocolIE-ID ::= 517 id-HSDSCH-RNTI ProtocolIE-ID ::= 457 id-HSDSCH-TDD-Information ProtocolIE-ID ::= 458 id-HSDSCH-TDD-Information-Response ProtocolIE-ID ::= 459 id-HSDSCH-TDD-Update-Information ProtocolIE-ID ::= 467 id-HSPDSCH-RL-ID ProtocolIE-ID ::= 463 id-HSDSCH-MACdFlows-to-Add ProtocolIE-ID ::= 531 id-HSDSCH-MACdFlows-to-Delete ProtocolIE-ID ::= 532 id-Angle-Of-Arrival-Value-LCR ProtocolIE-ID ::= 148 id-TrafficClass ProtocolIE-ID ::= 158 id-Unused-ProtocolTE-ID-248 ProtocolIE-ID ::= 248 id-Unused-ProtocolIE-ID-253 ProtocolIE-ID ::= 253 id-PDSCH-RL-ID ProtocolIE-ID ::= 323 id-TimeSlot-RL-SetupRspTDD ProtocolIE-ID ::= 325 id-GERAN-Cell-Capability ProtocolIE-ID ::= 468 id-GERAN-Classmark ProtocolIE-ID ::= 469 id-DSCH-InitialWindowSize ProtocolIE-ID ::= 480 id-UL-Synchronisation-Parameters-LCR ProtocolIE-ID ::= 464 id-SNA-Information ProtocolIE-ID ::= 479 id-MAChs-ResetIndicator ProtocolIE-ID ::= 465 id-TDD-DL-DPCH-TimeSlotFormatModifyItem-LCR-RL-ReconfReadyTDD ProtocolIE-ID ::= 481 id-TDD-UL-DPCH-TimeSlotFormatModifyItem-LCR-RL-ReconfReadyTDD ProtocolIE-ID ::= 482 id-TDD-TPC-UplinkStepSize-LCR-RL-SetupRgstTDD ProtocolIE-ID ::= 483 id-UL-CCTrCH-InformationList-RL-AdditionRqstTDD ProtocolIE-ID ::= 484 id-UL-CCTrCH-InformationItem-RL-AdditionRqstTDD ProtocolIE-ID ::= 485 id-DL-CCTrCH-InformationList-RL-AdditionRgstTDD ProtocolIE-ID ::= 486 id-DL-CCTrCH-InformationItem-RL-AdditionRgstTDD ProtocolIE-ID ::= 487 id-TDD-TPC-UplinkStepSize-InformationAdd-LCR-RL-ReconfPrepTDD ProtocolIE-ID ::= 488 id-TDD-TPC-UplinkStepSize-InformationModify-LCR-RL-ReconfPrepTDD ProtocolIE-ID ::= 489 id-TDD-TPC-DownlinkStepSize-InformationAdd-RL-ReconfPrepTDD ProtocolIE-ID ::= 490 id-TDD-TPC-DownlinkStepSize-InformationModify-RL-ReconfPrepTDD ProtocolIE-ID ::= 491 id-UL-TimingAdvanceCtrl-LCR ProtocolIE-ID ::= 492 id-HSPDSCH-Timeslot-InformationList-PhvChReconfRgstTDD ProtocolIE-ID ::= 493 id-HSPDSCH-Timeslot-InformationListLCR-PhyChReconfRostTDD ProtocolIE-ID ::= 494 id-HS-SICH-Reception-Ouality ProtocolIE-ID ::= 495 id-HS-SICH-Reception-Quality-Measurement-Value ProtocolIE-ID ::= 496 id-HSSICH-Info-DM-Rprt ProtocolIE-ID ::= 497 id-HSSICH-Info-DM-Rqst ProtocolIE-ID ::= 498 id-HSSICH-Info-DM ProtocolIE-ID ::= 499 id-CCTrCH-Maximum-DL-Power-RL-SetupRspTDD ProtocolIE-ID ::= 500 id-CCTrCH-Minimum-DL-Power-RL-SetupRspTDD ProtocolIE-ID ::= 501 id-CCTrCH-Maximum-DL-Power-RL-AdditionRspTDD ProtocolIE-ID ::= 502

id-CCTrCH-Minimum-DL-Power-RL-AdditionRspTDD	ProtocolIE-ID ::= 503
id-CCTrCH-Maximum-DL-Power-RL-ReconfReadyTDD	ProtocolIE-ID ::= 504
id-CCTrCH-Minimum-DL-Power-RL-ReconfReadyTDD	ProtocolIE-ID ::= 505
id-Maximum-DL-Power-TimeslotLCR-InformationModifyItem-RL-ReconfReadyTDD	ProtocolIE-ID ::= 506
id-Minimum-DL-Power-TimeslotLCR-InformationModifyItem-RL-ReconfReadyTDD	ProtocolIE-ID ::= 507
id-DL-CCTrCH-InformationList-RL-ReconfRspTDD	ProtocolIE-ID ::= 508
id-DL-DPCH-InformationModifyItem-LCR-RL-ReconfRspTDD	ProtocolIE-ID ::= 509
id-Maximum-DL-Power-TimeslotLCR-InformationItem	ProtocolIE-ID ::= 510
id-Minimum-DL-Power-TimeslotLCR-InformationItem	ProtocolIE-ID ::= 511
id-TDD-Support-8PSK	ProtocolIE-ID ::= 512
id-TDD-maxNrDLPhysicalchannels	ProtocolIE-ID ::= 513
id-ExtendedGSMCellIndividualOffset	ProtocolIE-ID ::= 514
id-RL-ParameterUpdateIndicationFDD-RL-InformationList	ProtocolIE-ID ::= 518
id-Primary-CPICH-Usage-For-Channel-Estimation	ProtocolIE-ID ::= 519
id-Secondary-CPICH-Information	ProtocolIE-ID ::= 520
id-Secondary-CPICH-Information-Change	ProtocolIE-ID ::= 521
id-Unused-ProtocolIE-ID-522	ProtocolIE-ID ::= 522
id-Unused-ProtocolIE-ID-523	ProtocolIE-ID ::= 523
id-RL-ParameterUpdateIndicationFDD-RL-Information-Item	ProtocolIE-ID ::= 524
id-Phase-Reference-Update-Indicator	ProtocolIE-ID ::= 525
id-Unidirectional-DCH-Indicator	ProtocolIE-ID ::= 526
id-RL-Information-RL-ReconfPrepTDD	ProtocolIE-ID ::= 527
id-Multiple-RL-InformationResponse-RL-ReconfReadyTDD	ProtocolIE-ID ::= 528
id-RL-ReconfigurationResponseTDD-RL-Information	ProtocolIE-ID ::= 529
id-Satellite-Almanac-Information-ExtItem	ProtocolIE-ID ::= 530
id-HSDSCH-Information-to-Modify-Unsynchronised	ProtocolIE-ID ::= 533
id-TnlQos	ProtocolIE-ID ::= 534
id-RTLoadValue	ProtocolIE-ID ::= 535
id-NRTLoadInformationValue	ProtocolIE-ID ::= 536
id-CellPortionID	ProtocolIE-ID ::= 537
id-UpPTSInterferenceValue	ProtocolIE-ID ::= 538
id-PrimaryCCPCH-RSCP-Delta	ProtocolIE-ID ::= 539
id-UEMeasurementType	ProtocolIE-ID ::= 540
id-UEMeasurementTimeslotInfoHCR	ProtocolIE-ID ::= 541
id-UEMeasurementTimeslotInfoLCR	ProtocolIE-ID ::= 542
id-UEMeasurementReportCharacteristics	ProtocolIE-ID ::= 543
id-UEMeasurementParameterModAllow	ProtocolIE-ID ::= 544
id-UEMeasurementValueInformation	ProtocolIE-ID ::= 545
id-InterfacesToTraceItem	ProtocolIE-ID ::= 546
id-ListOfInterfacesToTrace	ProtocolIE-ID ::= 547
id-TraceDepth	ProtocolIE-ID ::= 548
id-TraceRecordingSessionReference id-TraceReference	ProtocolIE-ID ::= 549
	ProtocolIE-ID ::= 550
id-UEIdentity	ProtocolIE-ID ::= 551
id-NACC-Related-Data	ProtocolIE-ID ::= 552
id-GSM-Cell-InfEx-Rqst	ProtocolIE-ID ::= 553
id-MeasurementRecoveryBehavior	ProtocolIE-ID ::= 554 ProtocolIE-ID ::= 555
id-MeasurementRecoveryReportingIndicator	ProtocolIE-ID ::= 555 ProtocolIE-ID ::= 556
id-MeasurementRecoverySupportIndicator	
id-DL-DPCH-Power-Information-RL-ReconfPrepFDD	ProtocolIE-ID ::= 557
id-F-DPCH-Information-RL-ReconfPrepFDD	ProtocolIE-ID ::= 558
id-F-DPCH-Information-RL-SetupRqstFDD	ProtocolIE-ID ::= 559
id-MBMS-Bearer-Service-List	ProtocolIE-ID ::= 560 ProtocolIE-ID ::= 561
id-MBMS-Bearer-Service-List-InfEx-Rsp	FIOLOCOTIE-ID ··= 201

id-Active-MBMS-Bearer-ServiceFDD id-Active-MBMS-Bearer-ServiceTDD id-Old-URA-ID id-UE-State id-URA-ID id-HARO-Preamble-Mode id-SynchronisationIndicator id-UL-DPDCHIndicatorEDCH id-EDPCH-Information id-RL-Specific-EDCH-Information id-EDCH-RL-Indication id-EDCH-FDD-Information id-EDCH-RLSet-Id id-Serving-EDCHRL-Id id-EDCH-FDD-DL-ControlChannelInformation id-EDCH-FDD-InformationResponse id-EDCH-MACdFlows-To-Add id-EDCH-FDD-Information-To-Modify id-EDCH-MACdFlows-To-Delete id-EDPCH-Information-RLReconfRequest-FDD id-EDCH-MacdFlowSpecificInformationList-RL-PreemptRequiredInd id-EDCH-MacdFlowSpecificInformationItem-RL-PreemptRequiredInd id-EDCH-MacdFlowSpecificInformationList-RL-CongestInd id-EDCH-MacdFlowSpecificInformationItem-RL-CongestInd id-MBMS-Bearer-Service-Full-Address id-Initial-DL-DPCH-TimingAdjustment id-Initial-DL-DPCH-TimingAdjustment-Allowed id-User-Plane-Congestion-Fields-Inclusion id-HARO-Preamble-Mode-Activation-Indicator id-multiple-DedicatedMeasurementValueList-TDD-DM-Rsp id-multiple-DedicatedMeasurementValueList-LCR-TDD-DM-Rsp id-ProvidedInformation id-Active-MBMS-Bearer-ServiceFDD-PFL id-Active-MBMS-Bearer-ServiceTDD-PFL id-FrequencyBandIndicator id-Serving-cell-change-CFN id-HS-DSCH-serving-cell-change-information id-HS-DSCH-serving-cell-change-informationResponse id-E-DCH-Serving-cell-change-informationResponse id-secondary-LCR-CCPCH-Info-TDD id-E-DCH-FDD-Update-Information id-Inter-Frequency-Cell-List id-Inter-Frequency-Cell-Information id-multiple-HSSICHMeasurementValueList-TDD-DM-Rsp id-EDPCH-Information-RLAdditionReg-FDD id-HSDSCH-Configured-Indicator id-DCH-Indicator-For-E-DCH-HSDPA-Operation

638

ProtocolIE-ID	::=	562	
ProtocolIE-ID	::=	563	
ProtocolIE-ID	::=	564	
ProtocolIE-ID	::=	568	
ProtocolIE-ID	::=	569	
ProtocolIE-ID	::=	571	
ProtocolIE-ID	::=	572	
ProtocolIE-ID	::=	573	
ProtocolIE-ID	::=	574	
ProtocolIE-ID	::=	575	
ProtocolIE-ID	::=	576	
ProtocolIE-ID	::=	577	
ProtocolIE-ID	::=	578	
ProtocolIE-ID ProtocolIE-ID	::=	579	
ProtocolIE-ID ProtocolIE-ID	::=	580	
ProtocolIE-ID ProtocolIE-ID	::=	581	
ProtocolIE-ID ProtocolIE-ID	::=	582	
ProtocolIE-ID	::=	583	
ProtocolIE-ID	::=	584	
ProtocolIE-ID	::=	585	
ProtocolIE-ID	::=	586	
ProtocolIE-ID	::=	587	
ProtocolIE-ID	::=	588	
ProtocolIE-ID	::=	589	
ProtocolIE-ID	::=	590	
ProtocolIE-ID	::=	591	
ProtocolIE-ID	::=	592	
ProtocolIE-ID	::=	593	
ProtocolIE-ID	::=	594	
ProtocolIE-ID	::=	595	
ProtocolIE-ID	::=	596	
ProtocolIE-ID	::=	597	
ProtocolIE-ID	::=	598	
ProtocolIE-ID	::=	599	
ProtocolIE-ID	::=	600	
ProtocolIE-ID	::=	601	
ProtocolIE-ID	::=	602	
ProtocolIE-ID	::=	603	
ProtocolIE-ID	::=	604	
ProtocolIE-ID	::=	605	
ProtocolIE-ID	::=	606	
ProtocolIE-ID	::=	607	
ProtocolIE-ID	::=	608	
ProtocolIE-ID	::=	609	
ProtocolIE-ID	::=	648	
ProtocolIE-ID	::=	649	
ProtocolIE-ID	::=	665	

END

9.3.7 **Container Definitions** _ _ _ _ -- Container definitions _ _ RNSAP-Containers { itu-t (0) identified-organization (4) etsi (0) mobileDomain (0) umts-Access (20) modules (3) rnsap (1) version1 (1) rnsap-Containers (5) } DEFINITIONS AUTOMATIC TAGS ::= BEGIN ___ -- IE parameter types from other modules. _ _ IMPORTS maxPrivateIEs, maxProtocolExtensions, maxProtocolIEs, Criticality, Presence, PrivateIE-ID, ProtocolIE-ID FROM RNSAP-CommonDataTypes; _ _ -- Class Definition for Protocol IEs ---RNSAP-PROTOCOL-IES ::= CLASS { &id ProtocolIE-ID UNIQUE, &criticality Criticality, &Value, &presence Presence } WITH SYNTAX { &id ID CRITICALITY &criticality TYPE &Value PRESENCE &presence } ___

-- Class Definition for Protocol IEs _ _ RNSAP-PROTOCOL-IES-PAIR ::= CLASS { &id ProtocolIE-ID UNIQUE, &firstCriticality Criticality, &FirstValue, &secondCriticality Criticality, &SecondValue, &presence Presence } WITH SYNTAX { ID &id FIRST CRITICALITY &firstCriticality FIRST TYPE &FirstValue &secondCriticality SECOND CRITICALITY SECOND TYPE &SecondValue PRESENCE &presence } _ _ -- Class Definition for Protocol Extensions _ _ _ _ RNSAP-PROTOCOL-EXTENSION ::= CLASS { &id ProtocolIE-ID UNIOUE, &criticality Criticality, &Extension, &presence Presence WITH SYNTAX { ID &id CRITICALITY &criticality EXTENSION &Extension PRESENCE &presence } _ _ ___ -- Class Definition for Private IEs ___ RNSAP-PRIVATE-IES ::= CLASS { &id PrivateIE-ID, &criticality Criticality, &Value, &presence Presence } WITH SYNTAX { &id ID

CRITICALITY &criticality TYPE &Value PRESENCE &presence ****** _ _ Container for Protocol IEs ____ ***** Protocolle-Container {RNSAP-PROTOCOL-IES : IEsSetParam} ::= SEQUENCE (SIZE (0..maxProtocolles)) OF ProtocolIE-Field {{IEsSetParam}} ProtocolIE-Single-Container {RNSAP-PROTOCOL-IES : IEsSetParam} ::= ProtocolIE-Field {{IEsSetParam}} ProtocolIE-Field {RNSAP-PROTOCOL-IES : IEsSetParam} ::= SEQUENCE { RNSAP-PROTOCOL-IES.&id ({IEsSetParam}), id criticality RNSAP-PROTOCOL-IES.&criticality ({IEsSetParam}{@id}), RNSAP-PROTOCOL-IES.&Value ({IEsSetParam}{@id}) value } -- Container for Protocol IE Pairs ProtocolIE-ContainerPair {RNSAP-PROTOCOL-IES-PAIR : IEsSetParam} ::= SEQUENCE (SIZE (0..maxProtocolles)) OF ProtocolIE-FieldPair {{IEsSetParam}} ProtocolIE-FieldPair {RNSAP-PROTOCOL-IES-PAIR : IEsSetParam} ::= SEQUENCE { id RNSAP-PROTOCOL-IES-PAIR.&id ({IEsSetParam}), firstCriticality RNSAP-PROTOCOL-IES-PAIR.&firstCriticality ({IEsSetParam}{@id}), ({IEsSetParam}{@id}), firstValue RNSAP-PROTOCOL-IES-PAIR.&FirstValue RNSAP-PROTOCOL-IES-PAIR.&secondCriticality ({IEsSetParam}{@id}), secondCriticality secondValue RNSAP-PROTOCOL-IES-PAIR.&SecondValue ({IEsSetParam}{@id}) _ _ -- Container Lists for Protocol IE Containers _ _ ProtocolIE-ContainerList {INTEGER : lowerBound, INTEGER : upperBound, RNSAP-PROTOCOL-IES : IEsSetParam} ::= SEQUENCE (SIZE (lowerBound..upperBound)) OF ProtocolIE-Container {{IEsSetParam}} ProtocolIE-ContainerPairList {INTEGER : lowerBound, INTEGER : upperBound, RNSAP-PROTOCOL-IES-PAIR : IEsSetParam} ::= SEQUENCE (SIZE (lowerBound..upperBound)) OF

```
ProtocollE-ContainerPair {{IEsSetParam}}
  _ _
  Container for Protocol Extensions
_ _
_ _
  ProtocolExtensionContainer {RNSAP-PROTOCOL-EXTENSION : ExtensionSetParam} ::=
   SEQUENCE (SIZE (1..maxProtocolExtensions)) OF
   ProtocolExtensionField {{ExtensionSetParam}}
ProtocolExtensionField {RNSAP-PROTOCOL-EXTENSION : ExtensionSetParam} ::= SEQUENCE {
   id
               RNSAP-PROTOCOL-EXTENSION.&id
                                               ({ExtensionSetParam}),
   criticality
                  RNSAP-PROTOCOL-EXTENSION.&criticality
                                                     ({ExtensionSetParam}{@id}),
   extensionValue
                     RNSAP-PROTOCOL-EXTENSION. & Extension
                                                     ({ExtensionSetParam}{@id})
}
   _ _
-- Container for Private IEs
  *****
PrivateIE-Container {RNSAP-PRIVATE-IES : IEsSetParam} ::=
   SEQUENCE (SIZE (1..maxPrivateIEs)) OF
   PrivateIE-Field {{IEsSetParam}}
PrivateIE-Field {RNSAP-PRIVATE-IES : IEsSetParam} ::= SEQUENCE {
                                        ({IEsSetParam}),
   id
            RNSAP-PRIVATE-IES.&id
   criticality
                                              ({IEsSetParam}{@id}),
               RNSAP-PRIVATE-IES.&criticality
   value
             RNSAP-PRIVATE-IES.&Value
                                     ({IEsSetParam}{@id})
}
```

END

9.4 Message Transfer Syntax

RNSAP shall use the ASN.1 Basic Packed Encoding Rules (BASIC-PER) Aligned Variant as transfer syntax as specified in ref. [20].

9.5 Timers

T Preempt

- Specifies the maximum time that a DRNS may wait for pre-emption of resources for establishment or reconfiguration of Radio Links.

10 Handling of Unknown, Unforeseen and Erroneous Protocol Data

10.1 General

Protocol Error cases can be divided into three classes:

- 1. Transfer Syntax Error;
- 2. Abstract Syntax Error;
- 3. Logical Error.

Protocol errors can occur in the following functions within a receiving node.

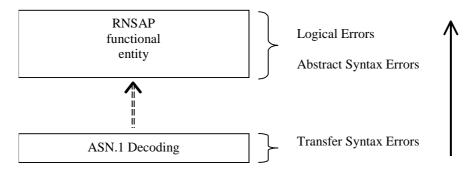


Figure 34: Protocol Errors in RNSAP

The information stated in subclauses 10.2, 10.3 and 10.4, to be included in the message used when reporting an error, is what at minimum shall be included. Other optional information elements within the message may also be included, if available. This is also valid for the case when the reporting is done with a response message. The latter is an exception to what is stated in subclause 4.1.

10.2 Transfer Syntax Error

A Transfer Syntax Error occurs when the receiver is not able to decode the received physical message. Transfer syntax errors are always detected in the process of ASN.1 decoding. If a Transfer Syntax Error occurs, the receiver should initiate Error Indication procedure with appropriate cause value for the Transfer Syntax protocol error.

Examples for Transfer Syntax Errors are:

- Violation of value ranges in ASN.1 definition of messages. e.g.: If an IE has a defined value range of 0 to 10 (ASN.1: INTEGER (0..10)), and 12 will be received, then this will be treated as a transfer syntax error;

- Violation in list element constraints. e.g.: If a list is defined as containing 1 to 10 elements, and 12 elements will be received, than this case will be handled as a transfer syntax error;
- Missing mandatory elements in ASN.1 SEQUENCE definitions (as sent by the originator of the message);
- Wrong order of elements in ASN.1 SEQUENCE definitions (as sent by the originator of the message).

10.3 Abstract Syntax Error

10.3.1 General

An Abstract Syntax Error occurs when the receiving functional RNSAP entity:

- 1. Receives IEs or IE groups that cannot be understood (unknown IE id);
- 2 Receives IEs for which the logical range is violated (e.g.: ASN.1 definition: 0 to 15, the logical range is 0 to 10 (values 11 to 15 are undefined), and 12 will be received; this case will be handled as an abstract syntax error using criticality information sent by the originator of the message);
- 3 Does not receive IEs or IE groups but according to the specified presence of the concerned object, the IEs or IE groups should have been present in the received message;
- 4 Receives IEs or IE groups that are defined to be part of that message in wrong order or with too many occurrences of the same IE or IE group;
- 5 receives IEs or IE groups but according to the conditional presence of the concerned object and the specified condition, the IEs or IE groups should not have been present in the received message.

Cases 1 and 2 (not comprehended IE/IE group) are handled based on received Criticality information. Case 3 (missing IE/IE group) is handled based on Criticality information and Presence information for the missing IE/IE group specified in the version of the specification used by the receiver. Case 4 (IEs or IE groups in wrong order or with too many occurrences) and Case 5 (erroneously present conditional IEs or IE groups) result in rejecting the procedure.

If an Abstract Syntax Error occurs, the receiver shall read the remaining message and shall then for each detected Abstract Syntax Error that belong to cases 1-3 act according to the Criticality Information and Presence Information for the IE/IE group due to which Abstract Syntax Error occurred in accordance with subclauses 10.3.4 and 10.3.5. The handling of cases 4 and 5 is specified in subclause 10.3.6.

10.3.2 Criticality Information

In the RNSAP messages there is criticality information set for individual IEs and/or IE groups. This criticality information instructs the receiver how to act when receiving an IE or an IE group that is not comprehended, i.e. the entire item (IE or IE group) which is not (fully or partially) comprehended shall be treated in accordance with its own criticality information as specified in subclause 10.3.4.

In addition, the criticality information is used in case of the missing IE/IE group abstract syntax error (see subclause 10.3.5).

The receiving node shall take different actions depending on the value of the Criticality Information. The three possible values of the Criticality Information for an IE/IE group are:

- 1. Reject IE;
- 2. Ignore IE and Notify Sender;
- 3. Ignore IE.

The following rules restrict when a receiving entity may consider an IE, an IE group or an EP not comprehended (not implemented), and when action based on criticality information is applicable:

1. IE or IE group: When one new or modified IE or IE group is implemented for one EP from a standard version, then other new or modified IEs or IE groups specified for that EP in that standard version shall be considered comprehended by a receiving entity (some may still remain unsupported).

2. EP: The comprehension of different EPs within a standard version or between different standard versions is not mandated. Any EP that is not supported may be considered not comprehended, even if another EP from that standard version is comprehended, and action based on criticality shall be applied.

10.3.3 Presence Information

For many IEs/IE groups which are optional according to the ASN.1 transfer syntax, RNSAP specifies separately if the presence of these IEs/IE groups is optional or mandatory with respect to RNS application by means of the presence field f the concerned object of class RNSAP-PROTOCOL-IES, RNSAP-PROTOCOL-IES-PAIR, RNSAP-PROTOCOL-EXTENSION or RNSAP-PRIVATE-IES.

The presence field of the indicated classes supports three values:

- 1. Optional;
- 2. Conditional;
- 3. Mandatory.

If an IE/IE group is not included in a received message and the presence of the IE/IE group is mandatory or the presence is conditional and the condition is true according to the version of the specification used by the receiver, an abstract syntax error occurs due to a missing IE/IE group.

If an IE/IE group is included in a received message and the presence of the IE/IE group is conditional and the condition is false according to the version of the specification used by the receiver, an abstract syntax error occurs due to this erroneously present conditional IE/IE group.

10.3.4 Not Comprehended IE/IE Group

10.3.4.1 Procedure ID

The receiving node shall treat the different types of received criticality information of the *Procedure ID* according to the following:

Reject IE:

- If a message is received with a *Procedure ID* marked with "*Reject IE*" which the receiving node does not comprehend, the receiving node shall reject the procedure using the Error Indication procedure.

Ignore IE and Notify Sender:

- If a message is received with a *Procedure ID* marked with "*Ignore IE and Notify Sender*" which the receiving node does not comprehend, the receiving node shall ignore the procedure and initiate the Error Indication procedure.

Ignore IE:

- If a message is received with a *Procedure ID* marked with "*Ignore IE*" which the receiving node does not comprehend, the receiving node shall ignore the procedure.

When using the Error Indication procedure to reject a procedure or to report an ignored procedure it shall include the *Procedure ID* IE, the *Triggering Message* IE, and the *Procedure Criticality* IE in the *Criticality Diagnostics* IE.

10.3.4.1A Type of Message

When the receiving node cannot decode the *Type of Message* IE, the Error Indication procedure shall be initiated with an appropriate cause value.

10.3.4.2 IEs Other Than the Procedure ID and Type of Message

The receiving node shall treat the different types of received criticality information of an IE/IE group other than the *Procedure ID* IE and *Type of Message* IE according to the following:

Reject IE:

- If a message *initiating* a procedure is received containing one or more IEs/IE groups marked with "*Reject IE*" which the receiving node does not comprehend; none of the functional requests of the message shall be executed. The receiving node shall reject the procedure and report the rejection of one or more IEs/IE groups using the message normally used to report unsuccessful outcome of the procedure. In case the information received in the initiating message was insufficient to determine a value for all IEs that are required to be present in the message used to report the unsuccessful outcome of the procedure, the receiving node shall instead terminate the procedure and initiate the Error Indication procedure.
- If a message *initiating* a procedure that does not have a message to report unsuccessful outcome is received containing one or more IEs/IE groups marked with "*Reject IE*" which the receiving node does not comprehend, the receiving node shall terminate the procedure and initiate the Error Indication procedure.
- If a *response* message is received containing one or more IEs/IE groups marked with "*Reject IE*, that the receiving node does not comprehend, the receiving node shall consider the procedure as unsuccessfully terminated and initiate local error handling.

Ignore IE and Notify Sender:

- If a message *initiating* a procedure is received containing one or more IEs/IE groups marked with "*Ignore IE and Notify Sender*" which the receiving node does not comprehend, the receiving node shall ignore the content of the not comprehended IEs/IE groups, continue with the procedure as if the not comprehended IEs/IE groups were not received (except for the reporting) using the understood IEs/IE groups, and report in the response message of the procedure that one or more IEs/IE groups have been ignored. In case the information received in the initiating message was insufficient to determine a value for all IEs that are required to be present in the response message, the receiving node shall instead terminate the procedure and initiate the Error Indication procedure.
- If a message *initiating* a procedure that does not have a message to report the outcome of the procedure is received containing one or more IEs/IE groups marked with "*Ignore IE and Notify Sender*" which the receiving node does not comprehend, the receiving node shall ignore the content of the not comprehended IEs/IE groups, continue with the procedure as if the not comprehended IEs/IE groups were not received (except for the reporting) using the understood IEs/IE groups, and initiate the Error Indication procedure to report that one or more IEs/IE groups have been ignored.
- If a *response* message is received containing one or more IEs/IE groups marked with "*Ignore IE and Notify Sender*" which the receiving node does not comprehend, the receiving node shall ignore the content of the not comprehended IEs/IE groups, continue with the procedure as if the not comprehended IEs/IE groups were not received (except for the reporting) using the understood IEs/IE groups and initiate the Error Indication procedure.

Ignore IE:

- If a message *initiating* a procedure is received containing one or more IEs/IE groups marked with "*Ignore IE*" which the receiving node does not comprehend, the receiving node shall ignore the content of the not comprehended IEs/IE groups and continue with the procedure as if the not comprehended IEs/IE groups were not received using the understood IEs/IE groups.
- If a *response* message is received containing one or more IEs/IE groups marked with "*Ignore IE*" which the receiving node does not comprehend, the receiving node shall ignore the content of the not comprehended IEs/IE groups and continue with the procedure as if the not comprehended IEs/IE groups were not received using the understood IEs/IE groups.

When reporting not comprehended IEs/IE groups marked with "*Reject IE*" or "*Ignore IE and Notify Sender*" using a response message defined for the procedure, the *Information Element Criticality Diagnostics* IE shall be included in the *Criticality Diagnostics* IE for each reported IE/IE group. In the *Information Element Criticality Diagnostics* IE the *Repetition Number* IE shall be included and in addition, if the not comprehended IE/IE group is not at message hierarchy level 1 (top level; see annex C) also the *Message Structure* IE shall be included.

When reporting not comprehended IEs/IE groups marked with "*Reject IE*" or "*Ignore IE and Notify Sender*" using the Error Indication procedure, the *Procedure ID* IE, the *Triggering Message* IE, *Procedure Criticality* IE, the *Transaction ID* IE, and the *Information Element Criticality Diagnostics* IE shall be included in the *Criticality Diagnostics* IE for each reported IE/IE group. In the *Information Element Criticality Diagnostics* IE the *Repetition Number* IE shall be

included and in addition, if the not comprehended IE/IE group is not at message hierarchy level 1 (top level; see annex C) also the *Message Structure* IE shall be included.

10.3.5 Missing IE or IE Group

The receiving node shall treat the missing IE/IE group according to the criticality information for the missing IE/IE group in the received message specified in the version of this specification used by the receiver:

Reject IE:

- If a received message *initiating* a procedure is missing one or more IEs/IE groups with specified criticality "*Reject IE*"; none of the functional requests of the message shall be executed. The receiving node shall reject the procedure and report the missing IEs/IE groups using the message normally used to report unsuccessful outcome of the procedure. In case the information received in the initiating message was insufficient to determine a value for all IEs that are required to be present in the message used to report the unsuccessful outcome of the procedure, the receiving node shall instead terminate the procedure and initiate the Error Indication procedure.
- If a received message *initiating* a procedure that does not have a message to report unsuccessful outcome is missing one or more IEs/IE groups with specified criticality "*Reject IE*", the receiving node shall terminate the procedure and initiate the Error Indication procedure.
- If a received *response* message is missing one or more IEs/IE groups with specified criticality "*Reject IE*, the receiving node shall consider the procedure as unsuccessfully terminated and initiate local error handling.

Ignore IE and Notify Sender:

- If a received message *initiating* a procedure is missing one or more IEs/IE groups with specified criticality "*Ignore IE and Notify Sender*", the receiving node shall ignore that those IEs are missing and continue with the procedure based on the other IEs/IE groups present in the message and report in the response message of the procedure that one or more IEs/IE groups were missing. In case the information received in the initiating message was insufficient to determine a value for all IEs that are required to be present in the response message, the receiving node shall instead terminate the procedure and initiate the Error Indication procedure.
- If a received message *initiating* a procedure that does not have a message to report the outcome of the procedure is missing one or more IEs/IE groups with specified criticality "*Ignore IE and Notify Sender*", the receiving node shall ignore that those IEs are missing and continue with the procedure based on the other IEs/IE groups present in the message and initiate the Error Indication procedure to report that one or more IEs/IE groups were missing.
- If a received *response* message is missing one or more IEs/IE groups with specified criticality "*Ignore IE and Notify Sender*", the receiving node shall ignore that those IEs are missing and continue with the procedure based on the other IEs/IE groups present in the message and initiate the Error Indication procedure to report that one or more IEs/IE groups were missing.

Ignore IE:

- If a received message *initiating* a procedure is missing one or more IEs/IE groups with specified criticality "*Ignore IE*", the receiving node shall ignore that those IEs are missing and continue with the procedure based on the other IEs/IE groups present in the message.
- If a received *response* message is missing one or more IEs/IE groups with specified criticality "*Ignore IE*", the receiving node shall ignore that those IEs/IE groups are missing and continue with the procedure based on the other IEs/IE groups present in the message.

When reporting missing IEs/IE groups with specified criticality "*Reject IE*" or "*Ignore IE and Notify Sender*" using a response message defined for the procedure, the *Information Element Criticality Diagnostics* IE shall be included in the *Criticality Diagnostics* IE for each reported IE/IE group. In the *Information Element Criticality Diagnostics* IE the *Repetition Number* IE shall be included and in addition, if the missing IE/IE group is not at message hierarchy level 1 (top level; see annex C) also the *Message Structure* IE shall be included.

When reporting missing IEs/IE groups with specified criticality "*Reject IE*" or "*Ignore IE and Notify Sender*" using the Error Indication procedure, the *Procedure ID* IE, the *Triggering Message* IE, *Procedure Criticality* IE, the *Transaction ID* IE, and the *Information Element Criticality Diagnostics* IE shall be included in the *Criticality Diagnostics* IE for each reported IE/IE group. In the *Information Element Criticality Diagnostics* IE the *Repetition Number* IE shall be

included and in addition, if the missing IE/IE group is not at message hierarchy level 1 (top level; see annex C) also the *Message Structure* IE shall be included.

10.3.6 IEs or IE Groups Received in Wrong Order or With Too Many Occurrences or Erroneously Present

If a message with IEs or IE groups in wrong order or with too many occurrences is received or if IEs or IE groups with a conditional presence are present when the condition is not met (i.e. erroneously present), the receiving node shall behave according to the following:

- If a message *initiating* a procedure is received containing IEs or IE groups in wrong order or with too many occurrences or erroneously present, none of the functional requests of the message shall be executed. The receiving node shall reject the procedure and report the cause value "Abstract Syntax Error (Falsely Constructed Message)" using the message normally used to report unsuccessful outcome of the procedure. In case the information received in the initiating message was insufficient to determine a value for all IEs that are required to be present in the message used to report the unsuccessful outcome of the procedure, the receiving node shall instead terminate the procedure and initiate the Error Indication procedure.
- If a message *initiating* a procedure that does not have a message to report unsuccessful outcome is received containing IEs or IE groups in wrong order or with too many occurrences or erroneously present, the receiving node shall terminate the procedure and initiate the Error Indication procedure, and use cause value "Abstract Syntax Error (Falsely Constructed Message)".
- If a *response* message is received containing IEs or IE groups in wrong order or with too many occurrences or erroneously present, the receiving node consider the procedure as unsuccessfully terminated and initiate local error handling.

When determining the correct order only the IEs specified in the specification version used by the receiver shall be considered.

10.4 Logical Error

Logical error situations occur when a message is comprehended correctly, but the information contained within the message is not valid (i.e. semantic error), or describes a procedure which is not compatible with the state of the receiver. In these conditions, the following behaviour shall be performed (unless otherwise specified) as defined by the class of the elementary procedure, irrespective of the criticality information of the IEs/IE groups containing the erroneous values.

Class 1:

Where the logical error occurs in a request message of a class 1 procedure, and the procedure has a message to report this unsuccessful outcome, this message shall be sent with an appropriate cause value. Typical cause values are:

Protocol Causes:

- 1. Semantic Error;
- 2. Message not Compatible with Receiver State.

Where the logical error is contained in a request message of a class 1 procedure, and the procedure does not have a message to report this unsuccessful outcome, the procedure shall be terminated and the Error Indication procedure shall be initiated with an appropriate cause value. The *Procedure ID* IE, the *Triggering Message* IE and the *Transaction ID* IE within the *Criticality Diagnostics* IE shall then be included in order to identify the message containing the logical error.

Where the logical error exists in a response message of a class 1 procedure, the procedure shall be considered as unsuccessfully terminated and local error handling shall be initiated.

Class 2:

Where the logical error occurs in a message of a class 2 procedure, the procedure shall be terminated and the Error Indication procedure shall be initiated with an appropriate cause value. The *Procedure ID* IE, the *Triggering Message*

IE and the *Transaction ID* IE within the *Criticality Diagnostics* IE shall then be included in order to identify the message containing the logical error.

10.5 Exceptions

The error handling for all the cases described hereafter shall take precedence over any other error handling described in the other subclauses of clause 10.

- If any type of error (Transfer Syntax Error, Abstract Syntax Error or Logical Error) is detected in the ERROR INDICATION message, it shall not trigger the Error Indication procedure in the receiving Node but local error handling.
- In case a response message or ERROR INDICATION message needs to be returned, but the information necessary to determine the receiver of that message is missing, the procedure shall be considered as unsuccessfully terminated and local error handling shall be initiated.

If an error that terminates a procedure occurs, the returned cause value shall reflect the error that caused the termination of the procedure even if one or more abstract syntax errors with criticality 'ignore and notify' have earlier occurred within the same procedure.

Annex A (normative): Allocation and Pre-emption of Radio Links in the DRNS

A.1 Deriving Allocation Information for a Radio Link

A.1.1 Establishment of a New Radio Link

The Allocation Information for a Radio Link in the case of establishment of a new Radio Link shall be derived as follows:

- The latest received Allocation/Retention Priority IE for each transport channel shall be used.
- Note: The *Allocation/Retention Priority* IE for a transport channel may have been received in a) the procedure that establishes the first Radio Link for the UE in the DRNS or b) a procedure adding or modifying the transport channel.
- If the *Priority Level* IE in the *Allocation/Retention Priority* IE for all transport channels that are intended to use the Radio Link is set to "no priority", the pre-emption capability of the Radio Link shall be set to "shall not trigger pre-emption".
- If the *Priority Level* IE in the *Allocation/Retention Priority* IE for one or more of the transport channels that are intended to use the Radio Link is not set to "no priority", the allocation priority and the pre-emption capability of the Radio Link shall be set according to the following:
 - The transport channels that have the *Priority Level* IE in the *Allocation/Retention Priority* IE set to "no priority" shall be excluded when setting the allocation priority and pre-emption capability of a Radio Link.
 - The allocation priority for a Radio Link shall be set to highest priority level, given by the *Priority Level* IE in the *Allocation/Retention Priority* IE, for all non excluded transport channels that are intended to use the Radio Link.
 - If all non-excluded transport channels that are intended to use a Radio Link to be established have the preemption capability, given by the *Pre-emption Capability* IE in the *Allocation/Retention Priority* IE, set to "shall not trigger pre-emption", the pre-emption capability of the Radio Link shall be set to "shall not trigger pre-emption".

If one or more non-excluded transport channels that are intended to use the Radio Link to be established have the value of the *Pre-emption Capability* IE in the *Allocation/Retention Priority* IE set to "may trigger pre-emption", the pre-emption capability of the Radio Link shall be set to "may trigger pre-emption".

The derived allocation priority and pre-emption capability are only valid during this allocation/retention process.

A.1.2 Modification of an Existing Radio Link

The Allocation Information for a Radio Link in the case of modification of a Radio Link (addition or modification of transport channels using the Radio Link) shall be derived as follows:

- The latest received Allocation/Retention Priority IE for each transport channel shall be used.
- Note: The *Allocation/Retention Priority* IE for a transport channel may have been received in a) the procedure that establishes the first Radio Link for the UE in the DRNS, b) a previous procedure adding or modifying the transport channel, or
 c) the current procedure adding or modifying the transport channel.
- If the *Priority Level* IE in the *Allocation/Retention Priority* IE for all transport channels to be added or modified in the Radio Link is set to "no priority", the pre-emption capability of the Radio Link to be modified shall be set to "shall not trigger pre-emption".

- If the *Priority Level* IE in the *Allocation/Retention Priority* IE for one or more of the transport channels to be added or modified in the Radio Link is not set to "no priority", the allocation priority of and the pre-emption capability of the Radio Link to be modified shall be set according to the following:
 - The transport channels to be added or modified that have the *Priority Level* IE in the *Allocation/Retention Priority* IE set to "no priority" shall be excluded when setting the allocation priority and pre-emption capability of a Radio Link to be modified.
 - The allocation priority for a Radio Link to be modified shall be set to highest priority level, given by the *Priority Level* IE in the *Allocation/Retention Priority* IE, for all the non-excluded transport channels that are to be added or modified.
 - If all non-excluded transport channels that are to be added or modified in the Radio Link have the preemption capability, given by the *Pre-emption Capability* IE in the *Allocation/Retention Priority* IE, set to "shall not trigger pre-emption", the pre-emption capability of the Radio Link to be modified shall be set to "shall not trigger pre-emption".

If one or more of the non-excluded transport channels to be added or modified in the Radio Link have the value of the *Pre-emption Capability* IE in the *Allocation/Retention Priority* IE set to "may trigger pre-emption", the pre-emption capability of the Radio Link to be modified shall be set to "may trigger pre-emption".

The derived allocation priority and pre-emption capability are only valid during this allocation/retention process.

A.2 Deriving Retention Information for a Radio Link

The Retention Information for an existing Radio Link shall be derived as follows:

- The latest received Allocation/Retention Priority IE for each transport channel shall be used.
- Note: The *Allocation/Retention Priority* IE for a transport channel may have been received in a) the procedure that establishes the first Radio Link for the UE in the DRNS or b) a procedure adding or modifying the transport channel.
- If the *Priority Level* IE in the *Allocation/Retention Priority* IE for one or more transport channels using the Radio Link is set to "no priority", the pre-emption vulnerability of the Radio Link shall be set to "not pre-emptable".
- If the *Priority Level* IE in the *Allocation/Retention Priority* IE for all the transport channels using the Radio Link is not set to "no priority", the retention priority of the Radio Link and the pre-emption vulnerability of the Radio Link shall be set according to the following:
 - The retention priority for a Radio Link shall be set to highest priority level, given by the *Priority Level* IE in the *Allocation/Retention Priority* IE, for all transport channels that uses the Radio Link.
 - If all transport channels that uses the Radio Link have the pre-emption vulnerability, given by the *Pre-emption Vulnerability* IE in the *Allocation/Retention Priority* IE, set to "pre-emptable", the pre-emption vulnerability of the Radio Link shall be set to "pre-emptable".
 If one or more transport channels that uses the Radio Link have the value of the *Pre-emption Vulnerability* IE in the *Allocation/Retention* Priority IE, set to "not pre-emptable", the pre-emption vulnerability of the Radio Link shall be set to "not pre-emptable", the pre-emption vulnerability of the Radio Link shall be set to "not pre-emptable", the pre-emption vulnerability of the Radio Link shall be set to "not pre-emptable".

The derived retention priority and pre-emption vulnerability are valid until they are changed, or until the Radio Link is deleted. When new transport channels are added to or deleted from the Radio Link or when existing transport channels are modified with regards to the *Allocation/Retention Priority* IE, the retention information shall be derived again according to above.

A.3 The Allocation/Retention Process

The DRNS shall establish or modify the resources for a Radio Link according to:

- The value of the Allocation Information (allocation priority and pre-emption capability) of the Radio to be established or modified. The Allocation Information is derived according to clause A.1.
- The value of the Retention Information (retention priority and pre-emption vulnerability) of existing Radio Links. The Retention Information derived according to clause A.2.
- The resource situation in the DRNS.

Whilst the process and the extent of the pre-emption functionality is operator dependent, the pre-emption indicators (pre-emption capability and pre-emption vulnerability) shall be treated as follows:

- -. If the pre-emption capability for a Radio Link to be established or modified is set to "may trigger preemption" and the resource situation so requires, the DRNS may trigger the pre-emption process in clause A.4 to free resources for this allocation request.
- -. If the pre-emption capability for a Radio Link to be established or modified is set to "shall not trigger preemption", then this allocation request shall not trigger the pre-emption process in clause A.4.
- -. If the pre-emption vulnerability for an existing Radio Link is set to "pre-emptable", then this Radio Link shall be included in the pre-emption process in clause A.4.
- -. If the pre-emption vulnerability for an existing Radio Link is set to "not pre-emptable", then this Radio Link shall not be included in the pre-emption process in clause A.4.

A.4 The Pre-emption Process

The pre-emption process shall only pre-empt Radio Links with lower retention priority than the allocation priority of the Radio Link to be established or modified. The Radio Links to be pre-empted shall be selected in ascending order of the retention priority.

When the pre-emption process detects that one or more Radio Links have to be pre-empted to free resources for a Radio Link(s) to be established or modified, the DRNS shall initiate the Radio Link Pre-emption procedure for all the UE Contexts having Radio Links selected for pre-emption and start the $T_{Preempt}$ timer.

When enough resources are freed to establish or modify the Radio Link(s) according to the request, the DRNS shall stop the $T_{Preempt}$ timer and complete the procedure that triggered the pre-emption process in accordance with the "Successful Operation" subclause of the procedure.

If the T_{Preempt} timer expires, the DRNS shall reject the procedure that triggered the pre-emption process and complete the procedure in accordance with the "Unsuccessful Operation" subclause of the procedure.

Annex B (informative): Measurement Reporting

When the *Report Characteristics* IE is set to "Event A" (figure B.1), the Measurement Reporting procedure is initiated when the measured entity rises above the requested threshold and stays there for the requested hysteresis time. If no hysteresis time is given, the value zero shall be used for the hysteresis time.

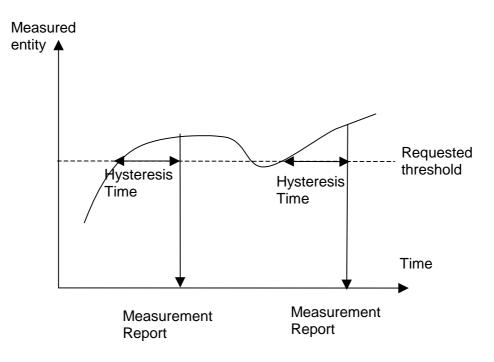


Figure B.1: Event A reporting with Hysteresis Time specified

When the *Report Characteristics* IE is set to "Event B" (figure B.2), the Measurement Reporting procedure is initiated when the measured entity falls below the requested threshold and stays there for the requested hysteresis time. If no hysteresis time is given, the value zero shall be used for the hysteresis time.

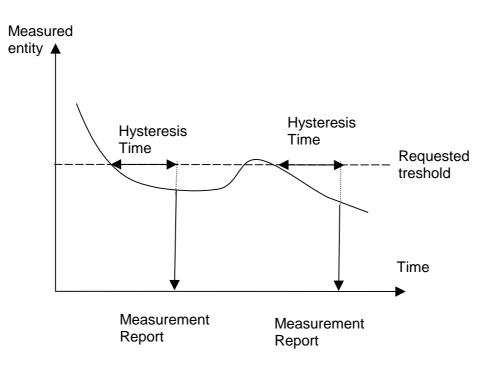


Figure B.2: Event B reporting with Hysteresis Time specified

When the *Report Characteristics* IE is set to "Event C" (figure B.3), the Measurement Reporting procedure is initiated always when the measured entity rises by an amount greater than the requested threshold within the requested time. The reporting in figure B.3 is initiated if the Rising Time T1 is less than the requested time.

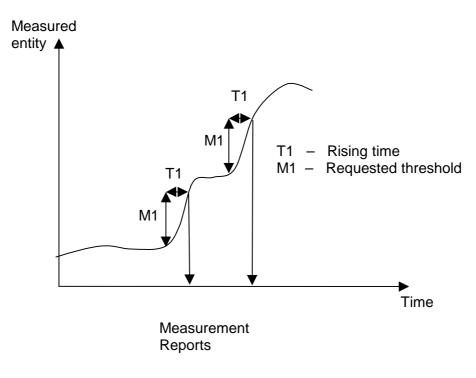
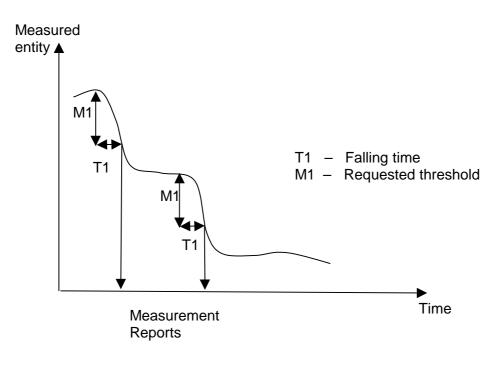


Figure B.3: Event C reporting

When the *Report Characteristics* IE is set to "Event D" (figure B.4), the Measurement Reporting procedure is initiated always when the measured entity falls by an amount greater than the requested threshold within the requested time. The reporting in figure B.4 is initiated if the Falling Time T1 is less than the requested time.





When the *Report Characteristics* IE is set to "Event E" (figure B.5), the Measurement Reporting procedure (Report A) is initiated always when the measured entity rises above the "Measurement Threshold 1" and stays there for the "Measurement Hysteresis Time" (T1 in figure B.5). If *Report Periodicity* IE is provided DRNS shall also initiate Measurement Reporting procedure periodically. The periodic reporting continues although the measured entity falls below the "Measurement Threshold 1" and is terminated by the Report B.

When the Report A conditions have been met and the measured entity falls below the "Measurement Threshold 2" and stays there for the "Measurement Hysteresis Time" (T1) the Measurement Reporting procedure (Report B) is initiated and the periodic reporting is terminated.

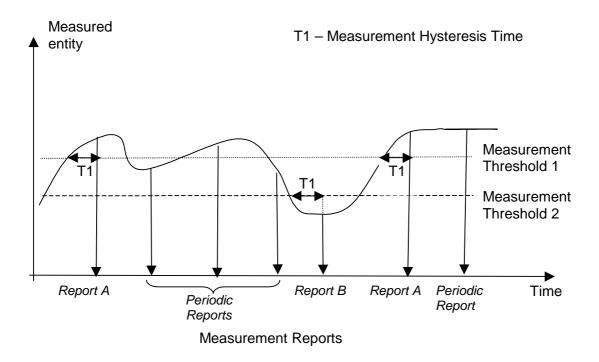
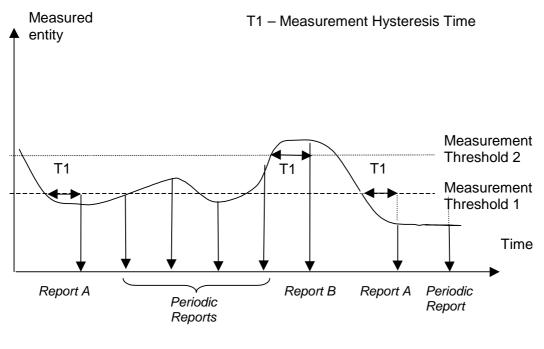


Figure B.5: Event E reporting with Hysteresis Time specified and Periodic Reporting requested

When the *Report Characteristics* IE is set to "Event F" (figure B.6), the Measurement Reporting procedure (Report A) is initiated always when the measured entity falls below the "Measurement Threshold 1" and stays there for the "Measurement Hysteresis Time" (T1 in figure B.6). If *Report Periodicity* IE is provided DRNS shall also initiate Measurement Reporting procedure periodically. The periodic reporting continues although the measured entity rises above the "Measurement Threshold 1" and is terminated by the Report B.

When the Report A conditions have been met and the measured entity rises above the "Measurement Threshold 2" and stays there for the "Measurement Hysteresis Time" (T1) Measurement Reporting procedure (Report B) is initiated and the periodic reporting is terminated.



Measurement Reports

Figure B.6: Event F reporting with Hysteresis Time specified and Periodic Reporting requested

Annex C (informative): Guidelines for Usage of the Criticality Diagnostics IE

C.1 EXAMPLE MESSAGE Layout

Assume the following message format:

IE/Group Name	Presence	Range	IE Type and Referenc e	Semantics Description	Criticality	Assigned Criticality
Message Type	М				YES	reject
Transaction ID	М				_	
A	М				YES	reject
В	М				YES	reject
>E		1 <maxe></maxe>			EACH	ignore
>>F		1 <maxf></maxf>			-	
>>>G		03,			EACH	ignore
>>H		1 <maxh></maxh>			EACH	ignore
>>>G		03,			EACH	ignore and notify
>>G	М				YES	reject
>>J		1 <maxj></maxj>			-	
>>>G		03,			EACH	reject
С	М				YES	reject
>К		1 <maxk></maxk>			EACH	ignore and notify
>>L		1 <maxl></maxl>			-	
>>>M	0				-	
D	М				YES	reject

Note 1. The IEs F, J, and L do not have assigned criticality. The IEs F, J, and L are consequently realised as the ASN.1 type SEQUENCE OF of "ordinary" ASN.1 type, e.g. INTEGER. On the other hand, the repeatable IEs with assigned criticality are realised as the ASN.1 type SEQUENCE OF of an IE object, e.g. ProtocolIE-Single-Container.

For the corresponding ASN.1 layout, see subclause C.4.

C.2 Example on a Received EXAMPLE MESSAGE

Assume further more that a received message based on the above tabular format is according to the figure below.

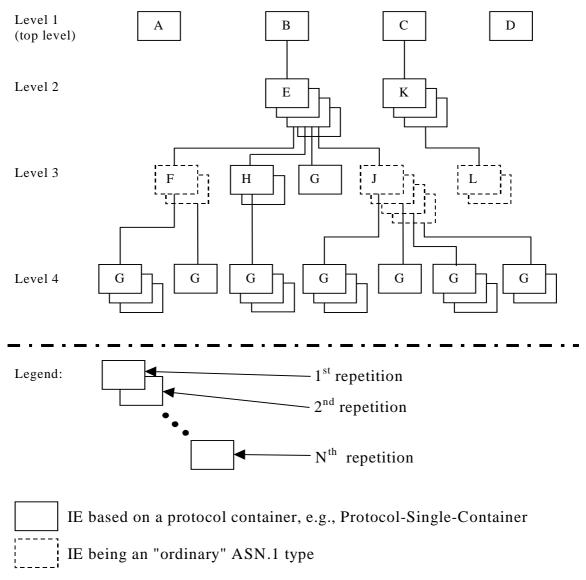
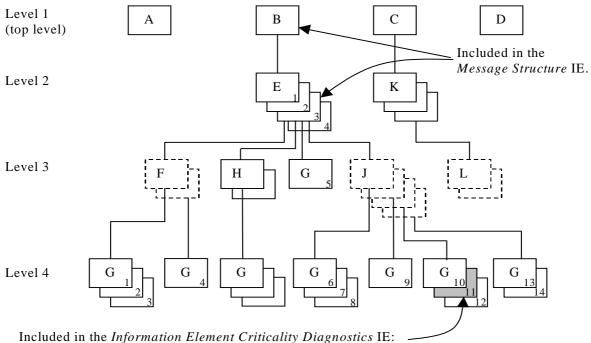


Figure C.1: Example of content of a received RNSAP message based on the EXAMPLE MESSAGE

C.3 Content of Criticality Diagnostics

C.3.1 Example 1



- a) IE ID IE
- b) Repetition Number IE

Figure C.2: Example of a received RNSAP message containing a not comprehended IE

If there is an error within the instance marked as grey in the IE G in the IE J shown in the figure C.2 above, this will be reported within the *Information Element Criticality Diagnostics* IE within the *Criticality Diagnostics* IE as follows:

IE name	Value	Comment					
IE Criticality	reject	Criticality for IE on the reported level, i.e. level 4.					
IE ID	id-G	IE ID from the reported level, i.e. level 4.					
Repetition	11	Repetition number on the reported level, i.e. level 4.					
Number		(Since the IE E (level 2) is the lowest level included in the Message Structure IE this is					
		the eleventh occurrence of IE G within the IE E (level 2).					
Type of Error	not						
	underst						
	ood						
Message Structure, first repetition							
>IE ID	id-B	IE ID from level 1.					
Message Structur	Message Structure, second repetition						
>IE ID	id-E	IE ID from the lowest level above the reported level, i.e. level 2.					
>Repetition	3	Repetition number from the lowest level above the reported level, i.e. level 2.					
Number							

- Note 2. The IE J on level 3 cannot be included in the *Message Structure* IE since they have no criticality of their own.
- Note 3. The repetition number of the reported IE indicates the number of repetitions of IE G received up to the detected erroneous repetition, counting all occurrences of the IE G below the same instance of the previous level with assigned criticality (instance 3 of IE E on level 2).

Level 1 В С D А (top level) Included in the Message Structure IE. Level 2 E K Level 3 Η G F Level 4 G G G G G G G

Included in the Information Element Criticality Diagnostics IE:

- a) IE ID IE
- b) Repetition Number IE

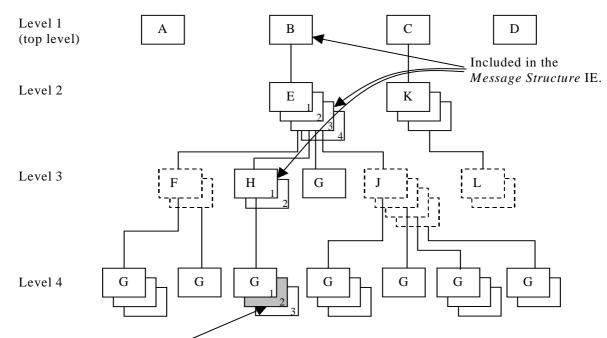
Figure C.3: Example of a received RNSAP message containing a not comprehended IE

If there is an error within the second instance (marked as grey) in the sequence (IE L in the tabular format) on level 3 below IE K in the structure shown in the figure C.3 above, this will be reported within the *Information Element Criticality Diagnostics* IE within the *Criticality Diagnostics* IE as follows:

IE name	Value	Comment
IE Criticality	ignore	Criticality for IE on the reported level, i.e. level 2.
	and	
	notify	
IE ID	id-K	IE ID from the reported level, i.e. level 2.
Repetition	3	Repetition number on the reported level, i.e. level 2.
Number		
Type of Error	not	
	underst	
	ood	
Message Structur	re, first repe	etition
>IE ID	id-C	IE ID from the lowest level above the reported level, i.e. level 1.

Note 4. The IE L on level 3 cannot be reported individually included in the *Message Structure* IE since it has no criticality of its own.

C.3.3 Example 3



Included in the Information Element Criticality Diagnostics IE:

- a) IE ID IE
- b) Repetition Number IE

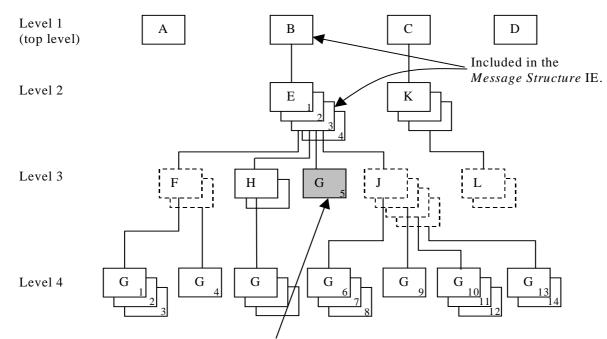
Figure C.4: Example of a received RNSAP message containing a not comprehended IE

If there is an error within the instance marked as grey in the IE G in the IE H shown in the figure C.4 above, this will be reported within the *Information Element Criticality Diagnostics* IE within the *Criticality Diagnostics* IE as follows:

IE name	Value	Comment
IE Criticality	ignore	Criticality for IE on the reported level, i.e. level 4.
	and	
	notify	
IE ID	id-G	IE ID from the reported level, i.e. level 4.
Repetition	2	Repetition number on the reported level, i.e. level 4.
Number		
Type of Error	not	
	underst	
	ood	
Message Structur	e, first repe	etition
>IE ID	id-B	IE ID from level 1.
Message Structur	e, second	repetition
>IE ID	id-E	IE ID from level 2.
>Repetition	3	Repetition number from level 2.
Number		
Message Structur	e, third rep	etition
>IE ID	id-H	IE ID from the lowest level above the reported level, i.e. level 3.
>Repetition	1	Repetition number from the lowest level above the reported level, i.e. level 3.
Number		

Note 5. The repetition number of level 4 indicates the number of repetitions of IE G received up to the detected erroneous repetition, counted below the same instance of the previous level with assigned criticality (instance 1 of IE H on level 3).

C.3.4 Example 4



- Included in the Information Element Criticality Diagnostics IE:
- a) IE ID IE
- b) Repetition Number IE

Figure C.5: Example of a received RNSAP message containing a not comprehended IE

If there is an error within the instance marked as grey in the IE G in the IE E shown in the figure C.5 above, this will be reported within the *Information Element Criticality Diagnostics* IE within the *Criticality Diagnostics* IE as follows:

IE name	Value	Comment
IE Criticality	reject	Criticality for IE on the reported level, i.e. level 3.
IE ID	id-G	IE ID from the reported level, i.e. level 3.
Repetition	5	Repetition number on the reported level, i.e. level 3.
Number		(Since the IE E (level 2) is the lowest level included in the Message Structure IE this is
		the fifth occurrence of IE G within the IE E (level 2).
Type of Error	not	
	underst	
	ood	
Message Structur	e, first repe	etition
>IE ID	id-B	IE ID from level 1.
Message Structur	e, second	repetition
>IE ID	id-E	IE ID from the lowest level above the reported level, i.e. level 2.
>Repetition	3	Repetition number from the lowest level above the reported level, i.e. level 2.
Number		

Note 6. The repetition number of the reported IE indicates the number of repetitions of IE G received up to the detected erroneous repetition, counting all occurrences of the IE G below the same instance of the previous level with assigned criticality (instance 3 of IE E on level 2).

Level 1 В С D А (top level) Included in the Message Structure IE. Level 2 K E Level 3 Η G F G Level 4 G G G G G

Included in the Information Element Criticality Diagnostics IE:

- a) IE ID IE
- b) Repetition Number IE

Figure C.6: Example of a received RNSAP message with a missing IE

If the instance marked as grey in the IE G in the IE E shown in the figure C.6 above, is missing this will be reported within the *Information Element Criticality Diagnostics* IE within the *Criticality Diagnostics* IE as follows:

IE name	Value	Comment						
IE Criticality	reject	Criticality for IE on the reported level, i.e. level 3.						
IE ID	id-G	IE ID from the reported level, i.e. level 3.						
Repetition Number	4	Repetition number up to the missing IE on the reported level, i.e. level 3. (Since the IE E (level 2) is the lowest level included in the <i>Message Structure</i> IE there have been four occurrences of IE G within the IE E (level 2) up to the missing						
		occurrence.						
Type of Error	missing							
Message Structur	Message Structure, first repetition							
>IE ID	>IE ID id-B IE ID from level 1.							
Message Structure, second repetition								
>IE ID	id-E	IE ID from the lowest level above the reported level, i.e. level 2.						
>Repetition Number	3	Repetition number from the lowest level above the reported level, i.e. level 2.						

Note 7. The repetition number of the reported IE indicates the number of repetitions of IE G received up to but not including the missing occurrence, counting all occurrences of the IE G below the same instance of the previous level with assigned criticality (instance 3 of IE E on level 2).

C.3.5 Example 5

C.4 ASN.1 of EXAMPLE MESSAGE

```
ExampleMessage ::= SEQUENCE {
    ProtocolIEs
                        ProtocolIE-Container
                                                         {{ExampleMessage-IEs}},
    ProtocolExtensions ProtocolExtensionContainer {{ExampleMessage-Extensions}}
                                                                                            OPTIONAL.
}
ExampleMessage-IEs RNSAP-PROTOCOL-IES ::= {
    { ID id-A CRITICALITY reject TYPE A PRESENCE mandatory} |
{ ID id-B CRITICALITY reject TYPE B PRESENCE mandatory} |
{ ID id-C CRITICALITY reject TYPE C PRESENCE mandatory} |
{ ID id-D CRITICALITY reject TYPE D PRESENCE mandatory} ,
    . . .
}
B ::= SEQUENCE {
                      E-List,
    e
    iE-Extensions ProtocolExtensionContainer { {B-ExtIEs} } OPTIONAL,
    . . .
}
B-ExtIEs RNSAP-PROTOCOL-EXTENSION ::= {
}
E-List ::= SEQUENCE (SIZE (1..maxE)) OF ProtocolIE-Single-Container { {E-IEs} }
E-IES RNSAP-PROTOCOL-IES ::= {
    { ID id-E CRITICALITY ignore TYPE E PRESENCE mandatory }
}
E ::= SEQUENCE {
    f
                      F-List,
    h
                     H-List,
    g
                     G-List1,
                     J-List,
    i
    iE-Extensions ProtocolExtensionContainer { {E-ExtIEs} } OPTIONAL,
    . . .
}
E-ExtIEs RNSAP-PROTOCOL-EXTENSION ::= {
    . . .
}
F-List ::= SEQUENCE (SIZE (1..maxF)) OF F
F ::= SEQUENCE {
                      G-List2 OPTIONAL.
    iE-Extensions ProtocolExtensionContainer { {F-ExtIEs} } OPTIONAL,
    . . .
}
F-ExtIEs RNSAP-PROTOCOL-EXTENSION ::= {
    . . .
}
G-List2 ::= SEQUENCE (SIZE (1..3, ...)) OF ProtocolIE-Single-Container { {G2-IES} }
G2-IES RNSAP-PROTOCOL-IES ::= {
   { ID id-G CRITICALITY ignore TYPE G PRESENCE mandatory }
}
H-List := SEQUENCE (SIZE (1..maxH)) OF ProtocolIE-Single-Container { {H-IES} }
H-IES RNSAP-PROTOCOL-IES ::= {
    { ID id-H CRITICALITY ignore TYPE H PRESENCE mandatory }
}
H ::= SEQUENCE {
                      G-List3 OPTIONAL,
    q
                                       ProtocolExtensionContainer { {H-ExtIEs} } OPTIONAL,
    iE-Extensions
    . . .
}
H-ExtIEs RNSAP-PROTOCOL-EXTENSION ::= {
```

```
3GPP TS 25.423 version 6.11.0 Release 6
```

```
. . .
}
G-List3 := SEQUENCE (SIZE (1..3, ...)) OF ProtocolIE-Single-Container { G3-IEs }
G3-IES RNSAP-PROTOCOL-IES ::= {
   { ID id-G CRITICALITY notify TYPE G PRESENCE mandatory }
}
G-List1 ::= ProtocolIE-Single-Container { {G1-IEs} }
G1-IES RNSAP-PROTOCOL-IES ::= {
    { ID id-G CRITICALITY reject TYPE G PRESENCE mandatory }
}
J-List ::= SEQUENCE (SIZE (1..maxJ)) OF J
J ::= SEQUENCE {
                   G-List4 OPTIONAL,
   iE-Extensions ProtocolExtensionContainer { {J-ExtIEs} } OPTIONAL,
}
J-ExtIEs RNSAP-PROTOCOL-EXTENSION ::= {
   . . .
}
G-List4 ::= SEQUENCE (SIZE (1..3, ...)) OF ProtocolIE-Single-Container { {G4-IES} }
G4-IES RNSAP-PROTOCOL-IES ::= {
   { ID id-G CRITICALITY reject TYPE G PRESENCE mandatory }
}
C ::= SEQUENCE {
   k
                   K-List,
    iE-Extensions ProtocolExtensionContainer { {C-ExtIEs} } OPTIONAL,
    . . .
}
C-ExtIEs RNSAP-PROTOCOL-EXTENSION ::= {
   . . .
}
K-List ::= SEQUENCE (SIZE (1..maxK)) OF ProtocolIE-Single-Container { {K-IEs} }
K-IES RNSAP-PROTOCOL-IES ::= {
   { ID id-K CRITICALITY notify TYPE K PRESENCE mandatory }
}
K ::= SEQUENCE {
                   L-List,
   1
    iE-Extensions ProtocolExtensionContainer { {K-ExtIEs} } OPTIONAL,
    . . .
}
K-ExtIEs RNSAP-PROTOCOL-EXTENSION ::= {
   . . .
}
L-List ::= SEQUENCE (SIZE (1..maxL)) OF L
L ::= SEQUENCE \{
                   M OPTIONAL,
   m
   iE-Extensions ProtocolExtensionContainer { {L-ExtIEs} } OPTIONAL,
   . . .
}
L-ExtIEs RNSAP-PROTOCOL-EXTENSION ::= {
   . . .
}
ExampleMessage-Extensions RNSAP-PROTOCOL-EXTENSION ::= {
   . . .
}
```

Annex D (normative): DRNS Behaviour at SRNC or RNSAP Signalling Bearer Failure

This annex describes the DRNC actions in the event of SRNC or RNSAP Signalling Bearer failure when all or some of the UE Contexts related to the SRNC need to be removed in DRNC.

D.1 Detection of SRNC or RNSAP Signalling Bearer/Connection Failure

Termination of all or some of the UE Contexts in DRNC which are related to an SRNC may be triggered due to failure of SRNC, RNSAP Signalling Bearer or the Iur signalling connection of an UE(s).

D.1.1 Termination of all UE Contexts Related to a Specific SRNC

Termination of all UE Contexts in DRNC which are related to a specific SRNC is triggered if the RNSAP Signalling Bearer failure is detected by the RNSAP according to the procedure described in the sub-clause 4.5.1.5.1 of TS 25.420. By "all" UE Contexts, it means all UEs having dedicated and/or common channel resources.

D.1.2 Termination of Specific UE Context

Termination of a specific UE Context in DRNC is triggered for an UE which has dedicated transport channel resources according to the procedure described in the sub-clause 4.5.1.5.2 of TS 25.420.

D.2 DRNC Actions at UE Context Termination

When termination of the UE Context is required, the DRNC shall remove any common and/or dedicated radio resources related to the UE Context. The DRNC shall also initiate release of the dedicated or common user plane resources that were involved in these UE contexts. In addition, if it is possible the DRNC shall release the RRC connection.

Annex E (informative): Change History

				Change	history
TSG RAN#	Version	CR	Tdoc RAN	New Version	Subject/Comment
RAN_06	-	-	RP-99755	3.0.0	Approved at TSG RAN #6 and placed under Change Control
RAN_07	3.0.0	-	RP-000100	3.1.0	Approved at TSG RAN #7
RAN_07	3.0.0	-	RP-000143	3.1.0	Approved at TSG RAN #7
RAN_07	3.0.0	-	RP-000146	3.1.0	Approved at TSG RAN #7
RAN_08	3.1.0	-	RP-000241	3.2.0	Approved at TSG RAN #8
RAN_08	3.1.0	-	RP-000242	3.2.0	Approved at TSG RAN #8
RAN_08	3.1.0	-	RP-000243	3.2.0	Approved at TSG RAN #8
RAN_08	3.1.0	-	RP-000244	3.2.0	Approved at TSG RAN #8
RAN_09	3.2.0	145-	RP-000379	3.3.0	Approved at TSG RAN #9
		149, 151- 154, 156- 164, 166 167			
RAN_09	3.2.0	168 169 171 173 174 176 178- 180 183- 193	RP-000380	3.3.0	Approved at TSG RAN #9
RAN_09	3.2.0	194-	RP-000381	3.3.0	Approved at TSG RAN #9
RAN_10	3.3.0	200- 202- 219, 221- 228, 230, 232- 239, 241, 243- 257, 259, 260, 263- 265, 268- 272, 274- 278, 280, 281	RP-000618 RP-000621 RP-000696	3.4.0	Approved at TSG RAN #10
RAN_11	3.4.0	282- 286, 288- 293, 295- 302, 304- 308, 311, 313- 319, 329, 332, 334- 335	RP-010117 RP-010118	3.5.0	Approved at TSG RAN #11

March 01 11 06/2001 12 06/2001 12 06/2001 12 06/2001 12 06/2001 12 06/2001 12 09/2001 13 09/2001 13 09/2001 13 09/2001 13 09/2001 13 09/2001 13 09/2001 13 09/2001 13 09/2001 13 09/2001 13 09/2001 13 09/2001 13 09/2001 13 09/2001 13 09/2001 13	1 1 1 2 2 2	TSG Doc. RP-010167 RP-010164 RP-010159 RP-010160 RP-010378 RP-010378 RP-010379 RP-010380 RP-010394	309 327,3 28,33 6,337 320,3 23,33 9 341,3 43,34 5,347 ,349, 351,3 5,355 5,357 ,359 361,3 63,36 5,367 ,369, 378,3 80,38 2,388 ,390 399,4 03,40 5,407 ,409, 411,4 1372,3 73,37 4,375 ,376,		Subject/Comment Approved at TSG RAN #11 and placed under Change Control Approved at TSG RAN #11 and placed under Change Control Approved at TSG RAN #11 and placed under Change Control Approved at TSG RAN #11 and placed under Change Control Approved at TSG RAN #11 and placed under Change Control Approved at TSG RAN#12 Approved at TSG RAN#12 Approved at TSG RAN#12 Approved at TSG RAN#12 Approved at TSG RAN#12	Old - - - 4.0.0 4.0.0 4.0.0 4.0.0	New 4.0.0 4.0.0 4.0.0 4.1.0 4.1.0 4.1.0 4.1.0
March 01 11 March 01 11 March 01 11 March 01 11 06/2001 12 06/2001 12 06/2001 12 06/2001 12 06/2001 12 06/2001 12 06/2001 12 09/2001 13 09/2001 13 09/2001 13 09/2001 13 09/2001 13 09/2001 13 09/2001 13 09/2001 13 09/2001 13 09/2001 13 09/2001 13 09/2001 13 09/2001 13 09/2001 13 09/2001 13 09/2001 13 09/2001 13	1 1 1 2 2 2	RP-010164 RP-010159 RP-010160 RP-010378 RP-010379 RP-010380	309 327,3 28,33 6,337 320,3 23,33 9 341,3 43,34 5,347 ,349, 351,3 5,355 5,357 ,359 361,3 63,36 5,367 ,369, 378,3 80,38 2,388 ,390 399,4 03,40 5,407 ,409, 411,4 1372,3 73,37 4,375 ,376,		Approved at TSG RAN #11 and placed under Change Control Approved at TSG RAN #11 and placed under Change Control Approved at TSG RAN#12 Approved at TSG RAN#12 Approved at TSG RAN#12	4.0.0	4.0.0 4.0.0 4.1.0 4.1.0 4.1.0
March 01 11 March 01 11 March 01 11 06/2001 12 06/2001 12 06/2001 12 06/2001 12 06/2001 12 06/2001 12 06/2001 12 09/2001 13 09/2001 13 09/2001 13 09/2001 13 09/2001 13 09/2001 13 09/2001 13 09/2001 13 09/2001 13 09/2001 13 09/2001 13 09/2001 13 09/2001 13 09/2001 13 09/2001 13 09/2001 13	1 1 1 2 12 2	RP-010159 RP-010160 RP-010378 RP-010379 RP-010380	327,3 28,33 6,337 320,3 23,33 9 341,3 43,34 5,347 ,349, 351,3 53,35 5,357 ,359 361,3 63,36 5,367 ,369, 378,3 378,3 399,4 03,40 5,407 ,409, 411,4 372,3 73,37 4,375 ,376,		Approved at TSG RAN #11 and placed under Change Control Approved at TSG RAN#12 Approved at TSG RAN#12 Approved at TSG RAN#12	4.0.0	4.0.0 4.1.0 4.1.0 4.1.0
March 01 11 06/2001 12 06/2001 12 06/2001 12 06/2001 12 06/2001 12 06/2001 12 06/2001 12 06/2001 13 09/2001 13	1 2 2 2	RP-010160 RP-010378 RP-010379 RP-010380	28,33 6,337 320,3 23,33 9 341,3 43,34 5,347 ,349, 351,3 53,35 5,357 ,359 361,3 63,36 5,367 ,369, 378,3 80,38 80,38 80,38 80,38 80,38 80,38 80,340 5,407 ,409, 411,4 13 72,37 5,375 ,376,		Approved at TSG RAN #11 and placed under Change Control Approved at TSG RAN#12 Approved at TSG RAN#12 Approved at TSG RAN#12	4.0.0	4.0.0 4.1.0 4.1.0 4.1.0
06/2001 12 06/2001 12 06/2001 12 06/2001 12 06/2001 12 06/2001 12 06/2001 12 06/2001 13 09/2001 13	12 12 12	RP-010378 RP-010379 RP-010380	320,3 23,33 9 341,3 43,34 5,347 ,349, 351,3 53,35 5,357 ,359 361,3 63,36 5,367 ,369, 378,3 80,38 80,38 80,38 80,38 80,38 80,38 80,38 80,340 5,407 ,409, 411,4 13 72,37 73,375 ,376,		Approved at TSG RAN#12 Approved at TSG RAN#12 Approved at TSG RAN#12	4.0.0	4.1.0
06/2001 12 06/2001 12 06/2001 12 06/2001 12 06/2001 12 09/2001 13	2	RP-010379 RP-010380	341,3 43,34 5,347 ,349, 351,3 53,35 5,357 ,359 363,36 5,367 ,369, 378,3 80,38 2,388 ,390 399,4 03,40 5,407 ,409, 411,4 14 372,3 73,37 4,375 ,376,		Approved at TSG RAN#12 Approved at TSG RAN#12	4.0.0	4.1.0
06/2001 12 06/2001 12 06/2001 12 09/2001 13 09/2001 13 09/2001 13 09/2001 13 09/2001 13 09/2001 13 09/2001 13 09/2001 13 09/2001 13 09/2001 13	12	RP-010380	361,3 63,36 5,367 ,369, 378,3 80,38 2,388 ,390 399,4 03,40 5,407 ,409, 411,4 14 372,3 73,37 4,375 ,376,		Approved at TSG RAN#12	4.0.0	4.1.0
06/2001 12 09/2001 13 09/2001 13 09/2001 13 09/2001 13 09/2001 13 09/2001 13 09/2001 13 09/2001 13 09/2001 13 09/2001 13 09/2001 13 09/2001 13 09/2001 13 09/2001 13 09/2001 13 09/2001 13			399,4 03,40 5,407 ,409, 411,4 14 372,3 73,37 4,375 ,376,				
09/2001 13 09/2001 13 09/2001 13 09/2001 13 09/2001 13 09/2001 13 09/2001 13 09/2001 13 09/2001 13 09/2001 13 09/2001 13 09/2001 13 09/2001 13 09/2001 13 09/2001 13 09/2001 13 09/2001 13	12	RP-010394	372,3 73,37 4,375 ,376,		Approved at TSG RAN#12	4.0.0	4.1.0
09/2001 13 09/2001 13 09/2001 13 09/2001 13 09/2001 13 09/2001 13 09/2001 13 09/2001 13 09/2001 13 09/2001 13 09/2001 13 09/2001 13 09/2001 13 09/2001 13			379,3 80,39 1,393 ,412				
09/2001 13 09/2001 13 09/2001 13 09/2001 13 09/2001 13 09/2001 13 09/2001 13 09/2001 13 09/2001 13 09/2001 13 09/2001 13 09/2001 13	3	RP-010583		2	Ambiguity in CM handling	4.1.0	4.2.0
09/2001 13 09/2001 13 09/2001 13 09/2001 13 09/2001 13 09/2001 13 09/2001 13 09/2001 13 09/2001 13 09/2001 13 09/2001 13	3	RP-010583	416	1	Corrections to the DSCH Code Mapping IE	4.1.0	4.2.0
09/20011309/20011309/20011309/20011309/200113		RP-010583		4	Transport bearer replacement clarification Correction to the Error handling of the ERROR INDICATION	4.1.0 4.1.0	4.2.0 4.2.0
09/20011309/20011309/20011309/20011309/200113	3	RP-010583 RP-010583		1 2	message Cell Reserved for operator use	4.1.0	4.2.0
09/20011309/20011309/20011309/200113		RP-010583		1	Clarification of Abnormal Conditions/Unsuccessful Operation	4.1.0	4.2.0
09/2001 13 09/2001 13		RP-010583		1	TFCS Correction for TDD	4.1.0	4.2.0
09/2001 13	3	RP-010583	442		Correction of a wrong implementation of CR 414	4.1.0	4.2.0
		RP-010583		1	Error handling of the Erroneously Present Conditional les	4.1.0	4.2.0
00/0004		RP-010583		1	Correction to Downlink Signaling Transfer	4.1.0	4.2.0
09/2001 13		RP-010584			Bitstrings ordering	4.1.0	4.2.0
09/2001 13		RP-010584			Mapping of TFCS to TFCI	4.1.0	4.2.0
09/2001 13		RP-010584			TDD Channelisation code range definition	4.1.0	4.2.0
09/2001 13		RP-010584		2	Clarification of coordinated DCHs	4.1.0	4.2.0
09/2001 13		RP-010584		1	Clarification on the Time Slot LCR	4.1.0	4.2.0
09/2001 13 09/2001 13		RP-010584 RP-010584		1	Rnsap criticality Clarification of chapter 10	4.1.0	4.2.0 4.2.0
09/2001 13		RP-010584		1	Clarification of use of Diversity Control Indicator	4.1.0	4.2.0
09/2001 13		KF-010304	472	1	Clarification on the reference of the 'Neighbouring TDD Cell	4.1.0	4.2.0
09/2001 13		RP-010596	415		Information LCR' Allowed Combinations of Dedicated Measurement Type and the	4.1.0	4.2.0
10		RP-010596	420	2	Reporting Characteristics Type		
09/2001 13		RP-010596			Support of 8PSK modulation for LCR TDD	4.1.0	4.2.0
09/2001 13	3	RP-010596			Allowed combination of the measurement and event types	4.1.0	4.2.0
09/2001 13		RP-010596		1	Adding protocol container in CHOICE type IE	4.1.0	4.2.0
09/2001 13	3	RP-010596		1	Clarification of Abnormal Conditions/Unsuccessful Operation	4.1.0	4.2.0
09/2001 13	3	RP-010596	455	1	Correct ion to position reporting	4.1.0	4.2.0
09/2001 13		RP-010596		1	CR to 25.423 v4.1.0: RX timing deviation as dedicated measurement for 1.28Mcps TDD	4.1.0	4.2.0
12/2001 14	13	RP-010896		2	CR on Priority range	4.2.0	4.3.0
12/20011412/200114	13		480 482		Bitstrings ordering Added UTRAN modes in the Semantics Description in IEs in	4.2.0 4.2.0	4.3.0 4.3.0

					RNSAP messages		
12/2001	14	RP-010855	484		Alignment to RAN4 spec for Transmitted Code Power Measurement	4.2.0	4.3.0
12/2001	14	RP-010855			Transmit Diversity for TDD	4.2.0	4.3.0
12/2001	14	RP-010855			Clarification for the definition of the ASN.1 constants	4.2.0	4.3.0
12/2001	14	RP-010855	504	1	Terminology Corrections	4.2.0	4.3.0
12/2001	14	RP-010855	509		Procedure Code Criticality in Error Indication	4.2.0	4.3.0
12/2001	14	RP-010855			Clarification for the Power Adjustment Type IE in the DL POWER CONTROL REQUEST message	4.2.0	4.3.0
12/2001	14	RP-010855	514	1	Forward Compatibility for DL Power Balancing	4.2.0	4.3.0
12/2001	14	RP-010856			Reconfiguration clarification	4.2.0	4.3.0
12/2001	14	RP-010856		2	DRNC behaviour at SRNC or RNSAP Signalling Bearer failure	4.2.0	4.3.0
12/2001	14	RP-010856	520	2	Addition of amendment to clarify the PER encoding of bitstrings	4.2.0	4.3.0
12/2001	14	RP-010856	525		Clarification on Primary CPICH Ec/No IE	4.2.0	4.3.0
12/2001	14	RP-010856	527	2	Transport Bearer replacement clarification for the DSCH case	4.2.0	4.3.0
12/2001	14	RP-010856	529		Clarification of the Transaction ID	4.2.0	4.3.0
12/2001	14	RP-010856	532		Clarification of S Field Length usage	4.2.0	4.3.0
12/2001	14	RP-010856	534		Correction the Clause 10 Error Handling	4.2.0	4.3.0
12/2001	14	RP-010856	540		Correction to Primary CPICH handling in RL Setup procedure	4.2.0	4.3.0
12/2001	14	RP-010873	486	1	Correction of drift rate resolution	4.2.0	4.3.0
12/2001	14	RP-010873	487		Cell Parameter ID IE definition for 1.28Mcps TDD	4.2.0	4.3.0
12/2001	14	RP-010873	488		Introduction of Band Indicator in GSM Neighbouring Cell Information	4.2.0	4.3.0
12/2001	14	RP-010873	489		UL SIR Target in RL Setup Request TDD	4.2.0	4.3.0
12/2001	14	RP-010873		2	Handling of the DPC Mode IE	4.2.0	4.3.0
12/2001	14	RP-010873		1	Rel-4 specific terminology corrections	4.2.0	4.3.0
12/2001	14	RP-010873		1	Correction to the RNSAP Congestion Indication	4.2.0	4.3.0
12/2001	14	RP-010873	530	2	SFN-SFN quality indication	4.2.0	4.3.0
12/2001	14	RP-010911		1	Correction to SFN-SFN Observed Time Difference Measurement report mapping	4.2.0	4.3.0
03/2002	15	RP-020169		3	RNSAP signalling support for flexible split	4.3.0	4.4.0
03/2002	15	RP-020169		1	Setting of Initial power in a new CCTrCH in TDD	4.3.0	4.4.0
03/2002	15	RP-020169		· ·	Clarification to measurement unit at Higher Layer Filtering.	4.3.0	4.4.0
03/2002	15	RP-020169		2	New UE identifier for MAC-c/sh multiplexing for DSCH	4.3.0	4.4.0
03/2002	15	RP-020169		1	Correction to physical channels which SCTD can be applied (lur)	4.3.0	4.4.0
03/2002	15	RP-020181		1	Corrections to the Information Exchange Initiation procedure	4.3.0	4.4.0
03/2002	15	RP-020181	546	1	Correction to UE position measurements quality and threshold	4.3.0	4.4.0
03/2002	15	RP-020181	547	1	Correction to UE position measurements change and deviation limit	4.3.0	4.4.0
03/2002	15	RP-020181			Re-ordering of cause values	4.3.0	4.4.0
03/2002	15	RP-020181			Clarification to the Allowed Rate Information in RL Setup/Addition/Reconfiguration response and RL Reconfiguration Ready messages.	4.3.0	4.4.0
03/2002	15	RP-020181	562	1	Modification of the T_utran-gps length	4.3.0	4.4.0
03/2002	15	RP-020181	567		Amendment of the COMMON MEASUREMENT INITIATION	4.3.0	4.4.0
03/2002	15	RP-020181	576	2	Load Value Extension	4.3.0	4.4.0
03/2002	15	RP-020181	588		The correction on duplicated allocatioin of protocolIE-ID	4.3.0	4.4.0
03/2002	15	RP-020181			Enhanced DSCH and syntax error ASN.1 correction	4.3.0	4.4.0
03/2002	15	RP-020181		1	Introduction of ellipses for IPDL parameters	4.3.0	4.4.0
03/2002	15	RP-020231	586	2	Removing of channel coding option "no coding" for FDD	4.3.0	4.4.0
03/2002	15	RP-020188	433	4	Power Balancing Activation with Radio Link Setup and Radio Link Addition procedures in RNSAP	4.4.0	5.0.0
03/2002	15	RP-020188	434	3	Power Balancing Restart with Radio Link Reconfiguration procedure in RNSAP	4.4.0	5.0.0
03/2002	15	RP-020188		2	Traffic class signalling over lur	4.4.0	5.0.0
03/2002	15	RP-020188	506	2	Alignment to RAN4 specifications for CPICH Ec/No	4.4.0	5.0.0
03/2002	15	RP-020194	543	2	RNSAP Signalling support for flexible hard split	4.4.0	5.0.0
03/2002	15	RP-020193	544	2	Add IPDL TDD parameters for LCR in RNSAP information element functional definition and contents	4.4.0	5.0.0
03/2002	15	RP-020192		1	Introduction of cell capability container over lur	4.4.0	5.0.0
03/2002	15	RP-020189		2	Introduction of IP Transport option in UTRAN	4.4.0	5.0.0
03/2002	15	RP-020197		1	Iur Common Transport Channel Efficiency Optimisation	4.4.0	5.0.0
03/2002	15	RP-020188		1	RNSAP Reset procedure	4.4.0	5.0.0
03/2002	15	RP-020199		2	Separation of Resource Reservation and Radio Link Activation	4.4.0	5.0.0
03/2002	15	RP-020196		† .	Introduction of RL Timing Adjustment support	4.4.0	5.0.0
	15	RP-020193		4	Introduction of the Neighbouring TDD Cell Measurement	4.4.0	5.0.0

					Information LCR		
03/2002	15	RP-020188		1	Uplink SIR Target in RL Setup Response TDD	4.4.0	5.0.0
03/2002	15	RP-020190	570	3	HSDPA RL-Level Signalling	4.4.0	5.0.0
03/2002	15	DD 000400	F7 4		Introduction of Angle of Arrival enhanced UE positioning for	4.4.0	5.0.0
03/2002	15	RP-020193 RP-020188		1 2	1.28Mcps TDD in RNSAP Traffic class signalling for USCH	4.4.0	5.0.0
03/2002	15	RP-020188	572	2	New Measurement Type in Common Measurements and	4.4.0 4.4.0	5.0.0
03/2002	15	RP-020188	577	4	Information Exchange	4.4.0	5.0.0
03/2002	15	RP-020194		3	RNSAP changes for TFCI power control in DSCH hard split mode	4.4.0	5.0.0
03/2002	15	RP-020188		1	Introduction of the cell relation parameters	4.4.0	5.0.0
06/2002	16	RP-020426		4	Introduction of Qth signalling in UTRAN	5.0.0	5.1.0
06/2002	16	RP-020406		-	Criticality Information Decoding Failure Handling	5.0.0	5.1.0
06/2002	16	RP-020406		1	Alignment of tabular and ASN.1 coding for DL power	5.0.0	5.1.0
06/2002	16	RP-020406		1	Correction to RL Restore Indication	5.0.0	5.1.0
06/2002	16	1.1 020100			New UE identifier for Shared Channel handling for TDD	5.0.0	5.1.0
	-	RP-020406	611		DSCH/USCH		
06/2002	16	RP-020406		1	Clarification of Cell individual offset	5.0.0	5.1.0
06/2002	16	RP-020419	618		Clarification on the Neighboring TDD Cell Measurement information	5.0.0	5.1.0
06/2002	16	RP-020422	619		HS_DSCH Support Indicator in FDD Cell Capability Container	5.0.0	5.1.0
06/2002	16	RP-020432			Removal of syntax errors from ASN.1	5.0.0	5.1.0
06/2002	16	RP-020422	621		Interaction between HSDPA and IP transport in UTRAN	5.0.0	5.1.0
06/2002	16	RP-020428	623		RNSAP changes for TFCI power control in DSCH hard split mode	5.0.0	5.1.0
06/2002	16				Correction to the use of the CFN IE / SFN IE in the Measurement	5.0.0	5.1.0
		RP-020406		1	Initiation procedures		
06/2002	16	RP-020406			TFCI 0 definition for TDD	5.0.0	5.1.0
06/2002	16	RP-020406		1	CELL_DCH to CELL_FACH TDD correction	5.0.0	5.1.0
06/2002	16	RP-020407	641	1	DSCH Information Correction	5.0.0	5.1.0
06/2002	16				Definition of quality figures for SFN-SFN and Tutran-gps	5.0.0	5.1.0
		RP-020419			measurement value information		
06/2002	16	RP-020407		1	Clarification for the usage of the cause value	5.0.0	5.1.0
06/2002	16	RP-020422		2	HS-DSCH Initial credits	5.0.0	5.1.0
06/2002	16	RP-020419		1	Clarification to the RNSAP RL Congestion procedure	5.0.0	5.1.0
06/2002	16	RP-020432		1	DSCH Support Indicator in Cell Capability Container	5.0.0	5.1.0
06/2002	16	RP-020407			RNSAP Tabular alignment to ASN1 and other corrections	5.0.0	5.1.0
06/2002	16	RP-020447		2	Support of lur-g procedures (implemented after PCG endorsement)	5.1.0	5.2.0
09/2002	17	RP-020607	675		Correction of Criticality of RL set information in Dedicated Measurement initiation	5.2.0	5.3.0
09/2002	17	RP-020614	677	1	Rx Timing Deviation (TDD) corrections	5.2.0	5.3.0
09/2002	17	RP-020616	679	1	Clarification of the Common Measurement Reporting procedure	5.2.0	5.3.0
09/2002	17	RP-020607	681		Clarification to DCH Rate Control for modified DCHs	5.2.0	5.3.0
09/2002	17	RP-020648	682	3	CQI and ACK/NACK Repetition factor and Power Offset and k- value	5.2.0	5.3.0
09/2002	17	RP-020622	683		Change of Maximum Number of HS-SCCH Codes	5.2.0	5.3.0
09/2002	17	RP-020652	684	2	Required enhancements due to GERAN specific impacts on the lucs interface	5.2.0	5.3.0
09/2002	17	RP-020618	685		Clarification for the initial power of the power balancing (Pinit)	5.2.0	5.3.0
09/2002	17	RP-020651	686	2	Partial dedicated measurement reporting	5.2.0	5.3.0
09/2002	17	RP-020646	687	1	DSCH Initial Credits	5.2.0	5.3.0
09/2002	17	RP-020619	688		Removal of BLER for HS-DSCH	5.2.0	5.3.0
09/2002	17	RP-020617	689	1	Correction for inconsistency in length of TFCI field 2	5.2.0	5.3.0
09/2002	17	RP-020612	691		WG4 Reference Corrections	5.2.0	5.3.0
09/2002	17	RP-020607	694	2	RNSAP Procedures alignment to NBAP and other corrections	5.2.0	5.3.0
09/2002	17	RP-020607	696	2	Handling of Common measurement of neighbor cell information elements	5.2.0	5.3.0
09/2002							
09/2002	17	RP-020589	700	1	Replacing all occurences of P _{SIR} (k) by dP _{curr} in 25.423	5.2.0	5.3.0

09/2002	17	RP-020625	702	1	Introduction of Shared Network Area information support	5.2.0	5.3.0
09/2002	17	RP-020603	705	2	Correction of the Error Indication	5.2.0	5.3.0
09/2002	17	RP-020613	707	2	Uplink Synchronisation in 1.28Mcps TDD	5.2.0	5.3.0
09/2002	17	RP-020628	714		Traffic Class for HS-DSCH	5.2.0	5.3.0
09/2002	17	RP-020607	716	1	Clarification of the DCH rate coding	5.2.0	5.3.0
09/2002	17	RP-020649	717	1	HS-SCCH Power offset	5.2.0	5.3.0
09/2002	17	RP-020603	720	1	Correction to Compressed Mode in RL Addition Failure	5.2.0	5.3.0
09/2002	17	RP-020615	722		Quality les for UE positioning measurements	5.2.0	5.3.0

122002 18 RP-02075 728 2 Stormal for 128Mog TDD 5.3.0 5.4.0 122002 18 RP-020752 2 Stormal for 128Mog TDD 5.3.0 5.4.0 122002 18 RP-020773 173 1 Macuremet power offset signalling for HSDPA 5.3.0 5.4.0 122002 18 RP-020762 733 Revision on the Call Capachy Class 5.3.0 5.4.0 122002 18 RP-020762 733 Revision on the Call Capachy Class 5.3.0 5.4.0 122002 18 RP-020762 733 Revision of the SAPCHART 5.3.0 5.4.0 122002 18 RP-020766 734 1 Call Capachy Call Capachy Call Capachy Call Capachy Class 5.3.0 5.4.0 122002 18 RP-020766 773 McAchy Provide Term ton tonuburd call capachy Class 5.3.0 5.4.0 122002 18 RP-02074 763 McAchey Merked Mindog ton TDD 5.4.0 5.5.0 122002 18 RP-0200767 773 <th>12/2002</th> <th>18</th> <th>RP-020758</th> <th>724</th> <th></th> <th>Add UL SIR_target for Unsynchronized RL Reconfiguration in 1.28Mcps TDD</th> <th>5.3.0</th> <th>5.4.0</th>	12/2002	18	RP-020758	724		Add UL SIR_target for Unsynchronized RL Reconfiguration in 1.28Mcps TDD	5.3.0	5.4.0
122002 18 RP-02078 J28 1 MAChe Reset indicator 5.3.0 5.4.0 122002 18 RP-02078 J21 1 MAChe Reset indicator 5.3.0 5.4.0 122002 18 RP-02078 J31 Power offset values for NS-DPCCH 6.3.0 6.4.0 122002 18 RP-02078 J31 Rels ASN 1 Error correction 6.3.0 5.4.0 122002 18 RP-02078 J32 Rels ASN 1 Error correction 6.3.0 5.4.0 122002 18 RP-02076 J33 2 Final Correction from RNSAP Procedure Review 5.3.0 5.4.0 122002 18 RP-02076 J34 1 Chartication of the incusion of the D-Power Balancing Updated 5.3.0 5.4.0 122002 18 RP-02074 J761 1 Chartication for the incusion of the D-Power Balancing Updated 5.3.0 5.4.0 122002 18 RP-02074 J761 1 DSCH-NNTI 6.3.0 5.4.0 122002 18 RP-02076 J771 1 DSPCH NTIN TRADIO LINK SETUP FAILURE 5.3.0	12/2002	18	RP-020757	726			5.3.0	5.4.0
122002 18 RP-20275 12/20 1 MAC-he Rest Indicator 5.3.0 5.4.0 122002 18 RP-202778 1 Measurement power offset signalling for HSDPA 5.3.0 5.4.0 122002 18 RP-202078 731 Power offset values for HS-DPCCH 5.3.0 5.4.0 122002 18 RP-202078 732 Carrection on the Call Capacity Class 5.3.0 5.4.0 122002 18 RP-202075 742 1 Addition of the SAC Proceedure Review 5.3.0 5.4.0 122002 18 RP-202075 744 1 Caladition of the DNASP Proceedure Review 5.3.0 5.4.0 122002 18 RP-202075 757<3		-			2			
122002 18 RP-020768 731 Power offset values for HS-DFCCH 5.30 5.40 122002 18 RP-020752 732 Correction on the Capacity Class 5.30 5.40 122002 18 RP-020752 738 F Find Corrections from RNSAP Proceedure Review 5.30 5.40 122002 18 RP-020757 742 1 Addition of the second TDD Channelisation Code of HS-SCCH for 5.30 5.40 122002 18 RP-020766 753 Clarification of the inclosion of the D-Dewer Balencing Updated 5.30 5.40 122002 18 RP-020768 753 Clarification for the DL DPDCH transmission 5.30 6.40 122002 18 RP-020744 756 Corrections for DD C Fower for TDD 5.40 6.50 122002 18 RP-020747 751 Clarification To D E Fower for TDD 5.40 6.50 122002 18 RP-020069 772 Clarification To D E Fower for TDD 5.40 5.50 1202003 19 RP-030077		18					5.3.0	5.4.0
12/2002 18 RP-020768 731 Power offser values for HS-DPCCH 5.3 5.4.0 12/2002 18 RP-020752 732 Concention on the Cul Capacity Class 5.3.0 5.4.0 12/2002 18 RP-020757 732 F Init Corrections from RNSAP Procedure Review 5.3.0 5.4.0 12/2002 18 RP-020765 742 1 Addition of the second TDC Channelisation Code of HS-SCCH for 5.3.0 5.4.0 12/2002 18 RP-020765 744 1 Clarification of the incuison of the DL Power Balancing Updated 5.3.0 5.4.0 12/2002 18 RP-020766 753 Clarification to DL DPOCH transmission 5.3.0 5.4.0 12/2002 18 RP-020777 764 2 Corrections to DL DPOCH transmission 5.3.0 5.4.0 5.5.0 12/2002 18 RP-02077 764 2 Corrections to TDD 5.4.0 5.5.0 12/2003 19 RP-030067 773<1	12/2002	18	RP-020773	730	1	Measurement power offset signalling for HSDPA	5.3.0	5.4.0
122002 18 RP-020752 733 Reifs ASM.1 Error correction S.3.0 S.4.0 122002 18 RP-020757 742 1 Addition of the second TDD Channelisation Code of HS-SCCH for S.3.0 S.4.0 122002 18 RP-020767 742 1 Clarification of the inclusion of the DL Power Balancing Updated S.3.0 S.4.0 122002 18 RP-020766 S3 Clarification of the inclusion of the DL Power Balancing Updated S.3.0 S.4.0 122002 18 RP-020764 F66 Correction for the OL DPDCH transmission S.3.0 S.4.0 122002 18 RP-020744 F66 Correction to DL New of othion to TD S.4.4 S.5.0 032003 19 RP-030747 R1 TS Protection to DL New of othion to TD S.4.0 S.5.0 032003 19 RP-030073 775 1 Correction of the TDD S.4.0 S.5.0 032003 19 RP-030072 775 1 Correction of the TDD S.4.0 S.5.0 032003	12/2002	18	RP-020768	731			5.3.0	5.4.0
12/2002 18 RP-020753 78 2 Final Corrections from RNSAP Procedure Review 5.3 5.40 12/2002 18 RP-020766 742 1 Addition of the second TDD Channelisation Code of HS-SCCH for the 1.28Mpp TDD option. 5.3.0 5.4.0 12/2002 18 RP-020766 753 Clarification of the sugge of HS-DSCH-RNTI 5.3.0 5.4.0 12/2002 18 RP-020765 757 SMC-Che Window Sigge 5.3.0 5.4.0 12/2002 18 RP-020757 SMC-Che Window Sigge 5.3.0 5.4.0 12/2002 18 RP-0200757 SMC-Che Window Sig 5.4.0 5.5.0 5.4.0 12/2002 18 RP-020077 767 Clarification to DL Prower derinition for TDD 5.4.0 5.5.0 03/2003 19 RP-030077 718 14 FABSCH NSAVE Corrections to TDD 5.4.0 5.5.0 03/2003 19 RP-030077 718 14 FABSCH NSAVE Corrections to TDD 5.4.0 5.5.0 03/2003 19 R	12/2002	18	RP-020762	732		Correction on the Cell Capacity Class	5.3.0	5.4.0
12/2002 18 RP-020767 742 1 Addition of the second TDD Channelisation Code of HS-SCOH for 12/2002 5.3.0 5.4.0 12/2002 18 RP-020766 744 1 Clarification for the inclusion of the DL Power Balancing Updated Indicator IE 5.3.0 5.4.0 12/2002 18 RP-020744 766 Correction for the DL DPDCH transmission 5.3.0 5.4.0 12/2002 18 RP-020744 766 Correction for the DL DPDCH transmission 5.3.0 5.4.0 12/2002 18 RP-020747 768 Clarification to DL Power definition for TDD 5.4.0 5.5.0 03/2003 19 RP-030072 776 1 TPC Step Size for TDD 5.4.0 5.5.0 03/2003 19 RP-030072 776 1 Clarification to 1% Power for TDD 5.4.0 5.5.0 03/2003 19 RP-030062 778 1 Clarification to 1% Clarimated DL Republities necessary to pass from 5.4.0 5.5.0 03/2003 19 RP-030062 778 Correction of the TDD LE capabilit	12/2002	18	RP-020762	733		Rel-5 ASN.1 Error correction	5.3.0	5.4.0
the 1.28Mcps TDD option. the 1.28Mcps TDD option. the 1.28Mcps TDD option. 122002 18 RP-020766 753 Clarification of the usage of HS-DSCH-RNTI 5.3.0 5.4.0 122002 18 RP-020744 756 Correction for the DL DPDCH transmission 5.3.0 5.4.0 122002 18 RP-020743 763 IAC-NS Window Size 5.3.0 5.4.0 122002 18 RP-020743 763 IAC-NS Worker definition for TDD 5.4.0 5.5.0 032003 19 RP-030067 776 IAC-PSC Step Size for TDD 5.4.0 5.5.0 032003 19 RP-030077 778 1 Carrection of TDD 5.4.0 5.5.0 032003 19 RP-030073 775 1 Carrection of TDD 5.4.0 5.5.0 032003 19 RP-030072 775 1 Carrection of the SICCH Quer of Set usage in case of multiple 5.4.0 5.5.0 032003 19 RP-030072 776 1 Carrection to the Intromation Exchange Initation proceed t	12/2002	18	RP-020753	738	2	Final Corrections from RNSAP Procedure Review	5.3.0	5.4.0
12/2002 18 RP-020766 75.3 Clarification for the inclusion of the DL Power Balancing Updated 5.3.0 5.4.0 12/2002 18 RP-020744 756 Correction for the DL DPDCH transmission 5.3.0 5.4.0 12/2002 18 RP-020743 763 1 DSCH-RNT1 in RADIO LINK SETUP FAILURE 5.3.0 5.4.0 0.3/2003 19 RP-03005 777 1 RC Power definition for TDD 5.4.0 5.5.0 0.3/2003 19 RP-030067 772 Clarification to DZ Power offset to TD 5.4.0 5.5.0 0.3/2003 19 RP-030067 773 1 Clarification of HS-SCCH power offset usage in case of multiple 5.4.0 5.5.0 0.3/2003 19 RP-030062 778 Correction of the TDD UE capabilities necessary to pass from 5.4.0 5.5.0 0.3/2003 19 RP-030080 781 Measumement for HS-SICH Outer Loop Power Control 5.4.0 5.5.0 0.3/2003 19 RP-030082 784 1 Correction for HDD LE capabilities nensAsar 5	12/2002	18	RP-020767	742	1	the 1.28Mcps TDD option.	5.3.0	5.4.0
Indicator IE Indicator IE 5.0 5.4.0 12/2002 18 RP-02074/766 Correction for the DL DPDCH transmission 5.3.0 5.4.0 12/2002 18 RP-02078/763 DSCH-RNT in RADIO LINK SETUP FAILURE 5.3.0 5.4.0 03/2003 19 RP-030068 767 Clarification to DL Power definition for TDD 5.4.0 5.5.0 03/2003 19 RP-030071768 2 Correction to DL Tre Power for TDD 5.4.0 5.5.0 03/2003 19 RP-030078 773 1 HS-PDSCH RNSAP Corrections for TDD 5.4.0 5.5.0 03/2003 19 RP-030078 773 1 HS-PDSCH RNSAP Corrections for TDD 5.4.0 5.5.0 03/2003 19 RP-0300802 778 1 Correction of Charanteed DL Rate 5.4.0 5.5.0 03/2003 19 RP-0300802 778 1 Correction of Charanteed DL Rate 5.4.0 5.5.0 03/2003 19 RP-030080 781 1 Measurement for HS-SICH Outer Loop Power Control 5.	12/2002	18			1	Clarfication of the usage of HS-DSCH-RNTI	5.3.0	5.4.0
12/2002 18 RP-402065 757 3 MAC-ns Window Size 5.3.0 5.4.0 03/2003 19 RP-403078 763 1 Decortation to DL Power definition for TDD 5.4.0 5.5.0 03/2003 19 RP-403077 768 2 Correction to DL Tre Power for TDD 5.4.0 5.5.0 03/2003 19 RP-4030072 770 1 The Specific Ministry Mode for TDD 5.4.0 5.5.0 03/2003 19 RP-4030078 7773 1 His-PDSCH NSAP Corrections for TDD 5.4.0 5.5.0 03/2003 19 RP-4030062 778 Correction of Course of SCH Naver offset usage in case of multiple 5.4.0 5.5.0 03/2003 19 RP-4030062 778 Correction of Course of TFCI Mapping for TDD 5.4.0 5.5.0 03/2003 19 RP-4030060 781 1 Measurement for HS-SICH Outer Loop Power Control 5.4.0 5.5.0 03/2003 19 RP-4030070 786 Correction for the Informatothor Ministry for TDD 5.4.0	12/2002	18	RP-020766	753			5.3.0	5.4.0
12/2002 16 RP-020743 763 1 DSCH-RNT in RADIO LINK SETUP FAILURE 5.30 5.40 5.50 03/2003 19 RP-030077 768 2 Correction to DL Pweer effortion for TDD 5.40 5.5.0 03/2003 19 RP-030077 776 1 TPC Step Size for TDD 5.40 5.5.0 03/2003 19 RP-030073 775 1 Clarification of MS-SCCH power offset usage in case of multiple 5.4.0 5.5.0 03/2003 19 RP-030062 778 1 Clarification of MS-SCCH power offset usage in case of multiple 5.4.0 5.5.0 03/2003 19 RP-030062 778 1 Correction of Outer capa Power Control 5.4.0 5.5.0 03/2003 19 RP-030067 784 1 Correction to Channelisation Code TFCI Mapping for TDD 5.4.0 5.5.0 03/2003 19 RP-030071 785 Lorection to Channelisation Code TFCI Mapping for TDD 5.4.0 5.5.0 03/2003 19 RP-030071 786 Cor	12/2002	18	RP-020744	756		Correction for the DL DPDCH transmission	5.3.0	5.4.0
03/2003 19 RP-030068 767 Correction to DL Power definition for TDD 5.4.0 5.5.0 03/2003 19 RP-030077 768 2. Correction to DL Tx Power for TDD 5.4.0 5.5.0 03/2003 19 RP-030067 773 1 ICarification of ST Interleaving Mode for TDD 5.4.0 5.5.0 03/2003 19 RP-030067 773 1 ICarification of HSC Power offset usage in case of multiple 5.4.0 5.5.0 03/2003 19 RP-030062 778 Correction of the TDD UE capabilities necessary to pass from 5.4.0 5.5.0 03/2003 19 RP-030062 781 1 Correction to the DD UE capabilities necessary to pass from 5.4.0 5.5.0 03/2003 19 RP-030062 781 1 Corrections to Channelisation Code TFCI Mapping for TDD 5.4.0 5.5.0 03/2003 19 RP-030082 784 1 Correction to CMetri NISAP 5.4.0 5.5.0 03/2003 19 RP-030087 786 1 Unorretainty Rilignee with	12/2002	18	RP-020855	757	3	MAC-hs Window Size	5.3.0	5.4.0
93/2003 19 RP-30077 768 2 Correction to DL Tx Power for TDD 5.40 5.5.0 03/2003 19 RP-300069 772 1 HTs C step Size for TDD 5.40 5.5.0 03/2003 19 RP-300078 773 1 HS-PDSCH RNSAP Corrections for TDD 5.4.0 5.5.0 03/2003 19 RP-300062 778 Correction of Guaranteed DL Rate 5.4.0 5.5.0 03/2003 19 RP-300062 778 Correction of the TDD UE capabilities necessary to pass from 5.4.0 5.5.0 03/2003 19 RP-300080 781 1 Correction for Channelisation Code TFCI Mapping for TDD 5.4.0 5.5.0 03/2003 19 RP-30007 786 Correction for Holmation Exchange Initiation procedure 5.4.0 5.5.0 03/2003 19 RP-30007 786 Correction for Holmation Exchange Initiation procedure 5.4.0 5.5.0 03/2003 19 RP-30007 796 Alignment of 'Uncertainty Ellipse' with ReC 5.4.0 5.5.0	12/2002	18	RP-020743	763	1	DSCH-RNTI in RADIO LINK SETUP FAILURE	5.3.0	5.4.0
03/2003 19 RP-030072 770 1 TPC Step Size for TDD 5.4.0 5.5.0 03/2003 19 RP-030078 773 1 HS-PDSCH RNSAP Corrections for TDD 5.4.0 5.5.0 03/2003 19 RP-030073 775 1 Clarification of RNS-SCCH power offset usage in case of multiple 5.4.0 5.5.0 03/2003 19 RP-030062 778 1 Correction of the TDD UE capabilities necessary to pass from 5.4.0 5.5.0 03/2003 19 RP-030062 781 1 Correction of the TDD UE capabilities necessary to pass from 5.4.0 5.5.0 03/2003 19 RP-030062 781 1 Correction for the Information Exchange Initiation procedure 5.4.0 5.5.0 03/2003 19 RP-030071 782 Midamble Configuration for Midamble Shift antion procedure 5.4.0 5.5.0 03/2003 19 RP-030067 786 1 11 signaling of Midamble Shift and Busst type for SPL in STD 5.4.0 5.5.0 03/2003 19 RP-030067	03/2003	19	RP-030068	767		Clarification to DL Power definition for TDD	5.4.0	5.5.0
032003 19 RP-030078 773 1 Clarification to 2" Interfeaving Mode for TDD 5.4.0 5.5.0 032003 19 RP-030078 775 1 Correction of HS-SCCH power offset usage in case of multiple 5.4.0 5.5.0 032003 19 RP-030062 778 Correction of Guaranteed DL Rate 5.4.0 5.5.0 032003 19 RP-030062 778 1 Correction of the TDD UE capabilities necessary to pass from 5.4.0 5.5.0 032003 19 RP-030082 784 1 Correction to Channelisation Code TECI Mapping for TDD 5.4.0 5.5.0 032003 19 RP-030071 776 Correction to Channelisation Code TECI Mapping for TDD 5.4.0 5.5.0 032003 19 RP-030071 776 Alignment of Uncertainty Ellipse' with RNSAP 5.4.0 5.5.0 032003 19 RP-030087 784 Alignment of Uncertainty Ellipse' with RC 5.4.0 5.5.0 032003 19 RP-030088 809 Correction to CAA Additional Shapes 5.4.0	03/2003	19	RP-030077	768	2	Correction to DL Tx Power for TDD	5.4.0	5.5.0
03/2003 19 RP-030078 773 1 HS-POSCH RNSAP Corrections for TDD 5.4.0 5.5.0 03/2003 19 RP-030062 776 1 Clarification of HS-SCCH power offset usage in case of multiple 5.4.0 5.5.0 03/2003 19 RP-030062 778 1 Correction of Guaranteed DL Rate 5.4.0 5.5.0 03/2003 19 RP-030062 778 1 Correction of the TDD UE capabilities necessary to pass from 5.4.0 5.5.0 03/2003 19 RP-030071 776 Correction the Information Exchange Initiation procedure 5.4.0 5.5.0 03/2003 19 RP-030071 781 1 T1 signalling for HSDPA 5.4.0 5.5.0 03/2003 19 RP-030071 782 Midamble Configuration for Midamble Shift LCR 5.4.0 5.5.0 03/2003 19 RP-030068 788 L Lipsim Timing Advance Control Parameters in LCR TDD 5.4.0 5.5.0 03/2003 19 RP-030068 803 Correction on CGA Additional Shapes	03/2003	19			1		5.4.0	5.5.0
03/2003 19 RP-030073 75 1 Clarification of HS-SCCH power offset usage in case of multiple 6.4.0 5.5.0 03/2003 19 RP-030062 780 Correction of Guaranteed DL Rate 5.4.0 5.5.0 03/2003 19 RP-030062 780 1 Correction of Guaranteed DL Rate 5.4.0 5.5.0 03/2003 19 RP-030082 781 1 Measurement for HS-ICH Outer Loop Power Control 5.4.0 5.5.0 03/2003 19 RP-030071 786 Corrections for the Information Code TFCI Mapping for TDD 5.4.0 5.5.0 03/2003 19 RP-030071 786 Support of Cell Individual Offset in RNSAP 5.4.0 5.5.0 03/2003 19 RP-030087 796 Alignment of Uncertainty Ellipse' with RRC 5.4.0 5.5.0 03/2003 19 RP-030088 802 Correction an CGA Additional Shapes 5.4.0 5.5.0 03/2003 19 RP-030088 802 Correction on CGA Additional Shapes 5.4.0 5.5.0 5.6.0	03/2003	19	RP-030069	772		Clarification to 2 nd Interleaving Mode for TDD	5.4.0	5.5.0
03/2003 19 RP-030073 75 1 Clarification of HS-SCCH power offset usage in case of multiple 6.4.0 5.5.0 03/2003 19 RP-030062 780 Correction of Guaranteed DL Rate 5.4.0 5.5.0 03/2003 19 RP-030062 780 1 Correction of Guaranteed DL Rate 5.4.0 5.5.0 03/2003 19 RP-030082 781 1 Measurement for HS-ICH Outer Loop Power Control 5.4.0 5.5.0 03/2003 19 RP-030071 786 Corrections for the Information Code TFCI Mapping for TDD 5.4.0 5.5.0 03/2003 19 RP-030071 786 Support of Cell Individual Offset in RNSAP 5.4.0 5.5.0 03/2003 19 RP-030087 796 Alignment of Uncertainty Ellipse' with RRC 5.4.0 5.5.0 03/2003 19 RP-030088 802 Correction an CGA Additional Shapes 5.4.0 5.5.0 03/2003 19 RP-030088 802 Correction on CGA Additional Shapes 5.4.0 5.5.0 5.6.0	03/2003	19	RP-030078	773	1	HS-PDSCH RNSAP Corrections for TDD	5.4.0	5.5.0
03/2003 19 RP-030062 780 1 Correction of the TDD UE capabilities necessary to pass from 5.4.0 5.5.0 03/2003 19 RP-030080 781 1 Measurement for HS-SICH Outer Loop Power Control 5.4.0 5.5.0 03/2003 19 RP-030082 784 1 Correction for the Information Exchange Initiation procedure 5.4.0 5.5.0 03/2003 19 RP-030071 786 Correction for the Information Exchange Initiation procedure 5.4.0 5.5.0 03/2003 19 RP-030071 792 Midamble Configuration for Midamble Shift LCR 5.4.0 5.5.0 03/2003 19 RP-030067 796 Alignment of Uncertainty Elipse' with RCC 5.4.0 5.5.0 03/2003 19 RP-030068 789 2 UpInk Timing Advance Control Parameters in LCR TDD 5.4.0 5.5.0 03/2003 19 RP-030058 890 Corrections to DCH Combining in RL SETUP and RL ADDITION 5.4.0 5.5.0 5.6.0 03/2003 19 RP-030392 816 HSD	03/2003	19			1	Clarification of HS-SCCH power offset usage in case of multiple		
03/2003 19 RP-030062 780 1 Correction of the TDD UE capabilities necessary to pass from 5.4.0 5.5.0 03/2003 19 RP-030082 781 1 Measurement for HS-SICH Outer Loop Power Control 5.4.0 5.5.0 03/2003 19 RP-030077 786 Correction to the Information Exchange Initiation procedure 5.4.0 5.5.0 03/2003 19 RP-030077 786 Correction of the Information Exchange Initiation procedure 5.4.0 5.5.0 03/2003 19 RP-030077 786 Alignment of Uncertainty Ellipse' with RRC 5.4.0 5.5.0 03/2003 19 RP-030056 786 2 Uplink Tming Advance Control Parameters in LCR TDD 5.4.0 5.5.0 03/2003 19 RP-030056 786 Corrections to DCH Combining in RL SETUP and RL ADDITION 5.4.0 5.5.0 03/2003 19 RP-030058 890 Correction Stop Advance 5.4.0 5.5.0 5.6.0 03/2003 19 RP-030358 890 Correction FISDPA parameters to RAN2 and RAN	03/2003	19	RP-030062	778		Correction of Guaranteed DL Rate	5.4.0	5.5.0
03/2003 19 RP-030082 784 1 Corrections to Channelisation Code TFCI Mapping for TDD 5.4.0 5.5.0 03/2003 19 RP-030070 786 Correction for the Information Exchange Initiation procedure 5.4.0 5.5.0 03/2003 19 RP-030074 7787 1 T signaling for HSDPA 5.4.0 5.5.0 03/2003 19 RP-030071 792 Midamble Configuration for Midamble Shift LCR 5.4.0 5.5.0 03/2003 19 RP-030067 796 Alignment of 'Uncertainty Elipse' with RRC 5.4.0 5.5.0 03/2003 19 RP-030119 800 1 Signaling of Midamie Shift 20 5.4.0 5.5.0 03/2003 19 RP-030058 803 Corrections to DCH Combining in RL SETUP and RL ADDTIION 5.4.0 5.5.0 03/2003 19 RP-030076 810 2 Guaranteed Bit Rate for HSDPA 5.4.0 5.5.0 5.6.0 03/2003 20 RP-030332 816 HSDPA Ageneral Corrections 5.4.0 5.5.0	03/2003	19	RP-030062	780	1		5.4.0	
03/2003 19 RP-030082 774 1 Corrections to Channelisation Code TFCI Mapping for TDD 5.4.0 5.5.0 03/2003 19 RP-030070 786 Correction for the Information Exchange Initiation procedure 5.4.0 5.5.0 03/2003 19 RP-030171 72 I T signaling for HSDPA 5.4.0 5.5.0 03/2003 19 RP-030071 726 Midamble Configuration for Midamble Shift LCR 5.4.0 5.5.0 03/2003 19 RP-030061 796 Alignment of 'Uncertainty Elipse' with RRC 5.4.0 5.5.0 03/2003 19 RP-030068 803 Corrections to DCH Combining in RL SETUP and RL ADDTION 5.4.0 5.5.0 03/2003 19 RP-030076 803 Corrections to DCH Combining in RL SETUP and RL ADDTION 5.4.0 5.5.0 03/2003 19 RP-030328 816 HSDPA grameters to RAN2 and RAN 1. 5.5.0 5.6.0 06/2003 20 RP-030338 816 HSDPA Grameters to RAN2 and RAN 1. 5.5.0 5.6.0 5.6.0 5.6.0	03/2003	19	RP-030080	781	1	Measurement for HS-SICH Outer Loop Power Control	5.4.0	5.5.0
03/2003 19 RP-030074 787 1 T1 signalling for HSDPA 5.4.0 5.5.0 03/2003 19 RP-030071 790 5 Support of Cell Individual Offset in RNSAP 5.4.0 5.5.0 03/2003 19 RP-030067 796 Alignment of 'Uncertainty Ellipse' with RRC 5.4.0 5.5.0 03/2003 19 RP-030061 82 Uplink Timing Advance Control Parameters in LCR TDD 5.4.0 5.5.0 03/2003 19 RP-030058 809 Corrections to DCH Combining In RL SETUP and RL ADDITION 5.4.0 5.5.0 03/2003 19 RP-030058 809 Correction on CGA Additional Shapes 5.4.0 5.5.0 03/2003 19 RP-030328 810 2 Guaranteed Bit Rate for HSDPA 5.4.0 5.5.0 5.6.0 06/2003 20 RP-030332 816 HSDPA General Correction for HSDPA 5.5.0 5.6.0 5.6.0 5.6.0 5.6.0 5.6.0 5.6.0 5.6.0 5.6.0 5.6.0 5.6.0 5.6.0 5.6.0	03/2003	19	RP-030082	784	1		5.4.0	5.5.0
03/2003 19 RP-030074 787 1 11 signalling for HSDPA 5.40 5.50 03/2003 19 RP-030067 796 Alignment of Uncertainty Ellipse' with RRC 5.40 5.50 03/2003 19 RP-030068 803 Corrections to DCH Combining in RL SETUP and RL ADDITION 5.40 5.50 03/2003 19 RP-030068 803 Correction on CGA Additional Shapes 5.40 5.50 03/2003 19 RP-030032 816 HSDPA General Corrections SAU 5.50 5.60 03/2003 20 RP-030332 816 HSDPA General Corrections SAU 5.50 5.60 5.60 5.60 5.60 5.60 5.60 5.60 5.60 5.60 5.60 5.60 5.60 5.60<	03/2003	19	RP-030070	786		Correction for the Information Exchange Initiation procedure	5.4.0	5.5.0
03/2003 19 RP-030183 790 5 Support of Cell Individual Offset in RNSAP 5.4.0 5.5.0 03/2003 19 RP-030067 792 Midamble Configuration for Midamble Shift LCR 5.4.0 5.5.0 03/2003 19 RP-030067 796 Alignment of 'Uncertainty Ellipse' with RRC 5.4.0 5.5.0 03/2003 19 RP-030068 798 2 Uplink Timing Advance Control Parameters in LCR TDD 5.4.0 5.5.0 03/2003 19 RP-030068 803 Corrections to DCH Combining in RL SETUP and RL ADDITION 5.4.0 5.5.0 03/2003 19 RP-030076 810 2 Guaranteed Bit Rate for HSDPA 5.4.0 5.5.0 03/2003 19 RP-030338 816 Higment of TDD HSDPA parameters to RAN2 and RAN 1. 5.5.0 5.6.0 06/2003 20 RP-030338 812 TDD Channelisation Code LCR correction for HSDPA 5.5.0 5.6.0 06/2003 20 RP-030334 821 TDD Channelisation Code LCR correction for HSDPA 5.5.0 5.6.0	03/2003	19	RP-030074	787	1		5.4.0	5.5.0
03/2003 19 RP-030067 766 Alignment of 'Uncertainty Ellipse' with RRC 5.4.0 5.5.0 03/2003 19 RP-030058 788 2 Uplink Timing Advance Control Parameters in LCR TDD 5.4.0 5.5.0 03/2003 19 RP-030068 803 Corrections to DCH Combining in RL SETUP and RL ADDITION 5.4.0 5.5.0 03/2003 19 RP-030068 800 Corrections to DCH Combining in RL SETUP and RL ADDITION 5.4.0 5.5.0 03/2003 19 RP-030076 810 2 Guaranteed Bit Rate for HSDPA 5.5.0 5.6.0 5.5.0 5.6.0	03/2003	19	RP-030183	790	5		5.4.0	5.5.0
03/2003 19 RP-030058 788 2 Uplink Timing Advance Control Parameters in LCR TDD 5.4.0 5.5.0 03/2003 19 RP-0300168 103 Corrections to DCH Combining IRL SETUP and RL ADDITION 5.4.0 5.5.0 03/2003 19 RP-030058 R09 Corrections to DCH Combining IRL SETUP and RL ADDITION 5.4.0 5.5.0 03/2003 19 RP-030076 810 2 Guaranteed Bit Rate for HSDPA 5.4.0 5.5.0 5.6.0 03/2003 20 RP-030338 816 HSDPA General Corrections 5.5.0 5.6.0 5.6.0 06/2003 20 RP-030334 821 TDD Channelisation Code LCR correction for HSDPA 5.5.0 5.6.0 06/2003 20 RP-030319 822 Correction of the figure of the Information Exchange Failure 5.5.0 5.6.0 06/2003 20 RP-030324 824 1 Alignment of tables in Information Exchange Initiation procedure 5.5.0 5.6.0 06/2003 20 RP-030336 835 Correction to HARQ Memory Partiti	03/2003	19	RP-030071	792			5.4.0	5.5.0
03/2003 19 RP-030119 800 1 Signalling of Midamble Shift and Burst type for HS-PDSCH in TDD 5.4.0 5.5.0 03/2003 19 RP-030068 803 Corrections to DCH Combining in RL SETUP and RL ADDITION 5.4.0 5.5.0 03/2003 19 RP-030058 800 Correction on CGA Additional Shapes 5.4.0 5.5.0 03/2003 19 RP-030038 815 Alignment of TDD HSDPA parameters to RAN2 and RAN 1. 5.5.0 5.6.0 06/2003 20 RP-030338 816 HSDPA General Corrections 5.5.0 5.6.0 06/2003 20 RP-030334 821 TDD Channelisation Code LCR correction for HSDPA 5.5.0 5.6.0 06/2003 20 RP-030348 824 1 DD channelisation Code LCR correction for HSDPA 5.5.0 5.6.0 06/2003 20 RP-030349 824 1 Alignment of the Requested Data Value Information Echange Failure 5.5.0 5.6.0 06/2003 20 RP-030379 837 2 Clarification for the Anduino the thermore aninecore fo	03/2003	19	RP-030067	796		Alignment of 'Uncertainty Ellipse' with RRC	5.4.0	5.5.0
03/2003 19 RP-030066 803 Corrections to DCH Combining in RL SETUP and RL ADDITION 5.4.0 5.5.0 03/2003 19 RP-030076 810 2 Guaranteed Bit Rate for HSDPA 5.4.0 5.5.0 03/2003 19 RP-030076 810 2 Guaranteed Bit Rate for HSDPA 5.4.0 5.5.0 06/2003 20 RP-030338 816 HSDPA General Corrections 5.5.0 5.6.0 06/2003 20 RP-030338 820 3 Group reset 5.5.0 5.6.0	03/2003	19	RP-030058	798	2	Uplink Timing Advance Control Parameters in LCR TDD	5.4.0	5.5.0
03/2003 19 RP-030058 809 Correction on CGA Additional Shapes 5.4.0 5.5.0 03/2003 19 RP-030078 810 2 Guaranteed Bit Rate for HSDPA 5.5.0 5.6.0 06/2003 20 RP-030332 815 A lignment of TDD HSDPA parameters to RAN2 and RAN 1. 5.5.0 5.6.0 06/2003 20 RP-030338 816 HSDPA General Corrections 5.5.0 5.6.0 06/2003 20 RP-030338 821 TDD Channelisation Code LCR correction for HSDPA 5.5.0 5.6.0 06/2003 20 RP-030348 821 TDD Channelisation Code LCR correction for HSDPA 5.5.0 5.6.0 06/2003 20 RP-030324 824 1 Alignment of the Requested Data Value Information IE description 5.5.0 5.6.0 06/2003 20 RP-030328 822 L HS-SCCH Change Indicator 5.5.0 5.6.0 5.6.0 5.6.0 5.6.0 5.6.0 5.6.0 5.6.0 5.6.0 5.6.0 5.6.0 5.6.0 5.6.0 <t< td=""><td>03/2003</td><td>19</td><td>RP-030119</td><td>800</td><td>1</td><td>Signalling of Midamble Shift and Burst type for HS-PDSCH in TDD</td><td>5.4.0</td><td>5.5.0</td></t<>	03/2003	19	RP-030119	800	1	Signalling of Midamble Shift and Burst type for HS-PDSCH in TDD	5.4.0	5.5.0
03/2003 19 RP-030076 810 2 Guaranteed Bit Rate for HSDPA 5.4.0 5.5.0 06/2003 20 RP-030332 815 Alignment of TDD HSDPA parameters to RAN2 and RAN 1. 5.5.0 5.6.0 06/2003 20 RP-030338 816 HSDPA General Corrections 5.5.0 5.6.0 06/2003 20 RP-030334 821 TDD Channelisation Code LCR correction for HSDPA 5.5.0 5.6.0 06/2003 20 RP-030319 822 Correction of the figure of the Information Exchange Failure 5.5.0 5.6.0 06/2003 20 RP-030325 826 GPS trigger condition 5.5.0 5.6.0 06/2003 20 RP-030321 827 Alignment of tables in Information Exchange Initiation procedure description 5.5.0 5.6.0 06/2003 20 RP-030337 836 Correction to HARQ Memory Partitioning 5.5.0 5.6.0 06/2003 20 RP-030328 832 Caresource handling of HS-DSCH Guaranteed Bit Rate 5.5.0 5.6.0 06/2003	03/2003	19	RP-030066	803		Corrections to DCH Combining in RL SETUP and RL ADDITION	5.4.0	5.5.0
06/2003 20 RP-030332 815 Alignment of TDD HSDPA parameters to RAN2 and RAN 1. 5.5.0 5.6.0 06/2003 20 RP-030333 816 HSDPA General Corrections 5.5.0 5.6.0 06/2003 20 RP-030334 821 TDD Channelisation Code LCR correction for HSDPA 5.5.0 5.6.0 06/2003 20 RP-030348 821 TDD Channelisation Code LCR correction for HSDPA 5.5.0 5.6.0 06/2003 20 RP-030324 824 1 Alignment of the figure of the Information Exchange Failure 5.5.0 5.6.0 06/2003 20 RP-030324 824 1 Alignment of tables in Information Exchange Initiation procedure 6.5.0 5.6.0 06/2003 20 RP-030329 832 2 HS-SCCH Change Indicator 5.5.0 5.6.0 06/2003 20 RP-030337 836 Correction to HARQ Memory Partitioning 5.5.0 5.6.0 06/2003 20 RP-030328 82 Correction for the value range of 'CQI Feedback cycle, k' 5.5.0 5.6.0	03/2003	19	RP-030058	809		Correction on CGA Additional Shapes	5.4.0	5.5.0
06/2003 20 RP-030333 816 HSDPA General Corrections 5.5.0 5.6.0 06/2003 20 RP-030334 820 3 Group reset 5.5.0 5.6.0 06/2003 20 RP-030334 821 TDD Channelisation Code LCR correction for HSDPA 5.5.0 5.6.0 06/2003 20 RP-030324 824 1 Alignment of the figure of the Information Exchange Failure procedure 5.5.0 5.6.0 06/2003 20 RP-030325 826 GPS trigger condition 5.5.0 5.6.0 06/2003 20 RP-030329 827 Alignment of tables in Information Exchange Initiation procedure description 5.5.0 5.6.0 06/2003 20 RP-030336 835 Correction to HARQ Memory Partitioning 5.5.0 5.6.0 06/2003 20 RP-030378 836 Correction for the value range of 'CQI Fedback cycle, k' 5.5.0 5.6.0 06/2003 20 RP-030328 832 Resource handling of HS-DSCH Guaranteed Bit Rate 5.5.0 5.6.0 06/2003 </td <td>03/2003</td> <td>19</td> <td>RP-030076</td> <td>810</td> <td>2</td> <td></td> <td>5.4.0</td> <td>5.5.0</td>	03/2003	19	RP-030076	810	2		5.4.0	5.5.0
06/2003 20 RP-030358 820 3 Group reset 5.5.0 5.6.0 06/2003 20 RP-030334 821 TDD Channelisation Code LCR correction for HSDPA 5.5.0 5.6.0 06/2003 20 RP-030319 822 Correction of the figure of the Information Exchange Failure 5.5.0 5.6.0 06/2003 20 RP-030324 824 1 Alignment of the Requested Data Value Information IE description 5.5.0 5.6.0 06/2003 20 RP-030325 826 GPS trigger condition 5.5.0 5.6.0 06/2003 20 RP-030329 832 2 HS-SCCH Change Indicator 5.5.0 5.6.0 06/2003 20 RP-030335 835 Correction to HARQ Memory Partitioning 5.5.0 5.6.0 06/2003 20 RP-030338 2 Clarification for the value range of 'CQI Feedback cycle, k' 5.5.0 5.6.0 06/2003 20 RP-030328 838 2 Resource handling of HS-DSCH Guaranteed Bit Rate 5.5.0 5.6.0	06/2003	20	RP-030332	815		Alignment of TDD HSDPA parameters to RAN2 and RAN 1.	5.5.0	5.6.0
06/2003 20 RP-030334 821 TDD Channelisation Code LCR correction for HSDPA 5.5.0 5.6.0 06/2003 20 RP-030319 822 Correction of the figure of the Information Exchange Failure 5.5.0 5.6.0 06/2003 20 RP-030324 824 1 Alignment of the Requested Data Value Information IE description 5.5.0 5.6.0 06/2003 20 RP-030325 826 GPS trigger condition 5.5.0 5.6.0 06/2003 20 RP-030329 827 Alignment of tables in Information Exchange Initiation procedure description 5.5.0 5.6.0 06/2003 20 RP-030337 835 Correction to HARQ Memory Partitioning 5.5.0 5.6.0 06/2003 20 RP-030337 836 Correction for the value range of 'CQI Feedback cycle, k' 5.5.0 5.6.0 06/2003 20 RP-030328 838 2 Resource handling of HS-DSCH Guaranteed Bit Rate 5.5.0 5.6.0 06/2003 20 RP-030326 842 Correction of Tailurue message used for logical errors	06/2003	20	RP-030333	816		HSDPA General Corrections	5.5.0	5.6.0
06/2003 20 RP-030319 822 Correction of the figure of the Information Exchange Failure procedure 5.5.0 5.6.0 06/2003 20 RP-030324 824 1 Alignment of the Requested Data Value Information IE description 5.5.0 5.6.0 06/2003 20 RP-030326 826 GPS trigger condition 5.5.0 5.6.0 06/2003 20 RP-030319 827 Alignment of tables in Information Exchange Initiation procedure description 5.5.0 5.6.0 06/2003 20 RP-030329 832 2 HS-SCCH Change Indicator 5.5.0 5.6.0 06/2003 20 RP-030378 836 Correction for the value range of 'CQI Feedback cycle, k' 5.5.0 5.6.0 06/2003 20 RP-030328 838 2 Resource handling of HS-DSCH Guaranteed Bit Rate 5.5.0 5.6.0 06/2003 20 RP-030326 842 Correction of Failure message used for logical errors 5.5.0 5.6.0 5.7.0 06/2003 21 RP-030451 843 2 Discard ti	06/2003	20	RP-030358	820	3	Group reset	5.5.0	
op/2003 procedure procedure procedure 06/2003 20 RP-030324 824 1 Alignment of the Requested Data Value Information IE description 5.5.0 5.6.0 06/2003 20 RP-030325 826 GPS trigger condition 5.5.0 5.6.0 06/2003 20 RP-030319 827 Alignment of tables in Information Exchange Initiation procedure 5.5.0 5.6.0 06/2003 20 RP-030329 832 2 HS-SCCH Change Indicator 5.5.0 5.6.0 06/2003 20 RP-030337 836 Correction for the value range of 'CQI Feedback cycle, k' 5.5.0 5.6.0 06/2003 20 RP-030328 838 2 Resource handling of the HS-DSCH 5.5.0 5.6.0 06/2003 20 RP-030326 842 Correction of Failure message used for logical errors 5.5.0 5.6.0 06/2003 21 RP-030451 843 2 Discard timer signalling Support 5.6.0 5.7.0 09/2003 21 RP-030449							5.5.0	
06/2003 20 RP-030325 826 GPS trigger condition 5.5.0 5.6.0 06/2003 20 RP-030319 827 Alignment of tables in Information Exchange Initiation procedure description 5.5.0 5.6.0 06/2003 20 RP-030329 832 2 HS-SCCH Change Indicator 5.5.0 5.6.0 06/2003 20 RP-030335 835 Correction to HARQ Memory Partitioning 5.5.0 5.6.0 06/2003 20 RP-030378 836 Correction for the value range of 'CQI Feedback cycle, k' 5.5.0 5.6.0 06/2003 20 RP-030279 837 2 Clarification for the handling of the HS-DSCH 0.5.0 5.6.0 06/2003 20 RP-030326 842 Correction of Failure message used for logical errors 5.5.0 5.6.0 09/2003 21 RP-030451 843 2 Discard timer signalling Support 5.6.0 5.7.0 09/2003 21 RP-030443 852 Corrections to Tx Diversity 5.6.0 5.7.0 09/2003 </td <td>06/2003</td> <td>20</td> <td>RP-030319</td> <td>822</td> <td></td> <td></td> <td>5.5.0</td> <td>5.6.0</td>	06/2003	20	RP-030319	822			5.5.0	5.6.0
06/2003 20 RP-030319 827 Alignment of tables in Information Exchange Initiation procedure description 5.5.0 5.6.0 06/2003 20 RP-030329 832 2 HS-SCCH Change Indicator 5.5.0 5.6.0 06/2003 20 RP-030337 836 Correction to HARQ Memory Partitioning 5.5.0 5.6.0 06/2003 20 RP-03037 836 Correction for the value range of 'CQI Feedback cycle, k' 5.5.0 5.6.0 06/2003 20 RP-030279 837 2 Clarification for the handling of the HS-DSCH 5.5.0 5.6.0 06/2003 20 RP-03028 838 2 Resource handling of HS-DSCH Guaranteed Bit Rate 5.5.0 5.6.0 06/2003 20 RP-030451 843 2 Discard timer signalling for HSDPA 5.6.0 5.7.0 09/2003 21 RP-030449 847 2 HS-DSCH Priority Queue to Modify 5.6.0 5.7.0 09/2003 21 RP-030440 853 1 Corrections to Tx Diversity 5.6.0	06/2003	20	RP-030324	824	1	Alignment of the Requested Data Value Information IE description	5.5.0	5.6.0
06/2003 20 RP-030319 827 Alignment of tables in Information Exchange Initiation procedure description 5.5.0 5.6.0 06/2003 20 RP-030329 832 2 HS-SCCH Change Indicator 5.5.0 5.6.0 06/2003 20 RP-030337 835 Correction to HARQ Memory Partitioning 5.5.0 5.6.0 06/2003 20 RP-030337 836 Correction for the value range of 'CQI Feedback cycle, k' 5.5.0 5.6.0 06/2003 20 RP-030328 838 2 Resource handling of the HS-DSCH 5.5.0 5.6.0 06/2003 20 RP-03028 842 Correction of Failure message used for logical errors 5.5.0 5.6.0 06/2003 21 RP-030451 843 2 Discard timer signalling for HSDPA 5.6.0 5.7.0 09/2003 21 RP-030449 847 2 HS-DSCH Priority Queue to Modify 5.6.0 5.7.0 09/2003 21 RP-030448 847 Corrections to Tx Diversity 5.6.0 5.7.0		20						
06/2003 20 RP-030335 835 Correction to HARQ Memory Partitioning 5.5.0 5.6.0 06/2003 20 RP-030337 836 Correction for the value range of 'CQI Feedback cycle, k' 5.5.0 5.6.0 06/2003 20 RP-030279 837 2 Clarification for the handling of the HS-DSCH 5.5.0 5.6.0 06/2003 20 RP-030326 838 2 Resource handling of HS-DSCH Guaranteed Bit Rate 5.5.0 5.6.0 06/2003 20 RP-030451 843 2 Discard timer signalling for HSDPA 5.6.0 5.7.0 09/2003 21 RP-030452 844 1 Phase Reference Signalling Support 5.6.0 5.7.0 09/2003 21 RP-030449 847 2 HS-DSCH Priority Queue to Modify 5.6.0 5.7.0 09/2003 21 RP-030448 852 Corrections to Tx Diversity 5.6.0 5.7.0 09/2003 21 RP-030440 853 1 Corrections of the Measurement Increase/Decrease Threshold IE 5.6.0	06/2003	20	RP-030319	827			5.5.0	5.6.0
06/2003 20 RP-030337 836 Correction for the value range of 'CQI Feedback cycle, k' 5.5.0 5.6.0 06/2003 20 RP-030279 837 2 Clarification for the handling of the HS-DSCH 5.5.0 5.6.0 06/2003 20 RP-030328 838 2 Resource handling of HS-DSCH Guaranteed Bit Rate 5.5.0 5.6.0 06/2003 20 RP-030326 842 Correction of Failure message used for logical errors 5.5.0 5.6.0 09/2003 21 RP-030451 843 2 Discard timer signalling for HSDPA 5.6.0 5.7.0 09/2003 21 RP-030452 844 1 Phase Reference Signalling Support 5.6.0 5.7.0 09/2003 21 RP-030449 847 2 HS-DSCH Priority Queue to Modify 5.6.0 5.7.0 09/2003 21 RP-030443 852 Corrections to Tx Diversity 5.6.0 5.7.0 09/2003 21 RP-030444 853 1 Corrections to Tx Diversity 5.6.0 5.7.0	06/2003	20	RP-030329	832	2	HS-SCCH Change Indicator	5.5.0	5.6.0
06/2003 20 RP-030279 837 2 Clarification for the handling of the HS-DSCH 5.5.0 5.6.0 06/2003 20 RP-030328 838 2 Resource handling of HS-DSCH Guaranteed Bit Rate 5.5.0 5.6.0 06/2003 20 RP-030326 842 Correction of Failure message used for logical errors 5.5.0 5.6.0 09/2003 21 RP-030451 843 2 Discard timer signalling for HSDPA 5.6.0 5.7.0 09/2003 21 RP-030452 844 1 Phase Reference Signalling Support 5.6.0 5.7.0 09/2003 21 RP-030449 847 2 HS-DSCH Priority Queue to Modify 5.6.0 5.7.0 09/2003 21 RP-030443 852 Corrections to Tx Diversity 5.6.0 5.7.0 09/2003 21 RP-030444 856 'On Modification' and 'Periodic' reporting alignment for Information Exchange procedures 5.6.0 5.7.0 09/2003 21 RP-030444 856 Corrections on Uplink Signalling Transfer 5.6.0 </td <td>06/2003</td> <td>20</td> <td>RP-030335</td> <td>835</td> <td></td> <td></td> <td>5.5.0</td> <td>5.6.0</td>	06/2003	20	RP-030335	835			5.5.0	5.6.0
06/2003 20 RP-030328 838 2 Resource handling of HS-DSCH Guaranteed Bit Rate 5.5.0 5.6.0 06/2003 20 RP-030326 842 Correction of Failure message used for logical errors 5.5.0 5.6.0 09/2003 21 RP-030451 843 2 Discard timer signalling for HSDPA 5.6.0 5.7.0 09/2003 21 RP-030452 844 1 Phase Reference Signalling Support 5.6.0 5.7.0 09/2003 21 RP-030449 847 2 HS-DSCH Priority Queue to Modify 5.6.0 5.7.0 09/2003 21 RP-030448 847 2 HS-DSCH Priority Queue to Modify 5.6.0 5.7.0 09/2003 21 RP-030443 852 Corrections to Tx Diversity 5.6.0 5.7.0 09/2003 21 RP-030440 853 1 Correction of the Measurement Increase/Decrease Threshold IE 5.6.0 5.7.0 09/2003 21 RP-030444 856 'On Modification' and 'Periodic' reporting alignment for Information f.6.0	06/2003		RP-030337	836		Correction for the value range of 'CQI Feedback cycle, k'	5.5.0	
06/2003 20 RP-030328 838 2 Resource handling of HS-DSCH Guaranteed Bit Rate 5.5.0 5.6.0 06/2003 20 RP-030326 842 Correction of Failure message used for logical errors 5.5.0 5.6.0 09/2003 21 RP-030451 843 2 Discard timer signalling for HSDPA 5.6.0 5.7.0 09/2003 21 RP-030452 844 1 Phase Reference Signalling Support 5.6.0 5.7.0 09/2003 21 RP-030458 847 2 HS-DSCH Priority Queue to Modify 5.6.0 5.7.0 09/2003 21 RP-030448 847 2 HS-DSCH Priority Queue to Modify 5.6.0 5.7.0 09/2003 21 RP-030443 852 Corrections to Tx Diversity 5.6.0 5.7.0 09/2003 21 RP-030440 853 1 Correction of the Measurement Increase/Decrease Threshold IE 5.6.0 5.7.0 09/2003 21 RP-030444 856 'On Modification' and 'Periodic' reporting alignment for Information fexchage procedures	06/2003						5.5.0	5.6.0
06/2003 20 RP-030326 842 Correction of Failure message used for logical errors 5.5.0 5.6.0 09/2003 21 RP-030451 843 2 Discard timer signalling for HSDPA 5.6.0 5.7.0 09/2003 21 RP-030452 844 1 Phase Reference Signalling Support 5.6.0 5.7.0 09/2003 21 RP-030449 847 2 HS-DSCH Priority Queue to Modify 5.6.0 5.7.0 09/2003 21 RP-030536 848 2 MAC-hs Reordering Buffer Size 5.6.0 5.7.0 09/2003 21 RP-030443 852 Corrections to Tx Diversity 5.6.0 5.7.0 09/2003 21 RP-030444 853 1 Correction of the Measurement Increase/Decrease Threshold IE 5.6.0 5.7.0 09/2003 21 RP-030444 856 'On Modification' and 'Periodic' reporting alignment for Information Exchange procedures 5.6.0 5.7.0 09/2003 21 RP-030445 857 Alignment of title and sub-clause text of chapter 10.3.4.2		20	RP-030328	838			5.5.0	5.6.0
09/2003 21 RP-030451 843 2 Discard timer signalling for HSDPA 5.6.0 5.7.0 09/2003 21 RP-030452 844 1 Phase Reference Signalling Support 5.6.0 5.7.0 09/2003 21 RP-030449 847 2 HS-DSCH Priority Queue to Modify 5.6.0 5.7.0 09/2003 21 RP-030536 848 2 MAC-hs Reordering Buffer Size 5.6.0 5.7.0 09/2003 21 RP-030443 852 Corrections to Tx Diversity 5.6.0 5.7.0 09/2003 21 RP-030444 853 1 Correction of the Measurement Increase/Decrease Threshold IE 5.6.0 5.7.0 09/2003 21 RP-030444 856 'On Modification' and 'Periodic' reporting alignment for Information Exchange procedures 5.6.0 5.7.0 09/2003 21 RP-030445 857 Alignment of title and sub-clause text of chapter 10.3.4.2 5.6.0 5.7.0 09/2003 21 RP-030445 857 Alignment of title and sub-clause text of chapter 10.3.4.2		20				Correction of Failure message used for logical errors	5.5.0	
09/2003 21 RP-030452 844 1 Phase Reference Signalling Support 5.6.0 5.7.0 09/2003 21 RP-030449 847 2 HS-DSCH Priority Queue to Modify 5.6.0 5.7.0 09/2003 21 RP-030536 848 2 MAC-hs Reordering Buffer Size 5.6.0 5.7.0 09/2003 21 RP-030443 852 Corrections to Tx Diversity 5.6.0 5.7.0 09/2003 21 RP-030444 853 1 Correction of the Measurement Increase/Decrease Threshold IE 5.6.0 5.7.0 09/2003 21 RP-030444 856 'On Modification' and 'Periodic' reporting alignment for Information Exchange procedures 5.6.0 5.7.0 09/2003 21 RP-030445 857 Alignment of title and sub-clause text of chapter 10.3.4.2 5.6.0 5.7.0 09/2003 21 RP-030444 858 Corrections on Uplink Signalling Transfer 5.6.0 5.7.0 09/2003 21 RP-030447 860 2 Coordination with RRC about the TFS of DL DCH for HS-DSCH<	09/2003	21	RP-030451	843	2	Discard timer signalling for HSDPA	5.6.0	
09/2003 21 RP-030536 848 2 MAC-hs Reordering Buffer Size 5.6.0 5.7.0 09/2003 21 RP-030443 852 Corrections to Tx Diversity 5.6.0 5.7.0 09/2003 21 RP-030440 853 1 Correction of the Measurement Increase/Decrease Threshold IE 5.6.0 5.7.0 09/2003 21 RP-030444 856 'On Modification' and 'Periodic' reporting alignment for Information Exchange procedures 5.6.0 5.7.0 09/2003 21 RP-030445 857 Alignment of title and sub-clause text of chapter 10.3.4.2 5.6.0 5.7.0 09/2003 21 RP-030444 858 Corrections on Uplink Signalling Transfer 5.6.0 5.7.0 09/2003 21 RP-030447 860 2 Coordination with RRC about the TFS of DL DCH for HS-DSCH 5.6.0 5.7.0 09/2003 21 RP-030443 862 1 HS-DSCH information usage description clarification 5.6.0 5.7.0 09/2003 21 RP-030443 865 1 RNSAP correction						Phase Reference Signalling Support		
09/2003 21 RP-030443 852 Corrections to Tx Diversity 5.6.0 5.7.0 09/2003 21 RP-030440 853 1 Correction of the Measurement Increase/Decrease Threshold IE 5.6.0 5.7.0 09/2003 21 RP-030444 856 'On Modification' and 'Periodic' reporting alignment for Information Exchange procedures 5.6.0 5.7.0 09/2003 21 RP-030445 857 Alignment of title and sub-clause text of chapter 10.3.4.2 5.6.0 5.7.0 09/2003 21 RP-030445 857 Alignment of title and sub-clause text of chapter 10.3.4.2 5.6.0 5.7.0 09/2003 21 RP-030447 860 2 Coordination with RRC about the TFS of DL DCH for HS-DSCH 5.6.0 5.7.0 09/2003 21 RP-030443 862 1 HS-DSCH information usage description clarification 5.6.0 5.7.0 09/2003 21 RP-030443 865 1 RNSAP correction for CRRM alignment 5.6.0 5.7.0 09/2003 21 RP-030446 866 Removal of t		21					5.6.0	5.7.0
09/2003 21 RP-030440 853 1 Correction of the Measurement Increase/Decrease Threshold IE 5.6.0 5.7.0 09/2003 21 RP-030444 856 'On Modification' and 'Periodic' reporting alignment for Information Exchange procedures 5.6.0 5.7.0 09/2003 21 RP-030445 857 Alignment of title and sub-clause text of chapter 10.3.4.2 5.6.0 5.7.0 09/2003 21 RP-030440 858 Corrections on Uplink Signalling Transfer 5.6.0 5.7.0 09/2003 21 RP-030447 860 2 Coordination with RRC about the TFS of DL DCH for HS-DSCH 5.6.0 5.7.0 09/2003 21 RP-030443 862 1 HS-DSCH information usage description clarification 5.6.0 5.7.0 09/2003 21 RP-030443 865 1 RNSAP correction for CRRM alignment 5.6.0 5.7.0 09/2003 21 RP-030446 866 Removal of the note in chapter 10 5.6.0 5.7.0 09/2003 21 RP-030446 866 Removal of the note in					2			
09/2003 21 RP-030444 856 'On Modification' and 'Periodic' reporting alignment for Information Exchange procedures 5.6.0 5.7.0 09/2003 21 RP-030445 857 Alignment of title and sub-clause text of chapter 10.3.4.2 5.6.0 5.7.0 09/2003 21 RP-030440 858 Corrections on Uplink Signalling Transfer 5.6.0 5.7.0 09/2003 21 RP-030447 860 2 Coordination with RRC about the TFS of DL DCH for HS-DSCH 5.6.0 5.7.0 09/2003 21 RP-030447 860 2 Coordination with RRC about the TFS of DL DCH for HS-DSCH 5.6.0 5.7.0 09/2003 21 RP-030443 862 1 HS-DSCH information usage description clarification 5.6.0 5.7.0 09/2003 21 RP-030440 865 1 RNSAP correction for CRRM alignment 5.6.0 5.7.0 09/2003 21 RP-030446 866 Removal of the note in chapter 10 5.6.0 5.7.0 09/2003 21 RP-030687 867 Correction for the HS-DSCH								
Description Exchange procedures Exchange procedures 09/2003 21 RP-030445 857 Alignment of title and sub-clause text of chapter 10.3.4.2 5.6.0 5.7.0 09/2003 21 RP-030440 858 Corrections on Uplink Signalling Transfer 5.6.0 5.7.0 09/2003 21 RP-030447 860 2 Coordination with RRC about the TFS of DL DCH for HS-DSCH 5.6.0 5.7.0 09/2003 21 RP-030453 862 1 HS-DSCH information usage description clarification 5.6.0 5.7.0 09/2003 21 RP-030440 865 1 RNSAP correction for CRRM alignment 5.6.0 5.7.0 09/2003 21 RP-030446 866 Removal of the note in chapter 10 5.6.0 5.7.0 09/2003 21 RP-030687 867 Correction for the HS-DSCH Initial Capacity Allocation 5.7.0 5.8.0	09/2003	21	RP-030440	853	1	Correction of the Measurement Increase/Decrease Threshold IE	5.6.0	5.7.0
09/2003 21 RP-030445 857 Alignment of title and sub-clause text of chapter 10.3.4.2 5.6.0 5.7.0 09/2003 21 RP-030440 858 Corrections on Uplink Signalling Transfer 5.6.0 5.7.0 09/2003 21 RP-030447 860 2 Coordination with RRC about the TFS of DL DCH for HS-DSCH 5.6.0 5.7.0 09/2003 21 RP-030453 862 1 HS-DSCH information usage description clarification 5.6.0 5.7.0 09/2003 21 RP-030440 865 1 RNSAP correction for CRRM alignment 5.6.0 5.7.0 09/2003 21 RP-030446 866 Removal of the note in chapter 10 5.6.0 5.7.0 09/2003 21 RP-030446 866 Removal of the Note in chapter 10 5.6.0 5.7.0 09/2003 21 RP-030687 867 Correction for the HS-DSCH Initial Capacity Allocation 5.7.0 12/2003 22 RP-030687 867 Correction for the HS-DSCH Initial Capacity Allocation 5.7.0						Exchange procedures	5.6.0	
09/2003 21 RP-030440 858 Corrections on Uplink Signalling Transfer 5.6.0 5.7.0 09/2003 21 RP-030447 860 2 Coordination with RRC about the TFS of DL DCH for HS-DSCH 5.6.0 5.7.0 09/2003 21 RP-030447 860 2 Coordination with RRC about the TFS of DL DCH for HS-DSCH 5.6.0 5.7.0 09/2003 21 RP-030453 862 1 HS-DSCH information usage description clarification 5.6.0 5.7.0 09/2003 21 RP-030440 865 1 RNSAP correction for CRRM alignment 5.6.0 5.7.0 09/2003 21 RP-030446 866 Removal of the note in chapter 10 5.6.0 5.7.0 12/2003 22 RP-030687 867 Correction for the HS-DSCH Initial Capacity Allocation 5.7.0 5.8.0	09/2003	21	RP-030445	857			5.6.0	5.7.0
09/2003 21 RP-030447 860 2 Coordination with RRC about the TFS of DL DCH for HS-DSCH 5.6.0 5.7.0 09/2003 21 RP-030453 862 1 HS-DSCH information usage description clarification 5.6.0 5.7.0 09/2003 21 RP-030440 865 1 RNSAP correction for CRRM alignment 5.6.0 5.7.0 09/2003 21 RP-030446 866 Removal of the note in chapter 10 5.6.0 5.7.0 12/2003 22 RP-030687 867 Correction for the HS-DSCH Initial Capacity Allocation 5.7.0 5.8.0	09/2003		RP-030440	858			5.6.0	
09/2003 21 RP-030440 865 1 RNSAP correction for CRRM alignment 5.6.0 5.7.0 09/2003 21 RP-030446 866 Removal of the note in chapter 10 5.6.0 5.7.0 12/2003 22 RP-030687 867 Correction for the HS-DSCH Initial Capacity Allocation 5.7.0 5.8.0	09/2003	21	RP-030447	860	2	Coordination with RRC about the TFS of DL DCH for HS-DSCH	5.6.0	5.7.0
09/2003 21 RP-030440 865 1 RNSAP correction for CRRM alignment 5.6.0 5.7.0 09/2003 21 RP-030446 866 Removal of the note in chapter 10 5.6.0 5.7.0 12/2003 22 RP-030687 867 Correction for the HS-DSCH Initial Capacity Allocation 5.7.0 5.8.0		21			1	HS-DSCH information usage description clarification	5.6.0	5.7.0
12/2003 22 RP-030687 867 Correction for the HS-DSCH Initial Capacity Allocation 5.7.0 5.8.0	09/2003				1		5.6.0	
							5.6.0	
		22					5.7.0	5.8.0
	12/2003	22	RP-030688	868		Correction of Backward Compatibility for Uni-directional DCH	5.7.0	5.8.0

	1			r	indicator.		1
12/2003	22	RP-030692	869		Reconfiguration of Multiple Radio Links in TDD	5.7.0	5.8.0
12/2003	22	RP-030693			The usage of the MAC-hs Reordering Buffer Size	5.7.0	5.8.0
12/2003	22	RP-030691		1	Range Extension for GPS Almanac Reporting	5.7.0	5.8.0
12/2003	22	RP-030713		2	Explicit HARQ Memory Partitioning Clarification	5.7.0	5.8.0
12/2003	22	RP-030686	880	1	RT Load Value Clarification	5.7.0	5.8.0
12/2003	22	RP-030677	881	1	RNSAP TDD Review	5.7.0	5.8.0
12/2003	22	RP-030684	885	1	Removal of the ambiguity about the activation time	5.7.0	5.8.0
12/2003	22	RP-030690		2	Correction to Addition of HS-DSCH MAC-d Flows	5.7.0	5.8.0
12/2003	22	RP-030695		2	Unsynchronised RL Reconfiguration for HSDPA	5.7.0	5.8.0
12/2003	22	RP-030694		2	TNL QoS for uplink IP traffic	5.7.0	5.8.0
12/2003	22	RP-030689			Correction of Transmission Gap Pattern Sequence Information	5.7.0	5.8.0
12/2003	22	RP-030683		0	Information Exchange Initiation behavior correction	5.7.0	5.8.0
12/2003	22	RP-030677		2	RNSAP review	5.7.0	5.8.0
12/2003 03/2004	22 23	RP-030726 RP-040052			Signalling Support for Beamforming Enhancement	5.8.0	6.0.0
03/2004	23	RP-040052 RP-040088			Correction of RL Congestion Indication Interference measurement in UpPTS for 1.28Mcps TDD	6.0.0 6.0.0	6.1.0 6.1.0
03/2004	23	RP-040088			Introduction of UE measurement forwarding over the lur for TDD	6.0.0	6.1.0
03/2004	23	RP-040074			Ignore Criticality for RL Activation Command	6.0.0	6.1.0
03/2004	23	RP-040070			Ignore Criticality for RL Parameter Update	6.0.0	6.1.0
03/2004	23	RP-040070			Corrections for HS-DSCH Configuration Signalling	6.0.0	6.1.0
03/2004	23	RP-040066		1	Priority Queue ID for HSDPA	6.0.0	6.1.0
03/2004	23	RP-040070		ŀ	Correction of ASN.1 code	6.0.0	6.1.0
03/2004	23	RP-040053				6.0.0	6.1.0
03/2004	23	RP-040067		1	Correction Related to HS-DSCH Information Response	6.0.0	6.1.0
03/2004	23	RP-040059			Correction to the threshold of Rx Timing Deviation LCR in tabular	6.0.0	6.1.0
03/2004	23	RP-040068			Extension of the range of PCCPCH RSCP	6.0.0	6.1.0
03/2004	23	RP-040069	936		Introduce the description of AOA measurement in the Allowed	6.0.0	6.1.0
					Combinations of Dedicated Measurement		
03/2004	23	RP-040070			Criticality Settings for HSDPA.	6.0.0	6.1.0
03/2004	23	RP-040070	-		GA Incompatibility issue	6.0.0	6.1.0
03/2004	23	RP-040064			Setting of TGPSI	6.0.0	6.1.0
03/2004	23	RP-040057			DCH Information Response Issue	6.0.0	6.1.0
06/2004	24	RP-040175		1	Correction the presence of Traffic Class IE	6.1.0	6.2.0
06/2004	24	RP-040175		1	Inclusion of scrambling code information in HS-DSCH FDD Information Response IE	6.1.0	6.2.0
06/2004	24	RP-040178			Node B usage of the MAC-hs re-ordering buffer size	6.1.0	6.2.0
06/2004	24			1	Unsuccessful Operation of RL Setup Procedure for HSDPA	6.1.0	6.2.0
06/2004	24	RP-040184		1	Measurement Recovery Behavior for Common and Dedicated Measurement Procedures	6.1.0	6.2.0
06/2004	24	RP-040182		3	Introduction of support of NetworkAssisstedCellChange from UTRAN to GERAN	6.1.0	6.2.0
06/2004	24	RP-040179				6.1.0	6.2.0
06/2004	24	RP-040184			Correction of HS-SICH reception quality	6.1.0	6.2.0
	24	RP-040181	976		Power Balancing Corrections		6.2.0
06/2004	24	RP-040175				6.1.0	6.2.0
06/2004	24	RP-040183		1	Trace Parameter Propagation over the lur	6.1.0	6.2.0
09/2004	25	RP-040307		1	Correction of Trace reference in Deactivate trace	6.2.0	6.3.0
09/2004	25	RP-040302		<u> </u>	Correction to tabular text associated with TDD DPCH Offset IE	6.2.0	6.3.0
09/2004	25	RP-040300		1	Traffic Class IE in RNSAP	6.2.0	6.3.0
12/2004	26	RP-040435		1	Correction to the Assigned Criticality of UL Synchronisation Parameters LCR IE for 1.28Mcps TDD	6.3.0	6.4.0
12/2004	26	RP-040437		2	MBMS changes for RNSAP	6.3.0	6.4.0
12/2004	26	RP-040433			Correction of reference to "MAC-hs Guaranteed Bit Rate"	6.3.0	6.4.0
12/2004	26	RP-040433	1004		Correction of duplicated and misplaced procedure text for RL Addition	6.3.0	6.4.0
12/2004	26	RP-040433	1006		Correction to not mention Flexible Hard Split Support Indicator IE in procedure text	6.3.0	6.4.0
12/2004	26	RP-040440	1007	2	Changes for Introducing EDCH	6.3.0	6.4.0
12/2004 12/2004	26 26	RP-040440 RP-040441		2		6.3.0 6.3.0	6.4.0 6.4.0
12/2004 12/2004			1010	2	Changes for Introducing EDCH outdated ITU-T reference HS-DPCCH ACK/NACK preamble and postamble		
12/2004 12/2004 01/2005	26	RP-040441 RP-040519	1010 1011		Changes for Introducing EDCH outdated ITU-T reference HS-DPCCH ACK/NACK preamble and postamble space removed in ASN.1 from MBMSAttach- and DetachCommand	6.3.0	6.4.0 6.4.0 6.4.1
12/2004 12/2004 01/2005 03/2005	26 26 27	RP-040441 RP-040519 RP-050057	1010 1011 1021	3	Changes for Introducing EDCH outdated ITU-T reference HS-DPCCH ACK/NACK preamble and postamble space removed in ASN.1 from MBMSAttach- and DetachCommand Optimisation of MBMS channel type indication via lur	6.3.0 6.3.0 6.4.0 6.4.1	6.4.0 6.4.0 6.4.1 6.5.0
12/2004 12/2004 01/2005 03/2005 03/2005	26 26 27 27	RP-040441 RP-040519 RP-050057 RP-050038	1010 1011 1021 1025		Changes for Introducing EDCH outdated ITU-T reference HS-DPCCH ACK/NACK preamble and postamble space removed in ASN.1 from MBMSAttach- and DetachCommand Optimisation of MBMS channel type indication via lur Removal of TGPL2	6.3.0 6.3.0 6.4.0 6.4.1 6.4.1	6.4.0 6.4.0 6.4.1 6.5.0 6.5.0
12/2004 12/2004 01/2005 03/2005 03/2005 03/2005	26 26 27 27 27 27	RP-040441 RP-040519 RP-050057 RP-050038 RP-050053	1010 1011 1021 1025 1027	3	Changes for Introducing EDCH outdated ITU-T reference HS-DPCCH ACK/NACK preamble and postamble space removed in ASN.1 from MBMSAttach- and DetachCommand Optimisation of MBMS channel type indication via lur Removal of TGPL2 Wrong HS IE referenced	6.3.0 6.3.0 6.4.0 6.4.1 6.4.1 6.4.1	6.4.0 6.4.0 6.4.1 6.5.0 6.5.0 6.5.0
12/2004 12/2004 01/2005 03/2005 03/2005 03/2005 03/2005	26 26 27 27 27 27 27 27	RP-040441 RP-040519 RP-050057 RP-050038 RP-050053 RP-050054	1010 1011 1021 1025 1027 1029	3	Changes for Introducing EDCH outdated ITU-T reference HS-DPCCH ACK/NACK preamble and postamble space removed in ASN.1 from MBMSAttach- and DetachCommand Optimisation of MBMS channel type indication via lur Removal of TGPL2 Wrong HS IE referenced Measurement Power Offset IE procedure text missing	6.3.0 6.3.0 6.4.0 6.4.1 6.4.1 6.4.1 6.4.1	6.4.0 6.4.0 6.4.1 6.5.0 6.5.0 6.5.0 6.5.0
12/2004 12/2004 01/2005 03/2005 03/2005 03/2005 03/2005 03/2005	26 26 27 27 27 27 27 27 27 27	RP-040441 RP-040519 RP-050057 RP-050038 RP-050053 RP-050054 RP-050058	1010 1011 1021 1025 1027 1029 1034	3 1 1	Changes for Introducing EDCH outdated ITU-T reference HS-DPCCH ACK/NACK preamble and postamble space removed in ASN.1 from MBMSAttach- and DetachCommand Optimisation of MBMS channel type indication via lur Removal of TGPL2 Wrong HS IE referenced Measurement Power Offset IE procedure text missing Correction of RNSAP E-DCH IEs	6.3.0 6.3.0 6.4.0 6.4.1 6.4.1 6.4.1 6.4.1 6.4.1 6.4.1 6.4.1	$\begin{array}{c} 6.4.0 \\ 6.4.0 \\ 6.4.1 \\ 6.5.0 \\ 6.5.0 \\ 6.5.0 \\ 6.5.0 \\ 6.5.0 \\ 6.5.0 \end{array}$
12/2004 12/2004 01/2005 03/2005 03/2005 03/2005 03/2005 03/2005	26 26 27 27 27 27 27 27 27 27	RP-040441 RP-040519 RP-050057 RP-050038 RP-050053 RP-050054 RP-050058 RP-050057	1010 1011 1021 1025 1027 1029 1034 1035	3 1 1 2	Changes for Introducing EDCH outdated ITU-T reference HS-DPCCH ACK/NACK preamble and postamble space removed in ASN.1 from MBMSAttach- and DetachCommand Optimisation of MBMS channel type indication via lur Removal of TGPL2 Wrong HS IE referenced Measurement Power Offset IE procedure text missing Correction of RNSAP E-DCH IEs MBMS Identifiers Retrieval	$\begin{array}{c} 6.3.0 \\ 6.3.0 \\ 6.4.0 \\ 6.4.1 \\ 6.4.1 \\ 6.4.1 \\ 6.4.1 \\ 6.4.1 \\ 6.4.1 \\ 6.4.1 \\ \end{array}$	$\begin{array}{c} 6.4.0\\ 6.4.0\\ 6.4.1\\ 6.5.0\\ 6.5.0\\ 6.5.0\\ 6.5.0\\ 6.5.0\\ 6.5.0\\ 6.5.0\\ \end{array}$
12/2004 12/2004 01/2005 03/2005 03/2005 03/2005 03/2005 03/2005 03/2005	26 26 27 27 27 27 27 27 27 27 27 27	RP-040441 RP-040519 RP-050057 RP-050053 RP-050054 RP-050058 RP-050057 RP-050056	1010 1011 1021 1025 1027 1029 1034 1035 1036	3 1 1	Changes for Introducing EDCH outdated ITU-T reference HS-DPCCH ACK/NACK preamble and postamble space removed in ASN.1 from MBMSAttach- and DetachCommand Optimisation of MBMS channel type indication via lur Removal of TGPL2 Wrong HS IE referenced Measurement Power Offset IE procedure text missing Correction of RNSAP E-DCH IEs MBMS Identifiers Retrieval Introduction of Fractional DPCH	$\begin{array}{c} 6.3.0\\ 6.3.0\\ 6.4.0\\ 6.4.1\\ 6.4.1\\ 6.4.1\\ 6.4.1\\ 6.4.1\\ 6.4.1\\ 6.4.1\\ 6.4.1\\ 6.4.1\\ \end{array}$	$\begin{array}{c} 6.4.0\\ 6.4.0\\ 6.4.1\\ 6.5.0\\ 6.5.0\\ 6.5.0\\ 6.5.0\\ 6.5.0\\ 6.5.0\\ 6.5.0\\ 6.5.0\\ \end{array}$
12/2004 12/2004 01/2005 03/2005 03/2005 03/2005 03/2005 03/2005 03/2005	26 26 27 27 27 27 27 27 27 27 27 27 27	RP-040441 RP-040519 RP-050057 RP-050053 RP-050054 RP-050058 RP-050057 RP-050056 RP-050059	1010 1011 1021 1025 1027 1029 1034 1035 1036 1037	3 1 1 2	Changes for Introducing EDCH outdated ITU-T reference HS-DPCCH ACK/NACK preamble and postamble space removed in ASN.1 from MBMSAttach- and DetachCommand Optimisation of MBMS channel type indication via lur Removal of TGPL2 Wrong HS IE referenced Measurement Power Offset IE procedure text missing Correction of RNSAP E-DCH IEs MBMS Identifiers Retrieval Introduction of Fractional DPCH Initial Radio Link Timing Adjustment	$\begin{array}{c} 6.3.0\\ 6.3.0\\ 6.4.0\\ 6.4.1\\ 6.4.1\\ 6.4.1\\ 6.4.1\\ 6.4.1\\ 6.4.1\\ 6.4.1\\ 6.4.1\\ 6.4.1\\ 6.4.1\\ \end{array}$	$\begin{array}{c} 6.4.0\\ 6.4.0\\ 6.4.1\\ 6.5.0\\ 6.5.0\\ 6.5.0\\ 6.5.0\\ 6.5.0\\ 6.5.0\\ 6.5.0\\ 6.5.0\\ 6.5.0\\ 6.5.0\\ \end{array}$
12/2004 12/2004 01/2005 03/2005 03/2005 03/2005 03/2005 03/2005 03/2005	26 26 27 27 27 27 27 27 27 27 27 27	RP-040441 RP-040519 RP-050057 RP-050053 RP-050054 RP-050058 RP-050057 RP-050056	1010 1011 1021 1025 1027 1029 1034 1035 1036 1037 1039	3 1 1 2	Changes for Introducing EDCH outdated ITU-T reference HS-DPCCH ACK/NACK preamble and postamble space removed in ASN.1 from MBMSAttach- and DetachCommand Optimisation of MBMS channel type indication via lur Removal of TGPL2 Wrong HS IE referenced Measurement Power Offset IE procedure text missing Correction of RNSAP E-DCH IEs MBMS Identifiers Retrieval Introduction of Fractional DPCH	$\begin{array}{c} 6.3.0\\ 6.3.0\\ 6.4.0\\ 6.4.1\\ 6.4.1\\ 6.4.1\\ 6.4.1\\ 6.4.1\\ 6.4.1\\ 6.4.1\\ 6.4.1\\ 6.4.1\\ \end{array}$	$\begin{array}{c} 6.4.0\\ 6.4.0\\ 6.4.1\\ 6.5.0\\ 6.5.0\\ 6.5.0\\ 6.5.0\\ 6.5.0\\ 6.5.0\\ 6.5.0\\ 6.5.0\\ \end{array}$

					Deletion		
03/2005	27	RP-050053	1043		Clarification on HS-DSCH Information IE	6.4.1	6.5.0
06/2005	28	RP-050254	1042	3	Timing maintained hard HO	6.5.0	6.6.0
06/2005	28	RP-050217	1046	1	Correction to the RL Reconf for serving HS-DSCH cell change	6.5.0	6.6.0
06/2005	28	RP-050233			Proposed CR to 25.423 [Rel-6] on some IEs with SatID	6.5.0	6.6.0
06/2005	28	RP-050233	1051		Correction to the on demand mesurement with no DPCH ID in the dedicated measurement procedure for TDD	6.5.0	6.6.0
06/2005	28	RP-050236	1052	3	Revision to HARQ Preamble Mode support	6.5.0	6.6.0
06/2005	28	RP-050225		_	Feature Cleanup: Removal of CPCH	6.5.0	6.6.0
06/2005	28	RP-050229		1	E-DCH general corrections and improvements	6.5.0	6.6.0
	28	RP-050224		1	Feature clean-up: Removal of Compressed mode by puncturing	6.5.0	6.6.0
06/2005	28	RP-050221		1	Feature clean-up: Removal of Tx diversity closed loop mode2	6.5.0	6.6.0
06/2005	28	RP-050222	1069	1	Feature clean-up: Removal of DSCH (FDD mode)	6.5.0	6.6.0
06/2005	28	RP-050218		1	Feature Clean-up: Removal of 80 ms TTI for DCH for all other cases but when the UE supports SF512	6.5.0	6.6.0
06/2005	28	RP-050220	1073		Feature Clean-up: Removal of Support of dedicated pilot as sole phase reference	6.5.0	6.6.0
06/2005	28	RP-050219	1075	1	Feature Clean-up: Removal of SSDT	6.5.0	6.6.0
06/2005	28	RP-050229	1076	1	Correction on E-RGCH Sequence Signature	6.5.0	6.6.0
	28	RP-050230	1077	1	Introduction of Bundling Feature	6.5.0	6.6.0
06/2005	28	RP-050229	1078	1	Alignment of RNSAP with latest status of EUDCH stage 2 (TS 25.309) and RRC (TS 25.331)	6.5.0	6.6.0
06/2005	28	RP-050235	1080	1	Congestion control for HSDPA	6.5.0	6.6.0
06/2005	28	RP-050228			Direct Information Transfer for MBMS purposes	6.5.0	6.6.0
09/2005	29	RP-050597	1082	3	RNSAP stage 3 alignment with current status	6.6.0	6.7.0
09/2005	29	RP-050433			EDCH capability in neighboring cells	6.6.0	6.7.0
09/2005	29	RP-050444	1085	2	Adding frequency band indicator	6.6.0	6.7.0
09/2005	29	RP-050431	1087	1	Correction of ambiguity introduced by "feature cleanup"	6.6.0	6.7.0
09/2005	29	RP-050432	1091	1	Feature Cleanup: Removal of DRAC	6.6.0	6.7.0
09/2005	29	RP-050433	1095		E-DCH miscellaneous corrections	6.6.0	6.7.0
09/2005	29	RP-050434	1096	1	Maximum UE TX Power for E-DCH	6.6.0	6.7.0
09/2005	29	RP-050433	1097		EDCH cleanup	6.6.0	6.7.0
09/2005	29	RP-050433	1098		Reconfiguration of E-RGCH/HICH at serving cell change	6.6.0	6.7.0
12/2005	30	RP-050698	1101	2	Indexed Inter-frequency RACH measurement reporting	6.7.0	6.8.0
12/2005	30	RP-050695	1104		FDD Downlink Unidirectional DCH Indicator	6.7.0	6.8.0
12/2005	30	RP-050695	1105	3	FDD Unidirectional DCH Indicator reconfiguration	6.7.0	6.8.0
12/2005	30	RP-050698	1106	1	Correctios to the synchronised radio link reconfiguration procedure for 1.28Mcps TDD	6.7.0	6.8.0
12/2005	30	RP-050694	1107	4	HARQ Process Management for E-DCH	6.7.0	6.8.0
12/2005	30	RP-050694	1108	2	E-DCH processing issue and rate limitation	6.7.0	6.8.0
12/2005	30	RP-050698	1109	1	Cleanup of editorials found during the Rel6 review before specification freezing	6.7.0	6.8.0
12/2005	30	RP-050694	1111	3	Alignment of RNSAP with latest HSUPA agreements	6.7.0	6.8.0
	30	RP-050697		1	Correction on E-DCH MAC-Flow to Add IE	6.7.0	6.8.0
12/2005	30	RP-050696	1113	2	Correction for HARQ Preamble and Postamble	6.7.0	6.8.0
12/2005	30	RP-050696	1114	4	HSPA Serving Cell Change by RL Addition Procedure	6.7.0	6.8.0
12/2005	30	RP-050694	1117	1	EDCH setup by unsynchronised reconfiguration	6.7.0	6.8.0
12/2005	30	RP-050688	1120	1	ASN.1 error corrections to RADIO LINK RECONFIGURATION READY TDD	6.7.0	6.8.0
12/2005	30	RP-050696	1121		FDPCH and HS-SCCH power offset	6.7.0	6.8.0
	30	RP-050695		1	EDCH Cell Capability Enhancement	6.7.0	6.8.0
12/2005	30	RP-050849		1	E-DCH HARQ RV Configuration	6.7.0	6.8.0
03/2006	31	RP-060064		1	E-DCH HARQ Combining Capability	6.8.0	6.9.0
03/2006	31	RP-060063	1130	1	Combined Active Set Update and E-DCH Serving Cell Change with Radio Link Addition Request (Inter RNC Case)	6.8.0	6.9.0
03/2006	31	RP-060064		1	E-DCH Mac-D PDU Size List Alignment	6.8.0	6.9.0
03/2006	31	RP-060064		2	Non serving HSDPA indicator for E-DCH	6.8.0	6.9.0
	31	RP-060064			Clarification on serving EDCH cell change	6.8.0	6.9.0
03/2006	31	RP-060066			Error Correction Radio Link Parameter Update	6.8.0	6.9.0
03/2006	31	RP-060063		1	CR cross-dependencies for HS cell change by RL ADDITION	6.8.0	6.9.0
	31	RP-060064			Alignment of E-DCH RL Set ID	6.8.0	6.9.0
03/2006	31	RP-060063			Compressed Mode Correction	6.8.0	6.9.0
03/2006	31	RP-060063	1145	1	Correction to the on demand mesurement for the HS-SICH in the dedicated measurement procedure for TDD	6.8.0	6.9.0
03/2006	31	RP-060064			Correction of criticality for Unirectional DCH Indictor	6.8.0	6.9.0
	31	RP-060066	1147	1	HARQ Failure Indication due to MAC-e Reset in UE	6.8.0	6.9.0
03/2006							6.9.0
03/2006 03/2006	31	RP-060069		2	Introduction of E-DCH Reference Power Offset	6.8.0	0.9.0
03/2006 03/2006 03/2006	31 31	RP-060069 RP-060060	1154		Correction of the presence of the cell capacity class value IE	6.8.0	6.9.0
03/2006 03/2006 03/2006 03/2006	31 31 31	RP-060069 RP-060060 RP-060065	1154 1155	1	Correction of the presence of the cell capacity class value IE Adding HS-DSCH TDD Info in Radio Link Addition procedure	6.8.0 6.8.0	6.9.0 6.9.0
03/2006 03/2006 03/2006 03/2006 06/2006	31 31	RP-060069 RP-060060	1154 1155 1158		Correction of the presence of the cell capacity class value IE	6.8.0	6.9.0

3GPP TS 25.423 version 6.11.0 Release 6

06/2006	32	RP-060280	1165	1	Corrections to E-DCH Uplink Combination in RL SETUP and RL ADDITION	6.9.0	6.10.0
06/2006	32	RP-060281	1169	1	Correction of the common related information for E-HICH and E- RGCH	6.9.0	6.10.0
06/2006	32	RP-060281	1171		E-RGCH/E-HICH Power Offset value range	6.9.0	6.10.0
06/2006	32	RP-060279	1175		Corrections to Combined RL Additoin with HS-DSCH /E-DCH Serving change	6.9.0	6.10.0
06/2006	32	RP-060280	1179	2	E-DCH and HS-DSCH same serving cell	6.9.0	6.10.0
06/2006	32	RP-060280	1181	1	HS-DSCH Configured Indicator for Radio Link Addition	6.9.0	6.10.0
06/2006	32	RP-060281	1183	1	E-RNTI allocation on serving change	6.9.0	6.10.0
06/2006	32	RP-060284	1188		RNL cause "E-DCH not supported" missing in the ASN.1	6.9.0	6.10.0
06/2006	32	RP-060281	1195	1	Abnormal condition for HS-DSCH Configured Indicator IE	6.9.0	6.10.0
09/2006	33	RP-060501	1202	1	Correction on the value range of E-DCH IEs	6.10.0	6.11.0
09/2006	33	RP-060503	1204	1	Presence of "E-DCH FDD Information Response" IE	6.10.0	6.11.0
09/2006	33	RP-060501	1206	1	E-AGCH and E-RGCH/E-HICH FDD scrambling code in response messages	6.10.0	6.11.0
09/2006	33	RP-060500	1208	1	DCH combined when EDCH operation	6.10.0	6.11.0
09/2006	33	RP-060503	1210		Correction of maxNrOfMACdFlows for EDCH in ASN.1	6.10.0	6.11.0
09/2006	33	RP-060503	1212		Use of the RL Specific E-DCH Information IE for E-DCH modification	6.10.0	6.11.0
09/2006	33	RP-060500	1214	1	Optional usage of the E-DCH Reference Power Offset IE	6.10.0	6.11.0
09/2006	33	RP-060504	1216	1	MAC-HS reset Indicator alignment for the Radio Link Addition Response	6.10.0	6.11.0
09/2006	33	RP-060503	1220	1	E-DCH not optional in RNSAP message RL SETUP RESPONSE	6.10.0	6.11.0
09/2006	33	RP-060500	1228		Further Abnormal Conditions for E-DCH	6.10.0	6.11.0
09/2006	33	RP-060504	1231	1	Correction for RL Reconfiguration	6.10.0	6.11.0
09/2006	33	RP-060504	1233	1	Correction on the value range of E-DCH les	6.10.0	6.11.0
09/2006	33	RP-060502	1237		Introduction of new indicator for non DCH operation	6.10.0	6.11.0

History

Document history					
V6.0.0	December 2003	Publication			
V6.1.0	May 2004	Publication			
V6.2.0	June 2004	Publication			
V6.3.0	September 2004	Publication			
V6.4.0	December 2004	Publication			
V6.4.1	January 2005	Publication			
V6.5.0	March 2005	Publication			
V6.6.0	June 2005	Publication			
V6.7.0	September 2005	Publication			
V6.8.0	December 2005	Publication			
V6.9.0	March 2006	Publication			
V6.10.0	June 2006	Publication			
V6.11.0	September 2006	Publication			