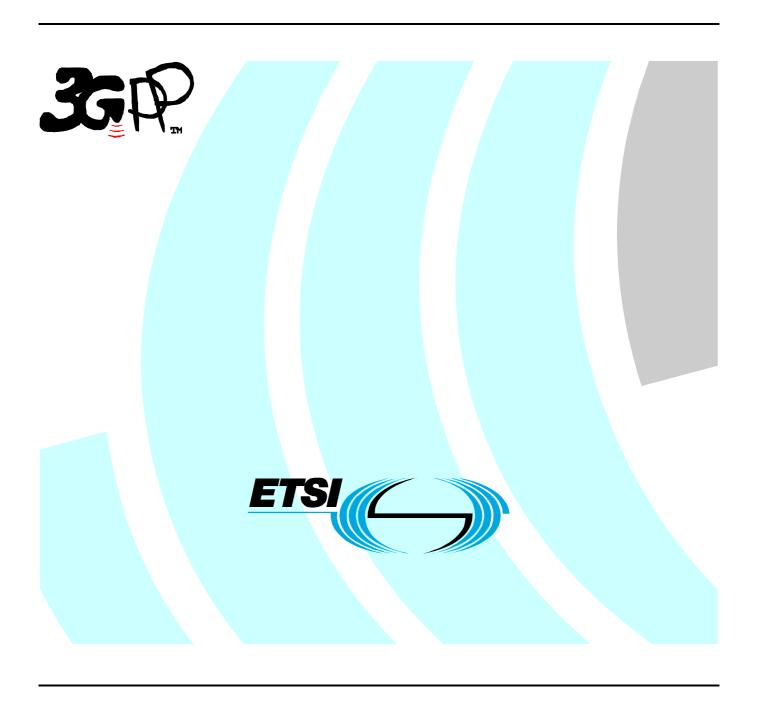
ETSI TS 125 423 V9.4.0 (2010-10)

Technical Specification

Universal Mobile Telecommunications System (UMTS); UTRAN lur interface Radio Network Subsystem Application Part (RNSAP) signalling (3GPP TS 25.423 version 9.4.0 Release 9)



Reference
RTS/TSGR-0325423v940

Keywords

UMTS

ETSI

650 Route des Lucioles F-06921 Sophia Antipolis Cedex - FRANCE

Tel.: +33 4 92 94 42 00 Fax: +33 4 93 65 47 16

Siret N° 348 623 562 00017 - NAF 742 C Association à but non lucratif enregistrée à la Sous-Préfecture de Grasse (06) N° 7803/88

Important notice

Individual copies of the present document can be downloaded from: <u>http://www.etsi.org</u>

The present document may be made available in more than one electronic version or in print. In any case of existing or perceived difference in contents between such versions, the reference version is the Portable Document Format (PDF). In case of dispute, the reference shall be the printing on ETSI printers of the PDF version kept on a specific network drive within ETSI Secretariat.

Users of the present document should be aware that the document may be subject to revision or change of status.

Information on the current status of this and other ETSI documents is available at

http://portal.etsi.org/tb/status/status.asp

If you find errors in the present document, please send your comment to one of the following services: http://portal.etsi.org/chaircor/ETSI_support.asp

Copyright Notification

No part may be reproduced except as authorized by written permission. The copyright and the foregoing restriction extend to reproduction in all media.

© European Telecommunications Standards Institute 2010. All rights reserved.

DECTTM, **PLUGTESTS**TM, **UMTS**TM, **TIPHON**TM, the TIPHON logo and the ETSI logo are Trade Marks of ETSI registered for the benefit of its Members.

3GPP[™] is a Trade Mark of ETSI registered for the benefit of its Members and of the 3GPP Organizational Partners. **LTE**[™] is a Trade Mark of ETSI currently being registered

for the benefit of its Members and of the 3GPP Organizational Partners.

GSM® and the GSM logo are Trade Marks registered and owned by the GSM Association.

Intellectual Property Rights

IPRs essential or potentially essential to the present document may have been declared to ETSI. The information pertaining to these essential IPRs, if any, is publicly available for **ETSI members and non-members**, and can be found in ETSI SR 000 314: "Intellectual Property Rights (IPRs); Essential, or potentially Essential, IPRs notified to ETSI in respect of ETSI standards", which is available from the ETSI Secretariat. Latest updates are available on the ETSI Web server (http://webapp.etsi.org/IPR/home.asp).

Pursuant to the ETSI IPR Policy, no investigation, including IPR searches, has been carried out by ETSI. No guarantee can be given as to the existence of other IPRs not referenced in ETSI SR 000 314 (or the updates on the ETSI Web server) which are, or may be, or may become, essential to the present document.

Foreword

This Technical Specification (TS) has been produced by ETSI 3rd Generation Partnership Project (3GPP).

The present document may refer to technical specifications or reports using their 3GPP identities, UMTS identities or GSM identities. These should be interpreted as being references to the corresponding ETSI deliverables.

The cross reference between GSM, UMTS, 3GPP and ETSI identities can be found under http://webapp.etsi.org/key/queryform.asp.

Contents

| Intelle | ectual Property Rights | 2 |
|--------------------|---|----|
| Forev | vord | 2 |
| Forev | vord | 22 |
| 1 | Scope | 23 |
| 2 | References | 23 |
| 3 | Definitions, Symbols and Abbreviations | 25 |
| 3.1 | Definitions | |
| 3.2 | Symbols | |
| 3.3 | Abbreviations | |
| 4 | General | 29 |
| 4.1 | Procedure Specification Principles | |
| 4.2 | Forwards and Backwards Compatibility | |
| 4.3 | Source Signalling Address Handling | |
| 4.4 | Specification Notations | 30 |
| 5 | RNSAP Services | 31 |
| 5.1 | RNSAP Procedure Modules | |
| 5.2 | Parallel Transactions | |
| 6 | Services Expected from Signalling Transport | |
| | | |
| 7 7.1 | Functions of RNSAP | |
| | • | |
| 8 | RNSAP Procedures | |
| 8.1 | Elementary Procedures | |
| 8.2 | Basic Mobility Procedures | |
| 8.2.1 | Uplink Signalling Transfer | |
| 8.2.1.1 8.2.1.2 | | |
| 8.2.1.3 | 1 | |
| 8.2.1 <i>A</i> | | |
| 8.2.1 <i>A</i> | | |
| 8.2.1 | | |
| 8.2.1 <i>A</i> | • | |
| 8.2.2 | Downlink Signalling Transfer | 41 |
| 8.2.2. | | |
| 8.2.2. | \mathcal{E} | |
| 8.2.2.2 | 1 | |
| 8.2.2.2 | | |
| 8.2.2.3 | | |
| 8.2.2.3 8.2.3 | 3.1 Abnormal Conditions for Iur-g | |
| 8.2.3.1 | | |
| 8.2.3.2 | | |
| 8.2.3.2 | | |
| 8.2.3.3 | | |
| 8.2.4 | Paging | |
| 8.2.4. | | |
| 8.2.4.2 | ± | |
| 8.2.4.2 | | |
| 8.2.4.3 | | |
| 8.2.4.3 | E | |
| 8.2.5 | MBSFN MCCH Information | |
| 8.2.5. | I UCIICI AI | |

| 8.2.5.2 | Successful Operation | 44 |
|----------------------|--|------------|
| 8.2.5.3 | Abnormal Conditions | 45 |
| 8.3 | Dedicated Procedures | 45 |
| 8.3.1 | Radio Link Setup | 45 |
| 8.3.1.1 | General | 45 |
| 8.3.1.2 | Successful Operation | 45 |
| 8.3.1.3 | Unsuccessful Operation | 71 |
| 8.3.1.4 | Abnormal Conditions | 73 |
| 8.3.2 | Radio Link Addition | 76 |
| 8.3.2.1 | General | |
| 8.3.2.2 | Successful Operation | |
| 8.3.2.3 | Unsuccessful Operation | |
| 8.3.2.4 | Abnormal Conditions | |
| 8.3.3 | Radio Link Deletion | |
| 8.3.3.1 | General | |
| 8.3.3.2 | Successful Operation | |
| 8.3.3.3 | Unsuccessful Operation | |
| 8.3.3.4 | Abnormal Conditions | |
| 8.3.4 | Synchronised Radio Link Reconfiguration Preparation | |
| 8.3.4.1 | General | |
| 8.3.4.2 | Successful Operation | |
| 8.3.4.3 | Unsuccessful Operation | |
| 8.3.4.4 | Abnormal Conditions | |
| 8.3.5 | Synchronised Radio Link Reconfiguration Commit | |
| 8.3.5.1 | General | |
| 8.3.5.2 | Successful Operation | |
| 8.3.5.3 8.3.6 | Abnormal Conditions | |
| 8.3.6.1 | Synchronised Radio Link Reconfiguration Cancellation | |
| 8.3.6.2 | Successful Operation | |
| 8.3.6.3 | Abnormal Conditions | |
| 8.3.7 | Unsynchronised Radio Link Reconfiguration | |
| 8.3.7.1 | General | |
| 8.3.7.2 | Successful Operation | |
| 8.3.7.3 | Unsuccessful Operation | |
| 8.3.7.4 | Abnormal Conditions | |
| 8.3.8 | Physical Channel Reconfiguration. | |
| 8.3.8.1 | General | |
| 8.3.8.2 | Successful Operation | |
| 8.3.8.3 | Unsuccessful Operation | |
| 8.3.8.4 | Abnormal Conditions | |
| 8.3.9 | Radio Link Failure | 200 |
| 8.3.9.1 | General | 200 |
| 8.3.9.2 | Successful Operation | 201 |
| 8.3.9.3 | Abnormal Conditions | 202 |
| 8.3.10 | Radio Link Restoration | |
| 8.3.10.1 | General | 202 |
| 8.3.10.2 | Successful Operation | |
| 8.3.10.3 | Abnormal Conditions | |
| 8.3.11 | Dedicated Measurement Initiation | |
| 8.3.11.1 | General | |
| 8.3.11.2 | Successful Operation | |
| 8.3.11.3 | Unsuccessful Operation | |
| 8.3.11.4 | Abnormal Conditions | |
| 8.3.12 | Dedicated Measurement Reporting | |
| 8.3.12.1 | General | |
| 8.3.12.2 | Successful Operation | |
| 8.3.12.3 | Abnormal Conditions | |
| 8.3.13 | Dedicated Measurement Termination | |
| 8.3.13.1 8.3.13.2 | General | |
| 8.3.13.2 8 3 13 3 | Abnormal Conditions | 208 208 |

| 8.3.14 | Dedicated Measurement Failure | 209 |
|----------------------|---|-----|
| 8.3.14.1 | General | 209 |
| 8.3.14.2 | Successful Operation | |
| 8.3.14.3 | Abnormal Conditions | |
| 8.3.15 | Downlink Power Control [FDD] | |
| 8.3.15.1 | General | 209 |
| 8.3.15.2 | Successful Operation | |
| 8.3.15.3 | Abnormal Conditions | |
| 8.3.16 | Compressed Mode Command [FDD] | 211 |
| 8.3.16.1 | General | |
| 8.3.16.2 | Successful Operation | 211 |
| 8.3.16.3 | Abnormal Conditions | |
| 8.3.17 | Downlink Power Timeslot Control [TDD] | 211 |
| 8.3.17.1 | General | 211 |
| 8.3.17.2 | Successful Operation | 212 |
| 8.3.17.3 | Abnormal Conditions | |
| 8.3.18 | Radio Link Pre-emption | 212 |
| 8.3.18.1 | General | 212 |
| 8.3.18.2 | Successful Operation | 212 |
| 8.3.18.3 | Abnormal Conditions | 213 |
| 8.3.19 | Radio Link Congestion | 213 |
| 8.3.19.1 | General | 213 |
| 8.3.19.2 | Successful Operation | 213 |
| 8.3.19.3 | Abnormal Conditions | 214 |
| 8.3.20 | Radio Link Activation | 214 |
| 8.3.20.1 | General | |
| 8.3.20.2 | Successful Operation | 214 |
| 8.3.20.3 | Abnormal Conditions | 215 |
| 8.3.21 | Radio Link Parameter Update | 215 |
| 8.3.21.1 | General | 215 |
| 8.3.21.2 | Successful Operation | |
| 8.3.21.3 | Abnormal Conditions | |
| 8.3.22 | UE Measurement Initiation [TDD] | |
| 8.3.22.1 | General | |
| 8.3.22.2 | Successful Operation | |
| 8.3.22.3 | Unsuccessful Operation | |
| 8.3.22.4 | Abnormal Conditions | |
| 8.3.23 | UE Measurement Reporting [TDD] | |
| 8.3.23.1 | General | |
| 8.3.23.2 | Successful Operation | |
| 8.3.23.3 | Abnormal Conditions | |
| 8.3.24 | UE Measurement Termination [TDD] | |
| 8.3.24.1 | General | |
| 8.3.24.2 | Successful Operation | |
| 8.3.24.3 | Abnormal Conditions | |
| 8.3.25 | UE Measurement Failure [TDD] | |
| 8.3.25.1 | General | |
| 8.3.26.2 8.3.25.3 | Successful Operation | |
| 8.3.26 | Abnormal Conditions | |
| | | |
| 8.3.26.1 8.3.26.2 | General Successful Operation | |
| 8.3.26.2 | Successful Operation | |
| 8.3.27 | Adhormal Conditions Iur Deactivate Trace | |
| 8.3.27.1 | General | |
| 8.3.27.1 | Successful Operation | |
| 8.3.27.3 | Abnormal Conditions | |
| 8.3.28 | Enhanced Relocation | |
| 8.3.28.1 | General | |
| 8.3.28.2 | Successful Operation | |
| 8.3.28.3 | Unsuccessful Operation | |
| 8 3 28 4 | Abnormal Conditions | 223 |

| 8.3.29 | Enhanced Relocation Cancel | 223 |
|------------------|---|------|
| 8.3.29.1 | General | 223 |
| 8.3.29.2 | Successful Operation | |
| 8.3.29.3 | Unsuccessful Operation | |
| 8.3.29.4 | Abnormal Conditions | |
| 8.3.30 | Enhanced Relocation Signalling Transfer | |
| 8.3.30.1 | General | |
| 8.3.30.2 | Successful Operation | |
| 8.3.30.3 | Abnormal Conditions | |
| 8.3.31 | Enhanced Relocation Release | |
| 8.3.31.1 | General | |
| 8.3.31.2 | Successful Operation. | |
| 8.3.31.3 | Abnormal Conditions | |
| 8.3.32 | Secondary UL Frequency Reporting [FDD] | |
| 8.3.32.1 | General | |
| 8.3.32.1 | Successful Operation | |
| 8.3.32.3 | Abnormal Conditions | |
| 8.3.33 | Secondary UL Frequency Update [FDD] | |
| 8.3.33.1 | General | |
| 8.3.33.2 | Successful Operation | |
| 8.3.33.3 | Abnormal Conditions | |
| 8.4 | | |
| | Common Transport Channel Procedures. | |
| 8.4.1 8.4.1.1 | Common Transport Channel Resources Initialisation | |
| | General | |
| 8.4.1.2 | Successful Operation | |
| 8.4.1.3 | Unsuccessful Operation | |
| 8.4.1.4 | Abnormal Conditions | |
| 8.4.2 | Common Transport Channel Resources Release | |
| 8.4.2.1 | General | |
| 8.4.2.2 | Successful Operation | |
| 8.4.2.3 | Abnormal Conditions | |
| 8.5 | Global Procedures | |
| 8.5.1 | Error Indication | |
| 8.5.1.1 | General | |
| 8.5.1.2 | Successful Operation | |
| 8.5.1.2.1 | Successful Operation for Iur-g | |
| 8.5.1.3 | Abnormal Conditions | |
| 8.5.2 | Common Measurement Initiation | |
| 8.5.2.1 | General | |
| 8.5.2.2 | Successful Operation | |
| 8.5.2.2.1 | Successful Operation for Iur-g | |
| 8.5.2.3 | Unsuccessful Operation | |
| 8.5.2.4 | Abnormal Conditions | |
| 8.5.2.4.1 | Abnormal Conditions for Iur-g | |
| 8.5.3 | Common Measurement Reporting | |
| 8.5.3.1 | General | |
| 8.5.3.2 | Successful Operation | |
| 8.5.3.2.1 | Successful Operation for Iur-g | 241 |
| 8.5.3.3 | Abnormal Conditions | |
| 8.5.4 | Common Measurement Termination | |
| 8.5.4.1 | General | |
| 8.5.4.2 | Successful Operation | 242 |
| 8.5.4.2.1 | Successful Operation for Iur-g | 242 |
| 8.5.4.3 | Abnormal Conditions | |
| 8.5.5 | Common Measurement Failure | 242 |
| 8.5.5.1 | General | 242 |
| 8.5.5.2 | Successful Operation | 242 |
| 8.5.5.2.1 | Successful Operation for Iur-g | |
| 8.5.5.3 | Abnormal Conditions | 242 |
| 8.5.6 | Information Exchange Initiation | |
| 8.5.6.1 | General | |
| 8562 | Successful Operation | 2/13 |

| 8.5.6.2.1 | Successful Operation for Iur-g | 246 |
|-----------|---|------------|
| 8.5.6.3 | Unsuccessful Operation | |
| 8.5.6.4 | Abnormal Conditions | |
| 8.5.6.4.1 | Abnormal Conditions for Iur-g | |
| 8.5.7 | Information Reporting | |
| 8.5.7.1 | General | |
| 8.5.7.2 | Successful Operation | |
| 8.5.7.2.1 | Successful Operation for Iur-g | |
| 8.5.7.3 | Abnormal Conditions | |
| 8.5.8 | Information Exchange Termination | |
| 8.5.8.1 | <u> </u> | |
| 8.5.8.2 | General Suggestion | |
| 8.5.8.2.1 | Successful Operation | |
| | Successful Operation for Iur-g | |
| 8.5.8.3 | Abnormal Conditions | |
| 8.5.9 | Information Exchange Failure | |
| 8.5.9.1 | General | |
| 8.5.9.2 | Successful Operation | |
| 8.5.9.2.1 | Successful Operation for Iur-g | |
| 8.5.10 | Reset | |
| 8.5.10.1 | General | |
| 8.5.10.2 | Successful Operation | |
| 8.5.10.3 | Abnormal Conditions | |
| 8.5.11 | Direct Information Transfer | 251 |
| 8.5.11.1 | General | |
| 8.5.11.2 | Successful Operation | 251 |
| 8.6 | MBMS Procedures | 252 |
| 8.6.1 | MBMS Attach | 252 |
| 8.6.1.1 | General | 252 |
| 8.6.1.2 | Successful Operation | 252 |
| 8.6.1.3 | Abnormal Conditions | 253 |
| 8.6.2 | MBMS Detach | 253 |
| 8.6.2.1 | General | 253 |
| 8.6.2.2 | Successful Operation | 253 |
| 8.6.2.3 | Abnormal Conditions | |
| 0 E1 | DNCAD C | 252 |
| | ements for RNSAP Communication | |
| 9.1 | Message Functional Definition and Content | |
| 9.1.1 | General | |
| 9.1.2 | Message Contents | |
| 9.1.2.1 | Presence | |
| 9.1.2.2 | Criticality | |
| 9.1.2.3 | Range | |
| 9.1.2.4 | Assigned Criticality | |
| 9.1.3 | RADIO LINK SETUP REQUEST | 255 |
| 9.1.3.1 | FDD Message | 255 |
| 9.1.3.2 | TDD Message | 259 |
| 9.1.4 | RADIO LINK SETUP RESPONSE | 263 |
| 9.1.4.1 | FDD Message | 263 |
| 9.1.4.2 | TDD Message | 266 |
| 9.1.5 | RADIO LINK SETUP FAILURE | |
| 9.1.5.1 | FDD Message | 272 |
| 9.1.5.2 | TDD Message | |
| 9.1.6 | RADIO LINK ADDITION REQUEST | |
| 9.1.6.1 | FDD Message | |
| 9.1.6.2 | TDD Message | |
| 9.1.7 | RADIO LINK ADDITION RESPONSE | |
| 9.1.7.1 | FDD Message | |
| 9.1.7.2 | TDD Message | |
| | . 1717 1710/1914 | |
| 918 | | |
| 9.1.8 | RADIO LINK ADDITION FAILURE | 291 |
| 9.1.8.1 | RADIO LINK ADDITION FAILUREFDD Message | 291 291 |
| | RADIO LINK ADDITION FAILURE | |

| 9.1.10 | RADIO LINK DELETION RESPONSE | 294 |
|----------|--|-----|
| 9.1.11 | RADIO LINK RECONFIGURATION PREPARE | |
| 9.1.11.1 | FDD Message | 295 |
| 9.1.11.2 | TDD Message | |
| 9.1.12 | RADIO LINK RECONFIGURATION READY | |
| 9.1.12.1 | FDD Message | |
| 9.1.12.2 | TDD Message | |
| 9.1.13 | RADIO LINK RECONFIGURATION COMMIT | |
| 9.1.14 | RADIO LINK RECONFIGURATION FAILURE | |
| 9.1.15 | RADIO LINK RECONFIGURATION CANCEL | |
| 9.1.16 | RADIO LINK RECONFIGURATION REQUEST | |
| 9.1.16.1 | FDD Message | |
| 9.1.16.2 | TDD Message | |
| 9.1.17 | RADIO LINK RECONFIGURATION RESPONSE | |
| 9.1.17.1 | FDD Message | |
| 9.1.17.2 | TDD Message | |
| 9.1.18 | RADIO LINK FAILURE INDICATION | |
| 9.1.19 | RADIO LINK RESTORE INDICATION | |
| 9.1.20 | DL POWER CONTROL REQUEST [FDD] | |
| 9.1.21 | PHYSICAL CHANNEL RECONFIGURATION REQUEST | |
| 9.1.21.1 | FDD Message | |
| 9.1.21.2 | TDD Message | |
| 9.1.22 | PHYSICAL CHANNEL RECONFIGURATION COMMAND | |
| 9.1.23 | PHYSICAL CHANNEL RECONFIGURATION FAILURE | |
| 9.1.24 | UPLINK SIGNALLING TRANSFER INDICATION | |
| 9.1.24.1 | FDD Message | |
| 9.1.24.2 | TDD Message | |
| 9.1.24A | GERAN UPLINK SIGNALLING TRANSFER INDICATION | |
| 9.1.25 | DOWNLINK SIGNALLING TRANSFER REQUEST | |
| 9.1.26 | RELOCATION COMMIT | |
| 9.1.27 | PAGING REQUEST | |
| 9.1.28 | DEDICATED MEASUREMENT INITIATION REQUEST | |
| 9.1.29 | DEDICATED MEASUREMENT INITIATION RESPONSE | |
| 9.1.30 | DEDICATED MEASUREMENT INITIATION FAILURE | |
| 9.1.31 | DEDICATED MEASUREMENT REPORT | |
| 9.1.32 | DEDICATED MEASUREMENT TERMINATION REQUEST | |
| 9.1.33 | DEDICATED MEASUREMENT FAILURE INDICATION | |
| 9.1.34 | COMMON TRANSPORT CHANNEL RESOURCES RELEASE REQUEST | |
| 9.1.35 | COMMON TRANSPORT CHANNEL RESOURCES REQUEST | |
| 9.1.36 | COMMON TRANSPORT CHANNEL RESOURCES RESPONSE | 343 |
| 9.1.36.1 | FDD Message | |
| 9.1.36.2 | TDD Message | |
| 9.1.37 | COMMON TRANSPORT CHANNEL RESOURCES FAILURE | 346 |
| 9.1.38 | COMPRESSED MODE COMMAND [FDD] | |
| 9.1.39 | ERROR INDICATION | |
| 9.1.40 | DL POWER TIMESLOT CONTROL REQUEST [TDD] | |
| 9.1.41 | RADIO LINK PREEMPTION REQUIRED INDICATION | |
| 9.1.42 | RADIO LINK CONGESTION INDICATION | |
| 9.1.43 | COMMON MEASUREMENT INITIATION REQUEST | |
| 9.1.44 | COMMON MEASUREMENT INITIATION RESPONSE | |
| 9.1.45 | COMMON MEASUREMENT INITIATION FAILURE | |
| 9.1.46 | COMMON MEASUREMENT REPORT | |
| 9.1.47 | COMMON MEASUREMENT TERMINATION REQUEST | 352 |
| 9.1.48 | COMMON MEASUREMENT FAILURE INDICATION | |
| 9.1.49 | INFORMATION EXCHANGE INITIATION REQUEST | |
| 9.1.50 | INFORMATION EXCHANGE INITIATION RESPONSE | |
| 9.1.51 | INFORMATION EXCHANGE INITIATION FAILURE | |
| 9.1.52 | INFORMATION REPORT | |
| 9.1.53 | INFORMATION EXCHANGE TERMINATION REQUEST | |
| 9.1.54 | INFORMATION EXCHANGE FAILURE INDICATION | |
| 9.1.55 | RESET REQUEST | |
| 9 1 56 | RESET RESPONSE | 358 |

| 9.1.57 | RADIO LINK ACTIVATION COMMAND | 358 |
|-----------|---|------------|
| 9.1.57.1 | FDD Message | 358 |
| 9.1.57.2 | TDD Message | |
| 9.1.58 | RADIO LINK PARAMETER UPDATE INDICATION | 359 |
| 9.1.58.1 | FDD Message | 359 |
| 9.1.58.2 | TDD Message | 359 |
| 9.1.59 | UE MEASUREMENT INITIATION REQUEST [TDD] | 360 |
| 9.1.60 | UE MEASUREMENT INITIATION RESPONSE [TDD] | 360 |
| 9.1.61 | UE MEASUREMENT INITIATION FAILURE [TDD] | 360 |
| 9.1.62 | UE MEASUREMENT REPORT [TDD] | 360 |
| 9.1.63 | UE MEASUREMENT TERMINATION REQUEST [TDD] | 361 |
| 9.1.64 | UE MEASUREMENT FAILURE INDICATION [TDD] | 361 |
| 9.1.65 | IUR INVOKE TRACE | 361 |
| 9.1.66 | IUR DEACTIVATE TRACE | 361 |
| 9.1.67 | MBMS ATTACH COMMAND | 362 |
| 9.1.68 | MBMS DETACH COMMAND | |
| 9.1.69 | DIRECT INFORMATION TRANSFER | 363 |
| 9.1.70 | ENHANCED RELOCATION REQUEST | 364 |
| 9.1.71 | ENHANCED RELOCATION RESPONSE | 364 |
| 9.1.72 | ENHANCED RELOCATION FAILURE | 364 |
| 9.1.73 | ENHANCED RELOCATION CANCEL | 364 |
| 9.1.74 | ENHANCED RELOCATION SIGNALLING TRANSFER | 365 |
| 9.1.75 | ENHANCED RELOCATION RELEASE | 365 |
| 9.1.76 | MBSFN MCCH INFORMATION (FDD) | |
| 9.1.77 | SECONDARY UL FREQUENCY REPORT | 366 |
| 9.1.77.1 | FDD Message | 366 |
| 9.1.78 | SECONDARY UL FREQUENCY UPDATE INDICATION | 366 |
| 9.1.78.1 | FDD Message | |
| 9.2 | Information Element Functional Definition and Contents | |
| 9.2.0 | General | 366 |
| 9.2.1 | Common Parameters | 366 |
| 9.2.1.1 | Allocation/Retention Priority | |
| 9.2.1.2 | Allowed Queuing Time | |
| 9.2.1.2A | Allowed Rate Information | |
| 9.2.1.2B | Altitude and Direction | |
| 9.2.1.2C | Antenna Co-location Indicator | |
| 9.2.1.2D | Alternative Format Reporting Indicator | |
| 9.2.1.3 | Binding ID | |
| 9.2.1.4 | BLER | |
| 9.2.1.4A | Block STTD Indicator | |
| 9.2.1.4B | Burst Mode Parameters | |
| 9.2.1.5 | Cause | |
| 9.2.1.5A | Cell Geographical Area Identity (Cell GAI) | |
| 9.2.1.5B | Cell Geographical Area Additional Shapes (Cell GAI Additional Shapes) | |
| 9.2.1.5C | Cell Capacity Class Value | |
| 9.2.1.5D | Cell Global Identifier (CGI) | |
| 9.2.1.6 | Cell Identifier (C-ID) | |
| 9.2.1.7 | Cell Individual Offset | |
| 9.2.1.8 | Cell Parameter ID | |
| 9.2.1.9 | CFN | |
| 9.2.1.10 | CFN Offset | |
| 9.2.1.11 | CN CS Domain Identifier | |
| 9.2.1.11A | V 1 | |
| 9.2.1.12 | CN PS Domain Identifier | |
| 9.2.1.12A | • | |
| 9.2.1.12B | 3 71 | |
| 9.2.1.12C | 71 | |
| 9.2.1.12D | | |
| 9.2.1.12E | | |
| 9.2.1.12F | 1 | |
| 9.2.1.12G | Coverage Indicator | 382 382 |

| 9.2.1.14 | C-RNTI | |
|--------------------------|--|-----|
| 9.2.1.14A | CTFC | |
| 9.2.1.15 | DCH Combination Indicator | |
| 9.2.1.16 | DCH ID | |
| 9.2.1.16A | DCH Information Response | |
| 9.2.1.17 | Dedicated Measurement Object Type | |
| 9.2.1.18 | Dedicated Measurement Type | |
| 9.2.1.19 | Dedicated Measurement Value | |
| 9.2.1.19A | Dedicated Measurement Value Information | |
| 9.2.1.19Aa | Delayed Activation | |
| 9.2.1.19Ab | Delayed Activation Update | |
| 9.2.1.19B | DGPS Corrections | |
| 9.2.1.19C | Discard Timer | |
| 9.2.1.20 9.2.1.21 | Diversity Control Field | |
| 9.2.1.21 9.2.1.21A | DL Power | |
| 9.2.1.21A 9.2.1.22 | Downlink SIR Target | |
| 9.2.1.23 | DPCH Constant Value | |
| 9.2.1.24 | D-RNTI | |
| 9.2.1.25 | D-RNTI Release Indication | |
| 9.2.1.26 | DRX Cycle Length Coefficient | |
| 9.2.1.26A | DSCH ID | |
| 9.2.1.26Aa | DSCH Initial Window Size | |
| 9.2.1.26B | DSCH Flow Control Information. | |
| 9.2.1.26Ba | DSCH-RNTI | |
| 9.2.1.26Bb | Extended GSM Cell Individual Offset | |
| 9.2.1.26C | FACH Flow Control Information. | |
| 9.2.1.27 | FACH Initial Window Size | 393 |
| 9.2.1.28 | FACH Priority Indicator | 393 |
| 9.2.1.28A | FN Reporting Indicator | 393 |
| 9.2.1.29 | Frame Handling Priority | |
| 9.2.1.30 | Frame Offset | 394 |
| 9.2.1.30A | GA Point with Uncertainty | |
| 9.2.1.30B | GA Ellipsoid Point with Uncertainty Ellipse | |
| 9.2.1.30C | GA Ellipsoid Point with Altitude | |
| 9.2.1.30D | GA Ellipsoid Point with Altitude and Uncertainty Ellipsoid | |
| 9.2.1.30E | GA Ellipsoid Arc | |
| 9.2.1.30F | Geographical Coordinates | |
| 9.2.1.30Fa 9.2.1.30Fb | GERAN Cell CapabilityGERAN Classmark | |
| 9.2.1.30Fb 9.2.1.30Fc | GERAN System Information | |
| 9.2.1.30G | GPS Almanac | |
| 9.2.1.30H | GPS Ionospheric Model | |
| 9.2.1.30I | GPS Navigation Model and Time Recovery | |
| 9.2.1.30J | GPS Real-Time Integrity | |
| 9.2.1.30K | GPS Receiver Geographical Position (GPS RX Pos) | |
| 9.2.1.30L | GPS UTC Model | |
| 9.2.1.30M | Guaranteed Rate Information | |
| 9.2.1.30N | HCS Prio | 400 |
| 9.2.1.30NA | HS-DSCH Information To Modify Unsynchronised | 401 |
| 9.2.1.30Na | HS-DSCH Initial Capacity Allocation | 402 |
| 9.2.1.30Nb | HS-DSCH Initial Window Size | 404 |
| 9.2.1.300 | HS-DSCH MAC-d Flow ID | |
| 9.2.1.30OA | HS-DSCH MAC-d Flows Information | |
| 9.2.1.30OB | HS-DSCH MAC-d Flows To Delete | |
| 9.2.1.30OC | HS-DSCH MAC-d PDU Size Format | |
| 9.2.1.30Oa | HS-DSCH Physical Layer Category | |
| 9.2.1.30P | HS-DSCH-RNTI | |
| 9.2.1.30Q | HS-DSCH Information To Modify | |
| 9.2.1.30R 9.2.1.30S | HS-SCCH Code Change Indicator | |
| 9.2.1.30S 9.2.1.30T | IMEI | |
| /·2·1·JUI | 11/12/1 | |

| 9.2.1.30U | IMEISV | 412 |
|----------------------------|---|-----|
| 9.2.1.30V | HS-PDSCH Code Change Indicator [FDD] | |
| 9.2.1.30W | HS-PDSCH Code Change Grant [FDD] | |
| 9.2.1.31 | IMSI | |
| 9.2.1.31A | Information Exchange ID | |
| 9.2.1.31B | Information Exchange Object Type | |
| 9.2.1.31C | Information Report Characteristics | |
| 9.2.1.31D | Information Threshold | |
| 9.2.1.31E | Information Type | |
| 9.2.1.31F | IPDL Parameters | |
| 9.2.1.31G | Inter-frequency Cell Information | |
| 9.2.1.32 | L3 Information | |
| 9.2.1.33 | Limited Power Increase | |
| 9.2.1.33A | Load Value | |
| 9.2.1.34 | MAC-c/sh SDU Length | |
| 9.2.1.34A | MAC-d PDU Size | |
| 9.2.1.34Aa | MAC-hs Guaranteed Bit Rate | |
| 9.2.1.34Ab | MAC-hs Reordering Buffer Size for RLC-UM | 419 |
| 9.2.1.34Ab | MAC-hs Reset Indicator | |
| 9.2.1.34B 9.2.1.34C | MAC-hs Window Size | |
| 9.2.1.34C 9.2.1.34D | MAC PDU Size Extended | |
| 9.2.1.34D 9.2.1.35 | Maximum Allowed UL Tx Power | |
| 9.2.1.35 9.2.1.35A | Measurement Availability Indicator | |
| 9.2.1.35A 9.2.1.35B | • | |
| 9.2.1.33 B 9.2.1.36 | Measurement Change Time | |
| | | |
| 9.2.1.36A | Measurement Hysteresis Time | |
| 9.2.1.37 | Measurement ID | |
| 9.2.1.38 | | |
| 9.2.1.38A | Measurement Recovery Behavior | |
| 9.2.1.38B | Measurement Recovery Reporting Indicator | |
| 9.2.1.38C 9.2.1.39 | Measurement Recovery Support Indicator | |
| | | |
| 9.2.1.39A 9.2.1.40 | Message Structure | |
| | Message Type | |
| 9.2.1.41 | Multiple URAs Indicator | |
| 9.2.1.41a | NACC Related Data | |
| 9.2.1.41A | Neighbouring UMTS Cell Information | |
| 9.2.1.41B | Neighbouring FDD Cell Information | |
| 9.2.1.41C | Neighbouring GSM Cell Information | |
| 9.2.1.41D | Neighbouring TDD Cell Information | |
| 9.2.1.41Dd | Neighbouring TDD Cell Measurement Information LCR | |
| 9.2.1.41De | Neighbouring E-UTRA Cell Information | |
| 9.2.1.41Df | EARFCN | |
| 9.2.1.41E | Paging Cause | |
| 9.2.1.41F | Paging Record Type | |
| 9.2.1.41Fa | Partial Reporting Indicator | |
| 9.2.1.41G | Neighbouring FDD Cell Measurement Information | |
| 9.2.1.41H | Neighbouring TDD Cell Measurement Information | |
| 9.2.1.41I | NRT Load Information Value | |
| 9.2.1.42 | Payload CRC Present Indicator | |
| 9.2.1.43 | PCCPCH Power | |
| 9.2.1.44 | Primary CPICH Power | |
| 9.2.1.45 | Primary Scrambling Code | |
| 9.2.1.45A | Priority Queue ID | |
| 9.2.1.45B | Process Memory Size | |
| 9.2.1.46 | Puncture Limit | |
| 9.2.1.46A | QE-Selector | |
| 9.2.1.47 | RANAP Relocation Information | |
| 9.2.1.48 | Report Characteristics | |
| 9.2.1.48a | Report Periodicity | |
| 9.2.1.48A | Requested Data Value | |
| 9 2 1 48B | Requested Data Value Information | 443 |

| 9.2.1.48C | Restriction State Indicator | 443 |
|------------|--|-----|
| 9.2.1.48D | RLC Mode | 443 |
| 9.2.1.49 | RL ID | |
| 9.2.1.49A | RL Specific DCH Information | 444 |
| 9.2.1.50 | RNC-ID | |
| 9.2.1.50a | Extended RNC-ID | 444 |
| 9.2.1.50A | SAT ID | 444 |
| 9.2.1.50B | RT Load Value | 445 |
| 9.2.1.51 | SCH Time Slot | 445 |
| 9.2.1.51A | Scheduling Priority Indicator | 445 |
| 9.2.1.52 | Service Area Identifier (SAI) | 445 |
| 9.2.1.52A | SFN | |
| 9.2.1.52B | SFN-SFN Measurement Threshold Information | 446 |
| 9.2.1.52C | SFN-SFN Measurement Value Information | 446 |
| 9.2.1.52Ca | Shared Network Area (SNA) Information | 447 |
| 9.2.1.52D | SID | 448 |
| 9.2.1.53 | S-RNTI | 448 |
| 9.2.1.53a | S-RNTI Group | 448 |
| 9.2.1.54 | Sync Case | 449 |
| 9.2.1.54A | T1 | 449 |
| 9.2.1.55 | TFCI Presence | 449 |
| 9.2.1.56 | Time Slot | 449 |
| 9.2.1.56A | TNL QoS | |
| 9.2.1.57 | ToAWE | |
| 9.2.1.58 | ToAWS | 450 |
| 9.2.1.58a | Trace Depth | |
| 9.2.1.58b | Trace Recording Session Reference | |
| 9.2.1.58c | Trace Reference | |
| 9.2.1.58A | Traffic Class | 451 |
| 9.2.1.59 | Transaction ID | |
| 9.2.1.59A | Transmitted Carrier Power | |
| 9.2.1.59B | T _{UTRAN-GPS} Accuracy Class | |
| 9.2.1.59C | T _{UTRAN-GPS} Measurement Threshold Information | |
| 9.2.1.59D | T _{UTRAN-GPS} Measurement Value Information | |
| 9.2.1.60 | Transport Bearer ID | |
| 9.2.1.61 | Transport Bearer Request Indicator | |
| 9.2.1.62 | Transport Layer Address | |
| 9.2.1.63 | Transport Format Combination Set (TFCS) | |
| 9.2.1.64 | Transport Format Set | |
| 9.2.1.65 | TrCH Source Statistics Descriptor | |
| 9.2.1.66 | UARFCN | |
| 9.2.1.66A | UE Identity | 457 |
| 9.2.1.67 | UL FP Mode | |
| 9.2.1.68 | UL Interference Level | |
| 9.2.1.68A | Uncertainty Ellipse | |
| 9.2.1.68B | Unidirectional DCH Indicator | |
| 9.2.1.69 | Uplink SIR | |
| 9.2.1.70 | URA ID | |
| 9.2.1.70A | UTRAN Access Point Position | |
| 9.2.1.70B | URA Information | |
| 9.2.1.70C | User Plane Congestion Fields Inclusion | |
| 9.2.1.71 | UTRAN Cell Identifier (UC-ID) | |
| 9.2.1.72 | Neighbouring TDD Cell Information LCR | |
| 9.2.1.73 | Permanent NAS UE Identity | |
| 9.2.1.74 | SFN-SFN Measurement Reference Point Position | |
| 9.2.1.75 | UTRAN Access Point Position with Altitude | |
| 9.2.1.76 | SFN-SFN Measurement Time Stamp | |
| 9.2.1.77 | SFN-SFN Value | |
| 9.2.1.78 | SCTD Indicator | |
| 9.2.1.79 | Congestion Cause | |
| 9.2.1.80 | TMGI | |
| 9.2.1.81 | Transmission Mode | |

| 9.2.1.82 | Access Point Name | |
|-------------------------|--|-----------------|
| 9.2.1.83 | IP Multicast Address | |
| 9.2.1.84 | MBMS Bearer Service Full Address | |
| 9.2.1.85 | Provided Information | |
| 9.2.1.86 | MBMS Channel Type Information | |
| 9.2.1.87 | MBMS Preferred Frequency Layer Information | |
| 9.2.1.88 | E-DCH DDI Value | 465 |
| 9.2.1.89 | E-DCH MAC-d Flow Multiplexing List | 465 |
| 9.2.1.90 | E-DCH MAC-d Flows To Delete | |
| 9.2.1.91 | E-DCH MAC-d Flow ID | |
| 9.2.1.91A | E-DCH MAC-d PDU Size Format | |
| 9.2.1.92 | E-DCH Logical Channel Information | |
| 9.2.1.93 | E-DCH Logical Channel To Modify | |
| 9.2.1.94 | E-RNTI | |
| 9.2.1.95 | E-DCH Processing Overload Level | |
| 9.2.1.96 | E-DCH Power Offset for Scheduling Info | |
| 9.2.1.97 | Logical channel ID | |
| 9.2.1.98 9.2.1.99 | MAC-es Guaranteed Bit Rate | |
| | Maximum Number of Retransmissions for E-DCH | |
| 9.2.1.100 | Scheduling Information | |
| 9.2.1.101 9.2.1.102 | DGANSS Corrections | |
| 9.2.1.102 | GANSS Almanac | |
| 9.2.1.103 | GANSS Almanac GANSS Clock Model | |
| 9.2.1.104 9.2.1.104a | GANSS Clock Models | |
| 9.2.1.104a 9.2.1.105 | GANSS Ionospheric Model | |
| 9.2.1.105 9.2.1.105a | GANSS Additional Ionospheric Model | |
| 9.2.1.106 | GANSS Navigation Model | |
| 9.2.1.107 | GANSS Orbit Model | |
| 9.2.1.107a | GANSS Additional Orbit Models | |
| 9.2.1.108 | GANSS Real Time Integrity | |
| 9.2.1.109 | GANSS Receiver Geographical Position (GANSS RX Pos) | |
| 9.2.1.110 | GANSS Time Model | |
| 9.2.1.110a | GANSS Additional Time Models | |
| 9.2.1.111 | GANSS UTC Model | 484 |
| 9.2.1.111a | GANSS Additional UTC Models | |
| 9.2.1.112 | T _{UTRAN-GANSS} Accuracy Class | |
| 9.2.1.113 | T _{UTRAN-GANSS} Measurement Threshold Information | 487 |
| 9.2.1.114 | T _{UTRAN-GANSS} Measurement Value Information | 487 |
| 9.2.1.115 | GANSS Reference Time | |
| 9.2.1.116 | HARQ Memory Partitioning | 490 |
| 9.2.1.117 | Multiple PLMN List | |
| 9.2.1.118 | GANSS Data Bit Assistance | 491 |
| 9.2.1.119 | GANSS ID | |
| 9.2.1.119a | GANSS Time ID | |
| 9.2.1.120 | GANSS Navigation Model And Time Recovery | |
| 9.2.1.120a | GANSS Additional Navigation Models And Time Recovery | |
| 9.2.1.121 | GANSS Signal ID | |
| 9.2.1.122 | GANSS Transmission Time | |
| 9.2.1.122a | GANSS Earth Orientation Parameters | |
| 9.2.1.122b | SBAS ID | |
| 9.2.1.122c | GANSS Auxiliary Information | |
| 9.2.1.122d | Additional Ionospheric Model Request | |
| 9.2.1.122e | Earth Orientation Parameters Request | |
| 9.2.1.122f | GANSS Additional Navigation Models And Time Recovery Request | |
| 9.2.1.122g | GANSS Additional UTC Models Request | |
| 9.2.1.122h 9.2.1.123 | GANSS Auxiliary Information Request | |
| 9.2.1.123 | SixtyfourQAM DL Support Indicator | |
| 9.2.1.124 | RANAP Enhanced Relocation Information Request | |
| 9.2.1.123 | Released CN Domain | |
| 9.2.1.120 | Secondary CCPCH system information MBMS | |
| 1.4.1.141 | Secondary Cer err system miorination with the | 1 90 |

| 9.2.1.128 | MBSFN Cluster Identity | 498 |
|-----------------------|--|-----|
| 9.2.1.129 | MBSFN Scheduling Transmission Time Interval | |
| 9.2.1.130 | MAC-ehs Reset Timer | |
| 9.2.1.131 | Enhanced FACH Support Indicator | |
| 9.2.1.132 | Enhanced PCH Capability | |
| 9.2.1.133 | Priority Queue Information for Enhanced FACH/PCH | |
| 9.2.1.134 | MIMO Activation Indicator | |
| 9.2.1.135 | MIMO Mode Indicator | |
| 9.2.1.136 | DL RLC PDU Size Format | |
| 9.2.1.137 | UE Aggregate Maximum Bit Rate | |
| 9.2.1.138 | DGNSS Validity Period | |
| 9.2.2 | FDD Specific Parameters. | |
| 9.2.2.a | ACK-NACK Repetition Factor | |
| 9.2.2.b | ACK Power Offset | |
| 9.2.2.A | Active Pattern Sequence Information | |
| 9.2.2.B | Adjustment Period | |
| 9.2.2.C | Adjustment Ratio | |
| 9.2.2.Ca | Bundling Mode Indicator | |
| 9.2.2.D | Cell Capability Container FDD | |
| 9.2.2.E | Cell Portion ID | |
| 9.2.2.1 | Chip Offset | |
| 9.2.2.2 | Closed Loop Mode1 Support Indicator | |
| 9.2.2.3 | Closed Loop Mode2 Support Indicator | |
| 9.2.2.3A | Closed Loop Timing Adjustment Mode | |
| 9.2.2.4 | Compressed Mode Method | |
| 9.2.2.4A | DCH FDD Information | |
| 9.2.2.4B | E-DCH FDD Information | |
| 9.2.2.4C | E-DCH FDD Information Response | |
| 9.2.2.4D | E-DCH FDD DL Control Channel Information | |
| 9.2.2.4E | E-DCH RL Indication | |
| 9.2.2.4F | E-DCH FDD Information To Modify | |
| 9.2.2.4G | E-DCH Transport Format Combination Set Information (E-TFCS Information) | |
| 9.2.2.4J | E-TTI | |
| 9.2.2.4K | E-DPCCH Power Offset | |
| 9.2.2.4KA | Void | |
| 9.2.2.4L | E-DCH HARQ Power Offset FDD | |
| 9.2.2.4M | Void | |
| 9.2.2.4MA | Void | |
| 9.2.2.4MB | Void | |
| 9.2.2.4MC | E-DCH MAC-d Flows Information | |
| 9.2.2.4MD | Void | |
| 9.2.2.4ME | Void | |
| 9.2.2.4MF | Void | |
| 9.2.2.4MG | E-DCH Maximum Bitrate | |
| 9.2.2.4MH | Void | |
| 9.2.2.4MI | E-DCH Reference Power Offset | |
| 9.2.2.4MJ | Void | |
| 9.2.2.4N | Maximum Number of Bits per MAC-e PDU for Non-scheduled Transmission | |
| 9.2.2.40 | HARQ Process Allocation For 2ms TTI | |
| 9.2.2.4P | Reference E-TFCI Power Offset | |
| 9.2.2.4Q | Extended Reference E-TFCI Power Offset | |
| 9.2.2.4R | Extended Maximum Number of Bits per MAC-e PDU for Non-scheduled Transmission | |
| 9.2.2.4S | Transport Bearer Not Requested Indicator | |
| 9.2.2.4T | Transport Bearer Not Setup Indicator | |
| 9.2.2.41 | D-Field Length | |
| 9.2.2.6 | Diversity Control Field | |
| 9.2.2.7 | Diversity Indication | |
| 9.2.2.8 | Diversity Mode | |
| 9.2.2.9 | DL DPCH Slot Format | |
| 9.2.2.9A | DL DPCH Timing Adjustment | |
| 9.2.2.10 | DL Power | |
| 9.2.2.10 9.2.2.10A | DI Power Ralancing Information | 521 |

| 9.2.2.10B | DL Power Balancing Activation Indicator | 522 |
|------------------------|--|-----|
| 9.2.2.10C | DL Reference Power Information | 522 |
| 9.2.2.10D | DL Power Balancing Updated Indicator | 523 |
| 9.2.2.11 | DL Scrambling Code | 523 |
| 9.2.2.12 | Downlink Frame Type | 523 |
| 9.2.2.12A | DPC Mode | 523 |
| 9.2.2.13 | DRAC Control | 523 |
| 9.2.2.13A | DSCH FDD Information | 524 |
| 9.2.2.13B | DSCH FDD Information Response | 524 |
| 9.2.2.13Bb | DSCH-RNTI | 524 |
| 9.2.2.13C | FDD DCHs To Modify | 524 |
| 9.2.2.13D | Enhanced DSCH PC | |
| 9.2.2.13E | Enhanced DSCH PC Counter | |
| 9.2.2.13F | Enhanced DSCH PC Indicator | |
| 9.2.2.13G | Enhanced DSCH PC Wnd | |
| 9.2.2.13H | Enhanced DSCH Power Offset | |
| 9.2.2.13I | Enhanced Primary CPICH Ec/No | |
| 9.2.2.14 | FDD DL Channelisation Code Number | |
| 9.2.2.14A | FDD DL Code Information | |
| 9.2.2.15 | FDD S-CCPCH Offset | |
| 9.2.2.16 | FDD TPC Downlink Step Size | |
| 9.2.2.16A | First RLS Indicator | |
| 9.2.2.17 | Gap Position Mode | |
| 9.2.2.18 | Gap Period (TGP) | |
| 9.2.2.19 | Gap Starting Slot Number (SN) | |
| 9.2.2.19a | HS-DSCH FDD Information | |
| 9.2.2.19aa | HS-DSCH FDD Secondary Serving Information | |
| 9.2.2.19b | HS-DSCH FDD Information Response | |
| 9.2.2.19ba | HS-DSCH FDD Secondary Serving Information Response | |
| 9.2.2.19bb | HS-DSCH FDD Secondary Serving Information To Modify | |
| 9.2.2.19bc | HS-DSCH FDD Secondary Serving Information To Modify Unsynchronised | |
| 9.2.2.19c | HS-DSCH FDD Update Information | |
| 9.2.2.19ca | HS-DSCH FDD Secondary Serving Update Information | 531 |
| 9.2.2.19C | HS-DSCH configured indicator | |
| 9.2.2.19d | HS-SCCH Power Offset | |
| 9.2.2.19e | E-DCH FDD Update Information | |
| 9.2.2.19f | HS-DSCH Serving Cell Change Information | |
| 9.2.2.19g | HS-DSCH Serving Cell Change Information Response | |
| 9.2.2.19ga | HS-DSCH Secondary Serving Cell Change Information Response | |
| 9.2.2.19G 9.2.2.19h | HS-DSCH TB Size Table Indicator | |
| | E-DCH Serving Cell Change Information Response | |
| 9.2.2.20 9.2.2.21 | IB_SG_POSIB_SG_REP | |
| 9.2.2.21 9.2.2.21a | Inner Loop DL PC Status | |
| 9.2.2.21a 9.2.2.21b | Initial DL DPCH Timing Adjustment Allowed | |
| 9.2.2.210 9.2.2.21A | Limited Power Increase | |
| 9.2.2.21A 9.2.2.21B | IPDL FDD Parameters | |
| 9.2.2.21B 9.2.2.21C | Length of TFCI2 | |
| 9.2.2.21C 9.2.2.21D | Void | |
| 9.2.2.21E | Void | |
| 9.2.2.21F | Void | |
| 9.2.2.22 | Max Adjustment Period | |
| 9.2.2.23 | Max Adjustment Step | |
| 9.2.2.24 | Max Number of UL DPDCHs. | |
| 9.2.2.24a | CQI Feedback Cycle k | |
| 9.2.2.24b | CQI Power Offset | |
| 9.2.2.24c | CQI Repetition Factor | |
| 9.2.2.24d | Measurement Power Offset | |
| 9.2.2.24e | Maximum Set of E-DPDCHs | |
| 9.2.2.24f | Void | |
| 9.2.2.24A | Min DL Channelisation Code Length | |
| 9.2.2.25 | Min UL Channelisation Code Length | |
| | ϵ | |

| 9.2.2.26 | Multiplexing Position | 537 |
|-----------|--|-----|
| 9.2.2.26a | NACK Power Offset | 537 |
| 9.2.2.26A | Number of DL Channelisation Codes | 537 |
| 9.2.2.27 | Pattern Duration (PD) | 538 |
| 9.2.2.27a | PC Preamble | 538 |
| 9.2.2.27A | PDSCH Code Mapping | 538 |
| 9.2.2.27B | Phase Reference Update Indicator | 538 |
| 9.2.2.28 | Power Adjustment Type | 538 |
| 9.2.2.29 | Power Control Mode (PCM) | 538 |
| 9.2.2.30 | Power Offset | 538 |
| 9.2.2.31 | Power Resume Mode (PRM) | 538 |
| 9.2.2.31A | Preamble Signatures | 539 |
| 9.2.2.32 | Primary CPICH Ec/No | 539 |
| 9.2.2.32A | Primary CPICH Usage For Channel Estimation | 539 |
| 9.2.2.33 | Propagation Delay (PD) | 539 |
| 9.2.2.33a | Extended Propagation Delay | 539 |
| 9.2.2.33A | PRACH Minimum Spreading Factor | 539 |
| 9.2.2.34 | QE-Selector | 540 |
| 9.2.2.34a | Qth Parameter | 540 |
| 9.2.2.34A | RACH Sub Channel Numbers | 540 |
| 9.2.2.35 | RL Set ID | 540 |
| 9.2.2.35a | RL Specific E-DCH Information | 540 |
| 9.2.2.35A | Received Total Wide Band Power | 540 |
| 9.2.2.36 | S-Field Length | 541 |
| 9.2.2.36A | Void | 541 |
| 9.2.2.37 | Scrambling Code Change | 541 |
| 9.2.2.37A | Scrambling Code Number | 541 |
| 9.2.2.37B | Secondary CCPCH Info | 541 |
| 9.2.2.38 | Secondary CCPCH Slot Format | 541 |
| 9.2.2.38A | Secondary CPICH Information | |
| 9.2.2.38B | Secondary CPICH Information Change | |
| 9.2.2.38C | Serving E-DCH RL | |
| 9.2.2.39 | Slot Number (SN) | 542 |
| 9.2.2.39a | Split Type | |
| 9.2.2.39A | SRB Delay | 542 |
| 9.2.2.40 | SSDT Cell Identity | |
| 9.2.2.40A | SSDT Cell Identity for EDSCHPC | |
| 9.2.2.41 | SSDT Cell Identity Length | |
| 9.2.2.42 | SSDT Indication | |
| 9.2.2.43 | SSDT Support Indicator | |
| 9.2.2.44 | STTD Indicator | |
| 9.2.2.45 | STTD Support Indicator | |
| 9.2.2.45A | Synchronisation Indicator | |
| 9.2.2.46 | TFCI Signalling Mode | |
| 9.2.2.46A | TFCI PC Support Indicator | |
| 9.2.2.47 | Transmission Gap Distance (TGD) | |
| 9.2.2.47A | Transmission Gap Pattern Sequence Information | |
| 9.2.2.47B | Transmission Gap Pattern Sequence Scrambling Code Information | |
| 9.2.2.48 | Transmit Diversity Indicator | |
| 9.2.2.49 | Transmit Gap Length (TGL) | |
| 9.2.2.50 | Tx Diversity Indicator | |
| 9.2.2.50A | UE Support Of Dedicated Pilots For Channel Estimation | |
| 9.2.2.50B | UE Support Of Dedicated Pilots For Channel Estimation Of HS-DSCH | |
| 9.2.2.51 | UL/DL Compressed Mode Selection | |
| 9.2.2.52 | UL DPCCH Slot Format | |
| 9.2.2.52A | UL DPDCH Indicator for E-DCH operation | |
| 9.2.2.53 | UL Scrambling Code | |
| 9.2.2.54 | Uplink Delta SIR | |
| 9.2.2.55 | Uplink Delta SIR After | |
| 9.2.2.56 | DPC Mode Change Support Indicator | |
| 9.2.2.57 | HARQ Preamble Mode Activation Indicator | 547 |

| 9.2.2.59 | Frequency Band Indicator | 547 |
|-----------|--|-----|
| 9.2.2.60 | E-RGCH Release Indicator | 548 |
| 9.2.2.61 | E-AGCH Power Offset | |
| 9.2.2.61A | E-AGCH Table Choice | 548 |
| 9.2.2.62 | E-RGCH Power Offset | 549 |
| 9.2.2.63 | E-HICH Power Offset | |
| 9.2.2.64 | E-RGCH 2-Index-Step Threshold | |
| 9.2.2.65 | E-RGCH 3-Index-Step Threshold | |
| 9.2.2.66 | HARQ Info for E-DCH | |
| 9.2.2.67 | DCH Indicator For E-DCH-HSDPA Operation | |
| 9.2.2.68 | E-RGCH and E-HICH Channelisation Code Validity Indicator | |
| 9.2.2.69 | E-DCH Minimum Set E-TFCI Validity Indicator | |
| 9.2.2.70 | Fast Reconfiguration Mode | |
| 9.2.2.71 | Fast Reconfiguration Permission | |
| 9.2.2.72 | Continuous Packet Connectivity DTX-DRX Information | |
| 9.2.2.73 | Continuous Packet Connectivity DTX-DRX Information To Modify | |
| 9.2.2.74 | Continuous Packet Connectivity HS-SCCH less Information | |
| 9.2.2.75 | Continuous Packet Connectivity HS-SCCH less Information Response | |
| 9.2.2.75A | Continuous Packet Connectivity HS-SCCH Less Deactivate Indicator | 553 |
| 9.2.2.76 | MIMO Activation Indicator | |
| 9.2.2.77 | MIMO Mode Indicator | |
| 9.2.2.78 | MIMO Information Response | 554 |
| 9.2.2.79 | SixtyfourQAM DL Support Indicator | |
| 9.2.2.79A | Sixtyfour QAM Usage Allowed Indicator | 554 |
| 9.2.2.79B | SixtyfourQAM DL Usage Indicator | 554 |
| 9.2.2.80 | Enhanced FACH Support Indicator | |
| 9.2.2.81 | Enhanced PCH Support Indicator | |
| 9.2.2.82 | Priority Queue Information for Enhanced FACH/PCH | |
| 9.2.2.83 | SixteenQAM UL Information | |
| 9.2.2.84 | SixteenQAM UL Information To Modify | |
| 9.2.2.85 | F-DPCH Slot Format | |
| 9.2.2.86 | F-DPCH Slot Format Support Request | 555 |
| 9.2.2.87 | Max UE DTX Cycle | 555 |
| 9.2.2.88 | Enhanced PCH Capability | 555 |
| 9.2.2.89 | MAC-ehs Reset Timer | 555 |
| 9.2.2.90 | SixteenQAM UL Operation Indicator | 555 |
| 9.2.2.91 | E-TFCI Boost Information | 556 |
| 9.2.2.92 | Common E-DCH Support Indicator | 556 |
| 9.2.2.93 | Common E-DCH MAC-d Flow Specific Information | 556 |
| 9.2.2.94 | Counting Information | 557 |
| 9.2.2.95 | Transmission Mode Information | |
| 9.2.2.96 | MBMS Neighbouring Cell Information | 557 |
| 9.2.2.97 | RLC Sequence Number | 558 |
| 9.2.2.98 | Time Stamp | 558 |
| 9.2.2.99 | HS-DSCH Preconfiguration Info | 558 |
| 9.2.2.100 | HS-DSCH Preconfiguration Setup | 560 |
| 9.2.2.101 | Secondary Serving Cell List | |
| 9.2.2.102 | Minimum Reduced E-DPDCH Gain Factor | 562 |
| 9.2.2.103 | UE Support Indicator Extension | |
| 9.2.2.104 | Power Offset For S-CPICH for MIMO | |
| 9.2.2.105 | Power Offset For S-CPICH for MIMO Request Indicator | 563 |
| 9.2.2.106 | Single Stream MIMO Activation Indicator | |
| 9.2.2.107 | Single Stream MIMO Mode Indicator | |
| 9.2.2.108 | HS-DSCH MAC-ehs Format | |
| 9.2.2.109 | Activation Information | |
| 9.2.2.110 | Additional E-DCH FDD Setup Information | |
| 9.2.2.111 | Additional E-DCH Configuration Change Information | |
| 9.2.2.112 | Additional E-DCH FDD Information | |
| 9.2.2.113 | Multicell E-DCH Transport Bearer Mode | 566 |
| 9.2.2.114 | Multicell E-DCH Information | |
| 9.2.2.115 | Additional E-DCH RL Specific Information To Setup | |
| 9.2.2.116 | Additional E-DCH RL Specific Information To Add | 567 |

| 9.2.2.117 | Additional E-DCH RL Specific Information To Modify | 567 |
|-----------|---|-----|
| 9.2.2.118 | Additional E-DCH MAC-d Flow Specific Information | |
| 9.2.2.119 | Multicell E-DCH RL Specific Information | 568 |
| 9.2.2.120 | Additional E-DCH FDD Information Response | 568 |
| 9.2.2.121 | Additional Modified E-DCH FDD Information Response | 569 |
| 9.2.2.122 | Additional E-DCH FDD Update Information | 570 |
| 9.2.2.123 | Cell Capability Container Extension FDD | 571 |
| 9.2.2.124 | Non-Serving RL Preconfiguration Setup | 572 |
| 9.2.2.125 | Non-Serving RL Preconfiguration Info | 573 |
| 9.2.3 | TDD Specific Parameters | 575 |
| 9.2.3.a | Alpha Value | 575 |
| 9.2.3.A | Block STTD Indicator | 575 |
| 9.2.3.1 | Burst Type | 575 |
| 9.2.3.1a | Cell Capability Container TDD | 575 |
| 9.2.3.1b | Cell Capability Container TDD LCR | 576 |
| 9.2.3.2 | CCTrCH ID | 576 |
| 9.2.3.2A | DCH TDD Information | 576 |
| 9.2.3.2B | DCH TDD Information Response | 577 |
| 9.2.3.2C | DL Timeslot Information | |
| 9.2.3.2D | DL Time Slot ISCP Info | 578 |
| 9.2.3.2E | DL Timeslot Information LCR | |
| 9.2.3.2F | DL Time Slot ISCP Info LCR | 579 |
| 9.2.3.3 | DPCH ID | 579 |
| 9.2.3.3a | DSCH TDD Information | 579 |
| 9.2.3.3aa | HS-DSCH TDD Information | 580 |
| 9.2.3.3ab | HS-DSCH TDD Information Response | 582 |
| 9.2.3.3ac | HS-DSCH TDD Update Information | 586 |
| 9.2.3.3ad | HS-SICH ID | 586 |
| 9.2.3.3ae | DSCH ID | 586 |
| 9.2.3.3af | DSCH Initial Window Size | 586 |
| 9.2.3.3ag | DSCH Flow Control Information | 587 |
| 9.2.3.3ah | DSCH-RNTI | 587 |
| 9.2.3.3ai | TSN-Length | |
| 9.2.3.3A | Maximum Number of Timeslots | |
| 9.2.3.3B | Maximum Number of UL Physical Channels per Timeslot | |
| 9.2.3.3C | Maximum Number of DL Physical Channels | |
| 9.2.3.3D | Maximum Number of DL Physical Channels per Timeslot | |
| 9.2.3.4 | Midamble Shift And Burst Type | 588 |
| 9.2.3.4A | Minimum Spreading Factor | 589 |
| 9.2.3.4B | IPDL TDD parameters | |
| 9.2.3.4Bb | IPDL TDD parameters LCR | 590 |
| 9.2.3.4C | Midamble shift LCR | |
| 9.2.3.4D | Neighbouring TDD Cell Information LCR | |
| 9.2.3.5 | Primary CCPCH RSCP | 591 |
| 9.2.3.5a | Primary CCPCH RSCP Delta | |
| 9.2.3.5A | PRACH Midamble | |
| 9.2.3.5B | RB Identity | 591 |
| 9.2.3.6 | Repetition Length | 591 |
| 9.2.3.7 | Repetition Period. | |
| 9.2.3.7A | Rx Timing Deviation | |
| 9.2.3.7B | Secondary CCPCH Info TDD | |
| 9.2.3.7C | Secondary CCPCH TDD Code Information | |
| 9.2.3.7D | Special Burst Scheduling | |
| 9.2.3.7E | Synchronisation Configuration | |
| 9.2.3.7F | Secondary CCPCH Info TDD LCR | |
| 9.2.3.7G | Secondary CCPCH TDD Code Information LCR | |
| 9.2.3.7H | Support of 8PSK | |
| 9.2.3.7I | TDD ACK NACK Power Offset | |
| 9.2.3.8 | TDD Channelisation Code | |
| 9.2.3.8a | TDD Channelisation Code LCR | |
| 9.2.3.8A | TDD DPCH Offset | |
| 9.2.3.8B | TDD DCHs To Modify | 596 |

| 9.2.3.8C | TDD DL Code Information | |
|------------------------|--|-----|
| 9.2.3.8D | TDD DL Code Information LCR | |
| 9.2.3.8E | TDD DL DPCH Time Slot Format LCR | 597 |
| 9.2.3.9 | TDD Physical Channel Offset | 597 |
| 9.2.3.10 | TDD TPC Downlink Step Size | |
| 9.2.3.10a | TDD TPC Uplink Step Size | |
| 9.2.3.10A | TDD UL Code Information | |
| 9.2.3.10B | TDD UL Code Information LCR | |
| 9.2.3.10C | TDD UL DPCH Time Slot Format LCR | |
| 9.2.3.10D | 1.28 Mcps TDD uplink physical channel capability | |
| 9.2.3.11 | TFCI Coding | |
| 9.2.3.12 | DL Timeslot ISCP | |
| 9.2.3.12a | Time Slot LCR | |
| 9.2.3.12A | Timing Advance Applied | |
| 9.2.3.13 | Transport Format Management | |
| 9.2.3.13A | UL Timeslot ISCP | |
| 9.2.3.13B 9.2.3.13C | UL PhysCH SF VariationUL Timeslot Information | |
| 9.2.3.13D | UL Time Slot ISCP Info | |
| 9.2.3.13E | TSTD Indicator | |
| 9.2.3.13E 9.2.3.13F | TSTD Indicator TSTD Support Indicator | |
| 9.2.3.13Fa | UE Measurement Hysteresis Time | |
| 9.2.3.13Fb | UE Measurement Parameter Modification Allowed | |
| 9.2.3.13Fc | UE Measurement Report Characteristics | |
| 9.2.3.13Fd | UE Measurement Threshold | |
| 9.2.3.13Fe | UE Measurement Timeslot Information HCR | |
| 9.2.3.13Ff | UE Measurement Timeslot Information LCR | 603 |
| 9.2.3.13Fg | UE Measurement Time to Trigger | |
| 9.2.3.13Fh | UE Measurement Type | 604 |
| 9.2.3.13Fi | UE Measurement Value | |
| 9.2.3.13Fj | UE Measurement Value Information | |
| 9.2.3.13G | UL Timeslot Information LCR | |
| 9.2.3.13H | UL Time Slot ISCP Info LCR | |
| 9.2.3.13I | Uplink Synchronisation Frequency | |
| 9.2.3.13J | Uplink Synchronisation Step Size | |
| 9.2.3.13K 9.2.3.13L | Uplink Timing Advance Control LCR | |
| 9.2.3.13L 9.2.3.14 | USCH Information | |
| 9.2.3.16 | Support of PLCCH | |
| 9.2.3.17 | PLCCH Information | |
| 9.2.3.18 | PLCCH Sequence Number | |
| 9.2.3.19 | Minimum Spreading Factor 7.68Mcps. | |
| 9.2.3.20 | Maximum Number of DL Physical Channels 7.68Mcps | |
| 9.2.3.21 | Maximum Number of DL Physical Channels per Timeslot 7.68Mcps | |
| 9.2.3.22 | Secondary CCPCH Info 7.68Mcps TDD | |
| 9.2.3.23 | Midamble Shift And Burst Type 7.68Mcps | |
| 9.2.3.24 | Secondary CCPCH TDD Code Information 7.68Mcps | 611 |
| 9.2.3.25 | TDD Channelisation Code 7.68Mcps | 611 |
| 9.2.3.26 | UL Timeslot Information 7.68Mcps | |
| 9.2.3.27 | TDD UL Code Information 7.68Mcps | |
| 9.2.3.28 | DL Timeslot Information 7.68Mcps | |
| 9.2.3.29 | TDD DL Code Information 7.68Mcps | |
| 9.2.3.30 | Rx Timing Deviation 7.68Mcps | |
| 9.2.3.31 | Cell Capability Container 7.68 Mcps TDD. | |
| 9.2.3.32 | Neighbouring TDD Cell Measurement Information 7.68Mcps | |
| 9.2.3.33 9.2.3.34 | UE Measurement Timeslot Information 7.68Mcps | |
| 9.2.3.34 9.2.3.35 | DPCH ID 7.68Mcps Rx Timing Deviation 3.84Mcps Extended | |
| 9.2.3.36 | E-PUCH Information | |
| 9.2.3.36a | E-PUCH Information LCR | |
| 9.2.3.37 | E-TFCS Information TDD | |
| 9.2.3.38 | E-DCH MAC-d Flows Information TDD | |

| 9.2.3.39 | | |
|-----------------------|--|------|
| 9.2.3.39 | | |
| 9.2.3.40 | | |
| 9.2.3.40 | | |
| 9.2.3.41 | E-DCH TDD Information Response | |
| 9.2.3.41 | | |
| 9.2.3.42 | | |
| 9.2.3.43 | | |
| 9.2.3.44 | | |
| 9.2.3.44 | | |
| 9.2.3.45 | | |
| 9.2.3.46 | | |
| 9.2.3.47 | | |
| 9.2.3.48 | | |
| 9.2.3.48 | | |
| 9.2.3.49 | | |
| 9.2.3.49a 9.2.3.50 | | |
| 9.2.3.50 9.2.3.51 | | |
| 9.2.3.51 | i i | |
| 9.2.3.52 | | |
| 9.2.3.54 | <u> </u> | |
| 9.2.3.54 9.2.3.54 | · · · · · · · · · · · · · · · · · · · | |
| 9.2.3.55 | | |
| 9.2.3.56 | | |
| 9.2.3.57 | • | |
| 9.2.3.58 | | |
| 9.2.3.59 | | |
| 9.2.3.60 | | |
| 9.2.3.61 | | |
| 9.2.3.62 | | |
| 9.2.3.63 | | |
| 9.2.3.64 | | |
| 9.2.3.65 | | |
| 9.2.3.66 | | |
| 9.2.3.67 | • | |
| 9.2.3.68 | | 634 |
| 9.2.3.69 | | |
| 9.2.3.70 | | |
| 9.2.3.71 | E-DCH Semi-Persistent scheduling Deactivate Indicator LCR | 637 |
| 9.2.3.72 | | |
| 9.2.3.73 | | |
| 9.2.3.74 | TS0 HS-PDSCH Indication LCR | 637 |
| 9.2.3.75 | DCH Measurement Occasion Information | 637 |
| 9.2.3.76 | DCH Measurement Type Indicator | 639 |
| 9.3 | Message and Information Element Abstract Syntax (with ASN.1) | 641 |
| 9.3.0 | General | 641 |
| 9.3.1 | Usage of Private Message Mechanism for Non-standard Use | 641 |
| 9.3.2 | Elementary Procedure Definitions | 641 |
| 9.3.3 | PDU Definitions | 656 |
| 9.3.4 | Information Element Definitions | 816 |
| 9.3.5 | Common Definitions | |
| 9.3.6 | Constant Definitions | |
| 9.3.7 | Container Definitions | |
| 9.4 | Message Transfer Syntax | |
| 9.5 | Timers | 1025 |
| 10 H | Handling of Unknown, Unforeseen and Erroneous Protocol Data | |
| 10.1 | General | |
| 10.2 | Transfer Syntax Error | 1025 |
| 10.3 | Abstract Syntax Error | 1026 |
| 10 3 1 | General | 1026 |

| 10.3.2 Criticality Information | 1026 |
|---|-------------------------------------|
| 10.3.3 Presence Information | 1027 |
| Not Comprehended IE/IE Group | 1027 |
| 10.3.4.1 Procedure ID | 1027 |
| 10.3.4.1A Type of Message | 1027 |
| 10.3.4.2 IEs Other Than the Procedure ID and Type of Messa | |
| 10.3.5 Missing IE or IE Group | |
| 10.3.6 IEs or IE Groups Received in Wrong Order or With To | |
| 10.4 Logical Error | |
| 10.5 Exceptions | |
| Annex A (normative): Allocation and Pre-emption of | Radio Links in the DRNS1032 |
| A.1 Deriving Allocation Information for a Radio Link | 1032 |
| A.1.1 Establishment of a New Radio Link | 1032 |
| A.1.2 Modification of an Existing Radio Link | |
| A.2 Deriving Retention Information for a Radio Link | 1033 |
| A.3 The Allocation/Retention Process | 1033 |
| A.4 The Pre-emption Process | 1034 |
| Annex B (informative): Measurement Reporting | 1035 |
| Annex C (informative): Guidelines for Usage of the Cri | iticality Diagnostics IE1039 |
| C.1 EXAMPLE MESSAGE Layout | |
| C.2 Example on a Received EXAMPLE MESSAGE | |
| C.3 Content of Criticality Diagnostics | 1041 |
| C.3.1 Example 1 | 1041 |
| C.3.2 Example 2 | |
| C.3.3 Example 3 | |
| C.3.4 Example 4 | |
| C.3.5 Example 5 | |
| C.4 ASN.1 of EXAMPLE MESSAGE | |
| | RNSAP Signalling Bearer Failure1048 |
| D.1 Detection of SRNC or RNSAP Signalling Bearer/Connection | |
| D.1.1 Termination of all UE Contexts Related to a Specific Sl | |
| D.1.2 Termination of Specific UE Context | |
| D.2 DRNC Actions at UE Context Termination | |
| Annex E (informative): Change History | 1049 |
| History | 1050 |

Foreword

This Technical Specification (TS) has been produced by the 3rd Generation Partnership Project (3GPP).

The contents of the present document are subject to continuing work within the TSG and may change following formal TSG approval. Should the TSG modify the contents of the present document, it will be re-released by the TSG with an identifying change of release date and an increase in version number as follows:

Version x.y.z

where:

- x the first digit:
 - 1 presented to TSG for information;
 - 2 presented to TSG for approval;
 - 3 or greater indicates TSG approved document under change control.
- Y the second digit is incremented for all changes of substance, i.e. technical enhancements, corrections, updates, etc.
- z the third digit is incremented when editorial only changes have been incorporated in the document.

1 Scope

[19]

The present document specifies the radio network layer signalling procedures of the control plane between RNCs in UTRAN, between RNC in UTRAN and BSS in GERAN Iu mode and between BSSs in GERAN Iu mode.

2 References

The following documents contain provisions which, through reference in this text, constitute provisions of the present document.

- References are either specific (identified by date of publication, edition number, version number, etc.) or non-specific.
- For a specific reference, subsequent revisions do not apply.
- For a non-specific reference, the latest version applies. In the case of a reference to a 3GPP document (including a GSM document), a non-specific reference implicitly refers to the latest version of that document *in the same Release as the present document*.
- [1] 3GPP TS 23.003: "Numbering, addressing and identification". [2] 3GPP TS 25.413: "UTRAN Iu Interface RANAP Signalling". 3GPP TS 25.426: "UTRAN Iur and Iub Interface Data Transport & Transport Layer Signalling for [3] DCH Data Streams". [4] 3GPP TS 25.427: "UTRAN Iur and Iub Interface User Plane Protocols for DCH Data Streams". [5] 3GPP TS 25.435: "UTRAN Iub interface User Plane Protocols for Common Transport Channel Data Streams". [6] 3GPP TS 25.104: "UTRA (BS) FDD; Radio transmission and Reception". [7] 3GPP TS 25.105: "UTRA (BS) TDD; Radio Transmission and Reception". [8] 3GPP TS 25.211: "Physical Channels and Mapping of Transport Channels onto Physical Channels (FDD)". 3GPP TS 25.212: "Multiplexing and Channel Coding (FDD)". [9] [10] 3GPP TS 25.214: "Physical Layer Procedures (FDD)". 3GPP TS 25.215: "Physical Layer – Measurements (FDD)". [11] [12] 3GPP TS 25.221: "Physical Channels and Mapping of Transport Channels onto Physical Channels (TDD)". 3GPP TS 25.223: "Spreading and Modulation (TDD)". [13] 3GPP TS 25.225: "Physical Layer - Measurements (TDD)". [14] 3GPP TS 25.304: "UE Procedures in Idle Mode" [15] [16] 3GPP TS 25.331: "RRC Protocol Specification". 3GPP TS 25.402: "Synchronisation in UTRAN, Stage 2". [17] ITU-T Recommendation X.680 (07/2002): "Information technology – Abstract Syntax Notation [18] One (ASN.1): Specification of basic notation".

One (ASN.1): Information object specification".

ITU-T Recommendation X.681 (07/2002): "Information technology – Abstract Syntax Notation

| [20] | ITU-T Recommendation X.691 (07/2002): "Information technology – ASN.1 encoding rules – Specification of Packed Encoding Rules (PER)". |
|------|--|
| [21] | 3GPP TS 25.213: "Spreading and modulation (FDD)". |
| [22] | 3GPP TS 25.224: "Physical Layer Procedures (TDD)". |
| [23] | 3GPP TS 25.133: "Requirements for support of Radio Resource management (FDD)". |
| [24] | 3GPP TS 25.123: "Requirements for support of Radio Resource management (TDD)". |
| [25] | 3GPP TS 23.032: "Universal Graphical Area Description (GAD)". |
| [26] | 3GPP TS 25.302: "Services Provided by the Physical Layer". |
| [27] | 3GPP TS 25.213: "Spreading and modulation (FDD)". |
| [28] | 3GPP TR 25.921: "Guidelines and Principles for Protocol Description and Error Handling". |
| [29] | GSM TS 05.05: "Digital cellular telecommunications system (Phase $2+$); Radio transmission and reception". |
| [30] | ICD-GPS-200: "Navstar GPS Space Segment/Navigation User Interface". |
| [31] | RTCM-SC104: "RTCM Recommended Standards for Differential GNSS Service (v.2.2)". |
| [32] | 3GPP TS 25.425: "UTRAN Iur and Iub Interface User Plane Protocols for Common Transport Channel data streams". |
| [33] | IETF RFC 2460 "Internet Protocol, Version 6 (Ipv6) Specification". |
| [34] | IETF RFC 768 "User Datagram Protocol", (8/1980) |
| [35] | 3GPP TS 25.424: "UTRAN Iur Interface Data Transport & Transport Signalling for Common Transport Channel Data Streams". |
| [36] | 3GPP TS 44.118: "Mobile radio interface layer 3 specification; Radio Resource Control (RRC) Protocol Iu mode". |
| [37] | 3GPP TR 43.930: "Iur-g interface; Stage 2". |
| [38] | 3GPP TS 48.008: "Mobile-services Switching Centre – Base Station System (MSC – BSS) interface; Layer 3 specification". |
| [39] | 3GPP TS 43.051: "GSM/EGDE Radio Access Network; Overall description – Stage 2". |
| [40] | 3GPP TS 25.401: "UTRAN Overall Description". |
| [41] | 3GPP TS 25.321: "MAC protocol specification". |
| [42] | 3GPP TS 25.306: "UE Radio Access capabilities". |
| [43] | 3GPP TS 25.101: "User Equipment (UE) radio transmission and reception (FDD)". |
| [44] | IETF RFC 2474 "Definition of the Differentiated Services Field (DS Field) in the Ipv4 and Ipv6 Headers". |
| [45] | IETF RFC 2475 "An Architecture for Differentiated Services". |
| [46] | 3GPP TS 25.222: "Multiplexing and Channel Coding (TDD)". |
| [47] | 3GPP TS 44.060: "General Packet Radio Service (GPRS); Mobile Station (MS) – Base Station System (BSS) interface; Radio Link Control/Medium Access Control (RLC/MAC) protocol". |
| [48] | 3GPP TS 32.421: "Subscriber and equipment trace: Trace concepts and requirements". |
| [49] | 3GPP TS 32.422: "Subscriber and equipment trace: Trace control and Configuration Management". |
| | |

| [50] | 3GPP TS 25.346: "Introduction of the Multimedia Broadcast Multicast Service (MBMS) in the Radio Access Network (Stage-2) ". |
|------|--|
| [51] | 3GPP TS 23.246: "Multimedia Broadcast Multicast Service; Architecture and Functional Description". |
| [52] | 3GPP TS 25.319: "Enhanced Uplink; Overall description; Stage 2". |
| [53] | Galileo OS Signal in Space ICD (OS SIS ICD), Draft 0, Galileo Joint Undertaking, May 23 rd , 2006. |
| [54] | 3GPP TS 23.251: "Network Sharing: Architecture and functional description". |
| [55] | IS-GPS-200, Revision D, Navstar GPS Space Segment/Navigation User Interfaces, March 7 th , 2006. |
| [56] | IS-GPS-705, Navstar GPS Space Segment/User Segment L5 Interfaces, September 22, 2005. |
| [57] | IS-GPS-800, Navstar GPS Space Segment/User Segment L1C Interfaces, March 31, 2008. |
| [58] | Specification for the Wide Area Augmentation System (WAAS), US Department of Transportation, Federal Aviation Administration, DTFA01-96-C-00025, 2001. |
| [59] | IS-QZSS, Quasi Zenith Satellite System Navigation Service Interface Specifications for QZSS, Ver.1.0, June 17, 2008. |
| [60] | Global Navigation Satellite System GLONASS Interface Control Document, Version 5, 2002. |
| [61] | 3GPP TS 36.401: "Evolved Universal Terrestrial Radio Access Network (E-UTRAN); Architecture Description". |
| [62] | 3GPP TS 36.104: "Base Station (BS) radio transmission and reception ". |
| [63] | 3GPP TS 25.308: "High Speed Downlink Packet Access (HSDPA); Overall description; Stage 2". |
| [64] | 3GPP TS 36.133: "Requirements for support of radio resource management". |
| [65] | 3GPP TS 23.195: "Provision of UE Specific Behaviour Information to Network Entities". |
| | |

3 Definitions, Symbols and Abbreviations

3.1 Definitions

For the purposes of the present document, the following terms and definitions apply:

Elementary Procedure: RNSAP protocol consists of Elementary Procedures (Eps). An Elementary Procedure is a unit of interaction between two RNCs. An EP consists of an initiating message and possibly a response message. Two kinds of Eps are used:

- Class 1: Elementary Procedures with response (success or failure);
- Class 2: Elementary Procedures without response.

For Class 1 Eps, the types of responses can be as follows:

Successful

- A signalling message explicitly indicates that the elementary procedure has been successfully completed with the receipt of the response.

Unsuccessful

- A signalling message explicitly indicates that the EP failed.

Class 2 Eps are considered always successful.

Prepared Reconfiguration: A Prepared Reconfiguration exists when the Synchronised Radio Link Reconfiguration Preparation procedure has been completed successfully. The Prepared Reconfiguration does not exist anymore only after either of the procedures Synchronised Radio Link Reconfiguration Commit or Synchronised Radio Link Reconfiguration Cancellation has been completed. In particular, the Prepared Reconfiguration still exists if the object (e.g. Radio Link) concerned by the Synchronised Radio Link Reconfiguration (e.g. in the case of an HS-DSCH Setup) is removed, but the UE Context still exists.

UE Context: The UE Context contains the necessary information for the DRNC/DBSS to communicate with a specific UE. The UE Context is created by the Radio Link Setup procedure or by the Uplink Signalling Transfer procedure when the UE makes its first access in a cell controlled by the DRNS/DBSS or by Enhanced Relocation procedure when the procedure is the first dedicated RNSAP procedure for the UE. The UE Context is deleted by the Radio Link Deletion procedure, by the Common Transport Channel Resources Release procedure, or by the Downlink Signalling Transfer procedure when neither any Radio Links nor any common transport channels are established towards the concerned UE. The UE Context is identified by the SCCP Connection for messages using connection oriented mode of the signalling bearer and the D-RNTI for messages using connectionless mode of the signalling bearer, unless specified otherwise in the procedure text.

Distant RNC Context: The Distant RNC context is created by the first Common Measurement Initiation Procedure or Information Exchange Initiation Procedure initiated by one RNC/BSS and requested from another RNC/BSS. The Distant RNC Context is deleted after the Common Measurement Termination, the Common Measurement Failure, the Information Exchange Termination or the Information Exchange Failure procedure when there is no more Common Measurement and no more Information to be provided by the requested RNC/BSS to the requesting RNC/BSS. The Distant RNC Context is identified by an SCCP connection as, for common measurements and information exchange, only the connection oriented mode of the signalling bearer is used.

Signalling radio bearer 2: The signalling radio bearer 2 is used by the UE to access a GERAN cell in order to perform RRC procedures [36].

ETSI

UE Link: see definition in [50].

URA Link: see definition in [50].

MBMS Bearer Service: see defintion in [51].

MBMS session: see defintion in [50].

MBMS session start: see defintion in [50].

MBMS session stop: see defintion in [50].

MBMS Selected Services: see defintion in [50].

PUESBINE feature: as defined in [65].

3.2 Symbols

Void.

3.3 Abbreviations

For the purposes of the present document, the following abbreviations apply:

A-GPS Assisted-GPS

ALCAP Access Link Control Application Part

APN Access Point Name

ASN.1 Abstract Syntax Notation One

BER Bit Error Rate
BLER Block Error Rate
BSS Base Station Subsystem

CBSS Controlling BSS CCCH Common Control Channel CCPCH Common Control Physical Channel CCTrCH Coded Composite Transport Channel

CFN Connection Frame Number

C-ID Cell Identifier
CM Compressed Mode
CN Core Network

CPICH Common Pilot Channel
CRNC Controlling RNC
DBSS Drift BSS

C-RNTI Cell Radio Network Temporary Identifier

CS Circuit Switched

CTFC Calculated Transport Format Combination DCH Dedicated Channel

DGANSS Differential GANSS
DGPS Differential GPS
DL Downlink

DPC Downlink Power Control

DPCCH Dedicated Physical Control Channel
DPCH Dedicated Physical Channel
DPDCH Dedicated Physical Data Channel

DRNC Drift RNC DRNS Drift RNS

D-RNTI Drift Radio Network Temporary Identifier

DRX Discontinuous Reception
DSCH Downlink Shared Channel
Ec Energy in single Code

E-AGCH E-DCH Absolute Grant Channel

E-DCH Enhanced UL DCH

E-HICH E-DCH HARQ Acknowledgement Indicator Channel E-PUCH Enhanced Uplink Physical Channel (TDD only)

E-RNTI E-DCH RNTI

E-RUCCH E-DCH Random Access Uplink Control Channel (TDD only)

E-TFCI E-DCH Transport Format Combination Indicator E-UCCH E-DCH Uplink Control Channel (TDD only)

E-UTRA Evolved UTRA

EDSCHPC Enhanced Downlink Shared Channel Power Control EGNOS European Geostationary Navigation Overlay Service

EP Elementary Procedure
FACH Forward Access Channel
FDD Frequency Division Duplex

F-DPCH Fractional DPCH FN Frame Number FP Frame Protocol

GANSS Galileo and Additional Navigation Satellite Systems

GERAN GSM EDGE Radio Access Network

GA Geographical Area

GAGAN GPS Aided Geo Augmented Navigation

GAI Geographical Area Identifier

GLONASS GLObal'naya Navigatsionnaya Sputnikovaya Sistema (Engl.: Global Navigation Satellite System)

GNSS Global Navigation Satellite System

GPS Global Positioning System
GRA GERAN Registration Area
GSM Global System Mobile
GWCN Gateway Core Network

HSDPA High Speed Downlink Packet Access

HW Hardware IB Information Block

ICD Interface Control Document

ID Identity or Identifier IE Information Element

IMSI International Mobile Subscriber Identity

IP Internet Protocol
IPDL Idle Period DownLink

ISCP Interference Signal Code Power

LAC Location Area Code

LCR Low Chip Rate (1.28 Mcps)

LCS Location Services
MAC Medium Access Control

MBMS Multimedia Broadcast Multicast Service

MOCN Multi-Operator Core Network

MRNC MBMS Master RNC MS Mobile Station

MSAS Multi-functional Satellite Augmentation System

NACC Network Assissted Cell Change

NAS Non Access Stratum No Reference Noise NRT Non Real Time

O&M Operation and Maintenance

P(-)CCPCH Primary CCPCH PCH Paging Channel

OTD Observed Time Difference

P(-)CPICH Primary CPICH

PCS Personal Communication Services
PDSCH Physical Downlink Shared Channel

PDU Protocol Data Unit PhCH Physical Channel

PICH Paging Indication Channel

PLCCH Physical Layer Common Control Channel

Pos Position or Positioning

PRACH Physical Random Access Channel

PTP Point To Point
PTM Point To Multipoint
PS Packet Switched

PUESBINE Provision of UE Specific Behaviour Information to Network Entities

QE Quality Estimate

QZSS Quasi-Zenith Satellite System

RAC Routing Area Code
RACH Random Access Channel
RAN Radio Access Network

RANAP Radio Access Network Application Part

RB Radio Bearer RL Radio Link

RLC Radio Link Control
RLS Radio Link Set
RM Rate Matching

RNC Radio Network Controller RNS Radio Network Subsystem

RNSAP Radio Network Subsystem Application Part
RNTI Radio Network Temporary Identifier

RRC Radio Resource Control

RT Real Time

RSCP Received Signal Code Power
SBAS Satellite Based Augmentation System

SBSS Serving BSS
Rx Receive or Reception

Sat Satellite

SCCP Signalling Connection Control Part

S(-)CCPCH Secondary CCPCH
SCH Synchronisation Channel
SCTD Space Code Transmit Diversity

SDU Service Data Unit SF System Frame

SFN System Frame Number
SHCCH Shared Control Channel
SIR Signal-to-Interference Ratio

SNA Shared Network Area SRB2 Signalling radio bearer 2

SRNC Serving RNC SRNS Serving RNS

S-RNTI Serving Radio Network Temporary Identifier

STTD Space Time Transmit Diversity

TDD Time Division Duplex TF Transport Format

TFCI Transport Format Combination Indicator
TFCS Transport Format Combination Set

TFS Transport Format Set

TGCFN Transmission Gap Connection Frame Number

TMGI Temporary Mobile Group Identity
ToAWE Time of Arrival Window Endpoint
ToAWS Time of Arrival Window Startpoint

TPC Transmit Power Control
TrCH Transport Channel

TS Time Slot

TSG Technical Specification Group
TSTD Time Switched Transmit Diversity
TTI Transmission Time Interval
TX Transmit or Transmission

UARFCN UTRA Absolute Radio Frequency Channel Number

UDP User Datagram Protocol
UC-ID UTRAN Cell Identifier
UE User Equipment

UL Uplink

UMTS Universal Mobile Telecommunications System

URA UTRAN Registration Area

U-RNTI UTRAN Radio Network Temporary Identifier

USCH Uplink Shared Channel
UTC Universal Coordinated Time
UTRA Universal Terrestrial Radio Access

UTRAN Universal Terrestrial Radio Access Network

WAAS Wide Area Augmentation System

4 General

4.1 Procedure Specification Principles

The principle for specifying the procedure logic is to specify the functional behaviour of the DRNC/CRNC exactly and completely. The SRNC functional behaviour is left unspecified. The Physical Channel Reconfiguration procedure, [TDD – the UE Measurement Inititation, the UE Measurement Reporting, UE Measurement Termination, UE Measurement Failure,] and the Reset procedure are an exception from this principle.

The following specification principles have been applied for the procedure text in subclause 8:

- The procedure text discriminates between:
 - 1) Functionality which "shall" be executed

The procedure text indicates that the receiving node "shall" perform a certain function Y under a certain condition. If the receiving node supports procedure X but cannot perform functionality Y requested in the REQUEST message of a Class 1 EP, the receiving node shall respond with the message used to report unsuccessful outcome for this procedure, containing an appropriate cause value.

04. ☐ Functionality which "shall, if supported" be executed

The procedure text indicates that the receiving node "shall, if supported," perform a certain function Y under a certain condition. If the receiving node supports procedure X, but does not support functionality Y, the

receiving node shall proceed with the execution of the EP, possibly informing the requesting node about the not supported functionality.

Any required inclusion of an optional IE in a response message is explicitly indicated in the procedure text. If the procedure text does not explicitly indicate that an optional IE shall be included in a response message, the optional IE shall not be included. For requirements for including *Criticality Diagnostics* IE, see section 10. For examples on how to use the *Criticality Diagnostics* IE, see Annex C.

4.2 Forwards and Backwards Compatibility

The forwards and backwards compatibility of the protocol is assured by a mechanism in which all current and future messages, and IEs or groups of related IEs, include ID and criticality fields that are coded in a standard format that will not be changed in the future. These parts can always be decoded regardless of the standard version.

4.3 Source Signalling Address Handling

The sender of an RNSAP messages shall include the Source Signalling Address, i.e. the Signalling Address of the sending node.

4.4 Specification Notations

For the purposes of the present document, the following notations apply:

| or the purposes of the present document, the roll wing notations uppress | | | |
|--|---|--|--|
| [FDD] | This tagging of a word indicates that the word preceding the tag "[FDD]" applies only to FDD. This tagging of a heading indicates that the heading preceding the tag "[FDD]" and the section following the heading applies only to FDD. | | |
| [TDD] | This tagging of a word indicates that the word preceding the tag "[TDD]" applies only to TDD, including 3.84Mcps TDD, 7.68Mcps TDD and 1.28Mcps TDD. This tagging of a heading indicates that the heading preceding the tag "[TDD]" and the section following the heading applies only to TDD, including 3.84Mcps TDD, 7.68Mcps TDD and 1.28Mcps TDD. | | |
| [3.84Mcps TDD] | This tagging of a word indicates that the word preceding the tag "[3.84Mcps TDD]" applies only to 3.84Mcps TDD. This tagging of a heading indicates that the heading preceding the tag "[3.84Mcps TDD]" and the section following the heading applies only to 3.84Mcps TDD. | | |
| [1.28Mcps TDD] | This tagging of a word indicates that the word preceding the tag "[1.28Mcps TDD]" applies only to 1.28Mcps TDD. This tagging of a heading indicates that the heading preceding the tag "[1.28Mcps TDD]" and the section following the heading applies only to 1.28Mcps TDD. | | |
| [7.68Mcps TDD] | This tagging of a word indicates that the word preceding the tag "[7.68Mcps TDD]" applies only to 7.68Mcps TDD. This tagging of a heading indicates that the heading preceding the tag "[7.68Mcps TDD]" and the section following the heading applies only to 7.68Mcps TDD. | | |
| [FDD] | This tagging indicates that the enclosed text following the "[FDD – " applies only to FDD. Multiple sequential paragraphs applying only to FDD are enclosed separately to enable insertion of TDD specific (or common) paragraphs between the FDD specific paragraphs. | | |
| [TDD] | This tagging indicates that the enclosed text following the "[TDD – " applies only to TDD including 3.84Mcps TDD, 7.68Mcps TDD and 1.28Mcps TDD. Multiple sequential paragraphs applying only to TDD are enclosed separately to enable insertion of FDD specific (or common) paragraphs between the TDD specific paragraphs. | | |
| [3.84Mcps TDD |] This tagging indicates that the enclosed text following the "[3.84Mcps TDD – " applies only | | |

between the 3.84Mcps TDD specific paragraphs.

to 3.84Mcps TDD. Multiple sequential paragraphs applying only to 3.84Mcps TDD are enclosed separately to enable insertion of FDD and TDD specific (or common) paragraphs

[1.28Mcps TDD - ...] This tagging indicates that the enclosed text following the "[1.28Mcps TDD – " applies only to 1.28Mcps TDD. Multiple sequential paragraphs applying only to 1.28Mcps TDD are enclosed separately to enable insertion of FDD and TDD specific (or common) paragraphs between the 1.28Mcps TDD specific paragraphs.

[7.68Mcps TDD - ...] This tagging indicates that the enclosed text following the "[7.68Mcps TDD – " applies only to 7.68Mcps TDD. Multiple sequential paragraphs applying only to 7.68Mcps TDD are

enclosed separately to enable insertion of FDD and TDD specific (or common) paragraphs between the 7.68Mcps TDD specific paragraphs.

Procedure When referring to an elementary procedure in the specification, the Procedure Name is

written with the first letters in each word in upper case characters followed by the word

"procedure", e.g. Radio Link Setup procedure.

Message When referring to a message in the specification, the MESSAGE NAME is written with all

letters in upper case characters followed by the word "message", e.g. RADIO LINK SETUP

REQUEST message.

IE When referring to an information element (IE) in the specification, the *Information Element*

Name is written with the first letters in each word in upper case characters and all letters in

Italic font followed by the abbreviation "IE", e.g. Transport Format Set IE.

Value of an IE When referring to the value of an information element (IE) in the specification, the "Value" is

written as it is specified in subclause 9.2 enclosed by quotation marks, e.g. "Abstract Syntax

Error (Reject)".

5 RNSAP Services

5.1 RNSAP Procedure Modules

The Iur interface RNSAP procedures are divided into five modules as follows:

- 1. RNSAP Basic Mobility Procedures;
- 2. RNSAP Dedicated Procedures;
- 3. RNSAP Common Transport Channel Procedures;
- 4. RNSAP Global Procedures:
- 5. RNSAP MBMS Procedures.

The Basic Mobility Procedures module contains procedures used to handle the mobility within UTRAN, within GERAN and between UTRAN and GERAN.

The Dedicated Procedures module contains procedures that are used to handle DCHs, [FDD – F-DPCH,] [TDD – DSCHs, USCHs], HS-DSCH and E-DCH between two RNSs. If procedures from this module are not used in a specific Iur, then the usage of DCH, [FDD – F-DPCH,] [TDD – DSCH, USCH,] HS-DSCH and E-DCH traffic between corresponding RNSs is not possible.

The Common Transport Channel Procedures module contains procedures that are used to control common transport channel data streams (excluding the DSCH, HS-DSCH and USCH) over Iur interface.

The Global Procedures module contains procedures that are not related to a specific UE. The procedures in this module are in contrast to the above modules involving two peer CRNCs/CBSSs.

The MBMS Procedures module contains procedures that are specific to MBMS and used for cases that cannot be handled by other modules.

5.2 Parallel Transactions

Unless explicitly indicated in the procedure specification, at any instance in time one protocol peer shall have a maximum of one ongoing RNSAP Dedicated procedure related to a certain UE.

6 Services Expected from Signalling Transport

The signalling transport shall provide two different service modes for the RNSAP.

- Connection oriented data transfer service. This service is supported by a signalling connection between two RNCs. It shall be possible to dynamically establish and release signalling connections based on the need. Each active UE shall have its own signalling connection. The signalling connection shall provide in sequence delivery of RNSAP messages. RNSAP shall be notified if the signalling connection breaks.
- 2. Connectionless data transfer service. RNSAP shall be notified in case a RNSAP message did not reach the intended peer RNSAP entity.

7 Functions of RNSAP

The RNSAP protocol provides the following functions:

- Radio Link Management. This function allows the SRNC to manage radio links using dedicated resources in a DRNS;
- Physical Channel Reconfiguration. This function allows the DRNC to reallocate the physical channel resources for a Radio Link;
- Radio Link Supervision. This function allows the DRNC to report failures and restorations of a Radio Link;
- Compressed Mode Control [FDD]. This function allows the SRNC to control the usage of compressed mode within a DRNS;
- Measurements on Dedicated Resources. This function allows the SRNC to initiate measurements on dedicated resources in the DRNS. The function also allows the DRNC to report the result of the measurements;
- DL Power Drifting Correction [FDD]. This function allows the SRNC to adjust the DL power level of one or more Radio Links in order to avoid DL power drifting between the Radio Links;
- DCH Rate Control. This function allows the DRNC to limit the rate of each DCH configured for the Radio Link(s) of a UE in order to avoid congestion situations in a cell;
- CCCH Signalling Transfer. This function allows the SRNC and DRNC to pass information between the UE and the SRNC on a CCCH controlled by the DRNS;
- GERAN Signalling Transfer. This function allows the SBSS and DBSS, the SRNC and DBSS or the SBSS and DRNC to pass information between the UE/MS and the SRNC/SBSS on an SRB2/CCCH controlled by the DBSS/DRNC;
- Paging. This function allows the SRNC/SBSS to page a UE in a URA/GRA or a cell in the DRNS;
- Common Transport Channel Resources Management. This function allows the SRNC to utilise Common Transport Channel Resources within the DRNS;
- Relocation Execution. This function allows the SRNC/SBSS to finalise a Relocation previously prepared via other interfaces;
- Reporting of General Error Situations. This function allows reporting of general error situations, for which function specific error messages have not been defined.
- DL Power Timeslot Correction [TDD]. This function enables the DRNS to apply an individual offset to the transmission power in each timeslot according to the downlink interference level at the UE.

- Measurements on Common Resources. This function allows an RNC/BSS to request from another RNC/BSS to initiate measurements on Common Resources. The function also allows the requested RNC/BSS to report the result of the measurements.
- Information Exchange. This function allows an RNC to request from another RNC the transfer of information. The function also allows the requested RNC to report the requested information.
- Resetting the Iur. This function is used to completely or partly reset the Iur interface.
- UE Measurement Forwarding[TDD]. This function allows the DRNC to request and receive UE measurements from the SRNC.
- Tracing. This function allows the SRNC to activate or deactivate trace in a DRNC.
- MBMS UE Linking/De-linking. This function allows the SRNC to provide/update/remove the UE Link to/in/from the DRNC.
- MBMS URA Linking/De-linking. This function allows the SRNC to provide/update/remove the URA Link to/in/from the DRNC.
- MBMS Channel Type Indication. This function allows the DRNC to indicate to the SRNC the selected channel type for an MBMS bearer service within certain cells in the DRNS.
- MBMS Preferred Frequency Layer Indication. This function allows the DRNC to indicate to the SRNC the preferred frequency layer for an MBMS bearer service within certain cells in the DRNS.
- MBMS MCCH Information Control. This function allows an MRNC to distribute the MCCH Information to CRNC within the MBSFN cluster.
- Direct Information Transfer. This function allows an RNC to transfer information to another RNC.
- Relocating serving RNC. This function enables to change the serving RNC functionality as well as the related Iu resources (RAB(s) and Signalling connection) from one RNC to another.
- Exchanging information about the secondary UL frequency. This function allows the SRNC to transfer information about the secondary UL frequency to the DRNS and the DRNS to transfer information about the secondary UL frequency to SRNC in Dual-Cell E-DCH operation.

The mapping between the above functions and RNSAP elementary procedures is shown in the Table 1.

Table 1: Mapping between functions and RNSAP elementary procedures

| Function | Elementary Procedure(s) |
|--|--|
| Radio Link Management | a) Radio Link Setup |
| radio Elik Wanagomoni | b) Radio Link Addition |
| | c) Radio Link Deletion |
| | d) Unsynchronised Radio Link Reconfiguration |
| | e) Synchronised Radio Link Reconfiguration |
| | Preparation |
| | f) Synchronised Radio Link Reconfiguration |
| | Commit |
| | g) Synchronised Radio Link Reconfiguration |
| | Cancellation |
| | h) Radio Link Pre-emptioni) Radio Link Activation |
| | j) Radio Link Parameter Update |
| Physical Channel Reconfiguration | Physical Channel Reconfiguration |
| Radio Link Supervision | a) Radio Link Failure |
| Tradio Link Supervision | b) Radio Link Pallure b) Radio Link Restoration |
| Compressed Mode Control [FDD] | a) Radio Link Setup |
| | b) Radio Link Addition |
| | c) Compressed Mode Command |
| | d) Unsynchronised Radio Link Reconfiguration |
| | e) Synchronised Radio Link Reconfiguration |
| | Preparation |
| | f) Synchronised Radio Link Reconfiguration |
| | Commit |
| | g) Synchronised Radio Link Reconfiguration Cancellation |
| Measurements on Dedicated Resources | |
| Measurements on Dedicated Resources | a) Dedicated Measurement Initiation b) Dedicated Measurement Reporting |
| | c) Dedicated Measurement Termination |
| | d) Dedicated Measurement Failure |
| DL Power Drifting Correction [FDD] | Downlink Power Control |
| DCH Rate Control | a) Radio Link Setup |
| | b) Radio Link Addition |
| | c) Unsynchronised Radio Link Reconfiguration |
| | d) Synchronised Radio Link Reconfiguration |
| | Preparation |
| 000110: 11: 7 (| e) Radio Link Congestion |
| CCCH Signalling Transfer | a) Uplink Signalling Transfer |
| CEDAN Cignalling Transfer | b) Downlink Signalling Transfer |
| GERAN Signalling Transfer | a) GERAN Uplink Signalling Transfer b) Downlink Signalling Transfer |
| Paging | Paging |
| Common Transport Channel Resources | a) Common Transport Channel Resources |
| Management | Initiation |
| | b) Common Transport Channel Resources |
| | Release |
| Relocation Execution | Relocation Commit |
| Reporting of General Error Situations | Error Indication |
| Measurements on Common Resources | a) Common Measurement Initiation |
| | b) Common Measurement Reporting |
| | c) Common Measurement Termination |
| Information Funkasian | d) Common Measurement Failure |
| Information Exchange | a) Information Exchange Initiation |
| | b) Information Reporting |
| 1 | c) Information Exchange Termination |
| | c) Information Exchange Termination d) Information Exchange Failure |
| DL Power Timeslot Correction (TDD) | d) Information Exchange Failure |
| DL Power Timeslot Correction [TDD] Reset | d) Information Exchange Failure Downlink Power Timeslot Control |
| Reset | d) Information Exchange Failure Downlink Power Timeslot Control Reset |
| | d) Information Exchange Failure Downlink Power Timeslot Control Reset a) UE Measurement Initiation |
| Reset | d) Information Exchange Failure Downlink Power Timeslot Control Reset |
| Reset | d) Information Exchange Failure Downlink Power Timeslot Control Reset a) UE Measurement Initiation b) UE Measurement Reporting c) UE Measurement Termination d) UE Measurement Failure |
| Reset | d) Information Exchange Failure Downlink Power Timeslot Control Reset a) UE Measurement Initiation b) UE Measurement Reporting c) UE Measurement Termination |

| Function | Elementary Procedure(s) |
|--|--|
| MBMS UE Linking/De-linking | a) Common Transport Channel Resources |
| | Initiation |
| | b) Radio Link Setup |
| | c) Downlink Signalling Transfer |
| | d) MBMS Attach |
| | e) MBMS Detach |
| MBMS Channel Type Indication | a) Direct Information Transfer |
| | b) Uplink Signalling Transfer |
| | c) Radio Link Setup |
| | d) Radio Link Addition |
| | e) Common Transport Channel Resources |
| | Initiation |
| MBMS Preferred Frequency Layer Indication | a) Direct Information Transfer |
| | b) Radio Link Setup |
| | d) Radio Link Addition |
| MBMS URA Linking/De-linking | a) Downlink Signalling Transfer |
| | b) MBMS Attach |
| | c) MBMS Detach |
| MBMS MCCH Information Control | a) MBSFN MCCH Information |
| Direct Information Transfer | a) Direct Information Transfer |
| Relocating serving RNC | a) Enhanced Relocation |
| | b) Enhanced Relocation Cancel |
| | c) Enhanced Relocation Signalling Transfer |
| | d) Enhanced Relocation Release |
| Exchanging information about the secondary | a) Secondary UL Frequency Reporting |
| UL frequency [FDD] | b) Secondary UL Frequency Update |

7.1 RNSAP functions and elementary procedures for lur-g.

The functions and RNSAP elementary procedures, which are applicable on the Iur-g interface are shown in the Table 1A.

Table 1A: RNSAP elementary procedures applicable on the lur-g interface

| Function | Elementary Procedure(s) |
|---------------------------------------|-------------------------------------|
| GERAN Signalling Transfer | a) GERAN Uplink Signalling Transfer |
| | b) Downlink Signalling Transfer |
| Paging | Paging |
| Relocation Execution | Relocation Commit |
| Reporting of General Error Situations | Error Indication |
| Measurements on Common Resources | a) Common Measurement Initiation |
| | b) Common Measurement Reporting |
| | c) Common Measurement Termination |
| | d) Common Measurement Failure |
| Information Exchange | a) Information Exchange Initiation |
| | b) Information Reporting |
| | c) Information Exchange Termination |
| | d) Information Exchange Failure |

NOTE: In the connection with the functions related to the GERAN and UTRAN, the term RNC shall refer to RNC/BSS.

8 RNSAP Procedures

8.1 Elementary Procedures

In the following tables, all Eps are divided into Class 1 and Class 2 Eps.

Table 2: Class 1 Elementary Procedures

| Elementary | Initiating Message | Successful Outcome | Unsuccessful Outcome |
|------------------|--------------------|--------------------|----------------------|
| Procedure | | Response message | Response message |
| Radio Link Setup | RADIO LINK SETUP | RADIO LINK SETUP | RADIO LINK SETUP |
| | REQUEST | RESPONSE | FAILURE |
| Radio Link | RADIO LINK | RADIO LINK | RADIO LINK ADDITION |
| Addition | ADDITION REQUEST | ADDITION | FAILURE |
| | | RESPONSE | |
| Radio Link | RADIO LINK | RADIO LINK | |
| Deletion | DELETION REQUEST | DELETION | |
| | | RESPONSE | |
| Synchronised | RADIO LINK | RADIO LINK | RADIO LINK |
| Radio Link | RECONFIGURATION | RECONFIGURATION | RECONFIGURATION |
| Reconfiguration | PREPARE | READY | FAILURE |
| Preparation | | | |
| Unsynchronised | RADIO LINK | RADIO LINK | RADIO LINK |
| Radio Link | RECONFIGURATION | RECONFIGURATION | RECONFIGURATION |
| Reconfiguration | REQUEST | RESPONSE | FAILURE |
| Physical Channel | PHYSICAL CHANNEL | PHYSICAL CHANNEL | PHYSICAL CHANNEL |
| Reconfiguration | RECONFIGURATION | RECONFIGURATION | RECONFIGURATION |
| Ü | REQUEST | COMMAND | FAILURE |
| Dedicated | DEDICATED | DEDICATED | DEDICATED |
| Measurement | MEASUREMENT | MEASUREMENT | MEASUREMENT |
| Initiation | INITIATION REQUEST | INITIATION | INITIATION FAILURE |
| | | RESPONSE | |
| Common | COMMON | COMMON | COMMON TRANSPORT |
| Transport | TRANSPORT | TRANSPORT | CHANNEL RESOURCES |
| Channel | CHANNEL | CHANNEL | FAILURE |
| Resources | RESOURCES | RESOURCES | |
| Initialisation | REQUEST | RESPONSE | |
| Common | COMMON | COMMON | COMMON |
| Measurement | MEASUREMENT | MEASUREMENT | MEASUREMENT |
| Initiation | INITIATION REQUEST | INITIATION | INITIATION FAILURE |
| | | RESPONSE | |
| Information | INFORMATION | INFORMATION | INFORMATION |
| Exchange | EXCHANGE | EXCHANGE | EXCHANGE INITIATION |
| Initiation | INITIATION REQUEST | INITIATION | FAILURE |
| | | RESPONSE | |
| Reset | RESET REQUEST | RESET RESPONSE | |
| UE Measurement | UE MEASUREMENT | UE MEASUREMENT | UE MEASUREMENT |
| Initiation[TDD] | INITIATION REQUEST | INITIATION | INITIATION FAILURE |
| | | RESPONSE | |
| Enhanced | ENHANCED | ENHANCED | ENHANCED RELOCATION |
| Relocation | RELOCATION | RELOCATION | FAILURE |
| | REQUEST | RESPONSE | |

Table 3: Class 2 Elementary Procedures

| Elementary Procedure | Initiating Message | |
|--|--|--|
| Uplink Signalling Transfer | UPLINK SIGNALLING TRANSFER INDICATION | |
| GERAN Uplink Signalling Transfer | GERAN UPLINK SIGNALLING TRANSFER | |
| | INDICATION | |
| Downlink Signalling Transfer | DOWNLINK SIGNALLING TRANSFER REQUEST | |
| Relocation Commit | RELOCATION COMMIT | |
| Paging | PAGING REQUEST | |
| Synchronised Radio Link Reconfiguration | RADIO LINK RECONFIGURATION COMMIT | |
| Commit | | |
| Synchronised Radio Link Reconfiguration | RADIO LINK RECONFIGURATION CANCEL | |
| Cancellation | | |
| Radio Link Failure | RADIO LINK FAILURE INDICATION | |
| Radio Link Restoration | RADIO LINK RESTORE INDICATION | |
| Dedicated Measurement Reporting | DEDICATED MEASUREMENT REPORT | |
| Dedicated Measurement Termination | DEDICATED MEASUREMENT TERMINATION | |
| | REQUEST | |
| Dedicated Measurement Failure | DEDICATED MEASUREMENT FAILURE | |
| | INDICATION | |
| Downlink Power Control [FDD] | DL POWER CONTROL REQUEST | |
| Compressed Mode Command [FDD] | COMPRESSED MODE COMMAND | |
| Common Transport Channel Resources Release | COMMON TRANSPORT CHANNEL RESOURCES | |
| | RELEASE REQUEST | |
| Error Indication | ERROR INDICATION | |
| Downlink Power Timeslot Control [TDD] | DL POWER TIMESLOT CONTROL REQUEST | |
| Radio Link Pre-emption | RADIO LINK PREEMPTION REQUIRED | |
| | INDICATION | |
| Radio Link Congestion | RADIO LINK CONGESTION INDICATION | |
| Common Measurement Reporting | COMMON MEASUREMENT REPORT | |
| Common Measurement Termination | COMMON MEASUREMENT TERMINATION | |
| | REQUEST | |
| Common Measurement Failure | COMMON MEASUREMENT FAILURE | |
| | INDICATION | |
| Information Reporting | INFORMATION REPORT | |
| Information Exchange Termination | INFORMATION EXCHANGE TERMINATION | |
| | REQUEST | |
| Information Exchange Failure | INFORMATION EXCHANGE FAILURE | |
| 140140 444 | INDICATION | |
| MBMS Attach | MBMS ATTACH COMMAND | |
| MBMS Detach | MBMS DETACH COMMAND | |
| Radio Link Parameter Update | RADIO LINK PARAMETER UPDATE INDICATION | |
| UE Measurement Reporting [TDD] | UE MEASUREMENT REPORT | |
| UE Measurement Termination [TDD] | UE MEASUREMENT FAILURE INDICATION | |
| UE Measurement Failure [TDD] | UE MEASUREMENT FAILURE INDICATION | |
| lur Invoke Trace | IUR INVOKE TRACE | |
| lur Deactivate Trace | IUR DEACTIVATE TRACE | |
| Direct Information Transfer | DIRECT INFORMATION TRANSFER | |
| Enhanced Relocation Cancel | ENHANCED RELOCATION CANCEL | |
| Enhanced Relocation Signalling Transfer | ENHANCD RELOCATION SIGNALLING | |
| Fahanand Dalasatian Dal | TRANSFER | |
| Enhanced Relocation Release | ENHANCD RELOCATION RELEASE | |
| MBSFN MCCH Information | MBSFN MCCH INFORMATION | |
| Secondary UL Frequency Reporting [FDD] | SECONDARY UL FREQUENCY REPORT | |
| Secondary UL Frequency Update[FDD] | SECONDARY UL FREQUENCY UPDATE | |
| | INDICATION | |

8.2 Basic Mobility Procedures

8.2.1 Uplink Signalling Transfer

8.2.1.1 General

The procedure is used by the DRNC to forward a Uu message received on the CCCH to the SRNC.

This procedure shall use the connectionless mode of the signalling bearer.

8.2.1.2 Successful Operation

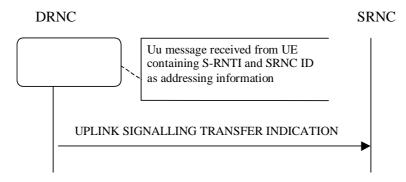


Figure 1: Uplink Signalling Transfer procedure, Successful Operation

When the DRNC receives an Uu message on the CCCH in which the UE addressing information is U-RNTI, i.e. S-RNTI and SRNC-ID, DRNC shall send the UPLINK SIGNALLING TRANSFER INDICATION message to the SRNC identified by the SRNC-ID received from the UE.

If at least one URA Identity is being broadcast in the cell where the Uu message was received (the accessed cell), the DRNC shall include a URA Identity for this cell in the *URA ID* IE, the *Multiple URAs Indicator* IE indicating whether or not multiple URA Identities are being broadcast in the accessed cell, and the RNC Identity of all other RNCs that are having at least one cell within the URA where the Uu message was received in the *URA Information* IE in the UPLINK SIGNALLING TRANSFER INDICATION message.

The DRNC shall include in the message the C-RNTI that it allocates to identify the UE in the radio interface in the accessed cell. If there is no valid C-RNTI for the UE in the accessed cell, the DRNS shall allocate a new C-RNTI for the UE [FDD – and in case Enhanced FACH operation is activated in the accessed cell the DRNC shall allocate the HS-DSCH-RNTI to the UE and shall include the *HS-DSCH-RNTI* IE in the message. And in case Common E-DCH operation is activated in the accessed cell the DRNC shall include the E-RNTI received from Node B and shall include the *E-RNTI* IE in the message]. [1.28Mcps TDD – and in case Enhanced FACH operation is activated in the accessed cell the DRNC shall allocate the HS-DSCH-RNTI to the UE and shall include the *HS-DSCH-RNTI* IE in the message and the DRNC shall include the E-RNTI received from Node B and shall include the *E-RNTI* IE in the message]. If the DRNS allocates a new C-RNTI it shall also release any C-RNTI previously allocated for the UE.

If the DRNS has any RACH and/or FACH resources allocated for the UE identified by the U-RNTI in another cell than the accessed cell in which the Mac SDU sizes, flow control settings (including credits) and/or transport bearer are different from those in the old cell, then the DRNS shall not include the *Common Transport Channel Resources Initialisation Not Required* IE in the UPLINK SIGNALLING TRANSFER INDICATION message. In addition the DRNS shall release these RACH and/or FACH resources in old cell.

If the DRNS has any RACH and/or FACH resources allocated for the UE identified by the U-RNTI in another cell than the accessed cell in which the Mac SDU sizes, flow control settings (including credits) and transport bearer are the same as in the old cell, there is no need for Common Transport Channel Resources Initialisation to be initiated. In that case, DRNC may include the *Common Transport Channel Resources Initialisation Not Required* IE in the UPLINK SIGNALLING TRANSFER INDICATION message. In addition, the DRNS shall move these RACH and/or FACH resources to the new cell. If no Common Transfer Channel Resources Initialisation procedure is executed, the currently applicable Mac SDU sizes, flow control settings (including credits) and transport bearer shall continue to be used while the UE is in the new cell.

If no context exists for this UE in the DRNC, the DRNC shall create a UE Context for this UE, allocate a D-RNTI for the UE Context, and include the *D-RNTI* IE and the identifiers for the CN CS Domain and CN PS Domain that the DRNC is connected to in the UPLINK SIGNALLING TRANSFER INDICATION message. These CN Domain Identifiers shall be based on the LAC and RAC respectively of the cell where the message was received from the UE.

Depending on local configuration in the DRNS, it may include the geographical co-ordinates of the cell, represented either by the *Cell GAI* IE or by the *Cell GA Additional Shapes* IE, in which the Uu message was received in the UPLINK SIGNALLING TRANSFER INDICATION message. If the DRNC includes the *Cell GA Additional Shapes* IE in the UPLINK SIGNALLING TRANSFER INDICATION message, it shall also include the *Cell GAI* IE.

[FDD – The DRNC shall include the *DPC Mode Change Support Indicator* IE in the UPLINK SIGNALLING TRANSFER INDICATION message if the accessed cell supports DPC mode change.]

The DRNC shall include [FDD – the *Cell Capability Container FDD* IE] [3.84Mcps TDD – the *Cell Capability Container TDD* IE] [1.28Mcps TDD – the *Cell Capability Container TDD LCR* IE] [7.68Mcps TDD – the *Cell Capability Container TDD LCR* IE] [7.68Mcps TDD – the *Cell Capability Container Extension FDD* IE] in the UPLINK SIGNALLING TRANSFER INDICATION message if the accessed cell supports any functionalities listed in [FDD – 9.2.2.D] [3.84Mcps TDD – 9.2.3.1a] [1.28Mcps TDD – 9.2.3.1b] [7.68Mcps TDD – 9.2.3.31] [FDD – 9.2.2.123].

[FDD – If the cell is multicell adjacent carrier operation capable and if the cell can be the serving HS-DSCH then the possible cells to serve multicell adjacent carrier operation (same sector) that can act as secondary serving HS-DSCH shall be listed in the *Secondary Serving Cell List* IE. If the *Secondary Serving Cell List* IE is not present, the multicell (adjacent carrier operation) capable cell can only serve as a secondary serving HS-DSCH cell in single band operation.]

[FDD – If the cell is dual band capable and if the cell can be the serving HS-DSCH then the possible cells to serve dual band carrier operation (same sector) that can act as secondary serving HS-DSCH shall be listed in the *Dual Band Secondary Serving Cell List* IE. If the *Dual Band Secondary Serving Cell List* IE is not present, the dual band capable cell can only serve as a secondary serving HS-DSCH cell in dual band operation.]

If MOCN or GWCN network sharing configuration is used then the DRNC shall include the broadcasted PLMN identities of the concerned cell in the *Multiple PLMN List* IE in the UPLINK SIGNALLING TRANSFER INDICATION message.

If available, the DRNC shall include the SNA Information IE for the concerned cell.

When receiving the *SNA Information* IE, the SRNC should use it to restrict cell access based on SNA information. See also [40] for a broader description of the SNA access control.

[FDD – The DRNC shall include the *Cell Portion ID* IE in the UPLINK SIGNALLING TRANSFER INDICATION message if available.]

[1.28 Mcps TDD – The DRNC shall include the *Cell Portion LCR ID* IE in the UPLINK SIGNALLING TRANSFER INDICATION message if available.]

[FDD – If the propagation delay value exceeds the range of the *Propagation Delay* IE then the DRNC shall if supported include the *Extended Propagation Delay* IE and set the *Propagation Delay* IE to its maximum value.]

If the *D-RNTI* IE is not to be included in the UPLINK SIGNALLING TRANSFER INDICATION message and the UE Link is currently stored in the UE Context in the DRNC, the DRNC shall assume that the UE changes the cell under which it camps in the DRNS (see ref. [50], section 5.1.6 on intra-DRNC cell change). In this case, if an MBMS session for some MBMS bearer services contained in the UE Link is ongoing in the cell identified by the *UC-ID* IE, the DRNC shall include in the *Active MBMS Bearer Service List* IE the *Transmission Mode* IE for each of these active MBMS bearer services. Or else, if the DRNC receives a Uu message on the CCCH in which the short identities for MBMS Selected Services are included, and the Uu message requests for MBMS PtP radio bearer establishment, the DRNC shall determine which TMGIs correspond with the short identities and shall include in the *Active MBMS Bearer Service List* IE the *TMGI* IE together with the *Transmission Mode* IE for each of these MBMS Selected Services.

If the CCCH message contains *Measurement results for monitored cells on non-used frequencies* IE in *Measured Result on RACH* IE, the DRNC may include in the UPLINK SIGNALLING TRANSFER INDICATION message the *Inter-frequency Cell List* IE for each of the measured inter-frequency cells. The order of cells in *Measurement results for monitored cells on non-used frequencies* IE in the CCCH message shall be preserved in *Inter-frequency Cell List* IE. If the *UL UARFCN* IE in the *Inter-frequency Cell List* IE is not present, the default duplex distance defined for the operating frequency band shall be used in the SRNC (see ref. [43]).

[3.84 Mcps TDD – the DRNC shall include the *Rx Timing Deviation* IE unless the cell to which the CCCH message was sent is configured to use the extended timing advance in which case *Rx Timing Deviation 3.84Mcps Extended* IE shall be included.]

[7.68 Mcps TDD – the DRNC shall include the Rx Timing Deviation 7.68Mcps IE.]

8.2.1.3 Abnormal Conditions

_

8.2.1A GERAN Uplink Signalling Transfer

8.2.1A.1 General

The procedure is used by the DBSS to forward an Um message received on the SRB2 to the SBSS/SRNC. The procedure is also used by the DRNC to forward a Uu message received on the CCCH to the SBSS.

This procedure shall use the connectionless mode of the signalling bearer.

8.2.1A.2 Successful Operation

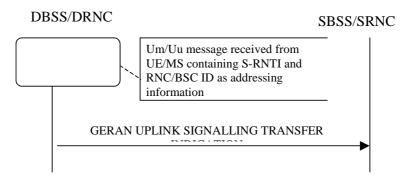


Figure 1A: GERAN Uplink Signalling Transfer procedure, Successful Operation

When the DBSS receives an Um message on the SRB2 in which the MS addressing information is G-RNTI, i.e. S-RNTI and BSC-ID, DBSS shall send the GERAN UPLINK SIGNALLING TRANSFER INDICATION message to the SBSS/SRNC identified by the BSC-ID received from the MS.

Alternatively, when the DRNC receives an Uu message on the CCCH in which the UE addressing information is U-RNTI, i.e. S-RNTI and SRNC-ID, and in which the SRNC-ID points to a GERAN BSS, the DRNC shall send the GERAN UPLINK SIGNALLING TRANSFER INDICATION message to the SBSS identified by SRNC-ID received from the UE.

If at least one GRA/URA Identity is being broadcast in the cell where the Um/Uu message was received (the accessed cell), the DBSS/DRNC shall include a GRA/URA Identity for this cell in the *URA ID* IE, the *Multiple URAs Indicator* IE indicating whether or not multiple GRA/URA Identities are being broadcast in the accessed cell, and the RNC/BSS Identity of all other RNC/BSSs that are having at least one cell within the GRA/URA where the Um/Uu message was received in the *URA Information* IE in the GERAN UPLINK SIGNALLING TRANSFER INDICATION message.

If no context exists for this UE/MS in the DBSS/DRNC, the DBSS/DRNC shall create a UE Context for this UE/MS, allocate a D-RNTI for the UE Context, and include the *D-RNTI* IE and the identifiers for the CN CS Domain and CN PS Domain that the DBSS/DRNC is connected to in the GERAN UPLINK SIGNALLING TRANSFER INDICATION message. These CN Domain Identifiers shall be based on the LAC and RAC respectively of the cell where the message was received from the UE/MS.

8.2.1A.3 Abnormal Conditions

_

8.2.2 Downlink Signalling Transfer

8.2.2.1 General

The procedure is used by the SRNC to request to the DRNC the transfer of a Uu message on the CCCH in a cell. When used, the procedure is in response to a received Uplink Signalling Transfer procedure.

This procedure shall use the connectionless mode of the signalling bearer.

8.2.2.1.1 Downlink Signalling Transfer for lur-g

The procedure is used by the SRNC/SBSS to request to the DBSS the transfer of an Um message on the SRB2 in a cell.

The procedure is used by the SBSS to request to the DRNC the transfer of a Uu message on the CCCH in a cell.

8.2.2.2 Successful Operation



Figure 2: Downlink Signalling Transfer procedure, Successful Operation

The procedure consists of the DOWNLINK SIGNALLING TRANSFER REQUEST message sent by the SRNC to the DRNC.

The message contains the Cell Identifier (C-ID) contained in the received UPLINK SIGNALLING TRANSFER INDICATION message and the D-RNTI.

Upon receipt of the message, the DRNC shall send the L3 Information on the CCCH in the cell indicated by the *C-ID* IE to the UE identified by the *D-RNTI* IE.

If the *D-RNTI Release Indication* IE is set to "Release D-RNTI" and the DRNS has no dedicated resources (DCH, [TDD – USCH and/or DSCH]) allocated for the UE, the DRNS shall release the D-RNTI, the UE Context and any RACH and FACH resources and any C-RNTI allocated to the UE Context upon receipt of the DOWNLINK SIGNALLING TRANSFER REQUEST message. If a UE Link is currently stored in the UE Context, the DRNC shall perform UE De-linking as specified in [50], section 5.1.6.

If the *D-RNTI Release Indication* IE is set to "Release D-RNTI" and the DRNS has dedicated resources allocated for the UE, the DRNS shall only release any RACH and FACH resources and any C-RNTI allocated to the UE Context upon receipt of the DOWNLINK SIGNALLING TRANSFER REQUEST message.

If the *MBMS Bearer Service List* IE is included and *URA-ID* IE is not included in the DOWNLINK SIGNALLING TRANSFER REQUEST message, the DRNC shall perform the UE Linking as specified in [50], section 5.1.6.

If the *MBMS Bearer Service List* IE is included and the *URA-ID* IE is included in the DOWNLINK SIGNALLING TRANSFER REQUEST message, the DRNC shall perform the URA Linking as specified in [50], section 5.1.10.

If the MBMS Bearer Service List IE is included and the Old URA-ID IE is included in the DOWNLINK SIGNALLING TRANSFER REQUEST message, the DRNC shall perform URA De-linking for the URA identified by the Old URA-ID IE as specified in [50], section 5.1.10.

[FDD – If the *Enhanced PCH Capability* IE is included in the message, the DRNC should store the information. If the *Enhanced PCH Capability* IE is not included in the message, the DRNC shall use the information to release an RRC Connection for the UE in cells supporting Enhanced PCH.]

[1.28Mcps TDD – If the *Enhanced PCH Capability* IE is included in the message, the DRNC should store the information. If the *Enhanced PCH Capability* IE is not included in the message, the DRNC shall use the information to release an RRC Connection for the UE in cells supporting Enhanced PCH.]

8.2.2.2.1 Successful Operation for lur-g

The procedure consists of the DOWNLINK SIGNALLING TRANSFER REQUEST message sent by the SRNC/SBSS to the DBSS or by the SBSS to the DRNC.

The message contains the Cell Identifier (C-*ID*) contained in the received UPLINK SIGNALLING TRANSFER INDICATION message and the D-RNTI.

Upon receipt of the message, the DBSS shall send the L3 Information on the SRB2 in the cell indicated by the *C-ID* IE to the UE/MS identified by the *D-RNTI* IE.

Upon receipt of the message, the DRNC shall send the L3 Information on the CCCH in the cell indicated by the *C-ID* IE to the UE/MS identified by the *D-RNTI* IE.

8.2.2.3 Abnormal Conditions

If the user identified by the *D-RNTI* IE has already accessed another cell controlled by the DRNC than the cell identified by the *C-ID* IE in the DOWNLINK SIGNALLING TRANSFER REQUEST message, the message shall be ignored.

8.2.2.3.1 Abnormal Conditions for lur-g

If the user identified by the *D-RNTI* IE has already accessed another cell controlled by the DRNC/DBSS than the cell identified by the *C-ID* IE in the DOWNLINK SIGNALLING TRANSFER REQUEST message, the message shall be ignored.

If the DRNC receives from the SBSS the DOWNLINK SIGNALLING TRANSFER REQUEST message, in which the *D-RNTI Release Indication* IE is set to "not Release D-RNTI", the DRNC shall ignore this IE and release the D-RNTI.

If the DBSS receives from the SBSS/SRNC the DOWNLINK SIGNALLING TRANSFER REQUEST message, in which the *D-RNTI Release Indication* IE is set to "not Release D-RNTI", the DBSS shall ignore this IE and release the D-RNTI.

8.2.3 Relocation Commit

8.2.3.1 General

The Relocation Commit procedure is used by source RNC to execute the Relocation. This procedure supports the Relocation procedures described in [2].

This procedure shall use the signalling bearer mode specified below.

8.2.3.2 Successful Operation



Figure 3: Relocation Commit procedure, Successful Operation

The source RNC sends the RELOCATION COMMIT message to the target RNC to request the target RNC to proceed with the Relocation. When the UE is utilising one or more radio links in the DRNC the message shall be sent using the connection oriented service of the signalling bearer and no further identification of the UE Context in the DRNC is

required. If on the other hand, the UE is not utilising any radio link the message shall be sent using the connectionless service of the signalling bearer and the *D-RNTI* IE shall be included in the message to identify the UE Context in the DRNC.

Upon receipt of the RELOCATION COMMIT message from the source RNC the target RNC finalises the Relocation. If the message contains the transparent *RANAP Relocation Information* IE the target RNC shall use this information when finalising the Relocation.

8.2.3.2.1 Successful Operation for lur-g

The source RNC/BSS sends the RELOCATION COMMIT message to the target RNC/BSS to request the target RNC/BSS to proceed with the Relocation.

The message shall be sent using the connectionless service of the signalling bearer and the *D-RNTI* IE shall be included in the message to identify the UE/MS context in the DBSS.

Upon receipt of the RELOCATION COMMIT message from the source RNC/BSS, the target RNC/BSS finalises the Relocation. If the message contains the transparent *RANAP Relocation Information* IE the target RNC/BSS shall use this information when finalising the Relocation.

8.2.3.3 Abnormal Conditions

-

8.2.4 Paging

8.2.4.1 General

This procedure is used by the SRNC to indicate to a CRNC that a UE shall be paged in a cell or URA that is under the control of the CRNC.

This procedure shall use the connectionless mode of the signalling bearer.

8.2.4.2 Successful Operation



Figure 4: Paging procedure, Successful Operation

The procedure is initiated with a PAGING REQUEST message sent from the SRNC to the CRNC.

If the message contains the *C-ID* IE, the CRNC shall page in the indicated cell. Alternatively, if the message contains the *URA-ID* IE, the CRNC shall page in all cells that it controls in the indicated URA.

If the PAGING REQUEST message includes the *CN Originated Page to Connected Mode UE* IE, the CRNC shall include the information contained in the *CN Originated Page to Connected Mode UE* IE when paging the UE.

The CRNC shall calculate the Paging Occasions from the *IMSI* IE and the *DRX Cycle Length Coefficient* IE according to specification in ref. [15] and apply transmission on PICH and PCH [FDD – or HS-DSCH] [1.28Mcps TDD – or HS-DSCH] accordingly.

[FDD – If the PAGING REQUEST message includes the *Enhanced PCH Capability* IE, the CRNC shall use the information to page the UE in cells supporting Enhanced PCH.]

[1.28Mcps TDD – If the PAGING REQUEST message includes the *Enhanced PCH Capability* IE, the CRNC shall use the information to page the UE in cells supporting Enhanced PCH.]

8.2.4.2.1 Successful Operation for lur-g

The procedure is initiated with a PAGING REQUEST message sent from the SBSS to the CRNC/CBSS or from the SRNC to the CBSS.

If the message contains the *URA-ID* IE, the CRNC/CBSS shall page in all cells that it controls in the indicated URA/GRA.

If the PAGING REQUEST message includes the *CN Originated Page to Connected Mode UE* IE, the CRNC/CBSS shall include the information contained in the *CN Originated Page to Connected Mode UE* IE when paging the UE.

The CBSS shall calculate the Paging Occasions from the *IMSI* IE and the *GERAN DRX Cycle Length Coefficient* IE according to specification in ref. [36] and apply transmission on PCCCH or PACCH accordingly.

8.2.4.3 Abnormal Conditions

8.2.4.3.1 Abnormal Conditions for lur-g

If the DRNC receives a PAGING REQUEST message from the SBSS, which contains the *C-ID* IE, the message shall be ignored.

If the DBSS receives a PAGING REQUEST message from the SBSS/SRNC, which contains the *C-ID* IE, the message shall be ignored.

8.2.5 MBSFN MCCH Information

8.2.5.1 General

The procedure is used by the MRNC to inform the CRNC of the MCCH configuration and scheduling information used in MRNC

This procedure shall use the connectionless mode of the signalling bearer.

8.2.5.2 Successful Operation

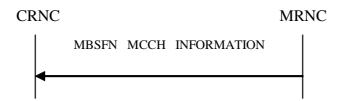


Figure 4A: MBSFN MCCH Information procedure, Successful Operation

The procedure is used for MBSFN operation when a MRNC is used.

The message contains the MCCH message list sent on the MRNC and the MCCH configuration information of the MRNC.

Upon receipt of the message, if the *MCCH Configuration* IE exists, the CRNC shall setup or reconfigure the MCCH of all cells in the MBSFN cluster with the configuration contained in this IE, and update the System Information of these cells.

The CRNC shall decode the *L3 Information* IE contained in the *MCCH Message List* IE and apply the RLC/MAC/PHY configuration specified by relative MCCH Message to setup the RB information of MTCH, and then send the *L3 Information* IE on the MCCH in the receiving sequence at the beginning of the first MCCH modification period following the CFN indicated by the *CFN* IE.

In case MRNC is used and TDM multiplexing is used over air interface, the MBSFN Scheduling Transmission Time Interval info List IE shall be contained to show the scheduling transmission time interval for MBMS service which is

configured with MBSFN TDM multiplexing. The CRNC shall schedule received data packets in the scheduling transmission time interval following the time point indicated by the timestamp.

8.2.5.3 Abnormal Conditions

-

8.3 Dedicated Procedures

8.3.1 Radio Link Setup

8.3.1.1 General

This procedure is used for establishing the necessary resources in the DRNS for one or more radio links.

The connection-oriented service of the signalling bearer shall be established in conjunction with this procedure.

8.3.1.2 Successful Operation

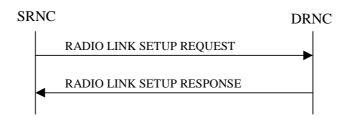


Figure 5: Radio Link Setup procedure: Successful Operation

When the SRNC makes an algorithmic decision to add the first cell or set of cells from a DRNS to the active set of a specific UE-UTRAN connection, the RADIO LINK SETUP REQUEST message is sent to the corresponding DRNC to request establishment of the radio link(s). The Radio Link Setup procedure is initiated with this RADIO LINK SETUP REQUEST message sent from the SRNC to the DRNC.

Upon receipt of the RADIO LINK SETUP REQUEST message, the DRNS shall reserve the necessary resources and configure the new RL(s) according to the parameters given in the message. Unless specified below, the meaning of parameters is specified in other specifications.

The DRNS shall prioritise resource allocation for the RL(s) to be established according to Annex A.

If the RADIO LINK SETUP REQUEST message includes the *Allowed Queuing Time* IE the DRNS may queue the request for a time period not to exceed the value of the *Allowed Queuing Time* IE before starting to execute the request.

If the *UE Aggregate Maximum Bit Rate* IE is contained in the RADIO LINK SETUP REQUEST message, the DRNS shall, if supported, store the received UE Aggregate Maximum Bit Rate parameters to control the aggregate data rate of non GBR traffic for this UE.

Transport Channels Handling:

DCH(s):

[TDD – If the *DCH Information* IE is present in the RADIO LINK SETUP REQUEST message, the DRNS shall configure the new DCHs according to the parameters given in the message.]

If the RADIO LINK SETUP REQUEST message includes a *DCH Information* IE with multiple *DCH Specific Info* IEs, then the DRNS shall treat the DCHs in the *DCH Information* IE as a set of co-ordinated DCHs.

If the *DCH Specific Info* IE includes the *Unidirectional DCH Indicator* IE set to "Uplink DCH only", the DRNS shall ignore the *Transport Format Set* IE for the downlink for this DCH. As a consequence this DCH is not included as a part of the downlink CCTrCH.

If the *DCH Specific Info* IE includes the *Unidirectional DCH Indicator* IE set to "Downlink DCH only", the DRNS shall ignore the *Transport Format Set* IE for the uplink for this DCH. As a consequence this DCH is not included as a part of the uplink CCTrCH.

[FDD – For each DCH which do not belong to a set of co-ordinated DCHs, and which includes a *QE-Selector* IE set to "selected", the DRNS shall use the Transport channel BER from that DCH for the QE in the UL data frames. If no Transport channel BER is available for the selected DCH, the DRNS shall use the Physical channel BER for the QE, ref. [4]. If the *QE-Selector* IE is set to "non-selected", the DRNS shall use the Physical channel BER for the QE in the UL data frames, ref. [4].]

For a set of co-ordinated DCHs, the DRNS shall use the Transport channel BER from the DCH with the *QE-Selector* IE set to "selected" for the QE in the UL data frames, ref. [4]. [FDD – If no Transport channel BER is available for the selected DCH, the DRNS shall use the Physical channel BER for the QE, ref. [4]. If all DCHs have *QE-Selector* IE set to "non-selected", the DRNS shall use the Physical channel BER for the QE, ref. [4].] [TDD – If no Transport channel BER is available for the selected DCH, the DRNS shall use 0 for the QE, ref. [4].]

The DRNS shall use the included *UL DCH FP Mode* IE for a DCH or a set of co-ordinated DCHs as the DCH FP Mode in the Uplink of the user plane for the DCH or the set of co-ordinated DCHs.

The DRNS shall use the included *ToAWS* IE for a DCH or a set of co-ordinated DCHs as the Time of Arrival Window Startpoint in the user plane for the DCH or the set of co-ordinated DCHs.

The DRNS shall use the included *ToAWE* IE for a DCH or a set of co-ordinated DCHs as the Time of Arrival Window Endpoint in the user plane for the DCH or the set of co-ordinated DCHs.

The *Frame Handling Priority* IE defines the priority level that should be used by the DRNS to prioritise between different frames of the data frames of the DCHs in the downlink on the radio interface in congestion situations once the new RL(s) have been activated.

The *Traffic Class* IE may be used to determine the transport bearer characteristics to apply between DRNC and Node B for the related DCH or set of co-ordinated DCHs. The DRNC should ignore the *Traffic Class* IE if the *TrCH Source Statistics Descriptor* IE indicates the value "RRC".

If the *TNL QoS* IE is included for a DCH or a set of co-ordinated DCHs and if ALCAP is not used, the *TNL QoS* IE may be used by the DRNS to determine the transport bearer characteristics to apply in the uplink for the related DCH or set of co-ordinated DCHs.

If the *DCH Information* IE contains a *DCH Specific Info* IE which includes the *Guaranteed Rate Information* IE, the DRNS shall treat the included IEs according to the following:

- If the *Guaranteed Rate Information* IE includes the *Guaranteed UL Rate* IE, the DRNS shall apply the Guaranteed Rate in the uplink of this DCH. The DRNS may decide to request the SRNC to limit the user rate of the uplink of the DCH at any point in time. The DRNS may request the SRNC to reduce the user rate of the uplink of the DCH below the guaranteed bit rate, however, whenever possible the DRNS should request the SRNC to only reduce the user rate between the maximum bit rate and the guaranteed bit rate. If the *DCH Specific Info* IE in the *DCH Information* IE does not include the *Guaranteed UL Rate* IE, the DRNS shall not limit the user rate of the uplink of the DCH.
- If the Guaranteed Rate Information IE includes the Guaranteed DL Rate IE, the DRNS shall apply the Guaranteed Rate in the downlink of this DCH. The DRNS may decide to request the SRNC to limit the user rate of the downlink of the DCH at any point in time. The DRNS may request the SRNC to reduce the user rate of the downlink of the DCH below the guaranteed bit rate, however, whenever possible the DRNS should request the SRNC to only reduce the user rate between the maximum bit rate and the guaranteed bit rate. If the DCH Specific Info IE in the DCH Information IE does not include the Guaranteed DL Rate IE, the DRNS shall not limit the user rate of the downlink of the DCH.

[FDD – If the RADIO LINK SETUP REQUEST message includes the *Transport Bearer Not Requested Indicator* IE set to "Transport Bearer shall not be Established" for a DCH, then the DRNC shall not establish a transport bearer for the concerned DCH and shall include the *Transport Bearer Not Setup Indicator* IE for the corresponding DCH in the RADIO LINK SETUP RESPONSE message.]

[FDD – If the RADIO LINK SETUP REQUEST message includes the *Transport Bearer Not Requested Indicator* IE set to "Transport Bearer may not be Established" for a DCH and:]

- [FDD if the DRNC establishes a transport bearer for the concerned DCH, the DRNC shall include in the RADIO LINK SETUP RESPONSE message the *Binding ID* IE and *Transport Layer Address* IE for establishment of a transport bearer for the DCH being established.]
- [FDD if the DRNC does not establish a transport bearer for the concerned DCH, the DRNC shall include the *Transport Bearer Not Setup Indicator* IE for the corresponding DCH in the RADIO LINK SETUP RESPONSE message.]

[TDD - DSCH(s):]

[TDD – If the *DSCH Information* IE is included in the RADIO LINK SETUP REQUEST message, the DRNC shall establish the requested DSCHs. If the *Transport Layer Address* IE and *Binding ID* IE are included in the *DSCH Information* IE the DRNC may use the transport layer address and the binding identifier received from the SRNC when establishing a transport bearer for the DSCH. In addition, the DRNC shall send a valid set of *DSCH Scheduling Priority* IE and *MAC-c/sh SDU Length* IE parameters to the SRNC in the RADIO LINK SETUP RESPONSE message. If the *PDSCH RL ID* IE indicates a radio link in the DRNS, then the DRNC shall allocate a DSCH-RNTI to the UE Context and include the *DSCH-RNTI* IE in the RADIO LINK SETUP RESPONSE message.]

[TDD – If the *DSCH Information* IE is included in the RADIO LINK SETUP REQUEST message, the DRNS may use the *Traffic Class* IE to determine the transport bearer characteristics to apply between DRNC and Node B for the related DSCHs.]

[TDD – The DRNC shall include the *DSCH Initial Window Size* IE in the RADIO LINK SETUP RESPONSE message for each DSCH, if the DRNS allows the SRNC to start transmission of MAC-c/sh SDUs before the DRNS has allocated capacity on user plane as described in [32].]

[TDD – If the RADIO LINK SETUP REQUEST message includes the *TNL QoS* IE in the *DSCH TDD Information* IE and if ALCAP is not used, the DRNS may use the *TNL QoS* IE to determine the transport bearer characteristics to apply in the uplink for the related DSCH.]

[TDD - USCH(s):]

[TDD – The DRNS shall use the list of RB Identities in the *RB Info* IE in the *USCH information* IE to map each *RB Identity* IE to the corresponding USCH. If the *Transport Layer Address* IE and *Binding ID* IE are included in the *USCH Information* IE the DRNC may use the transport layer address and the binding identifier received from the SRNC when establishing a transport bearer for the USCH.]

[TDD – If the *USCH Information* IE is included in the RADIO LINK SETUP REQUEST message, the DRNS may use the *Traffic Class* IE to determine the transport bearer characteristics to apply between DRNC and Node B for the related USCHs.]

[TDD – If the *USCH Information* IE is included in the RADIO LINK SETUP REQUEST message and contains the *TNL QoS* IE, and if ALCAP is not used, the DRNS may use the *TNL QoS* IE to determine the transport bearer characteristics to apply in the uplink for the related USCH.]

[TDD – If the *USCH Information* IE is included in the RADIO LINK SETUP REQUEST message, the DRNS shall establish the requested USCHs, and the DRNC shall provide the [3.84 Mcps TDD – *USCH Information Response* IE] [1.28 Mcps TDD – USCH Information Response LCR IE] [7.68 Mcps TDD – *USCH Information Response 7.68 Mcps* IE] in the RADIO LINK SETUP RESPONSE message.]

[TDD - CCTrCH Handling:]

[TDD – If the *UL CCTrCH Information* IE is present in the RADIO LINK SETUP REQUEST message, the DRNS shall configure the new UL CCTrCH(s) according to the parameters given in the message.]

[1.28Mcps TDD – If the *UL CCTrCH Information LCR* IE includes the *TDD TPC Uplink Step Size* IE, the DRNS shall configure the uplink TPC step size according to the parameters given in the message.]

[TDD – If the *DL CCTrCH Information* IE is present in the RADIO LINK SETUP REQUEST message, the DRNS shall configure the new DL CCTrCH(s) according to the parameters given in the message.]

[TDD – If the *TPC CCTrCH List* IE is present in the RADIO LINK SETUP REQUEST message, the DRNS shall configure the identified UL CCTrCHs with TPC according to the parameters given in the message.]

HS-DSCH:

If the HS-DSCH Information IE is present in the RADIO LINK SETUP REQUEST message, then:

- The DRNS shall setup the requested HS-PDSCH resources on the Serving HS-DSCH Radio Link indicated by the *HS-PDSCH RL ID* IE.
- The DRNC shall include the *HARQ Memory Partitioning* IE in the [FDD *HS-DSCH FDD Information Response* IE] [TDD *HS-DSCH TDD Information Response* IE] in the RADIO LINK SETUP RESPONSE message. [FDD The *HARQ Memory Partitioning* IE shall either contain the *HARQ Memory Partitioning Information Extension For MIMO* IE or the *Number of Processes* IE set to a value higher than "8", if the *MIMO Activation Indicator* IE is included in the *HS-DSCH Information* IE.] [1.28Mcps TDD The *HARQ Memory Partitioning* IE shall either contain the *HARQ Memory Partitioning Information Extension For MIMO* IE or the *Number of Processes* IE set to a value higher than "8", if the *MIMO Activation Indicator* IE is included in the *HS-DSCH Information* IE.]
- The DRNC shall allocate an HS-DSCH-RNTI to the UE Context and include the *HS-DSCH-RNTI* IE in the RADIO LINK SETUP RESPONSE message.
- The DRNC shall include in the RADIO LINK SETUP RESPONSE message the *Binding ID* IE and *Transport Layer Address* IE for establishment of transport bearer for every HS-DSCH MAC-d flow being established.
- If the RADIO LINK SETUP REQUEST message includes the *Transport Layer Address* IE and *Binding ID* IE in the *HS-DSCH Information* IE for an HS-DSCH MAC-d flow, then the DRNC may use the transport layer address and the binding identifier received from the SRNC when establishing a transport bearer for the concerned HS-DSCH MAC-d flow.
- The DRNS may use the *Traffic Class* IE for a specific HS-DSCH MAC-d flow to determine the transport bearer characteristics to apply between DRNC and Node B. If *TrCH Source Statistics Descriptor* IE is present with the value "RRC" in the *HS-DSCH MAC-d Flows Information* IE, then the DRNC should ignore the *Traffic Class* IE.
- If fields are to be included in the User Plane by the SRNC to handle TNL Congestion Control for HSDPA in the DRNS, then the DRNC shall include the *User Plane Congestion Fields Inclusion* IE in the *HS-DSCH Information Response* IE.
- If the RADIO LINK SETUP REQUEST message includes the *MAC-hs Guaranteed Bit Rate* IE for a Priority Queue in the *HS-DSCH MAC-d Flows Information* IE in the *HS-DSCH Information* IE, then the DRNS shall use this information to optimise MAC-hs scheduling decisions for the related HSDPA Priority Queue.
- If the RADIO LINK SETUP REQUEST message includes the *Discard Timer* IE for a Priority Queue in the *HS-DSCH MAC-d Flows Information* IE in the *HS-DSCH Information* IE, then the DRNS shall use this information to discard out-of-date MAC-hs SDUs from the related HSDPA Priority Queue.
- If the RADIO LINK SETUP REQUEST message includes the *Maximum MAC-d PDU Size Extended* IE for a Priority Queue in the *HS-DSCH MAC-d Flows Information* IE in the *HS-DSCH Information* IE, then the DRNS shall ignore the *SID* IE and *MAC-d PDU Size* IE in the *MAC-d PDU Size Index* IE and use *Maximum MAC-d PDU Size Extended* IE to optimise capacity allocation for the related HSDPA Priority Queue.
- The DRNC shall include the *HS-DSCH Initial Capacity Allocation* IE in the [FDD *HS-DSCH FDD Information Response* IE] [TDD *HS-DSCH TDD Information Response* IE] in the RADIO LINK SETUP RESPONSE message for every HS-DSCH MAC-d flow being established, if the DRNS allows the SRNC to start transmission of MAC-d PDUs before the DRNS has allocated capacity on user plane as described in [32]. If RADIO LINK SETUP REQUEST message includes *HS-DSCH MAC-d PDU Size Format* IE in the *HS-DSCH Information* IE set to the value "Flexible MAC-d PDU Size", then DRNC shall only set in the *HS-DSCH Initial Capacity Allocation* IE the values for the peer of *Scheduling Priority Indicator* IE and *Maximum MAC-d PDU Size Extended* IE to the values of

the corresponding peer I in RADIO LINK SETUP REQUEST in the *HS-DSCH MAC-d Flows Information* IE in the *HS-DSCH Information* IE for a Priority Queue including *Scheduling Priority Indicator* IE and *Maximum MAC-d PDU Size Extended* IE.

- [FDD If the RADIO LINK SETUP REQUEST message includes the *HS-SCCH Power Offset* IE in the *HS-DSCH Information* IE, then the DRNS may use this value to determine the HS-SCCH power. The HS-SCCH Power Offset should be applied for any HS-SCCH transmission to this UE.]
- [FDD The DRNC shall include the *Measurement Power Offset* IE in the *HS-DSCH Information Response* IE in the RADIO LINK SETUP RESPONSE message.]
- [FDD The DRNS shall allocate HS-SCCH codes corresponding to the HS-DSCH and the DRNC shall include the *HS-SCCH Specific Information Response* IE in the *HS-DSCH FDD Information Response* IE in the RADIO LINK SETUP RESPONSE message.]
- [TDD The DRNS shall allocate HS-SCCH parameters corresponding to the HS-DSCH and the DRNC shall include the [3.84Mcps TDD HS-SCCH Specific Information Response IE] [1.28Mcps TDD HS-SCCH Specific Information Response LCR IE] [7.68 Mcps TDD HS-SCCH Specific Information Response 7.68 Mcps IE] in the HS-DSCH TDD Information Response IE in the RADIO LINK SETUP RESPONSE message.]
- [TDD The DRNC shall include the [3.84 Mcps TDD *HS-PDSCH Timeslot Specific Information Response* IE] [1.28 Mcps TDD *HS-PDSCH Timeslot Specific Information Response LCR* IE] [7.68 Mcps TDD *HS-PDSCH Timeslot Specific Information Response* IE] in the *HS-DSCH Information Response* IE in the RADIO LINK SETUP RESPONSE message.]
- [FDD The DRNC shall include the *HS-PDSCH And HS-SCCH Scrambling Code* IE in the *HS-DSCH FDD Information Response* IE in the RADIO LINK SETUP RESPONSE message.]
- [FDD If the RADIO LINK SETUP REQUEST message includes the HARQ Preamble Mode IE in the HS-DSCH Information IE, then the DRNS shall use the indicated HARQ Preamble Mode as described in [10], if HS-DPCCH ACK/NACK preamble and postamble is supported. Then, in this case, if the mode 1 is applied, the DRNC shall include the HARQ Preamble Mode Activation Indicator IE in the HS-DSCH Information Response IE in the RADIO LINK SETUP RESPONSE message. If the HARQ Preamble Mode IE is not included or if the mode 0 is applied, then the DRNC shall not include the HARQ Preamble Mode Activation Indicator IE in the RADIO LINK SETUP RESPONSE message.]
- If the RADIO LINK SETUP REQUEST message includes the *HS-DSCH MAC-d PDU Size Format* IE in the *HS-DSCH Information* IE, then the DRNS shall use the indicated format in user plane frame structure for HS-DSCH channels [32] and MAC-hs [41].
- [FDD If the *TNL QoS* IE is included for a MAC-d flow and if ALCAP is not used, the *TNL QoS* IE may be used by the DRNS to determine the transport bearer characteristics to apply in the uplink between the DRNS and the SRNC for the related MAC-d flow.]
- [FDD If the Serving Cell Change CFN IE is included in the RADIO LINK SETUP REQUEST message, then the DRNS shall activate the resources that are allocated for the new serving HS-DSCH Radio Link at the next coming CFN with a value equal to the value requested by the SRNC.]
- [FDD If the MIMO Activation Indicator IE is included in the HS-DSCH FDD Information IE, then]
 - [FDD The DRNS shall activate the MIMO mode for the HS-DSCH Radio Link.]
 - [FDD The DRNS shall decide the pilot configuration and the UE reporting configuration (N/M ratio) according to [10] for MIMO and include the *MIMO Information Response* IE in the *HS-DSCH FDD Information Response* IE in the RADIO LINK SETUP RESPONSE message.]
 - [FDD If the *Power Offset For S-CPICH for MIMO Request Indicator* IE is included, the DRNC shall, if supported and MIMO pilot configuration with Primary and Secondary CPICH is set up with a non-zero power offset on the cell where the Serving HS-DSCH Radio Link is established, include the *Power Offset For S-CPICH for MIMO* IE in the *HS-DSCH FDD Information Response* IE in the RADIO LINK SETUP RESPONSE message. If zero power offset the DRNC may include the *Power Offset For S-CPICH for MIMO* IE.]

- [1.28 Mcps TDD If the *MIMO Activation Indicator* IE is included in the *HS-DSCH TDD Information* IE, then]
 - [1.28 Mcps TDD The DRNS shall activate the MIMO mode for the HS-DSCH Radio Link.]
 - [1.28 Mcps TDD The DRNS shall decide the SF mode for HS-PDSCH dual stream and include the *MIMO SF Mode for HS-PDSCH dual stream* IE in the *HS-DSCH TDD Information Response* IE in the RADIO LINK SETUP RESPONSE message.]
- [FDD If the Sixtyfour QAM Usage Allowed Indicator IE is included in the HS-DSCH FDD Information IE, then the DRNS may if the value is set to "allowed" use 64 QAM for the HS-DSCH Radio Link, and the DRNS shall include the SixtyfourQAM DL Usage Indicator IE in the HS-DSCH FDD Information Response IE in the RADIO LINK SETUP RESPONSE message.]
- [FDD If the *Sixtyfour QAM Usage Allowed Indicator* IE is included in the *HS-DSCH FDD Information* IE with value set to "not allowed", then the DRNS shall not use 64 QAM for the HS-DSCH Radio Link.]
- [FDD If the RADIO LINK SETUP REQUEST message includes the *HS-DSCH MAC-d PDU Size Format* IE set to "Flexible MAC-d PDU Size" and if Sixtyfour QAM will not be used, the DRNS shall include the *HS-DSCH TB Size Table Indicator* IE in the RADIO LINK SETUP RESPONSE message if it decides to use the octet aligned table defined in [41] for HS-DSCH Transport Block Size signalling.]
- [FDD If the *UE with enhanced HS-SCCH support indicator* IE is included in the *HS-DSCH FDD Information* IE, then the DRNS may use:]
 - [FDD a different HS-SCCH in consecutive TTIs for this UE]
 - [FDD HS-SCCH orders for the case of HS-SCCH-less operation to this UE]
- [FDD If the *UE Support Indicator Extension* IE is included in the *HS-DSCH FDD Information* IE the DRNS may use the supported HSDPA functions for this UE.
- [FDD The DRNS shall include the SixtyfourQAM DL Support Indicator IE in the RADIO LINK SETUP RESPONSE message. This SixtyfourQAM DL Support Indicator IE is related to the HS-DSCH Radio Link.]
- [1.28 Mcps TDD The DRNS shall include the *SixtyfourQAM DL Support Indicator* IE in the RADIO LINK SETUP RESPONSE message.]
- If the RADIO LINK SETUP REQUEST message includes the *DL RLC PDU Size Format* IE for a Priority Queue in the *HS-DSCH MAC-d Flows Information* IE in the *HS-DSCH Information* IE, the *DL RLC PDU Size Format* IE may be used by the DRNS to determine the allocated capacity on user plane as described in [32].
- [FDD If the RADIO LINK SETUP REQUEST message includes the *UE Aggregate Maximum Bit Rate Enforcement Indicator* IE in the *Priority Queue Information* IE in the *HS-DSCH MAC-d Flows Information* IE in the *HS-DSCH Information* IE, the DRNS shall, if supported, consider the data of the related HSDPA Priority Queue for UE Aggregate Maximum Bit Rate Enforcement.]
- [FDD If the *Single Stream MIMO Activation Indicator* IE is included in the *HS-DSCH FDD Information* IE, then the DRNS shall activate the Single Stream MIMO for the HS-DSCH Radio Link.]
- [1.28 Mcps TDD If the UE TSO Capability LCR IE is included in the HS-DSCH TDD Information
 IE, then the DRNC may include the TSO HS-PDSCH Indication LCR IE in the RADIO LINK SETUP
 RESPONSE message if HS-PDSCH resources could be allocated on TSO for the UE.]

[FDD – Secondary Serving HS-DSCH:]

[FDD – If the *Additional HS Cell Information RL Setup* IE is present in the RADIO LINK SETUP REQUEST message, then:]

- [FDD – The DRNS shall setup the requested HS-PDSCH resources on the Serving HS-DSCH Radio Link indicated by the *HS-PDSCH RL ID* IE. Non cell specific secondary serving Radio Link and non

- cell specific secondary serving HS-DSCH parameters take the same values as for the serving HS-DSCH cell.]
- [FDD The DRNC shall allocate an HS-DSCH-RNTI to the UE Context and include the HS-DSCH-RNTI IE in the Additional HS Cell Information Response IE in the RADIO LINK SETUP RESPONSE message.]
- [FDD If the RADIO LINK SETUP REQUEST message includes the *HS-SCCH Power Offset* IE in the *HS-DSCH Secondary Serving Information* IE, then the DRNS may use this value to determine the HS-SCCH power. The HS-SCCH Power Offset should be applied for any secondary serving HS-SCCH transmission to this UE.]
- [FDD The DRNC shall include the *Measurement Power Offset* IE in the *HS-DSCH FDD Secondary Serving Information Response* IE in the *Additional HS Cell Information Response* IE in the RADIO LINK SETUP RESPONSE message.]
- [FDD The DRNS shall allocate HS-SCCH codes corresponding to the HS-DSCH and the DRNC shall include the HS-SCCH Specific Secondary Serving Information Response IE in the HS-DSCH FDD Secondary Serving Information Response IE in the Additional HS Cell Information Response IE in the RADIO LINK SETUP RESPONSE message.]
- [FDD The DRNC shall include the *HS-PDSCH And HS-SCCH Scrambling Code* IE in the *HS-DSCH FDD Secondary Serving Information Response* IE in the *Additional HS Cell Information Response* IE in the RADIO LINK SETUP RESPONSE message.]
- [FDD If the *Serving Cell Change CFN* IE is included in the RADIO LINK SETUP REQUEST message, then the DRNS shall activate the resources that are allocated for the new serving HS-DSCH Radio Link at the next coming CFN with a value equal to the value requested by the SRNC.]
- [FDD If the MIMO Activation Indicator IE is included in the HS-DSCH FDD Secondary Serving Information IE, then the DRNS shall activate the MIMO mode for the secondary serving HS-DSCH Radio Link and the DRNS shall decide the pilot configuration and the UE reporting configuration (N/M ratio) according to [10] for MIMO for the secondary serving HS-DSCH Radio Link and include the MIMO Information Response IE in the HS-DSCH FDD Secondary Serving Information Response IE in the Additional HS Cell Information Response IE in the RADIO LINK SETUP RESPONSE message.]
- [FDD If the *Single Stream MIMO Activation Indicator* IE is included in the *HS-DSCH FDD Secondary Serving Information* IE, then the DRNS shall activate the Single Stream MIMO mode for the secondary serving HS-DSCH Radio Link.]
- [FDD If the Sixtyfour QAM Usage Allowed Indicator IE is included in the HS-DSCH FDD Secondary Serving Information IE, then the DRNS may if the value is set to "allowed" use 64 QAM for the secondary serving HS-DSCH Radio Link, and the DRNS shall include the SixtyfourQAM DL Usage Indicator IE in the HS-DSCH FDD Secondary Serving Information Response IE in the Additional HS Cell Information Response IE in the RADIO LINK SETUP RESPONSE message.]
- [FDD If the Sixtyfour QAM Usage Allowed Indicator IE is included in the HS-DSCH FDD Secondary Serving Information IE with value set to "not allowed", then the DRNS shall not use 64 QAM for the secondary serving HS-DSCH Radio Link.]
- [FDD If Sixtyfour QAM will not be used for the secondary serving HS-DCSH, the DRNS shall include the *HS-DSCH TB Size Table Indicator* IE in the *HS-DSCH FDD Secondary Serving Information Response* IE in the *Additional HS Cell Information Response* IE in the RADIO LINK SETUP RESPONSE message if it decides to use the octet aligned table defined in [41] for the secondary serving HS-DSCH Transport Block Size signalling.]
- [FDD The DRNS shall include the *SixtyfourQAM DL Support Indicator* IE in the *Additional HS Cell Information Response* IE in the RADIO LINK SETUP RESPONSE message.]

[FDD – E-DCH:]

[FDD – If the *E-TFCS Information* IE in the *E-DPCH Information* IE contains the *E-DCH Minimum Set E-TFCI Validity Indicator* IE the DRNS shall ignore the value in *E-DCH Minimum Set E-TFCI* IE. If the *E-*

DCH Minimum Set E-TFCI validity indicator IE is absent DRNS shall use the value for the related resource allocation operation.]

[FDD – If the *E-TFCS Information IE in the E-DPCH Information* IE contains the *E-DPDCH Power Interpolation* IE, the DRNS shall use the value to determine the applicable E-DPDCH power formula defined in [10]. If the *E-DPDCH Power Interpolation* IE is not present, the DRNS shall use the E-DPDCH power extrapolation formula defined in [10].]

[FDD – If the *E-TFCS Information* IE in the *E-DPCH Information* IE contains the *E-TFCI Boost Information* IE, the DRNS shall use the information according to [10]. If the *E-TFCI Boost Information* IE is not present, the DRNS shall use the value "127" in the algorithm defined in [10].]

[FDD – If the RADIO LINK SETUP REQUEST message includes the *E-DPCH Information* IE, which contains the *Minimum Reduced E-DPDCH Gain Factor* IE, then the DRNS shall use the value to determine the applicable minimum gain factor ($\beta_{ed,k,reduced,min}$) defined in [10]. For the case the *Minimum Reduced E-DPDCH Gain Factor* IE is not available for the UE Context, the DRNS may use the default value defined in [16].

[FDD – If the *E-DCH FDD Information* IE is present in the RADIO LINK SETUP REQUEST message then:]

- FDD The DRNS shall setup the requested E-DCH resources on the Radio Links indicated by the *E-DCH RL Indication* IE, set to "E-DCH", in the *RL Information* IE.]
- [FDD If the RADIO LINK SETUP REQUEST message includes the *HARQ Process Allocation For 2ms Scheduled Transmission Grant* IE, the DRNS shall use this information for the related resource allocation operation.]
- [FDD If the RADIO LINK SETUP REQUEST message includes the *Transport Layer Address* IE and *Binding ID* IE in the *RL specific E-DCH Information* IE for an E-DCH MAC-d flow, then if the *Transport Bearer Not Requested Indicator* IE is not included for this E-DCH MAC-d flow, the DRNC may use the transport layer address and the binding identifier received from the SRNC when establishing a transport bearer for the concerned E-DCH MAC-d flow. The DRNC shall include in the RADIO LINK SETUP RESPONSE message the *Binding ID* IE and *Transport Layer Address* IE for establishment of a transport bearer for every E-DCH MAC-d flow being established for which the *Transport Bearer Not Requested Indicator* IE was not included.]
- [FDD If the RADIO LINK SETUP REQUEST message includes the *Transport Bearer Not Requested Indicator* IE set to "Transport Bearer shall not be Established" for an E-DCH MAC-d flow, then the DRNC shall not establish a transport bearer for the concerned E-DCH MAC-d flow and shall include the *Transport Bearer Not Setup Indicator* IE for the corresponding E-DCH MAC-d flow in the RADIO LINK SETUP RESPONSE message.]
- [FDD If the RADIO LINK SETUP REQUEST message includes the *Transport Bearer Not Requested Indicator* IE set to "Transport Bearer may not be Established" for an E-DCH MAC-d flow and:]
 - [FDD if the DRNC establishes a transport bearer for the concerned E-DCH MAC-d flow, the DRNC shall include in the RADIO LINK SETUP RESPONSE message the *Binding ID* IE and *Transport Layer Address* IE for establishment of a transport bearer for the E-DCH MAC-d flow being established.]
 - [FDD if the DRNC does not establish a transport bearer for the concerned E-DCH MAC-d flow, the DRNC shall include the *Transport Bearer Not Setup Indicator* IE for the corresponding E-DCH MAC-d flow in the RADIO LINK SETUP RESPONSE message.]
- [FDD The DRNS may use the *Traffic Class* IE for a specific E-DCH MAC-d flow to determine the transport bearer characteristics to apply between DRNC and Node B. If *TrCH Source Statistics Descriptor* IE is present with the value "RRC" in the *E-DCH MAC-d Flows Information* IE, then the DRNC should ignore the *Traffic Class* IE.]
- [FDD If the RADIO LINK SETUP REQUEST message includes the MAC-es Guaranteed Bit Rate IE in the E-DCH Logical Channel Information IE in the E-DCH MAC-d Flow Specific Information IE

- in the *E-DCH FDD Information* IE, then the DRNS shall use this information to optimise MAC-e scheduling decisions.]
- [FDD If the RADIO LINK SETUP REQUEST message includes *UE Aggregate Maximum Bit Rate Enforcement Indicator* IE in the *E-DCH Logical Channel Information* IE in the *E-DCH MAC-d Flow Specific Information* IE in the *E-DCH FDD Information* IE, the DRNS shall, if supported, consider the data of the related E-DCH Logical Channel for UE Aggregate Maximum Bit Rate Enforcement.]
- [FDD If the RADIO LINK SETUP REQUEST message includes the *Maximum MAC-d PDU Size Extended* IE for a E-DCH Logical Channel in the *E-DCH MAC-d Flows Information* IE in the *E-DCH FDD Information* IE, then the DRNS shall ignore the *MAC-d PDU Size* IE in the *MAC-d PDU Size List* IE and use *Maximum MAC-d PDU Size Extended* IE to optimise capacity allocation for the related E-DCH Logical Channel and use the indicated format in user plane frame structure for E-DCH channels [32] and MAC [41].]
- [FDD If the RADIO LINK SETUP REQUEST message includes the E-DCH MAC-d Flow Multiplexing List IE for an E-DCH MAC-d flow the DRNS shall use this information for the related resource allocation operation.]
- [FDD If in the RADIO LINK SETUP REQUEST message the E-DCH Grant Type is indicated as being "E-DCH Non-Scheduled Transmission Grant" for an E-DCH MAC-d flow the DRNS shall assume non-scheduled grants being configured for that E-DCH MAC-d flow and shall use the information within the HARQ Process Allocation For 2ms Non-Scheduled Transmission Grant IE, if included, for the related resource allocation operation.]
- [FDD If in the RADIO LINK SETUP REQUEST message the E-DCH Grant Type is indicated as being "E-DCH Scheduled Transmission Grant" for an E-DCH MAC-d flow the DRNS shall assume scheduled grants being configured for that E-DCH MAC-d flow.]
- [FDD If the *TNL QoS* IE is included for a E-DCH MAC-d flow and if ALCAP is not used, the *TNL QoS* IE may be used by the DRNS to determine the transport bearer characteristics to apply in the uplink for the related MAC-d flow.]
- [FDD The DRNC may include the *E-AGCH And E-RGCH/E-HICH FDD Scrambling Code* IE and shall include the *E-RGCH/E-HICH Channelisation Code* IE and the corresponding *E-HICH Signature Sequence IE* and the DRNC may include the corresponding *E-RGCH Signature Sequence* IE in the *E-DCH FDD DL Control Channel Information* IE in the RADIO LINK SETUP RESPONSE message, for every RL indicated by the *E-DCH RL Indication* IE, set to "E-DCH", in the *RL Information* IE.]
 - [FDD If the RADIO LINK SETUP REQUEST message includes the *E-DCH ReferencePower Offset* IE, then the DRNS may use this value as a default HARQ power offset if it is not able to decode the MAC-e PDU and to determine the value of the actual HARQ power offset.]
- [FDD If the RADIO LINK SETUP REQUEST message includes the *E-DCH Power Offset for Scheduling Info* IE, then the DRNS shall use this value as a power offset for the transmission of scheduling information without any MAC-d PDUs.]
- [FDD If the RADIO LINK SETUP REQUEST message contains the *Serving E-DCH RL* IE indicating that the Serving E-DCH RL is in this DRNS:]
 - [FDD The DRNS shall allocate a primary E-RNTI identifier or a secondary E-RNTI identifier or both and include these E-RNTI identifiers and the Channelisation Code of the corresponding E-AGCH in the *E-DCH FDD DL Control Channel Information* IE in the *RL Information Response* IE for the indicated RL in the RADIO LINK SETUP RESPONSE message.]
 - [FDD The DRNS may include the Serving Grant Value IE and Primary/Secondary Grant Selector IE in the RADIO LINK SETUP RESPONSE message for the initial grant for the serving E-DCH RL.]
 - [FDD If the E-DCH HARQ process allocation for 2ms TTI for scheduled and/or non-scheduled transmission shall be changed, the DRNS shall allocate resources according to the new/changed configuration and include the new/changed configuration in the E-DCH FDD Information Response IE in the RADIO LINK SETUP RESPONSE message.]

- [FDD If a serving cell change is performed the RADIO LINK SETUP RESPONSE message may contain invalid data (see 9.2.2.4C).]
- [FDD If the DRNS has no valid data for the *E-RGCH/E-HICH Channelisation Code* IE in the *E-DCH FDD DL Control Channel Information* IE in the RADIO LINK SETUP RESPONSE message, then it shall insert the *E-RGCH and E-HICH Channelisation Code Validity Indicator* IE in the *E-DCH FDD DL Control Channel Information* IE, to indicate that the *E-RGCH/E-HICH Channelisation Code* IE contains invalid data.]
- [FDD The DRNS may include the *Default Serving Grant in DTX Cycle 2* IE in the RADIO LINK SETUP RESPONSE message for the serving E-DCH RL.]
- [FDD If the RADIO LINK SETUP REQUEST message includes the *Bundling Mode Indicator* IE for a E-DCH MAC-d flow in the *E-DCH MAC-d Flow Specific Information* IE in the *E-DCH FDD Information* IE and the *Bundling Mode Indicator* IE is set to "Bundling" and the *E-TTI* IE is set to "2ms", then the DRNS shall use the bundling mode for the E-DCH UL data frames for the related MAC-d flow, otherwise the DRNS shall use the non-bundling mode for the E-DCH UL data frames for the related MAC-d flow.]
- [FDD If the RADIO LINK SETUP REQUEST message includes the *E-DCH Maximum Bitrate* IE for an E-DCH, the DRNS shall use this information for the related resource allocation operation, and when applicable, for E-DCH scheduling.]
- [FDD If the RADIO LINK SETUP REQUEST message includes the *E-DCH Processing Overload Level* IE, then if the DRNS could not decode the E-DPCCH/E-DPDCH for the last consecutive number of TTIs, indicated in the *E-DCH Processing Overload Level* IE, because of processing issue, the DRNS shall notify the SRNC by initiating the Radio Link Failure procedure.]
- [FDD If the RADIO LINK SETUP REQUEST message includes the *E-AGCH Power Offset* IE in the *RL Specific E-DCH Information* IE, then the DRNS may use this value to determine the E-AGCH power. The E-AGCH Power Offset should be applied for any E-AGCH transmission to this UE.]
- [FDD If the RADIO LINK SETUP REQUEST message includes the *E-RGCH Power Offset* IE in the *RL Specific E-DCH Information* IE, then the DRNS may use this value to determine the E-RGCH power for the RL. The E-RGCH Power Offset should be applied for any E-RGCH transmission to this UE.]
- [FDD If the RADIO LINK SETUP REQUEST message includes the *E-HICH Power Offset* IE in the *RL Specific E-DCH Information* IE, then the DRNS may use this value to determine the E-HICH power for the RL. The E-HICH Power Offset should be applied for any E-HICH transmission to this UE.]
- [FDD If the *Serving Cell Change CFN* IE is included in the RADIO LINK SETUP REQUEST message, then the DRNS shall activate the resources that are allocated for the new serving E-DCH Radio Link at the next coming CFN with a value equal to the value requested by the SRNC.]
- [FDD If the RADIO LINK SETUP REQUEST message includes the *SixteenQAM UL Operation Indicator* IE, the DRNS shall activate/deactivate SixteenQAM UL Operation for the RL in accordance with the *SixteenQAM UL Operation Indicator* IE.]
 - [FDD If SixteenQAM UL Operation is activated, then the DRNS shall base the handling of the Relative Grant signalling on Scheduling Grant Table 2 according to [41]. If SixteenQAM UL Operation is deactivated, then the DRNS shall base the handling of the Relative Grant signalling on Scheduling Grant Table 1 according to [41].]

[FDD – Additional E-DCH Setup:]

[FDD – If the *Additional E-DCH Cell Information RL Setup Req* IE is present in the RADIO LINK SETUP REQUEST message, then the *Additional E-DCH Cell Information Setup* IE defines the new configuration and then:]

- [FDD – The DRNS shall setup the E-DCH on the secondary uplink frequency and setup the requested E-DCH resources on the Radio Links and in the cells indicated by the *E-DCH Additional RL ID* IE and the *C-ID* IE in the *Additional E-DCH RL Specific Information To Setup* IE in the *Additional E-DCH FDD Setup Information* IE in the *Additional E-DCH Cell Information Setup* IE. Non cell

specific Radio Link related parameters and non cell specific E-DPCH, UL DPCH, E-DCH and F-DPCH parameters shall take the same values as for the corresponding cell of the Primary uplink frequency.]

- [FDD If the *UL SIR Target* IE in the *UL DPCH Information* IE in the *Additional E-DCH FDD Setup Information* IE in the *Additional E-DCH Cell Information Setup* IE and/or the *DL Power Balancing Information* IE and/or the *Minimum Reduced E-DPDCH Gain Factor* IE in the *Multicell E-DCH Information* IE in the *Additional E-DCH FDD Setup Information* IE are present, the DRNS shall use the information in the same same way as for the information used on Primary uplink frequency.]
- [FDD If the Secondary UL Frequency Activation State IE is present in the Multicell E-DCH Information IE in the Additional E-DCH FDD Setup Information IE, the DRNS shall use the information as initial activation state of the Radio Links on the secondary uplink frequency.]
- [FDD If the *Propagation Delay* IE, the *Initial DL Tx Power* IE, *Primary CPICH Ec/No* IE, the *E-AGCH Power Offset* IE, the *E-RGCH Power Offset* IE and/or the *E-HICH Power Offset* IE is included in the *Additional E-DCH RL Specific Information To Setup* IE in the *Additional E-DCH FDD Setup Information* IE in the *Additional E-DCH Cell Information Setup* IE, the DRNS shall use the information in the same way as for the information used on Primary uplink frequency.]
- [FDD If the Extended Propagation Delay IE and/or Enhanced Primary CPICH Ec/No IE is included in the Multicell E-DCH RL Specific Information IE in the Additional E-DCH Secondary RL Specific Information To Setup IE in the Additional E-DCH FDD Setup Information IE in the Additional E-DCH Cell Information Setup IE, the DRNS shall use the information in the same way as for the information used on Primary uplink frequency.]
- [FDD If the *F-DPCH Slot Format Support Request* IE in the *F-DPCH Information* IE in the *Additional E-DCH FDD Setup Information* IE in the *Additional E-DCH Cell Information Setup* IE is included, the DRNS shall configure the concerned UE Context for F-DPCH Slot Format operation according to [8] and include the *F-DPCH Slot Format* IE in the *Additional E-DCH FDD Information Response* IE in the *Additional E-DCH Cell Information Respone* IE in the RADIO LINK SETUP RESPONSE message. If the *Multicell E-DCH Information* IE in the *Additional E-DCH FDD Setup Information* IE includes the *F-DPCH Slot Format* IE, the DRNS may use the *F-DPCH Slot Format* IE to determine the F-DPCH slot format.]
- [FDD If the HARQ Process Allocation For 2ms Scheduled Transmission Grant IE, the E-DCH Maximum Bitrate IE, the E-DCH Minimum Set E-TFCI IE and/or the E-DCH Processing Overload Level IE are present in the Additional E-DCH FDD Information IE in the Additional E-DCH FDD Setup Information IE in the Additional E-DCH Cell Information Setup IE, the DRNS shall use the information in same way as for the information used on Primary uplink frequency.]
- [FDD If the *Multicell E-DCH Transport Bearer Mode* IE for an Additional E-DCH to be Setup is set to "Separate Iur Transport Bearer Mode" the DRNS shall use this mode in the new configuration and apply separate transport bearers for the MAC-d flows.]
- [FDD if the *Multicell E-DCH Transport Bearer Mode* IE for an Additional E-DCH to be Setup is set to "UL Flow Multiplexing Mode" the DRNS shall use this mode in the new configuration and multiplex MAC-d flows on the transport bearers.]
- [FDD if Separate Iur Transport Bearer Mode is used in the new configuration, then:]
 - [FDD The DRNS shall follow the rules defined in this procedure for single carrier mode of operation for establishment of the transport bearer for a MAC-d flow and use the *Transport Bearer Not Requested Indicator* IE in the *RL Specific E-DCH Information* IE in the *RL Information* IE received for the corresponding Radio Link(s) of the Primary Uplink Frequency to determine the transport bearer configuration in the new configuration for the radio links of the Secondary Uplink Frequency.]
 - [FDD If the *Transport Layer Address* IE and *Binding ID* IE is included for an E-DCH MAC-d flow in the *Additional E-DCH MAC-d Flows Specific Information* IE in the *Additional E-DCH RL Specific Information To Setup* IE in the *Additional E-DCH FDD Setup Information* IE in the *Additional E-DCH Cell Information Setup* IE, then the DRNS may use the transport layer address and the binding identifier received from the SRNC when establishing a transport bearer for the

concerned E-DCH MAC-d flow. If the DRNS establishes a transport bearer for the concerned E-DCH MAC-d flow the DRNS shall include in the RADIO LINK SETUP RESPONSE message the Binding ID IE and Transport Layer Address IE in the Additional E-DCH MAC-d Flow Specific Information Response IE in the Additional E-DCH FDD Information Response IE in the Additional E-DCH Cell Information Response IE for establishment of a transport bearer for every E-DCH MAC-d flow being established.]

- [FDD If activation of power balancing for the Additional E-DCH RL by the RADIO LINK SETUP REQUEST message is supported by the DRNS, the DRNS shall include the *DL Power Balancing Activation Indicator* IE in the *Additional E-DCH FDD Information Response* IE in the *Additional E-DCH Cell Information Response* IE in the RADIO LINK SETUP RESPONSE message.]
- [FDD For each Additional E-DCH RL not having a common generation of the TPC commands in the DL with another Additional E-DCH RL, the DRNS shall set the *RL Set ID* IE included in the *Additional E-DCH FDD Information Response* IE in the RADIO LINK SETUP RESPONSE message to a value that uniquely identifies the RL as a RL Set within the UE Context. The generation of E-HICH related information for Additional E-DCH RLs in different RL Sets shall not be common.]
- [FDD For all Additional E-DCH RLs having a common generation of the TPC commands in the DL with another Additional E-DCH RL, the DRNS shall assign to each Additional E-DCH RL the same value for the *RL Set ID* IE included in the *Additional E-DCH FDD Information Response* IE in the RADIO LINK SETUP RESPONSE message. This value shall uniquely identify these Additional E-DCH RLs as members of the same RL Set within the UE Context. The generation of E-HICH information for all Additional E-DCH RLs in a RL Set shall be common.]
- [FDD For each Additional E-DCH RL which has or can have a common generation of E-RGCH information with another Additional E-DCH RL (current or future) when the DRNS would contain the Additional E-DCH serving RL, the DRNS shall set a same value to the *E-DCH RL Set ID* IE for the Additional E-DCH RL in the *Additional E-DCH FDD Information Response* IE in the *Additional E-DCH Cell Information Response* IE in the RADIO LINK SETUP RESPONSE message]
- [FDD For every additional E-DCH RL indicated in the Additional E-DCH RL Specific Information To Setup IE in the Additional E-DCH FDD Setup Information IE the DRNS may include the E-AGCH And E-RGCH/E-HICH FDD Scrambling Code IE and shall include the E-RGCH/E-HICH Channelisation Code IE and the corresponding E-HICH Signature Sequence IE and the DRNS may include the corresponding E-RGCH Signature Sequence IE for each Additional E-DCH RL in the E-DCH FDD DL Control Channel Information IE in the Additional E-DCH FDD Information Response IE in the Additional E-DCH Cell Information Response IE in the RADIO LINK SETUP RESPONSE message and if DRNS has no valid data for the E-RGCH/E-HICH Channelisation Code IE, then it shall insert the E-RGCH and E-HICH Channelisation Code Validity Indicator IE to indicate that the E-RGCH/E-HICH Channelisation Code IE contains invalid data.]
- [FDD If the Additional Serving E-DCH Radio Link is configured in the DRNS, then:]
 - [FDD The DRNS shall allocate a primary E-RNTI identifier or a secondary E-RNTI identifier or both for the corresponding RL and include these E-RNTI identifiers and the channelisation code of the corresponding E-AGCH in the E-DCH FDD DL Control Channel Information IE in the Additional E-DCH FDD Information Response IE in the Additional E-DCH Cell Information Response IE in the RADIO LINK SETUP RESPONSE message.]
 - [FDD The DRNS may include in the *E-DCH FDD DL Control Channel Information* IE in the *Additional E-DCH FDD Information Response* IE in the *Additional E-DCH Cell Information Response* IE in the RADIO LINK SETUP RESPONSE message the *Serving Grant Value* IE and *Primary/Secondary Grant Selector* IE for the initial grant for the Additional serving E-DCH RL and may include the *Default Serving Grant in DTX Cycle 2* IE.]
 - [FDD If the E-DCH HARQ process allocation for 2ms TTI for scheduled transmission shall be changed, the DRNS shall allocate resources according to the new/changed configuration and include the new/changed configuration in the *HARQ Process Allocation For 2ms Scheduled Transmission Grant* IE in the *Additional E-DCH FDD Information Response* IE in the *Additional E-DCH Cell Information Response* IE in the RADIO LINK SETUP RESPONSE message.]
 - [FDD If the *Serving Cell Change CFN* IE is included in the RADIO LINK SETUP REQUEST message, then the DRNS shall activate the resources that are allocated for the new additional

serving E-DCH Radio Link at the next coming CFN with a value equal to the value requested by the SRNC. If the *Serving Cell Change CFN* IE is not included then the DRNS shall activate immediately the resources that are allocated for the new additional serving E-DCH Radio Link]

- [FDD If the *D-RNTI* IE was included in the RADIO LINK SETUP REQUEST message the DRNS shall include in the RADIO LINK SETUP RESPONSE message the *Primary Scrambling Code* IE, the *UL UARFCN* IE and the *DL UARFCN* IE for the secondary UL frequency in the *Additional E-DCH FDD Information Response* IE in the *Additional E-DCH Cell Information Response* IE in the RADIO LINK SETUP RESPONSE message.]
- [FDD If Primary CPICH is not to be used as a Phase Reference for this Radio Link on the secondary UL frequency, the DRNS shall include the *Primary CPICH Usage For Channel Estimation* IE set to the value "Primary CPICH shall not be used" in the *Additional E-DCH FDD Information Response* IE in the *Additional E-DCH Cell Information Response* IE RADIO LINK SETUP RESPONSE message.]
- [FDD If Secondary CPICH may be used as a Phase Reference for this Radio Link on the secondary UL frequency, the DRNS shall include the *Secondary CPICH Information* IE in the *Additional E-DCH FDD Information Response* IE in the *Additional E-DCH Cell Information Response* IE in the RADIO LINK SETUP RESPONSE message. If the DRNS doesn't include the *Secondary CPICH Information* IE, it shall not include the *Primary CPICH Usage For Channel Estimation* IE set to the value "Primary CPICH shall not be used".]

[FDD - E-DCH -HS-DSCH:]

[FDD – If the RADIO LINK SETUP REQUEST message includes the *DCH Indicator For E-DCH-HSDPA Operation* IE, then the DRNS shall ignore the *DCH Information* IE in the RADIO LINK SETUP REQUEST message.]

Physical Channels Handling:

[FDD - Compressed Mode:]

[FDD – If the RADIO LINK SETUP REQUEST message includes the *Transmission Gap Pattern Sequence Information* IE, the DRNS shall store the information about the Transmission Gap Pattern Sequences to be used in the Compressed Mode Configuration. This Compressed Mode Configuration shall be valid in the DRNS until the next Compressed Mode Configuration is configured in the DRNS or the last Radio Link is deleted.]

[FDD – If the RADIO LINK SETUP REQUEST message includes the *Transmission Gap Pattern Sequence Information* IE and the *Active Pattern Sequence Information* IE, the DRNS shall use the information to activate the indicated Transmission Gap Pattern Sequence(s) in the new RL. The received *CM Configuration Change CFN* IE refers to latest passed CFN with that value. The DRNS shall treat the received *TGCFN* IEs as follows:]

- [FDD If any received *TGCFN* IE has the same value as the received *CM Configuration Change CFN* IE, the DRNS shall consider the concerned Transmission Gap Pattern Sequence as activated at that CFN.]
- [FDD If any received *TGCFN* IE does not have the same value as the received *CM Configuration Change CFN* IE but the first CFN after the CM Configuration Change CFN with a value equal to the *TGCFN* IE has already passed, the DRNS shall consider the concerned Transmission Gap Pattern Sequence as activated at that CFN.]
- [FDD For all other Transmission Gap Pattern Sequences included in the Active Pattern Sequence
 Information IE, the DRNS shall activate each Transmission Gap Pattern Sequence at the first CFN after
 the CM Configuration Change CFN with a value equal to the TGCFN IE for the Transmission Gap
 Pattern Sequence.]

[FDD – If the *Downlink Compressed Mode Method* IE in one or more Transmission Gap Pattern Sequence is set to "SF/2" in the RADIO LINK SETUP REQUEST message and the UE Context is configured to use DPCH in the downlink, the DRNS shall include the *Transmission Gap Pattern Sequence Scrambling Code Information* IE in the RADIO LINK SETUP RESPONSE message indicating for each DL Channelisation Code whether the alternative scrambling code shall be used or not.]

[FDD – If the RADIO LINK SETUP REQUEST message includes the *Transmission Gap Pattern Sequence Information* IE and the *Active Pattern Sequence Information* IE and the concerned UE Context is configured

to use F-DPCH in the downlink, the DRNS shall ignore, when activating the Transmission Gap Pattern Sequence(s), the information provided by the *Downlink Compressed Mode Method* IE if included for the concerned Transmission Gap Pattern Sequence(s).]

[FDD – DL Code Information:]

[FDD – When more than one DL DPDCH are assigned per RL, the segmented physical channel shall be mapped on to DL DPDCHs according to [8]. When *p* number of DL DPDCHs are assigned to each RL, the first pair of DL Scrambling Code and FDD DL Channelisation Code Number corresponds to "*PhCH number 1*", the second to "*PhCH number 2*", and so on until the *p*th to "*PhCH number p*".]

[FDD – Phase Reference Handling:]

[FDD – If Primary CPICH is not to be used as a Phase Reference for this Radio Link, the DRNC shall include the *Primary CPICH Usage For Channel Estimation* IE set to the value "Primary CPICH shall not be used" in the RADIO LINK SETUP RESPONSE message.]

[FDD – If Secondary CPICH may be used as a Phase Reference for this Radio Link, the DRNC shall include the *Secondary CPICH Information* IE in the RADIO LINK SETUP RESPONSE message.]

[FDD – If the DRNC doesn't include the *Secondary CPICH Information* IE in the RADIO LINK SETUP RESPONSE message, it shall not include the *Primary CPICH Usage For Channel Estimation* IE set to the value "Primary CPICH shall not be used" in the RADIO LINK SETUP RESPONSE message.]

General:

[FDD – If the *Propagation Delay* IE and optionally the *Extended Propagation Delay* IE are included, the DRNS may use this information to speed up the detection of UL synchronisation on the Uu interface.]

[FDD – If the received *Limited Power Increase* IE is set to "Used", the DRNS shall, if supported, use Limited Power Increase according to ref. [10] subclause 5.2.1 for the inner loop DL power control.]

[TDD – If the RADIO LINK SETUP REQUEST message includes the [1.28 Mcps TDD and 3.84 Mcps TDD – Maximum Number of DL Physical Channels per Timeslot IE] [7.68 Mcps TDD – Maximum Number of DL Physical Channels per Timeslot 7.68 Mcps IE] the DRNC shall take this value into account when allocating physical resources, otherwise the DRNC can assume that this UE capability is consistent with the other signalled UE capabilities.]

[1.28Mcps TDD – If the RADIO LINK SETUP REQUEST message includes the *Support for 8PSK* IE within the *DL Physical Channel Information* IE or *UL Physical Channel Information* IE, the DRNC shall take this into account in the specified direction when allocating physical resources, otherwise the DRNC can assume that this UE does not support 8PSK resource allocation.]

[1.28Mcps TDD – If the RADIO LINK SETUP REQUEST message includes the *Support for PLCCH* IE within the *DL Physical Channel Information* IE, the DRNC shall take this into account when allocating PLCCH sequence numbers, otherwise the DRNC can assume that this UE does not support PLCCH.]

[FDD – If the RADIO LINK SETUP REQUEST message includes the *DL DPCH Information* IE, then the DRNS shall configure the concerned UE Context to use DPCH in the downlink, i.e. with a DL DPCCH and a DL DPDCH.]

[FDD – If the RADIO LINK SETUP REQUEST message includes the F-DPCH Information IE, then:]

- [FDD The DRNS shall configure the concerned UE Context to use F-DPCH in the downlink, i.e. with transmission of only the TPC field.]
- [FDD If the *F-DPCH Information* IE includes the *F-DPCH Slot Format Support Request* IE, then the DRNS shall configure the concerned UE Context for F-DPCH Slot Format operation according to [8] and include the *F-DPCH Slot Format* IE in the RADIO LINK SETUP RESPONSE message. If the *F-DPCH Information* IE includes the *F-DPCH Slot Format* IE, the DRNC may use the *F-DPCH Slot Format* IE to determine the F-DPCH slot format.]

[FDD – E-DPCH Handling:]

[FDD – If the *UL DPDCH Indicator for E-DCH operation* IE is included in the *UL DPCH Information* IE and set to "UL-DPDCH not present" the *Min UL Channelisation Code Length* IE, the *Puncture Limit* IE and

the *TFCS* IE, within the *UL DPCH Information* IE shall be ignored and no UL DPDCH resources shall be allocated.]

[FDD – Continuous Packet Connectivity Handling:]

[FDD – If the RADIO LINK SETUP REQUEST message includes the *Continuous Packet Connectivity DTX-DRX Information* IE, then:]

- [FDD The DRNS shall configure the concerned UE Context for Continuous Packet Connectivity DTX operation according to [10].]
- [FDD If *DRX Information* IE is included in the *Continuous Packet Connectivity DTX-DRX Information* IE, then the DRNS shall configure the concerned UE Context for Continuous Packet Connectivity DRX operation according to [10].]

[FDD – If the RADIO LINK SETUP REQUEST message includes the *Continuous Packet Connectivity HS-SCCH less Information* IE, then:]

- [FDD The DRNS shall configure the Serving HS-DSCH Radio Link indicated by the *HS-PDSCH RL ID* IE for Continuous Packet Connectivity HS-SCCH less operation according to [10].]
- [FDD The DRNS shall allocate the HS-PDSCH codes needed for HS-SCCH less operation and include the Continuous Packet Connectivity HS-SCCH less Information Response IE in the RADIO LINK SETUP RESPONSE message.]
- [FDD If at least one of *HS-PDSCH Second Code Support* IE is set to "True", then the DRNC shall include *HS-PDSCH Second Code Index* IE in the RADIO LINK SETUP RESPONSE message.]

[1.28 Mcps TDD – Continuous Packet Connectivity Handling:]

[1.28 Mcps TDD – If the RADIO LINK SETUP REQUEST message includes the *Continuous Packet Connectivity DRX Information LCR* IE, then the DRNS shall take account into these parameters to decide the DRX operation related parameters and configure the concerned UE Context for DRX operation according to [21] and include the parameter(s) in the *Continuous Packet Connectivity DRX Information Response LCR* IE in the RADIO LINK SETUP RESPONSE message.]

[1.28 Mcps TDD – If the RADIO LINK SETUP REQUEST message includes the *HS-DSCH Semi-Persistent scheduling Information LCR* IE, then:]

- [1.28 Mcps TDD The DRNS shall configure the Serving HS-DSCH Radio Link indicated by the *HS-PDSCH RL ID* IE for HS-DSCH Semi-Persistent scheduling operation according to [21].]
- [1.28 Mcps TDD The DRNS shall allocate the HS-SICH information needed for HS-DSCH Semi-Persistent scheduling operation and include the *HS-DSCH Semi-Persistent scheduling Information Response LCR* IE in the RADIO LINK SETUP RESPONSE message.]
- [1.28 Mcps TDD If the HS-DSCH Semi-Persistent Resource Reservation Indicator IE is included in the HS-DSCH Semi-Persistent scheduling Information LCR IE, then the DRNS shall include Allcoated HS-PDSCH Semi-persistent resource IE in the RADIO LINK SETUP RESPONSE message.]
- [1.28 Mcps TDD The DRNS shall include the *Buffer Size for HS-DSCH Semi-Persistent scheduling* IE in the RADIO LINK SETUP RESPONSE message.]
- [1.28 Mcps TDD The DRNS shall include the *Number of Processes for HS-DSCH Semi-Persistent scheduling* IE in the RADIO LINK SETUP RESPONSE message.]
- [1.28 Mcps TDD If the *HS-DSCH Semi-Persistent scheduling operation Indicator* IE is included in the *HS-DSCH Semi-Persistent scheduling Information LCR* IE, then the DRNS shall apply this information for HS-DSCH Semi-Persistent scheduling operation.]

[1.28 Mcps TDD – If the RADIO LINK SETUP REQUEST message includes the *E-DCH Semi-Persistent scheduling Information LCR* IE, then:]

- [1.28 Mcps TDD – The DRNS shall configure the Serving E-DCH Radio Link indicated by the *E-DCH Serving RL* IE for E-DCH Semi-Persistent scheduling operation according to [21].]

- [1.28 Mcps TDD If the *E-DCH Semi-Persistent Resource Reservation Indicator* IE is included in the *E-DCH Semi-Persistent scheduling Information LCR* IE, then the DRNS shall include *Allcoated E-DCH Semi-persistent resource* IE in the RADIO LINK SETUP RESPONSE message.]
- [1.28 Mcps TDD If the *E-DCH Semi-Persistent scheduling Indicator* IE is included in the *E-DCH Semi-Persistent scheduling Information LCR* IE, then the DRNS shall apply this information for E-DCH Semi-Persistent scheduling operation.]

Radio Link Handling:

Diversity Combination Control:

[FDD – The *Diversity Control Field* IE indicates for each RL except for the first RL whether the DRNS shall combine the RL with any of the other RLs or not.]

- [FDD If the *Diversity Control Field IE* is set to "May" (be combined with another RL), the DRNS shall decide for any of the alternatives.]
- [FDD If the *Diversity Control Field* IE is set to "Must", the DRNS shall combine the RL with one of the other RL.]
- [FDD If the *Diversity Control Field* IE is set to "Must not", the DRNS shall not combine the RL with any other existing RL.]

[FDD – When an RL is to be combined, the DRNS shall choose which RL(s) to combine it with.]

[FDD – The *Diversity Control Field* IE is only applicable for DCHs, in case of E-DCH it shall always be assumed to be set to "May".]

[FDD – In the RADIO LINK SETUP RESPONSE message, the DRNC shall indicate for each RL with the Diversity Indication in the *RL Information Response* IE whether the RL is combined or not.]

- [FDD In case of not combining with a RL previously listed in the RADIO LINK SETUP RESPONSE message or for the first RL in the RADIO LINK SETUP RESPONSE message, the DRNC shall]
 - [FDD in case of requested DCHs, include in the *DCH Information Response* IE in the RADIO LINK SETUP RESPONSE message for which the *Transport Bearer Not Requested Indicator* IE was not included the *Binding ID* IE and *Transport Layer Address* IE for the transport bearer to be established for each DCH of this RL.]
 - [FDD in case of requested DCHs, include in the RADIO LINK SETUP RESPONSE message the *Transport Bearer Not Setup Indicator* IE for every DCH for which establishment of a transport bearer has not taken place as a result of information in the *Transport Bearer Not Requested Indicator* IE in the RADIO LINK SETUP REQUEST message.]
 - [FDD in case of a requested E-DCH, include in the *E-DCH FDD Information Response* IE in the RADIO LINK SETUP RESPONSE for which the *Transport Bearer Not Requested Indicator* IE was not included message the *Binding ID* IE and the *Transport Layer Address* IE for the establishment of transport bearers for every E-DCH MAC-d flow being established.]
 - [FDD in case of a requested E-DCH, include in the RADIO LINK SETUP RESPONSE message the *Transport Bearer Not Setup Indicator* IE for every E-DCH MAC-d flow for which establishment of a transport bearer has not taken place as a result of information in the *Transport Bearer Not Requested Indicator* IE in the RADIO LINK SETUP REQUEST message.]
- [FDD Otherwise in case of combining, the RL ID IE indicates (one of) the RL(s) previously listed in this RADIO LINK SETUP RESPONSE message with which the concerned RL is combined and if the ALCAP is not used and the transport bearer for the DCH is already established, the Transport Layer Address IE and the Binding ID IE in the RL Specific DCH Information IE included in the RL Information IE for a specific RL in the RADIO LINK SETUP REQUEST message, shall not be used. In case of combining an E-DCH RL, one of the RLs previously listed in this RADIO LINK SETUP RESPONSE message including the E-DCH FDD Information Response IE and part of the same Radio Link Set shall be regarded as the RL with which the concerned E-DCH RL is combined and if the ALCAP is not used, the Transport Layer Address IE and the Binding ID IE in the RL SpecificE- DCH Information IE included

in the *RL Information* IE for a specific RL in the RADIO LINK SETUP REQUEST message, shall not be used.]

[TDD – The DRNC shall always include in the RADIO LINK SETUP RESPONSE message both the *Transport Layer Address* IE and the *Binding ID* IE for the transport bearer to be established for each DCH, DSCH and USCH of the RL.]

In the case of a set of co-ordinated DCHs requiring a new transport bearer the *Binding ID* IE and the *Transport Layer Address* IE shall be included in the RADIO LINK SETUP RESPONSE message for only one of the DCHs in the set of co-ordinated DCHs [FDD – where the *Transport Bearer Not Requested Indicator* IE was not included].

[FDD – Transmit Diversity:]

[FDD – If the cell in which the RL is being set up is capable to provide Close loop Tx diversity, the DRNC shall include the *Closed Loop Timing Adjustment Mode* IE in the RADIO LINK SETUP RESPONSE message indicating the configured Closed loop timing adjustment mode of the cell.]

[FDD – When the *Diversity Mode* IE is set to "STTD", or "Closed loop mode1", the DRNC shall activate/deactivate the Transmit Diversity for each Radio Link in accordance with the *Transmit Diversity Indicator* IE.]

[FDD – If the *Diversity Mode* IE is included in the *HS-DSCH FDD Secondary Serving Information* IE in the *Additional HS Cell Information RL Setup* IE in the RADIO LINK SETUP REQUEST message, the DRNS shall apply cell specific transmit diversity configuration and if the *Diversity Mode* IE is not set to "None" the DRNS shall activate/deactivate the Transmit Diversity for the secondary serving HS-DSCH Radio Link in accordance with the *Transmit Diversity Indicator* IE in the *HS-DSCH FDD Secondary Serving Information* IE.]

DL Power Control:

[FDD – If both the *Initial DL TX Power* IE and *Uplink SIR Target* IE are included in the message, the DRNS shall use the indicated DL TX Power and Uplink SIR Target as initial value. If the value of the *Initial DL TX Power* IE is outside the configured DL TX power range, the DRNS shall apply these constraints when setting the initial DL TX power. The DRNS shall also include the configured DL TX power range defined by *Maximum DL TX Power* IE and *Minimum DL TX Power* IE in the RADIO LINK SETUP RESPONSE message. The DRNS shall not transmit with a power higher than indicated by the *Maximum DL TX Power* IE or lower than indicated by the *Minimum DL TX Power* IE on any DL DPCH or on the F-DPCH of the RL except, if the UE Context is configured to use DPCH in the downlink, during compressed mode, when the δP_{curr} , as described in ref.[10] subclause 5.2.1.3, shall be added to the maximum DL power for the associated compressed frame.]

[FDD – If both the *Initial DL TX Power* and the *Uplink SIR Target* IEs are not included in the RADIO LINK SETUP REQUEST message, then DRNC shall determine the initial Uplink SIR Target and include it in the *Uplink SIR Target* IE in the RADIO LINK SETUP RESPONSE message.]

[TDD – The DRNC shall use the *Uplink SIR Target CCTrCH* IEs in the RADIO LINK SETUP RESPONSE message to indicate for any UL CCTrCH an Uplink SIR Target value in case this is deviating from the value included in the *Uplink SIR Target* IE specified for the Radio Link. If in any [3.84Mcps TDD – *UL CCTrCH Information* IE] [1.28Mcps TDD – *UL CCTrCH Information LCR* IE] [7.68Mcps TDD – *UL CCTrCH Information 7.68 Mcps* IE] the *Uplink SIR Target CCTrCH* IE is not included, the value of the *Uplink SIR Target* IE shall apply to the respective UL CCTrCH.]

[FDD – If the *Primary CPICH Ec/No* IE is present, the DRNC should use the indicated value when deciding the Initial DL TX Power. If the *Enhanced Primary CPICH Ec/No* IE is present, the DRNC should use the indicated value when deciding the Initial DL Tx Power.]

[TDD – If [3.84Mcps TDD and 7.68 Mcps TDD – the *DL Time Slot ISCP Info* IE] [1.28Mcps TDD – the *DL Time Slot ISCP Info* IE] [1.28Mcps TDD – the *DL Time Slot ISCP Info LCR* IE] is present, the DRNSshould use the indicated value when deciding the Initial DL TX Power for the Radio Link. The DRNS shall use the indicated DL Timeslot ISCP when determining the initial DL power per timeslot as specified in [22], i.e. it shall reduce the DL TX power in those downlink timeslots of the radio link where the interference is low, and increase the DL TX power in those timeslots where the interference is high, while keeping the total downlink power in the radio link unchanged.]

[TDD – If the *Primary CCPCH RSCP Delta* IE is included, the DRNS should assume that the reported value for Primary CCPCH RSCP is in the negative range as per [24], and the value is equal to the *Primary CCPCH RSCP Delta* IE. If the *Primary CCPCH RSCP Delta* IE is not included and the *Primary CCPCH RSCP* IE is included, the DRNS should assume that the reported value is in the non-negative range as per [24], and the value is equal to the *Primary CCPCH RSCP* IE. The DRNS should use the indicated value when deciding the Initial DL TX Power for the Radio Link.]

[3.84 Mcps TDD and 7.68 Mcps TDD – The DL TX power upper and lower limit is configured in the following way:

- The DRNC shall include the *Maximum DL TX Power* IE and *Minimum DL TX Power* IE in the RADIO LINK SETUP RESPONSE message. If the maximum or minimum power needs to be different for particular DCH type CCTrCHs, the DRNC shall include the value(s) for that CCTrCH in the *CCTrCH Maximum DL TX Power* IE and *CCTrCH Minimum DL TX Power* IE. The DRNS shall not transmit with a higher power than indicated by the appropriate *Maximum DL TX Power* IE/CCTrCH Maximum DL TX Power IE or lower than indicated by the appropriate Minimum DL TX Power IE/CCTrCH Minimum DL TX Power IE on any DL DPCH within each CCTrCH of the RL.]

[1.28 Mcps TDD - The DL TX power upper and lower limit is configured in the following way:

- The DRNC shall include the *Maximum DL TX Power* IE and *Minimum DL TX Power* IE in the RADIO LINK SETUP RESPONSE message. If the maximum or minimum power needs to be different for particular timeslots within a DCH type CCTrCH, the DRNC shall include the value(s) for that timeslot in the *Maximum DL TX Power* IE and *Minimum DL TX Power* IE within the *DL Timeslot Information LCR* IE. The DRNS shall not transmit with a higher power than indicated by the appropriate *Maximum DL TX Power* IE or lower than indicated by the appropriate *Minimum DL TX Power* IE on any DL DPCH within each timeslot of the RL.]

[1.28McpsTDD – If the *TSTD Support Indicator* IE is present, the DRNS shall apply this information when configuring the transmit diversity for the new radio link.]

[FDD – The DRNS shall start any DL transmission using the indicated DL TX power level (if received) or the decided DL TX power level on each DL channelisation code or on the F-DPCH of a RL until UL synchronisation is achieved on the Uu interface for the concerned RLS or Power Balancing is activated. No inner loop power control or power balancing shall be performed during this period. The DL power shall then vary according to the inner loop power control (see ref.[10] subclause 5.2.1.2) and the power control procedure (see 8.3.15).]

[TDD – The DRNS shall start any DL transmission using the decided DL TX power level on each DL channelisation code and on each Time Slot of a RL until UL synchronisation is achieved on the Uu interface for the concerned RL. No inner loop power control shall be performed during this period. Then after UL synchronisation, the DL power shall vary according to the inner loop power control (see ref. [22] subclause 4.2.3.3).]

[FDD – If the received *Inner Loop DL PC Status* IE is set to "Active", the DRNS shall activate the inner loop DL power control for all RLs. If *Inner Loop DL PC Status* IE is set to "Inactive", the DRNS shall deactivate the inner loop DL power control for all RLs according to ref. [10].]

[FDD – If the *DPC Mode* IE is present in the RADIO LINK SETUP REQUEST message, the DRNC shall apply the DPC mode indicated in the message, and be prepared that the DPC mode may be changed during the lifetime of the RL. If the *DPC Mode* IE is not present in the RADIO LINK SETUP REQUEST message, DPC mode 0 shall be applied (see ref. [10]).]

[FDD – If the RADIO LINK SETUP REQUEST message includes the *DL Power Balancing Information* IE and the *Power Adjustment Type* IE is set to "Common" or "Individual", the DRNS shall activate the power balancing, if activation of power balancing by the RADIO LINK SETUP REQUEST message is supported, according to subclause 8.3.15, using the *DL Power Balancing Information* IE. If the DRNS starts the DL transmission and the activation of the power balancing at the same CFN, the initial power of the power balancing i.e. *P*_{init} shall be set to the power level indicated by the *Initial DL TX Power* IE (if received) or the decided DL TX power level on each DL channelisation code of a RL based on the *Primary CPICH Ec/No* IE or the *Enhanced Primary CPICH Ec/No* IE.]

[FDD – If activation of power balancing by the RADIO LINK SETUP REQUEST message is supported by the DRNS, the DRNC shall include the *DL Power Balancing Activation Indicator* IE in the *RL Information Response* IE in the RADIO LINK SETUP RESPONSE message.]

Neighbouring Cell Handling:

If there are UMTS neighbouring cell(s) to the cell in which a Radio Link was established then:

- The DRNC shall include in the RADIO LINK SETUP RESPONSE message the Neighbouring FDD Cell Information IE and/or Neighbouring TDD Cell Information IE in the Neighbouring UMTS Cell Information IE for each neighbouring FDD cell and/or TDD cell respectively. In addition, if the information is available, the DRNC shall include in the RADIO LINK SETUP RESPONSE message the Frame Offset IE, Primary CPICH Power IE, Cell Individual Offset IE, STTD Support Indicator IE, Closed Loop Model Support Indicator IE, Coverage Indicator IE, Antenna Co-location Indicator IE and HCS Prio IE in the Neighbouring FDD Cell Information IE, and the Frame Offset IE, Cell Individual Offset IE, DPCH Constant Value IE, the PCCPCH Power IE, Coverage Indicator IE, Antenna Co-location Indicator IE and HCS Prio IE in the Neighbouring TDD Cell Information IE or the Neighbouring TDD Cell Information IE includes the Sync Case IE for the set to "Case1", the DRNC shall include the Time Slot For SCH IE in the Neighbouring TDD Cell Information IE. If the Neighbouring TDD Cell Information IE includes Sync Case IE set to "Case2", the DRNC shall include the SCH Time Slot IE in the Neighbouring TDD Cell Information IE.
- If a UMTS neighbouring cell is not controlled by the same DRNC, the DRNC shall also include in the RADIO LINK SETUP RESPONSE message the *CN PS Domain Identifier* IE and/or *CN CS Domain Identifier* IE which are the identifiers of the CN nodes connected to the RNC controlling the UMTS neighbouring cell.
- If the information is available, the DRNC shall include in the RADIO LINK SETUP RESPONSE
 message the DPC Mode Change Support Indicator IE for each neighbour cell in the Neighbouring FDD
 Cell Information IE
- The DRNC shall include the *Cell Capability Container FDD* IE, the *Cell Capability Container TDD* IE, the *Cell Capability Container TDD LCR* IE and/or the *Cell Capability Container Extension FDD* IE if the DRNC is aware that the neighbouring cell supports any functionality listed in 9.2.2.D, 9.2.3.1a, 9.2.3.1b and/or the *Cell Capability Container Extension FDD* IE.
- [FDD The DRNC shall, if supported, include the *Cell List Validity Indicator* IE if the neighbouring cell is multi cell capable and/or dual band capable but the cell can not be the serving HS-DSCH in a multicell and/or dual band configuration. Hence the cell can only serve as the secondary serving HS-DSCH cell. When *Cell List Validity Indicator* IE is included the SRNC should ignore the indicated cell list(s).]
- For the UMTS neighbouring cells which are controlled by the DRNC, the DRNC shall report in the RADIO LINK SETUP RESPONSE message the restriction state of those cells, otherwise the *Restriction State Indicator* IE may be absent. The DRNC shall include in the RADIO LINK SETUP RESPONSE message the *Restriction State Indicator* IE for the neighbouring cells which are controlled by the DRNC in the *Neighbouring FDD Cell Information* IE, the *Neighbouring TDD Cell Information* IE and the *Neighbouring TDD Cell Information LCR* IE.
- If MOCN or GWCN network sharing configuration is used then the DRNC shall include the broadcasted PLMN identities of the concerned neighbouring cells in the *Multiple PLMN List* IE in the *Neighbouring FDD Cell Information* IE, the *Neighbouring TDD Cell Information* IE and the *Neighbouring TDD Cell Information LCR* IE.
- If available, the DRNC shall include the *SNA Information* IE for the concerned neighbouring cells in the *Neighbouring FDD Cell Information* IE, the *Neighbouring TDD Cell Information* IE and the *Neighbouring TDD Cell Information LCR* IE.
- If available, the DRNC shall include the *Frequency Band Indicator* IE for the concerned neighbouring cells in the *Neighbouring FDD Cell Information* IE.

If there are GSM neighbouring cells to the cell(s) where a radio link is established, the DRNC shall include in the RADIO LINK SETUP RESPONSE message the *Neighbouring GSM Cell Information* IE for each of the GSM neighbouring cells. If available the DRNC shall include in the RADIO LINK SETUP RESPONSE

message the *Cell Individual Offset* IE, and if the *Cell Individual Offset* IE alone cannot represent the value of the offset, the DRNC shall also include the *Extended GSM Cell Individual Offset* IE in the *Neighbouring GSM Cell Information* IE. If available the DRNC shall also include in the RADIO LINK SETUP RESPONSE message the *Coverage Indicator* IE, *Antenna Co-location Indicator* IE and *HCS Prio* IE in the *Neighbouring GSM Cell Information* IE. If available, the DRNC shall also include the *SNA Information* IE for the concerned neighbouring cells in the *Neighbouring GSM Cell Information* IE.

When receiving the *SNA Information* IE in the RADIO LINK SETUP RESPONSE message, the SRNC should use it to restrict cell access based on SNA information. See also [40] for a broader description of the SNA access control.

If there are GERAN neighbouring cells to the cell(s) where a radio link is established, the DRNC shall include the *GERAN Cell Capability* IE in the *Neighbouring GSM Cell Information* IE that is included in the RADIO LINK SETUP RESPONSE message for each of the GERAN cells.

If there are GERAN Iu-mode neighbouring cells to the cell(s) where a radio link is established, the DRNC shall include, if available, the *GERAN Classmark* IE in the *Neighbouring GSM Cell Information* IE that is included in the RADIO LINK SETUP RESPONSE message for each of the GERAN Iu-mode neighbouring cells. Ref. [39] defines when the transmission of the *GERAN Classmark* IE will be required at the initiation of the Relocation Preparation procedure.

If there are E-UTRA neighbouring cells to the cell(s) where a radio link is established, the DRNC shall include in the RADIO LINK SETUP RESPONSE message the *Neighbouring E-UTRA Cell Information* IE for each of the E-UTRA neighbouring cells.

[1.28Mcps TDD – Uplink Synchronisation Parameters LCR:]

[1.28Mcps TDD – If the *Uplink Synchronisation Parameters LCR* IE is present, the DRNC shall use the indicated values of *Uplink synchronisation stepsize* IE and *Uplink synchronisation frequency* IE when evaluating the timing of the UL synchronisation.]

[1.28Mcps TDD – Shared physical channels Synchronisation Detection:]

[1.28Mcps TDD – If HS-PDSCH and E-PUCH are configured but no DPCH is configured for the UE, then the DRNS shall also include the *Out-of-sync Detection Window* IE in the *HS-DSCH TDD Information Response* IE in the RADIO LINK SETUP RESPONSE message.]

[1.28Mcps TDD – Uplink Timing Advance Control LCR:]

[1.28Mcps TDD – The DRNC shall include the *Uplink Timing Advance Control LCR* IE in the RADIO LINK SETUP RESPONSE message.]

[1.28Mcps TDD – PowerControl GAP:]

[1.28Mcps TDD – If applied in the DRNS, the DRNC may include the *PowerControl GAP* IE in the RADIO LINK SETUP RESPONSE message.]

[1.28Mcps TDD - E-UTRAN Inter-RAT measurement:]

[1.28Mcps TDD – If the RADIO LINK SETUP REQUEST message includes the *Idle Interval Configuration Indicator* IE, if supported, the DRNC shall include the *Idle Interval Information* IE in the RADIO LINK SETUP RESPONSE message.]

[1.28Mcps TDD – RNTI Allocation Indicator:]

[1.28Mcps TDD – If the RADIO LINK SETUP REQUEST message includes the *RNTI Allocation Indicator* IE, if supported, the DRNS may allocate an E-RNTI and/or an H-RNTI for UE to use in CELL_FACH state.]

[1.28Mcps TDD – Inter-frequency/ Inter-RAT measurement:]

[1.28Mcps TDD – If the RADIO LINK SETUP REQUEST message includes the *DCH Measurement Type indicator* IE, if supported, the DRNS shall include the *Measurement purpose* IE and the *Measurement occasion pattern sequence parameters* IE in the *DCH Measurement Occasion Information* IE in the RADIO LINK SETUP RESPONSE message to configure the measurement occasion pattern(s) indicated by the *DCH Measurement Type indicator* IE.]

MBMS Handling:

If the *MBMS Bearer Service List* IE is included in the RADIO LINK SETUP REQUEST message, the DRNC shall, if supported, perform the UE Linking as specified in [50], section 5.1.6. If the UE Link is currently stored in the UE Context or the *MBMS Bearer Service List* IE is included in the RADIO LINK SETUP REQUEST message and if an MBMS session for some MBMS bearer services contained in the UE Link is ongoing in some of the cells identified by the *C-ID* IEs in the RADIO LINK SETUP REQUEST message, the DRNC shall include for each of these active MBMS bearer services in the *Active MBMS Bearer Service List* IE the *Transmission Mode* IE in the concerned *RL Information Response* IEs in the RADIO LINK SETUP RESPONSE message.

If the UE Link is currently stored in the UE Context or the *MBMS Bearer Service List* IE is included in the RADIO LINK SETUP REQUEST message and if an MBMS preferred frequency layer for some active MBMS bearer services contained in the UE Link is set in some of the cells identified by the *C-ID* IEs in the RADIO LINK SETUP REQUEST message, the DRNC shall include for each of these active MBMS bearer services in the *Active MBMS Bearer Service List* IE the *Preferred Frequency Layer* IE in the concerned *RL Information Response* IEs in the RADIO LINK SETUP RESPONSE message.

[FDD – HS-DSCH Preconfiguration for Enhanced HS Serving Cell Change]

[FDD – If the RADIO LINK SETUP REQUEST message includes the *HS-DSCH Preconfiguration Setup* IE in the *RL Information* IE for a Radio Link not indicated by the *HS-PDSCH RL ID* IE the DRNS shall if supported preconfigure the indicated cells for Enhanced HS Serving Cell Change according to [63]:

- [FDD The DRNS shall preconfigure sets of HS-SCCH codes on the cells preconfigured for HS-DSCH, primary serving HS-DSCH cell, as well as on the secondary serving HS-DSCH cells. The primary serving HS-DSCH cell is designated through the *C-ID* IE part of the *RL Information* IE in the RADIO LINK SETUP REQUEST message. The list of secondary serving HS-DSCH cells is designated by the list of *Secondary C-ID* IEs in the *HS-DSCH Preconfiguration Setup* IE part of the *RL Information* IE in the RADIO LINK SETUP REQUEST message.]
- [FDD The number of HS-SCCH codes to preconfigure for each cell may be optionally specified:]
 - [FDD by the *Num Primary HS-SCCH Codes* IE in the *HS-DSCH Preconfiguration Setup* IE, for the primary serving HS-DSCH cell]
 - [FDD by the *Num Secondary HS-SCCH Codes* IE in the *Secondary Cells* IE in the *HS-DSCH Preconfiguration Setup* IE for each of the secondary serving HS-DSCH cells]
- [FDD –If *Num Primary HS-SCCH Codes* IE or *Num Secondary HS-SCCH Codes* IE is not included in the message the number and distribution of codes on primary and any secondary cells shall be preconfigured to satisfy any limitations in [10].
- [FDD The DRNS shall return these codes in the *Sets of HS-SCCH Codes IE* along with the corresponding per-cell *HS-DSCH-RNTI* IE in the *HS-DSCH Preconfiguration Info* IE in the *RL Information Response* IE of the RADIO LINK SETUP RESPONSE message or in the *Successful RL Information Response* IE of the RADIO LINK SETUP FAILURE message.]
- [FDD The DRNS shall use the first in the numbered list of the primary serving HS-DSCH cell's HS-SCCH codes in the *HS-SCCH Preconfigured Codes* IE sent to the SRNC to signal the Target Cell HS-SCCH Order defined in [18].]
- [FDD The DRNS shall include, in the HS-DSCH Preconfiguration Info IE in the RL Information Response IE in the RADIO LINK SETUP RESPONSE message or in the Successful RL Information Response IE of the RADIO LINK SETUP FAILURE message, IEs according to the rules defined for HS-DSCH setup and:]
 - [FDD if *HARQ Preamble Mode* IE is included in the *HS-DSCH Preconfiguration Setup* IE the *HARQ Preamble Mode Activation Indicator* IE]
 - [FDD if *MIMO Activation Indicator* IE is included in the *HS-DSCH Preconfiguration Setup* IE or in the *Secondary Cells* IE in the *HS-DSCH Preconfiguration Setup* IE the Pilot Configuration and MIMO N/M Ratio in *MIMO Information Response* IE]

- [FDD if *HS-DSCH MAC-d PDU Size Format* IE is included in the *HS-DSCH Preconfiguration Setup* IE and set to "Flexible MAC-d PDU Size" and if Sixtyfour QAM will not be used in the preconfiguration, the *HS-DSCH TB Size Table Indicator* IE for each preconfigured cell]
- [FDD if Sixtyfour QAM Usage Allowed Indicator IE is included in the Secondary Cells IE in the HS-DSCH Preconfiguration Setup IE or in the HS-DSCH Preconfiguration Setup IE the SixtyfourQAM DL Usage Indicator IE for each preconfigured cell]
- [FDD if Continuous Packet Connectivity HS-SCCH less Information IE is included in the HS-DSCH Preconfiguration Setup IE the Continuous Packet Connectivity HS-SCCH less Information Response IE]
- [FDD if the *UE with enhanced HS-SCCH support indicator* IE is included in the *HS-DSCH Preconfiguration Setup* IE, then the DRNS shall store this information in the preconfigured configuration.]
- [FDD the SixtyfourQAM DL Support Indicator IE shall be included]
- [FDD if the *UE Support Indicator Extension* IE is included in the *HS-DSCH Preconfiguration Setup* IE, then the DRNS may store this information in the preconfigured configuration.]
- [FDD The DRNS shall include in the *HS-DSCH Preconfiguration Info* IE in the *RL Information Response* IE in the RADIO LINK SETUP RESPONSE message or in the *Successful RL Information Response* IE of the RADIO LINK SETUP FAILURE message the *E-DCH FDD DL Control Channel Information* containing the preconfigured configuration of the E-DCH serving cell according to the rules defined for Serving E-DCH Radio Link Change as follows:]
 - [FDD The DRNS shall allocate for the preconfigured configuration a primary E-RNTI identifier or a secondary E-RNTI identifier or both for the new Serving E-DCH Radio Link and include these E-RNTI identifiers along with the channelisation code of the corresponding E-AGCH in the E-DCH FDD DL Control Channel Information IE.]
 - [FDD The DRNS may preconfigure the *Serving Grant Value* IE and *Primary/Secondary Grant Selector* IE for the initial grant for the serving E-DCH RL and include these values in the *E-DCH FDD DL Control Channel Information* IE.]
- [FDD –If the *HS-DSCH Preconfiguration Setup* IE includes the *E-DCH Indicator* IE for a secondary cell, the DRNS shall include in the *Additional E-DCH Preconfiguration Information* IE in the *HS-DSCH Preconfiguration Info* IE in the *RL Information Response* IE in the RADIO LINK SETUP RESPONSE message or in the *Successful RL Information Response* IE of the RADIO LINK SETUP FAILURE message the *E-DCH FDD DL Control Channel Information* containing the preconfigured configuration of the Additional E-DCH serving cell, corresponding to the cell indicated with the *E-DCH Indicator* IE, according to the rules defined for Serving Additional E-DCH Radio Link Change as follows:]
 - [FDD The DRNS shall allocate for the preconfigured configuration a primary E-RNTI identifier or a secondary E-RNTI identifier or both for the new Serving Additional E-DCH Radio Link and include these E-RNTI identifiers along with the channelisation code of the corresponding E-AGCH in the E-DCH FDD DL Control Channel Information IE.]
 - [FDD The DRNS may preconfigure the Serving Grant Value IE and Primary/Secondary Grant Selector IE for the initial grant for the serving Additional E-DCH RL and include these values in the E-DCH FDD DL Control Channel Information IE.]
- [FDD If the Power Offset For S-CPICH for MIMO Request Indicator IE is included, the DRNC shall, if supported and MIMO pilot configuration with Primary and Secondary CPICH is set up with a non-zero power offset on the cell where HS-DSCH is preconfigured, include the Power Offset For S-CPICH for MIMO IE in the HS-DSCH Preconfiguration Info IE in the RADIO LINK SETUP RESPONSE message. If zero power offset the DRNC may include the Power Offset For S-CPICH for MIMO IE.]

[FDD – If the RADIO LINK SETUP REQUEST message includes the *Non-Serving RL Preconfiguration Setup* IE in the *RL Information* IE and:]

- [FDD – if the choice of *new Serving RL* is "New Serving RL in the DRNS", the DRNC may include the *New non-serving RL E-DCH FDD DL Control Channel Information A* IE and/or *New non-serving RL E-*

DCH FDD DL Control Channel Information B IE in the *Non-Serving RL Preconfiguration Info* IE for the RL in the RADIO LINK SETUP RESPONSE message.]

- [FDD if the choice of *new Serving RL* is "New Serving RL Not in the DRNS", the DRNC may include the *New non-serving RL E-DCH FDD DL Control Channel Information C* IE in the *Non-Serving RL Preconfiguration Info* IE for the RL in the RADIO LINK SETUP RESPONSE message.]
- [FDD if the choice of *new Serving RL* is "New Serving RL in the DRNS or New Serving RL Not in the DRNS", the DRNC may include the *New non-serving RL E-DCH FDD DL Control Channel Information A* IE, the *New non-serving RL E-DCH FDD DL Control Channel Information B* IE and/or the *New non-serving RL E-DCH FDD DL Control Channel Information C* IE for the RL in the *Non-Serving RL Preconfiguration Info* IE in the RADIO LINK SETUP RESPONSE message.]
- [FDD if the Additional E-DCH Non-Serving RL Preconfiguration Setup IE is included, the DRNC may include the New non-serving RL E-DCH FDD DL Control Channel Information A IE, the New non-serving RL E-DCH FDD DL Control Channel Information B IE and/or the New non-serving RL E-DCH FDD DL Control Channel Information C IE according to the choice of new Serving RL in Additional E-DCH New non-serving RL E-DCH FDD DL Control Channel Information IE for the additional non serving E-DCH RL in the Non-Serving RL Preconfiguration Info IE in the RADIO LINK SETUP RESPONSE message.] General:

If the RADIO LINK SETUP REQUEST message includes the *RL Specific DCH Information* IE, the DRNC may use the transport layer address and the binding identifier received from the SRNC when establishing a transport bearer for the DCH or the set of co-ordinated DCHs [FDD – for every DCH being established for which the *Transport Bearer Not Requested Indicator* IE was not included].

If no *D-RNTI* IE was included in the RADIO LINK SETUP REQUEST message, the DRNC shall include in the RADIO LINK SETUP RESPONSE message the *D-RNTI* IE, the *CN PS Domain Identifier* IE and/or the *CN CS Domain Identifier* IE for the CN domains (using LAC and RAC of the current cell) to which the DRNC is connected.

[1.28 Mcps TDD – If no *D-RNTI* IE was included in the RADIO LINK SETUP REQUEST message, the DRNC could include in the RADIO LINK SETUP RESPONSE message the *UARFCN* IE.]

[FDD – If the *D-RNTI* IE was included in the RADIO LINK SETUP REQUEST message the DRNC shall include in the RADIO LINK SETUP RESPONSE message the *Primary Scrambling Code* IE, the *UL UARFCN* IE and the *DL UARFCN* IE.]

[TDD – If the *D-RNTI* IE was included in the RADIO LINK SETUP REQUEST message the DRNC shall include in the RADIO LINK SETUP RESPONSE message the *UARFCN* IE, the *Cell Parameter ID* IE and the *SCTD Indicator* IE.]

[3.84Mcps TDD and 7.68 Mcps TDD – If the *D-RNTI* IE was included in the RADIO LINK SETUP REQUEST message the DRNC shall include in the RADIO LINK SETUP RESPONSE message the *Sync Case* IE and if the *Sync Case* IE is set to "Case 2", the DRNC shall also include the *SCH Time Slot* IE in the RADIO LINK SETUP RESPONSE message. If the included *Sync Case* IE is set to "Case1", the DRNC shall also include the *Time Slot For SCH* IE.]

[3.84Mcps TDD – The DRNC shall include the Secondary CCPCH Info TDD IE in the RADIO LINK SETUP RESPONSE message if at least one DSCH Information Response IE or USCH Information Response IE is included in the message and at least one DCH is configured for the radio link. The DRNC shall also include the Secondary CCPCH Info TDD IE in the RADIO LINK SETUP RESPONSE message if at least one DSCH Information Response IE or USCH Information Response IE is included in the message and the SHCCH messages for this radio link will be transmitted over a different secondary CCPCH than selected by the UE from system information.]

[1.28 Mcps TDD – The DRNC shall include the *Secondary CCPCH Info TDD LCR* IE in the RADIO LINK SETUP RESPONSE message if at least one *DSCH Information Response LCR* IE or *USCH Information Response LCR* IE is included in the message and at least one DCH is configured for the radio link. The DRNC shall also include the *Secondary CCPCH Info TDD LCR* IE in the RADIO LINK SETUP RESPONSE message if at least one *DSCH Information Response LCR* IE or *USCH Information Response LCR* IE is included in the message and the SHCCH messages for this radio link will be transmitted over a different secondary CCPCH than selected by the UE from system information.]

[7.68 Mcps TDD – The DRNC shall include the *Secondary CCPCH Info 7.68Mcps TDD* IE in the RADIO LINK SETUP RESPONSE message if at least one *DSCH Information Response 7.68 Mcps* IE or *USCH Information Response 7.68 Mcps* IE is included in the message and at least one DCH is configured for the radio link. The DRNC shall also include the *Secondary CCPCH Info 7.68Mcps TDD* IE in the RADIO LINK SETUP RESPONSE message if at least one *DSCH Information Response 7.68 Mcps* IE or *USCH Information Response 7.68 Mcps* IE is included in the message and the SHCCH messages for this radio link will be transmitted over a different secondary CCPCH than selected by the UE from system information.]

For each Radio Link established in a cell in which at least one URA Identity is being broadcast, the DRNC shall include in the *URA Information* IE within the RADIO LINK SETUP RESPONSE message URA Innformation for this cell including the *URA ID* IE, the *Multiple URAs Indicator* IE indicating whether or not multiple URA Identities are being broadcast in the cell, and the *RNC-ID* Iesof all other RNCs that have at least one cell within the URA identified by the *URA ID* IE.

Depending on local configuration in the DRNS, the DRNC may include in the RADIO LINK SETUP RESPONSE message the *UTRAN Access Point Position* IE and the geographical co-ordinates of the cell, represented either by the *Cell GAI* IE or by the *Cell GA Additional Shapes* IE. If the DRNC includes the *Cell GA Additional Shapes* IE in the RADIO LINK SETUP RESPONSE message, it shall also include the *Cell GAI* IE.

If the DRNS need to limit the user rate in the uplink of a DCH due to congestion caused by the UL UTRAN Dynamic Resources (see subclause 9.2.1.79) when starting to utilise a new Radio Link, the DRNC shall include in the RADIO LINK SETUP RESPONSE message the *Allowed UL Rate* IE in the *DCH Information Response* IE for this Radio Link.

If the DRNS need to limit the user rate in the downlink of a DCH due to congestion caused by the DL UTRAN Dynamic Resources (see subclause 9.2.1.79) when starting to utilise a new Radio Link, the DRNC shall include in the RADIO LINK SETUP RESPONSE message the *Allowed DL Rate* IE in the *DCH Information Response* IE for this Radio Link.

If the *Permanent NAS UE Identity* IE is included in the RADIO LINK SETUP REQUEST message, the DRNS shall store the information for the considered UE Context for the life-time of the UE Context.

If the RADIO LINK SETUP REQUEST message includes the *Permanent NAS UE Identity* IE and a *C-ID* IE corresponding to a cell reserved for operator use, the DRNS shall use this information to determine whether it can set up a Radio Link on this cell or not for the considered UE Context.

If the HCS priority information is available in the DRNS, it shall include the *HCS Prio* IE for each of the established RLs in the RADIO LINK SETUP RESPONSE message.

The DRNS shall start receiving on the new RL(s) after the RLs are successfully established.

[FDD – If the RADIO LINK SETUP REQUEST message includes the *Cell Portion ID* IE, the DRNS shall use this information when it decides to use beamforming for the new RL.]

[1.28 Mcps TDD – If the RADIO LINK SETUP REQUEST message includes the *Cell Portion LCR ID* IE, the DRNS shall use this information when it decides to allocate physical resource for the new RL.]

[FDD – If the RADIO LINK SETUP REQUEST message includes the *Initial DL DPCH Timing Adjustment Allowed* IE, then the DRNS may perform an initial DL DPCH Timing Adjustment (i.e. perform a timing advance or a timing delay with respect to the SFN timing) on a Radio Link. In this case, the DRNS shall include, for the concerned Radio Link(s), the *Initial DL DPCH Timing Adjustment* IE in the *Radio Link Information Response* IE in the RADIO LINK SETUP RESPONSE message.]

[FDD – If the RADIO LINK SETUP REQUEST message includes the *D-RNTI* IE which already has a RL and *Synchonisation Indicator* IE, the DRNC shall ignore the value in the *Frame Offset* IE and *Chip Offset* IE in the RADIO LINK SETUP REQUEST message and shall include in the *Frame Offset* IE and *Chip Offset* IE the values used for already established RL in the RADIO LINK SETUP RESPONSE message.]

[FDD - Radio Link Set Handling:]

[FDD – The *First RLS Indicator* IE indicates if the concerned RL shall be considered part of the first RLS established towards this UE. The DRNS shall use the *First RLS Indicator* IE to determine the initial TPC pattern in the DL of the concerned RL and all RLs which are part of the same RLS, as described in [10], section 5.1.2.2.1.2.]

[FDD – For each RL not having a common generation of the TPC commands in the DL with another RL, the DRNS shall assign to the RL a unique value for the *RL Set ID* IE which uniquely identifies the RL as an RL Set within the UE Context. In case of E-DCH, the generation of E-HICH related information for RLs in different RL Set(s) shall not be common.]

[FDD – For all RLs having a common generation of the TPC commands in the DL with another RL, the DRNS shall assign to each RL the same value for the *RL Set ID* IE which uniquely identifies these RLs as members of the same RL Set within the UE Context. In case of E-DCH, the generation of E-HICH information for all RLs in a RL Set shall be common.]

[FDD – The UL oout-of-sync algorithm defined in ref. [10] shall, for each of the established RL Set(s), use the maximum value of the parameters N_OUTSYNC_IND and T_RLFAILURE that are configured in the cells supporting the radio links of the RL Set. The UL in-sync algorithm defined in [10] shall, for each of the established RL Set(s), use the minimum value of the parameters N_INSYNC_IND that are configured in the cells supporting the radio links of the RL Set.]

[FDD – For each E-DCH RL which has or can have a common generation of E-RGCH information with another RL (current or future) when the DRNS would contain the E-DCH serving RL, the DRNS shall include the *E-DCH RL Set ID* IE in the RADIO LINK SETUP RESPONSE message. The value of the *E-DCH RL Set ID* IE shall allow the SRNC to identify the E-DCH RLs that have or can have a common generation of E-RGCH information.]

[TDD- E-DCH:]

[TDD – If the [3.84Mcps – *E-DCH Information IE*][1.28Mcps – *E-DCH Information 1.28Mcps* IE][7.68Mcps TDD – *E-DCH Information 7.68Mcps* IE] is present in the RADIO LINK SETUP REQUEST message:]

- [TDD The DRNS shall setup the requested E-DCH resources on the Radio Link indicated by the *E-DCH Serving RL* IE.]
- [TDD If the *TNL QoS* IE is included in the *E-DCH MAC-d Flows Information TDD* IE for an E-DCH MAC-d flow and if ALCAP is not used, the *TNL QoS* IE may be used by the DRNS to determine the transport bearer characteristics to apply in the uplink for the related MAC-d flow.]
- [TDD If the RADIO LINK SETUP REQUEST message includes the *Transport Layer Address* IE and *Binding ID* IE in the *E-DCH MAC-d Flows Information TDD* IE for an E-DCH MAC-d flow, then the DRNC may use the transport layer address and the binding identifier received from the SRNC when establishing a transport bearer for the concerned E-DCH MAC-d flow.]
- [TDD If the RADIO LINK SETUP REQUEST message includes the *E-DCH MAC-d Flow Multiplexing List* IE for an E-DCH MAC-d flow in the *E-DCH MAC-d Flows Information TDD* IE, the DRNS shall use this information for the related resource allocation operation.]
- [TDD If in the RADIO LINK SETUP REQUEST message the *E-DCH Grant Type* IE in the *E-DCH MAC-d Flows Information TDD* IE is set to "Non-scheduled" for an E-DCH MAC-d flow the DRNS shall assume non-scheduled grants are configured for that E-DCH MAC-d flow.]
- [TDD If in the RADIO LINK SETUP REQUEST message the *E-DCH Grant Type* IE in the *E-DCH MAC-d Flows Information TDD* IE is set to "Scheduled" the DRNS shall assume that it may issue scheduled grants for the concerned E-DCH MAC-d flow.]
- [TDD If the RADIO LINK SETUP REQUEST message includes the *MAC-es Guaranteed Bit Rate* IE in the *E-DCH Logical Channel Information* IE in the *E-DCH MAC-d Flows Information TDD* IE, then the DRNS shall use this information to optimise MAC-e scheduling decisions for the related queue.]
- [1.28Mcps TDD If the RADIO LINK SETUP REQUEST message includes the *MAC-es Maximum Bit Rate LCR* IE in the *E-DCH Logical Channel Information* IE in the *E-DCH MAC-d Flows Information TDD* IE, the DRNS shall use this information for the related resource allocation operation, and when applicable, for E-DCH scheduling.]
- [TDD If the RADIO LINK SETUP REQUEST message includes the *Maximum MAC-d PDU Size Extended* IE for a E-DCH Logical Channel in the *E-DCH MAC-d Flows Information TDD* IE in the *E-DCH Information* IE, then the DRNS shall ignore the *MAC-d PDU Size* IE in the *MAC-d PDU Size List* IE and use *Maximum MAC-d PDU Size Extended* IE to optimise capacity allocation for the related E-DCH Logical Channel and use the indicated format in user plane frame structure for E-DCH channels [32] and MAC [41].]

- [3.84Mcps TDD If the RADIO LINK SETUP REQUEST message includes the *E-DCH TDD Maximum Bitrate* IE in the *E-DCH TDD Information* IE for an E-DCH, the DRNS shall use this information for the related resource allocation operation, and when applicable, for E-DCH scheduling.]
- [1.28Mcps TDD If the RADIO LINK SETUP REQUEST message includes the *E-DCH Physical Layer Category LCR* IE or *Extended E-DCH Physical Layer Category LCR* IE in the *E-DCH TDD Information LCR* IE for an E-DCH, the DRNS shall use this information for the related resource allocation operation, and when applicable, for E-DCH scheduling.]
- [7.68Mcps TDD If the RADIO LINK SETUP REQUEST message includes the *E-DCH TDD Maximum Bitrate 7.68Mcps* IE in the *E-DCH TDD Information 7.68Mcps* IE for an E-DCH, the Node B shall use this information for the related resource allocation operation, and when applicable, for E-DCH scheduling.]
- [3.84Mcps TDD If the RADIO LINK SETUP REQUEST message includes the *E-DCH Processing Overload Level* IE in the *E-DCH TDD Information* IE, then if the DRNS could not decode the E-PUCH for the last consecutive number of TTIs, indicated in the *E-DCH Processing Overload Level* IE, because of a processing issue, the DRNS shall notify the SRNC by initiating the Radio Link Failure procedure.]
- [7.68Mcps TDD If the RADIO LINK SETUP REQUEST message includes the *E-DCH Processing Overload Level* IE in the *E-DCH TDD Information 7.68Mcps* IE, then if the DRNS could not decode the E-PUCH for the last consecutive number of TTIs, indicated in the *E-DCH Processing Overload Level* IE, because of a processing issue, the DRNS shall notify the SRNC by initiating the Radio Link Failure procedure.]
- [1.28Mcps TDD If the RADIO LINK SETUP REQUEST message includes the *E-DCH Processing Overload Level* IE in the *E-DCH TDD Information LCR* IE, then if the DRNS could not decode the E-PUCH for the last consecutive number of TTIs, indicated in the *E-DCH Processing Overload Level* IE, because of a processing issue, the DRNS shall notify the SRNC by initiating the Radio Link Failure procedure.]
- [TDD The DRNS may use the *Traffic Class* IE for a specific E-DCH MAC-d flow to determine the transport bearer characteristics to apply between DRNC and Node B.]
- [TDD If the RADIO LINK SETUP REQUEST message includes the [3.84Mcps TDD *E-DCH TDD Information* IE][1.28Mcps TDD *E-DCH TDD Information LCR* IE] in the *E-DCH MAC-d Flows Information TDD* IE, then the DRNS shall use this value as a power offset for the transmission of scheduling information without any MAC-d PDUs.]
- [1.28Mcps TDD If the RADIO LINK SETUP REQUEST message includes the *Maximum Number of Retransmission for Scheduling Info LCR* IE and the *E-DCH Retransmission timer for Scheduling Info LCR* IE in the *E-DCH TDD Information LCR* IE, then the DRNS shall use these parameters for the transmission of scheduling information without any MAC-d PDUs.]
- [3.84Mcps TDD The DRNS shall determine any non-scheduled resource to be granted for the radio link, and return this in the *E-DCH Non-scheduled Grant Information TDD* IE in the *E-DCH Information Response* IE in the RADIO LINK SETUP RESPONSE message.]
- [3.84Mcps TDD The DRNS shall allocate an E-RNTI identifier and include the E-RNTI identifier and the E-AGCH(s) assigned in the *E-DCH Information Response* IE in the RADIO LINK SETUP RESPONSE message.]
- [1.28Mcps TDD The DRNS shall determine any non-scheduled resource to be granted for the radio link, and return this in the *E-DCH Non-scheduled Grant Information LCR TDD* IE in the *E-DCH Information Response 1.28Mcps* IE in the RADIO LINK ADDITION RESPONSE message.]
- [1.28Mcps TDD The DRNS shall allocate an E-RNTI identifier and include the E-RNTI identifier, the E-AGCH(s) and E-HICH(s) assigned in the *E-DCH Information Response 1.28Mcps* IE in the RADIO LINK SETUP RESPONSE message.]
- [7.68Mcps TDD The DRNS shall determine any non-scheduled resource to be granted for the radio link, and return this in the *E-DCH Non-scheduled Grant Information* 7.68Mcps TDD IE in the *E-DCH Information Response* 7.68Mcps IE in the RADIO LINK SETUP RESPONSE message.]
- [7.68Mcps TDD The DRNS shall allocate an E-RNTI identifier and include the E-RNTI identifier and the E-AGCH(s) assigned in the E-DCH Information Response 7.68Mcps IE in the RADIO LINK SETUP RESPONSE message.]

Response Message:

Upon receipt of the RADIO LINK SETUP REQUEST message, the DRNS allocates the requested type of channelisation codes and other physical channel resources for each RL and assigns a binding identifier and a transport layer address for each DCH, for each set of co-ordinated DCHs [TDD – and for each DSCH and USCH]. This information shall be sent to the SRNC in the RADIO LINK SETUP RESPONSE message when all the RLs have been successfully established.

[1.28 Mcps TDD – if the DRNS assigns one or more PLCCH sequence numbers to the radio link, then the PLCCH assignment(s) shall be sent to the SRNC in the RADIO LINK SETUP RESPONSE message.]

After sending the RADIO LINK SETUP RESPONSE message the DRNS shall continuously attempt to obtain UL synchronisation on the Uu interface and start reception on the new RL.

For each RL for which the *Delayed Activation* IE is not included in the RADIO LINK SETUP REQUEST message the DRNS shall:

- [FDD start transmission on the DL DPDCH(s) of the new RL as specified in ref. [4].]
- [TDD start transmission on the new RL immediately as specified in ref. [4].]

For each RL for which the *Delayed Activation* IE is included in the RADIO LINK SETUP REQUEST message, the DRNS shall:

- if the Delayed Activation IE indicates "Separate Indication":
 - not start any DL transmission for the concerned RL on the Uu interface;
- if the Delayed Activation IE indicates "CFN":
 - [FDD start transmission on the DL DPDCH(s) of the new RL as specified in ref. [4], however never before the CFN indicated in the *Activation CFN* IE.]
 - [TDD start transmission on the new RL at the CFN indicated in the *Activation CFN* IE as specified in ref. [4].]

8.3.1.3 Unsuccessful Operation

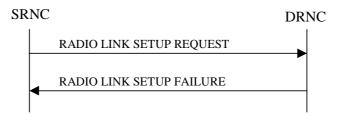


Figure 6: Radio Link Setup procedure: Unsuccessful Operation

If the establishment of at least one radio link is unsuccessful, the DRNC shall respond with a RADIO LINK SETUP FAILURE message. The DRNC shall include in the RADIO LINK SETUP FAILURE message a general *Cause* IE or a *Cause* IE for each failed radio link. The *Cause* IE indicates the reason for failure.

[FDD – If some radio links were established successfully, the DRNC shall indicate this in the RADIO LINK SETUP FAILURE message in the same way as in the RADIO LINK SETUP RESPONSE message.]

If the RADIO LINK SETUP REQUEST message includes a *C-ID* IE corresponding to a cell reserved for operator use and the *Permanent NAS UE Identity* IE is not present, the DRNC shall reject the procedure and send the RADIO LINK SETUP FAILURE message.

[FDD – If the RL identified by the *HS-PDSCH RL ID* IE is a radio link in the DRNS and this RL is successfully established, then the DRNC shall allocate a HS-DSCH-RNTI to the UE Context and include the *HS-DSCH-RNTI* IE, the *HS-DSCH FDD Information Response* IE and the *SixtyfourQAM DL Support Indicator* IE in the RADIO LINK SETUP FAILURE message. This *SixtyfourQAM DL Support Indicator* IE is related to the HS-DSCH Radio Link.]

[FDD – If the RL identified by the *HS-PDSCH RL ID* IE in the *Additional HS Cell Information RL Setup* IE is a radio link in the DRNS and this RL is successfully established, then the DRNC shall allocate a HS-DSCH-RNTI to the UE

Context and include the *HS-DSCH-RNTI* IE, the *HS-DSCH FDD Secondary Serving Information Response* IE and the *SixtyfourQAM DL Support Indicator* IE in the *Additional HS Cell Information Response* IE in the RADIO LINK SETUP FAILURE message. If the establishment of the RL identified by the *HS-PDSCH RL ID* IE in the *Additional HS Cell Information RL Setup* IE, i.e secondary serving HS-DSCH Radio Link is unsuccessful but the establishment of the RL identified by the *HS-PDSCH RL ID* IE for the serving HS-DSCH Radio Link is successful, then the DRNC shall indicate the unsuccessful secondary serving HS-DSCH Radio Link in the *Unsuccessful RL Information Response* IE in the RADIO LINK SETUP FAILURE message by setting the *RL ID* IE to the same value as the unsuccessful *HS-PDSCH RL ID* IE in the *Additional HS Cell Information RL Setup* IE.]

[1.28 Mcps TDD – If the RL identified by the *HS-PDSCH RL ID* IE is a radio link in the DRNS and this RL is successfully established, then the DRNC shall allocate a HS-DSCH-RNTI to the UE Context and include the *HS-DSCH-RNTI* IE, the *HS-DSCH TDD Information Response* IE and the *SixtyfourQAM DL Support Indicator* IE in the RADIO LINK SETUP FAILURE message.]

[FDD – If the MIMO Activation Indicator IE is included and the Power Offset For S-CPICH for MIMO Request Indicator IE is not included in the HS-DSCH FDD Information IE in the RADIO LINK SETUP REQUEST message but MIMO pilot configuration with Primary and Secondary CPICH is set up with a non-zero power offset on the cell where the Serving HS-DSCH Radio Link is established, the setup of the serving HS-DSCH Radio Link shall be reported as failed and the DRNC shall include in the RADIO LINK SETUP FAILURE message the Cause IE.]

[FDD – If the RL identified by the *E-DCH Additional RL ID* IE in the *Additional E-DCH RL Specific Information To Setup* IE in the *Additional E-DCH FDD Setup Information* IE is a radio link in the DRNS and this RL is successfully established, then the DRNS shall include the *Additional E-DCH FDD Information Response* IE in the *Additional E-DCH Cell Information Response* IE in the RADIO LINK SETUP FAILURE message in the same way as in the RADIO LINK SETUP RESPONSE message. If the establishment of the RL identified by the *E-DCH Additional RL ID* IE is unsuccessful, then the DRNS shall indicate the unsuccessful setup of the Additional E-DCH Radio Link in the *Unsuccessful RL Information Response* IE in the RADIO LINK SETUP FAILURE message by setting the *RL ID* IE to the same value as the unsuccessful *E-DCH Additional RL ID* IE in the *Additional E-DCH Cell Information Setup* IE.]

Typical cause values are:

Radio Network Layer Causes:

[FDD – UL Scrambling Code Already in Use;]

DL Radio Resources not Available;

UL Radio Resources not Available;

[FDD - Combining Resources not available;]

Combining not Supported

Requested Configuration not Supported;

Cell not Available;

[FDD – Requested Tx Diversity Mode not Supported;]

Power Level not Supported;

Number of DL codes not supported;

Number of UL codes not supported;

Dedicated Transport Channel Type not Supported;

DL Shared Channel Type not Supported;

[TDD – UL Shared Channel Type not Supported;]

[FDD – UL Spreading Factor not Supported;]

[FDD – DL Spreading Factor not Supported;]

CM not Supported;

[FDD – DPC mode change not Supported;]

Cell reserved for operator use;

Delayed Activation not supported;

E-DCH not supported;

[FDD – F-DPCH not supported;]

[FDD – Continuous Packet Connectivity DTX-DRX operation not Supported;]

[FDD – Continuous Packet Connectivity HS-SCCH less operation not Supported;]

[FDD – MIMO not supported;]

[FDD – E-DCH TTI2ms not supported;]

[FDD – Continuous Packet Connectivity DTX-DRX operation not available;]

[FDD – Continuous Packet Connectivity UE DTX Cycle not available;]

[FDD – MIMO not available;]

[FDD - SixteenQAM UL not Supported;]

HS-DSCH MAC-d PDU Size Format not supported;

[FDD – F-DPCH Slot Format operation not supported;]

E-DCH MAC-d PDU Size Format not available;

[FDD – E-DPCCH Power Boosting not supported;]

[FDD - SixtyfourQAM DL and MIMO Combined not available;]

[FDD – Multi Cell operation not available;]

[FDD – Multi Cell operation not supported;]

[FDD – Multi Cell operation with MIMO not available;]

[FDD – Multi Cell operation with MIMO not supported;]

[FDD – Single Stream MIMO not supported;]

[FDD – Single Stream MIMO not available;]

[FDD – TX diversity for MIMO UE on DL Control Channels not available;]

[FDD – Multi Cell E-DCH Operation not supported;]

[FDD – Multi Cell E-DCH Operation not available;]

[FDD – Multi Cell operation with Single Stream MIMO not available;]

[FDD – Multi Cell operation with Single Stream MIMO not supported;]

[FDD – Cell Specific Tx Diversity Handling For Multi Cell Operation Not Available;]

[FDD – Cell Specific Tx Diversity Handling For Multi Cell Operation Not Supported.]

Transport Layer Causes:

Transport Resource Unavailable.

Miscellaneous Causes:

Control Processing Overload;

HW Failure;

Not enough User Plane Processing Resources.

8.3.1.4 Abnormal Conditions

If the DRNC receives either an S-RNTI or a D-RNTI which already has RL(s) established [FDD – and the *Synchronisation Indicator* IE is not included in the RADIO LINK SETUP message,] the DRNC shall send the RADIO LINK SETUP FAILURE message to the SRNC, indicating the reason for failure.

[FDD – If the RADIO LINK SETUP REQUEST message includes the *Active Pattern Sequence Information* IE, but the *Transmission Gap Pattern Sequence Information* IE is not present, then the DRNC shall reject the procedure using the RADIO LINK SETUP FAILURE message.]

[FDD – If the RADIO LINK SETUP REQUEST message includes both the *Initial DL TX Power* IE and the *Primary CPICH Ec/No* IE or does not include either of these IEs, then the DRNC shall reject the procedure using the RADIO LINK SETUP FAILURE message.]

If more than one DCH of a set of co-ordinated DCHs has the *QE-Selector* IE set to "selected" [TDD – or no DCH of a set of co-ordinated DCHs has the *QE-Selector* IE set to "selected"] the DRNS shall reject the Radio Link Setup procedure and shall respond with a RADIO LINK SETUP FAILURE message.

[FDD – If only the *Initial DL TX Power* IE or the *Uplink SIR Target* IE is included in the RADIO LINK SETUP REQUEST message, then DRNC shall reject the Radio Link Setup procedure and shall respond with the RADIO LINK SETUP FAILURE message.]

If the RADIO LINK SETUP REQUEST message includes a *DCH Information* IE with multiple *DCH Specific Info* IEs, and if the DCHs in the *DCH Information* IE do not have the same *Transmission Time Interval* IE in the *Semi-static Transport Format Information* IE, then the DRNC shall reject the procedure using the RADIO LINK SETUP FAILURE message.

[FDD – If the RADIO LINK SETUP REQUEST message includes the *Enhanced Primary CPICH Ec/No* IE, but not the *Primary CPICH Ec/No* IE, then the DRNC shall reject the procedure using the RADIO LINK SETUP FAILURE message.]

If the RADIO LINK SETUP REQUEST message includes the *Transport Layer Address* IE and the *Binding ID* IE in the *RL Specific DCH Information* IE [FDD – or in the *RL Specific E-DCH Information* IE] included in the *RL Information* IE for a specific RL and the *Diversity Control Field* IE is set to "Must" [FDD- or the RL is combined with an E-DCH

RL previously listed in the RADIO LINK SETUP RESPONSE message in the DRNS], the DRNC shall reject the Radio Link Setup procedure and the DRNC shall respond with the RADIO LINK SETUP FAILURE message.

If ALCAP is not used, if the RADIO LINK SETUP REQUEST message does not include the *Transport Layer Address* IE and the *Binding ID* IE in the *RL Specific DCH Information* IE nor *RL Specific E-DCH Information* IE in the *RL Information* IE for a specific RL and the *Diversity Control Field* IE is set to "May", the DRNC shall reject the Radio Link Setup procedure and respond with the RADIO LINK SETUP FAILURE message.

If ALCAP is not used, if the RADIO LINK SETUP REQUEST message does not include the *Transport Layer Address* IE and the *Binding ID* IE in the *RL Specific DCH Information* IE in the *RL Information* IE for a specific RL and the *Diversity Control Field* IE is set to "Must Not", the DRNC shall reject the Radio Link Setup procedure and respond with the RADIO LINK SETUP FAILURE message.

If ALCAP is not used, if the RADIO LINK SETUP REQUEST message does not include the *Transport Layer Address* IE and the *Binding ID* IE in the *RL Specific DCH Information* IE in the *RL Information* IE for the first RL and/or [FDD – in the *RL Specific E-DCH Information* IE in the *RL Information* IE for the first E-DCH RL][TDD – in the *E-DCH MAC-d Flows Information TDD* IE], the DRNC shall reject the Radio Link Setup procedure and respond with the RADIO LINK SETUP FAILURE message.

If ALCAP is not used, if the RADIO LINK SETUP REQUEST message does not include the *Transport Layer Address* IE and the *Binding ID* IE for an HS-DSCH MAC-d Flow in the *HS-DSCH MAC-d Flows Information* IE, the DRNC shall reject the Radio Link Setup procedure and respond with the RADIO LINK SETUP FAILURE message.

[TDD – If ALCAP is not used, if the RADIO LINK SETUP REQUEST message does not include the *Transport Layer Address* IE and the *Binding ID* IE for a DSCH in the *DSCH TDD Information* IE and/or for an USCH in the *USCH Information* IE, the DRNC shall reject the Radio Link Setup procedure and respond with the RADIO LINK SETUP FAILURE message.]

If the RADIO LINK SETUP REQUEST message includes the *Transport Layer Address* IE or the *Binding ID* IE, and not both are present for a transport bearer intended to be established, the DRNC shall reject the Radio Link Setup procedure and the DRNC shall respond with the RADIO LINK SETUP FAILURE message.

If the RADIO LINK SETUP REQUEST message includes an *HS-PDSCH RL-ID* IE not referring to one of the radio links to be established, the DRNC shall reject the procedure using the RADIO LINK SETUP FAILURE message.

If the RADIO LINK SETUP REQUEST message contains the *HS-DSCH Information* IE and if the Priority Queues associated with the same *HS-DSCH MAC-d Flow ID* IE have the same *Scheduling Priority Indicator* IE value, the DRNC shall reject the procedure using the RADIO LINK SETUP FAILURE message.

If the RADIO LINK SETUP REQUEST message includes the *Maximum MAC-d PDU Size Extended* IE for a Priority Queue in the *HS-DSCH MAC-d Flows Information* IE in the *HS-DSCH Information* IE, and the *HS-DSCH MAC-d PDU Size Format* IE in the *HS-DSCH Information* IE has the value "Indexed MAC-d PDU Size", the DRNC shall reject the procedure using the RADIO LINK SETUP FAILURE message.

If the RADIO LINK SETUP REQUEST message does not include the *Maximum MAC-d PDU Size Extended* IE for a Priority Queue in the *HS-DSCH MAC-d Flows Information* IE in the *HS-DSCH Information* IE, and the *HS-DSCH MAC-d PDU Size Format* IE in the *HS-DSCH Information* IE has the value "Flexible MAC-d PDU Size", the DRNC shall reject the procedure using the RADIO LINK SETUP FAILURE message.

[FDD – If the RADIO LINK SETUP REQUEST message contains, for at least one logical channel, the *Maximum MAC-d PDU Size Extended* IE in the *E-DCH MAC-d Flows Information* IE in the *E-DCH FDD Information* IE and there exist a logical channel for which the *Maximum MAC-d PDU Size Extended* IE in the *E-DCH MAC-d Flows Information* IE in the *E-DCH FDD Information* IE is not present, the DRNC shall reject the procedure using the RADIO LINK SETUP FAILURE message.]

[TDD – If the RADIO LINK SETUP REQUEST message contains, for at least one logical channel, the *Maximum MAC-d PDU Size Extended* IE in the *E-DCH MAC-d Flows Information TDD* IE in the *E-DCH Information* IE, and there exist a logical channel for which the *Maximum MAC-d PDU Size Extended* IE in the *E-DCH MAC-d Flows Information TDD* IE in the *E-DCH Information* IE is not present, the DRNC shall reject the procedure using the RADIO LINK SETUP FAILURE message.]

[FDD – If the RADIO LINK SETUP REQUEST message includes the *F-DPCH Information* IE and the *DL DPCH Information* IE, then the DRNS shall reject the procedure using the RADIO LINK SETUP FAILURE message.]

[FDD – If the RADIO LINK SETUP REQUEST message contains the *E-DCH RL Indication* IE set to "E-DCH", but does not contain the *E-DCH FDD Information* IE, or if the message contains the *E-DCH FDD Information* IE, but does not contain the *E-DCH RL Indication* IE set to "E-DCH", then the DRNC shall reject the procedure using the RADIO LINK SETUP FAILURE message.]

If the RADIO LINK SETUP REQUEST message contains the *HS-PDSCH RL ID* IE and the *Serving E-DCH RL* IE but the Serving HS-DSCH Radio Link and the Serving E-DCH Radio Link are not configured to be in the same cell then the DRNC shall reject the procedure using the RADIO LINK SETUP FAILURE message.

[FDD – If the RADIO LINK SETUP REQUEST message contains the *HS-PDSCH RL ID* IE and the *E-DPCH Information* IE which includes the *HS-DSCH Configured Indicator* IE set as "HS-DSCH not configured" then the DRNC shall reject the procedure using the RADIO LINK SETUP FAILURE message.]

[FDD – If the RADIO LINK SETUP REQUEST message contains the *E-DPCH Information* IE but does not contain the *UL DPDCH Indicator for E-DCH operation* IE, then the DRNC shall reject the procedure using the RADIO LINK SETUP FAILURE message.]

[FDD – If the RADIO LINK SETUP REQUEST message contains the *Serving Cell Change CFN* IE, but neither the *Serving E-DCH RL* IE nor *HS-DSCH Information* IE is included, then the DRNS shall reject the procedure using the RADIO LINK SETUP FAILURE message.]

[FDD – If the RADIO LINK SETUP REQUEST message contains the *Transport Bearer Not Requested Indicator* IE for a DCH, but does not contain the *Unidirectional DCH indicator* IE set to "Uplink DCH only" in the *DCH Specific Info* IE for the DCH, the DRNC shall reject the procedure using the RADIO LINK SETUP FAILURE message.]

[FDD – If the RADIO LINK SETUP REQUEST message contains the *Synchronisation Indicator* IE for a RL, but does not contain the *D-RNTI* IE which already has the RL, the DRNC shall reject the procedure using the RADIO LINK SETUP FAILURE message.]

[FDD – If the *UL DPCH Information* IE in the RADIO LINK SETUP REQUEST message contains the *UL DPCCH Slot Format* set to "4" but does not contain the *F-DPCH Information* IE, then the DRNC shall reject the procedure using the RADIO LINK SETUP FAILURE message.]

[FDD – If the *UL DPCH Information* IE in the RADIO LINK SETUP REQUEST message contains the *UL DPCCH Slot Format* set to "0" or "2" and the *Continuous Packet Connectivity DTX-DRX Information* IE, then the DRNC shall reject the procedure using the RADIO LINK SETUP FAILURE message.]

[FDD – If the *UL DPCH Information* IE in the RADIO LINK SETUP REQUEST message contains *Diversity Mode* IE set to "Closed loop mode 1" and *UL DPCCH Slot Format* not set to "2" or "3", then the DRNC shall reject the procedure using the RADIO LINK SETUP FAILURE message.]

[FDD – If the RADIO LINK SETUP REQUEST message contains the MIMO Activation Indicator IE, Sixtyfour QAM Usage Allowed Indicator IE set to "Allowed", the Additional HS Cell Information RL Setup IE and/or the Single Stream MIMO Activation Indicator IE, but does not contain the HS-DSCH MAC-d PDU Size Format IE set to "Flexible MAC-d PDU Size", then the DRNC shall reject the procedure using the RADIO LINK SETUP FAILURE message.]

[FDD – If the RADIO LINK SETUP REQUEST message contains the *Continuous Packet Connectivity DTX-DRX Information* IE but does not contain the *F-DPCH Information* IE, then the DRNC shall reject the procedure using the RADIO LINK SETUP FAILURE message]

[FDD – If the RADIO LINK SETUP REQUEST message contains the *Serving E-DCH RL ID* IE but contains the *Transport Bearer Not Requested Indicator* IE in the RL Specific E-DCH Information for the new Serving E-DCH RL, the DRNC shall reject the procedure using the RADIO LINK FAILRE message.]

[FDD – If the RADIO LINK SETUP REQUEST message includes the *Transport Bearer Not Requested Indicator* IE for a DCH or an E-DCH MAC-d Flow for a specific RL and the specific RL is combined with RL which the transport bearer is configured to be established for the DCH or the E-DCH MAC-d Flow, previously listed in the RADIO LINK SETUP RESPONSE message in the DRNS, the DRNC shall reject the procedure using the RADIO LINK SETUP FAILURE message.]

[FDD – If the RADIO LINK SETUP REQUEST message contains the *Additional HS Cell Information RL Setup* IE indicating a secondary serving cell that is not in the same Node B as the new serving HS-DSCH cell, then the DRNC shall reject the procedure using the RADIO LINK SETUP FAILURE message]

[FDD – If the RADIO LINK SETUP REQUEST message contains the *Additional HS Cell Information RL Setup* IE and if the *HS-DSCH Information* IE is not present, then the DRNC shall reject the procedure using the RADIO LINK SETUP FAILURE message.]

If the RADIO LINK SETUP REQUEST message includes the *DL RLC PDU Size Format* IE for a Priority Queue in the *HS-DSCH MAC-d Flows Information* IE in the *HS-DSCH Information* IE set to "Flexible RLC PDU Size", and the *HS-DSCH MAC-d PDU Size Format* IE in the *HS-DSCH Information* IE has the value "Indexed MAC-d PDU Size", the DRNC shall reject the procedure using the RADIO LINK SETUP FAILURE message.

If the RADIO LINK SETUP REQUEST message does not include the *Maximum MAC-d PDU Size Extended* IE for a Priority Queue in the *HS-DSCH MAC-d Flows Information* IE in the *HS-DSCH Information* IE, and the *DL RLC PDU Size Format* IE in the *HS-DSCH Information* IE has the value "Flexible RLC PDU Size", the DRNC shall reject the procedure using the RADIO LINK SETUP FAILURE message.

[FDD – If the RADIO LINK SETUP REQUEST message contains a MIMO Activation Indicator IE and a Single Stream MIMO Activation Indicator IE in the HS-DSCH FDD Information IE or in the HS-DSCH FDD Secondary Serving Information IE in the Additional HS Cell Information RL Setup IE, then the DRNC shall reject the procedure using the RADIO LINK SETUP FAILURE message.]

[FDD – If the RADIO LINK SETUP REQUEST message contains the *Additional E-DCH Cell Information RL Setup Req* IE and if the *E-DPCH Information* IE is not present, then the DRNS shall reject the procedure using the RADIO LINK SETUP FAILURE message.]

[FDD – If the RADIO LINK SETUP REQUEST message contains the *Additional E-DCH Cell Information RL Setup Req* IE and there exist a logical channel for which the *Maximum MAC-d PDU Size Extended* IE in the *E-DCH MAC-d Flows Information* IE in the *E-DCH FDD Information* IE is not present, the DRNS shall reject the procedure using the RADIO LINK SETUP FAILURE message.]

[FDD – If the RADIO LINK SETUP REQUEST message contains the *Additional E-DCH Cell Information RL Setup Req* IE and the *C-ID* IE is not included in the *Additional E-DCH RL Specific Information To Setup* IE in the *Additional E-DCH FDD Setup Information* IE in the *Additional E-DCH Cell Information Setup* IE, the DRNS shall reject the procedure using the RADIO LINK SETUP FAILURE message.]

[FDD – If the RADIO LINK SETUP REQUEST message contains in the *HS-DSCH FDD Secondary Serving Information* IE in the *Additional HS Cell Information RL Setup* IE the *Diversity Mode* IE not set to "None" but not the *Transmit Diversity Indicator* or contains the *Transmit Diversity Indicator* but not the *Diversity Mode* IE not set to "None", then the DRNS shall reject the procedure using the RADIO LINK SETUP FAILURE message.]

8.3.2 Radio Link Addition

8.3.2.1 General

This procedure is used for establishing the necessary resources in the DRNS for one [FDD – or more] additional RLs towards a UE when there is already at least one RL established to the concerned UE via this DRNS.

This procedure shall use the signalling bearer connection for the relevant UE Context.

The Radio Link Addition procedure shall not be initiated if a Prepared Reconfiguration exists, as defined in subclause 3.1.

[TDD – The Radio Link Addition procedure serves to establish a new Radio Link with the DSCH and USCH included, if they existed before.]

8.3.2.2 Successful Operation




Figure 7: Radio Link Addition procedure: Successful Operation

The procedure is initiated with a RADIO LINK ADDITION REQUEST message sent from the SRNC to the DRNC.

Upon receipt, the DRNS shall reserve the necessary resources and configure the new RL(s) according to the parameters given in the message. Unless specified below, the meaning of parameters is specified in other specifications.

The DRNS shall prioritise resource allocation for the RL(s) to be established according to Annex A.

If the *UE Aggregate Maximum Bit Rate* IE is contained in the RADIO LINK ADDITION REQUEST message, the DRNS shall, if supported, store the received UE Aggregate Maximum Bit Rate parameters to control the aggregate data rate of non GBR traffic for this UE.

Transport Channel Handling:

[3.84 Mcps TDD – The DRNC shall include the *UL/DL DPCH Information* IE within the *UL/DL CCTrCH Information* IE for each CCTrCH that requires DPCHs.]

[1.28 Mcps TDD – The DRNC shall include the *UL/DL DPCH Information LCR* IE within the *UL/DL CCTrCH Information LCR* IE for each CCTrCH that requires DPCHs.]

[7.68 Mcps TDD – The DRNC shall include the *UL/DL DPCH Information 7.68 Mcps* IE within the *UL/DL CCTrCH Information 7.68 Mcps* IE for each CCTrCH that requires DPCHs.]

[TDD - DSCH:]

[3.84 Mcps TDD – If the radio link to be added includes a DSCH, the DRNC shall include in the RADIO LINK ADDITION RESPONSE message a *DSCH Information Response* IE for each DSCH.]

[1.28 Mcps TDD – If the radio link to be added includes a DSCH, the DRNC shall include in the RADIO LINK ADDITION RESPONSE message a *DSCH Information Response LCR* IE for each DSCH.]

[7.68 Mcps TDD – If the radio link to be added includes a DSCH, the DRNC shall include in the RADIO LINK ADDITION RESPONSE message a *DSCH Information Response* 7.68 Mcps IE for each DSCH.]

[TDD - USCH:]

[3.84 Mcps TDD – If the radio link to be added includes any USCHs, the DRNC shall include in the RADIO LINK ADDITION RESPONSE message a *USCH Information Response* IE for each USCH.]

[1.28 Mcps TDD – If the radio link to be added includes any USCHs, the DRNC shall include in the RADIO LINK ADDITION RESPONSE message a *USCH Information Response LCR* IE for each USCH.]

[7.68 Mcps TDD – If the radio link to be added includes any USCHs, the DRNC shall include in the RADIO LINK ADDITION RESPONSE message a *USCH Information Response* 7.68 Mcps IE for each USCH.]

Physical Channels Handling:

[FDD -Compressed Mode:]

[FDD – If the RADIO LINK ADDITION REQUEST message includes the *Active Pattern Sequence Information* IE, the DRNS shall use the information to activate the indicated (all ongoing) Transmission Gap Pattern Sequence(s) in the new RL. The received *CM Configuration Change CFN* IE refers to the latest passed CFN with that value. The DRNS shall treat the received *TGCFN* IEs as follows:]

- [FDD If any received *TGCFN* IE has the same value as the received *CM Configuration Change CFN* IE, the DRNS shall consider the concerned Transmission Gap Pattern Sequence as activated at that CFN.]
- [FDD If any received *TGCFN* IE does not have the same value as the received *CM Configuration Change CFN* IE but the first CFN after the CM Configuration Change CFN with a value equal to the *TGCFN* IE has already passed, the DRNS shall consider the concerned Transmission Gap Pattern Sequence as activated at that CFN.]
- [FDD For all other Transmission Gap Pattern Sequences included in the Active Pattern Sequence
 Information IE, the DRNS shall activate each Transmission Gap Pattern Sequence at the first CFN after
 the CM Configuration Change CFN with a value equal to the TGCFN IE for the Transmission Gap
 Pattern Sequence.]

[FDD – If the RADIO LINK ADDITION REQUEST message includes the *Active Pattern Sequence Information* IE and the concerned UE Context is configured to use F-DPCH in the downlink, the DRNS shall ignore, when activating the Transmission Gap Pattern Sequence(s), the downlink compressed mode method information, if existing, for the concerned Transmission Gap Pattern Sequence(s) in the Compressed Mode Configuration.]

[FDD – If the *Active Pattern Sequence Information* IE is not included, the DRNS shall not activate the ongoing compressed mode pattern in the new RLs, but the ongoing pattern in the existing RL shall be maintained.]

[FDD – If some Transmission Gap Pattern sequences using SF/2 method are initialised in the DRNS and the UE Context is configured to use DPCH in the downlink, the DRNC shall include the *Transmission Gap Pattern Sequence Scrambling Code Information* IE in the *DL Code Information* IE in the RADIO LINK ADDITION RESPONSE message to indicate the Scrambling code change method that it selects for each channelisation code.]

[FDD – DL Code Information:]

[FDD – When more than one DL DPDCH are assigned per RL, the segmented physical channel shall be mapped on to DL DPDCHs according to [8]. When *p* number of DL DPDCHs are assigned to each RL, the first pair of DL Scrambling Code and FDD DL Channelisation Code Number corresponds to "*PhCH number 1*", the second to "*PhCH number 2*", and so on until the *p*th to "*PhCH number p*".]

[TDD - CCTrCH Handling:]

[TDD – If the *UL CCTrCH Information* IE is present, the DRNS shall configure the new UL CCTrCH(s) according to the parameters given in the message.]

[1.28Mcps TDD – If the *UL CCTrCH Information* IE includes the *TDD TPC Uplink Step Size* IE, the DRNS shall configure the uplink TPC step size according to the parameters given in the message, otherwise it shall use the step size configured in other radio link.]

[TDD – If the *DL CCTrCH Information* IE is present, the DRNS shall configure the new DL CCTrCH(s) according to the parameters given in the message.]

[TDD – If the *DL CCTrCH Information* IE includes the *TDD TPC Downlink Step Size* IE, the DRNS shall configure the downlink TPC step size according to the parameters given in the message, otherwise it shall use the step size configured in other radio link.]

General:

[FDD – The DRNS shall use the provided Uplink SIR Target value as the current target for the inner-loop power control.]

Radio Link Handling:

Diversity Combination Control:

The *Diversity Control Field* IE indicates for each RL whether the DRNS shall combine the new RL with existing RL(s) or not on the Iur.

- If the *Diversity Control Field* IE is set to "May" (be combined with another RL), the DRNS shall decide for any of the alternatives.

- If the *Diversity Control Field* IE is set to "Must", the DRNS shall combine the RL with one of the other RL. When a new RL is to be combined the DRNS shall choose which RL(s) to combine it with.
- If the *Diversity Control Field* IE is set to "Must not", the DRNS shall not combine the RL with any other existing RL.

[FDD – The *Diversity Control Field* IE is only applicable for DCHs, in case of E-DCH it shall always be assumed to be set to "May".]

In the case of not combining a RL with a RL established with a previous Radio Link Setup or Radio Link Addition Procedure or a RL previously listed in the RADIO LINK ADDITION RESPONSE message, the DRNC shall indicate with the Diversity Indication in the *RL Information Response* IE in the RADIO LINK ADDITION RESPONSE message that no combining is done. In this case the DRNC shall:

- include in the DCH Information Response IE both the Transport Layer Address IE and the Binding ID IE for the transport bearer to be established for each DCH of the RL in the RADIO LINK ADDITION RESPONSE message [FDD for which the Transport Bearer Not Requested Indicator IE was not included].
- [FDD include in the RADIO LINK ADDITION RESPONSE the *Transport Bearer Not Setup Indicator* IE for every DCH or set of co-ordinated DCHs for which establishment of a transport bearer has not taken place as a result of information in the *Transport Bearer Not Requested Indicator* IE in the RADIO LINK ADDITION REQUEST message.]

[FDD – In case of not combining E-DCH, the *E-DCH FDD Information Response* IE shall be included in the RADIO LINK ADDITION RESPONSE message containing the *Binding ID* IE and the *Transport Layer Address* IE for the establishment of transport bearers for every E-DCH MAC-d flow being established for which the *Transport Bearer Not Requested Indicator* IE was not included.]

[FDD – In case of not combining E-DCH, the DRNC shall include in the RADIO LINK ADDITION RESPONSE the *Transport Bearer Not Setup Indicator* IE for every E-DCH MAC-d flow for which establishment of a transport bearer has not taken place as a result of information in the *Transport Bearer Not Requested Indicator* IE in the RADIO LINK ADDITION REQUEST message.]

In the case of combining with a RL established with a previous Radio Link Setup or Radio Link Addition Procedure or with a RL previously listed in this RADIO LINK ADDITION RESPONSE message, the DRNC shall indicate with the Diversity Indication in the *RL Information Response* IE in the RADIO LINK ADDITION RESPONSE message that the RL is combined. In this case, the *RL ID* IE indicates (one of) the previously established RL(s) or a RL previously listed in this RADIO LINK ADDITION RESPONSE message with which the new RL is combined and if the ALCAP is not used [FDD – and the transport bearer for this DCH is already established], the *Transport Layer Address* IE and the *Binding ID* IE in the *RL Specific DCH Information* IE included in the *RL Information* IE for a specific RL in the RADIO LINK ADDITION REQUEST message, shall not be used.

[FDD – In the case of combining with an E-DCH RL established with a previous Radio Link Setup or Radio Link Addition Procedure or with a RL previously listed in this RADIO LINK ADDITION RESPONSE message, one of the previously established RLs or a RL previously listed in this RADIO LINK ADDITION RESPONSE message including the *E-DCH FDD Information Response* IE and part of the same Radio Link Set shall be regarded as the RL with which the concerned E-DCH RL is combined and if the ALCAP is not used, the *Transport Layer Address* IE and the *Binding ID* IE in the *RL Specific E-DCH Information* IE included in the *RL Information* IE for a specific RL in the RADIO LINK ADDITION REQUEST message, shall not be used. In case E-DCH RL is established for the first time, the DRNC shall include *E-DCH FDD Information Response* IE instead of using the Diversity Indication of DCH RL in the *RL Information Response* IE in the RADIO LINK ADDITION RESPONSE message. It shall include in the *E-DCH FDD Information Response* IE the *Binding ID* IE and *Transport Layer Address* IE for the transport bearers to be established for each E-DCH MAC-d flow of this E-DCH RL for which the *Transport Bearer Not Requested Indicator* IE was not included.]

[FDD – If the RADIO LINK ADDITION REQUEST message includes the *Additional E-DCH Cell Information RL Add Reg* IE, then:]

- [FDD – if the *Multicell E-DCH Transport Bearer Mode* IE for an Additional E-DCH to be Setup is set to "Separate Iur Transport Bearer Mode" the DRNS shall use this mode in the new configuration and apply separate transport bearers for the MAC-d flows.]

- [FDD if the *Multicell E-DCH Transport Bearer Mode* IE for an Additional E-DCH to be Setup is set to "UL Flow Multiplexing Mode" the DRNS shall use this mode in the new configuration and multiplex MAC-d flows on the transport bearers.]
- [FDD if Separate Iur Transport Bearer Mode is used in the new configuration, then:]
 - [FDD the DRNS shall follow the rules defined in this procedure for single carrier mode of operation for establishment of the transport bearer for a MAC-d flow and use the *Transport Bearer Not Requested Indicator* IE in the *RL Specific E-DCH Information* IE in the *RL Information* IE received for the corresponding Radio Link(s) of the Primary Uplink Frequency to determine the transport bearer configuration in the new configuration for the radio links of the Secondary Uplink Frequency.]
 - [FDD If the *Transport Layer Address* IE and *Binding ID* IE is included for an E-DCH MAC-d flow in the *Additional E-DCH MAC-d Flows Specific Information* IE in the *Additional E-DCH RL Specific Information To Setup* IE in the *Additional E-DCH FDD Setup Information* IE in the *Additional E-DCH Cell Information Setup* IE or in the *Additional E-DCH RL Specific Information To Add* IE in the *Additional E-DCH Cell Information Addition* IE, then the DRNS may use the transport layer address and the binding identifier received from the SRNC when establishing a transport bearer for the concerned E-DCH MAC-d flow. If the DRNS establishes a transport bearer for the concerned E-DCH MAC-d flow the DRNS shall, for establishment of the transport bearer, include in the RADIO LINK ADDITION RESPONSE message the *Binding ID* IE and *Transport Layer Address* IE in the *Additional E-DCH MAC-d Flow Specific Information Response* IE in the *Additional E-DCH FDD Information Response* IE in the *Additional E-DCH Cell Information Response RL Add* IE for establishment of the transport bearer.]

[TDD – The DRNC shall always include in the RADIO LINK ADDITION RESPONSE message both the *Transport Layer Address* IE and the *Binding ID* IE for the transport bearer to be established for each DSCH and USCH of the RL.]

In the case of a set of co-ordinated DCHs, the DRNC shall include in the RADIO LINK ADDITION RESPONSE message the *Binding ID* IE and the *Transport Layer Address* IE for only one of the DCHs in the set of co-ordinated DCHs [FDD – for which the *Transport Bearer Not Requested Indicator* IE was not included].

If the DRNS needs to limit the user rate in the uplink of a DCH due to congestion caused by the UL UTRAN Dynamic Resources (see subclause 9.2.1.79) when starting to utilise a new Radio Link, the DRNC shall include in the RADIO LINK ADDITION RESPONSE message the *Allowed UL Rate* IE in the *DCH Information Response* IE for this Radio Link.

If the DRNS needs to limit the user rate in the downlink of a DCH due to congestion caused by the DL UTRAN Dynamic Resources (see subclause 9.2.1.79) when starting to utilise a new Radio Link, the DRNC shall include in the RADIO LINK ADDITION RESPONSE message the *Allowed DL Rate* IE in the *DCH Information Response* IE for this Radio Link.

[FDD – Transmit Diversity:]

[FDD – The DRNS shall activate any feedback mode diversity according to the received settings.]

[FDD – If the cell in which the RL is being added is capable to provide Close loop Tx diversity, the DRNC shall indicate the Closed loop timing adjustment mode of the cell by including the *Closed Loop Timing Adjustment Mode* IE in the RADIO LINK ADDITION RESPONSE message.]

[FDD – When the *Transmit Diversity Indicator* IE and/or *Transmit Diversity Indicator* IE in the *HS-DSCH FDD Secondary Serving Information* IE in the *Additional HS Cell Information RL Addition* IE is present the DRNS shall activate/deactivate the Transmit Diversity for each new Radio Link and/or secondary serving HS-DSCH Radio Link in accordance with the *Transmit Diversity Indicator* IE and/or *Transmit Diversity Indicator* IE in the *HS-DSCH FDD Secondary Serving Information* IE using the diversity mode of the existing Radio Link(s) and/or existing secondary serving HS-DSCH Radio Link.]

DL Power Control:

[FDD – If the *Primary CPICH Ec/No* IE or the *Primary CPICH Ec/No* IE and the *Enhanced Primary CPICH Ec/No* IE measured by the UE are included for an RL in the RADIO LINK ADDITION REQUEST message, the DRNS shall use this in the calculation of the Initial DL TX Power for this RL. If the *Primary CPICH*

Ec/No IE is not present, the DRNS shall set the Initial DL TX Power based on the power relative to the Primary CPICH power used by the existing RLs.]

[TDD – If [3.84Mcps TDD and 7.68 Mcps TDD – the *DL Time Slot ISCP Info* IE] [1.28Mcps TDD – the *DL Time Slot ISCP Info LCR* IE] is included in the RADIO LINK ADDITION REQUEST message, the DRNS shall use it in the calculation of the Initial DL TX Power.]

[TDD – If the *Primary CCPCH RSCP Delta* IE is included, the DRNS shall assume that the reported value for Primary CCPCH RSCP is in the negative range as per [24], and the value is equal to the *Primary CCPCH RSCP Delta* IE. If the *Primary CCPCH RSCP Delta* IE is not included and the *Primary CCPCH RSCP* IE is included, the DRNS shall assume that the reported value is in the non-negative range as per [24], and the value is equal to the *Primary CCPCH RSCP* IE. The DRNS shall use it in the calculation of the Initial DL TX Power.]

[TDD – If the *Primary CCPCH RSCP* IE, *Primary CCPCH RSCP Delta* IE, [3.84Mcps TDD and 7.68 Mcps TDD – and the *DL Time Slot ISCP Info* IE] [1.28Mcps TDD – and the *DL Time Slot ISCP Info LCR* IE] are not present, the DRNS shall set the Initial DL TX Power based on the power relative to the Primary CCPCH power used by the existing RL.]

[FDD – The Initial DL TX Power shall be applied until UL synchronisation is achieved on the Uu interface for that RLS or Power Balancing is activated. No inner loop power control or power balancing shall be performed during this period. The DL power shall then vary according to the inner loop power control (see ref. [10] subclause 5.2.1.2) and the power control procedure (see 8.3.7).]

[TDD – The Initial DL TX Power shall be applied until UL synchronisation is achieved on the Uu interface for that RL. No inner loop power control shall be performed during this period. The DL power shall then vary according to the inner loop power control (see ref. [22] subclause 4.2.3.3).]

[3.84 Mcps TDD and 7.68 Mcps TDD – The DL TX power upper and lower limit is configured in the following way: The DRNC shall include the *Maximum DL TX Power* IE and *Minimum DL TX Power* IE in the RADIO LINK ADDITION RESPONSE message. If the maximum or minimum power needs to be different for particular DCH type CCTrCHs, the DRNC shall include the value(s) for that CCTrCH in the *CCTrCH Maximum DL TX Power* IE and *CCTrCH Minimum DL TX Power*. The DRNS shall not transmit with a higher power than indicated by the appropriate *Maximum DL TX Power* IE/CCTrCH Maximum DL TX Power IE or lower than indicated by the appropriate Minimum DL TX Power IE/CCTrCH Minimum DL TX Power IE on any DL DPCH within each CCTrCH of the RL.]

[1.28 Mcps TDD – The DL TX power upper and lower limit is configured in the following way: The DRNC shall include the *Maximum DL TX Power* IE and *Minimum DL TX Power* IE in the RADIO LINK ADDITION RESPONSE message. If the maximum or minimum power needs to be different for particular timeslots within a DCH type CCTrCH, the DRNC shall include the value(s) for that timeslot in the *Maximum DL TX Power* IE and *Minimum DL TX Power* within the *DL Timeslot Information LCR* IE. The DRNS shall not transmit with a higher power than indicated by the appropriate *Maximum DL TX Power* IE or lower than indicated by the appropriate *Minimum DL TX Power* IE on any DL DPCH within each timeslot of the RL.]

[FDD – If the *DPC Mode* IE is present in the RADIO LINK ADDITION REQUEST message, the DRNC shall apply the DPC mode indicated in the message, and be prepared that the DPC mode may be changed during the lifetime of the RL. If the *DPC Mode* IE is not present in the RADIO LINK ADDITION REQUEST message, DPC mode 0 shall be applied (see ref. [10]).]

The DRNC shall provide the configured *Maximum DL TX Power* IE and *Minimum DL TX Power* IE for every new RL to the SRNC in the RADIO LINK ADDITION RESPONSE message. The DRNS shall not transmit with a power higher than indicated by the *Maximum DL TX Power* IE or lower than indicated by the *Minimum DL TX Power* IE on any DL DPCH [FDD – or on the F-DPCH] of the RL [FDD – except, if the UE Context is configured to use DPCH in the downlink, during compressed mode, when the δP_{curr} , as described in ref.[10] subclause 5.2.1.3, shall be added to the maximum DL power for the associated compressed frame.]

[FDD – If the power balancing is active with the Power Balancing Adjustment Type of the UE Context set to "Individual" in the existing RL(s) and the RADIO LINK ADDITION REQUEST message includes the *DL Reference Power* IE, the DRNS shall activate the power balancing and use the *DL Reference Power* IE for the power balancing procedure in the new RL(s), if activation of power balancing by the RADIO LINK ADDITION REQUEST message is supported by the DRNS, according to subclause 8.3.15. In this case, the DRNC shall include the *DL Power Balancing Activation Indicator* IE in the *RL Information Response* IE in

the RADIO LINK ADDITION RESPONSE message. If the DRNS starts the DL transmission and the activation of the power balancing at the same CFN, the initial power of the power balancing, i.e. P_{init} shall be set to the power level which is calculated based on the $Primary\ CPICH\ Ec/No\ IE$ or the $Enhanced\ Primary\ CPICH\ Ec/No\ IE$ (if received), or to the power level which is calculated based on the power relative to the $Primary\ CPICH\ power\ used$ by the existing PLS.]

UL Power Control:

The DRNC shall also provide the configured UL Maximum SIR and UL Minimum SIR for every new RL to the SRNC in the RADIO LINK ADDITION RESPONSE message. These values are taken into consideration by DRNS admission control and shall be used by the SRNC as limits for the UL inner-loop power control target.

Neighbouring Cell Handling:

If there are UMTS neighbouring cell(s) to the cell in which a Radio Link was established then:

- The DRNC shall include in the RADIO LINK ADDITION RESPONSE message the Neighbouring FDD Cell Information IE and/or Neighbouring TDD Cell Information IE in the Neighbouring UMTS Cell Information IE for each neighbouring FDD cell and/or TDD cell respectively. In addition, if the information is available, the DRNC shall include in the RADIO LINK ADDITION RESPONSE message the Frame Offset IE, Primary CPICH Power IE, Cell Individual Offset IE, STTD Support Indicator IE, Closed Loop Model Support Indicator IE, Coverage Indicator IE, Antenna Co-location Indicator IE and HCS Prio IE in the Neighbouring FDD Cell Information IE, and the Frame Offset IE, Cell Individual Offset IE, DPCH Constant Value IE and the PCCPCH Power IE, Coverage Indicator IE, Antenna Co-location Indicator IE and HCS Prio IE in the Neighbouring TDD Cell Information IE or the Neighbouring TDD Cell Information IE includes the Sync Case IE set to "Case1", the DRNC shall include the Time SlotFor SCH IE in the Neighbouring TDD Cell Information IE. If the Neighbouring TDD Cell Information IE includes the Sync Case IE set to "Case2", the DRNC shall include the SCH Time Slot IE in the Neighbouring TDD Cell Information IE.
- If a UMTS neighbouring cell is not controlled by the same DRNC, the DRNC shall also include in the RADIO LINK ADDITION RESPONSE message the *CN PS Domain Identifier* IE and/or *CN CS Domain Identifier* IE which are the identifiers of the CN nodes connected to the RNC controlling the UMTS neighbouring cell.
- [FDD The DRNC shall include in the RADIO LINK ADDITION RESPONSE message the *DPC Mode Change Support Indicator* IE for each neighbour cell in the *Neighbouring FDD Cell Information* IE if this information is available.]
- The DRNC shall include the *Cell Capability Container FDD* IE, the *Cell Capability Container TDD* IE, *Cell Capability Container 7.68Mcps TDD* IE, the *Cell Capability Container TDD LCR* IE and/or the *Cell Capability Container Extension FDD* IE if the DRNC is aware that the neighbouring cell supports any functionality listed in 9.2.2.D, 9.2.3.1a, 9.2.3.1b and 9.2.2.123.
- [FDD The DRNC shall, if supported, include the *Cell List Validity Indicator* IE if the neighbouring cell is multi cell capable and/or dual band capable but the cell can not be the serving HS-DSCH in a multicell and/or dual band configuration. Hence the cell can only serve as the secondary serving HS-DSCH cell. When *Cell List Validity Indicator* IE is included the SRNC should ignore the indicated cell list(s).]
- For the UMTS neighbouring cells which are controlled by the DRNC, the DRNC shall report in the RADIO LINK ADDITION RESPONSE message the restriction state of those cells, otherwise *Restriction State Indicator* IE may be absent. The DRNC shall include the *Restriction State Indicator* IE for the neighbouring cells which are controlled by the DRNC in the *Neighbouring FDD Cell Information* IE, the *Neighbouring TDD Cell Information* IE and the *Neighbouring TDD Cell Information LCR* IE.
- If available, the DRNC shall include the *SNA Information* IE for the concerned neighbouring cells in the *Neighbouring FDD Cell Information* IE, the *Neighbouring TDD Cell Information* IE and the *Neighbouring TDD Cell Information LCR* IE.
- If MOCN or GWCN network sharing configuration is used then the DRNC shall include the broadcasted PLMN identities of concerned neighbouring cells in the *Multiple PLMN List* IE in the *Neighbouring FDD Cell Information* IE, the *Neighbouring TDD Cell Information* IE and the *Neighbouring TDD Cell Information LCR* IE.

- If available, the DRNC shall include the *Frequency Band Indicator* IE for the concerned neighbouring cells in the *Neighbouring FDD Cell Information* IE.

If there are GSM neighbouring cells to the cell(s) in which a radio link is established, the DRNC shall include the *Neighbouring GSM Cell Information* IE in the RADIO LINK ADDITION RESPONSE message for each of the GSM neighbouring cells. If available the DRNC shall include the *Cell Individual Offset* IE, and if the *Cell Individual Offset* IE alone cannot represent the value of the offset, the DRNC shall also include the *Extended GSM Cell Individual Offset* IE in the *Neighbouring GSM Cell Information IE*. If available the DRNC shall also include the *Coverage Indicator* IE, *Antenna Co-location Indicator* IE and *HCS Prio* IE in the *Neighbouring GSM Cell Information* IE. If available, the DRNC shall also include the *SNA Information* IE for the concerned neighbouring cells in the *Neighbouring GSM Cell Information* IE.

When receiving the *SNA Information* IE in the RADIO LINK ADDITION RESPONSE message, the SRNC should use it to restrict cell access based on SNA information. See also [40] for a broader description of the SNA access control.

If there are GERAN neighbouring cells to the cell(s) where a radio link is established, the DRNC shall include the *GERAN Cell Capability* IE in the *Neighbouring GSM Cell Information* IE that is included in the RADIO LINK ADDITION RESPONSE message for each of the GERAN cells.

If there are GERAN Iu-mode neighbouring cells to the cell(s) where a radio link is established, the DRNC shall include, if available, the *GERAN Classmark* IE in the *Neighbouring GSM Cell Information* IE that is included in the RADIO LINK ADDITION RESPONSE message for each of the GERAN Iu-mode neighbouring cells. Ref. [39] defines when the transmission of the *GERAN Classmark* IE will be required at the initiation of the Relocation Preparation procedure.

If there are E-UTRA neighbouring cells to the cell(s) in which a radio link is established, the DRNC shall include the *Neighbouring E-UTRA Cell Information* IE in the RADIO LINK ADDITION RESPONSE message for each of the E-UTRA neighbouring cells.

[1.28Mcps TDD – Uplink Synchronisation Parameters LCR:]

[1.28Mcps TDD – If the *Uplink Synchronisation Parameters LCR* IE is present, the DRNC shall use the indicated values of *Uplink synchronisation stepsize* IE and *Uplink synchronisation frequency* IE when evaluating the timing of the UL synchronisation.]

[1.28Mcps TDD – Shared physical channels Synchronisation Detection:]

[1.28Mcps TDD – If HS-PDSCH and E-PUCH are configured but no DPCH is configured for the UE, then the DRNS shall include the *Out-of-sync Detection Window* IE in the *HS-DSCH TDD Information Response* IE in the RADIO LINK ADDITON RESPONSE message.]

[1.28Mcps TDD – Uplink Timing Advance Control LCR:]

[1.28Mcps TDD – The DRNC shall include the *Uplink Timing Advance Control LCR* IE in the RADIO LINK ADDITION RESPONSE message.]

[1.28Mcps TDD – PowerControl GAP:]

[1.28Mcps TDD – If applied in the DRNS, the DRNC may include the *PowerControl GAP* IE in the RADIO LINK ADDITION RESPONSE message.]

[1.28Mcps TDD – E-UTRAN Inter-RAT measurement:]

[1.28Mcps TDD – If the RADIO LINK ADDITION REQUEST message includes the *Idle Interval Configuration Indicator* IE, if supported, the DRNC shall include the *Idle Interval Information* IE in the RADIO LINK ADDITION RESPONSE message.]

[1.28Mcps TDD – Inter-frequency/ Inter-RAT measurement:]

[1.28Mcps TDD – If the RADIO LINK ADDTION REQUEST message includes the *DCH Measurement Type indicator* IE, if supported, the DRNS shall include the *Measurement purpose* IE and the *Measurement occasion pattern sequence parameters* IE in the *DCH Measurement Occasion Information* IE in the RADIO LINK ADDTION RESPONSE message to configure the measurement occasion pattern(s) indicated by the *DCH Measurement Type indicator* IE.]

MBMS Handling:

If the UE Link is currently stored in the UE Context and an MBMS session for some MBMS bearer services contained in the UE Link is ongoing in some of the cells identified by the *C-ID* IEs in the RADIO LINK ADDITION REQUEST message, the DRNC shall include for each of these active MBMS bearer services in the *Active MBMS Bearer Service List* IE the *Transmission Mode* IE in the concerned *RL Information Response* IEs in the RADIO LINK ADDITION RESPONSE message.

If the UE Link is currently stored in the UE Context and an MBMS preferred frequency layer for some active MBMS bearer services contained in the UE Link is set in some of the cells identified by the *C-ID* IEs in the RADIO LINK ADDITION REQUEST message, the DRNC shall include for each of these active MBMS bearer services in the *Active MBMS Bearer Service List* IE the *Preferred Frequency Layer* IE in the concerned *RL Information Response* IEs in the RADIO LINK ADDITION RESPONSE message.

[FDD – HS-DSCH Preconfiguration for Enhanced HS Serving Cell Change]

[FDD – If the RADIO LINK ADDITION REQUEST message includes the *HS-DSCH Preconfiguration Setup* IE in the *RL Information* IE for a Radio Link not indicated by the *HS-PDSCH RL ID* IE in the *HS-DSCH Serving Cell Change Information* IE the DRNS shall, if supported, preconfigure the indicated cells for Enhanced HS Serving Cell Change according to [63]:]

- [FDD The DRNS shall preconfigure sets of HS-SCCH codes on the cells preconfigured for HS-DSCH, primary serving HS-DSCH cell, as well as on the secondary serving HS-DSCH cells. The primary serving HS-DSCH cell is designated through the *C-ID* IE part of the *RL Information* IE in the RADIO LINK ADDITION REQUEST message. The list of secondary serving HS-DSCH cells is designated by the list of *Secondary C-ID* Iesin the *HS-DSCH Preconfiguration Setup* IE part of the *RL Information* IE in the RADIO LINK ADDITION REQUEST message.]
- [FDD The number of HS-SCCH codes to preconfigure for each cell may be optionally specified:]
 - [FDD by the *Num Primary HS-SCCH Codes* IE in the *HS-DSCH Preconfiguration Setup* IE, for the primary serving HS-DSCH cell]
 - [FDD by the *Num Secondary HS-SCCH Codes* IE in *the Secondary Cells* IE in the *HS-DSCH Preconfiguration Setup* IE for each of the secondary serving HS-DSCH cells]
- [FDD If *Num Primary HS-SCCH Codes* IE or *Num Secondary HS-SCCH Codes* IE is not included in the message the number and distribution of codes on primary and any secondary cells shall be preconfigured to satisfy any limitations in [10].]
- [FDD The DRNS shall return these codes in the *Sets of HS-SCCH Codes* IE along with the corresponding per- cell *HS-DSCH-RNTI* IE in the *HS-DSCH Preconfiguration Info* IE in the *RL Information Response* IE of the RADIO LINK ADDITION RESPONSE message or in the *Successful RL Information Response* IE of the RADIO LINK ADDITION FAILURE message.]
- [FDD The DRNS shall use the first in the numbered list the primary serving HS-DSCH cell's of HS-SCCH codes in the *HS-SCCH Preconfigured Codes* IE sent to the SRNC to signal the Target Cell HS-SCCH Order defined in [18]].
- [FDD The DRNS shall include, in the *HS-DSCH Preconfiguration Info* IE in the *RL Information Response* IE in the RADIO LINK ADDITION RESPONSE message or in the *Successful RL Information Response* IE of the RADIO LINK ADDITION FAILURE message, IEs according to the rules defined for HS-DSCH Setup at Serving HS-DSCH Radio Link Change and:]
 - [FDD if *HARQ Preamble Mode* IE is included in the *HS-DSCH Preconfiguration Setup* IE the *HARQ Preamble Mode Activation Indicator* IE]
 - [FDD if *MIMO Activation Indicator* IE is included in the *HS-DSCH Preconfiguration Setup* IE the Pilot Configuration and MIMO N/M Ratio in *MIMO Information Response* IE]
 - [FDD if *HS-DSCH MAC-d PDU Size Format* IE is included in the *HS-DSCH Preconfiguration Setup* IE and set to "Flexible MAC-d PDU Size" and if Sixtyfour QAM will not be used for the cell in the preconfiguration the *HS-DSCH TB Size Table Indicator* IE for each preconfigured cell.]

- [FDD if Sixtyfour QAM Usage Allowed Indicator IE is included in the Secondary Cells IE in the HS-DSCH Preconfiguration Setup IE or in the HS-DSCH Preconfiguration Setup IE the SixtyfourQAM DL Usage Indicator IE for each preconfigured cell]
- [FDD if Continuous Packet Connectivity HS-SCCH less Information IE is included in the HS-DSCH Preconfiguration Setup IE the Continuous Packet Connectivity HS-SCCH less Information Response IE]
- [FDD if the UE with enhanced HS-SCCH support indicator IE is included in the HS-DSCH Preconfiguration Setup IE, then the DRNS shall store this information in the preconfigured configuration.]
- [FDD the SixtyfourQAM DL Support Indicator IE may be included]
- [FDD If the *UE Support Indicator Extension* IE is included in the *HS-DSCH Preconfiguration Setup* IE, then the DRNS may store this information in the preconfigured configuration.]
- [FDD If the *Power Offset For S-CPICH for MIMO Request Indicator* IE is included, the DRNC shall, if supported and MIMO pilot configuration with Primary and Secondary CPICH is set up with a non-zero power offset on the cell where HS-DSCH is preconfigured, include the *Power Offset For S-CPICH for MIMO* IE in the *HS-DSCH Preconfiguration Info* IE in the RADIO LINK ADDITION RESPONSE message. If zero power offset the DRNC may include the *Power Offset For S-CPICH for MIMO* IE.]

[FDD – The DRNS shall include in the *HS-DSCH Preconfiguration Info* IE in the *RL Information Response* IE in the RADIO LINK ADDITION RESPONSE message or in the *Successful RL Information Response* IE of the RADIO LINK ADDITION FAILURE message the *E-DCH FDD DL Control Channel Information* containing the preconfigured configuration of the E-DCH serving cell according to the rules defined for Serving E-DCH Radio Link Change as follows:]

- [FDD The DRNS shall allocate for the preconfigured configuration a primary E-RNTI identifier or a
 secondary E-RNTI identifier or both for the new Serving E-DCH Radio Link and include these E-RNTI
 identifiers along with the channelisation code of the corresponding E-AGCH in the E-DCH FDD DL
 Control Channel Information IE.]
- [FDD The DRNS may preconfigure the Serving Grant Value IE and Primary/Secondary Grant Selector IE for the initial grant for the serving E-DCH RL and include these values in the E-DCH FDD DL Control Channel Information IE.]

[FDD – If the *HS-DSCH Preconfiguration Setup* IE includes the *E-DCH Indicator* IE for a secondary cell, the DRNS shall include in the *Additional E-DCH Preconfiguration Information* IE in the *HS-DSCH Preconfiguration Info* IE in the *RL Information Response* IE in the RADIO LINK ADDITION RESPONSE message or in the *Successful RL Information Response* IE of the RADIO LINK ADDITION FAILURE message the *E-DCH FDD DL Control Channel Information* IE containing the preconfigured configuration of the Additional E-DCH serving cell, corresponding to the cell indicated with the *E-DCH Indicator* IE, according to the rules defined for Serving Additional E-DCH Radio Link Change as follows:]

- [FDD The DRNS shall allocate for the preconfigured configuration a primary E-RNTI identifier or a secondary E-RNTI identifier or both for the new Serving Additional E-DCH Radio Link and include these E-RNTI identifiers along with the channelisation code of the corresponding *E-AGCH in the E-DCH FDD DL Control Channel Information* IE.]
- [FDD The DRNS may preconfigure the *Serving Grant Value* IE and *Primary/Secondary Grant Selector* IE for the initial grant for the serving Additional E-DCH RL and include these values in the *E-DCH FDD DL Control Channel Information* IE.]

[FDD – If the RADIO LINK ADDITION REQUEST message includes the *Non-Serving RL Preconfiguration Setup* IE in the *RL Information* IE and:]

- [FDD – if the choice of *new Serving RL* is "New Serving RL in the DRNS", the DRNC may include the *New non-serving RL E-DCH FDD DL Control Channel Information A* IE and/or *New non-serving RL E-DCH FDD DL Control Channel Information B* IE in the *Non-Serving RL Preconfiguration Info* IE for the RL in the RADIO LINK ADDITION RESPONSE message.]

- [FDD if the choice of *new Serving RL* is "New Serving RL Not in the DRNS", the DRNC may include the *New non-serving RL E-DCH FDD DL Control Channel Information C* IE in the *Non-Serving RL Preconfiguration Info* IE for the RL in the RADIO LINK ADDITION RESPONSE message.]
- [FDD if the choice of *new Serving RL* is "New Serving RL in the DRNS or New Serving RL Not in the DRNS", the DRNC may include the *New non-serving RL E-DCH FDD DL Control Channel Information A* IE, the *New non-serving E-DCH FDD DL Control Channel Information B* IE and/or the *New non-serving E-DCH FDD DL Control Channel Information C* for the RL in the *Non-Serving RL Preconfiguration Info* IE in the RADIO LINK ADDITION RESPONSE message.]
- [FDD if the Additional E-DCH Non-Serving RL Preconfiguration Setup IE is included, the DRNC may include the New non-serving RL E-DCH FDD DL Control Channel Information A IE, the New non-serving RL E-DCH FDD DL Control Channel Information B IE and/or the New non-serving RL E-DCH FDD DL Control Channel Information C IE according to the choice of new Serving RL in Additional E-DCH New non-serving RL E-DCH FDD DL Control Channel Information IE for the additional non serving E-DCH RL in the Non-Serving RL Preconfiguration Info IE in the RADIO LINK ADDITION RESPONSE message.]

General:

If the RADIO LINK ADDITION REQUEST message includes the *RL Specific DCH Information* IE, the DRNC may use the transport layer address and the binding identifier received from the SRNC when establishing a transport bearer for the DCH or the set of co-ordinated DCHs [FDD – for which the *Transport Bearer Not Requested Indicator* IE was not included].

[FDD – If the RADIO LINK ADDITION REQUEST message includes the *Transport Bearer Not Requested Indicator* IE set to "Transport Bearer shall not be Established" for a DCH, then the DRNC shall not establish a transport bearer for the concerned DCH and shall include the *Transport Bearer Not Setup Indicator* IE for the corresponding DCH in the RADIO LINK ADDITION RESPONSE message.]

[FDD – If the RADIO LINK ADDITION REQUEST message includes the *Transport Bearer Not Requested Indicator* IE set to "Transport Bearer may not be Established" for a DCH and:]

- [FDD if the DRNC establishes a transport bearer for the concerned DCH, the DRNC shall include in the RADIO LINK ADDITION RESPONSE message the *Binding ID* IE and *Transport Layer Address* IE for establishment of a transport bearer for the DCH being established.]
- [FDD if the DRNC does not establish a transport bearer for the concerned DCH, the DRNC shall
 include the *Transport Bearer Not Setup Indicator* IE for the corresponding DCH in the RADIO LINK
 ADDITION RESPONSE message.]

Depending on local configuration in the DRNS, the DRNC may include in the RADIO LINK ADDITION RESPONSE message the *UTRAN Access Point Position* IE and the geographical co-ordinates of the cell, represented either by the *Cell GAI* IE or by the *Cell GA Additional Shapes* IE. If the DRNC includes the *Cell GA Additional Shapes* IE in the RADIO LINK ADDITION RESPONSE message, it shall also include the *Cell GAI* IE.

For each Radio Link established in a cell in which at least one URA Identity is being broadcast, the DRNC shall include in the RADIO LINK ADDITION RESPONSE message a URA Information for this cell including the *URA ID* IE, the *Multiple URAs Indicator* IE indicating whether or not multiple URA Identities are being broadcast in the cell, and the *RNC-ID* IEs of all other RNCs that have at least one cell within the URA identified by the *URA ID* IE.

[3.84Mcps TDD – The DRNC shall include the *Secondary CCPCH Info TDD* IE in the RADIO LINK ADDITION RESPONSE message if at least one *DSCH Information Response* IE or *USCH Information Response* IE is included in the message and at least one DCH is configured for the radio link. The DRNC shall also include the *Secondary CCPCH Info TDD* IE in the RADIO LINK ADDITION RESPONSE message if at least one *DSCH Information Response* IE or *USCH Information Response* IE is included in the message and the SHCCH messages for this radio link will be transmitted over a different secondary CCPCH than selected by the UE from system information.]

[1.28 Mcps TDD – The DRNC shall include the *Secondary CCPCH Info TDD LCR* IE in the RADIO LINK ADDITION RESPONSE message if at least one *DSCH Information Response LCR* IE or *USCH Information Response LCR* IE is included in the message and at least one DCH is configured for the radio link. The DRNC shall also include the *Secondary CCPCH Info TDD LCR* IE in the RADIO LINK ADDITION

RESPONSE message if at least one *DSCH Information Response LCR* IE or *USCH Information Response LCR* IE is included in the message and the SHCCH messages for this radio link will be transmitted over a different secondary CCPCH than selected by the UE from system information.]

[7.68 Mcps TDD – The DRNC shall include the Secondary CCPCH Info 7.68 Mcps TDD IE in the RADIO LINK ADDITION RESPONSE message if at least one DSCH Information Response 7.68 Mcps IE or USCH Information Response 7.68 Mcps IE is included in the message and at least one DCH is configured for the radio link. The DRNC shall also include the Secondary CCPCH Info 7.68 Mcps TDD IE in the RADIO LINK ADDITION RESPONSE message if at least one DSCH Information Response 7.68 Mcps IE or USCH Information Response 7.68 Mcps IE is included in the message and the SHCCH messages for this radio link will be transmitted over a different secondary CCPCH than selected by the UE from system information.]

If the *Permanent NAS UE Identity* IE is present in the RADIO LINK ADDITION REQUEST message, the DRNS shall store the information for the considered UE Context for the lifetime of the UE Context.

If the RADIO LINK ADDITION REQUEST message includes a *C-ID* IE corresponding to a cell reserved for operator use and the Permanent NAS UE Identity is available in the DRNC for the considered UE Context, the DRNC shall use this information to determine whether it can add the Radio Link on this cell or not.

If the HCS priority information is available in the DRNS, it shall include the *HCS Prio* IE for each of the established RLs in the RADIO LINK ADDITION RESPONSE message.

The DRNS shall start receiving on the new RL(s) after the RLs are successfully established.

[FDD – If the RADIO LINK ADDITION REQUEST message includes the *Initial DL DPCH Timing Adjustment Allowed* IE, then the DRNS may perform an initial DL DPCH Timing Adjustment (i.e. perform a timing advance or a timing delay with respect to the SFN timing) on a Radio Link. In this case, the DRNS shall include, for the concerned Radio Link(s), the *Initial DL DPCH Timing Adjustment* IE in the *Radio Link Information Response* IE in the RADIO LINK ADDITION RESPONSE message.]

[FDD – If the RADIO LINK ADDITION REQUEST message includes the *Synchronisation Indicator* IE, set to "Timing Maintained Synchronisation", the DRNS shall use synchronisation procedure B according to subclause 4.3.2.4 in [10]. The DRNS shall select the TPC pattern as if "first RLS indicator" is set to "first RLS" according to subclause 5.1.2.2.1.2 in [10].]

[FDD – If the UE Context is configured for F-DPCH Slot Format operation, then the DRNS shall include the *F-DPCH Slot Format* IE in the RADIO LINK ADDITION RESPONSE message.]

[FDD - Radio Link Set Handling:]

[FDD – For each RL not having a common generation of the TPC commands in the DL with another RL, the DRNS shall assign to the RL a unique value for the *RL Set ID* IE which uniquely identifies the RL as an RL Set within the UE Context. In case of E-DCH, the generation of E-HICH information for RLs in different RL Sets shall not be common.]

[FDD – For all RLs having a common generation of the TPC commands in the DL with another new or existing RL, the DRNS shall assign to each RL the same value for the *RL Set ID* IE which uniquely identifies these RLs as members of the same RL Set within the UE Context. In case of E-DCH, the generation of E-HICH related information for all RLs in a RL Set shall be common.]

[FDD – After addition of the new RL(s), the UL out-of-sync algorithm defined in ref. [10] shall, for each of the previously existing and newly established RL Set(s), use the maximum value of the parameters N_OUTSYNC_IND and T_RLFAILURE that are configured in the cells supporting the radio links of the RL Set. The UL in-sync algorithm defined in [10] shall, for each of the established RL Set(s), use the minimum value of the parameters N_INSYNC_IND that are configured in the cells supporting the radio links of the RL Set.]

[FDD – For each E-DCH RL which has or can have a common generation of E-RGCH information with another RL (current or future) when the DRNS would contain the E-DCH serving RL, the DRNS shall include the *E-DCH RL Set ID* IE in the RADIO LINK ADDITION RESPONSE message. The value of the *E-DCH RL Set ID* IE shall allow the SRNC to identify the E-DCH RLs that have or can have a common generation of E-RGCH information.]

[FDD – Serving HS-DSCH Radio Link Change:]

[FDD – If the RADIO LINK ADDITION REQUEST message includes the *HS-DSCH Serving Cell Change Information* IE, then the *HS-PDSCH RL ID* IE indicates the new Serving HS-DSCH Radio Link:]

- [FDD In the new configuration the DRNS shall allocate the HS-PDSCH resources for the new Serving HS-PDSCH Radio Link.]
- [FDD The DRNS may include the *HARQ Memory Partitioning* IE in the *HS-DSCH FDD Information* Response IE in the RADIO LINK ADDITION RESPONSE message. The *HARQ Memory Partitioning* IE may contain the *HARQ Memory Partitioning Information Extension For MIMO* IE.]
- [FDD If fields are to be included in the User Plane by the SRNC to handle TNL Congestion Control for HSDPA in the DRNS, then the DRNC shall include the *User Plane Congestion Fields Inclusion* IE in the *HS-DSCH Information Response* IE.]
- [FDD The DRNC shall allocate a new HS-DSCH-RNTI to the UE Context and include the *HS-DSCH-RNTI* IE in the RADIO LINK ADDITION RESPONSE message.]
- [FDD If a reset of the MAC-hs is not required the DRNS shall include the *MAC-hs Reset Indicator* IE in the RADIO LINK ADDITION RESPONSE message.]
- [FDD The DRNC shall include the *Measurement Power Offset* IE in the *HS-DSCH Information Response* IE in the RADIO LINK ADDITION RESPONSE message.]
- [FDD The DRNS shall allocate HS-SCCH codes corresponding to the HS-DSCH and include the *HS-SCCH Specific Information Response* IE in the *HS-DSCH FDD Information Response* IE in the RADIO LINK ADDITION RESPONSE message.]
- [FDD The DRNC shall include the *HS-PDSCH And HS-SCCH Scrambling Code* IE in the *HS-DSCH FDD Information Response* IE in the RADIO LINK ADDITION RESPONSE message.]
- If the *TNL QoS* IE is included for a MAC-d flow and if ALCAP is not used, the *TNL QoS* IE may be used by the DRNS to determine the transport bearer characteristics to apply in the uplink between the DRNS and the SRNC for the related MAC-d flow.
- [FDD If the *HS-DSCH Serving Cell Change Information* IE includes the *Continuous Packet Connectivity HS-SCCH less Information* IE, then:]
 - [FDD The DRNS shall configure the Serving HS-DSCH Radio Link indicated by the *HS-PDSCH RL ID* IE for Continuous Packet Connectivity HS-SCCH less operation according to [10].]
 - [FDD The DRNS shall allocate the HS-PDSCH codes needed for HS-SCCH less operation and include the *Continuous Packet Connectivity HS-SCCH less Information Response* IE in the RADIO LINK ADDITION RESPONSE message.]
 - [FDD If at least one of *HS-PDSCH Second Code Support* IE is set to "True", then the DRNC shall include *HS-PDSCH Second Code Index* IE in the RADIO LINK ADDITION RESPONSE message.]
- [FDD If the *HS-DSCH Serving Cell Change Information* IE includes the *Continuous Packet Connectivity DTX-DRX Information* IE, then:]
 - [FDD The DRNS shall configure the concerned UE Context for Continuous Packet Connectivity DTX operation according to [10].]
 - [FDD If *DRX Information* IE is included in the *Continuous Packet Connectivity DTX-DRX Information* IE, then the DRNS shall configure the concerned UE Context for Continuous Packet Connectivity DRX operation according to [10].]
- [FDD If the UE Context is configured with Sixtyfour QAM allowed for the serving HS-DSCH Radio Link and not used in the current configuration and then if the DRNS decides to use 64 QAM in the new configuration, then it shall include the SixtyfourQAM DL Usage Indicator IE in the HS-DSCH FDD Information Response IE in the RADIO LINK ADDITION RESPONSE message.]
- [FDD If MAC-ehs is applied in the new configuration, and if Sixtyfour QAM will not be used, the DRNS shall include the *HS-DSCH TB Size Table Indicator* IE in the *HS-DSCH FDD Information Response* IE in the *HS-DSCH Serving Cell Change Information Response* IE in the RADIO LINK ADDITION RESPONSE message if it decides to use the octet aligned table defined in [41] for HS-DSCH Transport Block Size signalling.]

[FDD - HS-DSCH Setup on a New Radio Link at Serving HS-DSCH Radio Link Change:]

[FDD – If the *HS-DSCH Information* IE is present in the *HS-DSCH Serving Cell Change Information* IE, then:]

- [FDD The DRNS shall setup the requested HS-PDSCH resources on the Serving HS-DSCH Radio Link indicated by the HS-PDSCH RL ID IE.]
- [FDD the *HS-DSCH Information* IE defines the new HS-DSCH configuration in the DRNS to be used on the new HS-DSCH Radio Link.]
- [FDD The DRNC shall include the *HARQ Memory Partitioning* IE in the *HS-DSCH FDD Information Response* IE in the RADIO LINK ADDITION RESPONSE message. The *HARQ Memory Partitioning* IE shall either contain the *HARQ Memory Partitioning Information Extension For MIMO* IE or the *Number of Processes* IE set to a value higher than "8", if the *MIMO Activation Indicator* IE is included in the *HS-DSCH Information* IE.]
- [FDD The DRNS may use the *Traffic Class* IE for a specific HS-DSCH MAC-d flow to determine the transport bearer characteristics to apply between DRNC and Node B. If *TrCH Source Statistics Descriptor* IE is present with the value "RRC" in the *HS-DSCH MAC-d Flows Information* IE, then the DRNC should ignore the *Traffic Class* IE. If the *TNL QoS* IE is included for a MAC-d flow and if ALCAP is not used, the *TNL QoS* IE may be used by the DRNS to determine the transport bearer characteristics to apply in the uplink between the DRNS and the SRNC for the related MAC-d flow.]
- [FDD If the RADIO LINK ADDITION REQUEST message includes the *MAC-hs Guaranteed Bit Rate* IE for a Priority Queue in the *HS-DSCH MAC-d Flows Information* IE in the *HS-DSCH Information* IE, then the DRNS shall use this information to optimise MAC-hs scheduling decisions for the related HSDPA Priority Queue.]
- [FDD If the RADIO LINK ADDITION REQUEST message includes the *Discard Timer* IE for a Priority Queue in the *HS-DSCH MAC-d Flows Information* IE in the *HS-DSCH Information* IE, then the DRNS shall use this information to discard out-of-date MAC-hs SDUs from the related HSDPA Priority Queue.]
- [FDD If the RADIO LINK ADDITION REQUEST message includes the *Maximum MAC-d PDU Size Extended* IE for a Priority Queue in the *HS-DSCH MAC-d Flows Information* IE in the *HS-DSCH Information* IE, then the DRNS shall ignore the *SID* IE and *MAC-d PDU Size* IE in the *MAC-d PDU Size Index* IE and use *Maximum MAC-d PDU Size Extended* IE to optimise capacity allocation for the related HSDPA Priority Queue.]
- [FDD The DRNC shall include the *HS-DSCH Initial Capacity Allocation* IE in the *HS-DSCH FDD Information Response* IE in the RADIO LINK ADDITION RESPONSE message for every HS-DSCH MAC-d flow being established, if the DRNS allows the SRNC to start transmission of MAC-d PDUs before the DRNS has allocated capacity on user plane as described in [32]. If RADIO LINK ADDITION REQUEST message includes *HS-DSCH MAC-d PDU Size Format* IE in the *HS-DSCH Information* IE set to "Flexible MAC-d PDU Size", then DRNC shall only set in the *HS-DSCH Initial Capacity Allocation* IE the values for the peer of *Scheduling Priority Indicator* IE and *Maximum MAC-d PDU Size Extended* IE to the values of the corresponding peer I in RADIO LINK ADDITION REQUEST in the *HS-DSCH MAC-d Flows Information* IE in the *HS-DSCH Information* IE for a Priority Queue including *Scheduling Priority Indicator* IE and *Maximum MAC-d PDU Size Extended* IE.]
- [FDD If the RADIO LINK ADDITION REQUEST message includes the *HS-SCCH Power Offset* IE in the *HS-DSCH Information* IE, then the DRNS may use this value to determine the HS-SCCH power. The HS-SCCH Power Offset should be applied for any HS-SCCH transmission to this UE.]
- [FDD If the RADIO LINK ADDITION REQUEST message includes the HARQ Preamble Mode IE in the HS-DSCH Information IE, then the DRNS shall use the indicated HARQ Preamble Mode as described in [10], if HS-DPCCH ACK/NACK preamble and postamble is supported. Then, in this case, if the mode 1 is applied, the DRNC shall include the HARQ Preamble Mode Activation Indicator IE in the HS-DSCH Information Response IE in the RADIO LINK ADDITION RESPONSE message. If the HARQ Preamble Mode IE is not included or if the mode 0 is applied, then the DRNC shall not include the HARQ Preamble Mode Activation Indicator IE in the HS-DSCH Information Response IE in the RADIO LINK ADDITION RESPONSE message.]

- [FDD If the RADIO LINK ADDITION REQUEST message includes the *HS-DSCH MAC-d PDU Size Format* IE in the *HS-DSCH Information* IE, then the DRNS shall use the indicated format in user plane frame structure for HS-DSCH channels [32] and MAC-hs [41].]
- [FDD If the MIMO Activation Indicator IE is included in the HS-DSCH FDD Information IE, then]
 - [FDD The DRNS shall activate the MIMO mode for the HS-DSCH Radio Link.]
 - [FDD The DRNS shall decide the pilot configuration and the UE reporting configuration (N/M ratio) according to [10] for MIMO and include the *MIMO Information Response* IE in the *HS-DSCH FDD Information Response* IE in the RADIO LINK ADDITION RESPONSE message.]
 - [FDD If the *Power Offset For S-CPICH for MIMO Request Indicator* IE is included, the DRNC shall, if supported and MIMO pilot configuration with Primary and Secondary CPICH is set up with a non-zero power offset on the cell where the Serving HS-DSCH Radio Link is established, include the *Power Offset For S-CPICH for MIMO* IE in the *HS-DSCH FDD Information Response* IE. If zero power offset the DRNC may include the *Power Offset For S-CPICH for MIMO* IE.]
- [FDD If the Sixtyfour QAM Usage Allowed Indicator IE is included in the HS-DSCH FDD Information IE, then the DRNS may if the value is set to "allowed" use 64 QAM for the HS-DSCH Radio Link, and the DRNS shall include the SixtyfourQAM DL Usage Indicator IE in the HS-DSCH FDD Information Response IE in the RADIO LINK ADDITION RESPONSE message.]
- [FDD If the *Sixtyfour QAM Usage Allowed Indicator* IE is included in the *HS-DSCH FDD Information* IE with value set to "not allowed", then the DRNS shall not use 64 QAM for the HS-DSCH Radio Link.]
- [FDD If the RADIO LINK ADDITION REQUEST message includes the *HS-DSCH MAC-d PDU Size Format* IE set to "Flexible MAC-d PDU Size" and if Sixtyfour QAM will not be used, the DRNS shall include the *HS-DSCH TB Size Table Indicator* IE in the *HS-DSCH FDD Information Response* IE in the *HS-DSCH Serving Cell Change Information Response* IE in the RADIO LINK ADDITION RESPONSE message if it decides to use the octet aligned table defined in [41] for HS-DSCH Transport Block Size signalling.]
- [FDD If the *UE with enhanced HS-SCCH support indicator* IE is included in the *HS-DSCH FDD Information* IE, then the DRNS may use:]
 - [FDD a different HS-SCCH in consecutive TTIs for this UE]
 - [FDD HS-SCCH orders for the case of HS-SCCH-less operation to this UE]
- [FDD If the *UE Support Indicator Extension* IE is included in the *HS-DSCH FDD Information* IE the DRNS may use the supported HSDPA functions for this UE.]
- [FDD If the RADIO LINK ADDITION REQUEST message includes *DL RLC PDU Size Format* IE for a Priority Queue in the *HS-DSCH MAC-d Flows Information* IE in the *HS-DSCH Information* IE, the *DL RLC PDU Size Format* IE may be used by the DRNS to determine the allocated capacity on user plane as described in [32].]
- [FDD If the RADIO LINK ADDITION REQUEST message includes the *UE Aggregate Maximum Bit Rate Enforcement Indicator* IE in the *Priority Queue Information* IE in the *HS-DSCH MAC-d Flows Information* IE in the *HS-DSCH Information* IE, then the DRNS shall, if supported, consider the data of the HSDPA Priority Queue for UE Aggregate Maximum Bit Rate Enforcement.]
- [FDD If the *Single Stream MIMO Activation Indicator* IE is included in the *HS-DSCH FDD Information* IE in the *HS-DSCH Serving Cell Change Information* IE, then the DRNS shall activate the Single Stream MIMO for the HS-DSCH Radio Link.]
- [FDD The DRNC may include the *Transport Layer Address* IE and the *Binding ID* IE for HS-DSCH MAC-d flow in the *HS-DSCH FDD Information Response* IE in the RADIO LINK ADDITION RESPONSE message.]
- [FDD If the *Serving Cell Change CFN* IE is included in the RADIO LINK ADDITION REQUEST message, then the DRNS shall activate the resources that are allocated for the new serving HS-DSCH Radio Link at the next coming CFN with a value equal to the value requested by the SRNC, or earlier. In this case, in the new configuration the DRNS shall, if applicable, de-allocate the HS-PDSCH resources of the old Serving HS-

PDSCH Radio Link. The DRNS shall deactivate those resources at the next coming CFN with a value equal to the value requested by the SRNC.]

- [FDD If the *Serving Cell Change CFN* IE is not included then the DRNS shall activate immediately the resources that are allocated for the new serving HS-PDSCH Radio Link, and shall keep active the resources that are allocated for the previous serving HS-PDSCH Radio Link.]
- [FDD If the requested Serving HS-DSCH Radio Link Change was successful or unsucessful, the DRNS shall indicate this in the *HS-DSCH Serving Cell Change Information Response* IE in the RADIO LINK ADDITION RESPONSE message.]

[FDD – Secondary Serving HS-DSCH Radio Link Change:]

[FDD – If the RADIO LINK ADDITION REQUEST message includes the *Additional HS Cell Information RL Addition* IE, then the *HS-PDSCH RL ID* IE indicates the new Serving HS-DSCH Radio Link:]

- [FDD In the new configuration the DRNS shall allocate the HS-PDSCH resources for the new secondary serving HS-PDSCH Radio Link. Non cell specific secondary serving Radio Link and non cell specific secondary serving HS-DSCH parameters take the same values as for the serving HS-DSCH cell.]
- [FDD The DRNC shall allocate a new HS-DSCH-RNTI to the UE Context and include the *HS-DSCH-RNTI* IE in the *HS-DSCH Secondary Serving Cell Change Information Response* IE in the *Additional HS Cell Change Information Response* IE in the RADIO LINK ADDITION RESPONSE message.]
- [FDD The DRNC shall include the *Measurement Power Offset* IE in the *HS-DSCH FDD Secondary Serving Information Response* IE in the *Additional HS Cell Change Information Response* IE in the RADIO LINK ADDITION RESPONSE message.]
- [FDD The DRNS shall allocate HS-SCCH codes corresponding to the secondary serving HS-DSCH and include the *HS-SCCH Specific Secondary Serving Information Response* IE in the *HS-DSCH FDD Secondary Serving Information Response* IE in the *HS-DSCH Secondary Serving Cell Change Information Response* IE in the *Additional HS Cell Change Information Response* IE in the RADIO LINK ADDITION RESPONSE message.]
- [FDD The DRNC shall include the *HS-PDSCH And HS-SCCH Scrambling Code* IE in the *HS-DSCH FDD Secondary Serving Information Response* IE in the *HS-DSCH Secondary Serving Cell Change Information Response* IE in the *Additional HS Cell Change Information Response* IE in the RADIO LINK ADDITION RESPONSE message.]
- [FDD If the UE Context is configured with Sixtyfour QAM allowed for the secondary serving HS-DSCH Radio Link and not used in the current configuration and then if the DRNS decides to use 64 QAM in the new secondary serving HS-DSCH Radio Link, then it shall include the SixtyfourQAM DL Usage Indicator IE in the HS-DSCH FDD Secondary Serving Information Response IE in the Additional HS Cell Information Response IE in the RADIO LINK ADDITION RESPONSE message.]
- [FDD If, in the new configuration, the UE context is configured not to use Sixtyfour QAM for the secondary serving HS-DSCH, the DRNS shall include the *HS-DSCH TB Size Table Indicator* IE in the *HS-DSCH FDD Secondary Serving Information Response* IE in the *Additional HS Cell Change Information Response* IE in the RADIO LINK ADDITION RESPONSE message if it decides to use the octet aligned table defined in [41] for the secondary serving HS-DSCH Transport Block Size signalling.]

[FDD – Secondary Serving HS-DSCH Setup on a New Radio Link at Serving HS-DSCH Radio Link Change:]

- [FDD The DRNS shall setup the requested HS-PDSCH resources on the Secondary Serving HS-DSCH Radio Link indicated by the *HS-PDSCH RL ID* IE.]
- [FDD The *HS-DSCH FDD Secondary Serving Information* IE defines the new secondary serving HS-DSCH configuration in the DRNS to be used on the new secondary serving HS-DSCH Radio Link. Non cell specific secondary serving Radio Link and non cell specific secondary serving HS-DSCH parameters take the same values as for the serving HS-DSCH cell.]
- [FDD If the RADIO LINK ADDITION REQUEST message includes the HS-SCCH Power Offset IE in the HS-DSCH FDD Secondary Serving Information IE in the Additional HS Cell Information RL Addition

IE, then the DRNS may use this value to determine the HS-SCCH power. The HS-SCCH Power Offset should be applied for any secondary serving HS-SCCH transmission to this UE.]

- [FDD If the MIMO Activation Indicator IE is included in the HS-DSCH FDD Secondary Serving Information IE, then the DRNS shall activate the MIMO mode for the secondary serving HS-DSCH Radio Link and the Node B shall decide the pilot configuration and the UE reporting configuration (N/M ratio) according to [10] for MIMO and include the MIMO Information Response IE in the HS-DSCH FDD Secondary Serving Information Response IE in the HS-DSCH Secondary Serving Cell Change Information Response IE in the Additional HS Cell Change Information Response IE in the RADIO LINK ADDITION RESPONSE message.]
- [FDD If the Single Stream MIMO Activation Indicator IE is included in the HS-DSCH FDD Secondary Serving Information IE, then the DRNS shall activate the Single Stream MIMO mode for the secondary serving HS-DSCH Radio Link.]
- [FDD If the Sixtyfour QAM Usage Allowed Indicator IE is included in the HS-DSCH FDD Secondary Serving Information IE, then the DRNS may if the value is set to "allowed" use 64 QAM for the secondary serving HS-DSCH Radio Link, and the DRNS shall include the SixtyfourQAM DL Usage Indicator IE in the HS-DSCH FDD Secondary Serving Information Response IE in the HS-DSCH Secondary Serving Cell Change Information Response IE in the Additional HS Cell Change Information Response IE in the RADIO LINK ADDITION RESPONSE message.]
- [FDD If the Sixtyfour QAM Usage Allowed Indicator IE is included in the HS-DSCH FDD Secondary Serving Information IE with value set to "not allowed", then the DRNS shall not use 64 QAM for the secondary serving HS-DSCH Radio Link.]
- [FDD If Sixtyfour QAM will not be used for the secondary serving cell, the DRNS shall include the HS-DSCH TB Size Table Indicator IE in the HS-DSCH FDD Secondary Serving Information Response IE in the HS-DSCH Secondary Serving Cell Change Information Response IE in the Additional HS Cell Change Information Response IE in the RADIO LINK ADDITION RESPONSE message if it decides to use the octet aligned table defined in [41] for secondary serving HS-DSCH Transport Block Size signalling.]
- [FDD If the *Diversity Mode* IE is included in the *HS-DSCH FDD Secondary Serving Information* IE in the *Additional HS Cell Information RL Addition* IE in the RADIO LINK ADDITION REQUEST message the DRNS shall apply cell specific transmit diversity configuration and if the *Diversity Mode* IE is not set to "None" the DRNS shall activate/deactivate the Transmit Diversity for the secondary serving HS-DSCH Radio Link in accordance with the *Transmit Diversity Indicator* IE in the *HS-DSCH FDD Secondary Serving Information* IE.]
- [FDD If the Serving Cell Change CFN IE is included in the RADIO LINK ADDITION REQUEST message, then the DRNS shall activate the resources that are allocated for the new secondary serving HS-DSCH Radio Link at the next coming CFN with a value equal to the value requested by the SRNC, or earlier. In this case, in the new configuration the DRNS shall, if applicable, de-allocate the HS-PDSCH resources of the old secondary serving HS-PDSCH Radio Link. The DRNS shall deactivate those resources at the next coming CFN with a value equal to the value requested by the SRNC.]
- [FDD If the *Serving Cell Change CFN* IE is not included then the DRNS shall activate immediately the resources that are allocated for the new secondary serving HS-PDSCH Radio Link, and shall keep active the resources that are allocated for the previous secondary serving HS-PDSCH Radio Link.]
- [FDD If the requested secondary serving HS-DSCH Radio Link Change was successful or unsuccessful, the DRNS shall indicate this in the *HS-DSCH Secondary Serving Cell Change Information Response* IE in the *Additional HS Cell Change Information Response* IE in the RADIO LINK ADDITION RESPONSE message.]

[FDD - Additional Serving E-DCH Radio Link Change:]

[FDD – If the RADIO LINK ADDITION REQUEST message includes the *Additional E-DCH Cell Information Addition* IE in the *Additional E-DCH Cell Information RL Add Req* IE and the *HS-PDSCH RL ID* IE in the *Additional HS Cell Information RL Addition* IE, the *HS-PDSCH RL ID* IE indicates the new Additional Serving E-DCH Radio Link:]

- [FDD In the new configuration the DRNS shall allocate the E-DCH resources for the new additional serving E-DCH Radio Link on the secondary UL frequency. Non cell specific E-DCH parameters shall take the same values as for the corresponding cell of the Primary uplink frequency.]
- [FDD If the old Additional Serving E-DCH RL is within this DRNS, the DRNS shall de-allocate the E-AGCH resources of the old Additional Serving E-DCH Radio Link at the activation of the new configuration.]
- [FDD The DRNS shall allocate a primary E-RNTI identifier or a secondary E-RNTI identifier or both for the new Additional Serving E-DCH Radio Link and include these E-RNTI identifiers along with the channelisation code of the corresponding E-AGCH in the *E-DCH FDD DL Control Channel Information* IE in the *Additional E-DCH Serving Cell Change Information Response* IE in the RADIO LINK ADDITION RESPONSE message.]
- [FDD The DRNS may include in the *E-DCH FDD DL Control Channel Information* IE in the *Additional E-DCH Serving Cell Change Information Response* IE in the RADIO LINK ADDITION RESPONSE message the *Serving Grant Value* IE and *Primary/Secondary Grant Selector* IE for the initial grant for the additional serving E-DCH RL and may include the *Default Serving Grant in DTX Cycle 2* IE]
- [FDD If the E-DCH HARQ process allocation for 2ms TTI for scheduled transmission shall be changed, the DRNS shall allocate resources according to the new/changed configuration and include the new/changed configuration in the *HARQ Process Allocation For 2ms Scheduled Transmission Grant* IE in the *Additional E-DCH FDD Information Response* IE in the RADIO LINK ADDITION RESPONSE message.]
- [FDD The DRNS may include the *E-RGCH/E-HICH Channelisation Code* IE and/or the *E-HICH Signature Sequence* IE and/or the *E-RGCH Signature Sequence* IE or may alternatively include the *E-RGCH Release Indicator* IE in the *E-DCH FDD DL Control Channel Information* IE in the *Additional E-DCH Serving Cell Change Information Response* IE in the RADIO LINK ADDITION RESPONSE message for any of the other E-DCH Radio Links in the DRNS Communication Context that have not been included in the *E-DCH FDD DL Control Channel Information* IE in the *Additional E-DCH FDD Information Response* IE.]
- [FDD If the Serving Cell Change CFN IE is included in the RADIO LINK ADDITION REQUEST message, then the DRNS shall activate the resources that are allocated for the new additional serving E-DCH Radio Link at the next coming CFN with a value equal to the value requested by the SRNC, or earlier. In this case, in the new configuration the DRNS shall, if applicable, de-allocate the E-AGCH resources of the old Additional Serving E-DCH Radio Link. The DRNS shall deactivate those resources at the next coming CFN with a value equal to the value requested by the SRNC.]
- [FDD- If the *Serving Cell Change CFN* IE is not included then the DRNS shall activate immediately the resources that are allocated for the new additional serving E-DCH Radio Link, and shall keep active the resources that are allocated for the previous additional serving E-DCH Radio Link.]
- [FDD If the addition of the requested Additional Serving E-DCH Radio Link was successful but the Additional Serving E-DCH Radio Link change was unsuccessful, the DRNS shall indicate this in the *Additional E-DCH Serving Cell Change Information Response* IE in the RADIO LINK ADDITION RESPONSE message.]

[FDD - E-DCH:]

[FDD – If the RADIO LINK ADDITION REQUEST message contains the *E-DCH RL Indication* IE, set to "E-DCH", in the *RL Information* IE, then for every such RL.]

- [FDD The DRNS shall setup the E-DCH resources as configured in the UE context.]
- [FDD If the RADIO LINK ADDITION REQUEST message includes the *Transport Layer Address* IE and *Binding ID* IE in the *RL specific E-DCH Information* IE for an E-DCH MAC-d flow, then if the *Transport Bearer Not Requested Indicator* IE is not included for this E-DCH MAC-d flow, the DRNC may use the transport layer address and the binding identifier received from the SRNC when establishing a transport bearer for the concerned E-DCH MAC-d flow.]
- [FDD The DRNC shall include in the RADIO LINK ADDITION RESPONSE message the *Binding ID* IE and *Transport Layer Address* IE for establishment of a transport bearer for every E-DCH MAC-d flow being established for which the *Transport Bearer Not Requested Indicator* IE was not included.]
- [FDD If the RADIO LINK ADDITION REQUEST message includes the *Transport Bearer Not Requested Indicator* IE set to "Transport Bearer Shall not be Established" for an E-DCH MAC-d flow, then the DRNC shall not establish a transport bearer for the concerned E-DCH MAC-d flow and shall include the *Transport Bearer*

Not Setup Indicator IE for the corresponding E-DCH MAC-d flow in the RADIO LINK ADDITION RESPONSE message.]

- [FDD If the RADIO LINK ADDITION REQUEST message includes the *Transport Bearer Not Requested Indicator* IE set to "Transport Bearer may not be Established" for an E-DCH MAC-d flow and:]
 - [FDD if the DRNC establishes a transport bearer for the concerned E-DCH MAC-d flow, the DRNC shall include in the RADIO LINK ADDITION RESPONSE message the *Binding ID* IE and *Transport Layer Address* IE for establishment of a transport bearer for the E-DCH MAC-d flow being established.]
 - [FDD if the DRNC does not establish a transport bearer for the concerned E-DCH MAC-d flow, the DRNC shall include the *Transport Bearer Not Setup Indicator* IE for the corresponding E-DCH MAC-d flow in the RADIO LINK ADDITION RESPONSE message.]
- [FDD The DRNC may include the *E-AGCH And E-RGCH/E-HICH FDD Scrambling Code* IE and shall include the *E-RGCH/E-HICH Channelisation Code* IE and the corresponding *E-HICH Signature Sequence* IE and the DRNC may include the corresponding *E-RGCH Signature Sequence* IE in the *E-DCH FDD DL Control Channel Information* IE in the RADIO LINK ADDITION RESPONSE message, for every RL indicated by the *E-DCH RL Indication* IE, set to "E-DCH", in the *RL Information* IE.]
- [FDD If the RADIO LINK ADDITION REQUEST message includes the *E-RGCH Power Offset* IE in the *RL Specific E-DCH Information* IE, then the DRNS may use this value to determine the E-RGCH power for the RL. The E-RGCH Power Offset should be applied for any E-RGCH transmission to this UE.]
- [FDD If the RADIO LINK ADDITION REQUEST message includes the *E-HICH Power Offset* IE in the *RL Specific E-DCH Information* IE, then the DRNS may use this value to determine the E-HICH power for the RL. The E-HICH Power Offset should be applied for any E-HICH transmission to this UE.]
- [FDD If the DRNS has no valid data for the *E-RGCH/E-HICH Channelisation Code* IE in the *E-DCH FDD DL Control Channel Information* IE in the RADIO LINK ADDITION RESPONSE message, then it shall insert the *E-RGCH and E-HICH Channelisation Code Validity Indicator* IE in the *E-DCH FDD DL Control Channel Information* IE, to indicate that the *E-RGCH/E-HICH Channelisation Code* IE contains invalid data.]

[FDD - Serving E-DCH Radio Link Change:]

[FDD – If the RADIO LINK ADDITION REQUEST message contains the *Serving E-DCH RL* IE, this indicates the new Serving E-DCH Radio Link:]

- [FDD If the new Serving E-DCH RL is in this DRNS:]
 - [FDD The DRNS shall allocate a primary E-RNTI identifier or a secondary E-RNTI identifier or both and include these E-RNTI identifiers and the Channelisation Code of the corresponding E-AGCH in the *E-DCH FDD DL Control Channel Information* IE in the *E-DCH Serving Cell Change Information Response* IE for the indicated RL in the RADIO LINK ADDITION RESPONSE message.]
 - [FDD The DRNS may include the *Serving Grant Value* IE and *Primary/Secondary Grant Selector* IE in the *E-DCH Serving Cell Change Information Response* IE in the RADIO LINK ADDITION RESPONSE message for the initial grant for the new serving E-DCH RL.]
 - [FDD If the E-DCH HARQ process allocation for 2ms TTI for scheduled and/or non-scheduled transmission shall be changed, the DRNS shall allocate resources according to the new/changed configuration and include the new/changed configuration in the E-DCH FDD Information Response IE in the RADIO LINK ADDITION RESPONSE message.]
 - [FDD If a serving cell change is performed the RADIO LINK ADDITION RESPONSE message may contain invalid data (see 9.2.2.4C).]
 - [FDD The DRNS may include the *Default Serving Grant in DTX Cycle 2* IE in the RADIO LINK ADDITION RESPONSE message for the new serving E-DCH RL.]
- [FDD The DRNS may include the *E-RGCH/E-HICH Channelisation Code* IE and/or the *E-HICH Signature Sequence* IE and/or the *E-RGCH Signature Sequence* IE or may alternatively include the *E-RGCH Release Indicator* IE in the *E-DCH FDD DL Control Channel Information* IE in the *E-DCH Serving Cell Change Information Response* IE in the RADIO LINK ADDITION RESPONSE message for any of the other E-DCH

Radio Link in the DRNS Communication Context that have not been included in the *E-DCH FDD DL Control Channel Information* IE in *RL Information Response* IE.]

- [FDD If the Serving Cell Change CFN IE is included in the RADIO LINK ADDITION REQUEST message, then the DRNS shall activate the resources that are allocated for the new serving E-DCH Radio Link at the next coming CFN with a value equal to the value requested by the SRNC, or earlier. In this case, in the new configuration the DRNS shall, if applicable, de-allocate the E-AGCH resources of the old Serving E-DCH Radio Link. The DRNS shall deactivate those resources at the next coming CFN with a value equal to the value requested by the SRNC.]
- [FDD- If the *Serving Cell Change CFN* IE is not included then the DRNS shall activate immediately the resources that are allocated for the new serving E-DCH Radio Link, and shall keep active the resources that are allocated for the previous serving E-DCH Radio Link.]
- [FDD If the addition of the requested Serving E-DCH Radio Link was successful but the Serving E-DCH Radio Link change was unsuccessful, the DRNS shall indicate this in the *E-DCH Serving Cell Change Information Response* IE in the RADIO LINK ADDITION RESPONSE message.]

[FDD - E-DPCH Handling:]

[FDD – If the RADIO LINK ADDITION REQUEST message includes an *E-DPCH Information* IE it defines the new E-DPCH configuration in the DRNS to be used on the new E-DCH Radio Link and the DRNS shall use the new parameters for the related resource allocation operations.]

[FDD – If the *E-TFCS Information* IE in the *E-DPCH Information* IE contains the *E-TFCI Boost Information* IE, the DRNS shall use the information according to [10]. If the *E-TFCI Boost Information* IE is not present, the DRNS shall use the value "127" in the algorithm defined in [10].]

[FDD – If the *E-DPCH Information* IE includes the *E-TFCS Information* IE, the DRNS shall use the *E-TFCS Information* IE for the E-DCH when reserving resources for the uplink of the new configuration. The DRNS shall apply the new TFCS in the uplink of the new configuration. If the *E-TFCS Information* IE contains the *E-DCH Minimum Set E-TFCI Validity Indicator* IE the DRNS shall ignore the value in *E-DCH Minimum Set E-TFCI* IE. If the *E-DCH Minimum Set E-TFCI validity indicator* IE is absent DRNS shall use the value for the related resource allocation operation.]

[FDD – If the *E-TFCS Information* IE in the *E-DPCH Information* IE contains the *E-DPDCH Power Interpolation* IE, the DRNS shall use the value to determine the applicable E-DPDCH power formula defined in [10]. If the *E-DPDCH Power Interpolation* IE is not present, the DRNS shall use the E-DPDCH power extrapolation formula defined in [10].]

[FDD – If the RADIO LINK ADDITION REQUEST message includes an *E-DPCH Information* IE, which contains the *Minimum Reduced E-DPDCH Gain Factor* IE, then the DRNS shall use the value to determine the applicable minimum gain factor ($\beta_{ed,k,reduced,min}$) defined in [10]. For the case the *Minimum Reduced E-DPDCH Gain Factor* IE is not available for the UE Context, the DRNS may use the default value defined in [16].

[FDD – E-DCH Setup on a new Radio Link:]

[FDD – If the E-DCH FDD Information IE is present in the RADIO LINK ADDITION REQUEST message then:]

- [FDD the *E-DCH FDD Information* IE defines the new E-DCH FDD configuration in the DRNS to be used on the new E-DCH Radio Link.]
- [FDD If the RADIO LINK ADDITION REQUEST message includes the *MAC-es Guaranteed Bit Rate* IE in the *E-DCH Logical Channel Information* IE in the *E-DCH FDD Information* IE, then the DRNS shall use this information to optimise MAC-e scheduling decisions.]
- [FDD If the RADIO LINK ADDITION REQUEST message includes *UE Aggregate Maximum Bit Rate Enforcement Indicator* IE in the *E-DCH Logical Channel Information* IE in the *E-DCH MAC-d Flow Specific Information* IE in the *E-DCH FDD Information* IE, then the DRNS shall, if supported, consider the data of the related E-DCH Logical Channel for UE Aggregate Maximum Bit Rate Enforcement.]
- [FDD If the RADIO LINK ADDITION REQUEST message includes the *Maximum MAC-d PDU Size Extended* IE for a E-DCH Logical Channel in the *E-DCH MAC-d Flows Information* IE in the *E-DCH FDD Information* IE, then the DRNS shall ignore the *MAC-d PDU Size* IE in the *MAC-d PDU Size List* IE and use *Maximum MAC-d PDU Size Extended* IE to optimise capacity allocation for the related E-DCH Logical Channel and use the indicated format in user plane frame structure for E-DCH channels [32] and MAC [41].]

- [FDD If the RADIO LINK ADDITION REQUEST message includes the *E-DCH MAC-d Flow Multiplexing List* IE for an E-DCH MAC-d flow the DRNS shall use this information for the related resource allocation operation.]
- [FDD If the RADIO LINK ADDITION REQUEST message includes the *HARQ Process Allocation For 2ms Scheduled Transmission Grant* IE, the DRNS shall use this information for the related resource allocation operation.]
- [FDD If in the RADIO LINK ADDITION REQUEST message the E-DCH Grant Type is indicated as being "E-DCH Non-Scheduled Transmission Grant" for an E-DCH MAC-d flow the DRNS shall assume non-scheduled grants being configured for that E-DCH MAC-d flow and shall use the information within the HARQ Process Allocation For 2ms Non-Scheduled Transmission Grant IE, if included, for the related resource allocation operation.]
- [FDD If in the RADIO LINK ADDITION REQUEST message the E-DCH Grant Type is indicated as being "E-DCH Scheduled Transmission Grant" for an E-DCH MAC-d flow the DRNS shall assume scheduled grants being configured for that E-DCH MAC-d flow.]
- [FDD The DRNS may use the *Traffic Class* IE for a specific E-DCH MAC-d flow to determine the transport bearer characteristics to apply between DRNC and Node B. If *TrCH Source Statistics Descriptor* IE is present with the value "RRC" in the *E-DCH MAC-d Flows Information* IE, then the DRNC should ignore the *Traffic Class* IE.]
- [FDD If the *TNL QoS* IE is included for an E-DCH MAC-d flow and if ALCAP is not used, the *TNL QoS* IE may be used by the DRNS to determine the transport bearer characteristics to apply in the uplink for the related MAC-d flow.]
- [FDD If the RADIO LINK ADDITION REQUEST message includes the *Bundling Mode Indicator* IE for a E-DCH MAC-d flow in the *E-DCH MAC-d Flow Specific Information* IE in the *E-DCH FDD Information* IE and the *Bundling Mode Indicator* IE is set to "Bundling" and the *E-TTI* IE is set to "2ms", then the DRNS shall use the bundling mode for the E-DCH UL data frames for the related MAC-d flow, otherwise the DRNS shall use the non-bundling mode for the E-DCH UL data frames for the related MAC-d flow.]
- [FDD If the RADIO LINK ADDITION REQUEST message includes the *E-DCH Maximum Bitrate* IE for an E-DCH, the DRNS shall use this information for the related resource allocation operation, and when applicable, for E-DCH scheduling.]
- [FDD If the RADIO LINK ADDITION REQUEST message includes the *E-DCH Processing Overload Level* IE, then if the DRNS could not decode the E-DPCCH/E-DPDCH for the last consecutive number of TTIs, indicated in the *E-DCH Processing Overload Level* IE, because of processing issue, the DRNS shall notify the SRNC by initiating the Radio Link Failure procedure.]
- [FDD If the RADIO LINK ADDITION REQUEST message includes the *E-DCH Reference Power Offset* IE, then the DRNS may use this value as a default HARQ power offset if it is not able to decode the MAC-e PDU and to determine the value of the actual HARQ power offset.]
- [FDD If the RADIO LINK ADDITION REQUEST message includes the *E-AGCH Power Offset* IE in the *RL Specific E-DCH Information* IE, then the DRNS may use this value to determine the E-AGCH power. The E-AGCH Power Offset should be applied for any E-AGCH transmission to this UE.]
- [FDD If the RADIO LINK ADDITION REQUEST message includes the *E-RGCH Power Offset* IE in the *RL Specific E-DCH Information* IE, then the DRNS may use this value to determine the E-RGCH power for the RL. The E-RGCH Power Offset should be applied for any E-RGCH transmission to this UE.]
- [FDD If the RADIO LINK ADDITION REQUEST message includes the *E-HICH Power Offset* IE in the *RL Specific E-DCH Information* IE, then the DRNS may use this value to determine the E-HICH power for the RL. The E-HICH Power Offset should be applied for any E-HICH transmission to this UE.]
- [FDD If the RADIO LINK ADDITION REQUEST message includes the *E-DCH Power Offset for Scheduling Info* IE, then the DRNS shall use this value as a power offset for the transmission of scheduling information without any MAC-d PDUs.]
- [FDD If the RADIO LINK ADDITION REQUEST message includes the SixteenQAM UL Operation Indicator
 IE, the DRNS shall activate/deactivate SixteenQAM UL Operation for the RL in accordance with the
 SixteenQAM UL Operation Indicator IE.]

- [FDD – If SixteenQAM UL Operation is activated, then the DRNS shall base the handling of the Relative Grant signalling on Scheduling Grant Table 2 according to [41]. If SixteenQAM UL Operation is deactivated, then the DRNS shall base the handling of the Relative Grant signalling on Scheduling Grant Table 1 according to [41].]

[FDD – Additional E-DCH Setup:]

[FDD – If the *Additional E-DCH Cell Information RL Add Req* IE is present in the RADIO LINK ADDITION REQUEST message and the choice of *Setup Or Addition Of E-DCH On Secondary UL Frequency* is "Setup", then the *Additional E-DCH Cell Information Setup* IE defines the new configuration and then:]

- [FDD If the *C-ID* IE is included in the *Additional E-DCH RL Specific Information To Setup* IE in the *Additional E-DCH FDD Setup Information* IE the *C-ID* IE indicates the cell in which the additional E-DCH shall be setup]
 - [FDD The DRNS shall setup the Additional E-DCH on the secondary uplink frequency and setup the requested Additional E-DCH resources on the Radio Links and in the cells indicated by the *E-DCH Additional RL ID* IE and the *C-ID* IE in the *Additional E-DCH RL Specific Information To Setup* IE in the *Additional E-DCH FDD Setup Information* IE.]
- [FDD If the *C-ID* IE is not included in the *Additional E-DCH RL Specific Information To Setup* IE in the *Additional E-DCH FDD Setup Information* IE the *E-DCH Additional RL ID* IE indicates the existing RL on which the Additional E-DCH shall be setup.]
 - [FDD The DRNS shall setup the Additional E-DCH on the Radio Links indicated by the *E-DCH Additional RL ID* IE in the *Additional E-DCH RL Specific Information To Setup* IE in the *Additional E-DCH FDD Setup Information* IE]
- [FDD The DRNS shall use for the non cell specific Radio Link related parameters and non cell specific E-DPCH, UL DPCH, E-DCH and F-DPCH parameters the same values as for the corresponding cell of the Primary uplink frequency.]
- [FDD If the *UL SIR Target* IE in the *UL DPCH Information* IE in the *Additional E-DCH FDD Setup Information* IE in the *Additional E-DCH Cell Information Setup* IE and/or the *DL Power Balancing Information* IE and/or the *Minimum Reduced E-DPDCH Gain Factor* IE in the *Multicell E-DCH Information* IE in the *Additional E-DCH FDD Setup Information* IE are present, the DRNS shall use the information in the same way as for the information used on Primary uplink frequency.]
- [FDD If the Secondary UL Frequency Activation State IE is present in the Multicell E-DCH Information IE in the Additional E-DCH FDD Setup Information IE, the DRNS shall use the information as initial activation state of the Radio Links on the secondary uplink frequency.]
- [FDD If the *Initial DL Tx Power* IE, the *Primary CPICH Ec/No* IE, the *E-AGCH Power Offset* IE, the *E-RGCH Power Offset* IE and/or the *E-HICH Power Offset* IE, is included in the *Additional E-DCH RL Specific Information To Setup* IE in the *Additional E-DCH FDD Setup Information* IE in the *Additional E-DCH Cell Information Setup* IE, the DRNS shall use the information in the same way as for the information used on Primary uplink frequency.]
- [FDD If the Enhanced Primary CPICH Ec/No IE is included in the Multicell E-DCH RL Specific Information IE in the Additional E-DCH Secondary RL Specific Information To Setup IE in the Additional E-DCH FDD Setup Information IE in the Additional E-DCH Cell Information Setup IE, the DRNS shall use the information in the same way as for the information used on Primary uplink frequency.]
- If the F-DPCH Slot Format Support Request IE in the F-DPCH Information IE in the Additional E-DCH FDD Setup Information IE in the Additional E-DCH Cell Information Setup IE is included, the DRNS shall configure the concerned UE Context for F-DPCH Slot Format operation according to [8] and include the F-DPCH Slot Format IE in the Additional E-DCH FDD Information Response IE in the Additional E-DCH Cell Information Response RL Add IE in the RADIO LINK ADDITION RESPONSE message. If the Multicell E-DCH Information IE in the Additional E-DCH FDD Setup Information IE includes the F-DPCH Slot Format IE, the DRNS may use the F-DPCH Slot Format IE to determine the F-DPCH slot format.]
- [FDD If the HARQ Process Allocation For 2ms Scheduled Transmission Grant IE, the E-DCH Maximum Bitrate IE, the E-DCH Minimum Set E-TFCI IE and/or the E-DCH Processing Overload Level IE are present in the Additional E-DCH FDD Information IE in the Additional E-DCH FDD Setup Information IE in the

- Additional E-DCH Cell Information Setup IE, the DRNS shall use the information in the same way as for the information used on Primary uplink frequency.]
- [FDD If activation of power balancing for the Additional E-DCH RL by the RADIO LINK ADDITION REQUEST message is supported by the DRNS, the DRNS shall include the *DL Power Balancing Activation Indicator* IE in the *Additional E-DCH FDD Information Response* IE in the *Additional E-DCH Cell Information Response* RL Add IE in the RADIO LINK ADDITION RESPONSE message.]
- [FDD For each Additional E-DCH RL not having a common generation of the TPC commands in the DL with another Additional E-DCH RL, the DRNS shall set the *RL Set ID* IE included in the *Additional E-DCH FDD Information Response* IE in the RADIO LINK ADDITION RESPONSE message to a value that uniquely identifies the RL as a RL Set within the UE Context. The generation of E-HICH related information for Additional E-DCH RLs in different RL Sets shall not be common.]
- [FDD For all Additional E-DCH RLs having a common generation of the TPC commands in the DL with another Additional E-DCH RL, the DRNS shall assign to each Additional E-DCH RL the same value for the *RL Set ID* IE included in the *Additional E-DCH FDD Information Response* IE in the RADIO LINK ADDITION RESPONSE message. This value shall uniquely identify these Additional E-DCH RLs as members of the same RL Set within the UE Context. The generation of E-HICH information for all Additional E-DCH RLs in a RL Set shall be common.]
- [FDD For each Additional E-DCH RL which has or can have a common generation of E-RGCH information with another Additional E-DCH RL (current or future) when the DRNS would contain the Additional E-DCH serving RL, the DRNS shall set a same value to the *E-DCH RL Set ID* IE for the Additional E-DCH RL in the *Additional E-DCH FDD Information Response* IE in the *Additional E-DCH Cell Information Response* RL Add IE in the RADIO LINK ADDITION RESPONSE message.]
- [FDD For every additional E-DCH RL indicated in the Additional E-DCH RL Specific Information To Setup IE in the Additional E-DCH FDD Setup Information IE the DRNS may include the E-AGCH And E-RGCH/E-HICH FDD Scrambling Code IE and shall include the E-RGCH/E-HICH Channelisation Code IE and the corresponding E-HICH Signature Sequence IE and the DRNS may include the corresponding E-RGCH Signature Sequence IE in the E-DCH FDD DL Control Channel Information IE in the Additional E-DCH FDD Information Response IE in the Additional E-DCH Cell Information Response RL Add IE in the RADIO LINK ADDITION RESPONSE message and if DRNS has no valid data for the E-RGCH/E-HICH Channelisation Code IE, then it shall insert the E-RGCH and E-HICH Channelisation Code Validity Indicator IE to indicate that the E-RGCH/E-HICH Channelisation Code IE contains invalid data.]
- [FDD If the Additional Serving E-DCH Radio Link is configured in the DRNS, then:]
 - [FDD The DRNS shall allocate a primary E-RNTI identifier or a secondary E-RNTI identifier or both for
 the corresponding RL and include these E-RNTI identifiers and the channelisation code of the corresponding
 E-AGCH in the E-DCH FDD DL Control Channel Information IE in the Additional E-DCH FDD
 Information Response IE in the Additional E-DCH Cell Information Response RL Add IE in the RADIO
 LINK ADDITION RESPONSE message.]
 - [FDD The DRNS may include in the *E-DCH FDD DL Control Channel Information* IE in the *Additional E-DCH FDD Information Response* IE in the *Additional E-DCH Cell Information Response RL Add* IE in the RADIO LINK ADDITION RESPONSE message the the *Serving Grant Value* IE and *Primary/Secondary Grant Selector* IE for the initial grant for the Additional serving E-DCH RL and may include the *Default Serving Grant in DTX Cycle 2* IE.]
 - [FDD If the E-DCH HARQ process allocation for 2ms TTI for scheduled transmission shall be changed, the DRNS shall allocate resources according to the new/changed configuration and include the new/changed configuration in the HARQ Process Allocation For 2ms Scheduled Transmission Grant E-DCH FDD Information Response IE in the Additional E-DCH FDD Information Response IE in the Additional E-DCH Cell Information Response IE in the RADIO LINK ADDITION RESPONSE message.]
 - [FDD If the *Serving Cell Change CFN* IE is included in the RADIO LINK ADDITION REQUEST message, then the DRNS shall activate the resources that are allocated for the new additional serving E-DCH Radio Link at the next coming CFN with a value equal to the value requested by the SRNC. If the *Serving Cell Change CFN* IE is not included then the DRNS shall activate immediately the resources that are allocated for the new additional serving E-DCH Radio Link]

- [FDD If Primary CPICH is not to be used as a Phase Reference for this Radio Link on the secondary UL frequency, the DRNS shall include the *Primary CPICH Usage For Channel Estimation* IE set to the value "Primary CPICH shall not be used" in the *Additional E-DCH FDD Information Response* IE in the *Additional E-DCH Cell Information Response* RL Add IE RADIO LINK ADDITION RESPONSE message.]
- [FDD If Secondary CPICH may be used as a Phase Reference for this Radio Link on the secondary UL frequency, the DRNS shall include the *Secondary CPICH Information* IE in the *Additional E-DCH FDD Information Response* IE in the *Additional E-DCH Cell Information Response RL Add* IE in the RADIO LINK ADDITION RESPONSE message. If the DRNS doesn't include the *Secondary CPICH Information* IE, it shall not include the *Primary CPICH Usage For Channel Estimation* IE set to the value "Primary CPICH shall not be used".]

[FDD – Additional E-DCH RL Addition:]

[FDD – If the *Additional E-DCH Cell Information RL Add Req* IE is present in the RADIO LINK ADDITION REQUEST message and the choice of *Setup Or Addition Of E-DCH On Secondary UL Frequency* is "Addition", then the *Additional E-DCH Cell Information Addition* IE defines the new configuration and then:]

- [FDD The DRNS shall setup the requested E-DCH resources as requested, or as configured in the UE context, on the Radio Links indicated by the *E-DCH Additional RL ID* IE in the *Additional E-DCH RL Specific Information To Add* IE. Non cell specific Radio Link related parameters and non cell specific E-DPCH, UL DPCH, E-DCH and F-DPCH parameters shall take the same values as for the corresponding cell of the Primary uplink frequency.]
- [FDD if the *Multicell E-DCH Information* IE is included and contains the *Minimum Reduced E-DPDCH Gain Factor* IE, the DRNS shall use the information in the same way as for the information used on the Primary uplink frequency.]
- [FDD if the Additional E-DCH FDD Information IE is included and contains the HARQ Process Allocation For 2ms Scheduled Transmission Grant IE, the E-DCH Maximum Bitrate IE, the E-DCH Minimum Set E-TFCI IE and/or the E-DCH Processing Overload Level IE, the DRNS shall use the information in the same way as for the information used on the Primary uplink frequency.]
- [FDD If the *E-AGCH Power Offset* IE, the *E-RGCH Power Offset* IE and/or the *E-HICH Power Offset* IE is included in the *Additional E-DCH RL Specific Information To Add* IE, the DRNS shall use the information in the same way as for the information used on Primary uplink frequency.]
- [FDD If the power balancing is active with the Power Balancing Adjustment Type of the UE Context set to "Individual" in the existing Additional E-DCH RL(s) and the RADIO LINK ADDITION REQUEST message includes the *DL Reference Power* IE in the *Multicell E-DCH RL Specific Information* IE in the *Additional E-DCH RL Specific Information To Add* IE, the DRNS shall activate the power balancing and use the *DL Reference Power* IE for the power balancing procedure in the new Additional RL(s), if activation of power balancing by the RADIO LINK ADDITION REQUEST message is supported, according to subclause 8.3.15. In this case, the DRNS shall include the *DL Power Balancing Activation Indicator* IE in the *Additional E-DCH FDD Information Response* IE in the *Additional E-DCH Cell Information Response RL Add* IE in the RADIO LINK ADDITION RESPONSE message. If the DRNS starts the DL transmission and the activation of the power balancing at the same CFN, the initial power of the power balancing, i.e. *P*_{init} shall be set to the power level which is calculated based on the following IEs in the *Additional E-DCH RL Specific Information To Add* IE (if received): *Primary CPICH Ec/No* IE or the *Enhanced Primary CPICH Ec/No* IE in the *Multicell E-DCH RL Specific Information* IE or to the power level which is calculated based on the power relative to the Primary CPICH power used by the existing Additional RLs.]
- [FDD For each Additional E-DCH RL not having a common generation of the TPC commands in the DL with another Additional E-DCH RL, the DRNS shall set the *RL Set ID* IE included in the *Additional E-DCH FDD Information Response* IE in the RADIO LINK ADDITION RESPONSE message to a value that uniquely identifies the RL as a RL Set within the UE Context. The generation of E-HICH related information for Additional E-DCH RLs in different RL Sets shall not be common.]
- [FDD For all Additional E-DCH RLs having a common generation of the TPC commands in the DL with another Additional E-DCH RL, the DRNS shall assign to each Additional E-DCH RL the same value for the *RL Set ID* IE included in the *Additional E-DCH FDD Information Response* IE in the RADIO LINK ADDITION RESPONSE message. This value shall uniquely identify these Additional E-DCH RLs as members of the same RL Set within the UE Context. The generation of E-HICH information for all Additional E-DCH RLs in a RL Set shall be common.]

- [FDD For each Additional E-DCH RL which has or can have a common generation of E-RGCH information with another Additional E-DCH RL (current or future) when the DRNS would contain the Additional E-DCH serving RL, the DRNS shall set the same value for the *E-DCH RL Set ID* IE for the Additional E-DCH RL in the *Additional E-DCH FDD Information Response* IE in the *Additional E-DCH Cell Information Response RL Add* IE in the RADIO LINK ADDITION RESPONSE message.]
 - [FDD For every additional E-DCH RL indicated in the Additional E-DCH RL Specific Information To Add IE the DRNS may include the E-AGCH And E-RGCH/E-HICH FDD Scrambling Code IE and shall include the E-RGCH/E-HICH Channelisation Code IE and the corresponding E-HICH Signature Sequence IE and the DRNS may include the corresponding E-RGCH Signature Sequence IE in the E-DCH FDD DL Control Channel Information IE in the Additional E-DCH FDD Information Response IE in the Additional E-DCH Cell Information Response RL Add IE in the RADIO LINK ADDITION RESPONSE message and if DRNS has no valid data for the E-RGCH/E-HICH Channelisation Code IE, then it shall insert the E-RGCH and E-HICH Channelisation Code Validity Indicator IE to indicate that the E-RGCH/E-HICH Channelisation Code IE contains invalid data.]
- [FDD If in the Additional E-DCH RL Specific Information To Add IE the Primary CPICH Ec/No IE or the Primary CPICH Ec/No IE and the Enhanced Primary CPICH Ec/No IE in the Multicell E-DCH RL Specific Information IE measured by the UE are included for an RL in the RADIO LINK ADDITION REQUEST message, the DRNS shall use this in the calculation of the Initial DL TX Power for this additional RL. If the Primary CPICH Ec/No IE is not present, the DRNS shall set the Initial DL TX Power based on the power relative to the Primary CPICH power used by the existing RLs.]

[TDD – HS-DSCH Setup:]

[TDD – If the HS-DSCH Information IE is present in the RADIO LINK ADDITION REQUEST message, then:]

- [TDD The DRNS shall setup the requested HS-PDSCH resources on the Serving HS-DSCH Radio Link indicated by the *HS-PDSCH RL ID* IE.]
- [TDD The DRNC shall include the *HARQ Memory Partitioning* IE in the *HS-DSCH TDD Information Response* IE in the RADIO LINK ADDITION RESPONSE message.]
- [TDD If the RADIO LINK ADDITION REQUEST message includes the *HS-DSCH MAC-d PDU Size Format* IE in the *HS-DSCH Information* IE, then the DRNS shall use the indicated format in user plane frame structure for HS-DSCH channels [32] and MAC-hs [41].]
- [TDD The DRNS may use the *Traffic Class* IE for a specific HS-DSCH MAC-d flow to determine the transport bearer characteristics to apply between DRNC and Node B. If *TrCH Source Statistics Descriptor* IE is present with the value "RRC" in the *HS-DSCH MAC-d Flows Information* IE, then the DRNC should ignore the *Traffic Class* IE.]
- [TDD The DRNC shall allocate an HS-DSCH-RNTI to the UE Context and include the *HS-DSCH-RNTI* IE in the RADIO LINK ADDITION RESPONSE message.]
- [TDD The DRNC shall include in the RADIO LINK ADDITION RESPONSE message the *Binding ID* IE and *Transport Layer Address* IE for establishment of transport bearer for every HS-DSCH MAC-d flow being established.]
- [TDD If the RADIO LINK ADDITION REQUEST message includes the *Transport Layer Address* IE and *Binding ID* IE in the *HS-DSCH Information* IE for an HS-DSCH MAC-d flow, then the DRNC may use the transport layer address and the binding identifier received from the SRNC when establishing a transport bearer for the concerned HS-DSCH MAC-d flow. If the *TNL QoS* IE is included for a MAC-d flow and if ALCAP is not used, the *TNL QoS* IE may be used by the DRNS to determine the transport bearer characteristics to apply in the uplink between the DRNS and the SRNC for the related MAC-d flow.]
- [TDD If the RADIO LINK ADDITION REQUEST message includes the *MAC-hs Guaranteed Bit Rate* IE for a Priority Queue in the *HS-DSCH MAC-d Flows Information* IE in the *HS-DSCH Information* IE, then the DRNS shall use this information to optimise MAC-hs scheduling decisions for the related HSDPA Priority Queue.]
- [TDD If the RADIO LINK ADDITION REQUEST message includes the *Discard Timer* IE for a Priority Queue in the *HS-DSCH MAC-d Flows Information* IE in the *HS-DSCH Information* IE, then the DRNS shall use this information to discard out-of-date MAC-hs SDUs from the related HSDPA Priority Queue.]

- [TDD If the RADIO LINK ADDITION REQUEST message includes the *Maximum MAC-d PDU Size Extended* IE for a Priority Queue in the *HS-DSCH MAC-d Flows Information* IE in the *HS-DSCH Information* IE, then the DRNC shall ignore the *SID* IE and *MAC-d PDU Size* IE in the *MAC-d PDU Size Index* IE and use *Maximum MAC-d PDU Size Extended* IE to optimise capacity allocation for the related HSDPA Priority Queue.]
- [TDD If the RADIO LINK ADDITION REQUEST message includes *DL RLC PDU Size Format* IE for a Priority Queue in the *HS-DSCH MAC-d Flows Information* IE in the *HS-DSCH Information* IE, the *DL RLC PDU Size Format* IE may be used by the DRNS to determine the allocated capacity on user plane as described in [32].]
- [TDD The DRNC shall include the *HS-DSCH Initial Capacity Allocation* IE in the *HS-DSCH TDD Information Response* IE in the RADIO LINK ADDITION RESPONSE message for every HS-DSCH MAC-d flow being established, if the DRNS allows the SRNC to start transmission of MAC-d PDUs before the DRNS has allocated capacity on user plane as described in [32]. If RADIO LINK ADDITION REQUEST message includes *HS-DSCH MAC-d PDU Size Format* IE in the *HS-DSCH Information* IE set to "Flexible MAC-d PDU Size", then DRNC shall only set in the *HS-DSCH Initial Capacity Allocation* IE the values for the peer of *Scheduling Priority Indicator* IE and *Maximum MAC-d PDU Size Extended* IE to the values of the corresponding peer I in RADIO LINK ADDITION REQUEST in the *HS-DSCH MAC-d Flows Information* IE in the *HS-DSCH Information* IE for a Priority Queue including *Scheduling Priority Indicator* IE and *Maximum MAC-d PDU Size Extended* IE.]
- [TDD The DRNS shall allocate HS-SCCH parameters corresponding to the HS-DSCH and the DRNC shall include the [3.84Mcps TDD HS-SCCH Specific Information Response IE] [1.28Mcps TDD HS-SCCH Specific Information Response IE in the RADIO LINK ADDITION RESPONSE message.]
 - [1.28 Mcps TDD *If the MIMO Activation Indicator* IE is included in the *HS-DSCH TDD Information* IE, then, The DRNS shall activate the MIMO mode for the HS-DSCH Radio Link. The DRNS shall decide the SF mode for HS-PDSCH dual stream and include the *MIMO SF Mode for HS-PDSCH dual stream* IE in the *HS-DSCH TDD Information Response* IE in the RADIO LINK ADDITION RESPONSE message.]
- [1.28 Mcps TDD If the *UE TS0 Capability LCR* IE is included in the *HS-DSCH TDD Information* IE, then the DRNC may include the *TS0 HS-PDSCH Indication LCR* IE in the RADIO LINK ADDITION RESPONSE message if HS-PDSCH resources could be allocated on TS0 for the UE.]

[TDD – Intra-Node B Serving HS-DSCH Radio Link Change:]

[TDD – If the RADIO LINK ADDITION REQUEST message includes the *HS-PDSCH RL ID* IE, this indicates the new Serving HS-DSCH Radio Link:]

- [TDD The DRNC shall include the *HARQ Memory Partitioning* IE in the *HS-DSCH TDD Information Response* IE in the RADIO LINK ADDITION RESPONSE message.]
- [TDD The DRNS shall allocate HS-SCCH parameters corresponding to the HS-DSCH and the DRNC shall include the [3.84Mcps TDD *HS-SCCH Specific Information Response* IE] [1.28Mcps TDD *HS-SCCH Specific Information Response 7.68Mcps* IE] in the *HS-DSCH TDD Information Response* IE in the RADIO LINK ADDITION RESPONSE message.]

[TDD - E-DCH:]

[3.84Mcps TDD, 1.28Mcps TDD and 7.68Mcps TDD – If the [3.84Mcps TDD – *E-DCH Information IE*][1.28Mcps TDD – *E-DCH Information 1.28Mcps* IE] [7.68Mcps TDD – *E-DCH Information 7.68Mcps* IE] is present in the RADIO LINK ADDITION REQUEST message:]

- [TDD The DRNS shall setup the requested E-DCH resources on the Radio Link indicated by the *E-DCH Serving RL* IE.]
- [TDD If the *TNL QoS* IE is included in the *E-DCH MAC-d Flows Information TDD* IE for an E-DCH MAC-d flow and if ALCAP is not used, the *TNL QoS* IE may be used by the DRNS to determine the transport bearer characteristics to apply in the uplink for the related MAC-d flow.]
- [TDD If the RADIO LINK ADDITION REQUEST message includes the *Transport Layer Address* IE and *Binding ID* IE in the *E-DCH MAC-d Flows Information TDD* IE for an E-DCH MAC-d flow, then the DRNC may use the transport layer address and the binding identifier received from the SRNC when establishing a transport bearer for the concerned E-DCH MAC-d flow.]

- [TDD If the RADIO LINK ADDITION REQUEST message includes the *E-DCH MAC-d Flow Multiplexing List* IE for an E-DCH MAC-d flow in the *E-DCH MAC-d Flows Information TDD* IE, the DRNS shall use this information for the related resource allocation operation.]
- [TDD If in the RADIO LINK ADDITION REQUEST message the *E-DCH Grant Type* IE in the *E-DCH MAC-d Flows Information TDD* IE is set to "Non-scheduled" for an E-DCH MAC-d flow the DRNS shall assume non-scheduled grants are configured for that E-DCH MAC-d flow.]
- [TDD If in the RADIO LINK ADDITION REQUEST message the *E-DCH Grant Type* IE in the *E-DCH MAC-d Flows Information TDD* IE is set to "Scheduled" the DRNS shall assume that it may issue scheduled grants for the concerned E-DCH MAC-d flow.]
- [TDD If the RADIO LINK ADDITION REQUEST message includes the *MAC-es Guaranteed Bit Rate* IE in the *E-DCH Logical Channel Information* IE in the *E-DCH MAC-d Flows Information TDD* IE, then the DRNS shall use this information to optimise MAC-e scheduling decisions for the related queue.]
- [1.28Mcps TDD If the RADIO LINK ADDITION REQUEST message includes the *MAC-es Maximum Bit Rate LCR* IE in the *E-DCH Logical Channel Information* IE in the *E-DCH MAC-d Flows Information TDD* IE, the DRNS shall use this information for the related resource allocation operation, and when applicable, for E-DCH scheduling.]
- [TDD If the RADIO LINK ADDITION REQUEST message includes the *Maximum MAC-d PDU Size Extended* IE for a E-DCH Logical Channel in the *E-DCH MAC-d Flows Information TDD* IE in the *E-DCH Information* IE, then the DRNS shall ignore the *MAC-d PDU Size* IE in the *MAC-d PDU Size List* IE and use *Maximum MAC-d PDU Size Extended* IE to optimise capacity allocation for the related E-DCH Logical Channel and use the indicated format in user plane frame structure for E-DCH channels [32] and MAC [41].]
- [3.84Mcps TDD If the RADIO LINK ADDITION REQUEST message includes the *E-DCH TDD Maximum Bitrate* IE in the *E-DCH TDD Information* IE for an E-DCH, the DRNS shall use this information for the related resource allocation operation, and when applicable, for E-DCH scheduling.]
- [1.28Mcps TDD If the RADIO LINK ADDITION REQUEST message includes the *E-DCH Physical Layer Category LCR* IE or *Extended E-DCH Physical Layer Category LCR* IE in the *E-DCH TDD Information LCR* IE for an E-DCH, the DRNS shall use this information for the related resource allocation operation, and when applicable, for E-DCH scheduling.]
- [7.68Mcps TDD If the RADIO LINK ADDITION REQUEST message includes the *E-DCH TDD Maximum Bitrate 7.68Mcps* IE in the *E-DCH TDD Information 7.68Mcps* IE for an E-DCH, the DRNS shall use this information for the related resource allocation operation, and when applicable, for E-DCH scheduling.]
- [3.84Mcps TDD If the RADIO LINK ADDITION REQUEST message includes the *E-DCH Processing Overload Level* IE in the *E-DCH TDD Information* IE, then if the DRNS could not decode the E-PUCH for the last consecutive number of TTIs, indicated in the *E-DCH Processing Overload Level* IE, because of a processing issue, the DRNS shall notify the SRNC by initiating the Radio Link Failure procedure.]
- [7.68Mcps TDD If the RADIO LINK ADDITION REQUEST message includes the *E-DCH Processing Overload Level* IE in the *E-DCH TDD Information 7.68Mcps* IE, then if the DRNS could not decode the E-PUCH for the last consecutive number of TTIs, indicated in the *E-DCH Processing Overload Level* IE, because of a processing issue, the DRNS shall notify the SRNC by initiating the Radio Link Failure procedure.]
- [1.28Mcps TDD If the RADIO LINK ADDITION REQUEST message includes the *E-DCH Processing Overload Level* IE in the *E-DCH TDD Information LCR* IE, then if the DRNS could not decode the E-PUCH for the last consecutive number of TTIs, indicated in the *E-DCH Processing Overload Level* IE, because of a processing issue, the DRNS shall notify the SRNC by initiating the Radio Link Failure procedure.]
- [TDD The DRNS may use the *Traffic Class* IE for a specific E-DCH MAC-d flow to determine the transport bearer characteristics to apply between DRNC and Node B.]
- [TDD If the RADIO LINK ADDITION REQUEST message includes the [3.84Mcps TDD *E-DCH TDD Information* IE][1.28Mcps TDD *E-DCH TDD Information LCR* IE] in the *E-DCH MAC-d Flows Information TDD* IE, then the DRNS shall use this value as a power offset for the transmission of scheduling information without any MAC-d PDUs.]
- [1.28Mcps TDD If the RADIO LINK ADDITION REQUEST message includes the *Maximum Number of Retransmission for Scheduling Info LCR* IE and the *E-DCH Retransmission timer for Scheduling Info LCR* IE in

the *E-DCH TDD Information LCR* IE, then the DRNS shall use these parameters for the transmission of scheduling information without any MAC-d PDUs.]

- [3.84Mcps TDD The DRNS shall determine any non-scheduled resource to be granted for the radio link, and return this in the *E-DCH Non-scheduled Grant Information TDD* IE in the *E-DCH Information Response* IE in the RADIO LINK ADDITION RESPONSE message.]
- [3.84Mcps TDD The DRNS shall allocate an E-RNTI identifier and include the E-RNTI identifier and the E-AGCH(s) assigned in the E-DCH Information Response IE in the RADIO LINK ADDITION RESPONSE message.]
- [1.28Mcps TDD The DRNS shall determine any non-scheduled resource to be granted for the radio link, and return this in the *E-DCH Non-scheduled Grant Information LCR TDD* IE in the *E-DCH Information Response* 1.28Mcps IE in the RADIO LINK ADDITION RESPONSE message.]
- [1.28Mcps TDD The DRNS shall allocate an E-RNTI identifier and include the E-RNTI identifier, the E-AGCH(s) and E-HICH(s) assigned in the *E-DCH Information Response 1.28Mcps* IE in the RADIO LINK ADDITION RESPONSE message.]
- [7.684Mcps TDD The DRNS shall determine any non-scheduled resource to be granted for the radio link, and return this in the *E-DCH Non-scheduled Grant Information* 7.68Mcps *TDD* IE in the *E-DCH Information Response* 7.68Mcps IE in the RADIO LINK ADDITION RESPONSE message.]
- [7.68Mcps TDD The DRNS shall allocate an E-RNTI identifier and include the E-RNTI identifier and the E-AGCH(s) assigned in the E-DCH Information Response 7.68Mcps IE in the RADIO LINK ADDITION RESPONSE message.]

[3.84Mcps TDD – Intra-Node B Serving E-DCH Radio Link Change:]

[3.84Mcps TDD – If the RADIO LINK ADDITION REQUEST message includes the *E-DCH Serving RL* IE, this indicates the new Serving E-DCH Radio Link:]

- [3.84Mcps TDD – The DRNS shall allocate E-AGCH parameters corresponding to the E-DCH and include the *E-AGCH Specific Information Response* IE in the *E-DCH Information Response* IE in the RADIO LINK ADDITION RESPONSE message.]

[1.28Mcps TDD – Intra-Node B Serving E-DCH Radio Link Change:]

 $[1.28 Mcps\ TDD-If\ the\ RADIO\ LINK\ ADDITION\ REQUEST\ message\ includes\ the\ \emph{E-DCH}\ Serving\ RL\ IE,\ this\ indicates\ the\ new\ Serving\ E-DCH\ Radio\ Link:]$

- [1.28Mcps TDD – The DRNS shall allocate E-AGCH parameters and E-HICH parameters corresponding to the E-DCH and include the *E-AGCH Specific Information Response* IE and the *E-HICH Specific Information Response* IE in the *E-DCH Information Response* I.28Mcps IE in the RADIO LINK ADDITION RESPONSE message.]

[7.68Mcps TDD – Intra-Node B Serving E-DCH Radio Link Change:]

[7.68Mcps TDD – If the RADIO LINK ADDITION REQUEST message includes the *E-DCH Serving RL* IE, this indicates the new Serving E-DCH Radio Link:]

- [7.68Mcps TDD – The DRNS shall allocate E-AGCH parameters corresponding to the E-DCH and include the *E-AGCH Specific Information Response* 7.68Mcps TDD IE in the *E-DCH Information Response* 7.68Mcps IE in the RADIO LINK ADDITION RESPONSE message.]

[1.28 Mcps TDD – Continuous Packet Connectivity Handling:]

[1.28 Mcps TDD – If the RADIO LINK ADDITION REQUEST message includes the Continuous Packet *Connectivity DRX Information LCR* IE, then the DRNS shall take account into these parameters to decide the DRX operation related parameters and configure the concerned UE Context for DRX operation according to [21] and include the parameter(s) in the *Continuous Packet Connectivity DRX Information Response LCR* IE in the RADIO LINK ADDITION RESPONSE message.]

[1.28 Mcps TDD – If the RADIO LINK ADDITION REQUEST message includes the *HS-DSCH Semi-Persistent scheduling Information LCR* IE, then:]

- [1.28 Mcps TDD The DRNS shall configure the Serving HS-DSCH Radio Link indicated by the *HS-PDSCH RL ID* IE for HS-DSCH Semi-Persistent scheduling operation according to [21].]
- [1.28 Mcps TDD The DRNS shall allocate the HS-SICH information needed for HS-DSCH Semi-Persistent scheduling operation and include the *HS-DSCH Semi-Persistent scheduling Information Response LCR* IE in the RADIO LINK ADDITION RESPONSE message.]
- [1.28 Mcps TDD If the HS-DSCH Semi-Persistent Resource Reservation Indicator IE is included in the HS-DSCH Semi-Persistent scheduling Information LCR IE, then the DRNS shall include Allcoated HS-PDSCH Semi-persistent resource IE in the RADIO LINK ADDITON RESPONSE message.]
- [1.28 Mcps TDD The DRNS shall include the *Buffer Size for HS-DSCH Semi-Persistent scheduling* IE in the RADIO LINK ADDITION RESPONSE message.]
- [1.28 Mcps TDD The DRNS shall include the *Number of Processes for HS-DSCH Semi-Persistent scheduling* IE in the RADIO LINK ADDITION RESPONSE message.]
- [1.28 Mcps TDD If the *HS-DSCH Semi-Persistent scheduling operation Indicator* IE is included in the *HS-DSCH Semi-Persistent scheduling Information LCR* IE, then the DRNS shall apply this information for HS-DSCH Semi-Persistent scheduling operation.]

[1.28 Mcps TDD – If the RADIO LINK ADDITION REQUEST message includes the *E-DCH Semi-Persistent scheduling Information LCR* IE, then:]

- [1.28 Mcps TDD The DRNS shall configure the Serving E-DCH Radio Link indicated by the *E-DCH Serving RL* IE for E-DCH Semi-Persistent scheduling operation according to [21].]
- [1.28 Mcps TDD If the *E-DCH Semi-Persistent Resource Reservation Indicator* IE is included in the *E-DCH Semi-Persistent scheduling Information LCR* IE, then the DRNS shall include *Allcoated E-DCH Semi-persistent resource* IE in the RADIO LINK ADDITON RESPONSE message.]
- [1.28 Mcps TDD If the *E-DCH Semi-Persistent scheduling Indicator* IE is included in the *E-DCH Semi-Persistent scheduling Information LCR* IE, then the DRNS shall apply this information for E-DCH Semi-Persistent scheduling operation.]

Response message:

If all requested RLs are successfully added, the DRNC shall respond with a RADIO LINK ADDITION RESPONSE message.

After sending the RADIO LINK ADDITION RESPONSE message the DRNS shall continuously attempt to obtain UL synchronisation on the Uu interface.

For each RL for which the *Delayed Activation* IE is not included in the RADIO LINK ADDITION REQUEST message the DRNS shall:

- [FDD –start transmission on the DL DPDCH(s) of the new RL as specified in ref. [4].]
- [TDD start transmission on the new RL immediately as specified in ref. [4].]

For each RL for which the *Delayed Activation* IE is included in the RADIO LINK ADDITION REQUEST message, the DRNS shall:

- if the *Delayed Activation* IE indicates "Separate Indication":
 - not start any DL transmission for the concerning RL on the Uu interface;
- if the *Delayed Activation* IE indicates "CFN":
 - [FDD start transmission on the DL DPDCH(s) of the new RL as specified in ref. [4], however never before the CFN indicated in the *Activation CFN* IE.]
- [TDD start transmission on the new RL at the CFN indicated in the Activation CFN IE as specified in ref. [4].]

[1.28 Mcps TDD – if the DRNS assigns one or more PLCCH sequence numbers to the radio link, then the PLCCH assignment(s) shall be sent to the SRNC in the RADIO LINK ADDITION RESPONSE message.]

8.3.2.3 Unsuccessful Operation




Figure 8: Radio Link Addition procedure: Unsuccessful Operation

If the establishment of at least one RL is unsuccessful, the DRNC shall respond with a RADIO LINK ADDITION FAILURE message. DRNC shall include in the RADIO LINK ADDITION FAILURE message a general *Cause* IE or a *Cause* IE for each failed radio link. The *Cause* IE indicates the reason for failure.

[FDD – If some RL(s) were established successfully, the DRNC shall indicate this in the RADIO LINK ADDITION FAILURE message in the same way as in the RADIO LINK ADDITION RESPONSE message.]

[FDD – If the requested Serving HS-DSCH Radio Link Change was successful, or if the addition of the requested serving HS-DSCH Radio Link was successful or existed already but the Serving HS-DSCH Radio Link change was unsuccessful, the DRNS shall indicate this in the *HS-DSCH Serving Cell Change Information Response* IE in the RADIO LINK ADDITION FAILURE message]

[FDD – If the requested secondary serving HS-DSCH Radio Link Change was successful, or if the addition of the requested secondary serving HS-DSCH Radio Link was successful or existed already but the secondary serving HS-DSCH Radio Link change was unsuccessful, the DRNS shall indicate this in the *HS-DSCH Secondary Serving Cell Change Information Response* IE in the *Additional HS Cell Information Response* IE in the RADIO LINK ADDITION FAILURE message.]

[FDD – If the requested Serving E-DCH Radio Link Change was successful, or if the addition of the requested serving E-DCH Radio Link was successful or existed already but the Serving E-DCH Radio Link change was unsuccessful, the DRNS shall indicate this in the *E-DCH Serving Cell Change Information Response* IE in the RADIO LINK ADDITION FAILURE message.]

[FDD – If the MIMO Activation Indicator IE is included and the Power Offset For S-CPICH for MIMO Request Indicator IE is not included in the HS-DSCH FDD Information IE in the HS-DSCH Serving Cell Change Information IE in the RADIO LINK ADDITION REQUEST message or the power offset for S-CPICH for MIMO Request indicator has not been configured in the UE Context but MIMO pilot configuration with Primary and Secondary CPICH is set up with a non-zero power offset on the cell where the Serving HS-DSCH Radio Link is established, the setup of the serving HS-DSCH Radio Link shall be reported as failed and the DRNC shall include in the RADIO LINK ADDITION FAILURE message the Cause IE.]

[FDD – If the requested additional serving E-DCH Radio Link Change was successful, or if the addition of the requested additional serving E-DCH Radio Link was successful or existed already but the additional serving E-DCH Radio Link change was unsucessful, the DRNS shall indicate this in the *Additional E-DCH Secondary Serving Cell Change Information Response* IE in the *Additional E-DCH Cell Change Information Response* IE in the RADIO LINK ADDITION FAILURE message.]

Typical cause values are:

Radio Network Layer Causes:

DL Radio Resources not Available; UL Radio Resources not Available; Combining Resources not Available;

Combining not Supported

Cell not Available;

[FDD – Requested Tx Diversity Mode not Supported;]

Power Level not Supported;

CM not Supported;

Reconfiguration CFN not Elapsed;

Number of DL Codes not Supported;

Number of UL codes not Supported;

[FDD – DPC mode change not Supported;]

Cell reserved for operator use;

Delayed Activation not supported;

[FDD – F-DPCH not supported;]

E-DCH not supported;

[FDD – MIMO not supported;]

[FDD – E-DCH TTI2ms not supported;]

[FDD - Continuous Packet Connectivity DTX-DRX operation not available;]

[FDD – Continuous Packet Connectivity UE DTX Cycle not available;]

[FDD – MIMO not available;]

[FDD – F-DPCH Slot Format operation not supported;]

[FDD – E-DPCCH Power Boosting not supported;]

[FDD – SixtyfourQAM DL and MIMO Combined not available;]

[FDD – Multi Cell operation not available;]

[FDD – Multi Cell operation not supported;]

[1.28Mcps TDD – MIMO not supported;]

[1.28Mcps TDD – MIMO not available;]

[1.28Mcps TDD – SixtyfourQAM DL and MIMO Combined not available;]

[FDD – TX diversity for MIMO UE on DL Control Channels not available;]

[FDD – Single Stream MIMO not available;]

[FDD – Multi Cell operation with MIMO not available;]

[FDD – Multi Cell operation with MIMO not supported;]

[FDD – Multi Cell E-DCH Operation not supported;]

[FDD – Multi Cell E-DCH Operation not available;]

[FDD – Multi Cell operation with Single Stream MIMO not available;]

[FDD – Multi Cell operation with Single Stream MIMO not supported;]

[FDD – Cell Specific Tx Diversity Handling For Multi Cell Operation Not Available;]

[FDD – Cell Specific Tx Diversity Handling For Multi Cell Operation Not Supported.]

Transport Layer Causes:

Transport Resource Unavailable.

Miscellaneous Causes:

Control Processing Overload;

HW Failure;

Not enough User Plane Processing Resources.

8.3.2.4 Abnormal Conditions

If the RADIO LINK ADDITION REQUEST message includes a *C-ID* IE corresponding to a cell reserved for operator use and the Permanent NAS UE Identity is not available in the DRNC for the considered UE Context, the DRNC shall reject the procedure for this particular Radio Link and send the RADIO LINK ADDITION FAILURE message.

[FDD – If the RADIO LINK ADDITION REQUEST message includes the *Transmission Gap Pattern Sequence Status* IEs in the *Active Pattern Sequence Information* IE and it does not address exactly all ongoing compressed mode patterns the DRNS shall reject the Radio Link Addition procedure and shall respond with a RADIO LINK ADDITION FAILURE message with the *Cause* IE value "Invalid CM settings".]

[FDD – If the RADIO LINK ADDITION REQUEST message is used to establish a new RL without compressed mode when compressed mode is active for the existing RL(s) (as specified in subclause 8.3.2.2), and if at least one of the new RLs is to be established in a cell that has the same UARFCN (both UL and DL) as at least one cell with an already existing RL, the DRNS shall reject the Radio Link Addition procedure and shall respond with a RADIO LINK ADDITION FAILURE message with the cause value "Invalid CM settings".]

[FDD – If the power balancing is active with the Power Balancing Adjustment Type of the UE Context set to "Individual" in the existing RL(s) and if the *DL Reference Power* IEs are included in the *RL Information* IE but the *DL Reference Power* IE is not present for each RL in the *RL Information* IE, the DRNC shall reject the Radio Link Addition procedure and shall respond with a RADIO LINK ADDITION FAILURE message.]

[FDD – If the RADIO LINK ADDITION REQUEST message includes the *DL Reference Power* IEs in the *RL Information* IE but the power balancing is not active in the existing RL(s) or the power balancing is active with the Power Balancing Adjustment Type of the UE Context set to "Common" in the existing RL(s), the DRNC shall reject the Radio Link Addition procedure and shall respond with a RADIO LINK ADDITION FAILURE message with the cause value "Power Balancing status not compatible".]

[FDD – If the RADIO LINK ADDITION REQUEST message includes the *Enhanced Primary CPICH Ec/No* IE, but not the *Primary CPICH Ec/No* IE, then the DRNC shall reject the procedure using the RADIO LINK ADDITION FAILURE message.]

If the RADIO LINK ADDITION REQUEST message includes the *Transport Layer Address* IE and the *Binding ID* IE in the *RL Specific DCH Information* IE [FDD – or for an E-DCH MAC-d flow in *RL Specific E-DCH Information* IE] included in the *RL Information* IE for a specific RL and the *Diversity Control Field* IE is set to "Must" [FDD – or the RL is combined with existing E-DCH RL which transport bearer is not established in the DRNS], the DRNC shall reject the Radio Link Addition procedure and respond with the RADIO LINK ADDITION FAILURE message.

If ALCAP is not used, if the RADIO LINK ADDITION REQUEST message does not include the *Transport Layer Address* IE and the *Binding ID* IE in the *RL Specific DCH Information* IE nor *RL Specific E-DCH Information* IE in the *RL Information* IE for a specific RL and the *Diversity Control Field* IE is set to "May", the DRNC shall reject the Radio Link Addition procedure and respond with the RADIO LINK ADDITION FAILURE message.

If ALCAP is not used, if the RADIO LINK ADDITION REQUEST message does not include the *Transport Layer Address* IE and the *Binding ID* IE in the *RL Specific DCH Information* IE in the *RL Information* IE for a specific RL and the *Diversity Control Field* IE is set to "Must Not", the DRNC shall reject the Radio Link Addition procedure and respond with the RADIO LINK ADDITION FAILURE message.

If ALCAP is not used, if the RADIO LINK ADDITION REQUEST message does not include the *Transport Layer Address* IE and the *Binding ID* IE in [FDD – the *RL Specific E-DCH Information* IE in the *RL Information* IE for the first E-DCH RL][TDD – the *E-DCH MAC-d Flows Information TDD* IE], the DRNC shall reject the Radio Link Addition procedure and respond with the RADIO LINK ADDITION FAILURE message.

If ALCAP is not used, if the RADIO LINK ADDITION REQUEST message does not include the *Transport Layer Address* IE and the *Binding ID* IE for an HS-DSCH MAC-d Flow in the *HS-DSCH MAC-d Flows Information* IE, the DRNC shall reject the Radio Link Addition procedure and respond with the RADIO LINK ADDITION FAILURE message.

If the RADIO LINK ADDITION REQUEST message includes the *Transport Layer Address* IE or the *Binding ID* IE, and not both are present for a transport bearer intended to be established, the DRNC shall reject the Radio Link Addition procedure and respond with the RADIO LINK ADDITION FAILURE message.

[FDD – If the RADIO LINK ADDITION REQUEST message includes the *HS-DSCH Serving Cell Change Information* IE but not the *HS-DSCH FDD Information* IE and the UE Context is not configured for HS-DSCH, then the DRNS shall reject the procedure using the RADIO LINK ADDITION FAILURE message.]

[FDD – If the RADIO LINK ADDITION REQUEST message includes the *Serving Cell Change CFN* IE but neither the *Serving E-DCH RL* IE nor the *HS-DSCH Serving Cell Change Information* IE, then the DRNS shall reject the procedure using the RADIO LINK ADDITION FAILURE message.]

[FDD – If the RADIO LINK ADDITION REQUEST message includes the *Serving E-DCH RL* IE but the UE Context is not configured for E-DCH, then the DRNS shall reject the procedure using the RADIO LINK ADDITION FAILURE message.]

[FDD – If the *E-DCH FDD Information* IE is present in the RADIO LINK ADDITION REQUEST message, but the *E-DPCH Information* IE is not present, then the DRNS shall reject the procedure using the RADIO LINK ADDITION FAILURE message.]

[FDD – If the RADIO LINK ADDITION REQUEST message includes the *E-DCH RL Indication* IE set to "E-DCH", but no *E-DCH FDD Information* IE, and the UE Context is not configured for E-DCH, then the DRNC shall reject the procedure using the RADIO LINK ADDITION FAILURE message.]

[FDD – If the RADIO LINK ADDITION REQUEST message includes the *E-DCH FDD Information* IE but no *E-DCH RL Indication* IE set to "E-DCH", then the DRNC shall reject the procedure using the RADIO LINK ADDITION FAILURE message.]

[TDD – If the RADIO LINK ADDITION REQUEST message includes the *HS-PDSCH RL-ID* IE not equal to the *RL ID* IE, the DRNC shall reject the procedure using the RADIO LINK ADDITION FAILURE message.]

[TDD – If the RADIO LINK ADDITION REQUEST message includes the *E-DCH Serving RL* IE not equal to the *RL ID* IE, the DRNS shall reject the procedure using the RADIO LINK ADDITION FAILURE message.]

If the RADIO LINK ADDITION REQUEST message contains the *HS-PDSCH RL ID* IE [FDD – in the *HS-DSCH Serving Cell Change Information* IE] and/or *Serving E-DCH RL* IE and if both HS-DSCH and E-DCH are configured in the DRNS but the Serving HS-DSCH Radio Link and the Serving E-DCH Radio Link are not in the same cell then the DRNC shall reject the procedure using the RADIO LINK ADDITION FAILURE message.

[FDD – If the RADIO LINK ADDITION REQUEST message contains the *HS-DSCH Serving Cell Change Information* IE and the *E-DPCH Information* IE which includes the *HS-DSCH Configured Indicator* IE set as "HS-DSCH not configured" then the DRNC shall reject the procedure using the RADIO LINK ADDITION FAILURE message.]

If the RADIO LINK ADDITION REQUEST message includes the *Maximum MAC-d PDU Size Extended* IE for a Priority Queue in the *HS-DSCH MAC-d Flows Information* IE in the *HS-DSCH Information* IE [FDD – in the *HS-DSCH Information* IE in the *HS-DSCH Information* IE [FDD – in the *HS-DSCH Serving Cell Change Information*] has the value "Indexed MAC-d PDU Size", the DRNC shall reject the procedure using the RADIO LINK ADDITION FAILURE message.

If the RADIO LINK ADDITION REQUEST message does not include the *Maximum MAC-d PDU Size Extended* IE for a Priority Queue in the *HS-DSCH MAC-d Flows Information* IE in the *HS-DSCH Information* IE [FDD – in the *HS-DSCH Information* IE in the *HS-DSCH Information* IE [FDD – in the *HS-DSCH Serving Cell Change Information*] has the value "Flexible MAC-d PDU Size", the DRNC shall reject the procedure using the RADIO LINK ADDITION FAILURE message.

[FDD – If the RADIO LINK ADDITION REQUEST message contains, for at least one logical channel, the *Maximum MAC-d PDU Size Extended* IE in the *E-DCH MAC-d Flows Information* IE in the *E-DCH FDD Information* IE and there exist a logical channel for which the *Maximum MAC-d PDU Size Extended* IE in the *E-DCH MAC-d Flows Information* IE in the *E-DCH FDD Information* IE is not present, the DRNC shall reject the procedure using the RADIO LINK ADDITION FAILURE message.]

[TDD – If the RADIO LINK ADDITION REQUEST message contains, for at least one logical channel, the *Maximum MAC-d PDU Size Extended* IE in the *E-DCH MAC-d Flows Information TDD* IE in the *E-DCH Information* IE, and there exist a logical channel for which the *Maximum MAC-d PDU Size Extended* IE in the *E-DCH MAC-d Flows Information TDD* IE in the *E-DCH Information* IE is not present, the DRNC shall reject the procedure using the RADIO LINK ADDITION FAILURE message.]

[FDD – If the RADIO LINK ADDITION REQUEST message contains the *Transport Bearer Not Requested Indicator* IE for a DCH but the DCH is configured to be included as a part of the downlink CCTrCH, the DRNC shall reject the procedure using the RADIO LINK ADDITION FAILURE message.]

[FDD – If the RADIO LINK ADDITION REQUEST message contains the MIMO Activation Indicator IE, Sixtyfour QAM Usage Allowed Indicator IE set to "Allowed", the Additional HS Cell Information RL Addition IE and/or the Single Stream MIMO Activation Indicator IE, but does not contain the HS-DSCH MAC-d PDU Size Format IE set to "Flexible MAC-d PDU Size", then the DRNC shall reject the procedure using the RADIO LINK ADDITION FAILURE message.]

[FDD – If the RADIO LINK ADDITION REQUEST message contains the *Serving E-DCH RL ID* IE but contains the *Transport Bearer Not Requested Indicator* IE in the RL Specific E-DCH Information for the new Serving E-DCH RL or there is at least one E-DCH MAC-d flow which transport bearer was not configured in the existing E-DCH RL to be combined with the Serving E-DCH RL, the DRNC shall reject the procedure using the RADIO LINK ADDITION FAILURE message.]

[FDD – If the RADIO LINK ADDITION REQUEST message includes the *Transport Bearer Not Requested Indicator* IE for a DCH or an E-DCH MAC-d Flow for a specific RL and the specific RL is combined with the existing RL which the transport bearer is established for the DCH or the E-DCH MAC-d Flow in DRNS, the DRNC shall reject the procedure using the RADIO LINK ADDITION FAILURE message.]

[FDD – If the RADIO LINK ADDITION REQUEST message contains the *Additional HS Cell Information RL Addition* IE indicating a secondary serving cell that is not in the same Node B as the new serving HS-DSCH cell, then the DRNC shall reject the procedure using the RADIO LINK ADDITION FAILURE message]

[FDD – If the RADIO LINK ADDITION REQUEST message contains the *Additional HS Cell Information RL Addition* IE and if the HS-DSCH is not configured in the DRNS Communication Context and the *HS-DSCH Information* IE is not present, then the DRNS shall reject the procedure using the RADIO LINK SETUP FAILURE message.]

If the RADIO LINK ADDITION REQUEST message includes *DL RLC PDU Size Format* IE for a Priority Queue in the *HS-DSCH MAC-d Flows Information* IE in the *HS-DSCH Information* IE [FDD – in the *HS-DSCH Serving Cell Change Information* IE] set to "Flexible RLC PDU Size", *HS-DSCH MAC-d PDU Size Format* IE in the *HS-DSCH Information* IE [FDD – in the *HS-DSCH Serving Cell Change Information* IE] has the value "Indexed MAC-d PDU Size", the DRNC shall reject the procedure using the RADIO LINK ADDITION FAILURE message.

If the RADIO LINK ADDITION REQUEST message does not include the *Maximum MAC-d PDU Size Extended* IE for a Priority Queue in the *HS-DSCH MAC-d Flows Information* IE in the *HS-DSCH Information* IE [FDD – in the *HS-DSCH Information* IE] and the *DL RLC PDU Size Format* IE in the *HS-DSCH Information* IE [FDD – in the *HS-DSCH Serving Cell Change Information* IE] has the value "Flexible RLC PDU Size", the DRNC shall reject the procedure using the RADIO LINK ADDITION FAILURE message.

[FDD – If the RADIO LINK ADDITION REQUEST message contains a MIMO Activation Indicator IE and a Single Stream MIMO Activation Indicator IE in the HS-DSCH FDD Information IE in the HS-DSCH Serving Cell Change Information IE or in the HS-DSCH FDD Secondary Serving Information IE in the Additional HS Cell Information RL Addition IE, then the DRNC shall reject the procedure using the RADIO LINK ADDITION FAILURE message.]

[FDD – If the RADIO LINK ADDITION REQUEST message contains the *Additional E-DCH Cell Information RL Setup Req* IE and if the *E-DPCH Information* IE is not present or the E-DPCH Information was not configured in the UE Context, then the DRNS shall reject the procedure using the RADIO LINK ADDITION FAILURE message.]

[FDD – If the RADIO LINK ADDITION REQUEST message contains the *Additional E-DCH Cell Information RL Add Req* IE and there exist a logical channel for which the *Maximum MAC-d PDU Size Extended* IE in the *E-DCH MAC-d Flows Information* IE in the *E-DCH FDD Information* IE is not present, the DRNS shall reject the procedure using the RADIO LINK ADDITION FAILURE message.]

[FDD – If the RADIO LINK ADDITION REQUEST message contains the *Additional E-DCH Cell Information RL Add Req* IE and the *C-ID* IE is not included in the *Additional E-DCH RL Specific Information To Setup* IE in the *Additional E-DCH FDD Setup Information* IE in the *Additional E-DCH Cell Information Setup* IE, but the Radio Link indicated by *the E-DCH Additional RL ID* IE is not configured in the current UE context as a Secondary Serving HS-DSCH radio link without any configured Additional E-DCH, the DRNS shall reject the procedure using the RADIO LINK ADDITION FAILURE message.]

[FDD – If the RADIO LINK ADDITION REQUEST message contains the *Diversity Mode* IE in the *HS-DSCH FDD Secondary Serving Information* IE in the *Additional HS Cell Information RL Addition* IE and the secondary serving HS-DSCH is already configured in the UE Context, then the DRNS shall reject the procedure using the RADIO LINK ADDITION FAILURE message.]

[FDD – If the secondary serving HS-DSCH is not configured in the UE Context and if the RADIO LINK ADDITION REQUEST message contains in the *HS-DSCH FDD Secondary Serving Information* IE in the *Additional HS Cell Information RL Addition* IE the *Diversity Mode* IE not set to "None" but not the *Transmit Diversity Indicator* or contains the *Transmit Diversity Indicator* but not the *Diversity Mode* IE not set to "None", then the DRNS shall reject the procedure using the RADIO LINK SETUP FAILURE message.]

8.3.3 Radio Link Deletion

8.3.3.1 General

The Radio Link Deletion procedure is used to release the resources in a DRNS for one or more established radio links towards a UE.

This procedure shall use the signalling bearer connection for the relevant UE Context.

The Radio Link Deletion procedure may be initiated by the SRNC at any time after establishing a Radio Link.

8.3.3.2 Successful Operation

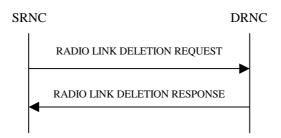


Figure 9: Radio Link Deletion procedure, Successful Operation

The procedure is initiated with a RADIO LINK DELETION REQUEST message sent from the SRNC to the DRNC.

Upon receipt of this message, the DRNS shall delete the radio link(s) identified by the *RL ID* IE(s) in the message, shall release all associated resources and shall respond to the SRNC with a RADIO LINK DELETION RESPONSE message.

If the radio link(s) to be deleted represent the last radio link(s) for the UE in the DRNS and if the UE is not using any common resources in the DRNS, then the DRNC shall release the UE Context.

[FDD – After deletion of the RL(s), the UL out-of-sync algorithm defined in ref. [10] shall for each of the remaining RL Set(s) use the maximum value of the parameters N_OUTSYNC_IND and T_RLFAILURE that are configured in the cells supporting the radio links of the RL Set. The UL in-sync algorithm defined in ref. [10] shall for each of the remaining RL Set(s) use the minimum value of the parameters N_INSYNC_IND that are configured in the cells supporting the radio links of the RL Set.]

[FDD – If the RL indicated by the *RL ID* IE in the RADIO LINK DELETION REQUEST message is the serving HS-DSCH Radio link and a related secondary serving HS-DSCH Radio Link exists in the DRNS, the DRNC shall delete the secondary serving HS-DSCH Radio Link.]

[FDD – If the RL indicated by the *RL ID* IE in the RADIO LINK DELETION REQUEST message is the secondary serving HS-DSCH Radio link, the DRNC shall delete the secondary serving HS-DSCH Radio Link.]

8.3.3.3 Unsuccessful Operation

_

8.3.3.4 Abnormal Conditions

If the RL indicated by the *RL ID* IE does not exist, the DRNC shall respond with the RADIO LINK DELETION RESPONSE message.

8.3.4 Synchronised Radio Link Reconfiguration Preparation

8.3.4.1 General

The Synchronised Radio Link Reconfiguration Preparation procedure is used to prepare a new configuration of Radio Link(s) related to one UE-UTRAN connection within a DRNS.

This procedure shall use the signalling bearer connection for the relevant UE Context.

The Synchronised Radio Link Reconfiguration Preparation procedure shall not be initiated if a Prepared Reconfiguration exists, as defined in subclause 3.1.

8.3.4.2 Successful Operation




Figure 10: Synchronised Radio Link Reconfiguration Preparation procedure, Successful Operation

The Synchronised Radio Link Reconfiguration Preparation procedure is initiated by the SRNC by sending the RADIO LINK RECONFIGURATION PREPARE message to the DRNC.

Upon receipt, the DRNS shall reserve necessary resources for the new configuration of the Radio Link(s) according to the parameters given in the message. Unless specified below, the meaning of parameters is specified in other specifications.

If the RADIO LINK RECONFIGURATION PREPARE message includes the *Allowed Queuing Time* IE the DRNS may queue the request the time corresponding to the value of the *Allowed Queuing Time* IE before starting to execute the request.

The DRNS shall prioritise resource allocation for the RL(s) to be modified according to Annex A.

If the *UE Aggregate Maximum Bit Rate* IE is contained in the RADIO LINK RECONFIGURATION PREPARE message, the DRNS shall, if supported, store the received UE Aggregate Maximum Bit Rate parameters to control the aggregate data rate of non GBR traffic for this UE.

DCH Modification:

If the RADIO LINK RECONFIGURATION PREPARE message includes any *DCHs To Modify* IEs, the DRNS shall treat them each as follows:

- If the *DCHs To Modify* IE includes multiple *DCH Specific Info* IEs then the DRNS shall treat the DCHs in the *DCHs To Modify* IE as a set of co-ordinated DCHs. The DRNS shall include these DCHs in the new configuration only if it can include all of them in the new configuration.
- If the *DCHs To Modify* IE includes the *UL FP Mode* IE for a DCH or a set of co-ordinated DCHs to be modified, the DRNS shall apply the new FP Mode in the Uplink of the user plane for the DCH or the set of co-ordinated DCHs in the new configuration.
- If the *DCHs To Modify* IE includes the *ToAWS* IE for a DCH or a set of co-ordinated DCHs to be modified, the DRNS shall apply the new ToAWS in the user plane for the DCH or the set of co-ordinated DCHs in the new configuration.
- If the *DCHs To Modify* IE includes the *ToAWE* IE for a DCH or a set of co-ordinated DCHs to be modified, the DRNS shall apply the new ToAWE in the user plane for the DCH or the set of co-ordinated DCHs in the new configuration.
- If the *DCHs To Modify* IE contains a *DCH Specific Info* IE which includes the *Frame Handling Priority* IE for a DCH to be modified, the DRNS should store this information for this DCH in the new configuration. The received Frame Handling Priority should be used when prioritising between different frames in the downlink on the radio interface in congestion situations within the DRNS once the new configuration has been activated.
- If the *DCHs To Modify* IE contains a *DCH Specific Info* IE which includes the *Traffic Class* IE for a DCH to be modified, the DRNS should store this information for this DCH in the new configuration. The *Traffic Class* IE may be used to determine the transport bearer characteristics to apply between DRNC and Node B for the related DCH or set of co-ordinated DCHs. The DRNC should ignore the *Traffic Class* IE if the *TrCH Source Statistics Descriptor* IE for this DCH indicates the value "RRC".
- [FDD If the *DCHs to Modify* IE contains a *DCH Specific Info* IE which includes the *Unidirectional DCH indicator* IE set to "Uplink DCH only", the DRNS shall ignore the *Transport Format Set* IE for the downlink for this DCH. As a consequence this DCH is not included as a part of the downlink CCTrCH.]

- [FDD If the *DCHs to Modify* IE contains a *DCH Specific Info* IE which includes the *Unidirectional DCH indicator* IE set to "Downlink DCH only", the DRNS shall ignore the *Transport Format Set* IE for the uplink for this DCH. As a consequence this DCH is not included as a part of the uplink CCTrCH.]
- If the *DCHs To Modify* IE contains a *DCH Specific Info* IE which includes the *Transport Format Set* IE for the UL of a DCH to be modified, the DRNS shall apply the new Transport Format Set in the Uplink of this DCH in the new configuration.
- If the *DCHs to Modify* IE includes the *TNL QoS* IE for a DCH or a set of co-ordinated DCHs to be modified and if ALCAP is not used, the DRNS may store this information for this DCH in the new configuration. The *TNL QoS* IE may be used to determine the transport bearer characteristics to apply in the uplink for the related DCH or set of co-ordinated DCHs.
- If the *DCHs To Modify* IE contains a *DCH Specific Info* IE which includes the *Transport Format Set* IE for the DL of a DCH to be modified, the DRNS shall apply the new Transport Format Set in the Downlink of this DCH in the new configuration.
- If the *DCHs To Modify* IE contains a *DCH Specific Info* IE which includes the *Allocation/Retention Priority* IE, the DRNS shall apply the new Allocation/Retention Priority to this DCH in the new configuration according to Annex A.
- [TDD If the *DCHs To Modify* IE includes the *CCTrCH ID* IE for the UL, the DRNS shall map the DCH onto the referenced UL CCTrCH in the new configuration.]
- [TDD If the *DCHs To Modify* IE includes the *CCTrCH ID* IE for the DL, the DRNS shall map the DCH onto the referenced DL CCTrCH in the new configuration.]
- If the *DCHs To Modify* IE contains a *DCH Specific Info* IE which includes the *Guaranteed Rate Information* IE, the DRNS shall treat the included IEs according to the following:
 - If the *Guaranteed Rate Information* IE includes the *Guaranteed UL Rate* IE, the DRNS shall apply the new Guaranteed Rate in the uplink of this DCH in the new configuration. The DRNS may decide to request the SRNC to limit the user rate in the uplink of the DCH at any point in time after activating the new configuration. The DRNS may request the SRNC to reduce the user rate of the uplink of the DCH below the guaranteed bit rate, however, whenever possible the DRNS should request the SRNC to reduce the user rate between the maximum bit rate and the guaranteed bit rate.
 - If the *Guaranteed Rate Information* IE includes the *Guaranteed DL Rate* IE, the DRNS shall apply the new Guaranteed Rate in the downlink of this DCH in the new configuration. The DRNS may decide to request the SRNC to limit the user rate in the downlink of the DCH at any point in time after activating the new configuration. The DRNS may request the SRNC to reduce the user rate of the downlink of the DCH below the guaranteed bit rate, however, whenever possible the DRNS should request the SRNC to reduce the user rate between the maximum bit rate and the guaranteed bit rate.

DCH Addition:

If the RADIO LINK RECONFIGURATION PREPARE message includes any *DCHs To Add* IEs, the DRNS shall treat them each as follows:

- The DRNS shall reserve necessary resources for the new configuration of the Radio Link(s) according to the parameters given in the message and include these DCH in the new configuration.
- If the *DCH Information* IE includes a *DCHs To Add* IE with multiple *DCH Specific Info* IEs, the DRNS shall treat the DCHs in the *DCHs To Add* IE as a set of co-ordinated DCHs. The DRNS shall include these DCHs in the new configuration only if it can include all of them in the new configuration.
- If the *DCH Specific Info* IE includes the *Unidirectional DCH Indicator* IE set to "Uplink DCH only", the DRNS shall ignore the *Transport Format Set* IE for the downlink for this DCH. As a consequence this DCH is not included as a part of the downlink CCTrCH.
- If the *DCH Specific Info* IE includes the *Unidirectional DCH Indicator* IE set to "Downlink DCH only", the DRNS shall ignore the *Transport Format Set* IE for the uplink for this DCH. As a consequence this DCH is not included as a part of the uplink CCTrCH.

- [FDD For each DCH which do not belong to a set of co-ordinated DCHs and which includes a *QE-Selector* IE set to "selected", the DRNS shall use the Transport channel BER from that DCH for the QE in the UL data frames. If no Transport channel BER is available for the selected DCH, the DRNS shall use the Physical channel BER for the QE, ref. [4]. If the *QE-Selector* IE is set to "non-selected", the DRNS shall use the Physical channel BER for the QE in the UL data frames, ref. [4].]
- For a set of co-ordinated DCHs, the DRNS shall use the Transport channel BER from the DCH with the *QE-Selector* IE set to "selected" for the QE in the UL data frames, ref. [4]. [FDD If no Transport channel BER is available for the selected DCH, the DRNS shall use the Physical channel BER for the QE, ref. [4]. If all DCHs have the *QE-Selector* IE set to "non-selected", the DRNS shall use the Physical channel BER for the QE, ref. [4].] [TDD If no Transport channel BER is available for the selected DCH, the DRNS shall use 0 for the QE, ref. [4].]
- The DRNS should store the *Frame Handling Priority* IE received for a DCH to be added in the new configuration. The received Frame Handling Priority should be used when prioritising between different frames in the downlink on the Uu interface in congestion situations within the DRNS once the new configuration has been activated.
- If the *TNL QoS* IE is included for a DCH or a set of co-ordinated DCHs and if ALCAP is not used, the DRNS may use this information to determine the transport bearer characteristics to apply for the uplink for the related DCH or set of co-ordinated DCHs.
- The DRNS should store the *Traffic Class* IE received for a DCH to be added in the new configuration. The *Traffic Class* IE may be used to determine the transport bearer characteristics to apply between DRNC and Node B for the related DCH or set of co-ordinated DCHs. The DRNC should ignore the *Traffic Class* IE if the *TrCH Source Statistics Descriptor* IE indicates the value "RRC".
- The DRNS shall use the included *UL FP Mode* IE for a DCH or a set of co-ordinated DCHs to be added as the new FP Mode in the Uplink of the user plane for the DCH or the set of co-ordinated DCHs in the new configuration.
- The DRNS shall use the included *ToAWS* IE for a DCH or a set of co-ordinated DCHs to be added as the new Time of Arrival Window Startpoint in the user plane for the DCH or the set of co-ordinated DCHs in the new configuration.
- The DRNS shall use the included *ToAWE* IE for a DCH or a set of co-ordinated DCHs to be added as the new Time of Arrival Window Endpoint in the user plane for the DCH or the set of co-ordinated DCHs in the new configuration.
- [3.84Mcps TDD The DRNC shall include the *Secondary CCPCH Info TDD* IE in the RADIO LINK RECONFIGURATION READY message if at least one DSCH or USCH exists in the new configuration.]
- [1.28Mcps TDD The DRNC shall include the *Secondary CCPCH Info TDD LCR* IE in the RADIO LINK RECONFIGURATION READY message if at least one DSCH or USCH exists in the new configuration.]
- [7.68Mcps TDD The DRNC shall include the *Secondary CCPCH Info TDD 7.68Mcps* IE in the RADIO LINK RECONFIGURATION READY message if at least one DSCH or USCH exists in the new configuration.]
- If the *DCHs To Add* IE contains a *DCH Specific Info* IE which includes the *Guaranteed Rate Information* IE, the DRNS shall treat the included IEs according to the following:
 - If the *Guaranteed Rate Information* IE includes the *Guaranteed UL Rate* IE, the DRNS shall apply the new Guaranteed Rate in the uplink of this DCH in the new configuration. The DRNS may decide to request the SRNC to limit the user rate of the uplink of the DCH at any point in time after activating the new configuration. The DRNS may request the SRNC to reduce the user rate of the uplink of the DCH below the guaranteed bit rate, however, whenever possible the DRNS should request the SRNC to reduce the user rate between the maximum bit rate and the guaranteed bit rate. If the *DCH Specific Info* IE in the *DCHs To Add* IE does not include the *Guaranteed UL Rate* IE, the DRNS shall not limit the user rate of the uplink of the DCH.
 - If the *Guaranteed Rate Information* IE includes the *Guaranteed DL Rate* IE, the DRNS shall apply the new Guaranteed Rate in the downlink of this DCH in the new configuration. The DRNS may decide to request the SRNC to limit the user rate of the downlink of the DCH at any point in time after activating the new configuration. The DRNS may request the SRNC to reduce the user rate of the downlink of the DCH below

the guaranteed bit rate, however, whenever possible the DRNS should request the SRNC to reduce the user rate between the maximum bit rate and the guaranteed bit rate. If the *DCH Specific Info* IE in the *DCHs To Add* IE does not include the *Guaranteed DL Rate* IE, the DRNS shall not limit the user rate of the downlink of the DCH.

- [TDD The DRNS shall apply the *CCTrCH ID* IE (for the DL) in the Downlink of this DCH in the new configuration.]
- [TDD The DRNS shall apply the *CCTrCH ID* IE (for the UL) in the Uplink of this DCH in the new configuration.]

DCH Deletion:

If the RADIO LINK RECONFIGURATION PREPARE message includes any *DCH To Delete*, the DRNS shall not include the referenced DCHs in the new configuration.

If all of the DCHs belonging to a set of co-ordinated DCHs are requested to be deleted, the DRNS shall not include this set of co-ordinated DCHs in the new configuration.

Physical Channel Modification:

[FDD – If the RADIO LINK RECONFIGURATION PREPARE message includes an *UL DPCH Information* IE, the DRNS shall apply the parameters to the new configuration as follows:]

- [FDD If the *UL DPCH Information* IE includes the *Uplink Scrambling Code* IE, the DRNS shall apply this Uplink Scrambling Code to the new configuration.]
- [FDD If the *UL DPCH Information* IE includes the *Min UL Channelisation Code Length* IE, the DRNS shall apply the new Min UL Channelisation Code Length in the new configuration. The DRNS shall apply the contents of the *Max Number of UL DPDCHs* IE (if it is included) in the new configuration.]
- [FDD If the *UL DPCH Information* IE includes the *TFCS* IE, the DRNS shall use the *TFCS* IE for the UL when reserving resources for the uplink of the new configuration. The DRNS shall apply the new TFCS in the uplink of the new configuration.]
- [FDD If the *UL DPCH Information* IE includes the *UL DPCCH Slot Format* IE, the DRNS shall apply the new Uplink DPCCH *Slot Format* to the new configuration.]
- [FDD If the *UL DPCH Information* IE includes the *UL SIR Target* IE, the DRNS shall use the value for the UL inner loop power control when the new configuration is being used.]
- [FDD If the *UL DPCH Information* IE includes the *Puncture Limit* IE, the DRNS shall apply the value in the uplink of the new configuration.]
- [FDD If the *UL DPCH Information* IE includes the *Diversity Mode* IE, the DRNS shall apply diversity according to the given value.]
- [FDD If the *UL DPCH Information* IE includes the *UL DPDCH Indicator For E-DCH Operation* IE and it is set to "UL DPDCH not present", the UL DPDCH resources shall be removed from the configuration.]

[FDD – If the RADIO LINK RECONFIGURATION PREPARE message includes a *DL DPCH Information* IE and the concerned UE Context is configured to use F-DPCH in the downlink in the old configuration, the DRNS shall configure the concerned UE Context to use DPCH in the downlink in the new configuration. In this case, if at least one Transmission Gap Pattern Sequence is configured with an SF/2 downlink compressed mode method in the new configuration, the DRNC shall include the *Transmission Gap Pattern Sequence Scrambling Code Information* IE in the RADIO LINK RECONFIGURATION READY message indicating for each Channelisation Code whether the alternative scrambling code shall be used or not.]

- [FDD – If the RADIO LINK RECONFIGURATION PREPARE message includes the *DL DPCH Power Information* IE, the DRNS shall use the information contained in it for the power settings of the DL DPCH. In particular, if the received *Inner Loop DL PC Status* IE is set to "Active", the DRNS shall activate the inner loop DL power control for all RLs. If *Inner Loop DL PC Status* IE is set to "Inactive", the DRNS shall deactivate the inner loop DL power control for all RLs according to ref. [10]. Furthermore, the DRNC shall include the *DL Code Information* IE in the RADIO LINK RECONFIGURATION READY.]

[FDD – If the RADIO LINK RECONFIGURATION PREPARE message includes a *DL DPCH Information* IE, the DRNS shall apply the parameters to the new configuration as follows:]

- [FDD If the *DL DPCH Information* IE includes the *Number of DL Channelisation Codes* IE, the DRNS shall allocate given number of Downlink Channelisation Codes per Radio Link and apply the new Downlink Channelisation Code(s) to the new configuration. Each Downlink Channelisation Code allocated for the new configuration shall be included in the RADIO LINK RECONFIGURATION READY message within the *DL Code Information* IE as a *FDD DL Channelisation Code Number* IE when sent to the SRNC. If some Transmission Gap Pattern sequences using "SF/2" method are already initialised in the DRNS, DRNC shall include the *Transmission Gap Pattern Sequence Scrambling Code Information* IE in the RADIO LINK RECONFIGURATION READY message in case the DRNS selects to change the Scrambling code change method for one or more DL Channelisation Code.]
- [FDD When more than one DL DPDCH are assigned per RL, the segmented physical channel shall be mapped on to DL DPDCHs according to [8]. When *p* number of DL DPDCHs are assigned to each RL, the first pair of DL Scrambling Code and FDD DL Channelisation Code Number corresponds to "*PhCH number 1*", the second to "*PhCH number 2*", and so on until the *pth* to "*PhCH number p*".]
- [FDD If the *DL DPCH Information* IE includes the *TFCS* IE, the DRNS shall use the *TFCS* IE for the DL when reserving resources for the downlink of the new configuration. The DRNS shall apply the new TFCS in the Downlink of the new configuration.]
- [FDD If the *DL DPCH Information* IE includes the *DL DPCH Slot Format* IE, the DRNS shall apply the new slot format used in DPCH in DL.]
- [FDD If the *DL DPCH Information* IE includes the *TFCI Signalling Mode* IE, the DRNS shall apply the new signalling mode of the TFCI.]
- [FDD If the *DL DPCH Information* IE includes the *Multiplexing Position* IE, the DRNS shall apply the new parameter to define whether fixed or flexible positions of transport channels shall be used in the physical channel.]
- [FDD If the *DL DPCH Information* IE includes the *Limited Power Increase* IE set to "Used", the DRNS shall, if supported, use Limited Power Increase according to ref. [10] subclause 5.2.1 for the inner loop DL power control in the new configuration.]
- [FDD If the *DL DPCH Information* IE includes the *Limited Power Increase* IE set to "Not Used", the DRNS shall not use Limited Power Increase for the inner loop DL power control in the new configuration.]

[FDD – If the RADIO LINK RECONFIGURATION PREPARE message includes the F-DPCH Information IE, then:]

- [FDD The DRNS shall configure the concerned UE Context to use F-DPCH in the downlink in the new configuration.]
- [FDD If the *F-DPCH Information* IE includes the *F-DPCH Slot Format Support Request* IE, then the DRNS shall configure the concerned UE Context for F-DPCH Slot Format operation according to [8] and include the *F-DPCH Slot Format* IE in the RADIO LINK RECONFIGURATION READY message. If the *F-DPCH Information* IE includes the *F-DPCH Slot Format* IE, the DRNC may use the *F-DPCH Slot Format* IE to determine the F-DPCH slot format.]

[FDD – If the RADIO LINK RECONFIGURATION PREPARE message includes the *Transmission Gap Pattern Sequence Information* IE, the DRNS shall store the new information about the Transmission Gap Pattern Sequences to be used in the new Compressed Mode Configuration. Any Transmission Gap Pattern Sequences already existing in the previous Compressed Mode Configuration are replaced by the new sequences once the new Compressed Mode Configuration has been activated or once the previous Compressed Mode Configuration has been deactivated. This new Compressed Mode Configuration shall be valid in the DRNS until the next Compressed Mode Configuration is configured in the DRNS or until the last Radio Link is deleted.]

[FDD – If the RADIO LINK RECONFIGURATION PREPARE message includes the *Transmission Gap Pattern Sequence Information* IE and the *Downlink Compressed Mode Method* IE in one or more Transmission Gap Pattern Sequence within the *Transmission Gap Pattern Sequence Information* IE is set to "SF/2" and the UE Context is configured to use DPCH in the downlink in the new configuration, the DRNC shall include the *Transmission Gap Pattern Sequence Scrambling Code Information* IE in the RADIO LINK RECONFIGURATION READY message indicating for each Channelisation Code whether the alternative scrambling code shall be used or not.]

[FDD – If the RADIO LINK RECONFIGURATION PREPARE message includes an *E-DPCH Information* IE, the DRNS shall apply the parameters to the new configuration as follows:]

- [FDD If the *E-DPCH Information* IE includes the *Maximum Set of E-DPDCHs* IE, the DRNS shall apply the contents of the Maximum Set in the new configuration.]
- [FDD If the *E-DPCH Information* IE includes the *Puncture Limit* IE, the DRNS shall apply the value in the uplink of the new configuration]
- [FDD If the *E-DPCH Information* IE includes the *E-TFCS Information* IE, the DRNS shall use the *E-TFCS Information* IE for the E-DCH when reserving resources for the uplink of the new configuration. The DRNS shall apply the new TFCS in the uplink of the new configuration. If the *E-TFCS Information* IE contains the *E-DCH Minimum Set E-TFCI Validity Indicator* IE the DRNS shall ignore the value in *E-DCH Minimum Set E-TFCI* IE. If the *E-DCH Minimum Set E-TFCI validity indicator* IE is absent DRNS shall use the value for the related resource allocation operation.]
- [FDD If the *E-TFCS Information* IE in the *E-DPCH Information* IE contains the *E-DPDCH Power Interpolation* IE, the DRNS shall use the value to determine the applicable E-DPDCH power formula defined in [10]. If the *E-DPDCH Power Interpolation* IE is not present, the DRNS shall use the E-DPDCH power extrapolation formula defined in [10] if the *E-DCH FDD Information* IE is included in the RADIO LINK RECONFIGURATION PREPARE message.]
- [FDD If the *E-TFCS Information* IE in the *E-DPCH Information* IE contains the *E-TFCI Boost Information* IE, the DRNS shall use the information according to [10]. If the *E-TFCI Boost Information* IE is not present, the DRNS shall use the value "127" in the algorithm defined in [10] if the *E-DCH FDD Information* IE is included in the RADIO LINK RECONFIGURATION PREPARE message.]
- [FDD If the *E-DPCH Information* IE includes the *E-TTI* IE, the DRNS shall use the value when the new configuration is being used.]
- [FDD If the *E-DPCH Information* IE includes the *E-DPCCH Power Offset* IE, the DRNS shall use the value when the new configuration is being used.]
- [FDD If the *E-DPCH Information* IE includes the *E-RGCH 2-Index-Step* IE, the DRNS shall use the value when the new configuration is being used.]
- [FDD If the *E-DPCH Information* IE includes the *E-RGCH 3-Index-Step* IE, the DRNS shall use the value when the new configuration is being used.]
- [FDD If the *E-DPCH Information* IE includes the *E-DCH HARQ Info* IE, the DRNS shall use the value when the new configuration is being used.]
- [FDD If the *E-DPCH Information* IE includes the *HS-DSCH Configured Indicator* IE, the DRNS shall use the value when the new configuration is being used.]
- [FDD If the *E-DPCH Information* IE includes the *Minimum Reduced E-DPDCH Gain Factor* IE, then the DRNS shall use the value to determine the applicable minimum gain factor ($\beta_{ed,k,reduced,min}$) defined in [10]. For the case the *Minimum Reduced E-DPDCH Gain Factor* IE is not available for the UE Context, the DRNS may use the default value defined in [16].

[FDD – If the RADIO LINK RECONFIGURATION PREPAR message includes the *Continuous Packet Connectivity DTX-DRX Information* IE, then:]

- [FDD The DRNS shall configure the concerned UE Context for Continuous Packet Connectivity DTX operation according to [10].]
- [FDD If *DRX Information* IE is included in the *Continuous Packet Connectivity DTX-DRX Information* IE, then the DRNS shall configure the concerned UE Context for Continuous Packet Connectivity DRX operation according to [10].]

[FDD – If the RADIO LINK RECONFIGURATION PREPARE message includes the *Continuous Packet Connectivity DTX-DRX Information To Modify* IE, then:]

- [FDD If the *UE DTX DRX Offset* IE is included in the *Continuous Packet Connectivity DTX-DRX Information To Modify* IE, then the DRNS shall apply the indicated Offset in *UE DTX DRX Cycle* IE in the new configuration.]
- [FDD If the *Enabling Delay* IE is included in the *Continuous Packet Connectivity DTX-DRX Information To Modify* IE, then the DRNS shall use this value to determine the beginning of uplink transmission in the new configuration according to [10].]
- [FDD If the *DTX Information To Modify* IE is included in the *Continuous Packet Connectivity DTX-DRX Information To Modify* IE, then the DRNS shall use this information to modify the indicated DTX Information parameter in the new configuration. If the choice of *DTX Information To Modify* IE is "Deactivate", then DRX should be deactived together with DTX.]
- [FDD If the *DRX Information To Modify* IE is included in the *Continuous Packet Connectivity DTX-DRX Information To Modify* IE, then the DRNS shall use this information to modify the indicated DRX Information in the new configuration.]

[FDD – If the RADIO LINK RECONFIGURATION PREPARE message includes the *Continuous Packet Connectivity HS-SCCH less Information* IE, then:]

- [FDD The DRNS shall configure the Serving HS-DSCH Radio Link indicated by the *HS-PDSCH RL ID* IE for Continuous Packet Connectivity HS-SCCH less operation according to [10].]
- [FDD The DRNS shall allocate the HS-PDSCH codes needed for HS-SCCH less operation and include the
 Continuous Packet Connectivity HS-SCCH less Information Response IE in the RADIO LINK
 RECONFIGURATION READY message.]
- [FDD If at least one of *HS-PDSCH Second Code Support* IE is set to "True", then the DRNC shall include *HS-PDSCH Second Code Index* IE in the RADIO LINK RECONFIGURATION READY message.]

[FDD- If the RADIO LINK RECONFIGURATION PREPARE message includes the *Continuous Packet Connectivity HS-SCCH less Deactivate Indicator* IE, then the DRNS shall deactive the Continuous Packet Connectivity HS-SCCH less operation for the HS-DSCH Radio Link.]

[1.28 Mcps TDD – If the RADIO LINK RECONFIGURATION PREPARE message includes the *Continuous Packet Connectivity DRX Information LCR* IE, then the DRNS shall take account into these parameters to decide the DRX operation related parameters and configure the concerned UE Context for DRX operation according to [21] and include the parameter(s) in the *Continuous Packet Connectivity DRX Information Response LCR* IE in the RADIO LINK RECONFIGURATION READY message.]

[1.28 Mcps TDD – If the RADIO LINK RECONFIGURATION PREPARE message includes the *Continuous Packet Connectivity DRX Information To Modify LCR* IE, then:]

- [1.28 Mcps TDD If the *UE DTX DRX Offset* IE is included in the *Continuous Packet Connectivity DRX Information To Modify LCR* IE, then the DRNS shall apply the indicated Offset in *UE DTX DRX Cycle* IE in the new configuration.]
- [1.28 Mcps TDD If the *Enabling Delay* IE is included in the *Continuous Packet Connectivity DRX Information To Modify LCR* IE, then the DRNS shall use this value to determine the beginning of uplink transmission in the new configuration according to [21].]
- [1.28 Mcps TDD If the *DRX Information To Modify* IE is included in the *Continuous Packet Connectivity DRX Information To Modify LCR* IE, then the DRNS shall use this information to modify the indicated DRX Information in the new configuration.]

[1.28 Mcps TDD – If the RADIO LINK RECONFIGURATION PREPARE message includes the *HS-DSCH Semi-Persistent scheduling Information LCR* IE, then:]

- [1.28 Mcps TDD The DRNS shall configure the Serving HS-DSCH Radio Link indicated by the *HS-PDSCH RL ID* IE for HS-DSCH Semi-Persistent scheduling operation according to [21].]
- [1.28 Mcps TDD The DRNS shall allocate the HS-SICH information needed for HS-DSCH Semi-Persistent scheduling operation and include the *HS-DSCH Semi-Persistent scheduling Information Response LCR* IE in the RADIO LINK RECONFIGURATION READY message.]

- [1.28 Mcps TDD – If the *HS-DSCH Semi-Persistent Resource Reservation Indicator* IE is included in the *HS-DSCH Semi-Persistent scheduling Information LCR* IE, then the DRNS shall include *Allcoated HS-PDSCH Semi-persistent resource IE* in the RADIO LINK RECONFIGURATION READY message.]

[1.28 Mcps TDD – If the RADIO LINK RECONFIGURATION PREPARE message includes the *E-DCH Semi-Persistent scheduling Information LCR* IE, then:]

- [1.28 Mcps TDD The DRNS shall configure the Serving E-DCH Radio Link indicated by the *E-DCH Serving RL* IE for E-DCH Semi-Persistent scheduling operation according to [21].]
- [1.28 Mcps TDD If the *E-DCH Semi-Persistent Resource Reservation Indicator* IE is included in the *E-DCH Semi-Persistent scheduling Information LCR* IE, then the DRNS shall include *Allocated E-DCH Semi-persistent resource* IE in the RADIO LINK RECONFIGURATION READY message.]

[1.28 Mcps TDD – If the RADIO LINK RECONFIGURATION PREPARE message includes the *HS-DSCH Semi-Persistent scheduling Information to modify LCR* IE, then:]

- [1.28 Mcps TDD If the *Transport Block Size List* IE or/and *Repetition Period list* IE is/are included in the *HS-DSCH Semi-Persistent scheduling Information to modify LCR* IE, the DRNS shall modify the configuration of Serving HS-DSCH Radio Link indicated by the *HS-PDSCH RL ID* IE for HS-DSCH Semi-Persistent scheduling operation according to [21].
- [1.28 Mcps TDD The DRNS shall allocate the HS-SICH information needed for HS-DSCH Semi-Persistent scheduling operation and include the *HS-DSCH Semi-Persistent scheduling Information Response LCR* IE in the RADIO LINK RECONFIGURATION READY message.]
- [1.28 Mcps TDD If the *HS-DSCH Semi-Persistent Resource Reservation Indicator* IE is included in the *HS-DSCH Semi-Persistent scheduling Information to modify LCR* IE, then the DRNS shall include *Allcoated HS-PDSCH Semi-persistent resource* IE in the RADIO LINK RECONFIGURATION READY message.]
- [1.28 Mcps TDD If the *HS-DSCH Semi-Persistent scheduling operation Indicator* IE is included in the *HS-DSCH Semi-Persistent scheduling Information to modify LCR* IE, then the DRNS shall apply this information for HS-DSCH Semi-Persistent scheduling operation.]
- [1.28 Mcps TDD If the buffer size for HS-DSCH Semi-Persistent scheduling needs to be modified, then the DRNS shall include the *Buffer Size for HS-DSCH Semi-Persistent scheduling* IE in the RADIO LINK RECONFIGURATION READY message.]
- [1.28 Mcps TDD If the number of processes for HS-DSCH Semi-Persistent scheduling needs to be modified, then the DRNS shall include the *Number of Processes for HS-DSCH Semi-Persistent scheduling* IE in the RADIO LINK RECONFIGURATION READY message.]

[1.28 Mcps TDD – If the RADIO LINK RECONFIGURATION PREPARE message includes the *E-DCH Semi-Persistent scheduling Information to modify LCR* IE, then:]

- [1.28 Mcps TDD If the *Repetition Period list* IE is included in the *E-DCH Semi-Persistent scheduling Information to modify LCR* IE, the DRNS shall modify the configuration of Serving E-DCH Radio Link indicated by the *E-DCH Serving RL* IE for E-DCH Semi-Persistent scheduling operation according to [21].
- [1.28 Mcps TDD If the *E-DCH Semi-Persistent scheduling Indicator* IE is included in the *E-DCH Semi-Persistent scheduling Information to modify LCR* IE, then the DRNS shall apply this information for E-DCH Semi-Persistent scheduling operation.]
- [1.28 Mcps TDD If the *E-DCH Semi-Persistent Resource Reservation Indicator* IE is included in the *E-DCH Semi-Persistent scheduling Information to modify LCR* IE, then the DRNS shall include *Allocated E-DCH Semi-persistent resource* IE in the RADIO LINK RECONFIGURATION READY message.]

[1.28 Mcps TDD – If the RADIO LINK RECONFIGURATION PREPARE message includes the *HS-DSCH Semi-Persistent scheduling Deactivate Indicator LCR* IE, then the DRNS shall deactivate the HS-DSCH Semi-Persistent scheduling operation for the HS-DSCH Radio Link.]

[1.28 Mcps TDD – If the RADIO LINK RECONFIGURATION PREPARE message includes the *E-DCH Semi-Persistent scheduling Deactivate Indicator LCR* IE, then the DRNS shall deactivate the E-DCH Semi-Persistent scheduling operation for the E-DCH Radio Link.]

[TDD – UL/DL CCTrCH Modification]

[TDD – If the RADIO LINK RECONFIGURATION PREPARE message includes any *UL CCTrCH To Modify* IEs or *DL CCTrCH To Modify* IEs, then the DRNS shall treat them each as follows:]

- [TDD If any of the *UL CCTrCH To Modify* IEs or *DL CCTrCH To Modify* IEs includes any of the *TFCS* IE, *TFCI coding* IE, *Puncture limit* IE, or *TPC CCTrCH ID* IEs the DRNS shall apply these as the new values, otherwise the previous values specified for this CCTrCH are still applicable.]
- [TDD If any of the following listed DPCH information IEs are modified in the new prepared configuration, the DRNC shall include in the RADIO LINK RECONFIGURATION READY message the IEs indicating the new values: Repetition Period IE, Repetition Length IE, TDD DPCH Offset IE, [3.84Mcps TDD UL Timeslot Information IE,] [1.28Mcps TDD UL Timeslot Information LCR IE,] [7.68 Mcps TDD UL Timeslot Information 7.68 Mcps IE,] [3.84Mcps TDD DL Timeslot Information IE,] [1.28Mcps TDD DL Timeslot Information LCR IE,] [7.68 Mcps TDD Midamble Shift And Burst Type IE,] [1.28Mcps TDD Midamble Shift LCR IE,] [7.68 Mcps TDD Midamble Shift And Burst Type 7.68 Mcps IE,] TFCI Presence IE, [3.84Mcps TDD TDD Channelisation Code IE,] [1.28Mcps TDD and/or TDD Channelisation Code LCR IE,] [7.68 Mcps TDD TDD Channelisation Code 7.68 Mcps IE,] [1.28Mcps TDD TDD UL DPCH Time Slot Format LCR IE,] [1.28Mcps TDD TDD UL DPCH Time Slot Format LCR IE,]
- [1.28Mcps TDD If the *UL CCTrCH To Modify* IE includes the *UL SIR Target* IE, the DRNS shall use the value for the UL inner loop power control according [12] and [22] in the new configuration.]
- [TDD If any of the *DL CCTrCH To Modify* IEs includes any *TPC CCTrCH ID* IEs, the DRNS shall apply these as the new values, otherwise the previous values specified for this CCTrCH are still applicable.]
- [1.28Mcps TDD If the *UL CCTrCH to Modify* IE includes the *TDD TPC Uplink Step Size* IE, the DRNS shall apply this value to the uplink TPC step size in the new configuration.]
- [TDD If the *DL CCTrCH to Modify* IE includes the *TDD TPC Downlink Step Size* IE, the DRNS shall apply this value to the downlink TPC step size in the new configuration.]
- [1.28 Mcps TDD if the DRNS modifies, deletes or grants a new PLCCH assignment(s) to the UL CCTrCH, then the resulting PLCCH assignment(s) shall be sent to the SRNC in the RADIO LINK RECONFIGURATION READY message.]

[TDD - UL/DL CCTrCH Addition]

[TDD – If the RADIO LINK RECONFIGURATION PREPARE message includes any *UL CCTrCH To Add* IEs or *DL CCTrCH To Add* IEs, the DRNS shall include this CCTrCH in the new configuration.]

[TDD – If the RADIO LINK RECONFIGURATION PREPARE message includes any *DCHs to Add* IEs, the DRNC shall include in the RADIO LINK RECONFIGURATION READY message the DPCH information in [3.84Mcps TDD – *UL DPCH to be Added IE/DL DPCH to be Added IEs*] [1.28Mcps TDD – *UL DPCH to be Added LCR* IE/*DL DPCH to be Added LCR* IEs] [7.68 Mcps TDD – *UL DPCH to be Added 7.68 Mcps* IE/*DL DPCH to be Added 7.68 Mcps* IEs]. [3.84Mcps TDD – If no UL DPCH is active before a reconfiguration which adds an UL DPCH, and if a valid Rx Timing Deviation measurement is known in DRNC, then the DRNC shall include the *Rx Timing Deviation 3.84 Mcps Extended* IE if the cell containing the radio link is configured for extended timing advance) in the RADIO LINK RECONFIGURATION READY message]. [7.68 Mcps TDD – If no UL DPCH is active before a reconfiguration which adds an UL DPCH, and if a valid Rx Timing Deviation measurement is known in DRNC, then the DRNC shall include the *Rx Timing Deviation 7.68 Mcps* IE in the RADIO LINK RECONFIGURATION READY message].]

[TDD – If the RADIO LINK RECONFIGURATION PREPARE message includes the *TDD TPC Downlink Step Size* IE within a *DL CCTrCH To Add* IE, the DRNS shall set the TPC step size of that CCTrCH to that value, otherwise the DRNS shall use the same value as the lowest numbered DL CCTrCH in the current configuration.]

[1.28Mcps TDD – The DRNS shall use the *UL SIR Target* IE in the *UL CCTrCH To Add* IE as the UL SIR value for the inner loop power control for this CCTrCH according [12] and [22] in the new configuration.]

[TDD – If any of the *DL CCTrCH To Add* IEs includes any *TPC CCTrCH ID* IEs, the DRNS shall configure the identified UL CCTrCHs with TPC according to the parameters given in the message.]

[1.28Mcps TDD – If the *UL CCTrCH To Add* IE includes *TDD TPC Uplink Step Size* IE, the DRNS shall apply the uplink TPC step size in the new configuration.]

[1.28 Mcps TDD – if the DRNS grants a PLCCH assignment(s) to the UL CCTrCH, then the resulting PLCCH assignment(s) shall be sent to the SRNC in the RADIO LINK RECONFIGURATION READY message.]

[TDD – UL/DL CCTrCH Deletion]

[TDD – If the RADIO LINK RECONFIGURATION PREPARE message includes any *UL CCTrCH To Delete* IEs *or DL CCTrCH To Delete* IEs, the DRNS shall remove this CCTrCH in the new configuration, and the DRNC shall include in the RADIO LINK RECONFIGURATION READY message corresponding *UL DPCH to be Deleted* IEs and *DL DPCH to be Deleted* IEs.]

DL Power Control:

[FDD – If the *RL Information* IE includes the *DL Reference Power* IEs and power balancing is active, DRNS shall update the reference power of the power balancing in the indicated RL(s), if updating of power balancing parameters by the RADIO LINK RECONFIGURATION PREPARE message is supported, when the new configuration has been activated, according to subclause 8.3.15, using the *DL Reference Power* IE. If the CFN modulo the value of the *Adjustment Period* IE is not equal to 0, the power balancing continues with the old reference power until the end of the current adjustment period, and the updated reference power shall be used from the next adjustment period.]

[FDD – If updating of power balancing parameters by the RADIO LINK RECONFIGURATION PREPARE message is supported by the DRNS, the DRNC shall include the *DL Power Balancing Updated Indicator* IE in the *RL Information Response* IE for each affected RL in the RADIO LINK RECONFIGURATION READY message.]

[TDD – DSCH Addition/Modification/Deletion:]

[TDD – If the RADIO LINK RECONFIGURATION PREPARE message includes any *DSCH To Add*, *DSCH To Modify* or *DSCH To Delete* IEs, then the DRNS shall use this information to add/modify/delete the indicated DSCH channels to/from the radio link, in the same way as the DCH info is used to add/modify/release DCHs.]

[TDD – If the RADIO LINK RECONFIGURATION PREPARE message includes any *DSCH To Add* IE, then the DRNS shall use the *Allocation/Retention Priority* IE, *Scheduling Priority Indicator* IE and *TrCH Source Statistics Descriptor* IE to define a set of DSCH Priority classes each of which is associated with a set of supported MAC-c/sh SDU lengths.]

[TDD – The DRNC shall include in the RADIO LINK RECONFIGURATION READY message both the *Transport Layer Address* IE and the *Binding ID* IE for the transport bearer to be established for each added DSCH.]

[TDD – If the RADIO LINK RECONFIGURATION PREPARE message includes any *DSCH To Add* IE, then the DRNS may use the *Traffic Class* IE to determine the transport bearer characteristics to apply between DRNC and Node B for the related DSCHs.]

[TDD – If the RADIO LINK RECONFIGURATION PREPARE message includes the *TNL QoS* IE in the *DSCH TDD Information* IE and if ALCAP is not used, the DRNS may use the *TNL QoS* IE to determine the transport bearer characteristics to apply in the uplink for the related DSCH.]

[TDD – If the RADIO LINK RECONFIGURATION PREPARE message includes any *DSCH To Modify* IE, then the DRNS shall treat them each as follows:]

- [TDD The DRNC shall include in the RADIO LINK RECONFIGURATION READY message both the
 Transport Layer Address IE and the *Binding ID* IE for any new transport bearer to be established for each
 modified DSCH.]
- [TDD If the *DSCHs To Modify* IE includes the *CCTrCH ID* IE, then the DRNS shall map the DSCH onto the referenced DL CCTrCH.]
- [TDD If the *DSCHs To Modify* IE includes any of the *Allocation/Retention Priority* IE, *Scheduling Priority Indicator* IE or *TrCH Source Statistics Descriptor* IE, the DNRS shall use them to update the set of DSCH Priority classes each of which is associated with a set of supported MAC-c/sh SDU lengths.]
- [TDD If the *DSCHs To Modify* IE includes any of the *Transport Format Set* IE or *BLER* IE, the DRNS shall apply the parameters to the new configuration.]

- [TDD If the *DSCHs To Modify* IE includes the *Traffic Class* IE, the DRNS may use this information to determine the transport bearer characteristics to apply between DRNC and Node B for the related DSCHs.]
- [TDD If the *DSCHs To Modify* IE includes the *TNL QoS* IE and if ALCAP is not used, the DRNS may use the *TNL QoS* IE to determine the transport bearer characteristics to apply in the uplink for the related DSCH.]

[3.84 Mcps TDD – The DRNC shall include the *Secondary CCPCH Info TDD* IE in the RADIO LINK RECONFIGURATION READY message if a DSCH is added and at least one DCH exists in the new configuration. The DRNC shall also include the *Secondary CCPCH Info TDD* IE in the RADIO LINK RECONFIGURATION READY message if the SHCCH messages for this radio link will be transmitted over a different secondary CCPCH than selected by the UE from system information.]

[1.28 Mcps TDD – The DRNC shall include the *Secondary CCPCH Info TDD LCR* IE in the RADIO LINK RECONFIGURATION READY message if a DSCH is added and at least one DCH exists in the new configuration. The DRNC shall also include the *Secondary CCPCH Info TDD LCR* IE in the RADIO LINK RECONFIGURATION READY message if the SHCCH messages for this radio link will be transmitted over a different secondary CCPCH than selected by the UE from system information.]

[7.68 Mcps TDD – The DRNC shall include the *Secondary CCPCH Info* 7.68 Mcps TDD IE in the RADIO LINK RECONFIGURATION READY message if a DSCH is added and at least one DCH exists in the new configuration. The DRNC shall also include the *Secondary CCPCH Info* 7.68 Mcps TDD IE in the RADIO LINK RECONFIGURATION READY message if the SHCCH messages for this radio link will be transmitted over a different secondary CCPCH than selected by the UE from system information.]

[TDD – The DRNC shall include the *DSCH Initial Window Size* IE in the RADIO LINK RECONFIGURATION READY message for each DSCH, if the DRNS allows the SRNC to start transmission of MAC-c/sh SDUs before the DRNS has allocated capacity on user plane as described in [32].]

[TDD USCH Addition/Modification/Deletion]

[TDD – If the RADIO LINK RECONFIGURATION PREPARE message includes any *USCH To Modify*, *USCH To Add* or *USCH To Delete* IEs, then the DRNS shall use this information to add/modify/delete the indicated USCH channels to/from the radio link, in the same way as the DCH info is used to add/modify/release DCHs.]

[TDD – If the RADIO LINK RECONFIGURATION PREPARE message includes any *USCH To Add* IE, then, the DRNS shall use the *Allocation/Retention Priority* IE, *Scheduling Priority Indicator* IE and *TrCH Source Statistics Descriptor* IE to define a set of USCH Priority classes each of which is associated with a set of supported MAC-c/sh SDU lengths.]

[TDD – If the RADIO LINK RECONFIGURATION PREPARE message includes any *USCH To Add* IE, then the DRNS may use the *Traffic Class* IE to determine the transport bearer characteristics to apply between DRNC and Node B for the related USCHs.]

[TDD – If the RADIO LINK RECONFIGURATION PREPARE message includes any *USCH To Add* IE, if the *TNL QoS* IE is included and if ALCAP is not used, the DRNS may use the *TNL QoS* IE to determine the transport bearer characteristics to apply for the related USCHs.]

[TDD – The DRNC shall include in the RADIO LINK RECONFIGURATION READY message both the *Transport Layer Address* IE and the *Binding ID* IE for the transport bearer to be established for each added USCH.]

[TDD – If the RADIO LINK RECONFIGURATION PREPARE message includes any *USCH To Modify* IE, then the DRNS shall treat them each as follows:]

- [TDD If the *USCH To Modify* IE includes any of the *Allocation/Retention Priority* IE, *Scheduling Priority Indicator* IE or *TrCH Source Statistics Descriptor* IE, the DNRS shall use them to update the set of USCH Priority classes.]
- [TDD If the *USCH To Modify* IE includes any of the *CCTrCH ID* IE, *Transport Format Set* IE, *BLER* IE or *RB Info* IE, the DRNS shall apply the parameters to the new configuration.]
- [TDD If the *USCHs To Modify* IE includes the *Traffic Class* IE, the DRNS may use this information to determine the transport bearer characteristics to apply between DRNC and Node B for the related USCHs.]
- [3.84Mcps TDD The DRNC shall include the *Secondary CCPCH Info TDD* IE in the RADIO LINK RECONFIGURATION READY message if a USCH is added and at least one DCH exists in the new

configuration. The DRNC shall also include the *Secondary CCPCH Info TDD* IE in the RADIO LINK RECONFIGURATION READY message if the SHCCH messages for this radio link will be transmitted over a different secondary CCPCH than selected by the UE from system information.]

- [1.28Mcps TDD The DRNC shall include the Secondary CCPCH Info TDD LCR IE in the RADIO LINK RECONFIGURATION READY message if a USCH is added and at least one DCH exists in the new configuration. The DRNC shall also include the Secondary CCPCH Info TDD LCR IE in the RADIO LINK RECONFIGURATION READY message if the SHCCH messages for this radio link will be transmitted over a different secondary CCPCH than selected by the UE from system information.]
- [7.68Mcps TDD The DRNC shall include the *Secondary CCPCH Info 7.68Mcps TDD* IE in the RADIO LINK RECONFIGURATION READY message if a USCH is added and at least one DCH exists in the new configuration. The DRNC shall also include the *Secondary CCPCH Info 7.68Mcps TDD* IE in the RADIO LINK RECONFIGURATION READY message if the SHCCH messages for this radio link will be transmitted over a different secondary CCPCH than selected by the UE from system information.]
- [TDD if the *TNL QoS* IE is included and if ALCAP is not used, the DRNS may use the *TNL QoS* IE to determine the transport bearer characteristics to apply for the related USCHs.]
- [TDD The DRNC shall include in the RADIO LINK RECONFIGURATION READY message both the *Transport Layer Address* IE and the *Binding ID* IE for any new transport bearer to be established for each modified USCH.]

RL Information:

[FDD – If the *RL Information* IE includes the *DL DPCH Timing Adjustment* IE, the DRNS shall adjust the timing of the radio link accordingly in the new configuration. If the UE Context is configured to use F-DPCH in the downlink in the new configuration, the DRNC may include the *DL Code Information* IE in the RADIO LINK RECONFIGURATION READY message.]

HS-DSCH Setup:

If the HS-DSCH Information IE is present in the RADIO LINK RECONFIGURATION PREPARE message, then:

- The DRNS shall setup the requested HS-PDSCH resources on the Serving HS-DSCH Radio Link indicated by the *HS-PDSCH RL ID* IE.
- The DRNC shall include the *HARQ Memory Partitioning* IE in the [FDD *HS-DSCH FDD Information Response* IE] [TDD *HS-DSCH TDD Information Response* IE] in the RADIO LINK RECONFIGURATION READY message. [FDD The *HARQ Memory Partitioning* IE shall either contain the *HARQ Memory Partitioning Information Extension For MIMO* IE or the *Number of Processes* IE set to a value higher than "8", if the *MIMO Activation Indicator* IE is included in the *HS-DSCH Information* IE.] [1.28Mcps TDD– The *HARQ Memory Partitioning* IE shall either contain the *HARQ Memory Partitioning Information Extension For MIMO* IE or the *Number of Processes* IE set to a value higher than "8", if the *MIMO Activation Indicator* IE is included in the *HS-DSCH Information* IE.]
- The DRNC shall allocate an HS-DSCH-RNTI to the UE Context and include the *HS-DSCH-RNTI* IE in the RADIO LINK RECONFIGURATION READY message.
- The DRNS may use the *Traffic Class* IE for a specific HS-DSCH MAC-d flow to determine the transport bearer characteristics to apply between DRNC and Node B. If *TrCH Source Statistics Descriptor* IE is present with the value "RRC" in the *HS-DSCH MAC-d Flows Information* IE, then the DRNC should ignore the *Traffic Class* IE.
- If the *TNL QoS* IE is included for a MAC-d flow and if ALCAP is not used, the *TNL QoS* IE may be used by the DRNS to determine the transport bearer characteristics to apply in the uplink between the DRNS and the SRNC for the related MAC-d flow.
- If fields are to be included in the User Plane by the SRNC to handle TNL Congestion Control for HSDPA in the DRNS, then the DRNC shall include the *User Plane Congestion Fields Inclusion* IE in the *HS-DSCH Information Response* IE.
- If the RADIO LINK RECONFIGURATION PREPARE message includes the *MAC-hs Guaranteed Bit Rate* IE for a Priority Queue in the *HS-DSCH MAC-d Flows Information* IE in the *HS-DSCH Information* IE, then the

DRNS shall use this information to optimise MAC-hs scheduling decisions for the related HSDPA Priority Queue.

- If the RADIO LINK RECONFIGURATION PREPARE message includes the *Discard Timer* IE for a Priority Queue in the *HS-DSCH MAC-d Flows Information* IE in the *HS-DSCH Information* IE, then the DRNS shall use this information to discard out-of-date MAC-hs SDUs from the related HSDPA Priority Queue.
- If the RADIO LINK RECONFIGURATION PREPARE message includes the *Maximum MAC-d PDU Size Extended* IE for a Priority Queue in the *HS-DSCH MAC-d Flows Information* IE in the *HS-DSCH Information* IE, then the DRNS shall ignore the *SID* IE and *MAC-d PDU Size* IE in the *MAC-d PDU Size Index* IE and use *Maximum MAC-d PDU Size Extended* IE to optimise capacity allocation for the related HSDPA Priority Queue.
- The DRNC shall include the *HS-DSCH Initial Capacity Allocation* IE in the [FDD *HS-DSCH FDD Information Response* IE] [TDD *HS-DSCH TDD Information Response* IE] in the RADIO LINK RECONFIGURATION READY message for every HS-DSCH MAC-d flow being established, if the DRNS allows the SRNC to start transmission of MAC-d PDUs before the DRNS has allocated capacity on user plane as described in [32] If RADIO LINK RECONFIGURATION PREPARE message includes *HS-DSCH MAC-d PDU Size Format* IE in the *HS-DSCH Information* IE set to "Flexible MAC-d PDU Size", then DRNC shall only set in the *HS-DSCH Initial Capacity Allocation* IE the values for the peer of *Scheduling Priority Indicator* IE and *Maximum MAC-d PDU Size Extended* IE to the values of the corresponding peer I in RADIO LINK RECONFIGURATION PREPARE in the *HS-DSCH MAC-d Flows Information* IE in the *HS-DSCH Information* IE for a Priority Queue including *Scheduling Priority Indicator* IE and *Maximum MAC-d PDU Size Extended* IE.
- [FDD If the RADIO LINK RECONFIGURATION PREPARE message includes the *HS-SCCH Power Offset* IE in the *HS-DSCH Information* IE, then the DRNS may use this value to determine the HS-SCCH power. The HS-SCCH Power Offset should be applied for any HS-SCCH transmission to this UE.]
- [FDD The DRNC shall include the *Measurement Power Offset* IE in the *HS-DSCH Information Response* IE in the RADIO LINK RECONFIGURATION READY message.]
- [FDD The DRNS shall allocate HS-SCCH codes corresponding to the HS-DSCH and the DRNC shall include the *HS-SCCH Specific Information Response* IE in the *HS-DSCH FDD Information Response* IE in the RADIO LINK RECONFIGURATION READY message.]
- [TDD The DRNS shall allocate HS-SCCH parameters corresponding to the HS-DSCH and the DRNC shall include the [3.84Mcps TDD HS-SCCH Specific Information Response IE] [1.28Mcps TDD HS-SCCH Specific Information Response 7.68 Mcps IE] in the HS-DSCH TDD Information Response IE in the RADIO LINK RECONFIGURATION READY message.]
- [FDD The DRNC shall include the *HS-PDSCH And HS-SCCH Scrambling Code* IE in the *HS-DSCH FDD Information Response* IE in the RADIO LINK RECONFIGURATION READY message.]
- [FDD If the RADIO LINK RECONFIGURATION PREPARE message includes the *HARQ Preamble Mode* IE in the *HS-DSCH Information* IE, then the DRNS shall use the indicated HARQ Preamble Mode as described in [10], if HS-DPCCH ACK/NACK preamble and postamble is supported. Then, in this case, if the mode 1 is applied, the DRNC shall include the *HARQ Preamble Mode Activation Indicator* IE in the *HS-DSCH Information Response* IE in the RADIO LINK RECONFIGURATION READY message. If the *HARQ Preamble Mode* IE is not included or if the mode 0 is applied, then the DRNC shall not include the *HARQ Preamble Mode Activation Indicator* IE in the *HS-DSCH Information Response* IE in the RADIO LINK RECONFIGURATION READY message.]
- If the RADIO LINK RECONFIGURATION PREPARE message includes the *HS-DSCH MAC-d PDU Size Format* IE in the *HS-DSCH Information* IE, then the DRNS shall use the indicated format in user plane frame structure for HS-DSCH channels [32] and MAC-hs [41].
- [FDD If the MIMO Activation Indicator IE is included in the HS-DSCH FDD Information IE, then:]
 - [FDD The DRNS shall activate the MIMO mode for the HS-DSCH Radio Link.]
 - [FDD The DRNS shall decide the pilot configuration and the UE reporting configuration (N/M ratio) according to [10] for MIMO and include the *MIMO Information Response* IE in the *HS-DSCH FDD Information Response* IE in the RADIO LINK RECONFIGURATION READY message.]

- [FDD If the Power Offset For S-CPICH for MIMO Request Indicator IE is included, the DRNC shall, if supported and MIMO pilot configuration with Primary and Secondary CPICH is set up on the cell with a non-zero power offset where the Serving HS-DSCH Radio Link is established, include the Power Offset For S-CPICH for MIMO IE in the HS-DSCH FDD Information Response IE in the RADIO LINK RECONFIGURATION READY message. If zero power offset the DRNC may include the Power Offset For S-CPICH for MIMO IE.]
- [1.28 Mcps TDD If the MIMO Activation Indicator IE is included in the HS-DSCH TDD Information IE, then:]
 - [1.28 Mcps TDD The DRNS shall activate the MIMO mode for the HS-DSCH Radio Link.]
 - [1.28 Mcps TDD The DRNS shall decide the SF mode for HS-PDSCH dual stream and include the *MIMO SF Mode for HS-PDSCH dual stream* IE in the *HS-DSCH TDD Information Response* IE in the RADIO LINK RECONFIGURATION READY message.]
- [FDD If the Sixtyfour QAM Usage Allowed Indicator IE is included in the HS-DSCH FDD Information IE, then the DRNS may if the value is set to "allowed" use 64 QAM for the HS-DSCH Radio Link, and the DRNS shall include the SixtyfourQAM DL Usage Indicator IE in the HS-DSCH FDD Information Response IE in the RADIO LINK RECONFIGURATION READY message.]
- [FDD If the Sixtyfour QAM Usage Allowed Indicator IE is included in the HS-DSCH FDD Information IE with value set to "not allowed", then the DRNS shall not use 64 QAM for the HS-DSCH Radio Link.]
- [FDD If the RADIO LINK RECONFIGURATION PREPARE message includes the HS-DSCH MAC-d PDU Size Format IE set to "Flexible MAC-d PDU Size" and if Sixtyfour QAM will not be used, the DRNS shall include the HS-DSCH TB Size Table Indicator IE in the HS-DSCH FDD Information Response IE in the RADIO LINK RECONFIGURATION READY message if it decides to use the octet aligned table defined in [41] for HS-DSCH Transport Block Size signalling.]
- [FDD If the *UE with enhanced HS-SCCH support indicator* IE is included in the *HS-DSCH FDD Information* IE, then the DRNS may use:]
 - [FDD a different HS-SCCH in consecutive TTIs for this UE]
 - [FDD HS-SCCH orders for the case of HS-SCCH-less operation to this UE]
- [FDD If the *UE Support Indicator Extension* IE is included in the *HS-DSCH FDD Information* IE the DRNS may use the supported HSDPA functions for this UE.]
- [FDD If secondary serving HS-DSCH is applied also in the new configuration, then any changes related to parameters that are common for both the serving and the secondary serving HS-DSCH should be applied also for the secondary serving HS-DSCH.]
- If the RADIO LINK RECONFIGURATION PREPARE message includes *DL RLC PDU Size Format* IE for a Priority Queue in the *HS-DSCH MAC-d Flows Information* IE in the *HS-DSCH Information* IE, the *DL RLC PDU Size Format* IE may be used by the DRNS to determine the allocated capacity on user plane as described in [32].
- [FDD If the RADIO LINK RECONFIGURATION PREPARE message includes the *UE Aggregate Maximum Bit Rate Enforcement Indicator* IE in the *Priority Queue Information* IE in the *HS-DSCH MAC-d Flows Information* IE in the *HS-DSCH Information* IE, the DRNS shall, if supported, consider the data of the related HSDPA Priority Queue for UE Aggregate Maximum Bit Rate Enforcement.]
- [FDD If the *Single Stream MIMO Activation Indicator* IE is included in the *HS-DSCH FDD Information* IE, then the DRNS shall activate the Single Stream MIMO for the HS-DSCH Radio Link.]
- [1.28 Mcps TDD If the *UE TS0 Capability LCR* IE is included in the *HS-DSCH TDD Information* IE, then the DRNC may include the *TS0 HS-PDSCH Indication LCR* IE in the RADIO LINK RECONFIGURATION READY message if HS-PDSCH resources could be allocated on TS0 for the UE]

[FDD – Secondary Serving HS-DSCH Setup:]

[FDD – If the *C-ID* IE is present in the *Additional HS Cell Information RL Reconf Prep* IE in the RADIO LINK RECONFIGURATION PREPARE message, then:]

- [FDD The DRNS shall setup the requested HS-PDSCH resources on the secondary serving HS-DSCH Radio Link indicated by the *HS-PDSCH RL ID* IE. Non cell specific secondary serving Radio Link and non cell specific secondary serving HS-DSCH parameters take the same values as for the serving HS-DSCH cell.]
- [FDD The DRNC shall allocate an HS-DSCH-RNTI to the UE Context and include the *HS-DSCH-RNTI* IE in the *Additional HS Cell Information Response* IE in the RADIO LINK RECONFIGURATION READY message.]
- [FDD If the RADIO LINK RECONFIGURATION PREPARE message includes the *HS-SCCH Power Offset* IE in the *HS-DSCH FDD Secondary Serving Information* IE, then the DRNS may use this value to determine the HS-SCCH power. The HS-SCCH Power Offset should be applied for any secondary serving HS-SCCH transmission to this UE.]
- [FDD The DRNC shall include the *Measurement Power Offset* IE in the *HS-DSCH FDD Secondary Serving Information Response* IE in the *Additional HS Cell Information Response* IE in the RADIO LINK RECONFIGURATION READY message.]
- [FDD The DRNS shall allocate HS-SCCH codes corresponding to the secondary serving HS-DSCH and the DRNC shall include the HS-SCCH Specific Secondary Serving Information Response IE in the HS-DSCH FDD Secondary Serving Information Response IE in the Additional HS Cell Information Response IE in the RADIO LINK RECONFIGURATION READY message.]
- [FDD If the MIMO Activation Indicator IE is included in the HS-DSCH FDD Secondary Serving Information IE, then the DRNS shall activate the MIMO mode for the secondary serving HS-DSCH Radio Link and the DRNS shall decide the pilot configuration and the UE reporting configuration (N/M ratio) according to [10] for MIMO and include the MIMO Information Response IE in the HS-DSCH FDD Secondary Serving Information Response IE in the HS-DSCH Secondary Serving Cell Change Information Response IE in the Additional HS Cell Change Information Response IE in the RADIO LINK RECONFIGURATION READY message.]
- [FDD If the *Single Stream MIMO Activation Indicator* IE is included in the *HS-DSCH FDD Secondary Serving Information* IE, then the DRNS shall activate the Single Stream MIMO mode for the secondary serving HS-DSCH Radio Link.]
- [FDD The DRNC shall include the *HS-PDSCH And HS-SCCH Scrambling Code* IE in the *HS-DSCH FDD Secondary Serving Information Response* IE in the *Additional HS Cell Information Response* IE in the RADIO LINK RECONFIGURATION READY message.]
- [FDD If the Sixtyfour QAM Usage Allowed Indicator IE is included in the HS-DSCH FDD Secondary Serving Information IE, then the DRNS may if the value is set to "allowed" use 64 QAM for the secondary serving HS-DSCH Radio Link, and the DRNS shall include the SixtyfourQAM DL Usage Indicator IE in the HS-DSCH FDD Secondary Serving Information Response IE in the Additional HS Cell Information Response IE in the RADIO LINK RECONFIGURATION READY message.]
- [FDD If the Sixtyfour QAM Usage Allowed Indicator IE is included in the HS-DSCH FDD Secondary Serving Information IE with value set to "not allowed", then the DRNS shall not use 64 QAM for the secondary serving HS-DSCH Radio Link.]
- [FDD If, in the new configuration, the UE context is configured not to use Sixtyfour QAM for the secondaery serving HS-DSCH, then the DRNC shall include the *HS-DSCH TB Size Table Indicator* IE in the *HS-DSCH FDD Secondary Serving Information Response* IE in the Additional HS Cell Information Response IE in the RADIO LINK RECONFIGURATION READY message if it decides to use the octet aligned table defined in [41] for secondary serving HS-DSCH Transport Block Size signalling.]
- [FDD If the *Diversity Mode* IE is included in the *HS-DSCH FDD Secondary Serving Information* IE, the DRNS shall apply cell specific transmit diversity configuration and if the *Diversity Mode* IE is not set to "None" the DRNS shall activate/deactivate the Transmit Diversity for the secondary serving HS-DSCH Radio Link in accordance with the *Transmit Diversity Indicator* IE in the *HS-DSCH FDD Secondary Serving Information* IE.]

Intra-DRNS Serving HS-DSCH Radio Link Change:

If the RADIO LINK RECONFIGURATION PREPARE message includes the *HS-PDSCH RL ID* IE, this indicates the new Serving HS-DSCH Radio Link:

The DRNS shall release the HS-PDSCH resources on the old Serving HS-DSCH Radio Link and setup the HS-PDSCH resources on the new Serving HS-DSCH Radio Link.

The DRNC may include the *HARQ Memory Partitioning* IE in the [FDD – *HS-DSCH FDD Information Response* IE] [TDD – *HS-DSCH TDD Information Response* IE] in the RADIO LINK RECONFIGURATION READY message. [FDD – The *HARQ Memory Partitioning* IE may contain the *HARQ Memory Partitioning Information Extension For MIMO* IE.] [1.28Mcps TDD – The *HARQ Memory Partitioning* IE may contain the *HARQ Memory Partitioning Information Extension For MIMO* IE.]

- If fields are to be included in the User Plane by the SRNC to handle TNL Congestion Control for HSDPA in the DRNS, then the DRNC shall include the *User Plane Congestion Fields Inclusion* IE in the *HS-DSCH Information Response* IE.

The DRNC shall allocate a new HS-DSCH-RNTI to the UE Context and include the *HS-DSCH-RNTI* IE in the RADIO LINK RECONFIGURATION READY message.

If a reset of the MAC-hs is not required the DRNS shall include the *MAC-hs Reset Indicator* IE in the RADIO LINK RECONFIGURATION READY message.

[FDD – The DRNC shall include the *Measurement Power Offset* IE in the *HS-DSCH Information Response* IE in the RADIO LINK RECONFIGURATION READY message.]

[FDD – The DRNS shall allocate HS-SCCH codes corresponding to the HS-DSCH and the DRNC shall include the *HS-SCCH Specific Information Response* IE in the *HS-DSCH FDD Information Response* IE in the RADIO LINK RECONFIGURATION READY message.]

[TDD – The DRNS shall allocate HS-SCCH parameters corresponding to the HS-DSCH and the DRNC shall include the [3.84Mcps TDD – *HS-SCCH Specific Information Response* IE] [1.28Mcps TDD – *HS-SCCH Specific Information Response TDD – HS-SCCH Specific Information Response 7.68 Mcps* IE] in the *HS-DSCH TDD Information Response* IE in the RADIO LINK RECONFIGURATION READY message.]

[TDD – The DRNC shall include the [3.84 Mcps TDD – *HS-PDSCH Timeslot Specific Information* IE] [1.28 Mcps TDD – *HS-PDSCH Timeslot Specific Information LCR* IE] [7.68 Mcps TDD – *HS-PDSCH Timeslot Specific Information 7.68 Mcps* IE] in the *HS-DSCH Information Response* IE in the RADIO LINK RECONFIGURATION READY message.]

[FDD – The DRNC shall include the *HS-PDSCH And HS-SCCH Scrambling Code* IE in the *HS-DSCH FDD Information Response* IE in the RADIO LINK RECONFIGURATION READY message.]

- The DRNC may include the *Transport Layer Address* IE and the *Binding ID* IE for HS-DSCH MAC-d flow in the [FDD *HS-DSCH FDD Information Response* IE] [TDD *HS-DSCH TDD Information Response* IE] in the RADIO LINK RECONFIGURATION READY message.
- If the *TNL QoS* IE is included for a MAC-d flow and if ALCAP is not used, the *TNL QoS* IE may be used by the DRNS to determine the transport bearer characteristics to apply in the uplink between the DRNS and the SRNC for the related MAC-d flow.
- [FDD If the Sixtyfour QAM Usage Allowed Indicator IE is included in the HS-DSCH Information To Modify IE and the value is set to "allowed" or if HS-DSCH Information To Modify IE is not included and the UE Context is configured with Sixtyfour QAM allowed for the serving HS-DSCH Radio Link and not used in the current configuration and then if the DRNS decides to use 64 QAM in the new configuration, then it shall include the SixtyfourQAM DL Usage Indicator IE in the HS-DSCH FDD Information Response IE in the RADIO LINK RECONFIGURATION READY message.]
- [FDD If MAC-ehs is applied in the new configuration, and if Sixtyfour QAM will not be used, the DRNS shall include the *HS-DSCH TB Size Table Indicator* IE in the *HS-DSCH FDD Information Response* IE in the RADIO LINK RECONFIGURATION READY message if it decides to use the octet aligned table defined in [41] for HS-DSCH Transport Block Size signalling.]
- [FDD If the power offset for S-CPICH for MIMO Request indicator and MIMO activation indicator have been configured in the new configuration and MIMO pilot configuration with Primary and Secondary CPICH is set up with a non-zero power offset on the cell where the Serving HS-DSCH Radio Link is established, the DRNC shall include the *Power Offset For S-CPICH for MIMO* IE in the HS-DSCH FDD Information Response IE in the RADIO LINK RECONFIGURATION READY message. If zero power offset the DRNC may include the *Power Offset For S-CPICH for MIMO* IE.]

[FDD – Intra-DRNS Secondary Serving HS-DSCH Radio Link Change:]

[FDD – If the RADIO LINK RECONFIGURATION PREPARE message includes the *C-ID* IE in the *Additional HS Cell Information RL Reconf Prep* IE and the secondary serving HS-DSCH Radio Link has been configured in the DRNS, the *HS-PDSCH RL ID* IE indicates the new Serving HS-DSCH Radio Link:]

- [FDD The DRNS shall release the HS-PDSCH resources on the old secondary serving HS-DSCH Radio Link and setup the HS-PDSCH resources on the new secondary serving HS-DSCH Radio Link. The DRNS shall remove the old secondary serving HS-PDSCH Radio Link if no E-DCH resources are allocated to the RL. Non cell specific secondary serving Radio Link and non cell specific secondary serving HS-DSCH parameters take the same values as for the serving HS-DSCH cell.]
- [FDD The DRNC shall allocate an HS-DSCH-RNTI to the UE Context and include the HS-DSCH-RNTI IE in the Additional HS Cell Information Response IE in the RADIO LINK RECONFIGURATION READY message.]
- [FDD The DRNC shall include the *Measurement Power Offset* IE in the *HS-DSCH FDD Secondary Serving Information Response* IE in the *Additional HS Cell Information Response* IE in the RADIO LINK RECONFIGURATION READY message.]
- [FDD The DRNS shall allocate HS-SCCH codes corresponding to the secondary serving HS-DSCH and the DRNC shall include the HS-SCCH Specific Secondary Serving Information Response IE in the HS-DSCH FDD Secondary Serving Information Response IE in the Additional HS Cell Information Response IE in the RADIO LINK RECONFIGURATION READY message.]
- [FDD The DRNC shall include the *HS-PDSCH And HS-SCCH Scrambling Code* IE in the *HS-DSCH FDD Secondary Serving Information Response* IE in the *Additional HS Cell Information Response* IE in the RADIO LINK RECONFIGURATION READY message.]
- [FDD If the Sixtyfour QAM Usage Allowed Indicator IE is included in the HS-DSCH FDD Secondary Serving Information To Modify IE and the value is set to "allowed" or if HS-DSCH FDD Secondary Serving Information To Modify IE is not included and the UE Context is configured with Sixtyfour QAM allowed for the secondary serving HS-DSCH Radio Link and not used in the current configuration and then if the DRNS decides to use 64 QAM for the new secondary serving HS-DSCH Radio Link, then it shall include the SixtyfourQAM DL Usage Indicator IE in the Additional HS Cell Information Response IE in the RADIO LINK RECONFIGURATION READY message.]
- [FDD If, in the new configuration, the UE context is configured not to use Sixtyfour QAM for the secondary serving HS-DSCH, the DRNS shall include the *HS-DSCH TB Size Table Indicator* IE in the *HS-DSCH FDD Secondary Serving Information Response* IE in the *Additional HS Cell Information Response* IE in the RADIO LINK RECONFIGURATION READY message if it decides to use the octet aligned table defined in [41] for secondary serving HS-DSCH Transport Block Size signalling.]

[FDD - Additional Serving E-DCH Radio Link Change to an existing additional non serving E-DCH RL:]

[FDD – If the RADIO LINK RECONFIGURATION PREPARE message includes the *C-ID* IE in the *Additional HS Cell Information RL Reconf Prep* IE and an additional non serving E-DCH RL exists in the cell indicated by the *C-ID* IE, the *HS-PDSCH RL ID* IE in the *Additional HS Cell Information RL Reconf Prep* IE indicates the new Additional Serving E-DCH Radio Link.]

- [FDD If the old Additional Serving E-DCH RL is within this DRNS, the DRNS shall de-allocate the E-AGCH resources of the old Serving Additional E-DCH Radio Link at the activation of the new configuration.]
- [FDD The DRNS shall allocate a primary E-RNTI identifier or a secondary E-RNTI identifier or both for
 the new Additional Serving E-DCH Radio Link and include these E-RNTI identifiers along with the
 channelisation code of the corresponding E-AGCH in the E-DCH FDD DL Control Channel Information IE
 in the Additional Modified E-DCH FDD Information Response IE in the Additional E-DCH Cell Information
 Response RLReconf IE in the RADIO LINK RECONFIGURATION READY message]
- [FDD The DRNS may include the Serving Grant Value IE and Primary/Secondary Grant Selector IE in the E-DCH FDD DL Control Channel Information IE in the Additional Modified E-DCH FDD Information Response IE in the Additional E-DCH Cell Information Response RLReconf IE in the RADIO LINK RECONFIGURATION READY message for the initial grant for the Additional serving E-DCH RL and may include the Default Serving Grant in DTX Cycle 2 IE.]

- [FDD If the E-DCH HARQ process allocation for 2ms TTI for scheduled transmission shall be changed, the DRNS shall allocate resources according to the new/changed configuration and include the new/changed configuration in the *HARQ Process Allocation For 2ms Scheduled Transmission Grant* IE in the *Additional Modified E-DCH FDD Information Response* IE in the *Additional E-DCH Cell Information Response* RLReconf IE in the RADIO LINK RECONFIGURATION READY message.]
- [FDD The DRNS may include the *E-RGCH/E-HICH Channelisation Code* IE and/or the *E-HICH Signature Sequence* IE and/or the *E-RGCH Signature Sequence* IE or may alternatively include the *E-RGCH Release Indicator* IE in the *E-DCH FDD DL Control Channel Information* IE in the *Additional Modified E-DCH FDD Information Response* IE in the *Additional E-DCH Cell Information Response RLReconf* IE in the RADIO LINK RECONFIGURATION READY message for every E-DCH Radio Link on secondary UL frequency in the DRNS. If the DRNS has no valid data for the *E-RGCH/E-HICH Channelisation Code* IE in the *E-DCH FDD DL Control Channel Information* IE then it shall insert the *E-RGCH and E-HICH Channelisation Code Validity Indicator* IE in the *E-DCH FDD DL Control Channel Information* IE, to indicate that the *E-RGCH/E-HICH Channelisation Code* IE contains invalid data.]

[FDD - Additional Serving E-DCH Radio Link Change to a new RL:]

[FDD – If the RADIO LINK RECONFIGURATION PREPARE message includes the *Additional E-DCH RL Specific Information To Add* IE in the *Additional E-DCH Configuration Change Information* IE in the *Additional E-DCH Cell Information RL Reconf Prep* IE and the *C-ID* IE in the *Additional HS Cell Information RL Reconf Prep* IE and there is no radio links in the cell indicated by the *C-ID* IE for the UE context, the *HS-PDSCH RL ID* IE indicates the new Additional Serving E-DCH Radio Link on secondary UL frequency.]

- [FDD If the old Additional Serving E-DCH RL is within this DRNS, the DRNS shall de-allocate the E-AGCH resources of the old Additional Serving E-DCH Radio Link at the activation of the new configuration.]
- [FDD In the new configuration the DRNS shall allocate the E-DCH resources for the new additional serving E-DCH Radio Link on the secondary UL frequency. Non cell specific E-DCH parameters shall take the same values as for the corresponding cell of the Primary uplink frequency.]
- [FDD The DRNS shall allocate a primary E-RNTI identifier or a secondary E-RNTI identifier or both for the new Additional Serving E-DCH Radio Link and include these E-RNTI identifiers along with the channelisation code of the corresponding E-AGCH in the *E-DCH FDD DL Control Channel Information* IE in the *Additional E-DCH FDD Information Response* IE in the *Additional E-DCH Cell Information Response RLReconf* IE in the RADIO LINK RECONFIGURATION READY message.]
- [FDD The DRNS may include in the *E-DCH FDD DL Control Channel Information* IE in the *Additional E-DCH FDD Information Response* IE in the *Additional E-DCH Cell Information Response RLReconf* IE in the RADIO LINK RECONFIGURATION READY message the *Serving Grant Value* IE and *Primary/Secondary Grant Selector* IE for the initial grant for the additional serving E-DCH RL and may include the *Default Serving Grant in DTX Cycle* 2 IE]
- [FDD If the E-DCH HARQ process allocation for 2ms TTI for scheduled transmission shall be changed, the DRNS shall allocate resources according to the new/changed configuration and include the new/changed configuration in the *HARQ Process Allocation For 2ms Scheduled Transmission Grant* IE in the *Additional E-DCH FDD Information Response* IE in the *Additional E-DCH Cell Information Response RLReconf* IE in the RADIO LINK RECONFIGURATION READY message.]

HS-DSCH Modification:

If the RADIO LINK RECONFIGURATION PREPARE message includes the *HS-DSCH Information To Modify* IE, then:

The DRNC shall include the HS-DSCH Initial Capacity Allocation IE for each HS-DSCH MAC-d flow being modified for which the establishment of one or several new Priority Queues was requested, if the DRNS allows the SRNC to start the transmission of MAC-d PDUs for the Priority Queue(s) being established before the DRNS has allocated capacity on user plane as described in [32]. If RADIO LINK RECONFIGURATION PREPARE message includes HS-DSCH MAC-d PDU Size Format IE in the HS-DSCH Information To Modify IE set to "Flexible MAC-d PDU Size", then DRNC shall only set in the HS-DSCH Initial Capacity Allocation IE the values for the peer of Scheduling Priority Indicator IE and Maximum MAC-d PDU Size Extended IE to the values of the corresponding peer I in RADIO LINK RECONFIGURATION PREPARE in the HS-DSCH

Information To Modify IE for a Priority Queue including Scheduling Priority Indicator IE and Maximum MAC-d PDU Size Extended IE.

- If the RADIO LINK RECONFIGURATION PREPARE message includes the *Traffic Class* IE in the *HS-DSCH Information To Modify* IE for a specific HS-DSCH MAC-d flow, the DRNS may use this information to determine the transport bearer characteristics to apply between DRNC and Node B. The DRNC should ignore the *Traffic Class* IE if the *TrCH Source Statistics Descriptor* IE for this specific HS-DSCH MAC-d flow indicates the value "RRC".
- If the *TNL QoS* IE is included for a MAC-d flow and if ALCAP is not used, the *TNL QoS* IE may be used by the DRNS to determine the transport bearer characteristics to apply in the uplink between the DRNS and the SRNC for the related MAC-d flow.
- If the RADIO LINK RECONFIGURATION PREPARE message includes the *MAC-hs Guaranteed Bit Rate* IE in the *HS-DSCH Information To Modify* IE, the DRNS shall use this information to optimise MAC-hs scheduling decisions for the related HSDPA Priority Queue.
- If the RADIO LINK RECONFIGURATION PREPARE message includes the *Discard Timer* IE for a Priority Queue in the *HS-DSCH Information To Modify* IE, then the DRNS shall use this information to discard out-of-date MAC-hs SDUs from the related HSDPA Priority Queue.
- If the RADIO LINK RECONFIGURATION PREPARE message includes the *Maximum MAC-d PDU Size Extended* IE in the *HS-DSCH Information To Modify* IE, then the DRNS shall ignore the *SID* IE and *MAC-d PDU Size* IE in the *MAC-d PDU Size Index* IE and use *Maximum MAC-d PDU Size Extended* IE to optimise capacity allocation for the related HSDPA Priority Queue.
- If the RADIO LINK RECONFIGURATION PREPARE message includes the *MAC-hs Window Size* IE or *T1* IE in the *HS-DSCH Information To Modify* IE, then the DRNS shall use the indicated values in the new configuration for the related HSDPA Priority Queue.
- If the RADIO LINK RECONFIGURATION PREPARE message includes the MAC-d PDU Size Index IE in the Modify Priority Queue choice, the DRNS shall delete the previous list of MAC-d PDU Size Index values for the related HSDPA Priority Queue and use the MAC-d PDU Size Index values indicated in the MAC-d PDU Size Index IE in the new configuration.
- [FDD If the RADIO LINK RECONFIGURATION PREPARE message includes the *CQI Feedback Cycle k* IE, the *CQI Repetition Factor* IE, the *ACK-NACK Repetition Factor* IE, the *ACK Power Offset* IE, the *NACK Power Offset* IE or the *CQI Power Offset* IE in the *HS-DSCH Information To Modify* IE, then the DRNS shall use the indicated CQI Feedback Cycle k value, the CQI Repetition Factor or the ACK-NACK Repetition Factor, ACK Power Offset, the NACK Power Offset or the CQI Power Offset in the new configuration.]
- [FDD If the *HS-SCCH Power Offset* IE is included in the *HS-DSCH Information To Modify* IE, the DRNS may use this value to determine the HS-SCCH power. The HS-SCCH Power Offset should be applied for any HS-SCCH transmission to this UE.]
- [TDD If the RADIO LINK RECONFIGURATION PREPARE message includes the *TDD ACK NACK Power Offset* IE in the *HS-DSCH Information To Modify* IE, the DRNS shall use the indicated power offset in the new configuration.]
- [FDD If the *HS-DSCH Information To Modify* IE includes the *HS-SCCH Code Change Grant* IE, then the DRNS may modify the HS-SCCH codes corresponding to the HS-DSCH. The DRNC shall then report the codes which are used in the new configuration specified in the *HS-SCCH Specific Information Response* IE in the RADIO LINK RECONFIGURATION READY message.]
- [FDD If the *HS-DSCH Information To Modify* IE includes the *HS-PDSCH Code Change Grant* IE, then the DRNS may modify the HS-PDSCH codes corresponding to the HS-DSCH. The DRNC shall then report the codes which are used in the new configuration specified in the *Continuous Packet Connectivity HS-SCCH less Information Response* IE in the RADIO LINK RECONFIGURATION READY message. If the concerned DRNS is not in Continuous Packet Connectivity HS-SCCH less mode, the SRNC shall not include the *HS-DSCH Code Change Grant* IE in the *HS-DSCH Information To Modify* IE.]
- [TDD If the *HS-DSCH Information To Modify* IE includes the *HS-SCCH Code Change Grant* IE, then the DRNS may modify the HS-SCCH parameters corresponding to the HS-DSCH. The DRNC shall then report the values for the parameters which are used in the new configuration specified in the [3.84Mcps TDD *HS-SCCH*

Specific Information Response IE] [1.28Mcps TDD – HS-SCCH Specific Information Response LCR IE] [7.68 Mcps TDD – HS-SCCH Specific Information Response 7.68 Mcps IE] in the RADIO LINK RECONFIGURATION READY message.]

- [FDD If the RADIO LINK RECONFIGURATION PREPARE message includes the *HARQ Preamble Mode* IE in the *HS-DSCH Information To Modify* IE, then the DRNS shall use the indicated HARQ Preamble Mode in the new configuration as described in [10], if HS-DPCCH ACK/NACK preamble and postamble is supported. Then, in this case, if the mode 1 is applied, the DRNC shall include the *HARQ Preamble Mode Activation Indicator* IE in the *HS-DSCH Information Response* IE in the RADIO LINK RECONFIGURATION READY message. If the *HARQ Preamble Mode* IE is not included or if the mode 0 is applied, then the DRNC shall not include the *HARQ Preamble Mode Activation Indicator* IE in the *HS-DSCH Information Response* IE in the RADIO LINK RECONFIGURATION READY message.]
- If the RADIO LINK RECONFIGURATION PREPARE message includes the *HS-DSCH MAC-d PDU Size* Format IE in the *HS-DSCH Information To Modify* IE, then the DRNS shall use, in the new configuration, the indicated format in user plane frame structure for HS-DSCH channels [32] and MAC-hs [41].
- [FDD If the RADIO LINK RECONFIGURATION PREPARE message includes the *HS-DSCH Physical Layer Category* IE in the *HS-DSCH Information To Modify* IE, the DRNS shall use this information in the new configuration.]
- [FDD If the MIMO Mode Indicator IE is included in the HS-DSCH Information To Modify IE, then:]
 - [FDD The DRNS shall activate/deactivate the MIMO mode for the HS-DSCH Radio Link in the new configuration in accordance with the *MIMO Mode Indicator* IE.]
 - [FDD If the *MIMO Mode Indicator* IE is set to "Activate", then the DRNS shall decide the pilot configuration and the UE reporting configuration (N/M ratio) according to [10] for MIMO and include the *MIMO Information Response* IE in the *HS-DSCH FDD Information Response* IE in the RADIO LINK RECONFIGURATION READY message.]
 - [FDD If the MIMO Mode Indicator IE is set to "Activate" and Power Offset For S-CPICH for MIMO Request Indicator IE is included, the DRNC shall, if supported and MIMO pilot configuration with Primary and Secondary CPICH is set up with a non-zero power offset on the cell where the Serving HS-DSCH Radio Link is established, include the Power Offset For S-CPICH for MIMO IE in the HS-DSCH FDD Information Response IE. If zero power offset the DRNC may include the Power Offset For S-CPICH for MIMO IE.]
- [FDD The DRNC may include the *HARQ Memory Partitioning* IE in the RADIO LINK RECONFIGURATION READY message. The *HARQ Memory Partitioning* IE may contain the *HARQ Memory Partitioning Information Extension For MIMO* IE.]
- [FDD If the Sixtyfour QAM Usage Allowed Indicator IE is included in the HS-DSCH Information To Modify IE, then the DRNS may if the value is set to "allowed" use 64 QAM for the HS-DSCH Radio Link, and the DRNS shall include the SixtyfourQAM DL Usage Indicator IE in the HS-DSCH FDD Information Response IE in the RADIO LINK RECONFIGURATION READY message.]
- [FDD If the *Sixtyfour QAM Usage Allowed Indicator* IE is included in the *HS-DSCH Information To Modify* IE with value set to "not allowed", then the DRNS shall not use 64 QAM for the HS-DSCH Radio Link.]
- [FDD If MAC-ehs is applied in the new configuration, and if Sixtyfour QAM will not be used, the DRNS shall include the *HS-DSCH TB Size Table Indicator* IE in the *HS-DSCH FDD Information Response* IE in the RADIO LINK RECONFIGURATION READY message if it decides to use the octet aligned table defined in [41] for HS-DSCH Transport Block Size signalling.]
- [1.28Mcps TDD If the MIMO Mode Indicator IE is included in the HS-DSCH Information To Modify IE, then:]
 - [1.28Mcps TDD The DRNS shall activate/deactivate the MIMO mode for the HS-DSCH Radio Link in the new configuration in accordance with the *MIMO Mode Indicator* IE.]
 - [1.28 Mcps TDD If the MIMO Mode Indicator IE is set to "Activate", then the DRNS shall decide the SF mode for HS-PDSCH dual stream and include the MIMO SF Mode for HS-PDSCH dual stream IE in the HS-DSCH TDD Information Response IE in the RADIO LINK RECONFIGURATION READY message.]

- [1.28Mcps TDD The DRNC may include the *HARQ Memory Partitioning* IE in the RADIO LINK RECONFIGURATION READY message. The *HARQ Memory Partitioning* IE may contain the *HARQ Memory Partitioning Information Extension For MIMO* IE.]
- [FDD Any secondary serving HS-DSCH that was applied in the old configuration shall remain in the new configuration unless it is explicitly removed.]
- [FDD If secondary serving HS-DSCH is applied also in the new configuration, then any changes related to parameters that are common for both the serving and the secondary serving HS-DSCH should be applied also for the secondary serving HS-DSCH.]
- If the RADIO LINK RECONFIGURATION PREPARE message includes *DL RLC PDU Size Format* IE for a Priority Queue in the *HS-DSCH Information To Modify* IE, the *DL RLC PDU Size Format* IE may be used by the DRNS to determine the allocated capacity on user plane as described in [32].
- [FDD If the *UE Support Indicator Extension* IE is included in the *HS-DSCH Information To Modify* IE the DRNS may use the supported HSDPA functions for this UE.]
- [FDD If the *Single Stream MIMO Mode Indicator* IE is included in the *HS-DSCH Information To Modify* IE, then the DRNS shall activate/deactivate the Single Stream MIMO for the HS-DSCH Radio Link in accordance with the *Single Stream MIMO Mode Indicator* IE.]

[FDD – Secondary Serving HS-DSCH Modification:]

[FDD – If the RADIO LINK RECONFIGURATION PREPARE message includes the *HS-DSCH FDD Secondary Serving Information To Modify* IE, then:]

- [FDD If the HS-SCCH Power Offset IE is included in the HS-DSCH FDD Secondary Serving Information To Modify IE, the DRNS may use this value to determine the HS-SCCH power. The HS-SCCH Power Offset should be applied for any secondary serving HS-SCCH transmission to this UE.]
- [FDD If the HS-DSCH FDD Secondary Serving Information To Modify IE includes the HS-SCCH Code Change Grant IE, then the DRNS may modify the HS-SCCH codes corresponding to the secondary serving HS-DSCH. The DRNC shall then report the codes which are used in the new configuration specified in the HS-SCCH Specific Secondary Serving Information Response IE in the HS-DSCH FDD Secondary Serving Information Response IE in the Additional HS Cell Information Response IE in the RADIO LINK RECONFIGURATION READY message.]
- [FDD If the MIMO Mode Indicator IE is included in the HS-DSCH FDD Secondary Serving Information To Modify IE, then the DRNS shall activate/deactivate the MIMO mode for the secondary serving HS-DSCH Radio Link in accordance with the MIMO Mode Indicator IE.]
- [FDD If the *MIMO Mode Indicator* IE is set to "Activate", then the DRNS shall decide the pilot configuration and the UE reporting configuration (N/M ratio) according to [10] for MIMO and include the *MIMO Information Response* IE in the *HS-DSCH FDD Secondary Serving Information Response* IE in the *Additional HS Cell Information Response* IE in the RADIO LINK RECONFIGURATION READY message.]
- [FDD If the Single Stream MIMO Mode Indicator IE is included in the HS-DSCH FDD Secondary Serving Information To Modify IE, then the DRNS shall activate/deactivate the Single Stream MIMO mode for the secondary serving HS-DSCH Radio Link in accordance with the Single Stream MIMO Mode Indicator IE.]
- [FDD If the Sixtyfour QAM Usage Allowed Indicator IE is included in the HS-DSCH FDD Secondary Serving Information To Modify IE, then the DRNS may if the value is set to "allowed" use 64 QAM for the secondary serving HS-DSCH Radio Link, and the DRNS shall include the SixtyfourQAM DL Usage Indicator IE in the HS-DSCH FDD Secondary Serving Information Response IE in the Additional HS Cell Information Response IE in the RADIO LINK RECONFIGURATION READY message.]
- [FDD If the Sixtyfour QAM Usage Allowed Indicator IE is included in the HS-DSCH FDD Secondary Serving Information To Modify IE with value set to "not allowed", then the DRNS shall not use 64 QAM for the secondary serving HS-DSCH Radio Link.]
- [FDD If, in the new configuration, the UE context is configured not to use Sixtyfour QAM for the secondaery serving HS-DSCH, then the DRNC shall include the *HS-DSCH TB Size Table Indicator* IE in the *HS-DSCH FDD Secondary Serving Information Response* IE in the *Additional HS Cell Information Response* IE in the

RADIO LINK RECONFIGURATION READY message if it decides to use the octet aligned table defined in [41] for secondary serving HS-DSCH Transport Block Size signalling.]

- [FDD If the *Diversity Mode* IE is included, then:]
 - [FDD- the DRNS shall apply cell specific transmit diversity configuration for the secondary serving HS-DSCH radio link according to *Diversity Mode* IE and *Transmit Diversity Indicator* IE in the *HS-DSCH FDD Secondary Serving Information To Modify* IE,]
 - [FDD If the *Diversity Mode* IE is not set to "None", the DRNS shall apply diversity for the secondary serving HS-DSCH radio link according to the value given in the *Transmit Diversity Indicator* IE in the *HS-DSCH FDD Secondary Serving Information To Modify* IE.]
- [FDD If the *Non Cell Specific Tx Diversity* IE equals "Tx Diversity" is included, the DRNS shall apply non cell specific transmit diversity configuration and reconfigure the transmit diversity setting for the secondary serving HS-DSCH radio link to the same value as defined for the serving HS-DSCH radio link in the new configuration.]

[FDD – Secondary Serving HS-DSCH Removal:]

[FDD – If the RADIO LINK RECONFIGURATION PREPARE message includes the *HS-DSCH Secondary Serving Remove* IE in the *Additional HS Cell Information RL Reconf Prep* IE, then the indicated secondary serving HS-DSCH Radio Link shall be removed.]

HS-DSCH MAC-d Flow Addition/Deletion:

If the RADIO LINK RECONFIGURATION PREPARE message includes any *HS-DSCH MAC-d Flows To Add* or *HS-DSCH MAC-d Flows To Delete* IEs, then the DRNS shall use this information to add/delete the indicated HS-DSCH MAC-d flows on the Serving HS-DSCH Radio Link. When an HS-DSCH MAC-d flow is deleted, all its associated Priority Queues shall also be removed.

If the RADIO LINK RECONFIGURATION PREPARE message includes an *HS-DSCH MAC-d Flows To Delete* IE requesting the deletion of all remaining HS-DSCH MAC-d flows for the UE Context, then the DRNC shall delete the HS-DSCH configuration from the UE Context and release the HS-PDSCH resources.

If the RADIO LINK RECONFIGURATION PREPARE message includes the *HS-DSCH MAC-d Flows To Add* IE, then:

- The DRNS may use the Traffic Class IE for a specific HS-DSCH MAC-d flow to determine the transport bearer characteristics to apply between DRNC and Node B. If TrCH Source Statistics Descriptor IE is present with the value "RRC" in the HS-DSCH MAC-d Flows Information IE, then the DRNC should ignore the Traffic Class IE.
- If the TNL QoS IE is included for a MAC-d flow and if ALCAP is not used, the TNL QoS IE may be used by the DRNS to determine the transport bearer characteristics to apply in the uplink between the DRNS and the SRNC for the related MAC-d flow.
- The DRNC shall include the HS-DSH Initial Capacity Allocation IE in the RADIO LINK RECONFIGURATION READY message for every HS-DSCH MAC-d flow being added, if the DRNS allows the SRNC to start transmission of MAC-d PDUs before the DRNS has allocated capacity on user plane as described in [32]. If the UE context is configured to use the "Flexible MAC-d PDU Size" format for the HS-DSCH, then DRNC shall only set in the HS-DSCH Initial Capacity Allocation IE the values for the peer of Scheduling Priority Indicator IE and Maximum MAC-d PDU Size Extended IE to the values of the corresponding peer I in RADIO LINK RECONFIGURATION PREPARE message in the HS-DSCH MAC-d Flows To Add IE for a Priority Queue including Scheduling Priority Indicator IE and Maximum MAC-d PDU Size Extended IE.
- If the RADIO LINK RECONFIGURATION PREPARE message includes the MAC-hs Guaranteed Bit Rate IE in the HS-DSCH MAC-d Flows To Add IE, the DRNS shall use this information to optimise MAC-hs scheduling decisions for the related HSDPA Priority Queue.

- If the RADIO LINK RECONFIGURATION PREPARE message includes the Discard Timer IE for a Priority Queue in the HS-DSCH MAC-d Flows To Add IE, then the DRNS shall use this information to discard out-of-date MAC-hs SDUs from the related HSDPA Priority Queue.
- If the RADIO LINK RECONFIGURATION PREPARE message includes the Maximum MAC-d PDU Size Extended IE for a Priority Queue in the HS-DSCH MAC-d Flows To Add IE, then the DRNC shall ignore the SID IE and MAC-d PDU Size IE in the MAC-d PDU Size Index IE and use Maximum MAC-d PDU Size Extended IE to optimise capacity allocation for the related HSDPA Priority Queue.
- The DRNC may include the HARQ Memory Partitioning IE in the RADIO LINK RECONFIGURATION READY message. [FDD The HARQ Memory Partitioning IE may contain the HARQ Memory Partitioning Information Extension For MIMO IE.]
- If the RADIO LINK RECONFIGURATION PREPARE message includes DL RLC PDU Size Format IE for a Priority Queue in the HS-DSCH MAC-d Flows To Add IE, the DL RLC PDU Size Format IE may be used by the DRNS to determine the allocated capacity on user plane as described in [32].
- [FDD If the RADIO LINK RECONFIGURATION PREPARE message includes the *UE Aggregate Maximum Bit Rate Enforcement Indicator* IE for a Priority Queue in the *HS-DSCH MAC-d Flows To Add* IE, the DRNS shall, if supported, consider the data of the related HSDPA Priority Queue for UE Aggregate Maximum Bit Rate Enforcement.]

[FDD – HS-DSCH Preconfiguration for Enhanced HS Serving Cell Change]

[FDD – If the RADIO LINK RECONFIGURATION PREPARE message includes the *HS-DSCH Preconfiguration Setup* IE in the *RL Information* IE the DRNS shall, if supported, preconfigure the indicated cells for Enhanced HS Serving Cell Change according to [63]:]

- [FDD The DRNS shall preconfigure sets of HS-SCCH codes on the cells preconfigured for HS-DSCH, primary serving HS-DSCH cell, as well as on the secondary serving HS-DSCH cells. The primary serving HS-DSCH cell is designated through the *C-ID* IE part of the *RL Information* IE in the RADIO LINK RECONFIGURATION PREPARE message. The list of secondary serving HS-DSCH cells is designated by the list of *Secondary C-ID* IEsin the *HS-DSCH Preconfiguration Setup* IE part of the *RL Information* IE in the RADIO LINK RECONFIGURATION PREPARE message.]
- [FDD The number of HS-SCCH codes to preconfigure for each cell may be optionally specified:]
 - [FDD by the *Num Primary HS-SCCH Codes* IE in the *HS-DSCH Preconfiguration Setup* IE, for the primary serving HS-DSCH cell.]
 - [FDD by the *Num Secondary HS-SCCH Codes* IE in *the Secondary Cells* IE in the *HS-DSCH Preconfiguration Setup* IE for each of the secondary serving HS-DSCH cells.]
- [FDD If *Num Primary HS-SCCH Codes* IE or *Num Secondary HS-SCCH Codes* IE is not included in the message the number and distribution of codes on primary and any secondary cells shall be preconfigured to satisfy any limitations in [10].
- [FDD The DRNS shall return these codes in the *Sets of HS-SCCH Codes* IE along with the corresponding percell *HS-DSCH-RNTI* IE in the *HS-DSCH Preconfiguration Info* IE in the *RL Information Response* IE of the RADIO LINK RECONFIGURATION READY.]
- [FDD The DRNS shall use the first in the numbered list the primary serving HS-DSCH cell's of HS-SCCH codes in the *HS-SCCH Preconfigured Codes* IE sent to the SRNC to signal the Target Cell HS-SCCH Order defined in [18].]
- [FDD The DRNS shall include, in the *HS-DSCH Preconfiguration Info* IE in the *RL Information Response* IE in the RADIO LINK RECONFIGURATION READY message, IEs according to the rules defined for HS-DSCH Setup at Serving HS-DSCH Radio Link Change and:]
 - [FDD if *HARQ Preamble Mode* IE is included in the *HS-DSCH Preconfiguration Setup* IE the HARQ Preamble Mode Activation Indicator IE.]
 - [FDD if MIMO Activation Indicator IE is included in the HS-DSCH Preconfiguration Setup IE the MIMO N/M Ratio IE.]

- [FDD if *HS-DSCH MAC-d PDU Size Format* IE is included in the *HS-DSCH Preconfiguration Setup* IE and set to "Flexible MAC-d PDU Size" and if Sixtyfour QAM will not be used for the cell in the preconfiguration the *HS-DSCH TB Size Table Indicator* IE for each preconfigured cell.]
- [FDD if Sixtyfour QAM Usage Allowed Indicator IE is included in the Secondary Cells IE in the HS-DSCH Preconfiguration Setup IE or in the HS-DSCH Preconfiguration Setup IE the SixtyfourQAM DL Usage Indicator IE for each preconfigured cell.]
- [FDD if Continuous Packet Connectivity HS-SCCH less Information IE is included in the HS-DSCH Preconfiguration Setup IE the Continuous Packet Connectivity HS-SCCH less Information Response IE.]
- [FDD if the *UE with enhanced HS-SCCH support indicator* IE is included in the *HS-DSCH Preconfiguration Setup* IE, then the DRNS shall store this information in the preconfigured configuration.]
- [FDD the *SixtyfourQAM DL Support Indicator* IE may be included.]
- [FDD If the *UE Support Indicator Extension* IE is included in the *HS-DSCH Preconfiguration Setup* IE, then the DRNS may store this information in the preconfigured configuration.]
- [FDD The DRNS shall include in the *HS-DSCH Preconfiguration Info* IE in the *RL Information Response* IE in the RADIO LINK RECONFIGURATION READY message the *E-DCH FDD DL Control Channel Information* containing the preconfigured configuration of the E-DCH serving cell according to the rules defined for Serving E-DCH Radio Link Change as follows:]
 - [FDD The DRNS shall allocate for the preconfigured configuration a primary E-RNTI identifier or a secondary E-RNTI identifier or both for the new Serving E-DCH Radio Link and include these E-RNTI identifiers along with the channelisation code of the corresponding E-AGCH in the *E-DCH FDD DL Control Channel Information* IE.]
 - [FDD The DRNS may preconfigure the *Serving Grant Value* IE and *Primary/Secondary Grant Selector* IE for the initial grant for the serving E-DCH RL and include these values in the *E-DCH FDD DL Control Channel Information* IE.]
- [FDD If the *Power Offset For S-CPICH for MIMO Request Indicator* IE is included, the DRNC shall, if supported and MIMO pilot configuration with Primary and Secondary CPICH is set up on the cell where HS-DSCH is preconfigured, include the *Power Offset For S-CPICH for MIMO* IE in the *HS-DSCH Preconfiguration Info* IE in the RADIO LINK RECONFIGURATION READY message.]

[FDD – If the RADIO LINK RECONFIGURATION PREPARE message includes the *Non-Serving RL Preconfiguration Setup* IE in the *RL Information* IE and:]

- [FDD if the choice of *new Serving RL* is "New Serving RL in the DRNS", the DRNC may include the *New non-serving RL E-DCH FDD DL Control Channel Information A* IE and/or *New non-serving RL E-DCH FDD DL Control Channel Information B* IE in the *Non-Serving RL Preconfiguration Info* IE for the RL in the RADIO LINK RECONFIGURATION READY message.]
- [FDD if the choice of *new Serving RL* is "New Serving RL Not in the DRNS", the DRNC may include the *New non-serving RL E-DCH FDD DL Control Channel Information C* IE in the *Non-Serving RL Preconfiguration Info* IE for the RL in the RADIO LINK RECONFIGURATION READY message.]
- [FDD if the choice of *new Serving RL* is "New Serving RL in the DRNS or New Serving RL Not in the DRNS", the DRNC may include the *New non-serving RL E-DCH FDD DL Control Channel Information A* IE, the *New non-serving RL E-DCH FDD DL Control Channel Information B* IE and/or the *New non-serving RL E-DCH FDD DL Control Channel Information C* for the RL in the *Non-Serving RL Preconfiguration Info* IE in the RADIO LINK RECONFIGURATION READY message.]
- [FDD if the Additional E-DCH Non-Serving RL Preconfiguration Setup IE is included, the DRNC may include the New non-serving RL E-DCH FDD DL Control Channel Information A IE, the New non-serving RL E-DCH FDD DL Control Channel Information B IE and/or the New non-serving RL E-DCH FDD DL Control Channel Information C IE according to the choice of new Serving RL in Additional E-DCH New non-serving RL E-DCH FDD DL Control Channel Information IE for the additional non serving E-DCH RL in the Non-Serving RL Preconfiguration Info IE in the RADIO LINK RECONFIGURATION READY message.]

[FDD – Enhanced HS Serving Cell Change:]

[FDD — Upon receipt of the RADIO LINK RECONFIGURATION PREPARE message, if the Enhanced HS Serving Cell Change is preconfigured in the DRNS for the UE context, the DRNS may execute the Enhanced HS Serving Cell Change procedure according to [63.]

[FDD – If the RADIO LINK RECONFIGURATION PREPARE message includes the *Enhanced HS Serving CC Abort* IE in the *HS-DSCH Information To Modify* IE or the *HS-DSCH FDD Information* IE then the DRNS shall not execute the synchronized Enhanced HS Serving Cell Change procedure when performing the Serving HS-DSCH Radio Link Change or the HS-DSCH Setup.]

[FDD - If the RADIO LINK RECONFIGURATION PREPARE message includes the *Non-Serving RL Preconfiguration Removal* IE, the DRNS shall remove the corresponding preconfigured E-DCH DL Control Channel Information according to the information.]

[FDD – E-DCH Setup:]

[FDD – If the *E-DCH FDD Information* IE is present in the RADIO LINK RECONFIGURATION PREPARE message then:]

- [FDD If the RADIO LINK RECONFIGURATION PREPARE message includes the *MAC-es Guaranteed Bit Rate* IE in the *E-DCH Logical Channel Information* IE in the *E-DCH FDD Information* IE, then the DRNS shall use this information to optimise MAC-e scheduling decisions.]
- [FDD If the RADIO LINK RECONFIGURATION PREPARE message includes *UE Aggregate Maximum Bit Rate Enforcement Indicator* IE in the *E-DCH Logical Channel Information* IE in the *E-DCH FDD Information* IE, then the DRNS shall, if supported, consider the data of the related E-DCH Logical Channel for UE Aggregate Maximum Bit Rate Enforcement.]
- [FDD If the RADIO LINK RECONFIGURATION PREPARE message includes the *Maximum MAC-d PDU Size Extended* IE for a E-DCH Logical Channel in the *E-DCH MAC-d Flows Information* IE in the *E-DCH FDD Information* IE, then the DRNS shall ignore the *MAC-d PDU Size* IE in the *MAC-d PDU Size List* IE and use *Maximum MAC-d PDU Size Extended* IE to optimise capacity allocation for the related E-DCH Logical Channel and use the indicated format in user plane frame structure for E-DCH channels [32] and MAC [41].]
- [FDD If the RADIO LINK RECONFIGURATION PREPARE message includes the *E-DCH MAC-d Flow Multiplexing List* IE for an E-DCH MAC-d flow the DRNS shall use this information for the related resource allocation operation.]
- [FDD If the RADIO LINK RECONFIGURATION PREPARE message includes the *HARQ Process Allocation For 2ms Scheduled Transmission Grant* IE, the DRNS shall use this information for the related resource allocation operation.]
- [FDD If in the RADIO LINK RECONFIGURATION PREPARE message the E-DCH Grant Type is indicated as being "E-DCH Non-Scheduled Transmission Grant" for an E-DCH MAC-d flow the DRNS shall assume non-scheduled grants being configured for that E-DCH MAC-d flow and shall use the information within the HARQ Process Allocation For 2ms Non-Scheduled Transmission Grant IE, if included, for the related resource allocation operation.]
- [FDD If in the RADIO LINK RECONFIGURATION PREPARE message the E-DCH Grant Type is indicated as being "E-DCH Scheduled Transmission Grant" for an E-DCH MAC-d flow the DRNS shall assume scheduled grants being configured for that E-DCH MAC-d flow.]
- [FDD The DRNS may use the *Traffic Class* IE for a specific E-DCH MAC-d flow to determine the transport bearer characteristics to apply between DRNC and Node B. If *TrCH Source Statistics Descriptor* IE is present with the value "RRC" in the *E-DCH MAC-d Flows Information* IE, then the DRNC should ignore the *Traffic Class* IE.]
- [FDD If the *TNL QoS* IE is included for an E-DCH MAC-d flow and if ALCAP is not used, the *TNL QoS* IE may be used by the DRNS to determine the transport bearer characteristics to apply in the uplink for the related MAC-d flow.]
- [FDD If the RADIO LINK RECONFIGURATION PREPARE message includes the *Bundling Mode Indicator* IE for a E-DCH MAC-d flow in the *E-DCH MAC-d Flow Specific Information* IE in the *E-DCH FDD Information* IE and the *Bundling Mode Indicator* IE is set to "Bundling" and the *E-TTI* IE is set to "2ms", then the DRNS shall use the bundling mode for the E-DCH UL data frames for the related MAC-d flow, otherwise the DRNS shall use the non-bundling mode for the E-DCH UL data frames for the related MAC-d flow.]

- [FDD If the RADIO LINK RECONFIGURATION PREPARE message includes the *E-DCH Maximum Bitrate* IE for an E-DCH, the DRNS shall use this information for the related resource allocation operation, and when applicable, for E-DCH scheduling.]
- [FDD If the RADIO LINK RECONFIGURATION PREPARE message includes the E-DCH Processing
 Overload Level IE, then if the DRNS could not decode the E-DPCCH/E-DPDCH for the last consecutive number
 of TTIs, indicated in the E-DCH Processing Overload Level IE, because of processing issue, the DRNS shall
 notify the SRNC by initiating the Radio Link Failure procedure.]
- [FDD If the RADIO LINK RECONFIGURATION PREPARE message includes the *E-DCH ReferencePower Offset* IE, then the DRNS may use this value as a default HARQ power offset if it is not able to decode the MAC-e PDU and to determine the value of the actual HARQ power offset.]
- [FDD If the RADIO LINK RECONFIGURATION PREPARE message includes the *E-DCH Power Offset for Scheduling Info* IE, then the DRNS shall use this value as a power offset for the transmission of scheduling information without any MAC-d PDUs.]
- [FDD If the RADIO LINK RECONFIGURATION PREPARE message includes the *E-AGCH Power Offset* IE in the *RL Specific E-DCH Information* IE, then the DRNS may use this value to determine the E-AGCH power. The E-AGCH Power Offset should be applied for any E-AGCH transmission to this UE.]
- [FDD If the RADIO LINK RECONFIGURATION PREPARE message includes the *E-RGCH Power Offset* IE in the *RL Specific E-DCH Information* IE, then the DRNS may use this value to determine the E-RGCH power for the RL. The E-RGCH Power Offset should be applied for any E-RGCH transmission to this UE.]
- [FDD If the RADIO LINK RECONFIGURATION PREPARE message includes the *E-HICH Power Offset* IE in the *RL Specific E-DCH Information* IE, then the DRNS may use this value to determine the E-HICH power for the RL. The E-HICH Power Offset should be applied for any E-HICH transmission to this UE.]
- [FDD If the RADIO LINK RECONFIGURATION PREPARE message includes the *SixteenQAM UL Operation Indicator* IE, the DRNS shall activate/deactivate SixteenQAM UL Operation for the RL in accordance with the *SixteenQAM UL Operation Indicator* IE.]
 - [FDD If SixteenQAM UL Operation is activated, then the DRNS shall base the handling of the Relative Grant signalling on Scheduling Grant Table 2 according to [41]. If SixteenQAM UL Operation is deactivated, then the DRNS shall base the handling of the Relative Grant signalling on Scheduling Grant Table 1 according to [41].]

[FDD – E-DCH Radio Link Handling:]

[FDD – If the RADIO LINK RECONFIGURATION PREPARE message includes the *E-DCH RL Indication* IE in the *RL Information* IE:]

- [FDD The DRNC shall setup the E-DCH resources, as requested or as configured in the UE context, on the Radio Links indicated by the *E-DCH RL Indication* IE, set to "E-DCH", in the *RL Information* IE.]
- [FDD The DRNC may include the *E-AGCH And E-RGCH/E-HICH FDD Scrambling Code* IE and shall include the *E-RGCH/E-HICH Channelisation Code* IE and the corresponding *E-HICH Signature Sequence* IE and the DRNC may include the corresponding *E-RGCH Signature Sequence* IE in the *E-DCH FDD DL Control Channel Information* IE in the RADIO LINK RECONFIGURATION READY message for every RL indicated by the *E-DCH RL Indication* IE, set to "E-DCH", in the *RL Information* IE.]
- [FDD The DRNC shall remove the E-DCH resources, if any, on the Radio Links, that are indicated by the *E-DCH RL Indication* IE set to "Non E-DCH", in the *RL Information* IE.]
- [FDD For each RL for which the *E-DCH RL Indication* IE is set to "E-DCH", and which has or can have a common generation of E-RGCH information with another RL (current or future) when the DRNS would contain the E-DCH serving RL, the DRNS shall include the *E-DCH RL Set ID* IE in the RADIO LINK RECONFIGURATION READY message. The value of the *E-DCH RL Set ID* IE shall allow the SRNC to identify the E-DCH RLs that have or can have a common generation of E-RGCH information.]

[FDD - Serving E-DCH Radio Link Change:]

[FDD – If the RADIO LINK RECONFIGURATION PREPARE message includes the *Serving E-DCH RL ID* IE, this indicates the new Serving E-DCH Radio Link:]

- [FDD If the old Serving E-DCH RL is within this DRNS, the DRNS shall de-allocate the E-AGCH resources of the old Serving E-DCH Radio Link at the activation of the new configuration.]
- [FDD If the new Serving E-DCH RL is within this DRNS:]
 - [FDD the DRNS shall allocate a primary E-RNTI identifier or a secondary E-RNTI identifier or both for the new Serving E-DCH Radio Link and include these E-RNTI identifiers along with the channelisation code of the corresponding E-AGCH in the *E-DCH FDD DL Control Channel Information* IE in the *RL Information Response* IE for the indicated RL in the RADIO LINK RECONFIGURATION READY message.]
 - [FDD The DRNS may include the *Serving Grant Value* IE and *Primary/Secondary Grant Selector* IE in the RADIO LINK RECONFIGURATION READY message for the initial grant for the new serving E-DCH RL.]
 - [FDD If the E-DCH HARQ process allocation for 2ms TTI for scheduled and/or non-scheduled transmission shall be changed, the DRNS shall allocate resources according to the new/changed configuration and include the new/changed configuration in the E-DCH FDD Information Response IE in the RADIO LINK RECONFIGURATION READY message.]
 - [FDD If a serving cell change is performed the RADIO LINK RECONFIGURATION READY message may contain invalid data (see 9.2.2.4C).]
 - [FDD The DRNS may include the *Default Serving Grant in DTX Cycle 2* IE in the RADIO LINK RECONFIGURATION READY message for the new serving E-DCH RL.]
- [FDD The DRNS may include the *E-RGCH/E-HICH Channelisation Code* IE and/or the *E-HICH Signature Sequence* IE and/or the *E-RGCH Signature Sequence* IE or may alternatively include the *E-RGCH Release Indicator* IE in the *E-DCH FDD DL Control Channel Information* IE in the RADIO LINK RECONFIGURATION READY message for every E-DCH Radio Links in the DRNS.]
- [FDD If the DRNS has no valid data for the *E-RGCH/E-HICH Channelisation Code* IE in the *E-DCH FDD DL Control Channel Information* IE in the RADIO LINK RECONFIGURATION READY message, then it shall insert the *E-RGCH and E-HICH Channelisation Code Validity Indicator* IE in the *E-DCH FDD DL Control Channel Information* IE, to indicate that the *E-RGCH/E-HICH Channelisation Code* IE contains invalid data.]

[FDD – E-DCH Modification:]

[FDD – If the RADIO LINK RECONFIGURATION PREPARE message includes the *E-DCH FDD Information To Modify* IE, then:]

- [FDD If the *E-DCH FDD Information To Modify* IE contains a *E-DCH MAC-d Flow Specific Information* IE which includes the *Allocation/Retention Priority* IE, the DRNS shall apply the new Allocation/Retention Priority to this E-DCH in the new configuration according to Annex A.]
- [FDD If the RADIO LINK RECONFIGURATION PREPARE message includes the *E-DCH MAC-d PDU Size Format* IE in the *E-DCH FDD Information To Modify* IE, then the DRNS shall use the indicated format in user plane frame structure for E-DCH channels [32] and MAC [41].]
- [FDD If the *TNL QoS* IE is included for an E-DCH MAC-d flow and if ALCAP is not used, the *TNL QoS* IE may be used by the DRNS to determine the transport bearer characteristics to apply in the uplink for the related MAC-d flow.]
- [FDD –If the *Traffic Class* IE is included for an E-DCH MAC-d flow then the DRNS may use the *Traffic Class* IE for a specific E-DCH MAC-d flow to determine the transport bearer characteristics to apply between DRNC and Node B. The DRNC should ignore the *Traffic Class* IE if the *TrCH Source Statistics Descriptor* IE for this specific E-DCH MAC-d flow indicates the value "RRC".]
- [FDD If the RADIO LINK RECONFIGURATION PREPARE message includes the *Data Description Indicator* IE, the DRNC shall use the DDI values indicated in the *Data Description Indicator* IE in the new configuration.]
- [FDD If the RADIO LINK RECONFIGURATION PREPARE message includes the *MAC-es Guaranteed Bit Rate* IE in the *E-DCH FDD Information To Modify* IE, the DRNS shall use this information to optimise MAC-e scheduling decisions.]

- [FDD If the RADIO LINK RECONFIGURATION PREPARE message includes the *Maximum MAC-d PDU Size Extended* IE for a E-DCH Logical Channel in the *E-DCH MAC-d Flows Information* IE in the *E-DCH FDD Information To Modify* IE, then the DRNS shall ignore the *MAC-d PDU Size* IE in the *MAC-d PDU Size List* IE and use *Maximum MAC-d PDU Size Extended* IE to optimise capacity allocation for the related E-DCH Logical Channel.]
- [FDD If the RADIO LINK RECONFIGURATION PREPARE message includes the *Maximum Number of Retransmissions for E-DCH* IE for an E-DCH MAC-d flow in the *E-DCH FDD Information To Modify* IE, then the DRNS shall use this information to report if the maximum number of retransmissions has been exceeded.]
- [FDD If the RADIO LINK RECONFIGURATION PREPARE message includes the *E-DCH HARQ Power Offset FDD* IE in the *E-DCH FDD Information To Modify* IE for an E-DCH MAC-d flow the DRNS shall use this information for calculating the unquantised gain factor for an E-TFC ($\beta_{ed,i,ua}$) as defined in [10].]
- [FDD If the RADIO LINK RECONFIGURATION PREPARE message includes the *E-DCH MAC-d Flow Multiplexing List* IE for an E-DCH MAC-d flow the DRNS shall use this information for the related resource allocation operation.]
- [FDD If the RADIO LINK RECONFIGURATION PREPARE message includes the E-DCH Grant Type and it is indicated as being "E-DCH Non-Scheduled Transmission Grant" for an E-DCH MAC-d flow the DRNS shall assume non-scheduled grants being configured for that E-DCH MAC-d flow and shall use the information within the HARQ Process Allocation For 2ms Non-Scheduled Transmission Grant IE, if included, for the related resource allocation operation.]
- [FDD If the RADIO LINK RECONFIGURATION PREPARE message includes the E-DCH Grant Type and it is indicated as being "E-DCH Scheduled Transmission Grant" for an E-DCH MAC-d flow the DRNS shall assume scheduled grants being configured for that E-DCH MAC-d flow.]
- [FDD If the RADIO LINK RECONFIGURATION PREPARE message includes the *E-DCH Logical Channel To Add* or *E-DCH Logical Channel To Delete* IEs, the DRNS shall use this information to add/delete the indicated logical channels. When an logical channel is deleted, all its associated configuration data shall also removed.]
- [FDD If the RADIO LINK RECONFIGURATION PREPARE message includes the *E-DCH Logical Channel To Modify* IE, the DRNS shall use this information to modify the indicated logical channels:]
 - [FDD If the *E-DCH Logical Channel To Modify* IE includes *Scheduling Priority Indicator* IE, the DRNS shall apply the values in the new configuration.]
 - [FDD If the *E-DCH Logical Channel To Modify* IE includes *Scheduling Information* IE, the DRNS shall apply the values in the new configuration.]
 - [FDD If the *E-DCH Logical Channel To Modify* IE includes the *Maximum MAC-d PDU Size Extended* IE, the DRNS shall apply the value in the new configuration.]
- [FDD If the RADIO LINK RECONFIGURATION PREPARE message includes the *Bundling Mode Indicator* IE for an E-DCH MAC-d flow in the *E-DCH MAC-d Flow Specific Information* IE in the *E-DCH FDD Information To Modify* IE and the *Bundling Mode Indicator* IE is set to "Bundling" and the *E-TTI* IE is set to "2ms", then the DRNS shall use the bundling mode for the E-DCH UL data frames for the related MAC-d flow, otherwise the DRNS shall use the non-bundling mode for the E-DCH UL data frames for the related MAC-d flow.]
- [FDD If the RADIO LINK RECONFIGURATION PREPARE message includes the *HARQ Process Allocation For 2ms Scheduled Transmission Grant* IE, the DRNS shall use this information for the related resource allocation operation.]
- [FDD If the E-DCH serving RL is in this DRNS, the DRNS may choose to change the E-DCH HARQ process allocation for 2ms TTI for scheduled and/or non-scheduled transmission. In this case the DRNS shall allocate resources according to the new/changed configuration and include the new/changed configuration in the *E-DCH FDD Information Response* IE in the RADIO LINK RECONFIGURATION READY message.]
- [FDD If the RADIO LINK RECONFIGURATION PREPARE message includes the *E-DCH Maximum Bitrate* IE for an E-DCH, the DRNS shall use this information for the related resource allocation operation, and when applicable, for E-DCH scheduling.]

- [FDD If the RADIO LINK RECONFIGURATION PREPARE message includes the *E-DCH Processing Overload Level* IE, then if the DRNS could not decode the E-DPCCH/E-DPDCH for the last consecutive number of TTIs, indicated in the *E-DCH Processing Overload Level* IE, because of processing issue, the DRNS shall notify the SRNC by initiating the Radio Link Failure procedure.]
- [FDD If the RADIO LINK RECONFIGURATION PREPARE message includes the *E-DCH ReferencePower Offset* IE, then the DRNS may use this value as a default HARQ power offset if it is not able to decode the MAC-e PDU and to determine the value of the actual HARQ power offset.]
- [FDD If the RADIO LINK RECONFIGURATION PREPARE message includes the *E-DCH Power Offset for Scheduling Info* IE, then the DRNS shall use this value as a power offset for the transmission of scheduling information without any MAC-d PDUs.]
- [FDD If the RADIO LINK RECONFIGURATION PREPARE message includes the *E-AGCH Power Offset* IE in the *RL Specific E-DCH Information* IE, then the DRNS may use this value to determine the E-AGCH power. The E-AGCH Power Offset should be applied for any E-AGCH transmission to this UE.]
- [FDD If the RADIO LINK RECONFIGURATION PREPARE message includes the *E-RGCH Power Offset* IE in the *RL Specific E-DCH Information* IE, then the DRNS may use this value to determine the E-RGCH power for the RL. The E-RGCH Power Offset should be applied for any E-RGCH transmission to this UE.]
- [FDD If the RADIO LINK RECONFIGURATION PREPARE message includes the *E-HICH Power Offset* IE in the *RL Specific E-DCH Information* IE, then the DRNS may use this value to determine the E-HICH power for the RL. The E-HICH Power Offset should be applied for any E-HICH transmission to this UE.]
- [FDD If the RADIO LINK RECONFIGURATION PREPARE message includes the *MAC-e Reset Indicator* IE in the *E-DCH FDD Information To Modify* IE, then the DRNS shall use this value to determine whether MAC-e(or MAC-i) Reset is performed in the UE for sending the HARQ Failure Indication.]
- [FDD If the RADIO LINK RECONFIGURATION PREPARE message includes the *SixteenQAM UL Operation Indicator* IE in the *E-DCH FDD Information To Modify* IE, the DRNS shall activate/deactivate SixteenQAM UL Operation for the RL in accordance with the *SixteenQAM UL Operation Indicator* IE]
 - [FDD If SixteenQAM UL Operation is activated, then the DRNS shall base the handling of the Relative Grant signalling on Scheduling Grant Table 2 according to [41]. If SixteenQAM UL Operation is deactivated, then the DRNS shall base the handling of the Relative Grant signalling on Scheduling Grant Table 1 according to [41].]
- [FDD If the RADIO LINK RECONFIGURATION PREPARE message includes the E-DCH DL Control Channel Grant Information IE in the E-DCH FDD Information To Modify IE, the DRNS may modify E-AGCH Channelisation Code, E-RGCH/E-HICH Channelisation Code, E-RGCH Signature Sequence and/or E-HICH Signature Sequence for the E-DCH RL indicated by the E-DCH RL ID IE. The DRNC shall then report the modified configuration which is used in the new configuration specified in the E-DCH FDD DL Control Channel Information IE for each E-DCH RL in the RADIO LINK RECONFIGURATION READY message.]

[FDD – E-DCH MAC-d Flow Addition:]

[FDD – If the RADIO LINK RECONFIGURATION PREPARE message includes an *E-DCH MAC-d Flows To Add* IE, then the DRNS shall use this information to add the indicated E-DCH MAC-d flows.]

[FDD – If the RADIO LINK RECONFIGURATION PREPARE message includes the *Maximum MAC-d PDU Size Extended* IE for a E-DCH Logical Channel in the *E-DCH MAC-d Flows Information* IE in the *E-DCH MAC-d Flows To Add* IE, then the DRNS shall ignore the *MAC-d PDU Size* IE in the *MAC-d PDU Size List* IE and use *Maximum MAC-d PDU Size Extended* IE to optimise capacity allocation for the related E-DCH Logical Channel.]

[FDD – If the RADIO LINK RECONFIGURATION PREPARE message includes the *E-DCH MAC-d Flows To Add* IE. then:]

- [FDD – The DRNS may use the *Traffic Class* IE for a specific E-DCH MAC-d flow to determine the transport bearer characteristics to apply between DRNC and Node B. If *TrCH Source Statistics Descriptor* IE is present with the value "RRC" in the *E-DCH MAC-d Flows Information* IE, then the DRNC should ignore the *Traffic Class* IE.]

- [FDD If the RADIO LINK RECONFIGURATION PREPARE message includes the *MAC-es Guaranteed Bit Rate* IE in the *E-DCH Logical Channel Information IE* in the *E-DCH MAC-d Flows To Add* IE, the DRNS shall use this information to optimise MAC-e scheduling decisions.]
- [FDD If the RADIO LINK RECONFIGURATION PREPARE message includes the *UE Aggregate Maximum Bit Rate Enforcement Indicator* IE in the *E-DCH Logical Channel Information IE* in the *E-DCH MAC-d Flows To Add* IE, the DRNS shall, if supported, consider the data of the related E-DCH Logical Channel for UE Aggregate Maximum Bit Rate Enforcement.]

[FDD – E-DCH MAC-d Flow Deletion:]

[FDD – If the RADIO LINK RECONFIGURATION PREPARE message includes an E-DCH MAC-d Flows To Delete IEs, then the DRNS shall use this information to delete the indicated E-DCH MAC-d flows. When an E-DCH MAC-d flow is deleted, all its associated configuration shall also be removed.]

[FDD – If the RADIO LINK RECONFIGURATION PREPARE message includes an *E-DCH MAC-d Flows To Delete* IE requesting the deletion of all remaining E-DCH MAC-d flows for the UE Context, then the DRNC shall delete the E-DCH configuration from the UE Context and release the E-DCH resources.]

[FDD – Additional E-DCH Setup:]

[FDD – If the *Additional E-DCH Cell Information RL Reconf Prep* IE is present in the RADIO LINK RECONFIGURATION PREPARE message and the choice of *Setup, Configuration Change or Removal of E-DCH On Secondary UL Frequency* is "Setup", then the *Additional E-DCH Cell Information Setup* IE defines the new configuration and then:]

- [FDD If the *C-ID* IE is included in the *Additional E-DCH RL Specific Information To Setup* IE in the *Additional E-DCH FDD Setup Information* IE the *C-ID* IE indicates the cell in which the additional E-DCH shall be setup]
 - [FDD The DRNS shall setup the Additional E-DCH on the secondary uplink frequency and setup the requested Additional E-DCH resources on the Radio Links and in the cells indicated by the *E-DCH Additional RL ID* IE and the *C-ID* IE in the *Additional E-DCH RL Specific Information To Setup* IE in the *Additional E-DCH FDD Setup Information* IE.]
- [FDD If the *C-ID* IE is not included in the *Additional E-DCH RL Specific Information To Setup* IE in the *Additional E-DCH FDD Setup Information* IE the *E-DCH Additional RL ID* IE indicates the existing RL on which the Additional E-DCH shall be setup.]
 - [FDD The DRNS shall setup the additional E-DCH on the Radio Links indicated by the *E-DCH Additional RL ID* IE in the *Additional E-DCH RL Specific Information To Setup* IE in the *Additional E-DCH FDD Setup Information* IE]
- [FDD The DRNS shall use for the non cell specific Radio Link related parameters and non cell specific E-DPCH, UL DPCH, E-DCH and F-DPCH parameters the same values as for the corresponding cell of the Primary uplink frequency.]
- [FDD If the *UL SIR Target* IE in the *UL DPCH Information* IE in the *Additional E-DCH FDD Setup Information* IE in the *Additional E-DCH Cell Information Setup* IE and/or the *DL Power Balancing Information* IE and/or the *Minimum Reduced E-DPDCH Gain Factor* IE in the *Multicell E-DCH Information* IE in the *Additional E-DCH FDD Setup Information* IE are present, the DRNS shall use the information in the same same way as for the information used on Primary uplink frequency.]
- [FDD If the *Secondary UL Frequency Activation State* IE is present in the *Multicell E-DCH Information* IE in the *Additional E-DCH FDD Setup Information* IE, the DRNS shall use the information as initial activation state of the Radio Links on the secondary uplink frequency.]
- [FDD If the *Initial DL Tx Power* IE, the *Primary CPICH Ec/No* IE, the *E-AGCH Power Offset* IE, the *E-RGCH Power Offset* IE and/or the *E-HICH Power Offset* IE is included in the *Additional E-DCH RL Specific Information To Setup* IE in the *Additional E-DCH FDD Setup Information* IE in the *Additional E-DCH Cell Information Setup* IE, the DRNS shall use the information in the same way as for the information used on Primary uplink frequency.]
- [FDD If the Enhanced Primary CPICH Ec/No IE is included in the Multicell E-DCH RL Specific Information IE in the Additional E-DCH Secondary RL Specific Information To Setup IE in the Additional E-DCH FDD

Setup Information IE in the Additional E-DCH Cell Information Setup IE, the DRNS shall use the information in the same way as for the information used on Primary uplink frequency.]

- [FDD If the F-DPCH Slot Format Support Request IE in the F-DPCH Information IE in the Additional E-DCH FDD Setup Information IE in the Additional E-DCH Cell Information Setup IE is included, the DRNS shall configure the concerned UE Context for F-DPCH Slot Format operation according to [8] and include the F-DPCH Slot Format IE in the Additional E-DCH FDD Information Response IE in the Additional E-DCH Cell Information Response RL Reconf IE in the RADIO RECONFIGURATION READY message. If the Multicell E-DCH Information IE in the Additional E-DCH FDD Setup Information IE includes the F-DPCH Slot Format IE, the DRNS may use the F-DPCH Slot Format IE to determine the F-DPCH slot format.]
- [FDD If the HARQ Process Allocation For 2ms Scheduled Transmission Grant IE, the E-DCH Maximum Bitrate IE, the E-DCH Minimum Set E-TFCI IE and/or the E-DCH Processing Overload Level IE are present in the Additional E-DCH FDD Information IE in the Additional E-DCH Cell Information Setup IE, the DRNS shall use the information in the same way as for the information used on Primary uplink frequency.]
- [FDD If activation of power balancing for the Additional E-DCH RL by the RADIO LINK RECONFIGURATION PREPARE message is supported by the DRNS, the DRNS shall include the *DL Power Balancing Activation Indicator* IE in the *Additional E-DCH FDD Information Response* IE in the *Additional E-DCH Cell Information Response RLReconf* IE in the RADIO LINK RECONFIGURATION READY message.]
- [FDD For each Additional E-DCH RL not having a common generation of the TPC commands in the DL with another Additional E-DCH RL, the DRNS shall set the *RL Set ID* IE included in the *Additional E-DCH FDD Information Response* IE in the RADIO LINK RECONFIGURATION READY message to a value that uniquely identifies the RL as a RL Set within the UE Context. The generation of E-HICH related information for Additional E-DCH RLs in different RL Sets shall not be common.]
- [FDD For all Additional E-DCH RLs having a common generation of the TPC commands in the DL with another Additional E-DCH RL, the DRNS shall assign to each Additional E-DCH RL the same value for the *RL Set ID* IE included in the *Additional E-DCH FDD Information Response* IE in the RADIO LINK RECONFIGURATION READY message. This value shall uniquely identify these Additional E-DCH RLs as members of the same RL Set within the UE Context. The generation of E-HICH information for all Additional E-DCH RLs in a RL Set shall be common.]
- [FDD For each Additional E-DCH RL which has or can have a common generation of E-RGCH information with another Additional E-DCH RL (current or future) when the DRNS would contain the Additional E-DCH serving RL, the DRNS shall set a same value to the *E-DCH RL Set ID* IE for the Additional E-DCH RL in the *Additional E-DCH FDD Information Response* IE in the *AdditionalE-DCH Cell Information Response* RLReconf IE in the RADIO LINK RECONFIGURATION READY message]
- [FDD For every additional E-DCH RL indicated in the Additional E-DCH RL Specific Information To Setup IE in the Additional E-DCH FDD Setup Information IE the DRNS may include the E-AGCH And E-RGCH/E-HICH FDD Scrambling Code IE and shall include the E-RGCH/E-HICH Channelisation Code IE and the corresponding E-HICH Signature Sequence IE and the DRNS may include the corresponding E-RGCH Signature Sequence IE for each Additional E-DCH RL in the E-DCH FDD DL Control Channel Information IE in the Additional E-DCH FDD Information Response IE in the AdditionalE-DCH Cell Information Response RLReconf IE in the RADIO LINK RECONFIGURATION READY message and if DRNS has no valid data for the E-RGCH/E-HICH Channelisation Code IE, then it shall insert the E-RGCH and E-HICH Channelisation Code Validity Indicator IE to indicate that the E-RGCH/E-HICH Channelisation Code IE contains invalid data.]
- [FDD If the Additional Serving E-DCH Radio Link is configured in the DRNS, then:]
 - [FDD The DRNS shall allocate a primary E-RNTI identifier or a secondary E-RNTI identifier or both for
 the corresponding RL and include these E-RNTI identifiers and the channelisation code of the corresponding
 E-AGCH in the E-DCH FDD DL Control Channel Information IE in the Additional E-DCH FDD
 Information Response IE in the Additional E-DCH Cell Information Response RLReconf IE in the RADIO
 LINK RECONFIGURATION READY message.]
 - [FDD The DRNS may include in the *E-DCH FDD DL Control Channel Information* IE in the *Additional E-DCH FDD Information Response* IE in the *Additional E-DCH Cell Information Response RLReconf* IE in the RADIO LINK RECONFIGURATION READY message the *Serving Grant Value* IE and *Primary/Secondary Grant Selector* IE for the initial grant for the Additional serving E-DCH RL and may include the *Default Serving Grant in DTX Cycle 2* IE.]

- [FDD If the E-DCH HARQ process allocation for 2ms TTI for scheduled transmission shall be changed, the DRNS shall allocate resources according to the new/changed configuration and include the new/changed configuration in the *HARQ Process Allocation For 2ms Scheduled Transmission Grant* IE in the *Additional E-DCH FDD Information Response* IE in the *Additional E-DCH Cell Information Response* IE in the RADIO LINK RECONFIGURATION READY message.]
- [FDD If Primary CPICH is not to be used as a Phase Reference for this Radio Link on the secondary UL frequency, the DRNS shall include the *Primary CPICH Usage For Channel Estimation* IE set to the value "Primary CPICH shall not be used" in the *Additional E-DCH FDD Information Response* IE in the *Additional E-DCH Cell Information Response RLReconf* IE RADIO LINK RECONFIGURATION READY message.]
- [FDD If Secondary CPICH may be used as a Phase Reference for this Radio Link on the secondary UL frequency, the DRNS shall include the *Secondary CPICH Information* IE in the *Additional E-DCH FDD Information Response* IE in the *Additional E-DCH Cell Information Response RLReconf* IE in the RADIO LINK RECONFIGURATION READY message. If the DRNS doesn't include the *Secondary CPICH Information* IE, it shall not include the *Primary CPICH Usage For Channel Estimation* IE set to the value "Primary CPICH shall not be used".]

[FDD – Additional E-DCH Configuration Change]

[FDD – If the *Additional E-DCH Cell Information RL Reconf Prep* IE is present in the RADIO LINK RECONFIGURATION PREPARE message and the choice of *Setup, Configuration Change or Removal of E-DCH On Secondary UL Frequency* is "Configuration Change", then the *Additional E-DCH Cell Information Configuration Change* IE defines the new configuration and then:]

- [FDD If the *UL Scrambling Code* IE and/or the *UL SIR Target* IE are present in the *UL DPCH Information* IE in the *Additional E-DCH Configuration Change Information* IE and/or id the *Minimum Reduced E-DPDCH Gain Factor* IE is present in the *Multicell E-DCH Information* IE in the *Additional E-DCH Configuration Change Information* IE, the DRNS shall use the information in the same way as for the information that is used on the Primary uplink frequency.]
- [FDD If the RADIO LINK RECONFIGURATION PREPARE message includes the *F-DPCH Information* IE in the *Additional E-DCH Configuration Change Information* IE, then:]
 - [FDD The DRNS shall configure the concerned UE Context to use F-DPCH in the downlink in the new configuration.]
 - [FDD If the F-DPCH Information IE includes the F-DPCH Slot Format Support Request IE, then the DRNS shall configure the concerned UE Context for F-DPCH Slot Format operation according to [8] and include the F-DPCH Slot Format IE in the Additional E-DCH FDD Information Response IE for new RLs on the secondary UL frequency or in the Additional Modified E-DCH FDD Information Response IE for modified RLs in the RADIO LINK RECONFIGURATION READY message. If the Multicell E-DCH Information IE in the Additional E-DCH Configuration Change Information IE includes the F-DPCH Slot Format IE, the DRNS may use the F-DPCH Slot Format IE to determine the F-DPCH slot format.]

[FDD – Additional E-DCH RL Addition:]

[FDD – If the Additional E-DCH RL Specific Information To Add IE is present in the Additional E-DCH Configuration Change Information IE, then:]

- [FDD The DRNS shall setup the E-DCH resources, as requested or as configured in the UE context, on the Radio Links indicated by the E-DCH Additional RL ID IE. Non cell specific Radio Link related parameters and non cell specific E-DPCH, UL DPCH, E-DCH and F-DPCH parameters shall take the same values as for the corresponding cell of the Primary uplink frequency.]
- [FDD If the *E-AGCH Power Offset* IE, the *E-RGCH Power Offset* IE, the *E-HICH Power Offset* IE is included, the DRNS shall use the information in the same way as for information is used on the Primary uplink frequency.]
- [FDD If the power balancing is active with the Power Balancing Adjustment Type of the UE Context set to "Individual" in the existing Additional E-DCH RL(s) and the RADIO LINK RECONFIGURATION PREPARE message includes the *DL Reference Power* IE in the *Multicell E-DCH RL Specific Information* IE, the DRNS shall activate the power balancing and use the *DL Reference Power* IE for the power balancing procedure in the new Additional RL(s), if activation of

power balancing by the RADIO LINK RECONFIGURATION PREPARE message at RL addition on secondary UL frequency is supported, according to subclause 8.3.15. In this case, the DRNS shall include the *DL Power Balancing Activation Indicator* IE in the *Additional E-DCH FDD Information Response* IE in the *Additional E-DCH Cell Information Response RLReconf* IE in the RADIO LINK RECONFIGURATION READY message. If the DRNS starts the DL transmission and the activation of the power balancing at the same CFN, the initial power of the power balancing, i.e. P_{init} shall be set to the power level which is calculated based on the following IEs (if received): *Primary CPICH Ec/No* IE or the *Enhanced Primary CPICH Ec/No* IE in the *Multicell E-DCH RL Specific Information* IE or to the power level which is calculated based on the power relative to the Primary CPICH power used by the existing Additional RLs.]

- [FDD For each Additional E-DCH RL not having a common generation of the TPC commands in the DL with another Additional E-DCH RL, the DRNS shall set the *RL Set ID* IE included in the *Additional E-DCH FDD Information Response* IE in the RADIO LINK RECONFIGURATION READY message to a value that uniquely identifies the RL as a RL Set within the UE Context. The generation of E-HICH related information for Additional E-DCH RLs in different RL Sets shall not be common.]
- [FDD For all Additional E-DCH RLs having a common generation of the TPC commands in the DL with another Additional E-DCH RL, the DRNS shall assign to each Additional E-DCH RL the same value for the *RL Set ID* IE included in the *Additional E-DCH FDD Information Response* IE in the RADIO LINK RECONFIGURATION READY message. This value shall uniquely identify these Additional E-DCH RLs as members of the same RL Set within the UE Context. The generation of E-HICH information for all Additional E-DCH RLs in a RL Set shall be common.]
- [FDD For each Additional E-DCH RL which has or can have a common generation of E-RGCH information with another Additional E-DCH RL (current or future) when the DRNS would contain the Additional E-DCH serving RL, the DRNS shall set a same value to the *E-DCH RL Set ID* IE for the Additional E-DCH RL in the *Additional E-DCH FDD Information Response* IE in the *Additional E-DCH Cell Information Response RLReconf* IE in the RADIO LINK RECONFIGURATION READY message]
- [FDD For every additional E-DCH RL indicated in the Additional E-DCH RL Specific Information To Add IE, the DRNS may include the E-AGCH And E-RGCH/E-HICH FDD Scrambling Code IE and shall include the E-RGCH/E-HICH Channelisation Code IE and the corresponding E-HICH Signature Sequence IE and the DRNS may include the corresponding E-RGCH Signature Sequence IE in the E-DCH FDD DL Control Channel Information IE in the Additional E-DCH FDD Information Response IE in the Additional E-DCH Cell Information Response RLReconf IE in the RADIO LINK RECONFIGURATION READY message and if DRNS has no valid data for the E-RGCH/E-HICH Channelisation Code IE, then it shall insert the E-RGCH/E-HICH Channelisation Code Validity Indicator IE to indicate that the E-RGCH/E-HICH Channelisation Code IE contains invalid data.]
- [FDD If the *Primary CPICH Ec/No* IE or the *Primary CPICH Ec/No* IE and the *Enhanced Primary CPICH Ec/No* IE in the *Multicell E-DCH RL Specific Information* IE measured by the UE are included for a RL in the RADIO LINK RECONFIGURATION PREPARE message, the DRNS shall use this in the calculation of the Initial DL TX Power for this additional RL. If the *Primary CPICH Ec/No* IE is not present, the DRNS shall set the Initial DL TX Power based on the power relative to the Primary CPICH power used by the existing RLs.]

[FDD – Additional E-DCH RL Modification:]

[FDD – If the *Additional E-DCH RL Specific Information To Modify* IE is present in the *Additional E-DCH Configuration Change Information* IE, then the RL indicated by the *E-DCH Additional RL ID* IE indicates the RL on which E-DCH resources shall be modified:]

- [FDD If the *E-AGCH Power Offset* IE, the *E-RGCH Power Offset* IE, the *E-HICH Power Offset* IE, and/or the *E-DCH DL Control Channel Grant* IE in the *Multicell E-DCH RL Specific Information* IE is included, the DRNS shall use the information in the same way as for the information used on the Primary uplink frequency.]
- [FDD If the *DL Reference Power* IEs is included in the *Multicell E-DCH RL Specific Information* IE and power balancing is active, DRNS shall apply DL power Control in the same way as defined for the Primary uplink frequency.]

- [FDD If updating of power balancing parameters by the RADIO LINK RECONFIGURATION PREPARE message is supported by the DRNS, the DRNS shall include the *DL Power Balancing Updated Indicator* IE in the *Additional Modified E-DCH FDD Information Response* IE in the *Additional E-DCH Cell Information Response RLReconf* IE for each affected RL in the RADIO LINK RECONFIGURATION READY message.]
- [FDD If the Phase Reference Update Indicator IE is included in the Multicell E-DCH RL Specific Information IE, DRNS shall modify the channel estimation information according to [10] subclause 4.3.2.1 and set the value(s) in Primary CPICH Usage For Channel Estimation IE and/or Secondary CPICH Information Change IE in the Additional Modified E-DCH FDD Information Response IE in the Additional E-DCH Cell Information Response RLReconf IE in the RADIO LINK RECONFIGURATION READY message accordingly.]
- [FDD If the RADIO LINK RECONFIGURATION READY message includes the *Primary CPICH Usage For Channel Estimation* IE and/or the *Secondary CPICH Information Change* IE in the *Additional Modified E-DCH FDD Information Response* IE in the *Additional E-DCH Cell Information Response RLReconf* IE, the DRNS shall avoid the new configuration in which neither the Primary CPICH nor the Secondary CPICH is used as a Phase Reference for this Radio Link.]

[FDD – Additional E-DCH Modification:]

[FDD – If the *Additional E-DCH FDD Information To Modify* IE is present in the *Additional E-DCH Configuration Change Information* IE, then:]

- [FDD If the *HARQ Process Allocation For 2ms Scheduled Transmission Grant* IE, the *E-DCH Minimum Set E-TFC*I IE and/or the *E-DCH Maximum Bitrate* IE is included, the DRNS shall use this information for the related resource allocation operation.]
- [FDD If the *E-DCH Processing Overload Level* IE is included, then if the DRNS could not decode the E-DPCCH/E-DPDCH for the last consecutive number of TTIs, indicated in the *E-DCH Processing Overload Level* IE, because of processing issue, the DRNS shall notify the RNC by initiating the Radio Link Failure procedure.]
- [FDD If the DL TX power upper or lower limit has been re-configured for the secondary UL frequency, the DRNS shall include the new value(s) in the *Maximum DL TX Power* IE and *Minimum DL TX Power* IE in the *Additional Modified E-DCH FDD Information Response* IE in the *Additional E-DCH Cell Information Response RLReconf* IE in the RADIO LINK RECONFIGURATION READY message.]
- [FDD The DRNS decides the maximum and minimum SIR for the uplink of the Radio Link(s), and the DRNS shall include in the RADIO LINK RECONFIGURATION READY message the *Maximum Uplink SIR* IE and *Minimum Uplink SIR* IE in the *Additional Modified E-DCH FDD Information Response* IE in the *Additional E-DCH Cell Information Response RLReconf* IE for each Radio Link when these values are changed.]
- [FDD If the Additional E-DCH serving RL is in this DRNS, the DRNS may choose to change the E-DCH HARQ process allocation for 2ms TTI for scheduled transmission. In this case the DRNS shall allocate resources according to the new/changed configuration and include the new/changed configuration in the HARQ Process Allocation For 2ms Scheduled Transmission Grant IE in the Additional Modified E-DCH FDD Information Response IE in the RADIO LINK RECONFIGURATION READY message.]

[FDD – Additional E-DCH Removal]

[FDD – If the *Additional E-DCH Cell Information RL Reconf Prep* IE is present in the RADIO LINK RECONFIGURATION PREPARE message and the choice of *Setup, Configuration Change or Removal of E-DCH On Secondary UL Frequency* is "Removal", then the additional E-DCH on the secondary uplink frequency shall be removed.]

[1.28Mcps TDD – Uplink Synchronisation Parameters LCR:]

[1.28Mcps TDD – If the *Uplink Synchronisation Parameters LCR* IE is present, the DRNC shall use the indicated values of *Uplink synchronisation stepsize* IE and *Uplink synchronisation frequency* IE when evaluating the timing of the UL synchronisation.]

[1.28Mcps TDD – Shared physical channels Synchronisation Detection:]

[1.28Mcps TDD – If HS-PDSCH and E-PUCH are configured but no DPCH is configured for the UE, then the DRNS shall include the *Out-of-sync Detection Window* IE in the *HS-DSCH TDD Information Response* IE in the RADIO LINK RECONFIGURATION READY message.]

[1.28Mcps TDD – Uplink Timing Advance Control LCR:]

[1.28Mcps TDD – The DRNC shall include the *Uplink Timing Advance Control LCR* IE in the RADIO LINK RECONFIGURATION READY message, if the Uplink Timing Advance Control parameters have been changed.]

[1.28Mcps TDD – PowerControl GAP:]

[1.28Mcps TDD – If applied in the DRNS, the DRNC may include the *PowerControl GAP* IE in the RADIO LINK RECONFIGURATION READY message.]

[1.28Mcps TDD – E-UTRAN Inter-RAT measurement:]

[1.28Mcps TDD – If the RADIO LINK RECONFIGURATION PREPARE message includes the *Need for Idle Interval* IE set to "TRUE", if supported, the DRNC shall include the *Idle Interval Information* IE in the RADIO LINK RECONFIGURATION READY message. If the *Need for Idle Interval* IE is set to "FALSE", the DRNC shall delete the configuration related to E-UTRAN Inter-RAT measurement]

[1.28Mcps TDD – RNTI Allocation Indicator:]

[1.28Mcps TDD – If the RADIO LINK RECONFIGURATION PREPARE message includes the *RNTI Allocation Indicator* IE, if supported, the DRNS may allocate an E-RNTI and/or an H-RNTI for UE to use in CELL_FACH state.]

[1.28Mcps TDD – Inter-frequency/ Inter-RAT measurement:]

[1.28Mcps TDD – If the RADIO LINK RECONFIGURATION PREPARE message includes the *DCH Measurement Type indicator* IE, if supported, the DRNS shall include the *Measurement purpose* IE and the *Measurement occasion pattern sequence parameters* IE in the *DCH Measurement Occasion Information* IE in the RADIO LINK RECONFIGURATION READY message to configure the measurement occasion pattern(s) indicated by the *DCH Measurement Type indicator* IE.]

[TDD - DSCH RNTI Addition/Deletion:]

[TDD – If the RADIO LINK RECONFIGURATION PREPARE message includes the *PDSCH RL ID* IE, then the DRNS shall use it as the new RL identifier for PDSCH and PUSCH.]

- [TDD If the indicated PDSCH RL ID is in the DRNS and there was no DSCH-RNTI allocated to the UE Context, the DRNC shall allocate a DSCH-RNTI to the UE Context and include the *DSCH-RNTI* IE in the RADIO LINK RECONFIGURATION READY message.]
- [TDD If the indicated PDSCH RL ID is in the DRNS and there was a DSCH-RNTI allocated to the UE Context, the DRNC shall allocate a new DSCH-RNTI to the UE Context, release the old DSCH-RNTI and include the *DSCH-RNTI* IE in the RADIO LINK RECONFIGURATION READY message.]
- [TDD If the indicated PDSCH RL ID is not in the DRNS and there was a DSCH-RNTI allocated to the UE Context, the DRNC shall release this DSCH-RNTI.]

[TDD – If the RADIO LINK RECONFIGURATION PREPARE message includes a *DSCHs To Delete* IE and/or a *USCHs To Delete* IE which results in the deletion of all DSCH and USCH resources for the UE Context, then the DRNC shall release the DSCH-RNTI allocated to the UE Context, if there was one.]

[FDD – Phase Reference Handling:]

[FDD – If Primary CPICH usage for channel estimation information has been reconfigured, the DRNC shall include the *Primary CPICH Usage For Channel Estimation* IE in the RADIO LINK RECONFIGURATION READY message.]

[FDD – If Secondary CPICH information for channel estimation has been reconfigured, the DRNC shall include the *Secondary CPICH Information Change* IE in the RADIO LINK RECONFIGURATION READY message.]

[FDD – If the RADIO LINK RECONFIGURATION PREPARE message includes *Phase Reference Update Indicator* IE, DRNC shall modify the channel estimation information according to [10] subclause 4.3.2.1 and set the value(s) in

Primary CPICH Usage For Channel Estimation IE and/or Secondary CPICH Information Change IE in the RADIO LINK RECONFIGURATION READY message accordingly.]

[FDD – If the RADIO LINK RECONFIGURATION READY message includes the *Primary CPICH Usage For Channel Estimation* IE and/or the *Secondary CPICH Information Change* IE, the DRNC shall avoid the new configuration in which neither the Primary CPICH nor the Secondary CPICH is used as a Phase Reference for this Radio Link.]

[FDD – Fast Reconfiguration:]

[FDD – If the RADIO LINK RECONFIGURATION PREPARE message includes the *Fast Reconfiguration Mode* IE, the DRNS shall, if supported, and if it is possible to base the synchronization of the reconfiguration on the detection of the change in the uplink scrambling code for this reconfiguration, include the *Fast ReconfigurationPermission* IE in the RADIO LINK RECONFIGURATION READY message.]

[TDD – Intra- DRNS Serving E-DCH Radio Link Change:]

TDD- If the RADIO LINK RECONFIGURATION PREPARE message includes the *E-DCH Serving RL* IE, this indicates the new Serving E-DCH Radio Link:]

- [TDD In the new configuration the DRNS shall de-allocate the E-DCH resources of the old Serving E-DCH Radio Link and allocate the E-DCH resources for the new Serving E-DCH Radio Link.]
- [3.84Mcps TDD The DRNS shall allocate E-AGCH parameters corresponding to the E-DCH and include the *E-AGCH Specific Information Response* IE in the *E-DCH TDD Information Response* IE in the RADIO LINK RECONFIGURATION READY message.]
- [1.28Mcps TDD The DRNS shall allocate E-AGCH parameters and E-HICH parameters corresponding to the E-DCH and include the *E-AGCH Specific Information Response* IE and the *E-HICH Specific Information Response* IE in the *E-DCH Information Response* 1.28Mcps IE in the RADIO LINK RECONFIGURATION READY message.]
- [7.68Mcps TDD The DRNS shall allocate E-AGCH parameters corresponding to the E-DCH and include the *E-AGCH Specific Information Response* 7.68Mcps IE in the *E-DCH TDD Information Response* 7.68Mcps IE in the RADIO LINK RECONFIGURATION READY message.]
- [TDD If the *TNL QoS* IE is included for a MAC-d flow and if ALCAP is not used, the *TNL QoS* IE may be used by the DRNS to determine the transport bearer characteristics to apply in the uplink for the related MAC-d flow.]

[TDD – E-PUCH Handling:]

[3.84Mcps TDD and 7.68Mcps TDD – If the RADIO LINK RECONFIGURATION PREPARE message includes an *E-PUCH Information* IE, the DRNS shall apply the parameters to the new configuration.]

[1.28Mcps TDD – If the RADIO LINK RECONFIGURATION PREPARE message includes an *E-PUCH Information LCR* IE, the DRNS shall apply the parameters to the new configuration]

[TDD – If the RADIO LINK RECONFIGURATION PREPARE message includes an *E-TFCS Information* IE, the DRNS shall apply the beta parameters to the new configuration.]

[3.84Mcps TDD – E-DCH Setup:]

[3.84Mcps TDD – the radio link may be reconfigured to support E-DCH by including the appropriate E-DCH information elements: *E-DCH Serving RL* IE, *E-PUCH Information* IE, *E-TFCS Information TDD* IE, *E-DCH MAC-d Flows to Add* IE and *E-DCH TDD Information* IE.]

[1.28Mcps TDD – E-DCH Setup:]

[1.28cps TDD – the radio link may be reconfigured to support E-DCH by including the appropriate E-DCH informationelements: *E-DCH Serving RL* IE, *E-PUCH Information LCR* IE, *E-TFCS Information TDD* IE, *E-DCH MAC-d Flows to Add* IE and *E-DCH TDD Information LCR* IE.]

[7.68Mcps TDD – E-DCH Setup:]

[7.68Mcps TDD – the radio link may be reconfigured to support E-DCH by including the appropriate E-DCH information elements: *E-DCH Serving RL* IE, *E-PUCH Information* IE, *E-TFCS Information TDD* IE, *E-DCH MAC-d Flows to Add* IE and *E-DCH TDD Information* 7.68Mcps IE.]

[TDD- E-DCH MAC-d Flow Addition/Deletion:]

[TDD- If the RADIO LINK RECONFIGURATION PREPARE message includes any *E-DCH MAC-d Flows To Add* or E-DCH *MAC-d Flows To Delete* IEs, then the DRNS shall use this information to add/delete the indicated E-DCH MAC-d flows. When an E-DCH MAC-d flow is deleted, all its associated configuration data shall also be removed.]

[TDD – If the RADIO LINK RECONFIGURATION PREPARE message includes the *Maximum MAC-d PDU Size Extended* IE for a E-DCH Logical Channel in the *E-DCH MAC-d Flows Information TDD* IE in the *E-DCH MAC-d Flows To Add* IE, then the DRNS shall ignore the *MAC-d PDU Size* IE in the *MAC-d PDU Size List* IE and use *Maximum MAC-d PDU Size Extended* IE to optimise capacity allocation for the related E-DCH Logical Channel.]

[TDD- If the RADIO LINK RECONFIGURATION PREPARE message includes an *E-DCH MAC-d Flows To Delete* IE requesting the deletion of all remaining E-DCH MAC-d flows for the UE Context, then the DRNS shall delete the E-DCH configuration from the UE Context and release the E-DCH resources.]

[TDD- If the RADIO LINK RECONFIGURATION PREPARE message includes the *E-DCH MAC-d Flows To Add* IE, then:]

- [TDD- If the RADIO LINK RECONFIGURATION PREPARE message includes the *MAC-es Guaranteed Bit Rate* IE in the *E-DCH MAC-d Flows To Add* IE, the DRNS shall use this information to optimise MAC-e scheduling decisions.]
- [1.28Mcps TDD If the RADIO LINK RECONFIGURATION PREPARE message includes the *MAC-es Maximum Bit Rate LC*R IE in the *E-DCH Logical Channel Information* IE in the *E-DCH MAC-d Flows To Add* IE, the DRNS shall use this information for the related resource allocation operation, and when applicable, for E-DCH scheduling.]

[3.84Mcps TDD – E-DCH Non-scheduled allocations:]

[3.84Mcps TDD – The DRNS shall determine any non-scheduled resource to be granted for the radio link, and return this in the *E-DCH Non-scheduled Grant Information TDD* IE in the *E-DCH Information Response* IE in the RADIO LINK RECONFIGURATION READY message.]

[1.28Mcps TDD – E-DCH Non-scheduled allocations:]

[1.28Mcps – The DRNS shall determine any non-scheduled resource to be granted for the radio link, and return this in the *E-DCH Non-scheduled Grant Information LCR TDD* IE in the *E-DCH Information Response 1.28Mcps* IE in the RADIO LINK RECONFIGURATION READY message.]

[7.68Mcps TDD – E-DCH Non-scheduled allocations:]

[7.68Mcps TDD – The DRNS shall determine any non-scheduled resource to be granted for the radio link, and return this in the *E-DCH Non-scheduled Grant Information* 7.68Mcps *TDD* IE in the *E-DCH Information Response* 7.68Mcps IE in the RADIO LINK RECONFIGURATION READY message.]

[TDD – E-DCH Modification:]

[TDD – If the RADIO LINK RECONFIGURATION PREPARE message includes the *Maximum MAC-d PDU Size Extended* IE for a E-DCH Logical Channel in the *E-DCH MAC-d Flows Information* IE in the *E-DCH TDD Information To Modify* IE, then the DRNS shall ignore the *MAC-d PDU Size* IE in the *MAC-d PDU Size List* IE and use *Maximum MAC-d PDU Size Extended* IE to optimise capacity allocation for the related E-DCH Logical Channel.]

[TDD – If the RADIO LINK RECONFIGURATION PREPARE message includes the *E-DCH MAC-d PDU Size Format* IE in the *E-DCH TDD Information To Modify* IE, then the DRNS shall use the indicated format in user plane frame structure for E-DCH channels [32] and MAC [41].]

[3.84Mcps TDD – E-DCH Modification:]

[3.84Mcps TDD – If the RADIO LINK RECONFIGURATION PREPARE message includes the *E-DCH TDD Information* IE, then:]

- [3.84Mcps TDD If the *E-DCH TDD Information* IE includes the *E-DCH TDD Maximum Bitrate* IE for an E-DCH, the DRNS shall use this information for the related resource allocation operation, and when applicable, for E-DCH scheduling.]
- [3.84Mcps TDD If the *E-DCH TDD Information* IE includes the *E-DCH Processing Overload Level* IE, then if the DRNS could not decode the E-PUCH for the last consecutive number of TTIs, indicated in the *E-DCH Processing Overload Level* IE, because of a processing issue, the DRNS shall notify the SRNC by initiating the Radio Link Failure procedure.]
- [3.84Mcps TDD If the *E-DCH TDD Information* IE includes the *E-DCH Power Offset for Scheduling Info* IE, then the DRNS shall use this value as a power offset for the transmission of scheduling information without any MAC-d PDUs.]

[1.28Mcps TDD – E-DCH Modification:]

[1.28Mcps TDD – If the RADIO LINK RECONFIGURATION PREPARE message includes the *E-DCH TDD Information LCR* IE, then:]

- [1.28Mcps TDD If the *E-DCH TDD Information LCR* IE includes the *E-DCH Physical Layer Category LCR* IE or *Extended E-DCH Physical Layer Category LCR* IE for an E-DCH, the DRNS shall use this information for the related resource allocation operation, and when applicable, for E-DCH scheduling.]
- [1.28Mcps TDD If the *E-DCH TDD Information LCR* IE includes the *E-DCH Processing Overload Level* IE for an E-DCH, then if the DRNS could not decode the E-PUCH for the last consecutive number of TTIs, indicated in the *E-DCH Processing Overload Level* IE, because of a processing issue, the DRNS shall notify the SRNC by initiating the Radio Link Failure procedure.]
- [1.28Mcps TDD If the *E-DCH TDD Information LCR* IE includes the *E-DCH Power Offset for Scheduling Info* IE, then the DRNS shall use this value as a power offset for the transmission of scheduling information without any MAC-d PDUs.]
- [1.28Mcps TDD If the *E-DCH TDD Information LCR* IE includes the *Maximum Number of Retransmission for Scheduling Info LCR* IE and the *E-DCH Retransmission timer for Scheduling Info LCR* IE, then the DRNS shall use these parameters for the transmission of scheduling information without any MAC-d PDUs.]

[7.68Mcps TDD – E-DCH Modification:]

[7.68Mcps TDD – If the RADIO LINK RECONFIGURATION PREPARE message includes the *E-DCH TDD Information 7.68Mcps* IE, then:]

- [7.68Mcps TDD If the *E-DCH TDD Information 7.68Mcps* IE includes the *E-DCH TDD Maximum Bitrate 7.68Mcps* IE for an E-DCH, the DRNS shall use this information for the related resource allocation operation, and when applicable, for E-DCH scheduling.]
- [7.68Mcps TDD If the *E-DCH TDD Information 7.68Mcps* IE includes the *E-DCH Processing Overload Level* IE, then if the DRNS could not decode the E-PUCH for the last consecutive number of TTIs, indicated in the *E-DCH Processing Overload Level* IE, because of a processing issue, the DRNS shall notify the SRNC by initiating the Radio Link Failure procedure.]
- [7.68Mcps TDD If the *E-DCH TDD Information 7.68Mcps* IE includes the *E-DCH Power Offset for Scheduling Info* IE, then the DRNS shall use this value as a power offset for the transmission of scheduling information without any MAC-d PDUs.]

[TDD- If the RADIO LINK RECONFIGURATION PREPARE message includes the *E-DCH TDD Information To Modify* IE, then:]

- [TDD- If the *E-DCH TDD Information To Modify* IE contains a *E-DCH MAC-d Flow Specific Information* IE which includes the *Allocation/Retention Priority* IE, the DRNS shall apply the new Allocation/Retention Priority to this E-DCH in the new configuration according to Annex A.]

[TDD- If the *E-DCH TDD Information To Modify* IE contains a *TNL QoS* IE for an E-DCH MAC-d flow and if ALCAP is not used, the *TNL QoS* IE may be used by the DRNS to determine the transport bearer characteristics to apply in the uplink for the related MAC-d flow.]

- [TDD- If the *E-DCH TDD Information To Modify* IE includes the *Maximum Number of Retransmissions for E-DCH* IE for an E-DCH MAC-d flow then the DRNS shall use this information to report if the maximum number of retransmissions has been exceeded.]
- [1.28Mcps TDD If the *E-DCH TDD Information To Modify* IE includes the *E-DCH MAC-d Flow Retransmission Timer* IE for an E-DCH MAC-d flow then the DRNS shall use this information to set the retransmission timer.]
- [TDD– If the *TNL QoS* IE is included in the *E-DCH TDD Information to Modify* IE for an E-DCH MAC-d flow and if ALCAP is not used, the *TNL QoS* IE may be used by the DRNS to determine the transport bearer characteristics to apply in the uplink for the related MAC-d flow.]
- [TDD- If the *E-DCH TDD Information To Modify* IE includes the *E-DCH HARQ Power Offset TDD* IE for an E-DCH MAC-d flow the DRNS shall use this new power offset value.]
- [TDD- If the *E-DCH TDD Information To Modify* IE includes the *E-DCH MAC-d Flow Multiplexing List* IE for an E-DCH MAC-d flow the DRNS shall use this information for the related resource allocation operation.]
- [TDD- If the *E-DCH TDD Information To Modify* IE contains the *E-DCH Grant Type* IE, the DRNS shall treat the E-DCH MAC-d flow as Scheduled or Non-scheduled accordingly.]
- [TDD- If the *E-DCH TDD Information To Modify* IE includes the *E-DCH Logical Channel To Add* or *E-DCH Logical Channel To Delete* IEs, the DRNS shall use this information to add/delete the indicated logical channels. When a logical channel is deleted, all its associated configuration data shall also removed.]
- [TDD- If the *E-DCH TDD Information To Modify* IE includes the *E-DCH Logical Channel To Modify* IE, the DRNS shall use this information to modify the indicated logical channels:]
 - [TDD If the *E-DCH Logical Channel To Modify* IE includes *Scheduling Priority Indicator* IE, the DRNS shall apply the values in the new configuration.]
 - [TDD If the *E-DCH Logical Channel To Modify* IE includes *Scheduling Information* IE, the DRNS shall apply the values in the new configuration.]
 - [TDD If the *E-DCH Logical Channel To Modify* IE includes *MAC-es Guaranteed Bit Rate* IE, the DRNS shall apply the values in the new configuration.]
 - [TDD If the *E-DCH Logical Channel To Modify* IE includes E-*DCH DDI Value* IE, the DRNS shall apply the values in the new configuration.]
 - [1.28Mcps TDD If the *E-DCH Logical Channel To Modify* IE includes *MAC-es Maximum Bit Rate LC*R IE, the DRNS shall use this information for the related resource allocation operation, and when applicable, for E-DCH scheduling.]
 - [TDD If the *E-DCH Logical Channel To Modify* IE includes the *Maximum MAC-d PDU Size Extended* IE, the DRNS shall apply the value in the new configuration.]
- [TDD– If the *E-DCH TDD Information To Modify* IE includes the *MAC-e Reset Indicator* IE, then the DRNS shall use this value to determine whether MAC-e (or MAC-i) Reset is performed in the UE for sending the HARQ Failure Indication.]

General

If the requested modifications are allowed by the DRNC and the DRNC has successfully reserved the required resources for the new configuration of the Radio Link(s), it shall respond to the SRNC with the RADIO LINK RECONFIGURATION READY message. When this procedure has been completed successfully there exists a Prepared Reconfiguration, as defined in subclause 3.1.

If the RADIO LINK RECONFIGURATION PREPARE message includes the *Transport Layer Address* IE and *Binding ID* IE in the [TDD – *DSCHs To Modify* IE, *DSCHs To Add* IE, *USCHs To Modify* IE, *USCHs To Add* IE], *HS-DSCH Information* IE, *HS-DSCH Information To Modify* IE, *HS-DSCH MAC-d Flows To Add* IE, [FDD – *RL Specific E-DCH Information* IE,] [TDD – *E-DCH MAC-d Flows to Add* IE,] [TDD – *E-DCH TDD Information to Modify* IE,] or in the *RL Specific DCH Information* IEs, the DRNC may use the transport layer address and the binding identifier received from the SRNC when establishing a transport bearer for any Transport Channel [FDD – for which the *Transport Bearer Not Requested Indicator* IE is not included], HS-DSCH MAC-d flow being added or E-DCH MAC-d flow [FDD – for

which the *Transport Bearer Not Requested Indicator* IE is not included] being added, or any Transport Channel, HS-DSCH MAC-d flow or E-DCH MAC-d flow being modified for which a new transport bearer was requested with the *Transport Bearer Request Indicator* IE.

The DRNC shall include in the RADIO LINK RECONFIGURATION READY message the *Transport Layer Address* IE and the *Binding ID* IE for any Transport Channel [FDD – for which the *Transport Bearer Not Requested Indicator* IE is not included], HS-DSCH MAC-d flow being added or E-DCH MAC-d flow [FDD – for which the *Transport Bearer Not Requested Indicator* IE is not included] being added, or any Transport Channel [FDD – for which the *Transport Bearer Not Requested Indicator* IE was not included], HS-DSCH MAC-d flow or E-DCH MAC-d flow [FDD – for which the *Transport Bearer Not Requested Indicator* IE was not included] being modified for which a new transport bearer was requested with the *Transport Bearer Request Indicator* IE. In the case of a set of co-ordinated DCHs requiring a new transport bearer on the Iur interface, the *Transport Layer Address* IE and the *Binding ID* IE in the *DCH Information Response* IE shall be included [FDD – if the *Transport Bearer Not Requested Indicator* IE is not included for the corresponding DCH,] for only one of the DCHs in the set of co-ordinated DCHs.

[FDD – If the RADIO LINK RECONDIGURATION PREPARE message includes the *Transport Bearer Not Requested Indicator* IE set to "Transport Bearer Shall not be Established" for a DCH or an E-DCH MAC-d flow, then the DRNC shall not establish a transport bearer for the concerned DCH or E-DCH MAC-d flow and shall include the *Transport Bearer Not Setup Indicator* IE for the corresponding DCH or E-DCH MAC-d flow in the RADIO LINK RECONFIGURATION READY message.]

[FDD – If the RADIO LINK RECONDIGURATION PREPARE message includes the *Transport Bearer Not Requested Indicator* IE set to "Transport Bearer may not be Established" for a DCH or an E-DCH MAC-d flow and:]

- [FDD if the DRNC establishes a transport bearer for the concerned DCH or E-DCH MAC-d flow, the DRNC shall include in the RADIO LINK RECONFIGURATION READY message the *Binding ID* IE and *Transport Layer Address* IE for establishment of a transport bearer for the DCH or E-DCH MAC-d flow being established.]
- [FDD if the DRNC does not establish a transport bearer for the concerned DCH or E-DCH MAC-d flow, the DRNC shall include the *Transport Bearer Not Setup Indicator* IE for the corresponding DCH or E-DCH MAC-d flow in the RADIO LINK RECONFIGURATION READY message.]

In the case of a Radio Link being combined with another Radio Link within the DRNS, the *Transport Layer Address* IE and the *Binding ID* IE in the *DCH Information Response* IE shall be included for only one of the combined Radio Links [FDD – if the *Transport Bearer Not Requested Indicator* IE is not included for this DCH of the Radio Link].

[FDD – In the case of an E-DCH RL being combined with another E-DCH RL within the DRNS, the *E-DCH FDD Information Response* IE shall be included only for one of the combined E-DCH RLs.]

[FDD – If the RADIO LINK RECONFIGURATION PREPARE message includes the *Additional E-DCH Cell Information RL Reconf Prep* IE, then:]

- [FDD if the *Multicell E-DCH Transport Bearer Mode* IE for an Additional E-DCH to be Setup is set to "Separate Iur Transport Bearer Mode" the DRNS shall use this mode in the new configuration and apply separate transport bearers for the MAC-d flows.]
- [FDD if the *Multicell E-DCH Transport Bearer Mode* IE for an Additional E-DCH to be Setup is set to "UL Flow Multiplexing Mode" the DRNS shall use this mode in the new configuration and multiplex MAC-d flows on the transport bearers.]
- [FDD if Separate Iur Transport Bearer Mode is used in the new configuration, then:]
 - [FDD the DRNS shall follow the rules defined in this procedure for single carrier mode of operation for establishment of the transport bearer for a MAC-d flow, use the *Transport Bearer Not Requested Indicator* IE in the *RL Specific E-DCH Information* IE in the *RL Information* IE and/or the *Transport Bearer Request Indicator* IE in the *E-DCH FDD Information To Modify* IE received for the corresponding Radio Link(s) of the Primary Uplink Frequency to determine the transport bearer configuration in the new configuration for the radio links of the Secondary Uplink Frequency.]
 - [FDD If the Transport Layer Address IE and Binding ID IE is included for an E-DCH MAC-d flow in the Additional E-DCH MAC-d Flows Specific Information IE in the Additional E-DCH RL Specific Information To Setup IE in the Additional E-DCH FDD Setup Information IE in the Additional E-DCH Cell Information Setup IE or in the Additional E-DCH RL Specific Information To Add IE and/or the Additional E-DCH RL Specific Information To Modify IE in the Additional E-DCH Configuration Change Information IE in the Additional E-DCH Cell Information Configuration Change IE, then the DRNS may use the transport layer

address and the binding identifier received from the SRNC when establishing a transport bearer for the concerned E-DCH MAC-d flow. If the DRNS establishes a transport bearer for the concerned E-DCH MAC-d flow the DRNS shall, for establishment of the transport bearer, include in the RADIO LINK RECONFIGURATION READY message in the Additional E-DCH Cell Information Response RLReconf IE the Binding ID IE and Transport Layer Address IE in the Additional E-DCH MAC-d Flow Specific Information Response IE in the Additional E-DCH FDD Information Response IE for new E-DCH radio links on the Secondary UL frequency and/or include the Binding ID IE and Transport Layer Address IE in the Additional E-DCH MAC-d Flow Specific Information Response IE in the Additional Modified E-DCH FDD Information Response IE for radio links on the Secondary UL frequency that has been modified.]

Any allowed rate for the uplink of a modified DCH provided for the old configuration will not be valid for the new configuration. If the DRNS needs to limit the user rate in the uplink of a DCH due to congestion caused by the UL UTRAN Dynamic Resources (see subclause 9.2.1.79) in the new configuration for a Radio Link, the DRNC shall include in the RADIO LINK RECONFIGURATION READY message the *Allowed UL Rate* IE in the *DCH Information Response* IE for this Radio Link.

Any allowed rate for the downlink of a modified DCH provided for the old configuration will not be valid for the new configuration. If the DRNS needs to limit the user rate in the downlink of a DCH due to congestion caused by the DL UTRAN Dynamic Resources (see subclause 9.2.1.79) in the new configuration for a Radio Link, the DRNC shall include in the RADIO LINK RECONFIGURATION READY message the *Allowed DL Rate* IE in the *DCH Information Response* IE for this Radio Link.

The DRNS decides the maximum and minimum SIR for the uplink of the Radio Link(s) and the DRNC shall include in the RADIO LINK RECONFIGURATION READY message the *Maximum Uplink SIR* IE and *Minimum Uplink SIR* IE for each Radio Link when these values are changed.

[FDD – If the DL TX power upper or lower limit has been re-configured, the DRNC shall include in the RADIO LINK RECONFIGURATION READY message the *Maximum DL TX Power* IE and *Minimum DL TX Power* IE respectively. The DRNS shall not transmit with a higher power than indicated by the *Maximum DL TX Power* IE or lower than indicated by the *Minimum DL TX Power* IE on any DL DPCH or on the F-DPCH of the RL –except, if the UE Context is configured to use DPCH in the downlink, during compressed mode, when the δP_{curr} , as described in ref.[10] subclause 5.2.1.3, shall be added to the maximum DL power for the associated compressed frame.]

[3.84 Mcps TDD and 7.68 Mcps TDD – If the DL TX power upper or lower limit has been re-configured, the DRNC shall include the new value(s) in the *Maximum DL TX Power* IE and *Minimum DL TX Power* IE in the RADIO LINK RECONFIGURATION READY message. If the maximum or minimum power needs to be different for particular DCH type CCTrCHs, the DRNC shall include the new value(s) for that CCTrCH in the *CCTrCH Maximum DL TX Power* IE and *CCTrCH Minimum DL TX Power*. The DRNS shall not transmit with a higher power than indicated by the appropriate *Maximum DL TX Power* IE/CCTrCH Maximum DL TX Power IE or lower than indicated by the appropriate *Minimum DL TX Power* IE/CCTrCH Minimum DL TX Power IE on any DL DPCH within each CCTrCH of the RL.]

[1.28 Mcps TDD – If the DL TX power upper or lower limit has been re-configured, the DRNC shall include the new value(s) in the *Maximum DL TX Power* IE and *Minimum DL TX Power* IE in the RADIO LINK RECONFIGURATION READY message. If the maximum or minimum power needs to be different for particular timeslots within a DCH type CCTrCH, the DRNC shall include the new value(s) for that timeslot in the *Maximum DL TX Power* IE and *Minimum DL TX Power* within the *DL Timeslot Information LCR* IE. The DRNS shall not transmit with a higher power than indicated by the appropriate *Maximum DL TX Power* IE or lower than indicated by the appropriate *Minimum DL TX Power* IE on any DL DPCH within each timeslot of the RL.]

[TDD – If the [3.84Mcps TDD and 7.68 Mcps TDD – *DL Time Slot ISCP Info* IE][1.28Mcps TDD – *DL Time Slot ISCP Info LCR* IE] is present, the DRNS should use the indicated values when deciding the Initial DL TX Power.]

[TDD – If the *Primary CCPCH RSCP Delta* IE is included, the DRNS shall assume that the reported value for Primary CCPCH RSCP is in the negative range as per [24], and the value is equal to the *Primary CCPCH RSCP Delta* IE. If the *Primary CCPCH RSCP Delta* IE is not included and the *Primary CCPCH RSCP* IE is included, the DRNS shall assume that the reported value is in the non-negative range as per [24], and the value is equal to the *Primary CCPCH RSCP* IE. The DRNS shall use the indicated values when deciding the Initial DL TX Power.]

8.3.4.3 Unsuccessful Operation




Figure 11: Synchronised Radio Link Reconfiguration Preparation procedure, Unsuccessful Operation

If the DRNS cannot reserve the necessary resources for all the new DCHs of a set of co-ordinated DCHs requested to be added, it shall reject the Synchronised Radio Link Reconfiguration Preparation procedure as having failed.

If the requested Synchronised Radio Link Reconfiguration Preparation procedure fails for one or more RLs, the DRNC shall send the RADIO LINK RECONFIGURATION FAILURE message to the SRNC, indicating the reason for failure for each failed radio link in a *Cause* IE.

[FDD – If the MIMO Activation Indicator IE is included and the Power Offset For S-CPICH for MIMO Request Indicator IE is not included in the HS-DSCH FDD Information IE in the HS-DSCH FDD Information IE in the RADIO LINK RECONFIGURATION PREPARE message or MIMO is activated and the power offset for S-CPICH for MIMO Request indicator has not been configured in the new configuration but MIMO pilot configuration with Primary and Secondary CPICH is set up with a non-zero power offset on the cell where the Serving HS-DSCH Radio Link is established, the setup of the serving HS-DSCH Radio Link, and/or activation of MIMO, shall be reported as failed and the DRNC shall include in the RADIO LINK RECONFIGURATION FAILURE message the Cause IE.]

Typical cause values are:

Radio Network Layer Causes:

UL Scrambling Code Already in Use;

DL Radio Resources not Available;

UL Radio Resources not Available;

Requested Configuration not Supported;

Number of DL Codes not Supported;

Number of UL Codes not Supported;

Dedicated Transport Channel Type not Supported;

DL Shared Channel Type not Supported;

[TDD – UL Shared Channel Type not Supported;]

[FDD – UL Spreading Factor not Supported;]

[FDD – DL Spreading Factor not Supported;]

CM not Supported;

RL Timing Adjustment not Supported;

E-DCH not supported;

[FDD – F-DPCH not supported;]

[FDD – Continuous Packet Connectivity DTX-DRX operation not Supported;]

[FDD – Continuous Packet Connectivity HS-SCCH less operation not Supported;]

[FDD – MIMO not supported;]

[FDD – E-DCH TTI2ms not supported;]

[FDD – Continuous Packet Connectivity DTX-DRX operation not available;]

[FDD – Continuous Packet Connectivity UE DTX Cycle not available;]

[FDD – MIMO not available;]

[FDD – SixteenQAM UL not Supported;]

HS-DSCH MAC-d PDU Size Format not supported;

[FDD – F-DPCH Slot Format operation not supported;]

E-DCH MAC-d PDU Size Format not available;

[FDD – E-DPCCH Power Boosting not supported;]

[FDD – SixtyfourQAM DL and MIMO Combined not available;]

[FDD – Multi Cell operation not available;]

[FDD – Multi Cell operation not supported;]

[FDD – SixtyfourQAM DL and MIMO Combined not supported;]

[1.28Mcps TDD- MIMO not supported;]

[1.28Mcps TDD – MIMO not available;]

[1.28Mcps TDD – SixtyfourQAM DL and MIMO Combined not available;]

[FDD – TX diversity for MIMO UE on DL Control Channels not available;]

[FDD – Single Stream MIMO not supported;]

[FDD – Single Stream MIMO not available;]

[FDD – Multi Cell operation with MIMO not available;]

[FDD – Multi Cell operation with MIMO not supported;]

[FDD – Multi Cell E-DCH Operation not supported;]

[FDD – Multi Cell E-DCH Operation not available;]

[FDD – Multi Cell operation with Single Stream MIMO not available;]

[FDD – Multi Cell operation with Single Stream MIMO not supported;]

[FDD – Cell Specific Tx Diversity Handling For Multi Cell Operation Not Available;]

[FDD – Cell Specific Tx Diversity Handling For Multi Cell Operation Not Supported.]

Miscellaneous Causes:

Control Processing Overload;

Not enough User Plane Processing Resources.

8.3.4.4 Abnormal Conditions

If only a subset of all the DCHs belonging to a set of co-ordinated DCHs is requested to be deleted, the DRNS shall reject the Synchronised Radio Link Reconfiguration Preparation procedure as having failed and shall send the RADIO LINK RECONFIGURATION FAILURE message to the SRNC.

If more than one DCH of a set of co-ordinated DCHs has the *QE-Selector* IE set to "selected" [TDD – or no DCH of a set of co-ordinated DCHs has the *QE-Selector* IE set to "selected"] the DRNS shall reject the Synchronised Radio Link Reconfiguration Preparation procedure and the DRNC shall respond with a RADIO LINK RECONFIGURATION FAILURE message.

If the RADIO LINK RECONFIGURATION PREPARE message includes a *DCHs To Modify* IE or *DCHs To Add* IE with multiple *DCH Specific Info* IEs, and if the DCHs in the *DCHs To Modify* IE or *DCHs To Add* IE do not have the same *Transmission Time Interval* IE in the *Semi-static Transport Format Information* IE, then the DRNC shall reject the procedure using the RADIO LINK RECONFIGURATION FAILURE message.

[FDD – If the *RL Information* IE includes the *DL Reference Power* IE, but the power balancing is not active in the indicated RL(s), the DRNS shall reject the Synchronised Radio Link Reconfiguration Preparation procedure as having failed and the DRNC shall respond with the RADIO LINK RECONFIGURATION FAILURE message with the cause value "Power Balancing status not compatible".]

[FDD – If the power balancing is active with the Power Balancing Adjustment Type of the UE Context set to "Common" in the existing RL(s) but the RADIO LINK RECONFIGURATION PREPARE message includes more than one *DL Reference Power* IE, the DRNS shall reject the Synchronised Radio Link Reconfiguration Preparation procedure as having failed and the DRNC shall respond with the RADIO LINK RECONFIGURATION FAILURE message with the cause value "Power Balancing status not compatible".]

If the RADIO LINK RECONFIGURATION PREPARE message contains the *Transport Layer Address* IE or the *Binding ID* IE when establishing a transport bearer for any Transport Channel or HS-DSCH MAC-d flow being added, or any Transport Channel or HS-DSCH MAC-d flow being modified for which a new transport bearer was requested with the *Transport Bearer Request Indicator* IE., and not both are present for a transport bearer intended to be established, the DRNC shall reject the Synchronised Radio Link Reconfiguration Preparation procedure and the DRNC shall respond with a RADIO LINK RECONFIGURATION FAILURE message.

If the RADIO LINK RECONFIGURATION PREPARE message contains any of the *HS-DSCH Information To Modify* IE, *HS-DSCH MAC-d Flows To Add* IE or *HS-DSCH MAC-d Flows To Delete* IE in addition to the *HS-DSCH Information* IE, the DRNC shall reject the procedure using the RADIO LINK RECONFIGURATION FAILURE message.

If the RADIO LINK RECONFIGURATION PREPARE message contains any of the *HS-DSCH Information To Modify* IE, *HS-DSCH MAC-d Flows To Add* IE, *HS-DSCH MAC-d Flows To Delete* IE or *HS-PDSCH RL ID* IE and the Serving HS-DSCH Radio Link is not in the DRNS, the DRNC shall reject the procedure using the RADIO LINK RECONFIGURATION FAILURE message.

If the RADIO LINK RECONFIGURATION PREPARE message includes the *HS-DSCH Information* IE and does not include the *HS-PDSCH RL-ID* IE, the DRNC shall reject the procedure using the RADIO LINK RECONFIGURATION FAILURE message.

If the RADIO LINK RECONFIGURATION PREPARE message includes the *HS-DSCH Information To Modify* IE deleting the last remaining Priority Queue of an HS-DSCH MAC-d Flow, the DRNC shall reject the procedure using the RADIO LINK RECONFIGURATION FAILURE message.

If the RADIO LINK RECONFIGURATION PREPARE message includes the *HS-PDSCH RL-ID* IE indicating a Radio Link not existing in the UE Context, the DRNC shall reject the procedure using the RADIO LINK RECONFIGURATION FAILURE message.

If the RADIO LINK RECONFIGURATION PREPARE message contains any of the *HS-DSCH Information* IE, *HS-DSCH Information To Modify* IE, or *HS-DSCH MAC-d Flows To Add* IE and if in the new configuration the Priority Queues associated with the same *HS-DSCH MAC-d Flow ID* IE have the same *Scheduling Priority Indicator* IE value, the DRNC shall reject the procedure using the RADIO LINK RECONFIGURATION FAILURE message.

If, in the new configuration, the concerned UE Context is configured to use "Indexed MAC-d PDU Size" for an HS-DSCH but there exist a priority queue of the MAC-d flows of the HS-DSCH that is configured to use Maximum MAC-d PDU Size Extended, the DRNC shall reject the procedure using the RADIO LINK RECONFIGURATION FAILURE message.

If, in the new configuration, the concerned UE Context is configured to use "Flexible MAC-d PDU Size" for an HS-DSCH but there exist a priority queue of the MAC-d flows of the HS-DSCH that is configured to use MAC-d PDU Size Index, the DRNC shall reject the procedure using the RADIO LINK RECONFIGURATION FAILURE message.

If, in the new configuration, the concerned UE Context is configured to use "Fixed MAC-d PDU Size" for an E-DCH and there exist a Logical Channel of the MAC-d flows of the E-DCH that is configured to use Maximum MAC-d PDU Size Extended, the DRNC shall reject the procedure using the RADIO LINK RECONFIGURATION FAILURE message.

If, in the new configuration, the concerned UE Context is configured to use "Flexible MAC-d PDU Size" for an E-DCH and there exist a Logical Channel of the MAC-d flows of the E-DCH that is configured to use *MAC-d PDU Size List*, the DRNC shall reject the procedure using the RADIO LINK RECONFIGURATION FAILURE message.

[FDD – If the RADIO LINK RECONFIGURATION PREPARE message includes the *F-DPCH Information* IE and the *DL DPCH Information* IE, then the DRNS shall reject the procedure using the RADIO LINK RECONFIGURATION FAILURE message.]

If the RADIO LINK RECONFIGURATION PREPARE message includes *HS-DSCH Information* IE and the HS-DSCH is already configured in the UE Context, the DRNC shall reject the procedure using the RADIO LINK RECONFIGURATION FAILURE message.

[FDD – If the concerned UE Context is configured to use DPCH in the downlink in the old configuration and if the RADIO LINK RECONFIGURATION PREPARE message includes the *DL DPCH Power Information* IE, then the DRNS shall reject the procedure using the RADIO LINK RECONFIGURATION FAILURE message.]

[FDD – If the concerned UE Context is configured to use F-DPCH in the downlink in the old configuration and the RADIO LINK RECONFIGURATION PREPARE message includes at least one but not all of the *TFCS* IE, *DL DPCH Slot Format* IE, *TFCI Signalling Mode* IE, *Multiplexing Position* IE, *Limited Power Increase* IE and *DL DPCH Power Information* IE in the *DL DPCH Information* IE, then the DRNS shall reject the procedure using the RADIO LINK RECONFIGURATION FAILURE message.]

[FDD – If the *E-DCH FDD Information* IE is present in the RADIO LINK RECONFIGURATION PREPARE message, but the *E-DPCH Information* IE is not present or if any of the *Maximum Set of E-DPDCHs* IE, *Puncture Limit* IE, *E-TFCS Information* IE, *E-TTI* IE, *E-DPCCH Power Offset* IE, *E-RGCH 2-Index-Step Threshold* IE, *E-RGCH 3-Index-Step Threshold* IE, *HARQ Info for E-DCH* IE or *HS-DSCH Configured Indicator* IE are not present in the *E-DPCH Information* IE, then the DRNS shall reject the procedure using the RADIO LINK RECONFIGURATION FAILURE message.]

[FDD – If the RADIO LINK RECONFIGURATION PREPARE message includes the *E-DCH RL Indication* IE set to "E-DCH", but no *E-DCH FDD Information* IE, and the UE Context is not configured for E-DCH, then the DRNC shall reject the procedure using the RADIO LINK RECONFIGURATION FAILURE message.]

[FDD – If the RADIO LINK RECONFIGURATION PREPARE message includes the *E-DCH FDD Information* IE but no *E-DCH RL Indication* IE set to "E-DCH", then the DRNC shall reject the procedure using the RADIO LINK RECONFIGURATION FAILURE message.]

If the RADIO LINK RECONFIGURATION PREPARE message contains the *HS-PDSCH RL ID* IE and/or the *Serving E-DCH RL* IE and if both HS-DSCH and E-DCH are configured in the new configuration but the Serving HS-DSCH Radio Link and the Serving E-DCH Radio Link are not in the same cell then the DRNC shall reject the procedure using the RADIO LINK RECONFIGURATION FAILURE message.

[FDD – If the RADIO LINK RECONFIGURATION PREPARE message contains the *HS-PDSCH RL ID* IE and the *E-DPCH Information* IE which includes the *HS-DSCH Configured Indicator* IE set as "HS-DSCH not configured" then the DRNC shall reject the procedure using the RADIO LINK RECONFIGURATION FAILURE message.]

[FDD – If the RADIO LINK RECONFIGURATION PREPARE message contains any of the *E-DCH FDD Information To Modify* IE, *E-DCH MAC-d Flows To Add* IE or *E-DCH MAC-d Flows To Delete* IE in addition to the *E-DCH FDD Information* IE, the DRNC shall reject the procedure using the RADIO LINK RECONFIGURATION FAILURE message.]

[FDD – If the RADIO LINK RECONFIGURATION PREPARE message contains any of the *E-DCH FDD Information To Modify* IE, *E-DCH MAC-d Flows To Add* IE, *E-DCH MAC-d Flows To Delete* IE and the UE Context is not configured for E-DCH, the DRNC shall reject the procedure using the RADIO LINK RECONFIGURATION FAILURE message.]

[FDD – If the RADIO LINK RECONFIGURATION PREPARE message includes the *E-DCH FDD Information To Modify* IE deleting the last remaining E-DCH Logical Channel of an E-DCH MAC-d Flow, the DRNC shall reject the procedure using the RADIO LINK RECONFIGURATION FAILURE message.]

[FDD – If the RADIO LINK RECONFIGURATION PREPARE message includes *E-DCH FDD Information* IE and the E-DCH is already configured in the UE Context, the DRNC shall reject the procedure using the RADIO LINK RECONFIGURATION FAILURE message.]

[FDD – If the *Fast Reconfiguration* IE is included in the RADIO LINK RECONFIGURATION PREPARE message and the *UL Scrambling Code* IE does not indicate an uplink scrambling code different from the currently used uplink scrambling code the DRNC shall reject the procedure using the RADIO LINK RECONFIGURATION FAILURE message.]

[FDD – If the RADIO LINK RECONFIGURATION PREPARE message includes the *Continuous Packet Connectivity DTX-DRX Information To Modify* IE in addition to the *Continuous Packet Connectivity DTX-DRX Information* IE, then the DRNC shall reject the procedure using the RADIO LINK RECONFIGURATION FAILURE message.]

[FDD – If the RADIO LINK RECONFIGURATION PREPARE message includes the *Continuous Packet Connectivity HS-SCCH less Deactivate Indicator* IE in addition to the *Continuous Packet Connectivity HS-SCCH less Information* IE, the DRNC shall reject the procedure using the RADIO LINK RECONFIGURATION FAILURE message.]

[FDD – If the RADIO LINK RECONFIGURATION PREPARE message includes the *Continuous Packet Connectivity HS-SCCH less Deactivate Indicator* IE while the Continuous Packet Connectivity HS-SCCH less configuration isn't configured in the DRNC, the DRNC shall reject the procedure using the RADIO LINK RECONFIGURATION FAILURE message.]

[FDD – If the RADIO LINK RECONFIGURATION PREPARE message includes the *Continuous Packet Connectivity DTX-DRX Information To Modify* IE while the Continuous Packet Connectivity *DTX-DRX* configuration isn't configured in the DRNC, the DRNC shall reject the procedure using the RADIO LINK RECONFIGURATION FAILURE message.]

[FDD – If the RADIO LINK RECONFIGURATION PREPARE message includes the *DRX Information To Modify* IE in *Continuous Packet Connectivity DTX-DRX Information To Modify* IE while the Continuous Packet Connectivity DRX configuration is not configured in the DRNC, the DRNC shall reject the procedure using the RADIO LINK RECONFIGURATION FAILURE message.]

If the *DCHs to Modify* IE contains a *DCH Specific Info* IE which includes the *Unidirectional DCH Indicator* IE set to "Uplink DCH only" but no *Transport Format Set* IE for the uplink for this DCH and the DRNC had ignored the configuration of Transport Format Set for uplink, the DRNC shall reject the procedure using the RADIO LINK RECONFIGURATION FAILURE message.

If the *DCHs to Modify* IE contains a *DCH Specific Info* IE which includes the *Unidirectional DCH Indicator* IE set to "Downlink DCH only" but no *Transport Format Set* IE for the downlink for this DCH and the DRNC had ignored the configuration of Transport Format Set for downlink, the DRNC shall reject the procedure using the RADIO LINK RECONFIGURATION FAILURE message.

[FDD – If the RADIO LINK RECONFIGURATION PREPARE message contains the *Transport Bearer Not Requested Indicator* IE for a DCH or an E-DCH MAC-d flow but does not contain the corresponding *DCH ID* IE and the *Unidirectional DCH indicator* IE set to "Uplink DCH only" for the DCH in *DCH Information To Add* IE or does not contain the corresponding *E-DCH MAC-d Flow ID* IE in *E-DCH MAC-d Flows Information* IE, the DRNC shall reject the procedure using the RADIO LINK RECONFIGURATION FAILURE message.]

[FDD – If the concerned UE Context is configured to apply UL DPCCH Slot Format 4 but is not configured to use F-DPCH, then the DRNC shall reject the procedure using the RADIO LINK RECONFIGURATION FAILURE message.]

[FDD – If the concerned UE Context is configured to apply UL DPCCH Slot Format 0 or 2 and execute Continuous Packet Connectivity DTX-DRX operation, then the DRNC shall reject the procedure using the RADIO LINK RECONFIGURATION FAILURE message.]

[FDD – If the concerned UE Context is configured to apply the "Closed loop mode 1" and if the concerned UE Context is not configured to apply UL DPCCH Slot Format 2 or 3, then the DRNC shall reject the procedure using the RADIO LINK RECONFIGURATION FAILURE message.]

[FDD – If the concerned UE Context is configured to apply MIMO, allowed to apply 64QAM, establish the secondary serving HS-DSCH Radio Link or apply Single Stream MIMO in the new configuration but is not configured to use flexible MAC-d PDU Size, then the DRNC shall reject the procedure using the RADIO LINK RECONFIGURATION FAILURE message.]

[FDD – If the RADIO LINK RECONFIGURATION PREPARE message includes the *Transport Bearer Not Requested Indicator* IE for a DCH in the *RL Specific DCH Information* IE but does not include the *DCH ID* IE for the DCH in the *DCHs to Add* IE, the DRNC shall reject the procedure using the RADIO LINK RECONFIGURATION FAILURE message.]

[FDD – If the RADIO LINK RECONFIGURATION PREPARE message includes the *Transport Bearer Not Requested Indicator* IE for an E-DCH MAC-d flow in the *RL Specific E-DCH Information* IE but does not include the *E-DCH MAC-d flow ID* IE for the E-DCH MAC-d flow in the *E-DCH MAC-d flows Information* IE, the DRNC shall reject the procedure using the RADIO LINK RECONFIGURATION FAILURE message.]

[FDD – If the RADIO LINK RECONFIGURATION PREPARE message contains the *Continuous Packet Connectivity DTX-DRX Information* IE but does not contain the *F-DPCH Information* IE and the concerned UE Context is not previously configured to use F-DPCH, then the DRNC shall reject the procedure using the RADIO LINK RECONFIGURATION FAILURE message]

[FDD – If the concerned UE Context is configured to have the Serving E-DCH Radio Link but there is at least one E-DCH MAC-d flow which the transport bearer is not configured for the Serving E-DCH Radio Link in DRNS, the DRNC shall reject the procedure using the RADIO LINK RECONFIGURATION FAILURE message.]

[FDD – If the RADIO LINK RECONFIGURATION PREPARE message includes the *Transport Bearer Not Requested Indicator* IE for a DCH or an E-DCH MAC-d Flow for a specific RL and the specific RL is combined with existing RL which the transport bearer is established for the DCH or the E-DCH MAC-d Flow in the DRNS, the DRNC shall reject the procedure using the RADIO LINK RECONFIGURATION FAILURE message.]

[FDD – If the RADIO LINK RECONFIGURATION PREPARE message contains the *Additional HS Cell Information RL Reconf Prep* IE indicating a new secondary serving cell that is not in the same Node B as the serving HS-DSCH cell (or new serving in case of simultaneous serving HS-DSCH cell change), then the DRNC shall reject the procedure using the RADIO LINK RECONFIGURATION FAILURE message]

If ALCAP is not used, if the concerned UE Context is configured to establish a DCH, an E-DCH MAC-d flow and/or an HS-DSCH MAC-d flow but the RADIO LINK RECONFIGURATION PREPARE message does not include the *Transport Layer Address* IE and the *Binding ID* IE for the DCH, the E-DCH MAC-d flow and/or the HS-DSCH MAC-d flow, the DRNC shall reject the procedure using the RADIO LINK RECONFIGURATION FAILURE message.

[TDD – If ALCAP is not used, if the concerned UE Context is configured to establish a DSCH and/or a USCH but the RADIO LINK RECONFIGURATION PREPARE message does not include the *Transport Layer Address* IE and the

Binding ID IE for the DSCH and/or the USCH, the DRNC shall reject the procedure using the RADIO LINK RECONFIGURATION FAILURE message.]

If, in the new configuration, there exist a priority queue of the MAC-d flows of the HS-DSCH that is configured to use "Flexible RLC PDU Size" for an HS-DSCH but is not configured to use Maximum MAC-d PDU Size Extended, the DRNC shall reject the procedure using the RADIO LINK RECONFIGURATION FAILURE message.

If, in the new configuration, the concerned UE Context is configured to use MAC-d PDU Size Index for an HS-DSCH but there exist a priority queue of the MAC-d flows of the HS-DSCH that is configured to use "Flexible RLC PDU Size", the DRNC shall reject the procedure using the RADIO LINK RECONFIGURATION FAILURE message.

[FDD – If the RADIO LINK RECONFIGURATION PREPARE message contains a *MIMO Activation Indicator* IE and a *Single Stream MIMO Activation Indicator* IE in the *HS-DSCH FDD Information* IE or in the *HS-DSCH FDD Secondary Serving Information* IE in the *Additional HS Cell Information RL Reconf Prep* IE, then the DRNC shall reject the procedure using the RADIO LINK RECONFIGURATION FAILURE message.]

[FDD – If the concerned UE Context is configured to apply MIMO and Single Stream MIMO for the HS-DSCH Radio Link or the Secondary Serving Radio link, the DRNC shall reject the procedure using the RADIO LINK RECONFIGURATION FAILURE message.]

[FDD – If the RADIO LINK RECONFIGURATION PREPARE message contains the *Additional E-DCH Cell Information RL Reconf Prep* IE and if the *E-DPCH Information* IE is not present or the E-DPCH Information was not configured in the UE Context, then the DRNS shall reject the procedure using the RADIO LINK RECONFIGURATION FAILURE message.]

[FDD – If the RADIO LINK RECONFIGURATION PREPARE message contains the *Additional E-DCH Cell Information RL Reconf Prep* IE and there exist a logical channel for which the *Maximum MAC-d PDU Size Extended* IE in the *E-DCH MAC-d Flows Information* IE in the *E-DCH FDD Information* IE is not present, the DRNS shall reject the procedure using the RADIO LINK RECONFIGURATION FAILURE message.]

[FDD – If the RADIO LINK RECONFIGURATION PREPARE message contains the *Additional E-DCH RL Specific Information To Setup* IE in the *Additional E-DCH FDD Setup Information* IE in the *Additional E-DCH Cell Information Setup* IE in the *Additional E-DCH Cell Information RL Reconf Prep* IE and the *C-ID* IE is not included but the RL indicated by the *E-DCH Additional RL ID* IE is not configured in the current UE context as a Secondary Serving HS-DSCH radio link without any configured Additional E-DCH, the DRNS shall reject the procedure using the RADIO LINK RECONFIGURATION FAILURE message.]

[FDD – If the RADIO LINK RECONFIGURATION PREPARE message contains the *Diversity Mode* IE in the *HS-DSCH FDD Secondary Serving Information* IE in the *Additional HS Cell Information RL Reconf Prep* IE and the secondary serving HS-DSCH is already configured in the UE Context, then the DRNS shall reject the procedure using the RADIO LINK RECONFIGURATION FAILURE message.]

[FDD – If the secondary serving HS-DSCH is not configured in the UE Context and if the RADIO LINK RECONFIGURATION PREPARE message contains in the *HS-DSCH FDD Secondary Serving Information* IE in the *Additional HS Cell Information RL Reconf Prep* IE the *Diversity Mode* IE not set to "None" but not the *Transmit Diversity Indicator* or contains the *Transmit Diversity Indicator* but not the *Diversity Mode* IE not set to "None", then the DRNS shall reject the procedure using the RADIO LINK RECONFIGURATION FAILURE message.]

[FDD – If the RADIO LINK RECONFIGURATION PREPARE message contains the *Diversity Mode* IE in the *Secondary Serving Information To Modify* IE in the *Additional HS Cell Information RL Reconf Prep* IE and the *Non Cell Specific Tx Diversity* IE, the DRNS shall reject the procedure using the RADIO LINK RECONFIGURATION FAILURE message.]

8.3.5 Synchronised Radio Link Reconfiguration Commit

8.3.5.1 General

This procedure is used to order the DRNS to switch to the new configuration for the Radio Link(s) within the DRNS, previously prepared by the Synchronised Radio Link Reconfiguration Preparation procedure.

This procedure shall use the signalling bearer connection for the relevant UE Context.

8.3.5.2 Successful Operation



Figure 12: Synchronised Radio Link Reconfiguration Commit procedure, Successful Operation

The DRNS shall switch to the new configuration previously prepared by the Synchronised Radio Link Reconfiguration Preparation procedure at the "configuration switching point" occurring:

- [TDD at the next coming CFN with a value equal to the value requested by the SRNC in the *CFN* IE (see ref.[17] subclause 9.4) when receiving the RADIO LINK RECONFIGURATION COMMIT message from the SRNC.]
- [FDD if the *Fast Reconfiguration* IE is not included in the RADIO LINK RECONFIGURATION COMMIT message at the next coming CFN with a value equal to the value requested by the SRNC in the *CFN* IE (see ref.[17] subclause 9.4) when receiving the RADIO LINK RECONFIGURATION COMMIT message from the SRNC.]
- [FDD if the Fast Reconfiguration IE is included in the RADIO LINK RECONFIGURATION COMMIT message as soon as the DRNS detects that the UE uses the new configuration in the uplink (e.g. the NodeB indicates that the UE uses the new scrambling code used for the uplink by sending the RADIO LINK RESTORATION message). In order to limit the period for the detection in the DRNS the CFN in the RADIO LINK RECONFIGURATION COMMIT message indicates the earliest possible time instant at which the UE might use the new configuration.]

[FDD – If the *Active Pattern Sequence Information* IE is included in the RADIO LINK RECONFIGURATION COMMIT message, the *CM Configuration Change CFN* IE in the *Active Pattern Sequence Information* IE shall be ignored by the DRNS.]

[FDD – If the *Active Pattern Sequence Information* IE is not included in the RADIO LINK RECONFIGURATION COMMIT message and a new Compressed Mode Configuration exists in the prepared configuration, the DRNS shall behave as if an *Active Pattern Sequence Information* IE with an empty *Transmission Gap Pattern Sequence Status* IE was included.]

When this procedure has been completed the Prepared Reconfiguration does not exist any more, see subclause 3.1.

In the case of a Transport Channel or MAC-d flow modification for which a new transport bearer was requested and established, the switch to the new transport bearer shall also take place at the configuration switching point (defined above) indicated CFN.

The detailed frame protocol handling during transport bearer replacement is described in [4], subclause 5.10.1, and in [32], subclauses 5.3.1 and 5.3.2.

[FDD – If the RADIO LINK RECONFIGURATION COMMIT includes the *Active Pattern Sequence Information* IE, the DRNS shall deactivate all the ongoing Transmission Gap Pattern Sequences at the configuration switching point (defined above). From that moment on all Transmission Gap Pattern Sequences included in *Transmission Gap Pattern Sequence Status* IE repetitions shall be started when the indicated *TGCFN* IE elapses. The *CFN* IE and *TGCFN* IE for each sequence refer to the next coming CFN with that value. If the values of the *CFN* IE and the *TGCFN* IE are equal, the concerned Transmission Gap Pattern Sequence shall be started immediately at the CFN with a value equal to the value received in the *CFN* IE.]

[FDD – If the RADIO LINK RECONFIGURATION COMMIT message includes the *Active Pattern Sequence Information* IE and the concerned UE Context is configured to use F-DPCH in the downlink, the DRNS shall ignore, when activating the Transmission Gap Pattern Sequence(s), the downlink compressed mode method information, if existing, for the concerned Transmission Gap Pattern Sequence(s) in the Compressed Mode Configuration]

8.3.5.3 Abnormal Conditions

If a new transport bearer is required for the new configuration and it is not available at the requested configuration switching point (defined in sub-clause 8.3.3.2), the DRNS shall initiate the Radio Link Failure procedure.

[FDD – If the *Fast Reconfiguration* IE is included in the RADIO LINK RECONFIGURATION COMMIT message and the DRNC did not include the *Fast ReconfigurationPermission* IE in the RADIO LINK RECONFIGURATION READY message, the DRNC shall initiate the Radio Link Failure procedure.]

8.3.6 Synchronised Radio Link Reconfiguration Cancellation

8.3.6.1 General

This procedure is used to order the DRNS to release the new configuration for the Radio Link(s) within the DRNS, previously prepared by the Synchronised Radio Link Reconfiguration Preparation procedure.

This procedure shall use the signalling bearer connection for the relevant UE Context.

8.3.6.2 Successful Operation



Figure 13: Synchronised Radio Link Reconfiguration Cancellation procedure, Successful Operation

Upon receipt of the RADIO LINK RECONFIGURATION CANCEL message from the SRNC, the DRNS shall release the new configuration ([FDD – including the new Transmission Gap Pattern Sequence parameters (if existing)]) previously prepared by the Synchronised RL Reconfiguration Preparation procedure and continue using the old configuration. When this procedure has been completed the Prepared Reconfiguration does not exist any more, see subclause 3.1.

8.3.6.3 Abnormal Conditions

-

8.3.7 Unsynchronised Radio Link Reconfiguration

8.3.7.1 General

The Unsynchronised Radio Link Reconfiguration procedure is used to reconfigure Radio Link(s) related to one UE-UTRAN connection within a DRNS.

The procedure is used when there is no need to synchronise the time of the switching from the old to the new radio link configuration in the cells used by the UE-UTRAN connection within the DRNS.

This procedure shall use the signalling bearer connection for the relevant UE Context.

The Unsynchronised Radio Link Reconfiguration procedure shall not be initiated if a Prepared Reconfiguration exists, as defined in subclause 3.1.

8.3.7.2 Successful Operation




Figure 14: Unsynchronised Radio Link Reconfiguration procedure, Successful Operation

The Unsynchronised Radio Link Reconfiguration procedure is initiated by the SRNC by sending the RADIO LINK RECONFIGURATION REQUEST message to the DRNC.

Upon receipt, the DRNS shall modify the configuration of the Radio Link(s) according to the parameters given in the message. Unless specified below, the meaning of parameters is specified in other specifications.

If the RADIO LINK RECONFIGURATION REQUEST message includes the *Allowed Queuing Time* IE the DRNS may queue the request the time corresponding to the value of the *Allowed Queuing Time* IE before starting to execute the request.

The DRNS shall prioritise resource allocation for the RL to be modified according to Annex A.

If the *UE Aggregate Maximum Bit Rate* IE is contained in the RADIO LINK RECONFIGURATION REQUEST message, the DRNS shall, if supported, store the received UE Aggregate Maximum Bit Rate parameters to control the aggregate data rate of non GBR traffic for this UE.

DCH Modification:

If the RADIO LINK RECONFIGURATION REQUEST message includes any *DCHs To Modify* IEs, then the DRNS shall treat them as follows:

- If the *DCHs To Modify* IE includes multiple *DCH Specific Info* IEs, then the DRNS shall treat the DCHs as a set of co-ordinated DCHs. The DRNS shall include these DCHs in the new configuration only if it can include all of them in the new configuration.
- If the *DCHs To Modify* IE includes the *UL FP Mode* IE for a DCH or a set of co-ordinated DCHs to be modified, the DRNS shall apply the new FP Mode in the Uplink of the user plane for the DCH or the set of co-ordinated DCHs in the new configuration.
- If the *DCHs To Modify* IE includes the *ToAWS* IE for a DCH or a set of co-ordinated DCHs to be modified, the DRNS shall apply the new ToAWS in the user plane for the DCH or the set of co-ordinated DCHs in the new configuration.
- If the *DCHs To Modify* IE includes the *ToAWE* IE for a DCH or a set of co-ordinated DCHs to be modified, the DRNS shall apply the new ToAWE in the user plane for the DCH or the set of co-ordinated DCHs in the new configuration.
- If the *DCHs To Modify* IE contains a *DCH Specific Info* IE which includes a *Transport Format Set* IE for the UL of a DCH to be modified, the DRNS shall apply the new Transport Format Set in the Uplink of this DCH in the new configuration.
- If the *DCHs To Modify* IE contains a *DCH Specific Info* IE which includes a *Transport Format Set* IE for the DL of a DCH to be modified, the DRNS shall apply the new Transport Format Set in the Downlink of this DCH in the new configuration.
- If the *DCHs To Modify* IE contains a *DCH Specific Info* IE which includes the *Frame Handling Priority* IE, the DRNS should store this information for this DCH in the new configuration. The received Frame Handling Priority should be used when prioritising between different frames in the downlink on the radio interface in congestion situations within the DRNS once the new configuration has been activated.
- If the *DCH Specific Info* IE includes the *Traffic Class* IE, the DRNC may use this information to determine the transport bearer characteristics to apply between DRNC and Node B for the related DCH or set of co-ordinated DCHs. The DRNC should ignore the *Traffic Class* IE if the *TrCH Source Statistics Descriptor* IE for this DCH indicates the value "RRC".

- [FDD If the *DCHs to Modify* IE contains a *DCH Specific Info* IE which includes the *Unidirectional DCH indicator* IE set to "Uplink DCH only", the DRNS shall ignore the *Transport Format Set* IE for the downlink for this DCH. As a consequence this DCH is not included as a part of the downlink CCTrCH.]
- [FDD If the *DCHs to Modify* IE contains a *DCH Specific Info* IE which includes the *Unidirectional DCH indicator* IE set to "Downlink DCH only", the DRNS shall ignore the *Transport Format Set* IE for the uplink for this DCH. As a consequence this DCH is not included as a part of the uplink CCTrCH.]
- If the *TNL QoS* IE is included for a DCH or a set of co-ordinated DCHs and if ALCAP is not used, the DRNS may use this information to determine the transport bearer characteristics to apply for the uplink for the related DCH or set of co-ordinated DCHs.
- If the *DCHs To Modify* IE contains a *DCH Specific Info* IE which includes the *Allocation/Retention Priority* IE, the DRNS shall apply the new Allocation/Retention Priority to this DCH in the new configuration according to Annex A.
- [TDD If the *DCHs To Modify* IE contains a *DCH Specific Info* IE which includes the *CCTrCH ID* IE for the UL, the DRNS shall map the DCH onto the referenced UL CCTrCH in the new configuration.]
- [TDD If the *DCHs To Modify* IE contains a *DCH Specific Info* IE which includes the *CCTrCH ID* IE for the DL, the DRNS shall map the DCH onto the referenced DL CCTrCH in the new configuration.]
- If the *DCHs To Modify* IE contains a *DCH Specific Info* IE which includes the *Guaranteed Rate Information* IE, the DRNS shall treat the included IEs according to the following:
 - If the *Guaranteed Rate Information* IE includes the *Guaranteed UL Rate* IE, the DRNS shall apply the new Guaranteed Rate in the uplink of this DCH in the new configuration. The DRNS may decide to request the SRNC to limit the user rate in the uplink of the DCH at any point in time after activating the new configuration. The DRNS may request the SRNC to reduce the user rate of the uplink of the DCH below the guaranteed bit rate, however, whenever possible the DRNS should request the SRNC to reduce the user rate between the maximum bit rate and the guaranteed bit rate.
 - If the *Guaranteed Rate Information* IE includes the *Guaranteed DL Rate* IE, the DRNS shall apply the new Guaranteed Rate in the downlink of this DCH in the new configuration. The DRNS may decide to request the SRNC to limit the user in the downlink of the DCH at any point in time after activating the new configuration. The DRNS may request the SRNC to reduce the user rate of the downlink of the DCH below the guaranteed bit rate, however, whenever possible the DRNS should request the SRNC to reduce the user rate between the maximum bit rate and the guaranteed bit rate.

DCH Addition:

If the RADIO LINK RECONFIGURATION REQUEST message includes any *DCHs To Add* IEs, then the DRNS shall treat them each as follows:

- The DRNS shall reserve necessary resources for the new configuration of the Radio Link(s) according to the parameters given in the message and include these DCH in the new configuration.
- If the *DCHs To Add* IE includes multiple *DCH Specific Info* IEs then the DRNS shall treat the DCHs in the *DCHs To Add* IE as a set of co-ordinated DCHs. The DRNS shall include these DCHs in the new configuration only if all of them can be in the new configuration.
- If the *DCH Specific Info* IE includes the *Unidirectional DCH Indicator* IE set to "Uplink DCH only", the DRNS shall ignore the *Transport Format Set* IE for the downlink for this DCH. As a consequence this DCH is not included as a part of the downlink CCTrCH.
- If the *DCH Specific Info* IE includes the *Unidirectional DCH Indicator* IE set to "Downlink DCH only", the DRNS shall ignore the *Transport Format Set* IE for the uplink for this DCH. As a consequence this DCH is not included as a part of the uplink CCTrCH.
- [FDD For each DCH which does not belong to a set of co-ordinated DCHs, and which includes a *QE-Selector* IE set to "selected", the DRNS shall use the Transport channel BER from that DCH for the QE in the UL data frames. If no Transport channel BER is available for the selected DCH, the DRNS shall use the Physical channel BER for the QE, ref. [4]. If the *QE-Selector* IE is set to "non-selected", the DRNS shall use the Physical channel BER for the QE in the UL data frames, ref. [4].]

- For a set of co-ordinated DCHs, the DRNS shall use the Transport channel BER from the DCH with the *QE-Selector* IE set to "selected" for the QE in the UL data frames, ref. [4]. [FDD If no Transport channel BER is available for the selected DCH, the DRNS shall use the Physical channel BER for the QE, ref. [4]. If all DCHs have the *QE-Selector* IE set to "non-selected", the DRNS shall use the Physical channel BER for the QE, ref. [4].] [TDD If no Transport channel BER is available for the selected DCH, the DRNS shall use 0 for the QE, ref. [4].]
- The DRNS should store the *Frame Handling Priority* IE received for a DCH to be added in the new configuration. The received Frame Handling Priority should be used when prioritising between different frames in the downlink on the Uu interface in congestion situations within the DRNS once the new configuration has been activated.
- The *Traffic Class* IE may be used to determine the transport bearer characteristics to apply between DRNC and Node B for the related DCH or set of co-ordinated DCHs. The DRNC should ignore the *Traffic Class* IE if the *TrCH Source Statistics Descriptor* IE indicates the value "RRC".
- If the *TNL QoS* IE is included for a DCH or a set of co-ordinated DCHs and if ALCAP is not used, the DRNS may use this information to determine the transport bearer characteristics to apply for the uplink for the related DCH or set of co-ordinated DCHs.
- The DRNS shall use the included *UL FP Mode* IE for a DCH or a set of co-ordinated DCHs to be added as the new FP Mode in the Uplink of the user plane for the DCH or the set of co-ordinated DCHs in the new configuration.
- The DRNS shall use the included *ToAWS* IE for a DCH or a set of co-ordinated DCHs to be added as the new Time of Arrival Window Startpoint in the user plane for the DCH or the set of co-ordinated DCHs in the new configuration.
- The DRNS shall use the included *ToAWE* IE for a DCH or a set of co-ordinated DCHs to be added as the new Time of Arrival Window Endpoint in the user plane for the DCH or the set of co-ordinated DCHs in the new configuration.
- If the *DCH Specific Info* IE includes the *Guaranteed Rate Information* IE, the DRNS shall treat the included IEs according to the following:
 - If the *Guaranteed Rate Information* IE includes the *Guaranteed UL Rate* IE, the DRNS shall apply the new Guaranteed Rate in the uplink of this DCH in the new configuration. The DRNS may decide to request the SRNC to limit the user rate of the uplink of the DCH at any point in time after activating the new configuration. The DRNS may request the SRNC to reduce the user rate of the uplink of the DCH below the guaranteed bit rate, however, whenever possible the DRNS should request the SRNC to reduce the user rate between the maximum bit rate and the guaranteed bit rate. If the *DCH Specific Info* IE in the *DCH Information* IE does not include the *Guaranteed UL Rate* IE, the DRNS shall not limit the user rate of the uplink of the DCH.
 - If the *Guaranteed Rate Information* IE includes the *Guaranteed DL Rate* IE, the DRNS shall apply the new Guaranteed Rate in the downlink of this DCH in the new configuration. The DRNS may decide to request the SRNC to limit the user rate of the downlink of the DCH at any point in time after activating the new configuration. The DRNS may request the SRNC to reduce the user rate of the downlink of the DCH below the guaranteed bit rate, however, whenever possible the DRNS should request the SRNC to reduce the user rate between the maximum bit rate and the guaranteed bit rate. If the *DCH Specific Info* IE in the *DCH Information* IE does not include the *Guaranteed DL Rate* IE, the DRNS shall not limit the user rate of the uplink of the DCH.

DCH Deletion:

If the RADIO LINK RECONFIGURATION REQUEST message includes any *DCHs To Delete* IEs, the DRNS shall not include the referenced DCHs in the new configuration.

If all of the DCHs belonging to a set of co-ordinated DCHs are requested to be deleted, the DRNS shall not include this set of co-ordinated DCHs in the new configuration.

[FDD – Physical Channel Modification:]

[FDD – If the RADIO LINK RECONFIGURATION REQUEST message includes an *UL DPCH Information* IE, then the DRNS shall apply the parameters to the new configuration as follows:]

- [FDD If the *UL DPCH Information* IE includes the *TFCS* IE for the UL, the DRNS shall apply the new TFCS in the Uplink of the new configuration.]
- [FDD If the *UL DPCH Information* IE includes the *UL DPDCH Indicator For E-DCH Operation* IE set to "UL DPDCH not present", the UL DPDCH resources shall be removed from the configuration.]

[FDD – If the RADIO LINK RECONFIGURATION REQUEST message includes a *DL DPCH Information* IE, then the DRNS shall apply the parameters to the new configuration as follows:]

- [FDD If the *DL DPCH Information* IE includes the *TFCS* IE for the DL, the DRNS shall apply the new TFCS in the Downlink of the new configuration.]
- [FDD If the *DL DPCH Information* IE includes the *TFCI Signalling Mode* IE for the DL, the DRNS shall apply the new TFCI Signalling Mode in the Downlink of the new configuration.]
- [FDD If the *DL DPCH Information* IE includes the *Limited Power Increase* IE and the IE is set to "Used", the DRNS shall, if supported, use Limited Power Increase according to ref. [10] subclause 5.2.1 for the inner loop DL power control in the new configuration.]
- [FDD If the *DL DPCH Information* IE includes the *Limited Power Increase* IE and the IE is set to "Not Used", the DRNS shall not use Limited Power Increase for the inner loop DL power control in the new configuration.]

[FDD – If the RADIO LINK RECONFIGURATION REQUEST message includes the *Transmission Gap Pattern Sequence Information* IE, the DRNS shall store the new information about the Transmission Gap Pattern Sequences to be used in the new Compressed Mode configuration. Any Transmission Gap Pattern Sequences already existing in the previous Compressed Mode Configuration are replaced by the new sequences once the new Compressed Mode Configuration has been activated. This new Compressed Mode Configuration shall be valid in the DRNS until the next Compressed Mode Configuration is configured in the DRNS or last Radio Link is deleted.]

[FDD – If the RADIO LINK RECONFIGURATION REQUEST message includes the *Transmission Gap Pattern Sequence Information* IE, and if the *Downlink Compressed Mode Method* in one or more Transmission Gap Pattern Sequence within the *Transmission Gap Pattern Sequence Information* IE is set to "SF/2", the DRNC shall include the *DL Code Information* IE in the RADIO LINK RECONFIGURATION RESPONSE message, without changing any of the DL Channelisation Codes or DL Scrambling Codes, indicating for each DL Channelisation Code whether the alternative scrambling code shall be used or not.]

[FDD – If the RADIO LINK RECONFIGURATION REQUEST message includes an *E-DPCH Information* IE which contains the *E-TFCS Information* IE, the DRNS shall use the *E-TFCS Information* IE for the E-DCH when reserving resources for the uplink of the new configuration. The DRNS shall apply the new TFCS in the uplink of the new configuration. If the *E-TFCS Information* IE contains the *E-DCH Minimum Set E-TFCI Validity Indicator* IE the DRNS shall ignore the value in *E-DCH Minimum Set E-TFCI* IE. If the *E-DCH Minimum Set E-TFCI validity indicator* IE is absent DRNS shall use the value for the related resource allocation operation.]

[FDD – If the *E-TFCS Information* IE in the *E-DPCH Information* IE contains the *E-DPDCH Power Interpolation* IE, the DRNS shall use the value to determine the applicable E-DPDCH power formula defined in [10]. If the *E-DPDCH Power Interpolation* IE is not present, the DRNS shall use the E-DPDCH power extrapolation formula defined in [10] if the *E-DCH FDD Information* IE is included in the RADIO LINK RECONFIGURATION REQUEST message.]

FDD – If the *E-TFCS Information* IE in the *E-DPCH Information* IE contains the *E-TFCI Boost Information* IE, the DRNS shall use the information according to [10]. If the *E-TFCI Boost Information* IE is not present, the DRNS shall use the value "127" in the algorithm defined in [10] if the *E-DCH FDD Information* IE is included in the RADIO LINK RECONFIGURATION REQUEST message.]

[FDD – If the RADIO LINK RECONFIGURATION REQUEST includes an *E-DPCH Information* IE which contains the *E-DPCCH Power Offset* IE, the DRNS shall use the value when the new configuration is being used.]

[FDD – If the RADIO LINK RECONFIGURATION REQUEST includes an *E-DPCH Information* IE which contains the *E-RGCH 2-Index-Step* IE, the DRNS shall use the value when the new configuration is being used.]

[FDD – If the RADIO LINK RECONFIGURATION REQUEST includes an *E-DPCH Information* IE which contains the *E-RGCH 3-Index-Step* IE, the DRNS shall use the value when the new configuration is being used.]

[FDD – If the RADIO LINK RECONFIGURATION REQUEST includes an *E-DPCH Information* IE which contains the *HARQ Info for E-DCH* IE, the DRNS shall use the value when the new configuration is being used.]

[FDD – If the RADIO LINK RECONFIGURATION REQUEST includes an *E-DPCH Information* IE which contains the *Minimum Reduced E-DPDCH Gain Factor* IE, then the DRNS shall use the value to determine the applicable minimum gain factor ($\beta_{ed,k,reduced,min}$) defined in [10]. For the case the *Minimum Reduced E-DPDCH Gain Factor* IE is not available for the UE Context, the DRNS may use the default value defined in [16].

[FDD – If the RADIO LINK RECONFIGURATION REQUEST message includes the *Continuous Packet Connectivity DTX-DRX Information* IE, then:]

- [FDD The DRNS shall configure the concerned UE Context for Continuous Packet Connectivity DTX operation according to [10].]
- [FDD If *DRX Information* IE is included in the *Continuous Packet Connectivity DTX-DRX Information* IE, then the DRNS shall configure the concerned UE Context for Continuous Packet Connectivity DRX operation according to [10].]

[FDD – If the RADIO LINK RECONFIGURATION REQUEST message includes the *Continuous Packet Connectivity DTX-DRX Information To Modify* IE, then:]

- [FDD If the *UE DTX DRX Offset* IE is included in the *Continuous Packet Connectivity DTX-DRX Information To Modify* IE, then the DRNS shall apply the indicated Offset in *UE DTX DRX Cycle* IE in the new configuration.]
- [FDD If the *Enabling Delay* IE is included in the *Continuous Packet Connectivity DTX-DRX Information To Modify* IE, then the DRNS shall use this value to determine the beginning of uplink transmission in the new configuration according to [10].]
- [FDD If the *DTX Information To Modify* IE is included in the *Continuous Packet Connectivity DTX-DRX Information To Modify* IE, then the DRNS shall use this information to modify the indicated DTX Information parameter in the new configuration. If the choice of *DTX Information To Modify* IE is "Deactivate", then DRX should be deactived together with DTX.]
- [FDD If the *DRX Information To Modify* IE is included in the *Continuous Packet Connectivity DTX-DRX Information To Modify* IE, then the DRNS shall use this information to modify the indicated DRX Information in the new configuration.]

[FDD – If the RADIO LINK RECONFIGURATION REQUEST message includes the *Continuous Packet Connectivity HS-SCCH less Information* IE, then:]

- [FDD The DRNS shall configure the Serving HS-DSCH Radio Link indicated by the *HS-PDSCH RL ID* IE for Continuous Packet Connectiviy HS-SCCH less operation according to [10].]
- [FDD The DRNS shall allocate the HS-PDSCH codes needed for HS-SCCH less operation and include the
 Continuous Packet Connectivity HS-SCCH less Information Response IE in the RADIO LINK
 RECONFIGURATION RESPONSE message.]
- [FDD If at least one of *HS-PDSCH Second Code Support* IE is set to "True", then the DRNC shall include *HS-PDSCH Second Code Index* IE in the RADIO LINK RECONFIGURATION RESPONSE message.]

[FDD- If the RADIO LINK RECONFIGURATION REQUEST message includes the *Continuous Packet Connectivity HS-SCCH less Deactivate Indicator* IE, then the DRNS shall deactive the Continuous Packet Connectivity HS-SCCH less operation for the HS-DSCH Radio Link.]

[1.28 Mcps TDD – If the RADIO LINK RECONFIGURATION REQUEST message includes the *Continuous Packet Connectivity DRX Information LCR* IE, then the DRNS shall take account into these parameters to decide the DRX operation related parameters and configure the concerned UE Context for DRX operation according to [21] and include the parameter(s) in the *Continuous Packet Connectivity DRX Information Response LCR* IE in the RADIO LINK RECONFIGURATION RESPONSE message.]

[1.28 Mcps TDD – If the RADIO LINK RECONFIGURATION REQUEST message includes the *Continuous Packet Connectivity DRX Information To Modify LCR* IE, then:]

- [1.28 Mcps TDD – If the *UE DTX DRX Offset* IE is included in the *Continuous Packet Connectivity DRX Information To Modify LCR* IE, then the DRNS shall apply the indicated Offset in *UE DTX DRX Cycle* IE in the new configuration.]

- [1.28 Mcps TDD If the *Enabling Delay* IE is included in the *Continuous Packet Connectivity DRX Information To Modify LCR* IE, then the DRNS shall use this value to determine the beginning of uplink transmission in the new configuration according to [21].]
- [1.28 Mcps TDD If the *DRX Information To Modify* IE is included in the *Continuous Packet Connectivity DRX Information To Modify LCR* IE, then the DRNS shall use this information to modify the indicated DRX Information in the new configuration.]

[1.28 Mcps TDD – If the RADIO LINK RECONFIGURATION REQUEST message includes the *HS-DSCH Semi-Persistent scheduling Information LCR* IE, then:]

- [1.28 Mcps TDD The DRNS shall configure the Serving HS-DSCH Radio Link indicated by the *HS-PDSCH RL ID* IE for HS-DSCH Semi-Persistent scheduling operation according to [21].]
- [1.28 Mcps TDD The DRNS shall allocate the HS-SICH information needed for HS-DSCH Semi-Persistent scheduling operation and include the *HS-DSCH Semi-Persistent scheduling Information Response LCR* IE in the RADIO LINK RECONFIGURATION RESPONSE message.]
- [1.28 Mcps TDD If the *HS-DSCH Semi-Persistent Resource Reservation Indicator* IE is included in the *HS-DSCH Semi-Persistent scheduling Information LCR* IE, then the DRNS shall include *Allcoated HS-PDSCH Semi-persistent resource IE* in the RADIO LINK RECONFIGURATION RESPONSE message.]

[1.28 Mcps TDD – If the RADIO LINK RECONFIGURATION REQUEST message includes the *E-DCH Semi-Persistent scheduling Information LCR* IE, then:]

- [1.28 Mcps TDD The DRNS shall configure the Serving E-DCH Radio Link indicated by the *E-DCH Serving RL* IE for E-DCH Semi-Persistent scheduling operation according to [21].]
- [1.28 Mcps TDD If the *E-DCH Semi-Persistent Resource Reservation Indicator* IE is included in the *E-DCH Semi-Persistent scheduling Information LCR* IE, then the DRNS shall include *Allocated E-DCH Semi-persistent resource* IE in the RADIO LINK RECONFIGURATION RESPONSE message.]

[1.28 Mcps TDD – If the RADIO LINK RECONFIGURATION REQUEST message includes the *HS-DSCH Semi-Persistent scheduling Information to modify LCR* IE, then:]

- [1.28 Mcps TDD If the *Transport Block Size List* IE or/and *Repetition Period list* IE is/are included in the *HS-DSCH Semi-Persistent scheduling Information to modify LCR* IE, the DRNS shall modify the configuration of Serving HS-DSCH Radio Link indicated by the *HS-PDSCH RL ID* IE for HS-DSCH Semi-Persistent scheduling operation according to [21].
- [1.28 Mcps TDD The DRNS shall allocate the HS-SICH information needed for HS-DSCH Semi-Persistent scheduling operation and include the *HS-DSCH Semi-Persistent scheduling Information Response LCR* IE in the RADIO LINK RECONFIGURATION RESPONSE message.]
- [1.28 Mcps TDD If the HS-DSCH Semi-Persistent Resource Reservation Indicator IE is included in the HS-DSCH Semi-Persistent scheduling Information to modify LCR IE, then the DRNS shall include Allcoated HS-PDSCH Semi-persistent resource IE in the RADIO LINK RECONFIGURATION RESPONSE message.]
- [1.28 Mcps TDD If the *HS-DSCH Semi-Persistent scheduling operation Indicator* IE is included in the *HS-DSCH Semi-Persistent scheduling Information to modify LCR* IE, then the DRNS shall apply this information for HS-DSCH Semi-Persistent scheduling operation.]
- [1.28 Mcps TDD If the buffer size for HS-DSCH Semi-Persistent scheduling needs to be modified, then the DRNS shall include the *Buffer Size for HS-DSCH Semi-Persistent scheduling* IE in the RADIO LINK RECONFIGURATION RESPONSE message.]
- [1.28 Mcps TDD If the number of processes for HS-DSCH Semi-Persistent scheduling needs to be modified, then the DRNS shall include the *Number of Processes for HS-DSCH Semi-Persistent scheduling* IE in the RADIO LINK RECONFIGURATION RESPONSE message.]

[1.28 Mcps TDD – If the RADIO LINK RECONFIGURATION RQUEST message includes the *E-DCH Semi-Persistent scheduling Information to modify LCR* IE, then:]

- [1.28 Mcps TDD If the *Repetition Period list* IE is included in the *E-DCH Semi-Persistent scheduling Information to modify LCR* IE, the DRNS shall modify the configuration of Serving HS-DSCH Radio Link indicated by the *E-DCH Serving RL* IE for E-DCH Semi-Persistent scheduling operation according to [21].
- [1.28 Mcps TDD If the *E-DCH Semi-Persistent scheduling Indicator* IE is included in the *E-DCH Semi-Persistent scheduling Information to modify LCR* IE, then the DRNS shall apply this information for E-DCH Semi-Persistent scheduling operation.]
- [1.28 Mcps TDD If the *E-DCH Semi-Persistent Resource Reservation Indicator* IE is included in the *E-DCH Semi-Persistent scheduling Information to modify LCR* IE, then the DRNS shall include *Allocated E-DCH Semi-persistent resource* IE in the RADIO LINK RECONFIGURATION RESPONSE message.]

[1.28 Mcps TDD – If the RADIO LINK RECONFIGURATION REQUEST message includes the *HS-DSCH Semi-Persistent scheduling Deactivate Indicator LCR* IE, then the DRNS shall deactivate the HS-DSCH Semi-Persistent scheduling operation for the HS-DSCH Radio Link.]

[1.28 Mcps TDD – If the RADIO LINK RECONFIGURATION REQUEST message includes the *E-DCH Semi-Persistent scheduling Deactivate Indicator LCR* IE, then the DRNS shall deactivate the E-DCH Semi-Persistent scheduling operation for the E-DCH Radio Link.]

[TDD – UL/DL CCTrCH Modification]

[TDD – If the RADIO LINK RECONFIGURATION REQUEST message includes any *UL CCTrCH To Modify* IE or *DL CCTrCH To Modify* IE, the DRNS shall reserve necessary resources for the new configuration of the Radio Link(s) according to the parameters given in the message.]

[TDD – If the RADIO LINK RECONFIGURATION REQUEST message includes any *UL CCTrCH Information To Modify* IEs or *DL CCTrCH Information To Modify* IEs which contain a *TFCS* IE, the DRNS shall apply the included *TFCS* IE as the new value(s) to the referenced CCTrCH. Otherwise the DRNS shall continue to apply the previous value(s) specified for this CCTrCH.]

[1.28Mcps TDD – If the *UL CCTrCH To Modify* IE includes *UL SIR Target* IE, the DRNS shall apply this value as the new configuration and use it for the UL inner loop power control according [12] and [22].]

[TDD – UL/DL CCTrCH Deletion]

[TDD – If the RADIO LINK RECONFIGURATION REQUEST message includes any *UL CCTrCH Information To Delete* IEs or *DL CCTrCH Information To Delete* IEs, the DRNS shall not include the referenced CCTrCH in the new configuration.]

DL Power Control:

[FDD – If the RADIO LINK RECONFIGURATION REQUEST message includes the *DL Reference Power Information* IE and the power balancing is active, the DRNS shall update the reference power of the power balancing in the indicated RL(s), if updating of power balancing parameters by the RADIO LINK RECONFIGURATION REQUEST message is supported, using the *DL Reference Power Information* IE in the RADIO LINK RECONFIGURATION REQUEST message. The updated reference power shall be used from the next adjustment period.]

[FDD – If updating of power balancing parameters by the RADIO LINK RECONFIGURATION REQUEST message is supported by the DRNS, the DRNC shall include the *DL Power Balancing Updated Indicator* IE in the *RL Information Response* IE for each affected RL in the RADIO LINK RECONFIGURATION RESPONSE message.]

[1.28Mcps TDD – Uplink Synchronisation Parameters LCR:]

[1.28Mcps TDD – If the *Uplink Synchronisation Parameters LCR* IE is present, the DRNC shall use the indicated values of *Uplink synchronisation stepsize* IE and *Uplink synchronisation frequency* IE when evaluating the timing of the UL synchronisation.]

[1.28Mcps TDD – Shared physical channels Synchronisation Detection:]

[1.28Mcps TDD – If HS-PDSCH and E-PUCH are configured but no DPCH is configured for the UE, then the DRNS shall include the *Out-of-sync Detection Window* IE in the *HS-DSCH TDD Information Response* IE in the RADIO LINK RECONFIGURATION RESPONSE message.]

[1.28Mcps TDD – Uplink Timing Advance Control LCR:]

[1.28Mcps TDD – The DRNC shall include the *Uplink Timing Advance Control LCR* IE in the RADIO LINK RECONFIGURATION RESPONSE message, if the Uplink Timing Advance Control parameters have been changed.]

[1.28Mcps TDD – PowerControl GAP:]

[1.28Mcps TDD – If applied in the DRNS, the DRNC may include the *PowerControl GAP* IE in the RADIO LINK RECONFIGURATION RESPONSE message.]

[1.28Mcps TDD – E-UTRAN Inter-RAT measurement:]

[1.28Mcps TDD – If the RADIO LINK RECONFIGURATION REQUEST message includes the *Need for Idle Interval* IE set to "TRUE", if supported, the DRNC shall include the *Idle Interval Information* IE in the RADIO LINK RECONFIGURATION RESPONSE message. If the *Need for Idle Interval* IE is set to "FALSE", the DRNC shall delete the configuration related to E-UTRAN Inter-RAT measurement]

[1.28Mcps TDD – Inter-frequency/ Inter-RAT measurement:]

[1.28Mcps TDD – If the RADIO LINK RECONFIGURATION REQUESTmessage includes the *DCH Measurement Type indicator* IE, if supported, the DRNS shall include the *Measurement purpose* IE and the *Measurement occasion pattern sequence parameters* IE in the *DCH Measurement Occasion Information* IE in the RADIO LINK RECONFIGURATION RESPONSE message to configure the measurement occasion pattern(s) indicated by the *DCH Measurement Type indicator* IE.]

[1.28Mcps TDD – RNTI Allocation Indicator:]

[1.28Mcps TDD – If the RADIO LINK RECONFIGURATION REQUEST message includes the *RNTI Allocation Indicator* IE, if supported, the DRNS may allocate an E-RNTI and/or an H-RNTI for UE to use in CELL_FACH state.]

RL Information:

[FDD. If the UE Context is configured for F-DPCH Slot Format operation, the DRNS shall include the *F-DPCH Slot Format* IE in the RADIO LINK RECONFIGURATION RESPONSE message.]

HS-DSCH Setup:

If the HS-DSCH Information IE is present in the RADIO LINK RECONFIGURATION REQUEST message, then:

- The DRNS shall setup the requested HS-PDSCH resources on the Serving HS-DSCH Radio Link indicated by the *HS-PDSCH RL ID* IE.
- The DRNC shall include the *HARQ Memory Partitioning* IE in the [FDD *HS-DSCH FDD Information Response* IE] [TDD *HS-DSCH TDD Information Response* IE] in the RADIO LINK RECONFIGURATION RESPONSE message. [FDD The *HARQ Memory Partitioning* IE shall either contain the *HARQ Memory Partitioning Information Extension For MIMO* IE or the *Number of Processes* IE set to a value higher than "8", if the *MIMO Activation Indicator* IE is included in the *HS-DSCH Information* IE.] [1.28Mcps TDD– The *HARQ Memory Partitioning* IE shall either contain the *HARQ Memory Partitioning Information Extension For MIMO* IE or the *Number of Processes* IE set to a value higher than "8", if the *MIMO Activation Indicator* IE is included in the *HS-DSCH Information* IE.]
- The DRNC shall allocate an HS-DSCH-RNTI to the UE Context and include the *HS-DSCH-RNTI* IE in the RADIO LINK RECONFIGURATION RESPONSE message.
- The DRNS may use the *Traffic Class* IE for a specific HS-DSCH MAC-d flow to determine the transport bearer characteristics to apply between DRNC and Node B. If *TrCH Source Statistics Descriptor* IE is present with the value "RRC" in the *HS-DSCH MAC-d Flows Information* IE, then the DRNC should ignore the *Traffic Class* IE.
- If the *TNL QoS* IE is included for a MAC-d flow and if ALCAP is not used, the *TNL QoS* IE may be used by the DRNS to determine the transport bearer characteristics to apply in the uplink between the DRNS and the SRNC for the related MAC-d flow.
- If fields are to be included in the User Plane by the SRNC to handle TNL Congestion Control for HSDPA in the DRNS, then the DRNC shall include the *User Plane Congestion Fields Inclusion* IE in the *HS-DSCH Information Response* IE.

- If the RADIO LINK RECONFIGURATION REQUEST message includes the *MAC-hs Guaranteed Bit Rate* IE for a Priority Queue in the *HS-DSCH MAC-d Flows Information* IE in the *HS-DSCH Information* IE, then the DRNS shall use this information to optimise MAC-hs scheduling decisions for the related HSDPA Priority Queue.
- If the RADIO LINK RECONFIGURATION REQUEST message includes the *Discard Timer* IE for a Priority Queue in the *HS-DSCH MAC-d Flows Information* IE in the *HS-DSCH Information* IE, then the DRNS shall use this information to discard out-of-date MAC-hs SDUs from the related HSDPA Priority Queue.
- If the RADIO LINK RECONFIGURATION REQUEST message includes the *Maximum MAC-d PDU Size Extended* IE for a Priority Queue in the *HS-DSCH MAC-d Flows Information* IE in the *HS-DSCH Information* IE, then the DRNS shall ignore the *SID* IE and *MAC-d PDU Size* IE in the *MAC-d PDU Size Index* IE and use *Maximum MAC-d PDU Size Extended* IE to optimise capacity allocation for the related HSDPA Priority Queue.
- The DRNC shall include the *HS-DSCH Initial Capacity Allocation* IE in the [FDD *HS-DSCH FDD Information Response* IE] [TDD *HS-DSCH TDD Information Response* IE] in the RADIO LINK RECONFIGURATION RESPONSE message for every HS-DSCH MAC-d flow being established, if the DRNS allows the SRNC to start transmission of MAC-d PDUs before the DRNS has allocated capacity on user plane as described in [32]. If RADIO LINK RECONFIGURATION REQUESTmessage includes *HS-DSCH MAC-d PDU Size Format* IE in the *HS-DSCH Information* IE set to "Flexible MAC-d PDU Size", then DRNC shall only set in the *HS-DSCH Initial Capacity Allocation* IE the values for the peer of *Scheduling Priority Indicator* IE and *Maximum MAC-d PDU Size Extended* IE to the values of the corresponding peer I in RADIO LINK RECONFIGURATION REQUEST in the *HS-DSCH MAC-d Flows Information* IE in the *HS-DSCH Information* IE for a Priority Queue including *Scheduling Priority Indicator* IE and *Maximum MAC-d PDU Size Extended* IE.
- [FDD If the RADIO LINK RECONFIGURATION REQUEST message includes the *HS-SCCH Power Offset* IE in the *HS-DSCH Information* IE, then the DRNS may use this value to determine the HS-SCCH power. The HS-SCCH Power Offset should be applied for any HS-SCCH transmission to this UE.]
- [FDD The DRNS shall allocate HS-SCCH codes corresponding to the HS-DSCH and the DRNC shall include the *HS-SCCH Specific Information Response* IE in the *HS-DSCH FDD Information Response* IE in the RADIO LINK RECONFIGURATION RESPONSE message.]
- [TDD The DRNS shall allocate HS-SCCH parameters corresponding to the HS-DSCH and the DRNC shall include the [3.84Mcps TDD HS-SCCH Specific Information Response IE] [1.28Mcps TDD HS-SCCH Specific Information Response TDD HS-SCCH Specific Information Response 7.68Mcps IE] in the HS-DSCH TDD Information Response IE in the RADIO LINK RECONFIGURATION RESPONSE message.]
- [FDD The DRNC shall include the *HS-PDSCH And HS-SCCH Scrambling Code* IE in the *HS-DSCH FDD Information Response* IE in the RADIO LINK RECONFIGURATION RESPONSE message.]
- [FDD If the RADIO LINK RECONFIGURATION REQUEST message includes the *HARQ Preamble Mode* IE in the *HS-DSCH Information* IE, then the DRNS shall use the indicated HARQ Preamble Mode as described in [10], if HS-DPCCH ACK/NACK preamble and postamble is supported. Then, in this case, if the mode 1 is applied, the DRNC shall include the *HARQ Preamble Mode Activation Indicator* IE in the *HS-DSCH Information Response* IE in the RADIO LINK RECONFIGURATION RESPONSE message. If the *HARQ Preamble Mode* IE is not included or if the mode 0 is applied, then the DRNC shall not include the *HARQ Preamble Mode Activation Indicator* IE in the *HS-DSCH Information Response* IE in the RADIO LINK RECONFIGURATION RESPONSE message.]
- If the RADIO LINK RECONFIGURATION REQUEST message includes the *HS-DSCH MAC-d PDU Size Format* IE in the *HS-DSCH Information* IE, then the DRNS shall use the indicated format in user plane frame structure for HS-DSCH channels [32] and MAC-hs [41].
- [FDD The DRNC shall include the *Measurement Power Offset* IE in the *HS-DSCH Information Response* IE in the RADIO LINK RECONFIGURATION RESPONSE message.]
- [FDD If the MIMO Activation Indicator IE is included in the HS-DSCH FDD Information IE, then]
 - [FDD The DRNS shall activate the MIMO mode for the HS-DSCH Radio Link.]

- [FDD The DRNS shall decide the pilot configuration and the UE reporting configuration (N/M ratio) according to [10] for MIMO and include the *MIMO Information Response* IE in the *HS-DSCH FDD Information Response* IE in the RADIO LINK RECONFIGURATION RESPONSE message.]
- [FDD If the Power Offset For S-CPICH for MIMO Request Indicator IE is included, the DRNC shall, if supported and MIMO pilot configuration with Primary and Secondary CPICH is set up with a non-zero power offset on the cell where the Serving HS-DSCH Radio Link is established, include the Power Offset For S-CPICH for MIMO IE in the HS-DSCH FDD Information Response IE in the RADIO LINK RECONFIGURATION RESPONSE message. If zero power offset the DRNC may include the Power Offset For S-CPICH for MIMO IE.]
- [1.28 Mcps TDD If the MIMO Activation Indicator IE is included in the HS-DSCH TDD Information IE, then]
 - [1.28 Mcps TDD The DRNS shall activate the MIMO mode for the HS-DSCH Radio Link.]
 - [1.28 Mcps TDD The DRNS shall decide the SF mode for HS-PDSCH dual stream and include the *MIMO SF Mode for HS-PDSCH dual stream* IE in the *HS-DSCH TDD Information Response* IE in the RADIO LINK RECONFIGURATION RESPONSE message.]
- [FDD If the Sixtyfour QAM Usage Allowed Indicator IE is included in the HS-DSCH FDD Information IE, then the DRNS may if the value is set to "allowed" use 64 QAM for the HS-DSCH Radio Link, and the DRNS shall include the SixtyfourQAM DL Usage Indicator IE in the HS-DSCH FDD Information Response IE in the RADIO LINK RECONFIGURATION RESPONSE message.]
- [FDD If the *Sixtyfour QAM Usage Allowed Indicator* IE is included in the *HS-DSCH FDD Information* IE with value set to "not allowed", then the DRNS shall not use 64 QAM for the HS-DSCH Radio Link.]
- [FDD If the RADIO LINK RECONFIGURATION REQUEST message includes the *HS-DSCH MAC-d PDU Size Format* IE set to "Flexible MAC-d PDU Size" and if Sixtyfour QAM will not be used, the DRNS shall include the *HS-DSCH TB Size Table Indicator* IE in the *HS-DSCH FDD Information Response* IE in the RADIO LINK RECONFIGURATION RESPONSE message if it decides to use the octet aligned table defined in [41] for HS-DSCH Transport Block Size signalling.]
- [FDD If the *UE with enhanced HS-SCCH support indicator* IE is included in the *HS-DSCH FDD Information* IE, then the DRNS may use:]
 - [FDD a different HS-SCCH in consecutive TTIs for this UE]
 - [FDD HS-SCCH orders for the case of HS-SCCH-less operation to this UE]
- [FDD If the *UE Support Indicator Extension* IE is included in the *HS-DSCH FDD Information* IE the DRNS may use the supported HSDPA functions for this UE.]
- [FDD If secondary serving HS-DSCH is applied also in the new configuration, then any changes related to parameters that are common for both the serving and the secondary serving HS-DSCH should be applied also for the secondary serving HS-DSCH.]
- If the RADIO LINK RECONFIGURATION REQUEST message includes *DL RLC PDU Size Format* IE for a Priority Queue in the *HS-DSCH MAC-d Flows Information* IE in the *HS-DSCH Information* IE, the *DL RLC PDU Size Format* IE may be used by the DRNS to determine the allocated capacity on user plane as described in [32].
- [FDD If the RADIO LINK RECONFIGURATION REQUEST message includes the *UE Aggregate Maximum Bit Rate Enforcement Indicator* IE in the *Priority Queue Information* IE in the *HS-DSCH MAC-d Flows Information* IE in the *HS-DSCH Information* IE, the DRNS shall, if supported, consider the data of the related HSDPA Priority Queue for UE Aggregate Maximum Bit Rate Enforcement.]
- [FDD If the *Single Stream MIMO Activation Indicator* IE is included in the *HS-DSCH FDD Information* IE, then the DRNS shall activate the Single Stream MIMO for the HS-DSCH Radio Link.]
- [1.28 Mcps TDD If the *UE TSO Capability LCR* IE is included in the *HS-DSCH TDD Information* IE, then the DRNC may include the *TSO HS-PDSCH Indication LCR* IE in the RADIO LINK RECONFIGURATION RESPONSE message if HS-PDSCH resources could be allocated on TS0 for the UE.]

[FDD – Secondary Serving HS-DSCH Setup:]

[FDD – If the C-ID IE is present in the RADIO LINK RECONFIGURATION REQUEST message, then:]

- [FDD The DRNS shall setup the requested HS-PDSCH resources on the secondary serving HS-DSCH Radio Link indicated by the *HS-PDSCH RL ID* IE. Non cell specific secondary serving Radio Link and non cell specific secondary serving HS-DSCH parameters take the same values as for the serving HS-DSCH cell.]
- [FDD The DRNC shall allocate an HS-DSCH-RNTI to the UE Context and include the *HS-DSCH-RNTI* IE in the *Additional HS Cell Information Response* IE in the RADIO LINK RECONFIGURATION RESPONSE message.]
- [FDD If the RADIO LINK RECONFIGURATION REQUEST message includes the *HS-SCCH Power Offset* IE in the *HS-DSCH FDD Secondary Serving Information* IE, then the DRNS may use this value to determine the HS-SCCH power. The HS-SCCH Power Offset should be applied for any secondary serving HS-SCCH transmission to this UE.]
- [FDD The DRNS shall allocate HS-SCCH codes corresponding to the secondary serving HS-DSCH and the DRNC shall include the *HS-SCCH Specific Secondary Serving Information Response* IE in the *HS-DSCH FDD Secondary Serving Information Response* IE in the *Additional HS Cell Information Response* IE in the RADIO LINK RECONFIGURATION RESPONSE message.]
- [FDD The DRNC shall include the *HS-PDSCH And HS-SCCH Scrambling Code* IE in the HS-*DSCH FDD Secondary Serving Information Response* IE in the *Additional HS Cell Information Response* IE in the RADIO LINK RECONFIGURATION RESPONSE message.]
- [FDD The DRNC shall include the *Measurement Power Offset* IE in the *HS-DSCH FDD Secondary Serving Information Response* IE in the *Additional HS Cell Information Response* IE in the RADIO LINK RECONFIGURATION RESPONSE message.]
- [FDD If the MIMO Activation Indicator IE is included in the HS-DSCH FDD Secondary Serving Information IE, then the DRNS shall activate the MIMO mode for the secondary serving HS-DSCH Radio Link and the DRNS shall decide the pilot configuration and the UE reporting configuration (N/M ratio) according to [10] for MIMO and include the MIMO Information Response IE in the HS-DSCH FDD Secondary Serving Information Response IE in the HS-DSCH Secondary Serving Cell Change Information Response IE in the Additional HS Cell Change Information Response IE in the RADIO LINK RECONFIGURATION RESPONSE message.]
- [FDD If the *Single Stream MIMO Activation Indicator* IE is included in the *HS-DSCH FDD Secondary Serving Information* IE, then the DRNS shall activate the Single Stream MIMO mode for the secondary serving HS-DSCH Radio Link.]
- [FDD If the Sixtyfour QAM Usage Allowed Indicator IE is included in the HS-DSCH FDD Secondary Serving Information IE, then the DRNS may if the value is set to "allowed" use 64 QAM for the secondary serving HS-DSCH Radio Link, and the DRNS shall include the SixtyfourQAM DL Usage Indicator IE in the HS-DSCH FDD Secondary Serving Information Response IE in the Additional HS Cell Information Response IE in the RADIO LINK RECONFIGURATION RESPONSE message.]
- [FDD If the *Sixtyfour QAM Usage Allowed Indicator* IE is included in the *HS-DSCH FDD Secondary Serving Information* IE with value set to "not allowed", then the DRNS shall not use 64 QAM for the secondary serving HS-DSCH Radio Link.]
- [FDD If, in the new configuration, the UE context is configured not to use Sixtyfour QAM for the secondary serving HS-DSCH, the DRNS shall include the *HS-DSCH TB Size Table Indicator* IE in the *HS-DSCH FDD Secondary Serving Information Response* IE in the *Additional HS Cell Information Response* IE in the RADIO LINK RECONFIGURATION RESPONSE message if it decides to use the octet aligned table defined in [41] for secondary serving HS-DSCH Transport Block Size signalling.]

Intra-DRNS Serving HS-DSCH Radio Link Change:

If the RADIO LINK RECONFIGURATION REQUEST message includes the *HS-PDSCH RL ID* IE, this indicates the new Serving HS-DSCH Radio Link:

- The DRNS shall release the HS-PDSCH resources on the old Serving HS-DSCH Radio Link and setup the HS-PDSCH resources on the new Serving HS-DSCH Radio Link.

- If fields are to be included in the User Plane by the SRNC to handle TNL Congestion Control for HSDPA in the DRNS, then the DRNC shall include the *User Plane Congestion Fields Inclusion* IE in the *HS-DSCH Information Response* IE.
- The DRNC may include the *HARQ Memory Partitioning* IE in the [FDD *HS-DSCH FDD Information Response* IE] [TDD *HS-DSCH TDD Information Response* IE] in the RADIO LINK RECONFIGURATION RESPONSE message. [FDD The *HARQ Memory Partitioning* IE may contain the *HARQ Memory Partitioning Information Extension For MIMO* IE.] [1.28Mcps TDD The *HARQ Memory Partitioning* IE may contain the *HARQ Memory Partitioning Information Extension For MIMO* IE.]
- The DRNC shall allocate a new HS-DSCH-RNTI to the UE Context and include the *HS-DSCH-RNTI* IE in the RADIO LINK RECONFIGURATION RESPONSE message.
- If a reset of the MAC-hs is not required the DRNS shall include the *MAC-hs Reset Indicator* IE in the RADIO LINK RECONFIGURATION RESPONSE message.
- [FDD The DRNC shall include the *Measurement Power Offset* IE in the *HS-DSCH Information Response* IE in the RADIO LINK RECONFIGURATION RESPONSE message.]
- [FDD The DRNS shall allocate HS-SCCH codes corresponding to the HS-DSCH and the DRNC shall include the *HS-SCCH Specific Information Response* IE in the *HS-DSCH FDD Information Response* IE in the RADIO LINK RECONFIGURATION RESPONSE message.]
- [TDD The DRNS shall allocate HS-SCCH parameters corresponding to the HS-DSCH and the DRNC shall include the [3.84Mcps TDD HS-SCCH Specific Information Response IE] [1.28Mcps TDD HS-SCCH Specific Information Response TDD HS-SCCH Specific Information Response 7.68 Mcps IE] in the HS-DSCH TDD Information Response IE in the RADIO LINK RECONFIGURATION RESPONSE message.]
- [TDD The DRNC shall include the [3.84 Mcps TDD *HS-PDSCH Timeslot Specific Information* IE] [1.28 Mcps TDD *HS-PDSCH Timeslot Specific Information LCR* IE] [7.68 Mcps TDD *HS-PDSCH Timeslot Specific Information 7.68 Mcps* IE]in the *HS-DSCH Information Response* IE in the RADIO LINK RECONFIGURATION RESPONSE message.]
- [FDD The DRNC shall include the *HS-PDSCH And HS-SCCH Scrambling Code* IE in the *HS-DSCH FDD Information Response* IE in the RADIO LINK RECONFIGURATION RESPONSE message.]
- The DRNC may include the *Transport Layer Address* IE and the *Binding ID* IE for HS-DSCH MAC-d flow in the [FDD *HS-DSCH FDD Information Response* IE] [TDD *HS-DSCH TDD Information Response* IE] in the RADIO LINK RECONFIGURATION RESPONSE message.
- If the *TNL QoS* IE is included for a MAC-d flow and if ALCAP is not used, the *TNL QoS* IE may be used by the DRNS to determine the transport bearer characteristics to apply in the uplink between the DRNS and the SRNC for the related MAC-d flow.
- [FDD If the Sixtyfour QAM Usage Allowed Indicator IE is included in the HS-DSCH Information To Modify Unsynchronised IE and the value is set to "allowed" or if HS-DSCH Information To Modify Unsynchronized IE is not included and the UE Context is configured with Sixtyfour QAM allowed for the serving HS-DSCH Radio Link and not used in the current configuration and then if the DRNS decides to use 64 QAM in the new configuration, then it shall include the SixtyfourQAM DL Usage Indicator IE in the HS-DSCH FDD Information Response IE in the RADIO LINK RECONFIGURATION RESPONSE message.]
- [FDD If MAC-ehs is applied in the new configuration, and if Sixtyfour QAM will not be used, the DRNS shall include the *HS-DSCH TB Size Table Indicator* IE in the *HS-DSCH FDD Information Response* IE in the RADIO LINK RECONFIGURATION RESPONSE message if it decides to use the octet aligned table defined in [41] for HS-DSCH Transport Block Size signalling.]
- [FDD If the power offset for S-CPICH for MIMO Request indicator and MIMO activation indicator have been configured in the new configuration and MIMO pilot configuration with Primary and Secondary CPICH is set up with a non-zero power offset on the cell where the Serving HS-DSCH Radio Link is established, the DRNC shall include the *Power Offset For S-CPICH for MIMO* IE in the *HS-DSCH FDD Information Response* IE in the RADIO LINK RECONFIGURATION RESPONSE message. If zero power offset the DRNC may include the *Power Offset For S-CPICH for MIMO* IE.]

[FDD – Intra-DRNS Secondary Serving HS-DSCH Radio Link Change:]

[FDD – If the RADIO LINK RECONFIGURATION REQUEST message includes the *C-ID* IE in the *Additional HS Cell Information RL Reconf Req* IE and the secondary serving HS-DSCH Radio Link has been configured in the DRNS, the *HS-PDSCH RL ID* IE indicates the new Serving HS-DSCH Radio Link:]

- [FDD The DRNS shall release the HS-PDSCH resources on the old secondary serving HS-DSCH Radio Link and setup the HS-PDSCH resources on the new secondary serving HS-DSCH Radio Link. The DRNS shall remove the old secondary serving HS-PDSCH Radio Link if no E-DCH resources are allocated to the RL. Non cell specific secondary serving Radio Link and non cell specific secondary serving HS-DSCH parameters take the same values as for the serving HS-DSCH cell.]
- [FDD The DRNC shall allocate a new HS-DSCH-RNTI to the UE Context and include the *HS-DSCH-RNTI* IE in the *Additional HS Cell Information Response* IE in the RADIO LINK RECONFIGURATION RESPONSE message.]
- [FDD The DRNC shall include the *Measurement Power Offset* IE in the *HS-DSCH FDD Secondary Serving Information Response* IE in the *Additional HS Cell Information Response* IE in the RADIO LINK RECONFIGURATION RESPONSE message.]
- [FDD The DRNS shall allocate HS-SCCH codes corresponding to the secondary serving HS-DSCH and the DRNC shall include the HS-SCCH Specific Secondary Serving Information Response IE in the HS-DSCH FDD Secondary Serving Information Response IE in the Additional HS Cell Information Response IE in the RADIO LINK RECONFIGURATION RESPONSE message.]
- [FDD The DRNC shall include the *HS-PDSCH And HS-SCCH Scrambling Code* IE in the *HS-DSCH FDD Secondary Serving Information Response* IE in the *Additional HS Cell Information Response* IE in the RADIO LINK RECONFIGURATION RESPONSE message.]
- [FDD If the Sixtyfour QAM Usage Allowed Indicator IE is included in the HS-DSCH FDD Secondary Serving Information To Modify Unsynchronised IE and the value is set to "allowed" or if HS-DSCH FDD Secondary Serving Information To Modify Unsynchronised IE is not included and the UE context is configured with Sixtyfour QAM allowed for the secondary serving HS-DSCH Radio Link and not used in the current configuration and then if the DRNS decides to use 64 QAM for the new secondary serving HS-DSCH Radio Link, then it shall include the SixtyfourQAM DL Usage Indicator IE in the Additional HS Cell Information Response IE in the RADIO LINK RECONFIGURATION RESPONSE message.]
- [FDD If, in the new configuration, the UE context is configured not to use Sixtyfour QAM for the secondary serving HS-DSCH, the DRNS shall include the *HS-DSCH TB Size Table Indicator* IE in the *HS-DSCH FDD Secondary Serving Information Response* IE in the *Additional HS Cell Information Response* IE in the RADIO LINK RECONFIGURATION RESPONSE message if it decides to use the octet aligned table defined in [41] for secondary serving HS-DSCH Transport Block Size signalling.]

[FDD - Additional Serving E-DCH Radio Link Change to an existing additional non serving E-DCH RL:]

[FDD – If the RADIO LINK RECONFIGURATION REQUEST message includes the *C-ID* IE in the *Additional HS Cell Information RL Reconf Req* IE and an additional non serving E-DCH RL exists in the cell indicated by the *C-ID* IE, the *HS-PDSCH RL ID* IE in the *HS Cell Information RL Reconf Req* IE indicates the new Additional Serving E-DCH Radio Link.]

- [FDD If the old Additional Serving E-DCH RL is within this DRNS, the DRNS shall de-allocate the E-AGCH resources of the old Additional Serving E-DCH Radio Link at the activation of the new configuration.]
- [FDD The DRNS shall allocate a primary E-RNTI identifier or a secondary E-RNTI identifier or both for
 the new Additional Serving E-DCH Radio Link and include these E-RNTI identifiers along with the
 channelisation code of the corresponding E-AGCH in the E-DCH FDD DL Control Channel Information IE
 in the Additional Modified E-DCH FDD Information Response IE in the Additional E-DCH Cell Information
 Response RLReconf IE in the RADIO LINK RECONFIGURATION RESPONSE message]
- [FDD The DRNS may include the Serving Grant Value IE and Primary/Secondary Grant Selector IE in the E-DCH FDD DL Control Channel Information IE in the Additional Modified E-DCH FDD Information Response IE in the Additional E-DCH Cell Information Response RLReconf IE in the RADIO LINK RECONFIGURATION READY message for the initial grant for the Additional serving E-DCH RL and may include the Default Serving Grant in DTX Cycle 2 IE.]

- [FDD If the E-DCH HARQ process allocation for 2ms TTI for scheduled transmission shall be changed, the DRNS shall allocate resources according to the new/changed configuration and include the new/changed configuration in the *HARQ Process Allocation For 2ms Scheduled Transmission Grant* IE in the *Additional Modified E-DCH FDD Information Response* IE in the *Additional E-DCH Cell Information Response* RLReconf IE in the RADIO LINK RECONFIGURATION READY message.]
- [FDD The DRNS may include the *E-RGCH/E-HICH Channelisation Code* IE and/or the *E-HICH Signature Sequence* IE and/or the *E-RGCH Signature Sequence* IE or may alternatively include the *E-RGCH Release Indicator* IE in the *E-DCH FDD DL Control Channel Information* IE in the *Additional Modified E-DCH FDD Information Response* IE in the *Additional E-DCH Cell Information Response RLReconf* IE in the RADIO LINK RECONFIGURATION RESPONSE message for every E-DCH Radio Link on secondary UL frequency in the DRNS. If the DRNS has no valid data for the *E-RGCH/E-HICH Channelisation Code* IE in the *E-DCH FDD DL Control Channel Information* IE then it shall insert the *E-RGCH and E-HICH Channelisation Code Validity Indicator* IE in the *E-DCH FDD DL Control Channel Information* IE, to indicate that the *E-RGCH/E-HICH Channelisation Code* IE contains invalid data.]

[FDD - Additional Serving E-DCH Radio Link Change to a new RL:]

[FDD – If the RADIO LINK RECONFIGURATION REQUEST message includes the *Additional E-DCH RL Specific Information To Add* IE in the *Additional E-DCH Configuration Change Information* IE in the *Additional E-DCH Cell Information RL Reconf Req* IE and the *C-ID* IE in the *Additional HS Cell Information RL Reconf Req* IE and there is no radio links in the cell indicated by the *C-ID* IE for the UE context, the *HS-PDSCH RL ID* IE indicates the new Additional Serving E-DCH Radio Link on secondary UL frequency.]

- [FDD If the old Additional Serving E-DCH RL is within this DRNS, the DRNS shall de-allocate the E-AGCH resources of the old Additional Serving E-DCH Radio Link at the activation of the new configuration.]
- [FDD In the new configuration the DRNS shall allocate the E-DCH resources for the new additional serving E-DCH Radio Link on the secondary UL frequency. Non cell specific E-DCH parameters shall take the same values as for the corresponding cell of the Primary uplink frequency.]
- [FDD The DRNS shall allocate a primary E-RNTI identifier or a secondary E-RNTI identifier or both for the new Additional Serving E-DCH Radio Link and include these E-RNTI identifiers along with the channelisation code of the corresponding E-AGCH in the *E-DCH FDD DL Control Channel Information* IE in the *Additional E-DCH FDD Information Response* IE in the *Additional E-DCH Cell Information Response RLReconf* IE in the RADIO LINK RECONFIGURATION RESPONSE message.]
- [FDD The DRNS may include in the *E-DCH FDD DL Control Channel Information* IE in the *Additional E-DCH FDD Information Response* IE in the *Additional E-DCH Cell Information Response RLReconf* IE in the RADIO LINK RECONFIGURATION RESPONSE message the *Serving Grant Value* IE and *Primary/Secondary Grant Selector* IE for the initial grant for the additional serving E-DCH RL and may include the *Default Serving Grant in DTX Cycle 2* IE]
- [FDD If the E-DCH HARQ process allocation for 2ms TTI for scheduled transmission shall be changed, the DRNS shall allocate resources according to the new/changed configuration and include the new/changed configuration in the *HARQ Process Allocation For 2ms Scheduled Transmission Grant* IE in the *Additional E-DCH FDD Information Response* IE in the *Additional E-DCH Cell Information Response RLReconf* IE in the RADIO LINK RECONFIGURATION RESPONSE message.]

HS-DSCH Modification:

If the RADIO LINK RECONFIGURATION REQUEST message includes the *HS-DSCH Information To Modify Unsynchronised* IE, then:

- The DRNC shall include the *HS-DSCH Initial Capacity Allocation* IE for each HS-DSCH MAC-d flow being modified for which the establishment of one or several new Priority Queues was requested, if the DRNS allows the SRNC to start the transmission of MAC-d PDUs for the Priority Queue(s) being established before the DRNS has allocated capacity on user plane as described in [32]. If UE context is configured to use "Flexible MAC-d PDU Size", then DRNC shall only set in the *HS-DSCH Initial Capacity Allocation* IE the values for the peer of *Scheduling Priority Indicator* IE and *Maximum MAC-d PDU Size Extended* IE to the values of the corresponding peer for the Priority Queue of UE context.

- If the RADIO LINK RECONFIGURATION REQUEST message includes the *Traffic Class* IE in the *HS-DSCH Information To Modify Unsynchronised* IE for a specific HS-DSCH MAC-d flow, the DRNS may use this information to determine the transport bearer characteristics to apply between DRNC and Node B. The DRNC should ignore the *Traffic Class* IE if the *TrCH Source Statistics Descriptor* IE for this specific HS-DSCH MAC-d flow indicates the value "RRC".
- If the *TNL QoS* IE is included for a MAC-d flow and if ALCAP is not used, the *TNL QoS* IE may be used by the DRNS to determine the transport bearer characteristics to apply in the uplink between the DRNS and the SRNC for the related MAC-d flow.
- If the RADIO LINK RECONFIGURATION REQUEST message includes the *MAC-hs Guaranteed Bit Rate* IE in the *HS-DSCH Information To Modify Unsynchronised* IE, the DRNS shall use this information to optimise MAC-hs scheduling decisions for the related HSDPA Priority Queue.
- If the RADIO LINK RECONFIGURATION REQUEST message includes the *Discard Timer* IE for a Priority Queue in the *HS-DSCH Information To Modify Unsynchronised* IE, then the DRNS shall use this information to discard out-of-date MAC-hs SDUs from the related HSDPA Priority Queue.
- [FDD If the RADIO LINK RECONFIGURATION REQUEST message includes the *ACK Power Offset* IE, the *NACK Power Offset* IE or the *CQI Power Offset* IE in the *HS-DSCH Information To Modify Unsynchronised* IE, then the DRNS shall use the indicated ACK Power Offset, the NACK Power Offset or the CQI Power Offset in the new configuration.]
- [FDD If the *HS-SCCH Power Offset* IE is included in the *HS-DSCH Information To Modify Unsynchronised* IE, the DRNS may use this value to determine the HS-SCCH power. The HS-SCCH Power Offset should be applied for any HS-SCCH transmission to this UE.]
- [TDD If the RADIO LINK RECONFIGURATION REQUEST message includes the *TDD ACK NACK Power Offset* IE in the *HS-DSCH Information To Modify Unsynchronised* IE, the DRNS shall use the indicated power offset in the new configuration.]
- [FDD If the RADIO LINK RECONFIGURATION REQUEST message includes the *HARQ Preamble Mode* IE in the *HS-DSCH Information To ModifyUnsynchronised* IE, then the DRNS shall use the indicated HARQ Preamble Mode in the new configuration as described in [10], if HS-DPCCH ACK/NACK preamble and postamble is supported. Then, in this case, if the mode 1 is applied, the DRNC shall include the *HARQ Preamble Mode Activation Indicator* IE in the *HS-DSCH Information Response* IE in the RADIO LINK RECONFIGURATION RESPONSE message. If the *HARQ Preamble Mode* IE is not included or if the mode 0 is applied, then the DRNC shall not include the *HARQ Preamble Mode Activation Indicator* IE in the *HS-DSCH Information Response* IE in the RADIO LINK RECONFIGURATION RESPONSE message.]
- [FDD If the MIMO Mode Indicator To Modify IE is included in the HS-DSCH Information To Modify Unsynchronised IE, then]
 - [FDD The DRNS shall activate/deactivate the MIMO mode for the HS-DSCH Radio Link in the new configuration in accordance with the *MIMO Mode Indicator* IE.]
 - [FDD If the *MIMO Mode Indicator* IE is set to "Activate", then the DRNS shall decide the pilot configuration and the UE reporting configuration (N/M ratio) according to [10] for MIMO and include the *MIMO Information Response* IE in the *HS-DSCH FDD Information Response* IE in the RADIO LINK RECONFIGURATION RESPONSE message.]
 - [FDD If the MIMO Mode Indicator IE is set to "Activate" and Power Offset For S-CPICH for MIMO Request Indicator IE is included, the DRNC shall, if supported and MIMO pilot configuration with Primary and Secondary CPICH is set up with a non-zero power offset on the cell where the Serving HS-DSCH Radio Link is established, include the Power Offset For S-CPICH for MIMO IE in the HS-DSCH FDD Information Response IE. If zero power offset the DRNC may include the Power Offset For S-CPICH for MIMO IE.]
- [FDD The DRNC may include the *HARQ Memory Partitioning* IE in the RADIO LINK RECONFIGURATION RESPONSE message. The *HARQ Memory Partitioning* IE may contain the *HARQ Memory Partitioning Information Extension For MIMO* IE.]
- [FDD If the Sixtyfour QAM Usage Allowed Indicator IE is included in the HS-DSCH Information To Modify Unsynchronised IE, then the DRNS may if the value is set to "allowed" use 64 QAM for the HS-DSCH Radio

Link, and the DRNS shall include the *SixtyfourQAM DL Usage Indicator* IE in the *HS-DSCH FDD Information Response* IE in the RADIO LINK RECONFIGURATION RESPONSE message.]

- [FDD If the Sixtyfour QAM Usage Allowed Indicator IE is included in the HS-DSCH Information To Modify Unsynchronised IE with value set to "not allowed", then the DRNS shall not use 64 QAM for the HS-DSCH Radio Link.]
- [FDD If MAC-ehs is applied in the new configuration, and if Sixtyfour QAM will not be used, the DRNS shall include the *HS-DSCH TB Size Table Indicator* IE in the *HS-DSCH FDD Information Response* IE in the RADIO LINK RECONFIGURATION RESPONSE message if it decides to use the octet aligned table defined in [41] for HS-DSCH Transport Block Size signalling.]
- [1.28Mcps TDD- If the MIMO Mode Indicator To Modify IE is included in the HS-DSCH Information To Modify Unsynchronised IE, then]
 - [1.28Mcps TDD- The DRNS shall activate/deactivate the MIMO mode for the HS-DSCH Radio Link in the new configuration in accordance with the *MIMO Mode Indicator* IE.]
 - [1.28 Mcps TDD If the *MIMO Mode Indicator* IE is set to "Activate", then the DRNS shall decide the SF mode for HS-PDSCH dual stream and include the *MIMO SF Mode for HS-PDSCH dual stream* IE in the *HS-DSCH TDD Information Response* IE in the RADIO LINK RECONFIGURATION RESPONSE message.]
- [FDD Any secondary serving HS-DSCH that was applied in the old configuration shall remain in the new configuration unless it is explicitly removed.]
- [FDD If secondary serving HS-DSCH is applied also in the new configuration, then any changes related to parameters that are common for both the serving and the secondary serving HS-DSCH should be applied also for the secondary serving HS-DSCH.]
- [FDD If the *UE Support Indicator Extension* IE is included in the *HS-DSCH Information To Modify Unsynchronised* IE the DRNS may use the supported HSDPA functions for this UE.]
- [FDD If the *Single Stream MIMO Mode Indicator* IE is included in the *HS-DSCH Information To Modify Unsynchronised* IE, then the DRNS shall activate/deactivate the Single Stream MIMO for the HS-DSCH Radio Link in accordance with the *Single Stream MIMO Mode Indicator* IE.]

[FDD – Secondary Serving HS-DSCH Modification:]

[FDD – If the RADIO LINK RECONFIGURATION REQUEST message includes the *HS-DSCH FDD Secondary Serving Information To Modify Unsynchronised* IE in the *Additional HS Cell Information RL Reconf Req* IE, then:]

- [FDD If the *HS-SCCH Power Offset* IE is included in the *HS-DSCH FDD Secondary Serving Information To Modify Unsynchronised* IE, the DRNS may use this value to determine the HS-SCCH power. The HS-SCCH Power Offset should be applied for any secondary serving HS-SCCH transmission to this UE.]
- [FDD If the MIMO Mode Indicator IE is included in the HS-DSCH FDD Secondary Serving Information To Modify Unsynchronised IE, then the DRNS shall activate/deactivate the MIMO mode for the secondary serving HS-DSCH Radio Link in accordance with the MIMO Mode Indicator IE.]
- [FDD If the *MIMO Mode Indicator* IE is set to "Activate", then the DRNS shall decide the pilot configuration and the UE reporting configuration (N/M ratio) according to [10] for MIMO and include the *MIMO Information Response* IE in the *HS-DSCH FDD Secondary Serving Information Response* IE in the *Additional HS Cell Information Response* IE in the RADIO LINK RECONFIGURATION RESPONSE message.]
- [FDD If the Single Stream MIMO Mode Indicator IE is included in the HS-DSCH FDD Secondary Serving Information To Modify Unsynchronised IE, then the Node B shall activate/deactivate the Single Stream MIMO mode for the secondary serving HS-DSCH Radio Link in accordance with the Single Stream MIMO Mode Indicator IE.]
- [FDD If the Sixtyfour QAM Usage Allowed Indicator IE is included in the HS-DSCH FDD Secondary Serving Information To Modify Unsynchronised IE, then the DRNS may if the value is set to "allowed" use 64 QAM for the secondary serving HS-DSCH Radio Link, and the DRNS shall include the SixtyfourQAM DL Usage Indicator IE in the HS-DSCH FDD Secondary Serving Information Response IE in the Additional HS Cell Information Response IE in the RADIO LINK RECONFIGURATION RESPONSE message.]

- [FDD If the *Sixtyfour QAM Usage Allowed Indicator* IE is included in the *HS-DSCH FDD Secondary Serving Information To Modify Unsynchronised* IE with value set to "not allowed", then the DRNS shall not use 64 QAM for the secondary serving HS-DSCH Radio Link.]
- [FDD If, in the new configuration, the UE context is configured to use the "Flexible MAC-d PDU Size" format and if Sixtyfour QAM will not be used for the secondaery serving HS-DSCH, then the DRNS shall include the HS-DSCH TB Size Table Indicator IE in the HS-DSCH FDD Secondary Serving Information Response IE in the Additional HS Cell Information Response IE in the RADIO LINK RECONFIGURATION RESPONSE message if it decides to use the octet aligned table defined in [41] for secondary serving HS-DSCH Transport Block Size signalling.]

[FDD – Secondary Serving HS-DSCH Removal:]

[FDD – If the RADIO LINK RECONFIGURATION REQUEST message includes the *HS-DSCH Secondary Serving Remove* IE in the *Additional HS Cell Information RL Reconf Req* IE, then the indicated secondary serving HS-DSCH Radio Link shall be removed.]

HS-DSCH MAC-d Flow Addition/Deletion:

If the RADIO LINK RECONFIGURATION REQUEST message includes any *HS-DSCH MAC-d Flows To Add* or *HS-DSCH MAC-d Flows To Delete* IEs, then the DRNS shall use this information to add/delete the indicated HS-DSCH MAC-d flows on the Serving HS-DSCH Radio Link. When an HS-DSCH MAC-d flow is deleted, all its associated Priority Queues shall also be removed.

If the RADIO LINK RECONFIGURATION REQUEST message includes an *HS-DSCH MAC-d Flows To Delete* IE requesting the deletion of all remaining HS-DSCH MAC-d flows for the UE Context, then the DRNC shall delete the HS-DSCH configuration from the UE Context and release the HS-PDSCH resources.

If the RADIO LINK RECONFIGURATION REQUEST message includes the *HS-DSCH MAC-d Flows To Add* IE, then:

- The DRNS may use the Traffic Class IE for a specific HS-DSCH MAC-d flow to determine the transport bearer characteristics to apply between DRNC and Node B. If TrCH Source Statistics Descriptor IE is present with the value "RRC" in the HS-DSCH MAC-d Flows Information IE, then the DRNC should ignore the Traffic Class IE.
- If the TNL QoS IE is included for a MAC-d flow and if ALCAP is not used, the TNL QoS IE may be used by the DRNS to determine the transport bearer characteristics to apply in the uplink between the DRNS and the SRNC for the related MAC-d flow.
- The DRNC shall include the HS-DSCH Initial Capacity Allocation IE in the RADIO LINK RECONFIGURATION RESPONSE message for every HS-DSCH MAC-d flow being added, if the DRNS allows the SRNC to start transmission of MAC-d PDUs before the DRNS has allocated capacity on user plane as described in [32]. If the UE context is configured to use the "Flexible MAC-d PDU Size" format for the HS-DSCH, then DRNC shall only set in the HS-DSCH Initial Capacity Allocation IE the values for the peer of Scheduling Priority Indicator IE and Maximum MAC-d PDU Size Extended IE to the values of the corresponding peer I in RADIO LINK RECONFIGURATION REQUEST message in the HS-DSCH MAC-d Flows To Add IE for a Priority Queue including Scheduling Priority Indicator IE and Maximum MAC-d PDU Size Extended IE
- If the RADIO LINK RECONFIGURATION REQUEST message includes the MAC-hs Guaranteed Bit Rate IE in the HS-DSCH MAC-d Flows To Add IE, the DRNS shall use this information to optimise MAC-hs scheduling decisions for the related HSDPA Priority Queue.
- If the RADIO LINK RECONFIGURATION REQUEST message includes the Maximum MAC-d PDU Size Extended IE for a Priority Queue in the HS-DSCH MAC-d Flows To Add IE, then the DRNC shall ignore the SID IE and MAC-d PDU Size IE in the MAC-d PDU Size Index IE and use Maximum MAC-d PDU Size Extended IE to optimise capacity allocation for the related HSDPA Priority Queue.
- If the RADIO LINK RECONFIGURATION REQUEST message includes DL RLC PDU Size Format IE for a Priority Queue in the HS-DSCH MAC-d Flows To Add IE, the DL RLC PDU Size Format IE may be used by the DRNS to determine the allocated capacity on user plane as described in [32].
- [FDD FDD If the RADIO LINK RECONFIGURATION REQUEST message includes the *UE Aggregate Maximum Bit Rate Enforcement Indicator* IE for a Priority Queue in the *HS-DSCH MAC-d Flows To Add* IE, the

DRNS shall, if supported, consider the data of the related HSDPA Priority Queue for UE Aggregate Maximum Bit Rate Enforcement.]

If the RADIO LINK RECONFIGURATION REQUEST message includes the *Discard Timer* IE for a Priority Queue in the *HS-DSCH MAC-d Flows To Add* IE, then the DRNS shall use this information to discard out-of-date MAC-hs SDUs from the related HSDPA Priority Queue.

[FDD – HS-DSCH Preconfiguration for Enhanced HS Serving Cell Change]

[FDD – If the RADIO LINK RECONFIGURATION REQUEST message includes the *HS-DSCH Preconfiguration Setup* IE in the *RL Information* IE the DRNS shall, if supported, preconfigure the indicated cells for Enhanced HS Serving Cell Change according to [63]:]

- [FDD The DRNS shall preconfigure sets of HS-SCCH codes on the cells preconfigured for HS-DSCH, primary serving HS-DSCH cell, as well as on the secondary serving HS-DSCH cells. The primary serving HS-DSCH cell is designated through the *C-ID* IE part of the *RL Information* IE in the RADIO LINK RECONFIGURATION REQUEST message. The list of secondary serving HS-DSCH cells is designated by the list of *Secondary C-ID* IEsin the *HS-DSCH Preconfiguration Setup* IE part of the *RL Information* IE in the RADIO LINK RECONFIGURATION REQUEST message.]
- [FDD The number of HS-SCCH codes to preconfigure for each cell may be optionally specified:]
 - [FDD by the *Num Primary HS-SCCH Codes* IE in the *HS-DSCH Preconfiguration Setup* IE, for the primary serving HS-DSCH cell.]
 - [FDD by the *Num Secondary HS-SCCH Codes* IE in *the Secondary Cells* IE in the *HS-DSCH Preconfiguration Setup* IE for each of the secondary serving HS-DSCH cells.]
- [FDD If *Num Primary HS-SCCH Codes* IE or *Num Secondary HS-SCCH Codes* IE is not included in the message the number and distribution of codes on primary and any secondary cells shall be preconfigured to satisfy any limitations in [10].
- [FDD The DRNS shall return these codes in the *Sets of HS-SCCH Codes* IE along with the corresponding percell *HS-DSCH-RNTI* IE in the *HS-DSCH Preconfiguration Info* IE in the *RL Information Response* IE of the RADIO LINK RECONFIGURATION RESPONSE.]
- [FDD The DRNS shall use the first in the numbered list the primary serving HS-DSCH cell's of HS-SCCH codes in the HS-SCCH Preconfigured Codes IE sent to the SRNC to signal the Target Cell HS-SCCH Order defined in [18].]
- [FDD The DRNS shall include, in the *HS-DSCH Preconfiguration Info* IE in the *RL Information Response* IE in the RADIO LINK RECONFIGURATION RESPONSE message, IEs according to the rules defined for HS-DSCH Setup at Serving HS-DSCH Radio Link Change and:]
 - [FDD if *HARQ Preamble Mode* IE is included in the *HS-DSCH Preconfiguration Setup* IE the HARQ Preamble Mode Activation Indicator IE.]
 - [FDD if *MIMO Activation Indicator* IE is included in the *HS-DSCH Preconfiguration Setup* IE the *MIMO N/M Ratio* IE.]
 - [FDD if *HS-DSCH MAC-d PDU Size Format* IE is included in the *HS-DSCH Preconfiguration Setup* IE and set to "Flexible MAC-d PDU Size" and if Sixtyfour QAM will not be used for the cell in the preconfiguration the *HS-DSCH TB Size Table Indicator* IE for each preconfigured cell.]
 - [FDD if Sixtyfour QAM Usage Allowed Indicator IE is included in the Secondary Cells IE in the HS-DSCH Preconfiguration Setup IE or in the HS-DSCH Preconfiguration Setup IE the SixtyfourQAM DL Usage Indicator IE for each preconfigured cell.]
 - [FDD if Continuous Packet Connectivity HS-SCCH less Information IE is included in the HS-DSCH Preconfiguration Setup IE the Continuous Packet Connectivity HS-SCCH less Information Response IE.]
 - FDD if the *UE with enhanced HS-SCCH support indicator* IE is included in the *HS-DSCH Preconfiguration Setup* IE, then the DRNS shall store this information in the preconfigured configuration.]
 - [FDD the *SixtyfourQAM DL Support Indicator* IE may be included.]

- [FDD If the *UE Support Indicator Extension* IE is included in the *HS-DSCH Preconfiguration Setup* IE, then the DRNS may store this information in the preconfigured configuration.]
- [FDD The DRNS shall include in the *HS-DSCH Preconfiguration Info* IE in the *RL Information Response* IE in the RADIO LINK RECONFIGURATION RESPONSE message the *E-DCH FDD DL Control Channel Information* containing the preconfigured configuration of the E-DCH serving cell according to the rules defined for Serving E-DCH Radio Link Change as follows:]
 - [FDD The DRNS shall allocate for the preconfigured configuration a primary E-RNTI identifier or a
 secondary E-RNTI identifier or both for the new Serving E-DCH Radio Link and include these E-RNTI
 identifiers along with the channelisation code of the corresponding E-AGCH in the E-DCH FDD DL
 Control Channel Information IE.]
 - [FDD The DRNS may preconfigure the Serving Grant Value IE and Primary/Secondary Grant Selector IE for the initial grant for the serving E-DCH RL and include these values in the E-DCH FDD DL Control Channel Information IE.]
- [FDD If the *Power Offset For S-CPICH for MIMO Request Indicator* IE is included, the DRNC shall, if supported and MIMO pilot configuration with Primary and Secondary CPICH is set up on the cell where HS-DSCH is preconfigured, include the *Power Offset For S-CPICH for MIMO* IE in the *HS-DSCH Preconfiguration Info* IE in the RADIO LINK RECONFIGURATION RESPONSE message.]

[FDD – If the RADIO LINK RECONFIGURATION REQUEST message includes the *Non-Serving RL Preconfiguration Setup* IE in the *RL Information* IE and:]

- [FDD if the choice of *new Serving RL* is "New Serving RL in the DRNS", the DRNC may include the *New non-serving RL E-DCH FDD DL Control Channel Information A* IE and/or *New non-serving RL E-DCH FDD DL Control Channel Information B* IE in the *Non-Serving RL Preconfiguration Info* IE for the RL in the RADIO LINK RECONFIGURATION RESPONSE message.]
- [FDD if the choice of *new Serving RL* is "New Serving RL Not in the DRNS", the DRNC may include the *New non-serving RL E-DCH FDD DL Control Channel Information C* IE in the *Non-Serving RL Preconfiguration Info* IE for the RL in the RADIO LINK RECONFIGURATION RESPONSE message.]
- [FDD if the choice of *new Serving RL* is "New Serving RL in the DRNS or New Serving RL Not in the DRNS", the DRNC may include the *New non-serving RL E-DCH FDD DL Control Channel Information A* IE, the *New non-serving RL E-DCH FDD DL Control Channel Information B* IE and/or the *New non-serving RL E-DCH FDD DL Control Channel Information C* for the RL in the *Non-Serving RL Preconfiguration Info* IE in the RADIO LINK RECONFIGURATION RESPONSE message.]
- [FDD if the Additional E-DCH Non-Serving RL Preconfiguration Setup IE is included, the DRNC may include the New non-serving RL E-DCH FDD DL Control Channel Information A IE, the New non-serving RL E-DCH FDD DL Control Channel Information B IE and/or the New non-serving RL E-DCH FDD DL Control Channel Information C IE according to the choice of new Serving RL in Additional E-DCH New non-serving RL E-DCH FDD DL Control Channel Information IE for the additional non serving E-DCH RL in the Non-Serving RL Preconfiguration Info IE in the RADIO LINK RECONFIGURATION RESPONSE message.]

[FDD – Enhanced HS Serving Cell Change:]

[FDD —Upon receipt of the RADIO LINK RECONFIGURATION REQUEST message, if the Enhanced HS Serving Cell Change is preconfigured in the DRNS for the UE context, the DRNS may execute the Enhanced HS Serving Cell Change procedure according to [63]

[FDD – If the RADIO LINK RECONFIGURATION REQUEST message includes the *Enhanced HS Serving CC Abort* IE in the *HS-DSCH Information To Modify Unsynchronised* IE or the *HS-DSCH FDD Information* IE then the DRNS shall not execute the unsynchronized Enhanced HS Serving Cell Change procedure when performing the Serving HS-DSCH Radio Link Change or the HS-DSCH Setup.]

[FDD – If the RADIO LINK RECONFIGURATION REQUEST message includes the *No of Target Cell HS-SCCH Order* IE then the DRNS shall repeat the Target Cell HS-SCCH Order on the HS-SCCH the number of times defined in the IE.]

[FDD - If the RADIO LINK RECONFIGURATION REQUEST message includes the *Non-Serving RL Preconfiguration Removal* IE, the DRNC shall remove the corresponding preconfigured E-DCH DL Control Channel Information according to the information.]

[FDD – E-DCH Setup:]

[FDD – If the *E-DCH FDD Information* IE is present in the RADIO LINK RECONFIGURATION REQUEST message then:]

- [FDD If the RADIO LINK RECONFIGURATION REQUEST message includes the *MAC-es Guaranteed Bit Rate* IE in the *E-DCH Logical Channel information* IE in the *E-DCH FDD Information* IE, then the DRNS shall use this information to optimise MAC-e scheduling decisions.]
- [FDD If the RADIO LINK RECONFIGURATION REQUEST message includes *UE Aggregate Maximum Bit Rate Enforcement Indicator* IE in the *E-DCH Logical Channel Information* IE in the *E-DCH FDD Information* IE, the DRNS shall, if supported, consider the data of the related E-DCH Logical Channel for UE Aggregate Maximum Bit Rate Enforcement.]
- [FDD If the RADIO LINK RECONFIGURATION REQUEST message includes the *Maximum MAC-d PDU Size Extended* IE for a E-DCH Logical Channel in the *E-DCH MAC-d Flows Information* IE in the *E-DCH Information* IE, then the DRNS shall ignore the *MAC-d PDU Size* IE in the *MAC-d PDU Size List* IE and use *Maximum MAC-d PDU Size Extended* IE to optimise capacity allocation for the related E-DCH Logical Channel and use the indicated format in user plane frame structure for E-DCH channels [32] and MAC [41].]
- [FDD If the RADIO LINK RECONFIGURATION REQUEST message includes the *E-DCH MAC-d Flow Multiplexing List* IE for an E-DCH MAC-d flow the DRNS shall use this information for the related resource allocation operation.]
- [FDD If the RADIO LINK RECONFIGURATION REQUEST message includes the *HARQ Process Allocation For 2ms Scheduled Transmission Grant* IE, the DRNS shall use this information for the related resource allocation operation.]
- [FDD If in the RADIO LINK RECONFIGURATION REQUEST message the E-DCH Grant Type is indicated as being "E-DCH Non-Scheduled Transmission Grant" for an E-DCH MAC-d flow the DRNS shall assume non-scheduled grants being configured for that E-DCH MAC-d flow and shall use the information within the HARQ Process Allocation For 2ms Non-Scheduled Transmission Grant IE, if included, for the related resource allocation operation.]
- [FDD If in the RADIO LINK RECONFIGURATION REQUEST message the E-DCH Grant Type is indicated as being "E-DCH Scheduled Transmission Grant" for an E-DCH MAC-d flow the DRNS shall assume scheduled grants being configured for that E-DCH MAC-d flow.]
- [FDD The DRNS may use the *Traffic Class* IE for a specific E-DCH MAC-d flow to determine the transport bearer characteristics to apply between DRNC and Node B. If *TrCH Source Statistics Descriptor* IE is present with the value "RRC" in the *E-DCH MAC-d Flows Information* IE, then the DRNC should ignore the *Traffic Class* IE.]
- [FDD If the *TNL QoS* IE is included for an E-DCH MAC-d flow and if ALCAP is not used, the *TNL QoS* IE may be used by the DRNS to determine the transport bearer characteristics to apply in the uplink for the related MAC-d flow.]
- [FDD If the RADIO LINK RECONFIGURATION REQUEST message includes the *Bundling Mode Indicator* IE for a E-DCH MAC-d flow in the *E-DCH MAC-d Flow Specific Information* IE in the *E-DCH FDD Information* IE and the *Bundling Mode Indicator* IE is set to "Bundling" and the *E-TTI* IE is set to "2ms", then the DRNS shall use the bundling mode for the E-DCH UL data frames for the related Mac-d flow, otherwise the DRNS shall use the non-bundling mode for the E-DCH UL data frames for the related Mac-d flow.]
- [FDD If the RADIO LINK RECONFIGURATION REQUEST message includes the *E-DCH Maximum Bitrate* IE for an E-DCH, the DRNS shall use this information for the related resource allocation operation, and when applicable, for E-DCH scheduling.]
- [FDD If the RADIO LINK RECONFIGURATION REQUEST message includes the E-DCH Processing
 Overload Level IE, then if the DRNS could not decode the E-DPCCH/E-DPDCH for the last consecutive number
 of TTIs, indicated in the E-DCH Processing Overload Level IE, because of processing issue, the DRNS shall
 notify the SRNC by initiating the Radio Link Failure procedure.]
- [FDD If the RADIO LINK RECONFIGURATION REQUEST message includes the *E-DCH ReferencePower Offset* IE, then the DRNS may use this value as a default HARQ power offset if it is not able to decode the MAC-e PDU and to determine the value of the actual HARQ power offset.]

- [FDD If the RADIO LINK RECONFIGURATION REQUEST message includes the *E-DCH Power Offset for Scheduling Info* IE, then the DRNS shall use this value as a power offset for the transmission of scheduling information without any MAC-d PDUs.]
- [FDD If the RADIO LINK RECONFIGURATION REQUEST message includes the *E-AGCH Power Offset* IE in the *RL Specific E-DCH Information* IE, then the DRNS may use this value to determine the E-AGCH power. The E-AGCH Power Offset should be applied for any E-AGCH transmission to this UE.]
- [FDD If the RADIO LINK RECONFIGURATION REQUEST message includes the *E-RGCH Power Offset* IE in the *RL Specific E-DCH Information* IE, then the DRNS may use this value to determine the E-RGCH power for the RL. The E-RGCH Power Offset should be applied for any E-RGCH transmission to this UE.]
- [FDD If the RADIO LINK RECONFIGURATION REQUEST message includes the *E-HICH Power Offset* IE in the *RL Specific E-DCH Information* IE, then the DRNS may use this value to determine the E-HICH power for the RL. The E-HICH Power Offset should be applied for any E-HICH transmission to this UE.]
- [FDD If the RADIO LINK RECONFIGURATION REQUEST message includes an *E-DPCH Information* IE which contains the *HS-DSCH Configured Indicator* IE and/or the *Maximum Set of E-DPDCHs* IE, and/or the *Puncture Limit* IE and/or the *E-TTI* IE, the DRNS shall use and apply the value(s) in the new configuration.]
- [FDD If the RADIO LINK RECONFIGURATION REQUEST message includes the *SixteenQAM UL Operation Indicator* IE, the DRNS shall activate/deactivate SixteenQAM UL Operation for the RL in accordance with the *SixteenQAM UL Operation Indicator* IE.]
 - [FDD If SixteenQAM UL Operation is activated, then the DRNS shall base the handling of the Relative Grant signalling on Scheduling Grant Table 2 according to [41]. If SixteenQAM UL Operation is deactivated, then the DRNS shall base the handling of the Relative Grant signalling on Scheduling Grant Table 1 according to [41].]

[FDD – E-DCH Radio Link Handling:]

[FDD – If the RADIO LINK RECONFIGURATION REQUEST message includes the *E-DCH RL Indication* IE in the *RL Information* IE:]

- [FDD The DRNC shall setup the E-DCH resources, as requested or as configured in the UE context, on the Radio Links indicated by the *E-DCH RL Indication* IE, set to "E-DCH", in the *RL Information* IE.]
- [FDD The DRNC may include the *E-AGCH And E-RGCH/E-HICH FDD Scrambling Code* IE and shall include the *E-RGCH/E-HICH Channelisation Code* IE and the corresponding *E-HICH Signature Sequence* IE and the DRNC may include the corresponding *E-RGCH Signature Sequence* IE in the *E-DCH FDD DL Control Channel Information* IE in the RADIO LINK RECONFIGURATION RESPONSE message for every RL indicated by the *E-DCH RL Indication* IE, set to "E-DCH", in the *RL Information* IE.]
- [FDD The DRNC shall remove the E-DCH resources, if any, on the Radio Links, that are indicated by the *E-DCH RL Indication* set to "Non E-DCH".]
- [FDD For each RL for which the *E-DCH RL Indication* IE is set to "E-DCH", and which has or can have a common generation of E-RGCH information with another RL (current or future) when the DRNS would contain the E-DCH serving RL, the DRNS shall include the *E-DCH RL Set ID* IE in the RADIO LINK RECONFIGURATION RESPONSE message. The value of the *E-DCH RL Set ID* IE shall allow the SRNC to identify the E-DCH RLs that have or can have a common generation of E-RGCH information.]

[FDD – Serving E-DCH Radio Link Change:]

[FDD – If the RADIO LINK RECONFIGURATION REQUEST message includes the *Serving E-DCH RL* IE, this indicates the new Serving E-DCH Radio Link:]

- [FDD If the old Serving E-DCH RL is within this DRNS, the DRNS shall de-allocate the E-AGCH resources of the old Serving E-DCH Radio Link.]
- [FDD If the new Serving E-DCH RL is within this DRNS:]
 - [FDD The DRNS shall allocate a primary E-RNTI identifier or a secondary E-RNTI identifier or both for the new Serving E-DCH Radio Link and include these E-RNTI identifiers along with the channelisation code of the corresponding E-AGCH in the *E-DCH FDD DL Control Channel Information* IE in the *RL*

Information Response IE for the indicated RL in the RADIO LINK RECONFIGURATION RESPONSE message.]

- [FDD The DRNS may include the Serving Grant Value IE and Primary/Secondary Grant Selector IE in the RADIO LINK RECONFIGURATION RESPONSE message for the initial grant for the new serving E-DCH RL.]
- [FDD If the E-DCH HARQ process allocation for 2ms TTI for scheduled and/or non-scheduled transmission shall be changed, the DRNS shall allocate resources according to the new/changed configuration and include the new/changed configuration in the *E-DCH FDD Information Response* IE in the RADIO LINK RECONFIGURATION RESPONSE message.]
- [FDD If a serving cell change is performed the RADIO LINK RECONFIGURATION RESPONSE message may contain invalid data (see 9.2.2.4C).]
- [FDD The DRNS may include the *Default Serving Grant in DTX Cycle 2* IE in the RADIO LINK RECONFIGURATION RESPONSE message for the new serving E-DCH RL.]
- [FDD The DRNS may include the *E-RGCH/E-HICH Channelisation Code* IE and/or the *E-HICH Signature Sequence* IE and/or the *E-RGCH Signature Sequence* IE or may alternatively include the *E-RGCH Release Indicator* IE in the *E-DCH FDD DL Control Channel Information* IE in the RADIO LINK RECONFIGURATION RESPONSE message for every E-DCH Radio Links in the DRNS.]
- [FDD If the DRNS has no valid data for the *E-RGCH/E-HICH Channelisation Code* IE in the *E-DCH FDD DL Control Channel Information* IE in the RADIO LINK RECONFIGURATION RESPONSE message, then it shall insert the *E-RGCH and E-HICH Channelisation Code Validity Indicator* IE in the *E-DCH FDD DL Control Channel Information* IE, to indicate that the *E-RGCH/E-HICH Channelisation Code* IE contains invalid data.]

[FDD – E-DCH Modification:]

[FDD – If the RADIO LINK RECONFIGURATION REQUEST message includes the *E-DCH FDD Information To Modify* IE, then:]

- [FDD If the *E-DCH FDD Information To Modify* IE contains a *E-DCH MAC-d Flow Specific Information* IE which includes the *Allocation/Retention Priority* IE, the DRNS shall apply the new Allocation/Retention Priority to this E-DCH in the new configuration according to Annex A.]
- [FDD If the *TNL QoS* IE is included for an E-DCH MAC-d flow and if ALCAP is not used, the *TNL QoS* IE may be used by the DRNS to determine the transport bearer characteristics to apply in the uplink for the related MAC-d flow.]
- [FDD If *Traffic Class* IE is included for an E-DCH MAC-d flow the DRNS may use the *Traffic Class* IE for a specific E-DCH MAC-d flow to determine the transport bearer characteristics to apply between DRNC and Node B. The DRNC should ignore the *Traffic Class* IE if the *TrCH Source Statistics Descriptor* IE for this specific E-DCH MAC-d flow indicates the value "RRC".]
- [FDD If the RADIO LINK RECONFIGURATION REQUEST message includes the *Data Description Indicator* IE, the DRNC shall use the DDI values indicated in the *Data Description Indicator* IE in the new configuration.]
- [FDD If the RADIO LINK RECONFIGURATION REQUEST message includes the *MAC-es Guaranteed Bit Rate* IE in the *E-DCH FDD Information To Modify* IE, the DRNS shall use this information to optimise MAC-e scheduling decisions.]
- [FDD If the RADIO LINK RECONFIGURATION REQUEST message includes the *Maximum Number of Retransmissions for E-DCH* IE for an E-DCH MAC-d flow in the *E-DCH FDD Information To Modify* IE, then the DRNS shall use this information to report if the maximum number of retransmissions has been exceeded.]
- [FDD If the RADIO LINK RECONFIGURATION REQUEST message includes the *E-DCH HARQ Power Offset FDD* IE in the *E-DCH FDD Information To Modify* IE for an E-DCH MAC-d flow the DRNS shall use this information for calculating the unquantised gain factor for an E-TFC ($\beta_{ed,i,uq}$) as defined in [10].]

- [FDD If the RADIO LINK RECONFIGURATION REQUEST message includes the *E-DCH MAC-d Flow Multiplexing List* IE for an E-DCH MAC-d flow the DRNS shall use this information for the related resource allocation operation.]
- [FDD If the RADIO LINK RECONFIGURATION REQUEST message includes the E-DCH Grant Type and it
 is indicated as being "E-DCH Non-Scheduled Transmission Grant" for an E-DCH MAC-d flow the DRNS shall
 assume non-scheduled grants being configured for that E-DCH MAC-d flow and shall use the information within
 the HARQ Process Allocation For 2ms Non-Scheduled Transmission Grant IE, if included, for the related
 resource allocation operation.]
- [FDD If the RADIO LINK RECONFIGURATION REQUEST message includes the E-DCH Grant Type and it is indicated as being "E-DCH Scheduled Transmission Grant" for an E-DCH MAC-d flow the DRNS shall assume scheduled grants being configured for that E-DCH MAC-d flow.]
- [FDD If the RADIO LINK RECONFIGURATION RE QUEST message includes the *E-DCH Logical Channel To Add* or *E-DCH Logical Channel To Delete* IEs, the DRNS shall use this information to add/delete the indicated logical channels. When an logical channel is deleted, all its associated configuration data shall also removed.]
- [FDD If the RADIO LINK RECONFIGURATION REQUEST message includes the *E-DCH Logical Channel To Modify* IE, the DRNS shall use this information to modify the indicated logical channels.]
 - [FDD If the *E-DCH Logical Channel To Modify* IE includes *Scheduling Priority Indicator* IE, the DRNS shall apply the values in the new configuration.]
 - [FDD If the *E-DCH Logical Channel To Modify* IE includes *Scheduling Information* IE, the DRNS shall apply the values in the new configuration.]
 - [FDD If the *E-DCH Logical Channel To Modify* IE includes the *Maximum MAC-d PDU Size Extended* IE, the DRNC shall apply the value in the new configuration.]
- [FDD If the RADIO LINK RECONFIGURATION REQUEST message includes the *Bundling Mode Indicator* IE for an E-DCH MAC-d flow in the *E-DCH MAC-d Flow Specific Information* IE in the *E-DCH FDD Information To Modify* IE and the *Bundling Mode Indicator* IE is set to "Bundling" and the *E-TTI* IE is set to "2ms", then the DRNS shall use the bundling mode for the E-DCH UL data frames for the related MAC-d flow, otherwise the DRNS shall use the non-bundling mode for the E-DCH UL data frames for the related MAC-d flow.]
- [FDD If the RADIO LINK RECONFIGURATION REQUEST message includes the *HARQ Process Allocation For 2ms Scheduled Transmission Grant* IE, the DRNS shall use this information for the related resource allocation operation.]
- [FDD If the E-DCH serving RL is in this DRNS, the DRNS may choose to change the E-DCH HARQ process allocation for 2ms TTI for scheduled and/or non-scheduled transmission. In this case the DRNS shall allocate resources according to the new/changed configuration and include the new/changed configuration in the *E-DCH FDD Information Response* IE in the RADIO LINK RECONFIGURATION RESPONSE message.]
- [FDD If the RADIO LINK RECONFIGURATION REQUEST message includes the *E-DCH Maximum Bitrate* IE for an E-DCH, the DRNS shall use this information for the related resource allocation operation, and when applicable, for E-DCH scheduling.]
- [FDD If the RADIO LINK RECONFIGURATION REQUEST message includes the *E-DCH Processing Overload Level* IE, then if the DRNS could not decode the E-DPCCH/E-DPDCH for the last consecutive number of TTIs, indicated in the *E-DCH Processing Overload Level* IE, because of processing issue, the DRNS shall notify the SRNC by initiating the Radio Link Failure procedure.]
- [FDD If the RADIO LINK RECONFIGURATION REQUEST message includes the *E-DCH ReferencePower Offset* IE, then the DRNS may use this value as a default HARQ power offset if it is not able to decode the MAC-e PDU and to determine the value of the actual HARQ power offset.]
- [FDD If the RADIO LINK RECONFIGURATION REQUEST message includes the *E-AGCH Power Offset* IE in the *RL Specific E-DCH Information* IE, then the DRNS may use this value to determine the E-AGCH power. The E-AGCH Power Offset should be applied for any E-AGCH transmission to this UE.]

- [FDD If the RADIO LINK RECONFIGURATION REQUEST message includes the *E-RGCH Power Offset* IE in the *RL Specific E-DCH Information* IE, then the DRNS may use this value to determine the E-RGCH power for the RL. The E-RGCH Power Offset should be applied for any E-RGCH transmission to this UE.]
- [FDD If the RADIO LINK RECONFIGURATION REQUEST message includes the *E-HICH Power Offset* IE in the *RL Specific E-DCH Information* IE, then the DRNS may use this value to determine the E-HICH power for the RL. The E-HICH Power Offset should be applied for any E-HICH transmission to this UE.]
- [FDD If the RADIO LINK RECONFIGURATION REQUEST message includes the *E-DCH Power Offset for Scheduling Info* IE, then the DRNS shall use this value as a power offset for the transmission of scheduling information without any MAC-d PDUs.]
- [FDD If the RADIO LINK RECONFIGURATION REQUEST message includes the *SixteenQAM UL Operation Indicator* IE in the *E-DCH FDD Information To Modify* IE, the DRNS shall activate/deactivate SixteenQAM UL Operation for the RL in accordance with the *SixteenQAM UL Operation Indicator* IE.]
 - [FDD If SixteenQAM UL Operation is activated, then the DRNS shall base the handling of the Relative Grant signalling on Scheduling Grant Table 2 according to [41]. If SixteenQAM UL Operation is deactivated, then the DRNS shall base the handling of the Relative Grant signalling on Scheduling Grant Table 1 according to [41].]
- [FDD If the RADIO LINK RECONFIGURATION REQUEST message includes the *E-DCH DL Control Channel Grant Information* IE in the *E-DCH FDD Information To Modify* IE, the DRNS may modify E-AGCH Channelisation Code, E-RGCH/E-HICH Channelisation Code, E-RGCH Signature Sequence and/or E-HICH Signature Sequence for the E-DCH RL indicated by the *E-DCH RL ID* IE. The DRNC shall then report the modified configuration which is used in the new configuration specified in the *E-DCH FDD DL Control Channel Information* IE for each E-DCH RL in the RADIO LINK RECONFIGURATION RESPONSE message.]

[FDD – E-DCH MAC-d Flow Addition:]

[FDD – If the RADIO LINK RECONFIGURATION REQUEST message includes an *E-DCH MAC-d Flows To Add* IE, then the DRNS shall use this information to add the indicated E-DCH MAC-d flows.]

[FDD – If the RADIO LINK RECONFIGURATION REQUEST message includes the *Maximum MAC-d PDU Size Extended* IE for a E-DCH Logical Channel in the *E-DCH MAC-d Flows Information* IE in the *E-DCH MAC-d Flows To Add* IE, then the DRNS shall ignore the *MAC-d PDU Size* IE in the *MAC-d PDU Size List* IE and use *Maximum MAC-d PDU Size Extended* IE to optimise capacity allocation for the related E-DCH Logical Channel.]

[FDD – If the RADIO LINK RECONFIGURATION REQUEST message includes the *E-DCH MAC-d Flows To Add* IE, then:]

- [FDD The DRNS may use the *Traffic Class* IE for a specific E-DCH MAC-d flow to determine the transport bearer characteristics to apply between DRNC and Node B. If *TrCH Source Statistics Descriptor* IE is present with the value "RRC" in the *E-DCH MAC-d Flows Information* IE, then the DRNC should ignore the *Traffic Class* IE.]
- [FDD If the RADIO LINK RECONFIGURATION REQUEST message includes the *MAC-es Guaranteed Bit Rate* IE in the *E-DCH Logical Channel Information IE* in the *E-DCH MAC-d Flows To Add* IE, the DRNS shall use this information to optimise MAC-e scheduling decisions.]
- [FDD If the RADIO LINK RECONFIGURATION REQUEST message includes the *UE Aggregate Maximum Bit Rate Enforcement Indicator* IE in the *E-DCH Logical Channel Information IE* in the *E-DCH MAC-d Flows To Add* IE, the DRNS shall, if supported, consider the data of the related E-DCH Logical Channel for UE Aggregate Maximum Bit Rate Enforcement.]

[FDD – E-DCH MAC-d Flow Deletion:]

[FDD – If the RADIO LINK RECONFIGURATION REQUEST message includes an *E-DCH MAC-d Flows To Delete* IEs, then the DRNS shall use this information to delete the indicated E-DCH MAC-d flows. When an E-DCH MAC-d flow is deleted, all its associated configuration shall also be removed.]

[FDD – If the RADIO LINK RECONFIGURATION REQUEST message includes an *E-DCH MAC-d Flows To Delete* IE requesting the deletion of all remaining E-DCH MAC-d flows for the UE Context, then the DRNC shall delete the E-DCH configuration from the UE Context and release the E-DCH resources.]

[FDD – Additional E-DCH Setup:]

[FDD – If the *Additional E-DCH Cell Information RL Reconf Req* IE is present in the RADIO LINK RECONFIGURATION REQUEST message and the choice of *Setup, Configuration Change or Removal of E-DCH On Secondary UL Frequency* is "Setup", then the *Additional E-DCH Cell Information Setup* IE defines the new configuration and then:]

- [FDD If the *C-ID* IE is included in the *Additional E-DCH RL Specific Information To Setup* IE in the *Additional E-DCH FDD Setup Information* IE the *C-ID* IE indicates the cell in which the additional E-DCH shall be setup]
 - [FDD The DRNS shall setup the E-DCH on the secondary uplink frequency and setup the requested E-DCH resources on the Radio Links and in the cells indicated by the E-DCH Additional RL ID IE and the C-ID IE in the Additional E-DCH RL Specific Information To Setup IE in the Additional E-DCH FDD Setup Information IE.]
- [FDD If the *C-ID* IE is not included in the *Additional E-DCH RL Specific Information To Setup* IE in the *Additional E-DCH FDD Setup Information* IE the *E-DCH Additional RL ID* IE indicates the existing RL on which the additional E-DCH shall be setup.]
 - [FDD The DRNS shall setup the additional E-DCH on the Radio Links indicated by the *E-DCH Additional RL ID* IE in the *Additional E-DCH RL Specific Information To Setup* IE in the *Additional E-DCH FDD Setup Information* IE]
- [FDD The DRNS shall use for the non cell specific Radio Link related parameters and non cell specific E-DPCH, UL DPCH, E-DCH and F-DPCH parameters the same values as for the corresponding cell of the Primary uplink frequency.]
- [FDD If the *UL SIR Target* IE in the *UL DPCH Information* IE in the *Additional E-DCH FDD Setup Information* IE in the *Additional E-DCH Cell Information Setup* IE and/or the *DL Power Balancing Information* IE and/or the *Minimum Reduced E-DPDCH Gain Factor* IE in the *Multicell E-DCH Information* IE in the *Additional E-DCH FDD Setup Information* IE are present, the DRNS shall use the information in the same same way as for the information used on Primary uplink frequency.]
- [FDD If the Secondary UL Frequency Activation State IE is present in the Multicell E-DCH Information IE in the Additional E-DCH FDD Setup Information IE, the DRNS shall use the information as initial activation state of the Radio Links on the secondary uplink frequency.]
- [FDD If the *Initial DL Tx Power* IE, the *Primary CPICH Ec/No* IE, the *E-AGCH Power Offset* IE, the *E-RGCH Power Offset* IE and/or the *E-HICH Power Offset* IE is included in the *Additional E-DCH RL Specific Information To Setup* IE in the *Additional E-DCH FDD Setup Information* IE in the *Additional E-DCH Cell Information Setup* IE, the DRNS shall use the information in the same way as for the information used on Primary uplink frequency.]
- [FDD If the Enhanced Primary CPICH Ec/No IE is included in the Multicell E-DCH RL Specific Information IE in the Additional E-DCH Secondary RL Specific Information To Setup IE in the Additional E-DCH FDD Setup Information IE in the Additional E-DCH Cell Information Setup IE, the DRNS shall use the information in the same way as for the information used on Primary uplink frequency.]
- [FDD If the F-DPCH Slot Format Support Request IE in the F-DPCH Information IE in the Additional E-DCH FDD Setup Information IE in the Additional E-DCH Cell Information Setup IE is included, the DRNS shall configure the concerned UE Context for F-DPCH Slot Format operation according to [8] and include the F-DPCH Slot Format IE in the Additional E-DCH FDD Information Response IE in the Additional E-DCH Cell Information Response RLReconfIE in the RADIO LINK RECONFIGURATION RESPONSE message. If the Multicell E-DCH Information IE in the Additional E-DCH FDD Setup Information IE includes the F-DPCH Slot Format IE, the DRNS may use the F-DPCH Slot Format IE to determine the F-DPCH slot format.]
- [FDD If the HARQ Process Allocation For 2ms Scheduled Transmission Grant IE, the E-DCH Maximum Bitrate IE, the E-DCH Minimum Set E-TFCI IE and/or the E-DCH Processing Overload Level IE are present in the Additional E-DCH FDD Information IE in the Additional E-DCH Cell Information Setup IE, the DRNS shall use the information in the same way as for the information used on Primary uplink frequency.]

- [FDD If activation of power balancing for the Additional E-DCH RL by the RADIO LINK RECONFIGURATION REQUEST message is supported by the DRNS, the DRNS shall include the *DL Power Balancing Activation Indicator* IE in the *Additional E-DCH FDD Information Response* IE in the *Additional E-DCH Cell Information Response RLReconf* IE in the RADIO LINK RECONFIGURATION RESPONSE message.]
- [FDD For each Additional E-DCH RL not having a common generation of the TPC commands in the DL with another Additional E-DCH RL, the DRNS shall set the *RL Set ID* IE included in the *Additional E-DCH FDD Information Response* IE in the RADIO LINK RECONFIGURATION RESPONSE message to a value that uniquely identifies the RL as a RL Set within the UE Context. The generation of E-HICH related information for Additional E-DCH RLs in different RL Sets shall not be common.]
- [FDD For all Additional E-DCH RLs having a common generation of the TPC commands in the DL with another Additional E-DCH RL, the DRNS shall assign to each Additional E-DCH RL the same value for the *RL Set ID* IE included in the *Additional E-DCH FDD Information Response* IE in the RADIO LINK RECONFIGURATION RESPONSE message. This value shall uniquely identify these Additional E-DCH RLs as members of the same RL Set within the UE Context. The generation of E-HICH information for all Additional E-DCH RLs in a RL Set shall be common.]
- [FDD For each Additional E-DCH RL which has or can have a common generation of E-RGCH information with another Additional E-DCH RL (current or future) when the DRNS would contain the Additional E-DCH serving RL, the DRNS shall set a same value to the E-DCH RL Set ID IE for the Additional E-DCH RL in the Additional E-DCH FDD Information Response IE in the Additional E-DCH Cell Information Response RLReconf IE in the RADIO LINK RECONFIGURATION RESPONSE message]
- [FDD For every additional E-DCH RL indicated in the Additional E-DCH RL Specific Information To Setup IE in the Additional E-DCH FDD Setup Information IE the DRNS may include the E-AGCH And E-RGCH/E-HICH FDD Scrambling Code IE and shall include the E-RGCH/E-HICH Channelisation Code IE and the corresponding E-HICH Signature Sequence IE and the DRNS may include the corresponding E-RGCH Signature Sequence IE for each Additional E-DCH RL in the E-DCH FDD DL Control Channel Information IE in the Additional E-DCH FDD Information Response IE in the Additional E-DCH Cell Information Response RLReconf IE in the RADIO LINK RECONFIGURATION RESPONSE message and if DRNS has no valid data for the E-RGCH/E-HICH Channelisation Code IE, then it shall insert the E-RGCH and E-HICH Channelisation Code Validity Indicator IE to indicate that the E-RGCH/E-HICH Channelisation Code IE contains invalid data.]
- [FDD If the Additional Serving E-DCH Radio Link is configured in the DRNS, then:]
 - [FDD The DRNS shall allocate a primary E-RNTI identifier or a secondary E-RNTI identifier or both for
 the corresponding RL and include these E-RNTI identifiers and the channelisation code of the corresponding
 E-AGCH in the E-DCH FDD DL Control Channel Information IE in the Additional E-DCH FDD
 Information Response IE in the Additional E-DCH Cell Information Response RLReconf IE in the RADIO
 LINK RECONFIGURATION RESPONSE message.]
 - [FDD The DRNS may include in the *E-DCH FDD DL Control Channel Information* IE in the *Additional E-DCH FDD Information Response* IE in the *Additional E-DCH Cell Information Response RLReconf* IE in the RADIO LINK RECONFIGURATION RESPONSE message the *Serving Grant Value* IE and *Primary/Secondary Grant Selector* IE for the initial grant for the Additional serving E-DCH RL and may include the *Default Serving Grant in DTX Cycle 2* IE.]
 - [FDD If the E-DCH HARQ process allocation for 2ms TTI for scheduled transmission shall be changed, the DRNS shall allocate resources according to the new/changed configuration and include the new/changed configuration in the *HARQ Process Allocation For 2ms Scheduled Transmission Grant* IE in the *Additional E-DCH FDD Information Response* IE in the *Additional E-DCH Cell Information Response* IE in the RADIO LINK RECONFIGURATION RESPONSE message.]
- [FDD If Primary CPICH is not to be used as a Phase Reference for this Radio Link on the secondary UL frequency, the DRNS shall include the *Primary CPICH Usage For Channel Estimation* IE set to the value "Primary CPICH shall not be used" in the *Additional E-DCH FDD Information Response* IE in the *Additional E-DCH Cell Information Response RLReconf* IE RADIO LINK RECONFIGURATION RESPONSE message.]
- [FDD If Secondary CPICH may be used as a Phase Reference for this Radio Link on the secondary UL frequency, the DRNS shall include the *Secondary CPICH Information* IE in the *Additional E-DCH FDD Information Response* IE in the *Additional E-DCH Cell Information Response RLReconf* IE in the RADIO LINK RECONFIGURATION RESPONSE message. If the DRNS doesn't include the *Secondary CPICH Information*

IE, it shall not include the *Primary CPICH Usage For Channel Estimation* IE set to the value "Primary CPICH shall not be used".]

[FDD – Additional E-DCH Configuration Change]

[FDD – If the *Additional E-DCH Cell Information RL Reconf Req* IE is present in the RADIO LINK RECONFIGURATION REQUEST message and the choice of *Setup, Configuration Change or Removal of E-DCH On Secondary UL Frequency* is "Configuration Change", then the *Additional E-DCH Cell Information Configuration Change* IE defines the new configuration and then:]

- [FDD If the *Minimum Reduced E-DPDCH Gain Factor* IE and/or the *Common DL Reference Power* IE is present in the *Multicell E-DCH Information* IE in the *Additional E-DCH Configuration Change Information* IE IE the DRNS shall use the information in the same way as for the information that is used on the Primary uplink frequency.]
- [FDD. If the UE Context is configured for F-DPCH Slot Format operation, the DRNS shall include the *F-DPCH Slot Format* IE in the *Additional E-DCH FDD Information Response* IE for new RLs on the secondary UL frequency or in the *Additional Modified E-DCH FDD Information Response* IE for modified RLs in the RADIO LINK RECONFIGURATION RESPONSE message.]

[FDD – Additional E-DCH RL Addition:]

[FDD – If the Additional E-DCH RL Specific Information To Add IE is present in the Additional E-DCH Configuration Change Information IE in the Additional E-DCH Configuration Change Information IE, then:]

- [FDD The DRNS shall setup the E-DCH resources, as requested or as configured in the UE context, on the Radio Links indicated by the *E-DCH Additional RL ID* IE. Non cell specific Radio Link related parameters and non cell specific E-DPCH, UL DPCH, E-DCH and F-DPCH parameters shall take the same values as for the corresponding cell of the Primary uplink frequency.]
- [FDD If the *E-AGCH Power Offset* IE, the *E-RGCH Power Offset* IE, the *E-HICH Power Offset* IE is included, the DRNS shall use the information in the same way as for the information used on the Primary uplink frequency.]
- [FDD If the power balancing is active with the Power Balancing Adjustment Type of the UE Context set to "Individual" in the existing Additional E-DCH RL(s) and the RADIO LINK RECONFIGURATION REQUEST message includes the *DL Reference Power* IE in the *Multicell E-DCH RL Specific Information* IE, the DRNS shall activate the power balancing and use the *DL Reference Power* IE for the power balancing procedure in the new Additional RL(s), if activation of power balancing by the RADIO LINK RECONFIGURATION REQUEST message at RL addition on secondary UL frequency is supported, according to subclause 8.3.15. In this case, the DRNS shall include the *DL Power Balancing Activation Indicator* IE in the *Additional E-DCH FDD Information Response* IE in the *Additional E-DCH Cell Information Response RLReconf* IE in the RADIO LINK RECONFIGURATION RESPONSE message. If the DRNS starts the DL transmission and the activation of the power balancing at the same CFN, the initial power of the power balancing, i.e. *P_{init}* shall be set to the power level which is calculated based on the following IEs (if received): *Primary CPICH Ec/No* IE or the *Enhanced Primary CPICH Ec/No* IE in the *Multicell E-DCH RL Specific Information* IE or to the power level which is calculated based on the power relative to the Primary CPICH power used by the existing Additional RLs.]
- [FDD For each Additional E-DCH RL not having a common generation of the TPC commands in the DL with another Additional E-DCH RL, the DRNS shall set the *RL Set ID* IE included in the *Additional E-DCH FDD Information Response* IE in the RADIO LINK RECONFIGURATION RESPONSE message to a value that uniquely identifies the RL as a RL Set within the UE Context. The generation of E-HICH related information for Additional E-DCH RLs in different RL Sets shall not be common.]
- [FDD For all Additional E-DCH RLs having a common generation of the TPC commands in the DL with another Additional E-DCH RL, the DRNS shall assign to each Additional E-DCH RL the same value for the *RL Set ID* IE included in the *Additional E-DCH FDD Information Response* IE in the RADIO LINK RECONFIGURATION RESPONSE message. This value shall uniquely identify these Additional E-DCH RLs as members of the same RL Set within the UE Context. The generation of E-HICH information for all Additional E-DCH RLs in a RL Set shall be common.]

- [FDD For each Additional E-DCH RL which has or can have a common generation of E-RGCH information with another Additional E-DCH RL (current or future) when the DRNS would contain the Additional E-DCH serving RL, the DRNS shall set a same value to the E-DCH RL Set ID IE for the Additional E-DCH RL in the Additional E-DCH FDD Information Response IE in the Additional E-DCH Cell Information Response RLReconf IE in the RADIO LINK RECONFIGURATION RESPONSE message]
- [FDD For every additional E-DCH RL indicated in the Additional E-DCH RL Specific Information To Add IE, the DRNS may include the E-AGCH And E-RGCH/E-HICH FDD Scrambling Code IE and shall include the E-RGCH/E-HICH Channelisation Code IE and the corresponding E-HICH Signature Sequence IE and the DRNS may include the corresponding E-RGCH Signature Sequence IE in the E-DCH FDD DL Control Channel Information IE in the Additional E-DCH FDD Information Response IE in the Additional E-DCH Cell Information Response RLReconf IE in the RADIO LINK RECONFIGURATION RESPONSE message and if DRNS has no valid data for the E-RGCH/E-HICH Channelisation Code Validity Indicator IE to indicate that the E-RGCH/E-HICH Channelisation Code IE contains invalid data.]
- [FDD If the *Primary CPICH Ec/No* IE or the *Primary CPICH Ec/No* IE and the *Enhanced Primary CPICH Ec/No* IE in the *Multicell E-DCH RL Specific Information* IE measured by the UE are included for a RL in the RADIO LINK RECONFIGURATION REQUEST message, the DRNS shall use this in the calculation of the Initial DL TX Power for this additional RL. If the *Primary CPICH Ec/No* IE is not present, the DRNS shall set the Initial DL TX Power based on the power relative to the Primary CPICH power used by the existing RLs.]

[FDD - Additional E-DCH RL Modification:]

[FDD – If the *Additional E-DCH RL Specific Information To Modify* IE is present in the *Additional E-DCH Configuration Change Information* IE, then the additional E-DCH RL indicated by the *E-DCH Additional RL ID* IE indicates the RL on which E-DCH resources shall be modified:]

- [FDD If the *E-AGCH Power Offset* IE, the *E-RGCH Power Offset* IE, the *E-HICH Power Offset* IE, and/or the *E-DCH DL Control Channel Grant* IE in the *Multicell E-DCH RL Specific Information* IE is included, the DRNS shall use the information in the same way as for the information used on the Primary uplink frequency.]
- [FDD If the *DL Reference Power* IEs is included in the *Multicell E-DCH RL Specific Information* IE and power balancing is active, DRNS shall apply DL power Control in the same way as defined for the Primary uplink frequency.]
- [FDD If updating of power balancing parameters by the RADIO LINK RECONFIGURATION REQUEST message is supported by the DRNS, the DRNS shall include the *DL Power Balancing Updated Indicator* IE in the *Additional Modified E-DCH FDD Information Response* IE in the *Additional E-DCH Cell Information Response RLReconf* IE for each affected RL in the RADIO LINK RECONFIGURATION RESPONSE message.]
- [FDD If the RADIO LINK RECONFIGURATION RESPONSE message includes the *Primary CPICH Usage For Channel Estimation* IE and/or the *Secondary CPICH Information Change* IE in the *Additional Modified E-DCH FDD Information Response* IE in the *Additional E-DCH Cell Information Response RLReconf* IE, the DRNS shall avoid the new configuration in which neither the Primary CPICH nor the Secondary CPICH is used as a Phase Reference for this Radio Link.]

[FDD – Additional E-DCH Modification:]

[FDD – If the Additional E-DCH FDD Information To Modify IE is present in the Additional E-DCH Configuration Change Information IE, then:]

- [FDD If the *HARQ Process Allocation For 2ms Scheduled Transmission Grant* IE, the *E-DCH Minimum Set E-TFC*I IE and/or the *E-DCH Maximum Bitrate* IE is included, the DRNS shall use this information for the related resource allocation operation.]
- [FDD If the *E-DCH Processing Overload Level* IE is included, then if the DRNS could not decode the E-DPCCH/E-DPDCH for the last consecutive number of TTIs, indicated in the *E-DCH*

Processing Overload Level IE, because of processing issue, the DRNS shall notify the RNC by initiating the Radio Link Failure procedure.]

- [FDD If the DL TX power upper or lower limit has been re-configured for the secondary UL frequency, the DRNS shall include the new value(s) in the *Maximum DL TX Power* IE and *Minimum DL TX Power* IE in the *Additional Modified E-DCH FDD Information Response* IE in the *Additional E-DCH Cell Information Response RLReconf* IE in the RADIO LINK RECONFIGURATION RESPONSE message.
- [FDD The DRNS decides the maximum and minimum SIR for the uplink of the Radio Link(s), and the DRNS shall include in the RADIO LINK RECONFIGURATION RESPONSE message the *Maximum Uplink SIR* IE and *Minimum Uplink SIR* IE in the *Additional Modified E-DCH FDD Information Response* IE in the *Additional E-DCH Cell Information Response RLReconf* IE for each Radio Link when these values are changed.]
- [FDD If the Additional E-DCH serving RL is in this DRNS, the DRNS may choose to change the E-DCH HARQ process allocation for 2ms TTI for scheduled transmission. In this case the DRNS shall allocate resources according to the new/changed configuration and include the new/changed configuration in the HARQ Process Allocation For 2ms Scheduled Transmission Grant IE in the Additional Modified E-DCH FDD Information Response IE in the RADIO LINK RECONFIGURATION RESPONSE message.]

[FDD – Additional E-DCH Removal]

[FDD – If the *Additional E-DCH Cell Information RL Reconf Req* IE is present in the RADIO LINK RECONFIGURATION REQUEST message and the choice of *Setup, Configuration Change or Removal of E-DCH On Secondary UL Frequency* is "Removal", then the additional E-DCH on the secondary uplink frequency shall be removed.]

[TDD – Intra- DRNS Serving E-DCH Radio Link Change:]

[TDD- If the RADIO LINK RECONFIGURATION REQUEST message includes the *E-DCH Serving RL* IE, this indicates the new Serving E-DCH Radio Link:]

- [TDD In the new configuration the DRNS shall de-allocate the E-DCH resources of the old Serving E-DCH Radio Link and allocate the E-DCH resources for the new Serving E-DCH Radio Link.]
- [3.84Mcps TDD The DRNS shall allocate E-AGCH parameters corresponding to the E-DCH and include the *E-AGCH Specific Information Response* IE in the *E-DCH TDD Information Response* IE in the RADIO LINK RECONFIGURATION RESPONSE message.]
- [1.28Mcps TDD The DRNS shall allocate E-AGCH parameters and E-HICH parameters corresponding to the E-DCH and include the *E-AGCH Specific Information Response* IE and the *E-HICH Specific Information Response* IE in the *E-DCH Information Response* 1.28Mcps IE in the RADIO LINK RECONFIGURATION RESPONSE message.]
- [7.68Mcps TDD The DRNS shall allocate E-AGCH parameters corresponding to the E-DCH and include the *E-AGCH Specific Information Response* 7.68Mcps IE in the *E-DCH TDD Information Response* 7.68Mcps IE in the RADIO LINK RECONFIGURATION READY message.]
- [TDD If the *TNL QoS* IE is included for a MAC-d flow and if ALCAP is not used, the *TNL QoS* IE may be used by the DRNS to determine the transport bearer characteristics to apply in the uplink for the related MAC-d flow.]

[TDD - E-PUCH Handling:]

[3.84Mcps TDD and 7.68Mcps TDD – If the RADIO LINK RECONFIGURATION REQUEST message includes an *E-PUCH Information* IE, the DRNS shall apply the parameters to the new configuration.]

[1.28Mcps TDD – If the RADIO LINK RECONFIGURATION REQUEST message includes an *E-PUCH Information LCR* IE, the DRNS shall apply the parameters to the new configuration]

[TDD – If the RADIO LINK RECONFIGURATION REQUEST message includes an *E-TFCS Information* IE, the DRNS shall apply the beta parameters to the new configuration.]

[3.84Mcps TDD – E-DCH Setup:]

[3.84Mcps TDD – the radio link may be reconfigured to support E-DCH by including the appropriate E-DCH information elements: *E-DCH Serving RL* IE, *E-PUCH Information* IE, *E-TFCS Information TDD* IE, *E-DCH MAC-d Flows to Add* IE and *E-DCH TDD Information* IE.]

[1.28Mcps TDD – E-DCH Setup:]

[1.28cps TDD – the radio link may be reconfigured to support E-DCH by including the appropriate E-DCH information elements: *E-DCH Serving RL* IE, *E-PUCH Information LCR* IE, *E-TFCS Information TDD* IE, *E-DCH MAC-d Flows to Add* IE and *E-DCH TDD Information LCR* IE.]

[7.68Mcps TDD – E-DCH Setup:]

[7.68Mcps TDD – the radio link may be reconfigured to support E-DCH by including the appropriate E-DCH information elements: *E-DCH Serving RL* IE, *E-PUCH Information* IE, *E-TFCS Information TDD* IE, *E-DCH MAC-d Flows to Add* IE and *E-DCH TDD Information* 7.68Mcps IE.]

[TDD- E-DCH MAC-d Flow Addition/Deletion:]

[TDD- If the RADIO LINK RECONFIGURATION REQUEST message includes any *E-DCH MAC-d Flows To Add* or E-DCH *MAC-d Flows To Delete* IEs, then the DRNS shall use this information to add/delete the indicated E-DCH MAC-d flows. When an E-DCH MAC-d flow is deleted, all its associated configuration data shall also be removed.]

[TDD – If the RADIO LINK RECONFIGURATION REQUEST message includes the *Maximum MAC-d PDU Size Extended* IE for a E-DCH Logical Channel in the *E-DCH MAC-d Flows Information* IE in the *E-DCH TDD Information To Add* IE, then the DRNS shall ignore the *MAC-d PDU Size* IE in the *MAC-d PDU Size List* IE and use *Maximum MAC-d PDU Size Extended* IE to optimise capacity allocation for the related E-DCH Logical Channel.]

[TDD- If the RADIO LINK RECONFIGURATION REQUEST message includes an *E-DCH MAC-d Flows To Delete* IE requesting the deletion of all remaining E-DCH MAC-d flows for the UE Context, then the DRNS shall delete the E-DCH configuration from the UE Context and release the E-DCH resources.]

[TDD- If the RADIO LINK RECONFIGURATION REQUEST message includes the *E-DCH MAC-d Flows To Add* IE, then:]

- [TDD- If the RADIO LINK RECONFIGURATION REQUEST message includes the *MAC-es Guaranteed Bit Rate* IE in the *E-DCH MAC-d Flows To Add* IE, the DRNS shall use this information to optimise MAC-e scheduling decisions.]
- [1.28Mcps TDD If the RADIO LINK RECONFIGURATION REQUEST message includes the *MAC-es Maximum Bit Rate LC*R IE in the *E-DCH Logical Channel Information* IE in the *E-DCH MAC-d Flows To Add* IE, the DRNS shall use this information for the related resource allocation operation, and when applicable, for E-DCH scheduling.]

[3.84Mcps TDD – E-DCH Non-scheduled allocations:]

[3.84Mcps TDD – The DRNS shall determine any non-scheduled resource to be granted for the radio link, and return this in the *E-DCH Non-scheduled Grant Information TDD* IE in the *E-DCH Information Response* IE in the RADIO LINK RECONFIGURATION RESPONSE message.]

[1.28Mcps TDD – E-DCH Non-scheduled allocations:]

[1.28Mcps – The DRNS shall determine any non-scheduled resource to be granted for the radio link, and return this in the *E-DCH Non-scheduled Grant Information LCR TDD* IE in the *E-DCH Information Response 1.28Mcps* IE in the RADIO LINK RECONFIGURATION RESPONSE message.]

[7.68Mcps TDD – E-DCH Non-scheduled allocations:]

[7.68Mcps TDD – The DRNS shall determine any non-scheduled resource to be granted for the radio link, and return this in the *E-DCH Non-scheduled Grant Information* 7.68Mcps *TDD* IE in the *E-DCH Information Response* 7.68Mcps IE in the RADIO LINK RECONFIGURATION RESPONSE message.]

[3.84Mcps TDD – E-DCH Modification:]

[3.84Mcps TDD – If the RADIO LINK RECONFIGURATION REQUEST message includes the *E-DCH TDD Information* IE, then:]

- [3.84Mcps TDD If the *E-DCH TDD Information* IE includes the *E-DCH TDD Maximum Bitrate* IE for an E-DCH, the DRNS shall use this information for the related resource allocation operation, and when applicable, for E-DCH scheduling.]
- [3.84Mcps TDD If the *E-DCH TDD Information* IE includes the *E-DCH Processing Overload Level* IE, then if the DRNS could not decode the E-PUCH for the last consecutive number of TTIs, indicated in the *E-DCH Processing Overload Level* IE, because of a processing issue, the DRNS shall notify the SRNC by initiating the Radio Link Failure procedure.]
- [3.84Mcps TDD If the *E-DCH TDD Information* IE includes the *E-DCH Power Offset for Scheduling Info* IE, then the DRNS shall use this value as a power offset for the transmission of scheduling information without any MAC-d PDUs.]

[1.28Mcps TDD – E-DCH Modification:]

[1.28Mcps TDD – If the RADIO LINK RECONFIGURATION REQUEST message includes the *E-DCH TDD Information LCR* IE, then:]

- [1.28Mcps TDD If the *E-DCH TDD Information LCR* IE includes the *E-DCH Physical Layer Category LCR* IE or *Extended E-DCH Physical Layer Category LCR* IE for an E-DCH, the DRNS shall use this information for the related resource allocation operation, and when applicable, for E-DCH scheduling.]
- [1.28Mcps TDD If the *E-DCH TDD Information LCR* IE includes the *E-DCH Processing Overload Level* IE, then if the DRNS could not decode the E-PUCH for the last consecutive number of TTIs, indicated in the *E-DCH Processing Overload Level* IE, because of a processing issue, the DRNS shall notify the SRNC by initiating the Radio Link Failure procedure.]
- [1.28Mcps TDD If the *E-DCH TDD Information LCR* IE includes the *E-DCH Power Offset for Scheduling Info* IE, then the DRNS shall use this value as a power offset for the transmission of scheduling information without any MAC-d PDUs.]
- [1.28Mcps TDD If the *E-DCH TDD Information LCR* IE includes the *Maximum Number of Retransmission for Scheduling Info LCR* IE and the *E-DCH Retransmission timer for Scheduling Info LCR* IE, then the DRNS shall use these parameters for the transmission of scheduling information without any MAC-d PDUs.]

[7.68Mcps TDD – E-DCH Modification:]

[7.68Mcps TDD – If the RADIO LINK RECONFIGURATION REQUEST message includes the *E-DCH TDD Information 7.68Mcps* IE, then:]

- [7.68Mcps TDD If the *E-DCH TDD Information 7.68Mcps* IE includes the *E-DCH TDD Maximum Bitrate 7.68Mcps* IE for an E-DCH, the DRNS shall use this information for the related resource allocation operation, and when applicable, for E-DCH scheduling.]
- [7.68Mcps TDD If the *E-DCH TDD Information 7.68Mcps* IE includes the *E-DCH Processing Overload Level* IE, then if the DRNS could not decode the E-PUCH for the last consecutive number of TTIs, indicated in the *E-DCH Processing Overload Level* IE, because of a processing issue, the DRNS shall notify the SRNC by initiating the Radio Link Failure procedure.]
- [7.68Mcps TDD If the *E-DCH TDD Information 7.68Mcps* IE includes the *E-DCH Power Offset for Scheduling Info* IE, then the DRNS shall use this value as a power offset for the transmission of scheduling information without any MAC-d PDUs.]

[TDD- If the RADIO LINK RECONFIGURATION REQUEST message includes the $\emph{E-DCH TDD Information To Modify}$ IE, then:]

- [TDD- If the *E-DCH TDD Information To Modify* IE contains a *E-DCH MAC-d Flow Specific Information* IE which includes the *Allocation/Retention Priority* IE, the DRNS shall apply the new Allocation/Retention Priority to this E-DCH in the new configuration according to Annex A.]

- [TDD- If the *E-DCH TDD Information To Modify* IE contains a *TNL QoS* IE for an E-DCH MAC-d flow and if ALCAP is not used, the *TNL QoS* IE may be used by the DRNS to determine the transport bearer characteristics to apply in the uplink for the related MAC-d flow.]
- [TDD- If the *E-DCH TDD Information To Modify* IE includes the *Maximum Number of Retransmissions for E-DCH* IE for an E-DCH MAC-d flow then the DRNS shall use this information to report if the maximum number of retransmissions has been exceeded.]
- [1.28Mcps TDD If the *E-DCH TDD Information To Modify* IE includes the *E-DCH MAC-d Flow Retransmission Timer* IE for an E-DCH MAC-d flow then the DRNS shall use this information to set the retransmission timer.]
- [TDD– If the *TNL QoS* IE is included in the *E-DCH TDD Information to Modify* IE for an E-DCH MAC-d flow and if ALCAP is not used, the *TNL QoS* IE may be used by the DRNS to determine the transport bearer characteristics to apply in the uplink for the related MAC-d flow.]
- [TDD- If the *E-DCH TDD Information To Modify* IE includes the *E-DCH HARQ Power Offset TDD* IE for an E-DCH MAC-d flow the DRNS shall use this new power offset value.]
- [TDD- If the *E-DCH TDD Information To Modify* IE includes the *E-DCH MAC-d Flow Multiplexing List* IE for an E-DCH MAC-d flow the DRNS shall use this information for the related resource allocation operation.]
- [TDD- If the *E-DCH TDD Information To Modify* IE contains the *E-DCH Grant Type* IE, the DRNS shall treat the E-DCH MAC-d flow as Scheduled or Non-scheduled accordingly.]
- [TDD- If the *E-DCH TDD Information To Modify* IE includes the *E-DCH Logical Channel To Add* or *E-DCH Logical Channel To Delete* IEs, the DRNS shall use this information to add/delete the indicated logical channels. When a logical channel is deleted, all its associated configuration data shall also removed.]
- [TDD- If the *E-DCH TDD Information To Modify* IE includes the *E-DCH Logical Channel To Modify* IE, the DRNS shall use this information to modify the indicated logical channels:]
 - [TDD If the *E-DCH Logical Channel To Modify* IE includes *Scheduling Priority Indicator* IE, the DRNS shall apply the values in the new configuration.]
 - [TDD If the *E-DCH Logical Channel To Modify* IE includes *Scheduling Information* IE, the DRNS shall apply the values in the new configuration.]
 - [TDD If the *E-DCH Logical Channel To Modify* IE includes *MAC-es Guaranteed Bit Rate* IE, the DRNS shall apply the values in the new configuration.]
 - [TDD If the *E-DCH Logical Channel To Modify* IE includes E-*DCH DDI Value* IE, the DRNS shall apply the values in the new configuration.]
 - [1.28Mcps TDD If the *E-DCH Logical Channel To Modify* IE includes *MAC-es Maximum Bit Rate LC*R IE, the DRNS shall use this information for the related resource allocation operation, and when applicable, for E-DCH scheduling.]
 - [TDD If the *E-DCH Logical Channel To Modify* IE includes the *Maximum MAC-d PDU Size Extended* IE, the DRNC shall apply the value in the new configuration.]
- [TDD– If the *E-DCH TDD Information To Modify* IE includes the *MAC-e Reset Indicator* IE, then the DRNS shall use this value to determine whether MAC-e (or MAC-i) Reset is performed in the UE for sending the HARQ Failure Indication.]

General:

If the requested modifications are allowed by the DRNS, and if the DRNS has successfully allocated the required resources and changed to the new configuration, the DRNC shall respond to the SRNC with the RADIO LINK RECONFIGURATION RESPONSE message.

If the RADIO LINK RECONFIGURATION REQUEST message includes the *RL Specific DCH Information* IE, *HS-DSCH Information* IE, *HS-DSCH Information* To *Modify Unsynchronised* IE, *HS-DSCH MAC-d Flows To Add* IE, [FDD – *RL Specific E-DCH Information* IE] [TDD – *E-DCH MAC-d Flows to Add* IE], the DRNC may use the transport layer address and the binding identifier received from the SRNC when establishing a transport bearer for any Transport Channel [FDD – for which the *Transport Bearer Not Requested Indicator* IE is not included], HS-DSCH

MAC-d flow being added or E-DCH MAC-d flow [FDD – for which the *Transport Bearer Not Requested Indicator* IE is not included] being added, or any Transport Channel [FDD – for which the *Transport Bearer Not Requested Indicator* IE was not included] or HS-DSCH MAC-d flow being modified for which a new transport bearer was requested with the *Transport Bearer Request Indicator* IE.

The DRNC shall include the *Transport Layer Address* IE and the *Binding ID* IE in the RADIO LINK RECONFIGURATION RESPONSE message for any Transport Channel [FDD – for which the *Transport Bearer Not Requested Indicator* IE is not included], HS-DSCH MAC-d flow being added or E-DCH MAC-d flow [FDD – for which the *Transport Bearer Not Requested Indicator* IE is not included] being added, or any Transport Channel [FDD – for which the *Transport Bearer Not Requested Indicator* IE was not included], HS-DSCH MAC-d flow or E-DCH MAC-d flow [FDD – for which the *Transport Bearer Not Requested Indicator* IE was not included] being modified for which a new transport bearer was requested with the *Transport Bearer Request Indicator* IE. The detailed frame protocol handling during transport bearer replacement is described in [4], subclause 5.10.1, and in [32], subclause 5.3.2.

- [FDD If the RADIO LINK RECONFIGURATION REQUEST message includes the *Transport Bearer Not Requested Indicator* IE set to "Transport Bearer Shall not be Established" for a DCH or an E-DCH MAC-d flow being added, then the DRNC shall not establish a transport bearer for the concerned DCH or E-DCH MAC-d flow and shall include the *Transport Bearer Not Setup Indicator* IE for the corresponding DCH or E-DCH MAC-d flow in the RADIO LINK RECONFIGURATION RESPONSE message.]
- [FDD If the RADIO LINK RECONFIGURATION REQUEST message includes the *Transport Bearer Not Requested Indicator* IE set to "Transport Bearer may not be Established" for a DCH or an E-DCH MAC-d flow being added and:]
 - [FDD if the DRNC establishes a transport bearer for the concerned DCH or E-DCH MAC-d flow, the DRNC shall include in the RADIO LINK RECONFIGURATION RESPONSE message the *Binding ID* IE and *Transport Layer Address* IE for establishment of a transport bearer for the DCH or E-DCH MAC-d flow being established.]
 - [FDD if the DRNC does not establish a transport bearer for the concerned DCH or E-DCH MAC-d flow, the DRNC shall include the *Transport Bearer Not Setup Indicator* IE for the corresponding DCH or E-DCH MAC-d flow in the RADIO LINK RECONFIGURATION RESPONSE message.]

In the case of a set of co-ordinated DCHs requiring a new transport bearer on the Iur interface, the DRNC shall include the *Transport Layer Address* IE and the *Binding ID* IE in the *DCH Information Response* IE only for one of the DCHs [FDD – for which the *Transport Bearer Not Requested Indicator* IE is not included] in the set of co-ordinated DCHs.

In the case of a Radio Link being combined with another Radio Link within the DRNS, the DRNC shall include the *Transport Layer Address* IE and the *Binding ID* IE [FDD for the concerned DCH for which the *Transport Bearer Not Requested Indicator* IE is not included]in the *DCH Information Response* IE in the RADIO LINK RECONFIGURATION RESPONSE message for only one of the combined Radio Links.

[FDD – In the case of an E-DCH RL being combined with another E-DCH RL within the DRNS, the *E-DCH FDD Information Response* IE shall be included only for one of the combined E-DCH RLs.]

[FDD – If the RADIO LINK RECONFIGURATION REQUEST message includes the *Additional E-DCH Cell Information RL Reconf Req* IE, then:]

- [FDD if the *Multicell E-DCH Transport Bearer Mode* IE for an Additional E-DCH to be Setup is set to "Separate Iur Transport Bearer Mode" the DRNS shall use this mode in the new configuration and apply separate transport bearers for the MAC-d flows.]
- [FDD if the *Multicell E-DCH Transport Bearer Mode* IE for an Additional E-DCH to be Setup is set to "UL Flow Multiplexing Mode" the DRNS shall use this mode in the new configuration and multiplex MAC-d flows on the transport bearers.]
- [FDD if Separate Iur Transport Bearer Mode is used in the new configuration, then:]
 - [FDD the DRNS shall follow the rules defined in this procedure for single carrier mode of operation for establishment of the transport bearer for a MAC-d flow, use the *Transport Bearer Not Requested Indicator* IE in the *RL Specific E-DCH Information* IE in the *RL Information* IE and/or the *Transport Bearer Request Indicator* IE in the *E-DCH FDD Information To Modify* IE received for the corresponding Radio Link(s) of the Primary Uplink Frequency to determine the transport bearer configuration in the new configuration for the radio links of the Secondary Uplink Frequency.]

- [FDD – If the *Transport Layer Address* IE and *Binding ID* IE is included for an E-DCH MAC-d flow in the *Additional E-DCH MAC-d Flows Specific Information* IE in the *Additional E-DCH RL Specific Information To Setup* IE in the *Additional E-DCH FDD Setup Information* IE in the *Additional E-DCH Cell Information Setup* IE or in the *Additional E-DCH RL Specific Information To Add* IE and/or the *Additional E-DCH RL Specific Information To Modify* IE in the *Additional E-DCH Configuration Change Information* IE in the *Additional E-DCH Cell Information Configuration Change* IE, then the DRNS may use the transport layer address and the binding identifier received from the SRNC when establishing a transport bearer for the concerned E-DCH MAC-d flow. If the DRNS establishes a transport bearer for the concerned E-DCH MAC-d flow the DRNS shall, for establishment of the transport bearer, include in the RADIO LINK RECONFIGURATION RESPONSE message in the *Additional E-DCH Cell Information Response RLReconf* IE the *Binding ID* IE and *Transport Layer Address* IE in the *Additional E-DCH MAC-d Flow Specific Information Response* IE for new E-DCH radio links on the Secondary UL frequency and/or include the *Binding ID* IE and *Transport Layer Address* IE in the *Additional E-DCH MAC-d Flow Specific Information Response* IE for radio links on the Secondary UL frequency that has been modified.]

Any allowed rate for the uplink of a modified DCH provided for the old configuration will not be valid for the new configuration. If the DRNS needs to limit the user rate in the uplink of a DCH due to congestion caused by the UL UTRAN Dynamic Resources (see subclause 9.2.1.79) in the new configuration for a Radio Link, the DRNC shall include in the RADIO LINK RECONFIGURATION RESPONSE message the *Allowed UL Rate* IE in the *DCH Information Response* IE for this Radio Link.

Any allowed rate for the downlink of a modified DCH provided for the old configuration will not be valid for the new configuration. If the DRNS needs to limit the user rate in the downlink of a DCH due to congestion caused by the DL UTRAN Dynamic Resources (see subclause 9.2.1.79) in the new configuration for a Radio Link, the DRNC shall include in the RADIO LINK RECONFIGURATION RESPONSE message the *Allowed DL Rate* IE in the *DCH Information Response* IE for this Radio Link.

The DRNS decides the maximum and minimum SIR for the uplink of the Radio Link(s), and the DRNC shall include in the RADIO LINK RECONFIGURATION RESPONSE message the *Maximum Uplink SIR* IE and *Minimum Uplink SIR* IE for each Radio Link when these values are changed.

[FDD – If the DL TX power upper or lower limit has been re-configured, the DRNC shall include the new value(s) in the *Maximum DL TX Power* IE and *Minimum DL TX Power* IE in the RADIO LINK RECONFIGURATION RESPONSE message. The DRNS shall not transmit with a higher power than indicated by the *Maximum DL TX Power* IE or lower than indicated by the *Minimum DL TX Power* IE on any DL DPCH or on the F-DPCH of the RL except, if the UE Context is configured to use DPCH in the downlink, during compressed mode, when the δP_{curr} , as described in ref.[10] subclause 5.2.1.3, shall be added to the maximum DL power for the associated compressed frame.]

[3.84 Mcps TDD and 7.68 Mcps TDD – If the DL TX power upper or lower limit has been re-configured, the DRNC shall include the new value(s) in the *Maximum DL TX Power* IE and *Minimum DL TX Power* IE in the RADIO LINK RECONFIGURATION RESPONSE message. If the maximum or minimum power needs to be different for particular DCH type CCTrCHs, the DRNC shall include the new value(s) for that CCTrCH in the *CCTrCH Maximum DL TX Power* IE and *CCTrCH Minimum DL TX Power*. The DRNS shall not transmit with a higher power than indicated by the appropriate *Maximum DL TX Power* IE/CCTrCH Maximum DL TX Power IE or lower than indicated by the appropriate *Minimum DL TX Power* IE/CCTrCH Minimum DL TX Power IE on any DL DPCH within each CCTrCH of the RL.]

[1.28 Mcps TDD – If the DL TX power upper or lower limit has been re-configured, the DRNC shall include the new value(s) in the *Maximum DL TX Power* IE and *Minimum DL TX Power* IE in the RADIO LINK RECONFIGURATION RESPONSE message. If the maximum or minimum power needs to be different for particular timeslots within a DCH type CCTrCH, the DRNC shall include the new value(s) for that timeslot in the *Maximum DL TX Power* IE and *Minimum DL TX Power* within the *DL Timeslot Information LCR* IE. The DRNS shall not transmit with a higher power than indicated by the appropriate *Maximum DL TX Power* IE or lower than indicated by the appropriate *Minimum DL TX Power* IE on any DL DPCH within each timeslot of the RL.]

8.3.7.3 Unsuccessful Operation




Figure 15: Unsynchronised Radio Link Reconfiguration procedure, Unsuccessful Operation

If the DRNS cannot allocate the necessary resources for all the new DCHs in a set of co-ordinated DCHs requested to be added, it shall reject the Unsynchronised Radio Link Reconfiguration procedure as having failed.

If the requested Unsynchronised Radio Link Reconfiguration procedure fails for one or more Radio Link(s), the DRNC shall send the RADIO LINK RECONFIGURATION FAILURE message to the SRNC, indicating the reason for failure.

[FDD – If the MIMO Activation Indicator IE is included and the Power Offset For S-CPICH for MIMO Request Indicator IE is not included in the HS-DSCH FDD Information IE in the HS-DSCH Serving Cell Change Information IE in the RADIO LINK RECONFIGURATION REQUEST message or MIMO is activated and the power offset for S-CPICH for MIMO Request indicator has not been configured in the UE Context but MIMO pilot configuration with Primary and Secondary CPICH is set up with a non-zero power offset on the cell where the Serving HS-DSCH Radio Link is established, the setup of the serving HS-DSCH Radio Link, and/or activation of MIMO, shall be reported as failed and the DRNC shall include in the RADIO LINK RECONFIGURATION FAILURE message the Cause IE.]

Typical cause values are:

Radio Network Layer Causes:

UL Scrambling Code Already in Use;

DL Radio Resources not Available;

UL Radio Resources not Available;

Requested Configuration not Supported;

CM not Supported;

E-DCH not supported;

[FDD – Continuous Packet Connectivity DTX-DRX operation not Supported;]

[FDD – Continuous Packet Connectivity HS-SCCH less operation not Supported;]

[FDD – MIMO not supported;]

[FDD – E-DCH TTI2ms not supported;]

[FDD – Continuous Packet Connectivity DTX-DRX operation not available;]

[FDD – Continuous Packet Connectivity UE DTX Cycle not available;]

[FDD – MIMO not available;]

[FDD – SixteenQAM UL not Supported;]

HS-DSCH MAC-d PDU Size Format not supported;

E-DCH MAC-d PDU Size Format not available;

[FDD – E-DPCCH Power Boosting not supported;]

[FDD – SixtyfourQAM DL and MIMO Combined not available;]

[FDD – Multi Cell operation not available;]

 $[FDD-Multi\ Cell\ operation\ not\ supported;]$

[FDD – SixtyfourQAM DL and MIMO Combined not supported;]

[1.28Mcps TDD – MIMO not available;]

[1.28Mcps TDD- SixteenQAM UL not Supported;]

[1.28Mcps TDD – SixtyfourQAM DL and MIMO Combined not available;]

[FDD – Single Stream MIMO not supported;]

[FDD – Single Stream MIMO not available;]

[FDD – Multi Cell operation with MIMO not available;]

[FDD – Multi Cell operation with MIMO not supported;]

[FDD – Multi Cell E-DCH Operation not supported;]

[FDD – Multi Cell E-DCH Operation not available;]

[FDD – Multi Cell operation with Single Stream MIMO not available;]

[FDD – Multi Cell operation with Single Stream MIMO not supported.]

Miscellaneous Causes:

Control Processing Overload; Not enough User Plane Processing Resources.

8.3.7.4 Abnormal Conditions

If only a subset of all the DCHs belonging to a set of co-ordinated DCHs is requested to be deleted, the DRNS shall reject the Unsynchronised Radio Link Reconfiguration procedure as having failed, and the DRNC shall send the RADIO LINK RECONFIGURATION FAILURE message to the SRNC.

If more than one DCH of a set of co-ordinated DCHs has the *QE-Selector* IE set to "selected" [TDD – or no DCH of a set of co-ordinated DCHs has the *QE-Selector* IE set to "selected"], the DRNS shall reject the Unsynchronised Radio Link Reconfiguration procedure, and the DRNC shall respond with a RADIO LINK RECONFIGURATION FAILURE message.

If the RADIO LINK RECONFIGURATION REQUEST message includes a *DCHs To Modify* IE or *DCHs To Add* IE with multiple *DCH Specific Info* IEs, and if the DCHs in the *DCHs To Modify* IE or *DCHs To Add* IE do not have the same *Transmission Time Interval* IE in the *Semi-static Transport Format Information* IE, then the DRNC shall reject the procedure using the RADIO LINK RECONFIGURATION FAILURE message.

[FDD – If the RADIO LINK RECONFIGURATION REQUEST message includes the *DL Reference Power Information* IE, but the power balancing is not active in the indicated RL(s), the DRNS shall reject the Unsynchronised Radio Link Reconfiguration procedure as having failed and the DRNC shall respond the RADIO LINK RECONFIGURATION FAILURE message with the cause value "Power Balancing status not compatible".]

[FDD – If the power balancing is active with the Power Balancing Adjustment Type of the UE Context set to "Common" in the existing RL(s) but the *DL Reference Power Information* IE includes the *Individual DL Reference Power Information* IE, the DRNS shall reject the Unsynchronised Radio Link Reconfiguration procedure as having failed and the DRNC shall respond with the RADIO LINK RECONFIGURATION FAILURE message with the cause value "Power Balancing status not compatible".]

[FDD – If the power balancing is active with the Power Balancing Adjustment Type of the UE Context set to "Individual" in the existing RL(s) but the *DL Reference Power Information* IE includes the *Common DL Reference Power* IE, the DRNS shall reject the Unsynchronised Radio Link Reconfiguration procedure as having failed and the DRNC shall respond with the RADIO LINK RECONFIGURATION FAILURE message with the cause value "Power Balancing status not compatible".]

If the RADIO LINK RECONFIGURATION REQUEST message contains the *Transport Layer Address* IE or the *Binding ID* IE when establishing a transport bearer for any Transport Channel or HS-DSCH MAC-d flow being added, or any Transport Channel or HS-DSCH MAC-d flow being modified for which a new transport bearer was requested with the *Transport Bearer Request Indicator* IE., and not both are present for a transport bearer intended to be established, the DRNC shall reject the Unsynchronised Radio Link Reconfiguration procedure, and the DRNC shall respond with a RADIO LINK RECONFIGURATION FAILURE message.

If the RADIO LINK RECONFIGURATION REQUEST message contains any of the *HS-DSCH Information To Modify* IE, *HS-DSCH MAC-d Flows To Add* IE or *HS-DSCH MAC-d Flows To Delete* IE in addition to the *HS-DSCH Information* IE, the DRNC shall reject the procedure using the RADIO LINK RECONFIGURATION FAILURE message.

If the RADIO LINK RECONFIGURATION REQUEST message contains any of the *HS-DSCH Information To Modify* IE, *HS-DSCH MAC-d Flows To Add* IE, *HS-DSCH MAC-d Flows To Delete* IE or *HS-PDSCH RL ID* IE and the Serving HS-DSCH Radio Link is not in the DRNS, the DRNC shall reject the procedure using the RADIO LINK RECONFIGURATION FAILURE message.

If the RADIO LINK RECONFIGURATION REQUEST message includes the *HS-DSCH Information* IE and does not include the *HS-PDSCH RL-ID* IE, the DRNC shall reject the procedure using the RADIO LINK RECONFIGURATION FAILURE message.

If the RADIO LINK RECONFIGURATION REQUEST message includes the *HS-PDSCH RL-ID* IE indicating a Radio Link not existing in the UE Context, the DRNS shall reject the procedure using the RADIO LINK RECONFIGURATION FAILURE message.

If the RADIO LINK RECONFIGURATION REQUEST message contains any of the *HS-DSCH Information* IE, *HS-DSCH Information To Modify* IE, or *HS-DSCH MAC-d Flows To Add* IE and if in the new configuration the Priority Queues associated with the same *HS-DSCH MAC-d Flow ID* IE have the same *Scheduling Priority Indicator* IE value, the DRNC shall reject the procedure using the RADIO LINK RECONFIGURATION FAILURE message.

If, in the new configuration, the concerned UE Context is configured to use "Indexed MAC-d PDU Size" for an HS-DSCH but there exist a priority queue of the MAC-d flows of the HS-DSCH that is configured to use Maximum MAC-d PDU Size Extended, the DRNC shall reject the procedure using the RADIO LINK RECONFIGURATION FAILURE message.

If, in the new configuration, the concerned UE Context is configured to use "Flexible MAC-d PDU Size" for an HS-DSCH but there exist a priority queue of the MAC-d flows of the HS-DSCH that is configured to use MAC-d PDU Size Index, the DRNC shall reject the procedure using the RADIO LINK RECONFIGURATION FAILURE message.

If, in the new configuration, the UE Context is configured to use "Fixed MAC-d PDU Size" for an E-DCH and there exist a Logical Channel of the MAC-d flows of the E-DCH that is configured to use Maximum MAC-d PDU Size Extended, the DRNC shall reject the procedure using the RADIO LINK RECONFIGURATION FAILURE message.

If, in the new configuration, the concerned UE Context is configured to use "Flexible MAC-d PDU Size" for an E-DCH and there exist a Logical Channel of the MAC-d flows of the E-DCH that is configured to use MAC-d PDU Size List, the DRNC shall reject the procedure using the RADIO LINK RECONFIGURATION FAILURE message.

If the RADIO LINK RECONFIGURATION REQUEST message includes *HS-DSCH Information* IE and the HS-DSCH is already configured in the UE Context, the DRNC shall reject the procedure using the RADIO LINK RECONFIGURATION FAILURE message.

[FDD – If the *E-DCH FDD Information* IE is present in the RADIO LINK RECONFIGURATION REQUEST message, but the *E-DPCH Information* IE is not present or if any of the *Maximum Set of E-DPDCHs* IE, *Puncture Limit* IE, *E-TFCS Information* IE, *E-TTI* IE, *E-DPCCH Power Offset* IE, *E-RGCH 2-Index-Step Threshold* IE, *E-RGCH 3-Index-Step Threshold* IE, *HARQ Info for E-DCH* IE or *HS-DSCH Configured Indicator* IE are not present in the *E-DPCH Information* IE, then the DRNS shall reject the procedure using the RADIO LINK RECONFIGURATION FAILURE message.]

[FDD – If any of the *HS-DSCH Configured Indicator* IE, *Maximum Set of E-DPDCHs* IE, *Puncture Limit* IE or *E-TTI* IE are present in the *E-DPCH Information* IE and the *E-DCH FDD Information* IE is not present in the RADIO LINK RECONFIGURATION REQUEST message, then the DRNS shall reject the procedure using the RADIO LINK RECONFIGURATION FAILURE message.]

[FDD – If the RADIO LINK RECONFIGURATION REQUEST message includes the *E-DCH RL Indication* IE set to "E-DCH", but no *E-DCH FDD Information* IE, and the UE Context is not configured for E-DCH, then the DRNC shall reject the procedure using the RADIO LINK RECONFIGURATION FAILURE message.]

[FDD – If the RADIO LINK RECONFIGURATION REQUEST message includes the *E-DCH FDD Information* IE but no *E-DCH RL Indication* IE set to "E-DCH", then the DRNC shall reject the procedure using the RADIO LINK RECONFIGURATION FAILURE message.]

If the RADIO LINK RECONFIGURATION REQUEST message contains the *HS-PDSCH RL ID* IE and/or the *Serving E-DCH RL* IE and if both HS-DSCH and E-DCH are configured in the new configuration but the Serving HS-DSCH Radio Link and the Serving E-DCH Radio Link are not in the same cell then the DRNC shall reject the procedure using the RADIO LINK RECONFIGURATION FAILURE message.

[FDD – If the RADIO LINK RECONFIGURATION REQUEST message contains the *HS-PDSCH RL ID* IE and the *E-DPCH Information* IE which includes the *HS-DSCH Configured Indicator* IE set as "HS-DSCH not configured" then the DRNC shall reject the procedure using the RADIO LINK RECONFIGURATION FAILURE message.]

[FDD – If the RADIO LINK RECONFIGURATION REQUEST message contains any of the *E-DCH FDD Information To Modify* IE, *E-DCH MAC-d Flows To Add* IE or *E-DCH MAC-d Flows To Delete* IE in addition to the *E-DCH FDD Information* IE, the DRNC shall reject the procedure using the RADIO LINK RECONFIGURATION FAILURE message.]

[FDD – If the RADIO LINK RECONFIGURATION REQUEST message contains any of the *E-DCH FDD Information To Modify* IE, *E-DCH MAC-d Flows To Add* IE, *E-DCH MAC-d Flows To Delete* IE and the UE Context is not configured for E-DCH, the DRNC shall reject the procedure using the RADIO LINK RECONFIGURATION FAILURE message.]

[FDD – If the RADIO LINK RECONFIGURATION REQUEST message includes the *E-DCH FDD Information To Modify* IE deleting the last remaining E-DCH Logical Channel of an E-DCH MAC-d Flow, the DRNC shall reject the procedure using the RADIO LINK RECONFIGURATION FAILURE message.]

[FDD – If the RADIO LINK RECONFIGURATION REQUEST message includes *E-DCH FDD Information* IE and the E-DCH is already configured in the UE Context, the DRNC shall reject the procedure using the RADIO LINK RECONFIGURATION FAILURE message.]

[FDD – If the RADIO LINK RECONFIGURATION REQUEST message includes the *Continuous Packet Connectivity DTX-DRX Information To Modify* IE in addition to the *Continuous Packet Connectivity DTX-DRX Information* IE, then the DRNC shall reject the procedure using the RADIO LINK RECONFIGURATION FAILURE message.]

[FDD – If the RADIO LINK RECONFIGURATION REQUEST message includes the *Continuous Packet Connectivity HS-SCCH less Deactivate Indicator* IE in addition to the *Continuous Packet Connectivity HS-SCCH less Information* IE, the DRNC shall reject the procedure using the RADIO LINK RECONFIGURATION FAILURE message.]

[FDD – If the RADIO LINK RECONFIGURATION REQUEST message includes the *Continuous Packet Connectivity HS-SCCH less Deactivate Indicator* IE while the Continuous Packet Connectivity HS-SCCH less configuration isn't configured in the DRNC, the DRNC shall reject the procedure using the RADIO LINK RECONFIGURATION FAILURE message.]

[FDD – If the RADIO LINK RECONFIGURATION REQUEST message includes the *Continuous Packet Connectivity DTX-DRX Information To Modify* IE while the Continuous Packet Connectivity *DTX-DRX* configuration isn't configured in the DRNC, the DRNC shall reject the procedure using the RADIO LINK RECONFIGURATION FAILURE message.]

[FDD – If the RADIO LINK RECONFIGURATION REQUEST message includes the *DRX Information To Modify* IE in *Continuous Packet Connectivity DTX-DRX Information To Modify* IE while the Continuous Packet Connectivity DRX configuration is not configured in the DRNC, the DRNC shall reject the procedure using the RADIO LINK RECONFIGURATION FAILURE message.]

If the *DCHs to Modify* IE contains a *DCH Specific Info* IE which includes the *Unidirectional DCH Indicator* IE set to "Uplink DCH only" but no *Transport Format Set* IE for the uplink for this DCH and the DRNC had ignored the configuration of Transport Format Set for uplink, the DRNC shall reject the procedure using the RADIO LINK RECONFIGURATION FAILURE message.

If the *DCHs to Modify* IE contains a *DCH Specific Info* IE which includes the *Unidirectional DCH Indicator* IE set to "Downlink DCH only" but no *Transport Format Set* IE for the downlink for this DCH and the DRNC had ignored the configuration of Transport Format Set for downlink, the DRNC shall reject the procedure using the RADIO LINK RECONFIGURATION FAILURE message.

[FDD – If the RADIO LINK RECONFIGURATION REQUEST message contains the *Transport Bearer Not Requested Indicator* IE for a DCH or an E-DCH MAC-d flow but does not contain the corresponding *DCH ID* IE and the *Unidirectional DCH indicator* IE set to "Uplink DCH only" for the DCH in *DCH Information To Add* IE or does not contain the corresponding *E-DCH MAC-d Flow ID* IE in *E-DCH MAC-d Flows Information* IE, the DRNC shall reject the procedure using the RADIO LINK RECONFIGURATION FAILURE message.]

[FDD – If the concerned UE Context is configured to apply UL DPCCH Slot Format 0 or 2 and execute Continuous Packet Connectivity DTX-DRX operation, then the DRNC shall reject the procedure using the RADIO LINK RECONFIGURATION FAILURE message.]

[FDD – If the concerned UE Context is configured to apply MIMO, allowed to apply 64QAM, establish the secondary serving HS-DSCH Radio Link or apply Single Stream MIMO in the new configuration but is not configured to use flexible MAC-d PDU Size, then the DRNC shall reject the procedure using the RADIO LINK RECONFIGURATION FAILURE message.]

[FDD – If the RADIO LINK RECONFIGURATION REQUEST message contains the *Additional HS Cell Information RL Reconf Req* IE indicating a new secondary serving cell that is not in the same Node B as the serving HS-DSCH cell (or new serving in case of simultaneous serving HS-DSCH cell change), then the DRNC shall reject the procedure using the RADIO LINK RECONFIGURATION FAILURE message]

[FDD – If the RADIO LINK RECONFIGURATION REQUEST message includes the *Transport Bearer Not Requested Indicator* IE for a DCH in the *RL Specific DCH Information* IE but does not include the *DCH ID* IE for the DCH in the

DCHs to Add IE, the DRNC shall reject the procedure using the RADIO LINK RECONFIGURATION FAILURE message.]

[FDD – If the RADIO LINK RECONFIGURATION REQUEST message includes the *Transport Bearer Not Requested Indicator* IE for an E-DCH MAC-d flow in the *RL Specific E-DCH Information* IE but does not include the *E-DCH MAC-d flow ID* IE for the E-DCH MAC-d flow in the *E-DCH MAC-d flows Information* IE, the DRNC shall reject the procedure using the RADIO LINK RECONFIGURATION FAILURE message.]

[FDD – If the RADIO LINK RECONFIGURATION REQUEST message contains the *Continuous Packet Connectivity DTX-DRX Information* IE but the concerned UE Context is not previously configured to use F-DPCH, then the DRNC shall reject the procedure using the RADIO LINK RECONFIGURATION FAILURE message]

[FDD – If the concerned UE Context is configured to have the Serving E-DCH Radio Link but there is at least one E-DCH MAC-d flow which the transport bearer is not configured for the Serving E-DCH Radio Link in DRNS, the DRNC shall reject the procedure using the RADIO LINK RECONFIGURATION FAILURE message.]

[FDD – If the RADIO LINK RECONFIGURATION REQUEST message includes the *Transport Bearer Not Requested Indicator* IE for a DCH or an E-DCH MAC-d Flow for a specific RL and the specific RL is combined with existing RL which the transport bearer is established for the DCH or the E-DCH MAC-d Flow in the DRNS, the DRNC shall reject the procedure using the RADIO LINK RECONFIGURATION FAILURE message.]

If ALCAP is not used, if the concerned UE Context is configured to establish a DCH, an E-DCH MAC-d flow and/or an HS-DSCH MAC-d flow but the RADIO LINK RECONFIGURATION REQUEST message does not include the *Transport Layer Address* IE and the *Binding ID* IE for the DCH, the E-DCH MAC-d flow and/or HS-DSCH MAC-d flow, the DRNC shall reject the procedure using the RADIO LINK RECONFIGURATION FAILURE message.

If, in the new configuration, there exist a priority queue of the MAC-d flows of the HS-DSCH that is configured to use "Flexible RLC PDU Size" for an HS-DSCH but is not configured to use Maximum MAC-d PDU Size Extended, the DRNC shall reject the procedure using the RADIO LINK RECONFIGURATION FAILURE message.

If, in the new configuration, the concerned UE Context is configured to use MAC-d PDU Size Index for an HS-DSCH but there exist a priority queue of the MAC-d flows of the HS-DSCH that is configured to use "Flexible RLC PDU Size", the DRNC shall reject the procedure using the RADIO LINK RECONFIGURATION FAILURE message.

[FDD – If the RADIO LINK RECONFIGURATION REQUEST message contains a *MIMO Activation Indicator* IE and a *Single Stream MIMO Activation Indicator* IE in the *HS-DSCH FDD Information* IE or in the *HS-DSCH FDD Secondary Serving Information* IE in the *Additional HS Cell Information RL Reconf Req* IE, then the DRNC shall reject the procedure using the RADIO LINK RECONFIGURATION FAILURE message.]

[FDD – If the concerned UE Context is configured to apply MIMO and Single Stream MIMO for the HS-DSCH Radio Link or the Secondary Serving Radio link, the DRNC shall reject the procedure using the RADIO LINK RECONFIGURATION FAILURE message.]

[FDD – If the RADIO LINK RECONFIGURATION REQUEST message contains the *Additional E-DCH Cell Information RL Reconf Req* IE and if the *E-DPCH Information* IE is not present or the E-DPCH Information was not configured in the UE Context, then the DRNS shall reject the procedure using the RADIO LINK RECONFIGURATION FAILURE message.]

[FDD – If the RADIO LINK RECONFIGURATION REQUEST message contains the *Additional E-DCH Cell Information RL Reconf Req* IE and there exist a logical channel for which the *Maximum MAC-d PDU Size Extended* IE in the *E-DCH MAC-d Flows Information* IE in the *E-DCH FDD Information* IE is not present, the DRNS shall reject the procedure using the RADIO LINK RECONFIGURATION FAILURE message.]

[FDD – If the RADIO LINK RECONFIGURATION REQUEST message contains the *Additional E-DCH RL Specific Information To Setup* IE in the *Additional E-DCH FDD Setup Information* IE in the *Additional E-DCH Cell Information Setup* IE in the *Additional E-DCH Cell Information RL Reconf Req* IE and the *C-ID* IE is not included but the RL indicated by the *E-DCH Additional RL ID* IE is not configured in the current UE context as a Secondary Serving HS-DSCH radio link without any configured Additional E-DCH, the DRNS shall reject the procedure using the RADIO LINK RECONFIGURATION FAILURE message.]

8.3.8 Physical Channel Reconfiguration

8.3.8.1 General

The Physical Channel Reconfiguration procedure is used by the DRNS to request the SRNC to reconfigure one of the configured physical channels.

This procedure shall use the signalling bearer connection for the relevant UE Context.

The DRNS shall not initiate the Physical Channel Reconfiguration procedure if a Prepared Reconfiguration exists as defined in subclause 3.1, or if a Synchronised Radio Link Reconfiguration Preparation procedure, Unsynchronised Radio Link Reconfiguration procedure or Radio Link Deletion procedure is ongoing for the relevant UE context.

8.3.8.2 Successful Operation




Figure 16: Physical Channel Reconfiguration procedure, Successful Operation

When the DRNC detects the need to modify one of its physical channels, it shall send a PHYSICAL CHANNEL RECONFIGURATION REQUEST to the SRNC.

The PHYSICAL CHANNEL RECONFIGURATION REQUEST message contains the new value(s) of the physical channel parameter(s) of the radio link for which the DRNC is requesting the reconfiguration.

[FDD – If compressed mode is prepared or active and at least one of the downlink compressed mode methods is "SF/2", the DRNC shall include the *Transmission Gap Pattern Sequence Scrambling Code Information* IE in the *DL Code Information* IE in the PHYSICAL CHANNEL RECONFIGURATION REQUEST message indicating for each DL Channelisation Code whether the alternative scrambling code will be used or not if the downlink compressed mode methods "SF/2" is activated.]

[TDD – The SRNC shall apply the new values for any of [3.84Mcps TDD – *UL Code Information* IE, *Midamble Shift And Burst Type* IE,] [1.28Mcps TDD – *UL Code Information LCR* IE, *Midamble Shift LCR* IE,] [7.68 Mcps TDD – *UL Code Information 7.68 Mcps* IE, *Midamble Shift And Burst Type 7.68 Mcps* IE,] *TDD DPCH Offset* IE, *Repetition Period* IE, *Repetition Length* IE, or *TFCI presence* IE included in the *UL DPCH Information* IE within the PHYSICAL CHANNEL RECONFIGURATION REQUEST message, otherwise the previous values specified for this DPCH shall still apply.]

[TDD – The SRNC shall apply the new values for any of [3.84Mcps TDD – *DL Code Information* IE, *Midamble Shift And Burst Type* IE,] [1.28Mcps TDD – *DL Code Information LCR* IE, *Midamble Shift LCR* IE,] [7.68 Mcps TDD – *DL Code Information 7.68 Mcps* IE, *Midamble Shift And Burst Type 7.68 Mcps* IE,] *TDD DPCH Offset* IE *Repetition Period* IE, *Repetition Length* IE, or *TFCI presence* IE included in the *DL DPCH Information* IE within the PHYSICAL CHANNEL RECONFIGURATION REQUEST message, otherwise the previous values specified for this DPCH shall still apply.]

[3.84 Mcps TDD – If the PHYSICAL CHANNEL RECONFIGURATION REQUEST includes *HS-PDSCH Timeslot Specific Information* IE the SRNC shall apply the values of the *Midamble Shift And Burst Type* IE for each HS-PDSCH timeslot.]

[1.28 Mcps TDD – If the PHYSICAL CHANNEL RECONFIGURATION REQUEST includes *HS-PDSCH Timeslot Specific Information LCR* IE the SRNC shall apply the values of the *Midamble Shift LCR* IE for each HS-PDSCH timeslot.]

[1.28 Mcps TDD – if the PHYSICAL CHANNEL RECONFIGURATION REQUEST includes the *PLCCH Information* IE the SRNC shall modify, delete or grant a new PLCCH assignment to the indicated timeslot of the indicated UL DCH-type CCTrCH according to its content.]

[7.68 Mcps TDD – If the PHYSICAL CHANNEL RECONFIGURATION REQUEST includes *HS-PDSCH Timeslot Specific Information 7.68 Mcps* IE the SRNC shall apply the values of the *Midamble Shift And Burst Type 7.68 Mcps* IE for each HS-PDSCH timeslot.]

[FDD – If the PHYSICAL CHANNEL RECONFIGURATION REQUEST includes *F-DPCH Slot Format* IE the SRNC shall apply the values of the *F-DPCH Slot Formats* IE for F-DPCH Slot Format operation.]

Upon receipt of the PHYSICAL CHANNEL RECONFIGURATION REQUEST, the SRNC shall decide an appropriate execution time for the change. The SRNC shall respond with a PHYSICAL CHANNEL RECONFIGURATION COMMAND message to the DRNC that includes the *CFN* IE indicating the execution time.

At the CFN, the DRNS shall switch to the new configuration that has been requested, and release the resources related to the old physical channel configuration.

8.3.8.3 Unsuccessful Operation




Figure 17: Physical Channel Reconfiguration procedure, Unsuccessful Operation

If the SRNC cannot accept the reconfiguration request it shall send the PHYSICAL CHANNEL RECONFIGURATION FAILURE message to the DRNC, including the reason for the failure in the *Cause* IE.

Typical cause values are:

Radio Network Layer Causes:

Reconfiguration not Allowed.

8.3.8.4 Abnormal Conditions

While waiting for the PHYSICAL CHANNEL RECONFIGURATION COMMAND message, if the DRNC receives any of the RADIO LINK RECONFIGURATION PREPARE, RADIO LINK RECONFIGURATION REQUEST, or RADIO LINK DELETION REQUEST messages, the DRNC shall abort the Physical Channel Reconfiguration procedure. These messages thus override the DRNC request for physical channel reconfiguration.

When the SRNC receives a PHYSICAL CHANNEL RECONFIGURATION REQUEST message while a Synchronised Radio Link Reconfiguration procedure, Unsynchronised Radio Link Reconfiguration procedure or Radio Link Deletion procedure is ongoing, the SRNC shall ignore the request message and assume that receipt of any of the messages RADIO LINK RECONFIGURATION PREPARE, RADIO LINK RECONFIGURATION REQUEST or RADIO LINK DELETION REQUEST by the DRNC has terminated the Physical Channel Reconfiguration procedure. In this case the SRNC shall not send a PHYSICAL CHANNEL RECONFIGURATION FAILURE message to the DRNC.

8.3.9 Radio Link Failure

8.3.9.1 General

This procedure is started by the DRNS when one or more Radio Links [FDD – or Radio Link Sets][TDD – or CCTrCHs within a Radio Link] are no longer available.

This procedure shall use the signalling bearer connection for the relevant UE Context.

The DRNS may initiate the Radio Link Failure procedure at any time after establishing a Radio Link.

8.3.9.2 Successful Operation




Figure 18: Radio Link Failure procedure, Successful Operation

When the DRNC detects that one or more Radio Link(s) [FDD – or Radio Link Set(s)] [TDD – or CCTrCHs within a Radio Link] are no longer available, it shall send the RADIO LINK FAILURE INDICATION message to the SRNC. The message indicates the failed Radio Link(s) [FDD – or Radio Link Set(s)] [TDD – or CCTrCHs] with the most appropriate cause values defined in the *Cause* IE. If the failure concerns one or more individual Radio Links the DRNC shall include the affected Radio Link(s) using the *RL Information* IE. [FDD – If the failure concerns one or more Radio Link Set(s) the DRNC shall include the affected Radio Link Set(s) using the *RL Set Information* IE.] [TDD – If the failure concerns only the failure of one or more CCTrCHs within in a radio link the DRNC shall include the affected CCTrCHs using the *CCTrCH ID* IE.]

When the RL Failure procedure is used to notify loss of UL synchronisation of a [FDD – Radio Link Set] [TDD – Radio Link or CCTrCHs within a Radio Link] on the Uu interface, the RADIO LINK FAILURE INDICATION message shall be sent with the *Cause* IE set to "Synchronisation Failure" when indicated by the UL synchronisation detection algorithm defined in ref. [10] subclause 4.3 and [22] subclause 4.4.2.

[FDD – When the Radio Link Failure procedure is used to indicate permanent failure in one or more Radio Link(s)/Radio Link Set(s) due to the occurrence of an UL or DL frame with more than one transmission gap caused by one or more compressed mode pattern sequences, the DL transmission shall be stopped and the RADIO LINK FAILURE INDICATION message shall be sent with the *Cause Value* IE set to "Invalid CM Settings". After sending the RADIO LINK FAILURE INDICATION message to notify the permanent failure, the DRNS shall not remove the Radio Link(s)/Radio Link Set(s) from the UE Context, or remove the UE Context itself.]

[FDD – When the Radio Link Failure Procedure is used to indicate E-DCH non serving cell processing issue, the RADIO LINK FAILURE INDICATION shall be sent, with the *Cause* IE set to "Not enough user plane processing resources".]

In the other cases the Radio Link Failure procedure is used to indicate that one or more Radio Link(s) [FDD – or Radio Link Set(s)] are permanently unavailable and cannot be restored. After sending the RADIO LINK FAILURE INDICATION message to notify the permanent failure, the DRNS shall not remove the Radio Link from the UE Context, or remove the UE Context itself. When applicable, the allocation retention priorities associated with the transport channels shall be used by the DRNS to prioritise which Radio Links to indicate as unavailable to the SRNC.

Typical cause values are:

Radio Network Layer Causes:

Synchronisation Failure; Invalid CM Settings.

Transport Layer Causes:

Transport Resources Unavailable.

Miscellaneous Causes:

Control Processing Overload; HW Failure; O&M Intervention; Not enough user plane processing resources.

8.3.9.3 Abnormal Conditions

_

8.3.10 Radio Link Restoration

8.3.10.1 General

This procedure is used to notify establishment and re-establishment of UL synchronisation of one or more [FDD – RL Set(s)] [TDD – Radio Links or CCTrCH(s) in a Radio Link] on the Uu interface.

This procedure shall use the signalling bearer connection for the relevant UE Context.

The DRNC may initiate the Radio Link Restoration procedure at any time after establishing a Radio Link.

8.3.10.2 Successful Operation



Figure 19: Radio Link Restoration procedure, Successful Operation

The DRNC shall send the RADIO LINK RESTORE INDICATION message to the SRNC when and as specified by the UL Uu synchronisation detection algorithm defined in ref. [10] subclause 4.3 and [22] subclause 4.4.2 [FDD -, or when the *Fast Reconfiguration Mode* IE has been included in the RADIO LINK RECONFIGURATION COMMIT message and the DRNS has detected that the UE has changed to the new configuration. The algorithm in ref. [10] shall use the minimum value of the parameters N_INSYNC_IND that are configured in the cells supporting the radio links of the RL Set.]

[TDD – If the re-established UL Uu synchronisation concerns one or more individual Radio Links the DRNC shall include in the RADIO LINK RESTORE INDICATION message the *RL Information* IE to indicate the affected Radio Link(s). If the re-established synchronisation concerns one or more individual CCTrCHs within a radio link the DRNS shall include in the RADIO LINK RESTORE INDICATION message the *RL Information* IE to indicate the affected CCTrCHs.] [FDD – If the re-established UL Uu synchronisation concerns one or more Radio Link Sets the DRNC shall include in the RADIO LINK RESTORE INDICATION message the *RL Set Information* IE to indicate the affected Radio Link Set(s).]

[FDD – The DRNC shall send the RADIO LINK RESTORE INDICATION message when the E-DCH processing issue condition has ceased.]

8.3.10.3 Abnormal Conditions

-

8.3.11 Dedicated Measurement Initiation

8.3.11.1 General

This procedure is used by an SRNS to request the initiation of dedicated measurements in a DRNS.

This procedure shall use the signalling bearer connection for the relevant UE Context.

The Dedicated Measurement Initiation procedure shall not be initiated if a Prepared Reconfiguration exists, as defined in subclause 3.1.

8.3.11.2 Successful Operation




Figure 20: Dedicated Measurement Initiation procedure, Successful Operation

The procedure is initiated with a DEDICATED MEASUREMENT INITIATION REQUEST message sent from the SRNC to the DRNC.

Upon receipt, the DRNC shall initiate the requested dedicated measurement according to the parameters given in the DEDICATED MEASUREMENT INITIATION REQUEST message.

If the Dedicated Measurement Object Type is indicated as being "RL" in the DEDICATED MEASUREMENT INITIATION REQUEST message, measurement results shall be reported for all the indicated Radio Links.

[FDD – If the Dedicated Measurement Object Type is indicated as being "RLS" in the DEDICATED MEASUREMENT INITIATION REQUEST message, measurement results shall be reported for all the indicated Radio Link Sets.]

[FDD – If the Dedicated Measurement Object Type is indicated as being "ALL RL" in the DEDICATED MEASUREMENT INITIATION REQUEST message, measurement results shall be reported for all current and future Radio Links within the UE Context.]

[TDD – If the Dedicated Measurement Object Type is indicated as being "ALL RL" in the DEDICATED MEASUREMENT INITIATION REQUEST message, measurement results shall be reported for one existing DPCH per CCTrCH in each used time slot of current and future Radio Links within the UE Context, provided the measurement type is applicable to the respective DPCH.]

[FDD – If the Dedicated Measurement Object Type is indicated as being "ALL RLS" in the DEDICATED MEASUREMENT INITIATION REQUEST message, measurement results shall be reported for all the existing and future Radio Link Sets within the UE Context.]

[TDD – If the *DPCH ID* IE or *DPCH ID* 7.68*Mcps* IE is provided within the RL Information, the measurement request shall apply for the requested physical channel individually. If no *DPCH ID* IE, *DPCH ID* 7.68*Mcps* IE or *HS-SICH ID* IE is provided within the RL Information the measurement request shall apply for one existing DPCH per CCTrCH in each used time slot of the Radio Link, provided the measurement type is applicable to this DPCH.]

[TDD – If the *HS-SICH Information* IE is provided within the RL Information, the measurement request shall apply for the requested physical channel individually.]

[TDD – If the *Dedicated Measurement Type* IE is set to "HS-SICH reception quality", the DRNS shall initiate measurements of the failed, missed and total HS-SICH transmissions on all of the HS-SICH assigned to this UE Context. If either the failed or missed HS-SICH transmission satisfies the requested report characteristics, the DRNS shall report the result of both failed and missed transmission measurements along with the total number of transmissions.]

Report characteristics

The *Report Characteristics* IE indicates how the reporting of the dedicated measurement shall be performed. See also Annex B.

If the *Report Characteristics* IE is set to "On Demand" and if the *CFN* IE is not provided, the DRNS shall report the measurement result immediately in the DEDICATED MEASUREMENT INITIATION RESPONSE message. If the *CFN* IE is provided, it indicates the frame for which the measurement value shall be provided. The provided measurement value shall be the one reported by the layer 3 filter, referred to as point C in the measurement model [26].

If the *Report Characteristics* IE is set to "Periodic" and if the *CFN* IE is not provided, the DRNS shall immediately and periodically initiate the Dedicated Measurement Reporting procedure for this measurement, with a frequency as specified by the *Report Periodicity* IE. If the *CFN* IE is provided, the DRNS shall initiate a Dedicated Measurement Reporting procedure for this measurement at the CFN indicated in the *CFN* IE, and shall repeat this initiation periodically thereafter with a frequency as specified by the *Report Periodicity* IE. The provided measurement value shall be the one reported by the layer 3 filter, referred to as point C in the measurement model [26].

If the *Report Characteristics* IE is set to "Event A", the DRNS shall initiate the Dedicated Measurement Reporting procedure when the measured entity rises above the requested threshold, as specified by the *Measurement Threshold* IE, and then stays above the threshold for the requested hysteresis time, as specified by the *Measurement Hysteresis Time* IE. If the *Measurement Hysteresis Time* IE is not included, the DRNC shall use the value zero for the hysteresis time.

If the *Report Characteristics* IE is set to "Event B", the DRNS shall initiate the Dedicated Measurement Reporting procedure when the measured entity falls below the requested threshold, as specified by the *Measurement Threshold* IE, and then stays below the threshold for the requested hysteresis time, as specified by the *Measurement Hysteresis Time* IE. If the *Measurement Hysteresis Time* IE is not included, the DRNC shall use the value zero for the hysteresis time.

If the *Report Characteristics* IE is set to "Event C", the DRNS shall initiate the Dedicated Measurement Reporting procedure when the measured entity rises more than the requested threshold specified by the *Measurement Increase/Decrease Threshold* IE, and only when this rise occurs within the requested rising time specified by the *Measurement Change Time* IE. After reporting this type of event, DRNS shall not initiate the next C event reporting for the same measurement during the subsequent time specified by the *Measurement Change Time* IE.

If the *Report Characteristics* IE is set to "Event D", the DRNS shall initiate the Dedicated Measurement Reporting procedure when the measured entity falls more than the requested threshold specified by the *Measurement Increase/Decrease Threshold* IE, and only when this falls occurs within the requested falling time specified by the *Measurement Change Time* IE. After reporting this type of event, the DRNS shall not initiate the next D event reporting for the same measurement during the subsequent time specified by the *Measurement Change Time* IE.

If the *Report Characteristics* IE is set to "Event E", the DRNS shall initiate the Dedicated Measurement Reporting procedure when the measured entity rises above the *Measurement Threshold 1* IE and stays above the threshold for the *Measurement Hysteresis Time* IE (Report A). When the conditions for Report A are met and if the *Report Periodicity* IE is provided, the DRNS shall initiate the Dedicated Measurement Reporting procedure periodically with the requested report frequency specified by the *Report Periodicity* IE. If the conditions for Report A have been met and the measured entity falls below the *Measurement Threshold 2* IE and stays below the threshold for the *Measurement Hysteresis Time* IE, the DRNS shall initiate the Dedicated Measurement Reporting procedure (Report B) and shall terminate any corresponding periodic reporting. If the *Measurement Threshold 2* IE is not present, the DRNS shall use the value of the *Measurement Threshold 1* IE instead. If the *Measurement Hysteresis Time* IE is not included, the DRNC shall use the value zero as hysteresis times for both Report A and Report B.

If the *Report Characteristics* IE is set to "Event F", the DRNS shall initiate the Dedicated Measurement Reporting procedure when the measured entity falls below the *Measurement Threshold 1* IE and stays below the threshold for the *Measurement Hysteresis Time* IE (Report A). When the conditions for Report A are met and if the *Report Periodicity* IE is provided, the DRNS shall initiate the Dedicated Measurement Reporting procedure periodically with the requested report frequency specified by the *Report Periodicity* IE. If the conditions for Report A have been met and the measured entity rises above the *Measurement Threshold 2* IE and stays above the threshold for the *Measurement Hysteresis Time* IE, the DRNS shall initiate the Dedicated Measurement Reporting procedure (Report B) and shall terminate any corresponding periodic reporting. If the *Measurement Threshold 2* IE is not present, the DRNS shall use the value of the *Measurement Threshold 1* IE instead. If the *Measurement Hysteresis Time* IE is not included, the DRNC shall use the value zero as hysteresis times for both Report A and Report B.

If the *Report Characteristics* IE is not set to "On –Demand", the DRNS is required to perform reporting for a dedicated measurement object, in accordance with the conditions provided in the DEDICATED MEASUREMENT INITIATION REQUEST message, as long as the object exists. If no dedicated measurement object(s) for which a measurement is defined exists any more, the DRNS shall terminate the measurement locally without reporting this to the SRNC.

If at the start of the measurement, the reporting criteria are fulfilled for any of Event A, Event B, Event E or Event F, the DRNS shall initiate the Dedicated Measurement Reporting procedure immediately, and then continue with the measurements as specified in the DEDICATED MEASUREMENT INITIATION REQUEST message.

Higher layer filtering

The *Measurement Filter Coefficient* IE indicates how filtering of the dedicated measurement values shall be performed before measurement event evaluation and reporting.

The averaging shall be performed according to the following formula.

$$F_n = (1-a) \cdot F_{n-1} + a \cdot M_n$$

The variables in the formula are defined as follows:

 F_n is the updated filtered measurement result

 F_{n-1} is the old filtered measurement result

 M_n is the latest received measurement result from physical layer measurements, the unit used for M_n is the same unit as the reported unit in the DEDICATED MEASUREMENT INITIATION RESPONSE, DEDICATED MEASUREMENT REPORT messages or the unit used in the event evaluation (i.e. same unit as for Fn).

 $A = \frac{1}{2}(k^{2})$, where k is the parameter received in the *Measurement Filter Coefficient IE*. If the *Measurement Filter Coefficient IE* is not present, a shall be set to 1 (no filtering)

In order to initialise the averaging filter, F_0 is set to M_I when the first measurement result from the physical layer measurement is received.

Measurement Recovery Behavior:

If the *Measurement Recovery Behavior* IE is included in the DEDICATED MEASUREMENT INITIATION REQUEST message, the DRNS shall, if Measurement Recovery Behavior is supported, include the *Measurement Recovery Support Indicator* IE in the DEDICATED MEASUREMENT INITIATION RESPONSE message and perform the Measurement Recovery Behavior as described in subclause 8.3.12.2.

Response message

If the DRNS was able to initiate the measurement requested by the SRNS it shall respond with the DEDICATED MEASUREMENT INITIATION RESPONSE message. The message shall include the same Measurement ID that was used in the DEDICATED MEASUREMENT INITIATION REQUEST message.

In the case in which the Report Characteristics IE is set to "On Demand":

- The DRNC shall include the measurement result in the *Dedicated Measurement Value* IE within the DEDICATED MEASUREMENT INITIATION RESPONSE message.
- If the *CFN Reporting Indicator* IE is set to "FN Reporting Required", the *CFN* IE shall be included in the DEDICATED MEASUREMENT INITIATION RESPONSE message. The reported CFN shall be the CFN at the time when the dedicated measurement value was reported by the layer 3 filter, referred to as point C in the measurement model [26].
- [TDD If the measurement was made on a particular DPCH, the DEDICATED MEASUREMENT INITIATION RESPONSE message shall include the DPCH ID of that DPCH in the [1.28Mcps TDD and 3.84Mcps TDD DPCH ID IE] [7.68Mcps TDD DPCH ID 7.68Mcps IE].]
- [TDD If the measurement was made on a particular HS-SICH, the DEDICATED MEASUREMENT INITIATION RESPONSE message shall include the ID of that HS-SICH in the *HS-SICH ID* IE.]

[FDD – If the *Alternative Format Reporting Indicator* IE is set to "Alternative format is allowed" in the DEDICATED MEASUREMENT INITIATION REQUEST message, the DRNC may include the *Extended Round Trip Time* IE in the DEDICATED MEASUREMENT INITIATION RESPONSE message.]

8.3.11.3 Unsuccessful Operation




Figure 21: Dedicated Measurement Initiation procedure, Unsuccessful Operation

If the requested measurement cannot be initiated for one of the RL/RLS, the DRNC shall send a DEDICATED MEASUREMENT INITIATION FAILURE message. The message shall include the same *Measurement ID* IE that was used in the DEDICATED MEASUREMENT INITIATION REQUEST message and shall include the *Cause* IE set to an appropriate value.

If the DEDICATED MEASUREMENT INITIATION REQUEST message includes the *Partial Reporting Indicator* IE, the DRNS shall, if partial reporting is supported, separate the unsuccessful measurement initiations from the successful measurement initiations. For the successful measurement initiations on a RL or an RLS, the DRNS shall include the *Successful RL Information* IE or the *Successful RL Set Information* IE for the concerned RL or RLS if the *Report Characteristics* IE in the DEDICATED MEASUREMENT INITIATION REQUEST message was set to "On Demand". For the unsuccessful measurement initiations, the DRNS shall include the *Individual Cause* IE set to an appropriate value if it differs from the value of the *Cause* IE.

Typical cause values are:

Radio Network Layer Causes:

Measurement not Supported For The Object Measurement Temporarily not Available

Miscellaneous Causes:

Control Processing Overload HW Failure

8.3.11.4 Abnormal Conditions

The allowed combinations of the Dedicated Measurement Type and Report Characteristics Type are shown in the table below marked with "X". For not allowed combinations, the DRNS shall reject the Dedicated Measurement Initiation procedure using the DEDICATED MEASUREMENT INITIATION FAILURE message.

| Dedicated | Report Characteristics Type | | | | | | | | |
|---------------------------------------|-----------------------------|----------|---------|---------|---------|---------|---------|---------|--------------------|
| Measurement Type | On Demand | Periodic | Event A | Event B | Event C | Event D | Event E | Event F | On Modification |
| SIR | Χ | X | Χ | Х | X | Χ | Χ | Χ | |
| SIR Error | X | X | Χ | X | X | Х | Χ | Χ | |
| Transmitted Code Power | Х | X | Х | X | Х | X | Х | Х | |
| RSCP | X | X | Х | Х | Х | Х | Χ | X | |
| Rx Timing Deviation | Х | Х | Χ | Х | | | Χ | Χ | |
| Round Trip Time | X | X | Х | Х | Х | Χ | Х | X | |
| Rx Timing Deviation LCR | Х | Х | Х | Х | | | Х | Х | |
| HS-SICH Reception Quality | Х | Х | Х | Х | | | Х | Х | |
| Angle Of Arrival LCR | X | X | | | | | | | |
| Rx Timing Deviation 7.68Mcps | Х | Х | Х | Х | | | Х | Х | |
| Rx Timing Deviation 3.84Mcps Extended | Х | Х | Х | Х | | | Х | Х | |

Table 4: Allowed Dedicated Measurement Type and Report Characteristics Type combinations

If the Dedicated Measurement Type received in the *Dedicated Measurement Type* IE is not defined in ref. [11] or [14] to be measured on the Dedicated Measurement Object Type received in the DEDICATED MEASUREMENT INITIATION REQUEST message, the DRNS shall reject the Dedicated Measurement Initiation procedure.

If the *CFN* IE is included in the DEDICATED MEASUREMENT INITIATION REQUEST message and the *Report Characteristics* IE is other than "Periodic" or "On Demand", the DRNS shall reject the Dedicated Measurement Initiation procedure, and the DRNC shall send a DEDICATED MEASUREMENT INITIATION FAILURE message.

8.3.12 Dedicated Measurement Reporting

8.3.12.1 General

This procedure is used by the DRNS to report the results of the successfully initiated measurements requested by the SRNS with the Dedicated Measurement Initiation procedure.

This procedure shall use the signalling bearer connection for the relevant UE Context.

The DRNC may initiate the Dedicated Measurement Reporting procedure at any time after establishing a Radio Link.

8.3.12.2 Successful Operation



Figure 22: Dedicated Measurement Reporting procedure, Successful Operation

If the requested measurement reporting criteria are met, the DRNS shall initiate the Dedicated Measurement Reporting procedure. If the measurement was initiated (by the Dedicated Measurement Initiation procedure) for multiple dedicated measurement objects, the DRNC may include dedicated measurement values in the *Dedicated Measurement Value Information* IE for multiple objects in the DEDICATED MEASUREMENT REPORT message.

The *Measurement ID* IE shall be set to the Measurement ID provided by the SRNC when initiating the measurement with the Dedicated Measurement Initiation procedure.

If the achieved measurement accuracy does not fulfil the given accuracy requirement specified in ref. [23] and [24] or the measurement is temporarily not available in case Measurement Recovery Behavior is supported, the Measurement not available shall be reported in the *Dedicated Measurement Value Information* IE in the DEDICATED MEASUREMENT REPORT message, otherwise the DRNC shall include the *Dedicated Measurement Value* IE within the *Dedicated Measurement Value Information* IE. If the DRNC was configured to perform the Measurement Recovery Behavior, the DRNC shall indicate Measurement Available to the SRNC when the achieved measurement accuracy again fullfils the given accuracy requirement (see ref. [23] and [24]) and include the *Measurement Recovery Report Indicator* IE in the DEDICATED MEASUREMENT REPORT message if the requested measurement reporting criteria are not met.

If the CFN Reporting Indicator when initiating the measurement with the Dedicated Measurement Initiation procedure was set to "FN Reporting Required", the DRNC shall include the *CFN* IE in the DEDICATED MEASUREMENT REPORT message. The reported CFN shall be the CFN at the time when the dedicated measurement value was reported by the layer 3 filter, referred to as point C in the measurement model [26].

[TDD – If the measurement was made on a particular DPCH, the DEDICATED MEASUREMENT REPORT message shall include the DPCH ID of that DPCH in the [1.28Mcps TDD and 3.84Mcps TDD – *DPCH ID* IE] [7.68Mcps TDD – *DPCH ID* 7.68Mcps IE].]

[TDD – If the measurement was made on a particular HS-SICH, the DEDICATED MEASUREMENT INITIATION RESPONSE message shall include the ID of that HS-SICH in the *HS-SICH ID* IE.]

[FDD – If the *Alternative Format Reporting Indicator* IE was set to "Alternative format is allowed" in the DEDICATED MEASUREMENT INITIATION REQUEST message setting up the measurement to be reported, the DRNC may include the *Extended Round Trip Time* IE in the DEDICATED MEASUREMENT REPORT message.]

8.3.12.3 Abnormal Conditions

-

8.3.13 Dedicated Measurement Termination

8.3.13.1 General

This procedure is used by the SRNS to terminate a measurement previously requested by the Dedicated Measurement Initiation procedure.

This procedure shall use the signalling bearer connection for the relevant UE Context.

The Dedicated Measurement Termination procedure shall not be initiated if a Prepared Reconfiguration exists, as defined in subclause 3.1.

8.3.13.2 Successful Operation



Figure 23: Dedicated Measurement Termination procedure, Successful Operation

This procedure is initiated with a DEDICATED MEASUREMENT TERMINATION REQUEST message, sent from the SRNC to the DRNC.

Upon receipt, the DRNS shall terminate reporting of dedicated measurements corresponding to the received *Measurement ID* IE.

8.3.13.3 Abnormal Conditions

_

8.3.14 Dedicated Measurement Failure

8.3.14.1 General

This procedure is used by the DRNS to notify the SRNS that a measurement previously requested by the Dedicated Measurement Initiation procedure can no longer be reported. When partial reporting is allowed and supported, this procedure shall be used to report that measurement for one or more RL/RLS can no longer be reported.

This procedure shall use the signalling bearer connection for the relevant UE Context.

The DRNC may initiate the Dedicated Measurement Failure procedure at any time after establishing a Radio Link.

8.3.14.2 Successful Operation



Figure 24: Dedicated Measurement Failure procedure, Successful Operation

This procedure is initiated with a DEDICATED MEASUREMENT FAILURE INDICATION message, sent from the DRNC to the SRNC, to inform the SRNC that a previously requested dedicated measurement can no longer be reported. The DRNC has locally terminated the indicated measurement. The DRNC shall include in the DEDICATED MEASUREMENT FAILURE INDICATION message the reason for the failure in the *Cause* IE.

The DRNS shall include *Unsuccessful RL Information* IE or the *Unsuccessful RL Set Information* IE for the concerned RL or RLS if partial reporting is allowed and it is supported. The DRNS shall include the *Individual Cause* IE set to an appropriate value if it differs from the value of the *Cause* IE.

Typical cause values are:

Miscellaneous Causes:

- Control Processing Overload
- HW Failure
- O&M Intervention

8.3.14.3 Abnormal Conditions

_

8.3.15 Downlink Power Control [FDD]

8.3.15.1 General

The purpose of this procedure is to balance the DL transmission powers of one or more radio links for one UE.

This procedure shall use the signalling bearer connection for the relevant UE Context.

The Downlink Power Control procedure may be initiated by the SRNC at any time after establishing a Radio Link. If the SRNC has initiated in this DRNS the deletion of the last Radio Link for this UE context, the Downlink Power Control procedure shall not be initiated.

8.3.15.2 Successful Operation



Figure 25: Downlink Power Control procedure, Successful Operation

The Downlink Power Control procedure is initiated by the SRNC sending a DL POWER CONTROL REQUEST message to the DRNC.

The *Power Adjustment Type* IE defines the characteristic of the power adjustment.

If the value of the *Power Adjustment Type* IE is "Common", the DRNS shall set the Power Balancing Adjustment Type of the UE Context set to "Common". As long as the Power Balancing Adjustment Type of the UE Context is set to "Common", the DRNS shall perform the power adjustment (see below) for all existing and future radio links for the UE Context and use a common DL reference power level.

If the value of the *Power Adjustment Type* IE is "Individual", the DRNS shall set the Power Balancing Adjustment Type of the UE Context set to "Individual". The DRNS shall perform the power adjustment (see below) for all radio links addressed in the message using the given DL Reference Power per RL. If the Power Balancing Adjustment Type of the UE Context was set to "Common" before this message was received, power balancing on all radio links not addressed by the DL POWER CONTROL REQUEST message shall remain to be executed in accordance with the existing power balancing parameters which are now considered RL individual parameters. Power balancing will not be started on future radio links without a specific request.

If the value of the *Power Adjustment Type* IE is "None", the DRNS shall set the Power Balancing Adjustment Type of the UE Context set to "None" and the DRNS shall suspend on going power adjustments for all radio links for the UE Context.

If the *Inner Loop DL PC Status* IE is present and set to "Active", the DRNS shall activate inner loop DL power control for all radio links for the UE Context. If the *Inner Loop DL PC Status* IE is present and set to "Inactive", the DRNS shall deactivate inner loop DL power control for all radio links for the UE Context according to ref. [10].

Power Adjustment

The power balancing adjustment shall be superimposed on the inner loop power control adjustment (see ref. [10]) if activated. The power balancing adjustment shall be such that:

$$\sum P_{bal} = (1-r)(P_{ref} + P_{P-CPICH} - P_{init})$$
 with an accuracy of ± 0.5 dB

where the sum is performed over an adjustment period corresponding to a number of frames equal to the value of the *Adjustment Period* IE, P_{ref} is the value of the *DL Reference Power* IE, $P_{P-CPICH}$ is the power used on the primary CPICH, P_{init} is the code power of the last slot of the previous adjustment period and r is given by the *Adjustment Ratio* IE. If the last slot of the previous adjustment period is within a transmission gap due to compressed mode, P_{init} shall be set to the same value as the code power of the slot just before the transmission gap.

The adjustment within one adjustment period shall in any case be performed with the constraints given by the *Max Adjustment Step* IE and the DL TX power range set by the DRNC.

The power adjustments shall be started at the first slot of a frame with CFN modulo the value of *Adjustment Period* IE equal to 0 and shall be repeated for every adjustment period and shall be restarted at the first slot of a frame with CFN=0, until a new DL POWER CONTROL REQUEST message is received or the RL is deleted.

8.3.15.3 Abnormal Conditions

_

8.3.16 Compressed Mode Command [FDD]

8.3.16.1 General

The Compressed Mode Command procedure is used to activate or deactivate the compressed mode in the DRNS for one UE-UTRAN connection. This procedure shall use the signalling bearer connection for the relevant UE Context.

The Compressed Mode Command procedure shall not be initiated if a Prepared Reconfiguration exists, as defined in subclause 3.1.

8.3.16.2 Successful Operation



Figure 26: Compressed Mode Command procedure, Successful Operation

The procedure is initiated by the SRNC sending a COMPRESSED MODE COMMAND message to the DRNC.

Upon receipt of the COMPRESSED MODE COMMAND message from the SRNC and at the CFN indicated in the *CM Configuration Change CFN* IE, the DRNS shall deactivate all the ongoing Transmission Gap Pattern Sequences. From that moment on all Transmission Gap Pattern Sequences included in *Transmission Gap Pattern Sequence Status* IE repetitions (if present) shall be started when the indicated *TGCFN* IE elapses. The *CM Configuration Change CFN* IE in the *Active Pattern Sequence Information* IE and *TGCFN* IE for each sequence refer to the next coming CFN with that value.

If the values of the *CM Configuration Change CFN* IE and the *TGCFN* IE are equal, the concerned Transmission Gap Pattern Sequence shall be started immediately at the CFN with a value equal to the value received in the *CM Configuration Change CFN* IE.

If the concerned UE Context is configured to use F-DPCH in the downlink, the DRNS shall ignore, when activating the Transmission Gap Pattern Sequence(s), the downlink compressed mode method information, if existing, for the concerned Transmission Gap Pattern Sequence(s) in the Compressed Mode Configuration.

8.3.16.3 Abnormal Conditions

_

8.3.17 Downlink Power Timeslot Control [TDD]

8.3.17.1 General

The purpose of this procedure is to provide the DRNS with updated DL Timeslot ISCP values to use when deciding the DL TX Power for each timeslot.

This procedure shall use the signalling bearer connection for the relevant UE Context.

The Downlink Power Timeslot Control procedure can be initiated by the SRNC at any time after establishing a Radio Link. If the SRNC has initiated deletion of the last Radio Link in this DRNS, the Downlink Power Timeslot Control procedure shall not be initiated.

8.3.17.2 Successful Operation



Figure 26A: Downlink Power Timeslot Control procedure, Successful Operation

The Downlink Power Timeslot Control procedure is initiated by the SRNC sending a DL POWER TIMESLOT CONTROL REQUEST message to the DRNC.

Upon receipt of the DL POWER TIMESLOT CONTROL REQUEST message, the DRNS shall use the included [3.84Mcps TDD and 7.68 Mcps TDD – *DL Timeslot ISCP Info* IE] [1.28Mcps TDD – *DL Timeslot ISCP Info LCR* IE] value when deciding the DL TX Power for each timeslot as specified in [22], i.e. it shall reduce the DL TX power in those downlink timeslots of the radio link in which the interference is low, and increase the DL TX power in those timeslots in which the interference is high, while keeping the total downlink power in the radio link unchanged.

If the *Primary CCPCH RSCP Delta* IE is included, the DRNS shall assume that the reported value for Primary CCPCH RSCP is in the negative range as per [24], and the value is equal to the *Primary CCPCH RSCP Delta* IE. If the *Primary CCPCH RSCP Delta* IE is not included and the *Primary CCPCH RSCP* IE is included, the DRNS shall assume that the reported value is in the non-negative range as per [24], and the value is equal to the *Primary CCPCH RSCP* IE. The DRNS should use the indicated value for HS-DSCH scheduling and transmit power adjustment.

8.3.17.3 Abnormal Conditions

-

8.3.18 Radio Link Pre-emption

8.3.18.1 General

This procedure is started by the DRNS when resources need to be freed.

This procedure shall use the signalling bearer connection for the UE Context associated with the RL to be pre-empted.

The DRNS may initiate the Radio Link Pre-emption procedure at any time after establishing a Radio Link.

8.3.18.2 Successful Operation

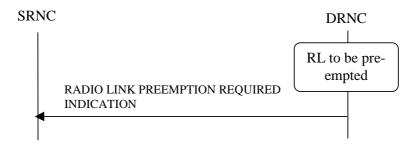


Figure 26B: Radio Link Pre-emption procedure, Successful Operation

When DRNC detects that one or more Radio Link(s) should be pre-empted (see Annex A), it shall send the RADIO LINK PREEMPTION REQUIRED INDICATION message to the SRNC. If all Radio Links for a UE Context should be pre-empted, the *RL Information* IE shall not be included in the message. If one or several but not all Radio Link(s) should be pre-empted for an UE Context, the Radio Link(s) that should be pre-empted shall be indicated in the *RL Information* IE. The Radio Link(s) that should be pre-empted, should be deleted by the SRNC.

[FDD – If only the E-DCH traffic on a Radio Link should be pre-empted, the DRNC shall indicate the EDCH MAC-d flows that should be pre-empted by including the *E-DCH MAC-d Flow Specific Information* IE in the RADIO LINK PREEMPTION REQUIRED INDICATION message.]

When only the HS-DSCH traffic on a Radio Link should be pre-empted, the DRNC shall indicate the HS-DSCH MAC-d flow(s) that should be pre-empted by including the *HS-DSCH MAC-d Flow Specific Information* IE in the RADIO LINK PREEMPTION REQUIRED INDICATION message.

8.3.18.3 Abnormal Conditions

-

8.3.19 Radio Link Congestion

8.3.19.1 General

This procedure is started by the DRNS when resource congestion is detected and the rate of one or more DCHs, corresponding to one or more radio links, is preferred to be limited in the UL and/or DL. This procedure is also used by the DRNC to indicate to the SRNC any change of the UL/DL resource congestion situation, affecting these radio links. This procedure shall use the signalling bearer connection for the relevant UE Context.

The Radio Link Congestion procedure shall not be initiated if a Prepared Reconfiguration exists, as defined in subclause 3.1.

8.3.19.2 Successful Operation



Figure 26C: Radio Link Congestion procedure, Successful Operation

Start of an UL/DL Resource Congestion Situation

When the DRNC detects the start of a UL/DL resource congestion situation and prefers the rate of one or more DCHs for one or more Radio Link(s) to be limited below the maximum rate currently configured in the UL/DL TFS, it shall send the RADIO LINK CONGESTION INDICATION message to the SRNC. The DRNC shall indicate the cause of the congestion in the *Congestion Cause* IE and shall indicate all the Radio Links for which the rate of a DCH needs to be reduced. For each DCH within the RL with UL congestion, the DRNC shall indicate the desired maximum UL data rate with the *Allowed UL Rate* IE in the *Allowed Rate Information* IE. For each DCH within the RL with DL congestion, the DRNC shall indicate the desired maximum DL data rate with the *Allowed DL Rate* IE in the *Allowed Rate Information* IE.

[FDD – For each E-DCH MAC-d flow within the RL with UL congestion, the DRNC shall indicate all the MAC-d flows for which the rate cannot be fullfilled.]

When receiving the RADIO LINK CONGESTION INDICATION message the SRNC should reduce the rate in accordance with the *Congestion Cause* IE and the indicated *Allowed DL Rate* IE and/or *Allowed UL Rate* IE for a DCH.

[FDD – If the RADIO LINK CONGESTION INDICATION message includes the *DCH Indicator For E-DCH-HSDPA Operation* IE, then the SRNS shall ignore the *DCH Rate Information* IE in the RADIO LINK CONGESTION INDICATION message.]

Change of UL/DL Resource Congestion Situation

The DRNC shall indicate any change of the UL/DL resource congestion situation by sending the RADIO LINK CONGESTION INDICATION message in which the new allowed rate(s) of the DCHs are indicated by the *Allowed Rate Information* IE. In the case that for at least one DCH the new allowed rate is lower than the previously indicated allowed rate for that DCH, the *Congestion Cause* IE, indicating the cause of the congestion, shall also be included.

When receiving a RADIO LINK CONGESTION INDICATION message indicating a further rate decrease on any DCH(s) on any RL, the SRNC should reduce the rate in accordance with the indicated congestion cause and the indicated allowed rate(s) for the DCH(s).

End of UL/DL Resource Congestion Situation

The end of an UL resource congestion situation, affecting a specific RL, shall be indicated by including the TF corresponding to the highest data rate in the *Allowed UL Rate* IE in the *Allowed Rate Information* IE for the concerned RL. The end of a DL resource congestion situation, affecting a specific RL, shall be indicated by including the TF with the highest data rate in the *Allowed DL Rate* IE in the *Allowed Rate Information* IE for the concerned RL.

8.3.19.3 Abnormal Conditions

_

8.3.20 Radio Link Activation

8.3.20.1 General

This procedure is used to activate or de-activate the DL transmission on the Uu interface regarding selected RLs.

8.3.20.2 Successful Operation



Figure 26D: Radio Link Activation procedure

This procedure is initiated by sending the RADIO LINK ACTIVATION COMMAND message from the SRNC to the DRNC. This procedure shall use the signalling bearer connection for the relevant UE Context.

Upon receipt, the DRNS shall for each concerned RL:

- if the *Delayed Activation Update* IE indicates "Activate":
 - if the *Activation Type* IE equals "Unsynchronised":
 - [FDD start transmission on the new RL after synchronisation is achieved in the DL user plane as specified in [4].]
 - [TDD start transmission on the new RL immediately as specified in [4].]
 - if the *Activation Type* IE equals "Synchronised":
 - [FDD start transmission on the new RL after synchronisation is achieved in the DL user plane as specified in [4], however never before the CFN indicated in the *Activation CFN* IE.]
 - [TDD start transmission on the new RL at the CFN indicated in the *Activation CFN* IE as specified in [4].]
 - [FDD the DRNS shall apply the power level indicated in the *Initial DL Tx Power* IE to the transmission on each DL DPCH or on the F-DPCH of the RL when starting transmission until either UL synchronisation on the Uu interface is achieved for the RLS or power balancing is activated. During this period no inner loop power control shall be performed and, unless activated by the DL POWER CONTROL REQUEST message, no power balancing shall be performed. The DL power shall then vary according to the inner loop power control (see ref.[10], subclause 5.2.1.2) and downlink power balancing adjustments (see 8.3.7).]

- [TDD the DRNS shall apply the power level indicated in the *Initial DL Tx Power* IE to the transmission on each DL DPCH and on each Time Slot of the RL when starting transmission until the UL synchronisation on the Uu interface is achieved for the RL. No inner loop power control shall be performed during this period. The DL power shall then vary according to the inner loop power control (see ref.[22], subclause 4.2.3.3).]
- [FDD if the *Propagation Delay* IE and optionally the *Extended Propagation Delay* IE are included, the DRNS may use this information to speed up the detection of UL synchronisation on the Uu interface.]
- [FDD if the *First RLS Indicator* IE is included, it indicates if the concerned RL shall be considered part of the first RLS established towards this UE. The *First RLS Indicator* IE shall be used by the DRNS to determine the initial TPC pattern in the DL of the concerned RL and all RLs which are part of the same RLS, as described in [10], section 5.1.2.2.1.2.]
- if the *Delayed Activation Update* IE indicates "Deactivate":
 - stop DL transmission immediately if the *Deactivation Type* IE equals "Unsynchronised", or at the CFN indicated by the *Deactivation CFN* IE if the *Deactivation Type* IE equals "Synchronised".

8.3.20.3 Abnormal Conditions

[FDD – If the *Delayed Activation Update* IE is included in the RADIO LINK ACTIVATION COMMAND message, it indicates "Activate" and the *First RLS Indicator* IE is not included, the DRNC shall initiate the ERROR INDICATION procedure.]

8.3.21 Radio Link Parameter Update

8.3.21.1 General

The Radio Link Parameter Update procedure is executed by the DRNS to update parameters related to HS-DSCH on a radio link for a UE-UTRAN connection or to update phase reference on a list of the radio links.

This procedure shall use the signalling bearer connection for the relevant UE context.

The Radio Link Parameter Update procedure shall not be initiated if a Prepared Reconfiguration exists, as defined in subclause 3.1.

8.3.21.2 Successful Operation



Figure 26E: Radio Link Parameter Update Indication, Successful Operation

The Radio Link Parameter Update procedure is initiated by the DRNS by sending the RADIO LINK PARAMETER UPDATE INDICATION message to the SRNC.

HS-DSCH related Parameter(s) Updating:

If RADIO LINK PARAMETER UPDATE INDICATION message is used to update the parameters related to HS-DSCH, it contains suggested value(s) of the HS-DSCH related parameter(s) that should be reconfigured on the radio link.

If the DRNS needs to update HS-DSCH related parameters, the DRNS shall initiate RADIO LINK PARAMETER UPDATE INDICATION message including [FDD – *HS-DSCH FDD Update Information* IE] [TDD – *HS-DSCH TDD Update Information* IE].

If the DRNS needs to allocate new HS-SCCH Codes, the DRNS shall initiate RADIO LINK PARAMETER UPDATE INDICATION message including *HS-SCCH Code Change Indicator* IE.

[FDD – If the DRNS needs to allocate new HS-PDSCH Codes, the DRNS shall initiate RADIO LINK PARAMETER UPDATE INDICATION message including *HS-PDSCH Code Change Indicator* IE.]

[FDD – If the DRNS needs to update the CQI Feedback Cycle k, CQI Repetition Factor, ACK-NACK Repetition Factor, CQI Power Offset, ACK Power Offset and/or NACK Power Offset, the DRNS shall initiate RADIO LINK PARAMETER UPDATE INDICATION message including *CQI Feedback Cycle k* IE, *CQI Repetition Factor* IE, *ACK-NACK Repetition Factor* IE, *CQI Power Offset* IE, *ACK Power Offset* IE and/or *NACK Power Offset* IE.]

[TDD – If the DRNS needs to update the TDD ACK-NACK Power Offset the DRNS shall initiate RADIO LINK PARAMETER UPDATE INDICATION message including *TDD ACK-NACK Power Offset* IE.]

[FDD – Secondary Serving HS-DSCH related Parameter(s) Updating:]

[FDD – If RADIO LINK PARAMETER UPDATE INDICATION message is used to update the parameters related to secondary serving HS-DSCH, it contains suggested value(s) of the secondary serving HS-DSCH related parameter(s) that should be reconfigured on the radio link.]

[FDD – If the DRNS needs to update secondary serving HS-DSCH related parameters, the DRNS shall initiate RADIO LINK PARAMETER UPDATE INDICATION message and include the *Additional HS Cell Information RL Param Upd* IE.]

- [FDD – If the DRNS needs to allocate new secondary serving HS-SCCH Codes, the DRNS shall include the HS-SCCH Code Change Indicator IE in the HS-DSCH FDD Secondary Serving Update Information IE.]

[FDD – Phase Reference Handling:]

[FDD – If DRNS needs to update phase reference for the channel estimation for one or several Radio Links, the DRNC shall initiate RADIO LINK PARAMETER UPDATE INDICATION message including *Phase Reference Update Information* IE for the concerned RL(s).]

[FDD - E-DCH:]

[FDD – If DRNS needs to update E-DCH related parameters, the DRNC shall initiate RADIO LINK PARAMETER UPDATE INDICATION message including *E-DCH FDD Update Information* IE.]

[FDD – If the DRNS needs to update the HARQ process allocation for non-scheduled transmission and/or HARQ process allocation for scheduled Transmission, the DRNS shall initiate RADIO LINK PARAMETER UPDATE INDICATION message including the *HARQ Process Allocation For 2ms Non-Scheduled Transmission Grant* IE for the concerned MAC-d Flows and/or *HARQ Process Allocation For 2ms Scheduled Transmission Grant* IE.]

[FDD – If the DRNS needs to allocate new E-AGCH Channelisation Code, new E-RGCH/E-HICH Channelisation Code, new E-RGCH Signature Sequence and/or new E-HICH Signature Sequence, the DRNC shall initiate RADIO LINK PARAMETER UPDATE INDICATION message including *E-DCH DL Control Channel Change Information* IE.]

[FDD – If the DRNS needs to update Additional E-DCH related parameters, the DRNS shall initiate RADIO LINK PARAMETER UPDATE INDICATION message including *Additional E-DCH Cell Information RL Param Upd* IE.]

- [FDD If the DRNS needs to update the HARQ process allocation for scheduled Transmission, the DRNS shall initiate RADIO LINK PARAMETER UPDATE INDICATION message including the *HARQ Process Allocation For 2ms Scheduled Transmission Grant*.]
- [FDD If the DRNS needs to allocate new E-AGCH Channelisation Code, new E-RGCH/E-HICH
 Channelisation Code, new E-RGCH Signature Sequence and/or new E-HICH Signature Sequence, the DRNS
 shall initiate RADIO LINK PARAMETER UPDATE INDICATION message including Additional E-DCH DL
 Control Channel Change Information IE.]

8.3.21.3 Abnormal Conditions

_

8.3.22 UE Measurement Initiation [TDD]

8.3.22.1 General

This procedure is used by a DRNC to request the initiation of UE measurements by the SRNC.

This procedure shall use the signalling bearer connection for the relevant UE Context.

The UE Measurement Initiation procedure shall not be initiated if a Prepared Reconfiguration exists, as defined in subclause 3.1.

8.3.22.2 Successful Operation




Figure 26F: UE Measurement Initiation procedure, Successful Operation

The procedure is initiated with a UE MEASUREMENT INITIATION REQUEST message sent from the DRNC to the SRNC.

Upon receipt the SRNC shall, provided that it determines that the measurement can be performed by the UE, initiate and forward the requested UE measurement according to the parameters given in the UE MEASUREMENT INITIATION REQUEST message. If the UE MEASUREMENT INITIATION REQUEST message includes the *UE Measurement Parameter Modification Allowed* IE with a value of "Parameter Modification Allowed" the *UE Measurement Report Characteristics* IE and the *Measurement Filter Coefficient* IE, if it is included, are suggested values, otherwise the values of these parameters must be fulfilled.

[3.84 Mcps TDD – If the *UE Measurement Timeslot Information HCR* IE is provided, the measurement request shall apply for the requested timeslot(s) individually. If the *UE Measurement Timeslot Information HCR* IE are not provided the SRNC may choose the timeslots for measurements that apply to individual timeslots.]

[1.28 Mcps TDD – If the *UE Measurement Timeslot Information LCR* IE is provided, the measurement request shall apply for the requested timeslot(s) individually. If the *UE Measurement Timeslot Information LCR* IE are not provided the SRNC may choose the timeslots for measurements that apply to individual timeslots.]

[7.68 Mcps TDD – If the *UE Measurement Timeslot Information 7.68 Mcps* IE is provided, the measurement request shall apply for the requested timeslot(s) individually. If the *UE Measurement Timeslot Information 7.68 Mcps* IE are not provided the SRNC may choose the timeslots for measurements that apply to individual timeslots.]

If the UE MEASUREMENT INITIATION REQUEST message includes the *Allowed Queuing Time* IE the SRNC may queue the request for a time period not to exceed the value of the *Allowed Queuing Time* IE before starting to execute the request.

The SRNC is required to perform reporting for a UE measurement object, in accordance with the conditions provided in the UE MEASUREMENT INITIATION REQUEST message, as long as the object exists. If no UE measurement object(s) for which a measurement is defined exists any more, the SRNC shall terminate the measurement locally without reporting this to the DRNC.

If at the start of the measurement, the reporting criteria are fulfilled for any of Event 1h, Event 1i,Event 6a, Event 6b, Event 6c, or Event 6d, the SRNC shall initiate the UE Measurement Reporting procedure immediately, and then continue with the measurements as specified in the UE MEASUREMENT INITIATION REQUEST message

At the start of a periodic measurement, the SRNC shall not initiate UE Measurement Reporting procedure until the next measurement is received from the UE, even if measurement data is available.

Report characteristics

The *UE Measurement Report Characteristics* IE indicates how the reporting of the dedicated measurement shall be performed. See [16].

Higher layer filtering

The *Measurement Filter Coefficient* IE indicates how filtering of the dedicated measurement values shall be performed before measurement event evaluation and reporting. If the *Measurement Filter Coefficient* IE is not present, *a* shall be set to 1 (no filtering). The use of the *Measurement Filter Coefficient* IE is shown in [16].

Response message

If the SRNC was able to initiate the measurement requested by the DRNC it shall respond with the UE MEASUREMENT INITIATION RESPONSE message. The message shall include the same Measurement ID that was used in the UE MEASUREMENT INITIATION REQUEST message.

If the DRNC allowed parameter modification and the SRNC modified the *Measurement Filter Coefficient* IE the SRNC shall include the modified value in the UE MEASUREMENT INTIATION RESPONSE message.

If the DRNC allowed parameter modification and the SRNC modified the *UE Measurement Report Characteristics* IE the SRNC shall include the modified value in the UE MEASUREMENT INTIATION RESPONSE message.

8.3.22.3 Unsuccessful Operation




Figure 26G: UE Measurement Initiation procedure, Unsuccessful Operation

If the requested measurement cannot be initiated, the SRNC shall send a UE MEASUREMENT INITIATION FAILURE message. The message shall include the same *Measurement ID* IE that was used in the UE MEASUREMENT INITIATION REQUEST message and shall include the *Cause* IE set to an appropriate value.

Typical cause values are:

Radio Network Layer Causes:

Measurement not Supported For The Object Measurement Temporarily not Available Measurement Repetition Rate not Compatible with Current Measurements UE not Capable to Implement Measurement

Miscellaneous Causes:

Control Processing Overload HW Failure

8.3.22.4 Abnormal Conditions

-

8.3.23 UE Measurement Reporting [TDD]

8.3.23.1 General

This procedure is used by the SRNC to report the results of the successfully initiated measurements requested by the DRNC with the UE Measurement Initiation procedure.

This procedure shall use the signalling bearer connection for the relevant UE Context.

The SRNC may initiate the UE Measurement Reporting procedure at any time after establishing a Radio Link.

8.3.23.2 Successful Operation



Figure 26H: UE Measurement Reporting procedure, Successful Operation

If the requested measurement reporting criteria was met in the UE and reported to the SRNC, the SRNC shall initiate the UE Measurement Reporting procedure. The *Measurement ID* IE shall be set to the Measurement ID provided by the DRNC when initiating the measurement with the UE Measurement Initiation procedure.

If Primary CCPCH RSCP is being reported:

- If the *Primary CCPCH RSCP Delta* IE is included, the DRNC shall assume that the reported value for Primary CCPCH RSCP is in the negative range as per [24], and the value is equal to the *Primary CCPCH RSCP Delta* IE.
- If the *Primary CCPCH RSCP Delta* IE is not included the DRNC shall assume that the reported value is in the non negative range as per [24], and the value is equal to the *Primary CCPCH RSCP* IE

If the achieved measurement accuracy does not fulfil the given accuracy requirement specified in ref. [24], the Measurement not available shall be reported in the *UE Measurement Value Information* IE in the UE MEASUREMENT REPORT message, otherwise the SRNC shall include the *UE Measurement Value* IE within the *UE Measurement Value Information* IE.

8.3.23.3 Abnormal Conditions

-

8.3.24 UE Measurement Termination [TDD]

8.3.24.1 General

This procedure is used by the DRNC to terminate a measurement previously requested by the UE Measurement Initiation procedure.

This procedure shall use the signalling bearer connection for the relevant UE Context.

The UE Measurement Termination procedure shall not be initiated if a Prepared Reconfiguration exists, as defined in subclause 3.1.

8.3.24.2 Successful Operation



Figure 26I: UE Measurement Termination procedure, Successful Operation

This procedure is initiated with a UE MEASUREMENT TERMINATION REQUEST message, sent from the DRNC to the SRNC.

Upon receipt, the SRNC shall terminate forwarding of UE measurements corresponding to the received *Measurement ID* IE.

8.3.24.3 Abnormal Conditions

-

8.3.25 UE Measurement Failure [TDD]

8.3.25.1 General

This procedure is used by the SRNC to notify the DRNC that a measurement previously requested by the UE Measurement Initiation procedure can no longer be reported.

This procedure shall use the signalling bearer connection for the relevant UE Context.

The SRNC may initiate the UE Measurement Failure procedure at any time after establishing a Radio Link.

8.3.26.2 Successful Operation



Figure 26J: UE Measurement Failure procedure, Successful Operation

This procedure is initiated with a UE MEASUREMENT FAILURE INDICATION message, sent from the SRNC to the DRNC, to inform the DRNC that a previously requested UE measurement can no longer be reported. The SRNC has locally terminated the forwarding of the indicated measurement. The SRNC shall include in the UE MEASUREMENT FAILURE INDICATION message the reason for the failure in the *Cause* IE.

Typical cause values are:

Miscellaneous Causes:

- Control Processing Overload
- HW Failure
- O&M Intervention

8.3.25.3 Abnormal Conditions

-

8.3.26 Iur Invoke Trace

8.3.26.1 General

The purpose of the Iur Invoke Trace procedure is to inform the DRNC that it should begin a Trace Session for a given UE Context according to the Trace Parameters indicated by the SRNC. This procedure is used for Trace Parameter Propagation in the Signalling Based Activation mechanism as defined in [48] and [49].

This procedure shall use the signalling bearer mode specified below.

8.3.26.2 Successful Operation



Figure 26K: lur Invoke Trace procedure, Successful Operation

The Iur Invoke Trace procedure is invoked by the SRNC by sending an IUR INVOKE TRACE message to the DRNC.

When the concerned UE is utilising one or more radio links in the DRNC the message shall be sent using the connection oriented service of the signalling bearer and no further identification of the UE Context in the DRNC is required. If on the other hand, the UE is not utilising any radio link the message shall be sent using the connectionless service of the signalling bearer and the *D-RNTI* IE shall be included in the message to identify the UE Context in the DRNC.

Upon receiving the IUR INVOKE TRACE message, the DRNC should begin a Trace Recording Session according to the parameters indicated in the IUR INVOKE TRACE message.

If the *List Of Interfaces To Trace* IE is included in the IUR INVOKE TRACE message, the DRNC shall trace, for the concerned UE Context, the interfaces indicated by the *List Of Interfaces To Trace* IE. Otherwise, the DRNC shall trace, for the concerned UE Context, the Iur and Iub interfaces.

The values of the *UE Identity* IE, *Trace Reference* IE and *Trace Recording Session Reference* IE are used to tag the Trace Record to allow simpler construction of the total record by the entity which combines Trace Records.

If the DRNC does not support the requested value "Minimum" or "Medium" of the *Trace Depth* IE, the DRNC should begin a Trace Recording Session with maximum Trace Depth.

The DRNC may not start a Trace Recording Session if there are insufficient resources available within the DRNC.

8.3.26.3 Abnormal Conditions

_

8.3.27 Iur Deactivate Trace

8.3.27.1 General

The purpose of the Iur Deactivate Trace procedure is to inform the DRNC that it should stop a Trace Session for the concerned UE Context and the indicated Trace Reference. This procedure is used for the Signalling Based Deactivation mechanism as defined in [48] and [49].

This procedure shall use the signalling bearer mode specified below.

8.3.27.2 Successful Operation



Figure 26L: lur Invoke Trace procedure, Successful Operation

The Iur Deactivate Trace procedure is invoked by the SRNC by sending an IUR DEACTIVATE TRACE message to the DRNC.

When the concerned UE is utilising one or more radio links in the DRNC the message shall be sent using the connection oriented service of the signalling bearer and no further identification of the UE Context in the DRNC is required. If on the other hand, the UE is not utilising any radio link the message shall be sent using the connectionless service of the signalling bearer and the *D-RNTI* IE shall be included in the message to identify the UE Context in the DRNC.

Upon receiving the IUR DEACTIVATE TRACE message, the DRNC shall stop for the concerned UE Context any ongoing Trace Recording Session for the Trace Session identified by the *Trace Reference* IE.

8.3.27.3 Abnormal Conditions

-

8.3.28 Enhanced Relocation

8.3.28.1 General

This procedure is used for relocation of SRNS in case the SRNC and DRNC connect to same CN node.

The connection-oriented service of the signalling bearer shall be established in conjunction with this procedure in case the relevant UE Context does not exist for the UE.

This procedure shall use the signalling bearer connection for the relevant UE Context in the UE Context exists. The Enhanced Relocation procedure shall not be initiated if a Prepared Reconfiguration exists, as defined in subclause 3.1.

8.3.28.2 Successful Operation




Figure 26M: Enhanced Relocation procedure: Successful Operation

The SRNC initiates the procedure by sending an ENHANCED RELOCATION REQUEST message. When the SRNC sends the ENHANCED RELOCATION REQUEST message, it shall start the timer $T_{RELOCprep}$. The ENHANCED RELOCATION REQUEST message shall contain the *Cause* IE with an appropriate value e.g.: "Time critical Relocation", "Resource optimisation relocation", "Relocation desirable for radio reasons", "Directed Retry", "Reduce Load in Serving Cell", "No Iu CS UP relocation".

If the ENHANCED RELOCATION REQUEST message includes SRNC-ID, the DRNC shall create a UE Context for this UE, allocate a D-RNTI for the UE Context.

8.3.28.3 Unsuccessful Operation




Figure 26N: Enhanced Relocation procedure: Unsuccessful Operation

If the DRNC is not able to accept any of the RABs or a failure occurs during the procedure, the DRNC shall send the ENHANCED RELOCATION FAILURE message to the SRNC. The message shall contain the *Cause* IE with an appropriate value.

Interactions with Enhanced Relocation Cancel procedure:

If there is no response from the DRNC to the ENHANCED RELOCATION REQUEST message before timer $T_{RELOCprep}$ expires in the DRNC, the SRNC should cancel the Enhanced Relocation procedure towards the DRNC by initiating the Enhanced Relocation Cancel procedure with the appropriate value for the *Cause* IE, e.g. " $T_{RELOCprep}$ expiry". The SRNC shall ignore any ENHANCED RELOCATION RESPONSE or ENHANCED RELOCATION FAILURE message received after the initiation of the Enhanced Relocation Cancel procedure and remove any reference and release any resources related to the concerned UE Context.

8.3.28.4 Abnormal Conditions

-

8.3.29 Enhanced Relocation Cancel

8.3.29.1 General

This procedure is used to cancel an ongoing enhanced relocation or an already prepared relocation.

This procedure shall use the signalling bearer connection for the relevant UE Context.

8.3.29.2 Successful Operation



Figure 260: Enhanced Relocation Cancel procedure: Successful Operation

The SRNC initiates the procedure by sending the ENHANCED RELOCATION CANCEL message to the DRNC. The SRNC shall indicate the reason for cancelling the relocation by means of an appropriate cause value. Typical cause values are " $T_{RELOCprep}$ Expiry", "Relocation Cancelled", "Traffic Load In The Target Cell Higher Than In The Source Cell".

At the reception of the ENHANCED RELOCATION CANCEL message, the DRNC shall remove any reference to, and release any resources previously reserved to the concerned UE context.

8.3.29.3 Unsuccessful Operation

Not applicable.

8.3.29.4 Abnormal Conditions

-

8.3.30 Enhanced Relocation Signalling Transfer

8.3.30.1 General

The procedure is used by the SRNC to transfer DL L3 information to DRNC during enhanced relocation.

This procedure shall use the signalling bearer connection for the relevant UE Context.

8.3.30.2 Successful Operation




Figure 26P: Enhanced Relocation Signalling Transfer procedure, Successful Operation

The procedure consists of the ENHANCED RELOCATION SIGNALLING TRANSFER message sent by the SRNC to the DRNC.

The ENHANCED RELOCATION SIGNALLING TRANSFER message contains the L3 Information and after the receipt of the message, the DRNC shall send the L3 Information on the DCCH.

8.3.30.3 Abnormal Conditions

_

8.3.31 Enhanced Relocation Release

8.3.31.1 General

The procedure is used by the DRNC to signal to the SRNC that resource for CN domain is released due to failure of the enhanced relocation.

This procedure shall use the signalling bearer connection for the relevant UE Context.

8.3.31.2 Successful Operation

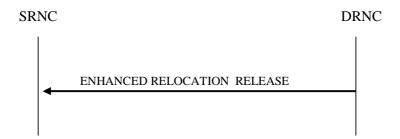


Figure 26Q: Enhanced Relocation Signalling Transfer procedure, Successful Operation

The procedure consists of the ENHANCED RELOCATION RELEASE message sent by the DRNC to the SRNC.

Upon reception of the ENHANCD RELOCATION RELEASE message, the SRNC shall release related resources associated to indicated CN domain(s) by the *Released CN Domain* IE in the message for the UE context.

8.3.31.3 Abnormal Conditions

-

8.3.32 Secondary UL Frequency Reporting [FDD]

8.3.32.1 General

The purpose of this procedure is to inform the DRNS about the activation state of the secondary UL frequency of the UE in Dual Cell E-DCH operation.

This procedure shall use the signalling bearer connection for the relevant UE Context.

8.3.32.2 Successful Operation



Figure 26R: Secondary UL Frequency Reporting procedure

The Secondary UL Frequency Reporting procedure is initiated by sending the SECONDARY UL FREQUENCY REPORT message from the SRNC to the DRNC.

The *Activation Information* IE defines the local activation state of the Secondary uplink frequency of the UE in Dual Cell E-DCH operation.

- If the value of *Uu Activation State* IE is "Activated": the DRNS shall if supported use this information for resource allocation operation of the secondary E-DCH radio link(s), F-DPCH transmission and DPCCH detection.
- If the value of *Uu Activation State* IE is "De-Activated": the DRNS shall if supported use this information for release of the related resources for the secondary E-DCH radio link(s), cease of F-DPCH transmission and DPCCH detection.

8.3.32.3 Abnormal Conditions

_

8.3.33 Secondary UL Frequency Update [FDD]

8.3.33.1 General

The purpose of this procedure is to inform the SRNC about updates to activation state of the secondary UL frequency of the UE in Dual Cell E-DCH operation .

This procedure shall use the signalling bearer connection for the relevant UE context.

8.3.33.2 Successful Operation




Figure 26S: Secondary UL Frequency Update procedure

The Secondary UL Frequency Update procedure is initiated by the DRNS by sending the SECONDARY UL FREQUENCY UPDATE INDICATION message to the SRNC.

If the DRNS needs to update the local activation state of the Secondary uplink frequency of the UE in Dual Cell E-DCH operation, the DRNS shall send SECONDARY UL FREQUENCY UPDATE INDICATION message and include the *Activation Information* IE.

8.3.33.3 Abnormal Conditions

_

8.4 Common Transport Channel Procedures

8.4.1 Common Transport Channel Resources Initialisation

8.4.1.1 General

The Common Transport Channel Resources Initialisation procedure is used by the SRNC for the initialisation of the Common Transport Channel user plane towards the DRNC and/or for the initialisation of the Common Transport Channel resources in the DRNC to be used by a UE.

This procedure shall use the connectionless mode of the signalling bearer.

8.4.1.2 Successful Operation

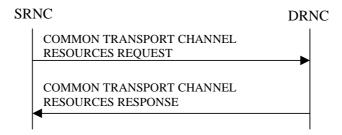


Figure 27: Common Transport Channel Resources Initialisation procedure, Successful Operation

The SRNC initiates the procedure by sending the message COMMON TRANSPORT CHANNEL RESOURCES REQUEST message to the DRNC.

If the value of the *Transport Bearer Request Indicator* IE is set to "Bearer Requested", the DRNC shall store the received *Transport Bearer ID* IE. The DRNC may use the *Transport Layer Address* and *Binding ID* IEs included in the COMMON TRANSPORT CHANNEL RESOURCES REQUEST message received from the SRNC when establishing a transport bearer for the common transport channel. In addition, the DRNC shall include its own *Binding ID* IE and *Transport Layer Address* IE in the COMMON TRANSPORT CHANNEL RESOURCES RESPONSE message.

If the *TNL QoS* IE is included and if ALCAP is not used, the *TNL QoS* IE may be used by the DRNC to determine the transport bearer characteristics to apply in the uplink between the DRNS and the SRNC for the related common transport channels.

If the value of the *Transport Bearer Request Indicator* IE is set to" Bearer not Requested", the DRNC shall use the transport bearer indicated by the *Transport Bearer ID* IE.

If the *C-ID* IE is included in the COMMON TRANSPORT CHANNEL RESOURCES REQUEST message, the DRNC shall allocate a C-RNTI for the indicated cell and include the *C-RNTI* IE in the COMMON TRANSPORT CHANNEL RESOURCES RESPONSE message.

If the *C-ID* IE is included in the COMMON TRANSPORT CHANNEL RESOURCES REQUEST message, the DRNC shall include the *FACH Info for UE Selected S-CCPCH* IE valid for the cell indicated by the *C-ID* IE and the corresponding *C-ID* IE in the COMMON TRANSPORT CHANNEL RESOURCES RESPONSE message. If the *C-ID* IE is not included in the COMMON TRANSPORT CHANNEL RESOURCES REQUEST message, the DRNC shall include the *FACH Info for UE Selected S-CCPCH* IE valid for the cell where the UE is located and the corresponding *C-ID* IE. The DRNC shall include the *FACH Scheduling Priority* IE and *FACH Initial Window Size* IE in the *FACH Flow Control Information* IE of the *FACH Info for UE Selected S-CCPCH* IE for each priority class that the DRNC has determined shall be used. The DRNC may include several *MAC-c/sh SDU Length* IEs for each priority class.

If the DRNS has any RACH and/or FACH [FDD – and/or HS-DSCH] [1.28Mcps TDD – and/or HS-DSCH] resources previously allocated for the UE in another cell than the cell in which resources are currently being allocated, the DRNS shall release the previously allocated RACH and/or FACH resources [FDD – and/or HS-DSCH] [1.28Mcps TDD – and/or HS-DSCH].

If the DRNS has successfully reserved the required resources, the DRNC shall respond to the SRNC with the COMMON TRANSPORT CHANNEL RESOURCES RESPONSE message.

If the *Permanent NAS UE Identity* IE is present in the COMMON TRANSPORT CHANNEL RESOURCES REQUEST message, the DRNS shall store the information for the considered UE Context for the lifetime of the UE Context.

If the COMMON TRANSPORT CHANNEL RESOURCES REQUEST message includes a *C-ID* IE corresponding to a cell reserved for operator use and the Permanent NAS UE Identity is available in the DRNC for the considered UE Context, the DRNC shall use this information to determine whether it can reserve resources on a common transport channel in this cell or not.

If the *MBMS Bearer Service List* IE is included in the COMMON TRANSPORT CHANNEL RESOURCES REQUEST message, the DRNC shall, if supported, perform the UE Linking as specified in [50], section 5.1.6. If an MBMS session for some MBMS bearer services contained in the UE Link is ongoing in the cell identified by the *C-ID* IE, the DRNC shall include in the *Active MBMS Bearer Service List* IE the *Transmission Mode* IE for each of these active MBMS bearer services in the COMMON TRANPORT CHANNEL RESOURCES RESPONSE message.

[FDD – If the COMMON TRANSPORT CHANNEL RESOURCES REQUEST message includes an *Enhanced FACH Support Indicator* IE, the DRNC may include the *Enhanced FACH Information Response* IE in the COMMON TRANSPORT CHANNEL RESOURCES RESPONSE message. If a HS-DSCH RNTI was not previously allocated to the UE or a new HS-DSCH RNTI is allocated to the UE, the DRNC shall include the *HS-DSCH-RNTI* IE in the *Enhanced FACH Information Response* IE. And if Enhanced PCH operation is activated in the cell indicated by the *C-ID* IE, the DRNC shall include the *Priority Queue Information for Enhanced PCH* IE in the *Enhanced FACH Information Response* IE.]

[1.28Mcps TDD – If the COMMON TRANSPORT CHANNEL RESOURCES REQUEST message includes an *Enhanced FACH Support Indicator* IE, the DRNC may include the *Enhanced FACH Information Response* IE in the COMMON TRANSPORT CHANNEL RESOURCES RESPONSE message. If a HS-DSCH RNTI was not previously allocated to the UE or a new HS-DSCH RNTI is allocated to the UE, the DRNC shall include the *HS-DSCH-RNTI* IE in the *Enhanced FACH Information Response* IE. And if Enhanced PCH operation is activated in the cell indicated by the *C-ID* IE, the DRNC shall include the *Priority Queue Information for Enhanced PCH* IE in the *Enhanced FACH Information Response* IE.]

[FDD – If the COMMON TRANSPORT CHANNEL RESOURCES REQUEST message includes an Common E-DCH Support Indicator IE, the DRNC may include the Common E-DCH MAC-d Flow Specific Information IE in the COMMON TRANSPORT CHANNEL RESOURCES RESPONSE message. If the E-DCH MAC-d Flow Multiplexing List for a Common E-DCH MAC-d Flow is configured in DRNC, the DRNC shall include the E-DCH MAC-d Flow Multiplexing List IE in the COMMON TRANSPORT CHANNEL RESOURCES RESPONSE message. If the COMMON TRANSPORT CHANNEL RESOURCES REQUEST message includes the C-ID IE and the Common E-

DCH Support Indicator IE, the DRNC may include the *E-RNTI* IE in the COMMON TRANSPORT CHANNEL RESOURCES RESPONSE message.]

[1.28Mcps TDD – If the COMMON TRANSPORT CHANNEL RESOURCES REQUEST message includes a *Enhanced FACH Support Indicator* IE, the DRNC may include the *Common E-DCH MAC-d Flow Specific Information LCR* IE in the COMMON TRANSPORT CHANNEL RESOURCES RESPONSE message.]

If the COMMON TRANSPORT CHANNEL RESOURCES REQUEST message includes an *HS-DSCH physical layer category* IE, the DRNC may store the information for the considered UE Context for the lifetime of the UE Context.

[FDD – If the COMMON TRANSPORT CHANNEL RESOURES REQUEST message includes an *UE with enhanced HS-SCCH support indicator* IE, the DRNC may store the information for the considered UE Context for the lifetime of the UE context.]

8.4.1.3 Unsuccessful Operation

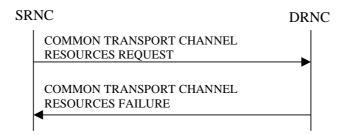


Figure 28: Common Transport Channel Resources Initialisation procedure, Unsuccessful Operation

If the *Transport Bearer Request Indicator* IE is set to "Bearer Requested" and the DRNC is not able to provide a Transport Bearer, the DRNC shall reject the procedure and respond to the SRNC with the COMMON TRANSPORT CHANNEL RESOURCES FAILURE message, including the reason for the failure in the *Cause* IE.

If the COMMON TRANSPORT CHANNEL RESOURCES REQUEST message contains a *C-ID* IE corresponding to a cell reserved for operator use and the Permanent NAS UE Identity is not available for the considered UE Context, the DRNC shall reject the procedure and send the COMMON TRANSPORT CHANNEL RESOURCES FAILURE message, including the reason for the failure in the *Cause* IE.

Typical cause values are:

Radio Network Layer Causes:

- Common Transport Channel Type not Supported;
- Cell reserved for operator use.

Transport Layer Causes:

- Transport Resource Unavailable.

8.4.1.4 Abnormal Conditions

If the COMMON TRANSPORT CHANNEL RESOURCES REQUEST message contains the *Transport Layer Address* IE or the *Binding ID* IE, and not both are present for a transport channel intended to be established, the DRNC shall reject the procedure using the COMMON TRANSPORT CHANNEL RESOURCES FAILURE message.

If ALCAP is not used, if the COMMON TRANSPORT CHANNEL RESOURCES REQUEST message contains the *Transport Bearer Request Indicator* IE set to "Bearer Requested" but does not contain the *Transport Layer Address* IE and the *Binding ID* IE, the DRNC shall reject the procedure using the COMMON TRANSPORT CHANNEL RESOURCES FAILURE message.

8.4.2 Common Transport Channel Resources Release

8.4.2.1 General

This procedure is used by the SRNC to request release of Common Transport Channel Resources for a given UE in the DRNS. The SRNC uses this procedure either to release the UE Context from the DRNC (and thus both the D-RNTI and the C-RNTI) or to release only the C-RNTI.

This procedure shall use the connectionless mode of the signalling bearer.

8.4.2.2 Successful Operation



Figure 29: Common Transport Channel Resources Release procedure, Successful Operation

The SRNC initiates the Common Transport Channel Resources Release procedure by sending the COMMON TRANSPORT CHANNEL RESOURCES RELEASE REQUEST message to the DRNC. Upon receipt of the message the DRNC shall release the UE Context identified by the D-RNTI and all its related RACH and/or FACH resources, unless the UE is using dedicated resources (DCH, [TDD – USCH and/or DSCH]) in the DRNS in which case the DRNC shall release only the C-RNTI and all its related RACH and/or FACH [FDD – and/or HS-DSCH] [1.28Mcps TDD – and/or HS-DSCH] resources allocated for the UE.

8.4.2.3 Abnormal Conditions

-

8.5 Global Procedures

8.5.1 Error Indication

8.5.1.1 General

The Error Indication procedure is initiated by a node to report detected errors in a received message, provided they cannot be reported by an appropriate response message.

This procedure shall use the signalling bearer mode specified below.

8.5.1.2 Successful Operation




Figure 30: Error Indication procedure, Successful Operation

When the conditions defined in clause 10 are fulfilled, the Error Indication procedure is initiated by an ERROR INDICATION message sent from the receiving node. This message shall use the same mode of the signalling bearer and the same signalling bearer connection (if connection oriented) as the message that triggers the procedure.

When the ERROR INDICATION message is sent from a DRNC to an SRNC using connectionless mode of the signalling bearer, the *S-RNTI* IE shall be included in the message if the UE Context addressed by the *D-RNTI* IE which was received in the message triggering the Error Indication procedure exists. When the ERROR INDICATION message is sent from an SRNC to a DRNC using connectionless mode of the signalling bearer, the *D-RNTI* IE shall be included in the message if available.

When a message using connectionless mode of the signalling bearer is received in the DRNC and there is no UE Context in the DRNC as indicated by the *D-RNTI* IE, the DRNC shall include the D-RNTI from the received message in the *D-RNTI* IE and set the *Cause* IE to "Unknown RNTI" in the ERROR INDICATION message, unless another handling is specified in the procedure text for the affected procedure.

When a message using connectionless mode of the signalling bearer is received in the SRNC and there is no UE in the SRNC as indicated by the *S-RNTI* IE, the SRNC shall include the S-RNTI from the received message in the *S-RNTI* IE and set the *Cause* IE to "Unknown RNTI" in the ERROR INDICATION message, unless another handling is specified in the procedure text for the affected procedure.

The ERROR INDICATION message shall include either the *Cause* IE, or the *Criticality Diagnostics* IE, or both the *Cause* IE and the *Criticality Diagnostics* IE to indicate the reason for the error indication.

Typical cause values for the ERROR INDICATION message are:

Protocol Causes:

- Transfer Syntax Error
- Abstract Syntax Error (Reject)
- Abstract Syntax Error (Ignore and Notify)
- Message not Compatible with Receiver State
- Unspecified

8.5.1.2.1 Successful Operation for lur-g

The RNC₁/BSS₁ and RNC₂/BSS₂ shall use the error indication procedure as specified in section 8.5.1.2.

8.5.1.3 Abnormal Conditions

-

8.5.2 Common Measurement Initiation

8.5.2.1 General

This procedure is used by an RNC to request the initiation of measurements of common resources to another RNC. The requesting RNC is referred to as RNC₁ and the RNC to which the request is sent is referred to as RNC₂.

This procedure uses the signalling bearer connection for the relevant Distant RNC Context.

8.5.2.2 Successful Operation




Figure 30A: Common Measurement Initiation procedure, Successful Operation

The procedure is initiated with a COMMON MEASUREMENT INITIATION REQUEST message sent from the RNC₁ to the RNC₂.

Upon receipt, the RNC₂ shall initiate the requested measurement according to the parameters given in the request.

Unless specified below, the meaning of the parameters are given in other specifications.

[TDD – If the [3.84 Mcps TDD and 7.68 Mcps TDD – *Time Slot* IE] [1.28 Mcps – *Time Slot LCR* IE] is present in the COMMON MEASUREMENT INITIATION REQUEST message, the measurement request shall apply to the requested time slot individually.]

Common measurement type

If the Common Measurement Type IE is set to "SFN-SFN Observed Time Difference", then:

- The RNC₂ shall initiate the SFN-SFN Observed Time Difference measurements between the reference cell identified by the *Reference Cell Identifier* IE and the neighbouring cells identified by the *UTRAN Cell Identifier* IE (*UC-ID*) in the *Neighbouring Cell Measurement Information* IE.
- [3.84 Mcps TDD The RNC₂ shall perform the measurement using the time slot specified in the *Time Slot* IE in the *Neighbouring TDD Cell Measurement Information* IE and using the midamble shift and burst type specified in the *Midamble Shift And Burst Type* IE in the *Neighbouring TDD Cell Measurement Information* IE. If *Time Slot* IE and *Midamble Shift And Burst Type* IE are not available in the *Neighbouring TDD Cell Measurement Information* IE, the RNC₂ may use any appropriate time slots, midamble shifts and burst types to make the measurement.]
- [7.68 Mcps TDD The RNC₂ shall perform the measurement using the time slot specified in the *Time Slot* IE in the *Neighbouring TDD Cell Measurement Information 7.68 Mcps* IE and using the midamble shift and burst type specified in the *Midamble Shift And Burst Type 7.68 Mcps* IE in the *Neighbouring TDD Cell Measurement Information 7.68 Mcps* IE. If *Time Slot* IE and *Midamble Shift And Burst Type 7.68 Mcps* IE are not available in the *Neighbouring TDD Cell Measurement Information 7.68 Mcps* IE, the RNC₂ may use any appropriate time slots, midamble shifts and burst types to make the measurement.]

If the *Common Measurement Type* IE is set to "load", the RNC₂ shall initiate measurements of uplink and downlink load on the measured object identified by the *Reference Cell Identifier* IE. If either uplink or downlink load satisfies the requested report characteristics, the RNC₂ shall report the result of both uplink and downlink measurements.

If the *Common Measurement Type* IE is set to "UTRAN GPS Timing of Cell Frames for UE Positioning", "UTRAN GANSS Timing of Cell Frames for UE Positioning", "transmitted carrier power", "received total wide band power", or "UL timeslot ISCP" the RNC₂ shall initiate measurements on the measured object identified by the *Reference Cell Identifier* IE.

If the *Common Measurement Type* IE is set to "UTRAN GANSS Timing of Cell Frames for UE Positioning", then the RNC₂ shall initiate the UTRAN GANSS Timing of Cell Frames measurements using the GNSS system time identified by *GANSS Time ID* IE included in the COMMON MEASUREMENT INITIATION REQUEST message.

- If the *Common Measurement Type* IE is set to "UTRAN GANSS Timing of Cell Frames for UE Positioning" and the *GANSS Time ID* IE is not included in the COMMON MEASUREMENT INITIATION REQUEST message, the RNC₂ shall assume that the corresponding GANSS time is "Galileo" system time.

If the Common Measurement Type IE is set to "RT load", the RNC $_2$ shall initiate measurements of uplink and downlink estimated share of RT (Real Time) traffic of the load of the measured object. If either uplink or downlink RT load satisfies the requested report characteristics, the RNC $_2$ shall report the result of both uplink and downlink measurements.

If the *Common Measurement Type* IE is set to "NRT load Information", the RNC₂ shall initiate measurements of uplink and downlink NRT (Non Real Time) load situation on the measured object. If either uplink or downlink NRT load satisfies the requested report characteristics, the RNC₂ shall report the result of both uplink and downlink measurements.

Report characteristics

The Report Characteristics IE indicates how the reporting of the measurement shall be performed. See also Annex B.

If the *Report Characteristics* IE is set to "On Demand" and if the *SFN* IE is not provided, the RNC₂ shall report the result of the requested measurement immediately in the COMMON MEASUREMENT INITIATION RESPONSE message. If the *SFN* IE is provided, it indicates the frame for which the measurement value shall be provided. The provided measurement value shall be the one reported by the layer 3 filter, referred to as point C in the measurement model [26]. Furthermore, if the *SFN* IE is present and if the *Common Measurement Type* IE is set to "SFN-SFN Observed Time Difference", then the *SFN* IE relates to the Radio Frames of the Reference Cell identified by the *Reference Cell Identifier* IE.

If the *Report Characteristics* IE is set to "Periodic" and if the *SFN* IE is not provided, the RNC₂ shall immediately and periodically initiate a Common Measurement Reporting procedure for this measurement, with a frequency as specified by the *Report Periodicity* IE. If the *SFN* IE is provided, the RNC₂ shall initiate a Common Measurement Reporting procedure for this measurement at the SFN indicated in the *SFN* IE, and shall repeat this initiation periodically thereafter with a frequency as specified by the *Report Periodicity* IE. The provided measurement value shall be the one reported by the layer 3 filter, referred to as point C in the measurement model [26]. Furthermore, if the *SFN* IE is present and if the *Common Measurement Type* IE is set to "SFN-SFN Observed Time Difference", then the *SFN* IE relates to the Radio Frames of the Reference Cell identified by the *Reference Cell Identifier* IE.

If the *Report Characteristics* IE is set to "Event A", the RNC₂ shall initiate the Common Measurement Reporting procedure when the measured entity rises above the requested threshold, as specified by the *Measurement Threshold* IE, and then stays above the threshold for the requested hysteresis time, as specified by the *Measurement Hysteresis Time* IE. If the *Measurement Hysteresis Time* IE is not included, the RNC₂ shall use the value zero for the hysteresis time.

If the *Report Characteristics* IE is set to "Event B", the RNC₂ shall initiate the Common Measurement Reporting procedure when the measured entity falls below the requested threshold, as specified by the *Measurement Threshold* IE, and then stays below the threshold for the requested hysteresis time, as specified by the *Measurement Hysteresis Time* IE. If the *Measurement Hysteresis Time* IE is not included, the RNC₂ shall use the value zero for the hysteresis time.

If the *Report Characteristics* IE is set to "Event C", the RNC₂ shall initiate the Common Measurement Reporting procedure when the measured entity rises more than the requested threshold specified by the *Measurement Increase/Decrease Threshold* IE, and only when this rise occurs within the requested rising time specified by the *Measurement Change Time* IE. After reporting this type of event, the RNC₂ shall not initiate the next C event reporting for the same measurement during the subsequent time specified by the *Measurement Change Time* IE.

If the *Report Characteristics* IE is set to "Event D", the RNC₂ shall initiate the Common Measurement Reporting procedure when the measured entity falls more than the requested threshold specified by the *Measurement Increase/Decrease Threshold* IE, and only when this fall occurs within the requested falling time specified by the *Measurement Change Time* IE. After reporting this type of event,, the RNC₂ shall not initiate the next D event reporting for the same measurement during the subsequent time specified by the *Measurement Change Time* IE.

If the *Report Characteristics* IE is set to "Event E", the RNC₂shall initiate the Common Measurement Reporting procedure when the measured entity rises above the *Measurement Threshold 1* IE and stays above the threshold for the *Measurement Hysteresis Time* IE (Report A). When the conditions for Report A are met and if the *Report Periodicity* IE is provided, the RNC₂ shall initiate the Common Measurement Reporting procedure periodically with the requested report frequency specified by the *Report Periodicity* IE. If the conditions for Report A have been met and the measured entity falls below the *Measurement Threshold 2* IE and stays below the threshold for the *Measurement Hysteresis Time* IE, the RNC₂ shall initiate the Common Measurement Reporting procedure (Report B) and shall terminate any corresponding periodic reporting. If the *Measurement Threshold 2* IE is not present, the RNC₂ shall use the value of the *Measurement Threshold 1* IE instead. If the *Measurement Hysteresis Time* IE is not included, the RNC₂ shall use the value zero as hysteresis times for both Report A and Report B.

If the *Report Characteristics* IE is set to "Event F", the RNC₂ shall initiate the Common Measurement Reporting procedure when the measured entity falls below the *Measurement Threshold 1* IE and stays below the threshold for the *Measurement Hysteresis Time* IE (Report A). When the conditions for Report A are met and if the *Report Periodicity* IE is provided, the RNC₂ shall initiate the Measurement Reporting procedure periodically with the requested report frequency specified by the *Report Periodicity* IE. If the conditions for Report A have been met and the measured entity rises above the *Measurement Threshold 2* IE and stays above the threshold for the *Measurement Hysteresis Time* IE, the RNC₂ shall initiate the Common Measurement Reporting procedure (Report B) and shall terminate any corresponding periodic reporting. If the *Measurement Threshold 2* IE is not present, the RNC₂ shall use the value of the *Measurement Threshold 1* IE instead. If the *Measurement Hysteresis Time* IE is not included, the RNC₂ shall use the value zero as hysteresis times for both Report A and Report B.

If the *Report Characteristics* IE is set to "On Modification" and if the *SFN* IE is not provided, the RNC₂ shall report the result of the requested measurement immediately. If the *SFN* IE is provided, it indicates the frame for which the first measurement value shall be provided. The provided measurement value shall be the one reported by the layer 3 filter, referred to as point C in the measurement model [26]. Furthermore, if the *SFN* IE is present and if the *Common Measurement Type* IE is set to "SFN-SFN Observed Time Difference", then the *SFN* IE relates to the Radio Frames of the Reference Cell identified by the *Reference Cell Identifier* IE. Following the first measurement report, the RNC₂ shall initiate the Common Measurement Reporting procedure in accordance to the following conditions:

- 1. If the Common Measurement Type IE is set to "UTRAN GPS Timing of Cell Frames for UE Positioning":
 - If the $T_{UTRAN-GPS}$ Change Limit IE is included in the $T_{UTRAN-GPS}$ Measurement Threshold Information IE, the RNC₂ shall calculate the change of $T_{UTRAN-GPS}$ value (F_n) each time a new measurement result is received after point C in the measurement model [26]. The RNC₂ shall initiate the Common Measurement Reporting procedure and set n equal to zero when the absolute value of F_n rises above the threshold indicated by the $T_{UTRAN-GPS}$ Change Limit IE. The change of $T_{UTRAN-GPS}$ value (F_n) is calculated according to the following:

 $F_n=0$ for n=0

$$F_n = (M_n - M_{n-1}) \bmod 37158912000000 - ((SFN_n - SFN_{n-1}) \bmod 4096) *10*3.84*10^3*16 + F_{n-1} \qquad \text{for } n > 0$$

 F_n is the change of the $T_{UTRAN\text{-}GPS}$ value expressed in unit [1/16 chip] when n measurement results have been received after the first Common Measurement Reporting at initiation or after the last event was triggered.

M_n is the latest measurement result received after point C in the measurement model [26], measured at SFN_n.

 M_{n-1} is the previous measurement result received after point C in the measurement model [26], measured at SFN_{n-1} .

M₁ is the first measurement result received after point C in the measurement model [26], after first Common Measurement Reporting at initiation or after the last event was triggered.

M₀ is equal to the value reported in the first Common Measurement Reporting at initiation or in the Common Measurement Reporting when the event was triggered.

- If the Predicted T_{UTRAN-GPS} Deviation Limit IE is included in the T_{UTRAN-GPS} Measurement Threshold Information IE, the RNC₂ shall update the P_n and F each time a new measurement result is received after point C in the measurement model [26]. The RNC₂ shall initiate the Common Measurement Reporting procedure and set n equal to zero when F_n rises above the threshold indicated by the Predicted T_{UTRAN-GPS} Deviation Limit IE. The P_n and F_n are calculated according to the following:

 $P_n=b$ for n=0

```
P_n = ((a/16)*((SFN_n - SFN_{n-1}) \bmod 4096)/100 + ((SFN_n - SFN_{n-1}) \bmod 4096)*10*3.84*10^3*16 + P_{n-1}) \bmod 37158912000000 \ for \quad n>0
```

```
F_n = min((M_n - P_n) \text{ mod } 37158912000000, (P_n - M_n) \text{ mod } 37158912000000) for n>0
```

P_n is the predicted T_{UTRAN-GPS} value when n measurement results have been received after the first Common Measurement Reporting at initiation or after the last event was triggered.

A is the last reported T_{UTRAN-GPS} Drift Rate value.

B is the last reported T_{UTRAN-GPS} value.

 F_n is the deviation of the last measurement result from the predicted $T_{UTRAN\text{-}GPS}$ value (P_n) when n measurements have been received after the first Common Measurement Reporting at initiation or after the last event was triggered.

M_n is the latest measurement result received after point C in the measurement model [26], measured at SFN_n.

M₁ is the first measurement result received after point C in the measurement model [26], after first Common Measurement Reporting at initiation or after the last event was triggered.

The $T_{UTRAN-GPS}$ Drift Rate is determined by the RNS₂ in an implementation-dependent way after point B (see model of physical layer measurements in [26]).

- 2. If the Common Measurement Type IE is set to "SFN-SFN Observed Time Difference":
 - If the *SFN-SFN Change Limit* IE is included in the *SFN-SFN Measurement Threshold Information* IE, the RNC₂ shall calculate the change of SFN-SFN value (F_n) each time a new measurement result is received after point C in the measurement model [26]. The RNC₂ shall initiate the Common Measurement Reporting procedure in order to report the particular SFN-SFN measurement which has triggered the event and set n equal to zero when the absolute value of F_n rises above the threshold indicated by the *SFN-SFN Change Limit* IE. The change of the SFN-SFN value is calculated according to the following:

 $F_n=0$ for n=0

$$[FDD - F_n = (M_n - a) \mod 614400$$
 for n>0]

$$[TDD - F_n = (M_n - a) \mod 40960$$
 for n>0]

F_n is the change of the SFN-SFN value expressed in unit [1/16 chip] when n measurement results have been received after the first Common Measurement Reporting at initiation or after the last event was triggered.

A is the last reported SFN-SFN.

M_n is the latest measurement result received after point C in the measurement model [26], measured at SFN_n.

M₁ is the first measurement result received after point C in the measurement model [26], after the first Common Measurement Reporting at initiation or after the last event was triggered.

If the *Predicted SFN-SFN Deviation Limit* IE is included in the *SFN-SFN Measurement Threshold Information* IE, the RNC₂ shall each time a new measurement result is received after point C in the measurement model [26], update the P_n and F_n . The RNC₂ shall initiate the Common Measurement Reporting procedure in order to report the particular SFN-SFN measurement which has triggered the event and set n equal to zero when F_n rises above the threshold indicated by the *Predicted SFN-SFN Deviation Limit* IE. The P_n and F_n are calculated according to the following:

 $P_n=b$ for n=0

$$[FDD - P_n = ((a/16) * ((SFN_n - SFN_{n-1}) \mod 4096)/100 + P_{n-1}) \mod 614400 \quad for \quad n>0]$$

$$[FDD - F_n = min((M_n - P_n) \mod 614400, (P_n - M_n) \mod 614400)]$$
 for n>0

$$[TDD - P_n = ((a/16) * (15*(SFN_n - SFN_{n-1}) \mod 4096 + (TS_n - TS_{n-1}))/1500 + P_{n-1}) \mod 40960 \text{ for } n > 0]$$

$$[TDD - F_n = min((M_n - P_n) \mod 40960, (P_n - M_n) \mod 40960)$$
 for n>0]

 P_n is the predicted SFN-SFN value when n measurement results have been received after the first Common Measurement Reporting at initiation or after the last event was triggered.

A is the last reported SFN-SFN Drift Rate value.

B is the last reported SFN-SFN value.

 F_n is the deviation of the last measurement result from the predicted SFN-SFN value (P_n) when n measurements have been received after first Common Measurement Reporting at initiation or after the last event was triggered.

 M_n is the latest measurement result received after point C in the measurement model [26], measured at the $[TDD-the\ Time\ Slot\ TS_n\ of]$ the Frame SFN_n .

M₁ is the first measurement result received after point C in the measurement model [26], after first Common Measurement Reporting at initiation or after the last event was triggered.

The SFN-SFN Drift Rate is determined by the RNS₂ in an implementation-dependent way after point B (see model of physical layer measurements in [26]).

- 3. If the Common Measurement Type IE is set to "UTRAN GANSS Timing of Cell Frames for UE Positioning":
 - If the $T_{UTRAN-GANSS}$ Change Limit IE is included in the $T_{UTRAN-GANSS}$ Measurement Threshold Information IE, the RNC₂ shall calculate the change of $T_{UTRAN-GANSS}$ value (F_n) each time a new measurement result is received after point C in the measurement model [26]. The RNC₂ shall initiate the Common Measurement Reporting procedure and set n equal to zero when the absolute value of F_n rises above the threshold indicated by the $T_{UTRAN-GANSS}$ Change Limit IE. The change of $T_{UTRAN-GANSS}$ value (F_n) is calculated according to the following:

Fn=0 for n=0

```
Fn = (GAMn - GAMn-1) \bmod 5308416000000 - ((SFNn - SFNn-1) \bmod 4096) *10*3.84*10^3*16 + Fn-1 \\ for n>0
```

- Fn is the change of the TUTRAN-GANSS value expressed in unit [1/16 chip] when n measurement results have been received after the first Common Measurement Reporting at initiation or after the last event was triggered.
- GAMn is the latest GANSS measurement result received after point C in the GANSS measurement model, measured at SFNn.
- GAMn-1 is the previous GANSS measurement result received after point C in the GANSS measurement model, measured at SFNn-1.
- GAM1 is the first GANSS measurement result received after point C in the GANSS measurement model, after the first Common Measurement Reporting at initiation or after the last event was triggered.
- GAM0 is equal to the value reported in the first Common Measurement Reporting at initiation or in the Common Measurement Reporting when the event was triggered.

GANSS measurement model is the timing between cell j and GANSS Time Of Day. $T_{UE\text{-}GANSSj}$ is defined as the time of occurrence of a specified UTRAN event according to GANSS time. The specified UTRAN event is the beginning of a particular frame (identified through its SFN) in the first detected path (in time) of the cell j CPICH, where cell j is a cell chosen by the UE. The reference point for $T_{UE\text{-}GANSSj}$ shall be the antenna connector of the UE.

If the $Predicted\ T_{UTRAN-GANSS}\ Deviation\ Limit\ IE$ is included in the $T_{UTRAN-GANSS}\ Measurement\ Threshold\ Information\ IE$, the RNC₂ shall update the P_n and F each time a new measurement result is received after point C in the measurement model [26]. The RNC₂ shall initiate the Common Measurement Reporting procedure and set n equal to zero when F_n rises above the threshold indicated by the $Predicted\ T_{UTRAN-GANSS}\ Deviation\ Limit\ IE$. The P_n and F_n are calculated according to the following:

```
P_n=b for n=0
```

```
P_n = ((a/16)*((SFN_n - SFN_{n-1}) \bmod 4096)/100 + ((SFN_n - SFN_{n-1}) \bmod 4096)*10*3.84*10^3*16 + P_{n-1}) \bmod 5308416000000 \qquad for n > 0
```

```
F_n = min((GAM_n - P_n) \mod 5308416000000, (P_n - GAM_n) \mod 5308416000000) for n>0
```

P_n is the predicted T_{UTRAN-GANSS} value when n measurement results have been received after the first Common Measurement Reporting at initiation or after the last event was triggered.

A is the last reported T_{UTRAN-GANSS} Drift Rate value.

B is the last reported T_{UTRAN-GANSS} value.

 F_n is the deviation of the last measurement result from the predicted $T_{UTRAN\text{-}GANSS}$ value (P_n) when n measurements have been received after the first Common Measurement Reporting at initiation or after the last event was triggered.

GAM_n is the latest GANSS measurement result received after point C in the GANSS measurement model, measured at SFN_n

GAM₁ is the first GANSS measurement result received after point C in the GANSS measurement model, after the first Common Measurement Reporting at initiation or after the last event was triggered.

The $T_{UTRAN-GANSSS}$ Drift Rate is determined by the RNS₂ in an implementation-dependent way after point B (see model of physical layer measurements in [26]).

If the *Report Characteristics* IE is not set to "On Demand", the RNC₂ is required to perform reporting for a common measurement object, in accordance with the conditions provided in the COMMON MEASUREMENT INITIATION REQUEST message, as long as the object exists. If no common measurement object(s) for which a measurement is defined exists any more, the RNC₂ shall terminate the measurement locally without reporting this to RNC₁.

If at the start of the measurement, the reporting criteria are fulfilled for any of Event A, Event B, Event E or Event F, the RNC₂ shall initiate a Measurement Reporting procedure immediately, and then continue with the measurements as specified in the COMMON MEASUREMENT INITIATION REQUEST message.

Common measurement accuracy

If the Common Measurement Type IE is set to "UTRAN GPS Timing of Cell Frames for UE Positioning", then the RNC₂ shall use the $T_{UTRAN-GPS}$ Measurement Accuracy Class IE included in the Common Measurement Accuracy IE according to the following:.

- If the $T_{UTRAN-GPS}$ Measurement Accuracy Class IE indicates "Class A", then the concerned RNC₂ shall perform the measurement with the highest supported accuracy within the accuracy classes A, B or C.
- If the $T_{UTRAN-GPS}$ Measurement Accuracy Class IE indicates the "Class B", then the concerned RNC₂ shall perform the measurements with the highest supported accuracy within the accuracy classes B and C.
- If the $T_{UTRAN-GPS}$ Measurement Accuracy Class IE indicates "Class C", then the concerned RNC₂ shall perform the measurements with the highest supported accuracy according to class C.

If the *Common Measurement Type* IE is set to "SFN-SFN Observed Time Difference", then the concerned RNC₂ shall initiate the SFN-SFN observed Time Difference measurements between the reference cell identified by *UC-ID* IE and the neighbouring cells identified by their UC-ID. The *Report Characteristics* IE applies to each of these measurements.

If the *Common Measurement Type* IE is set to "UTRAN GANSS Timing of Cell Frames for UE positioning", then the RNC₂ shall use the $T_{UTRAN-GANSS}$ Measurement Accuracy Class IE included in the Common Measurement Accuracy IE according to the following:

- If the $T_{UTRAN-GANSS}$ Measurement Accuracy Class IE indicates "Class A", then the concerned RNC₂ shall perform the measurement with the highest supported accuracy within the accuracy classes A, B or C.
- If the $T_{UTRAN-GANSS}$ Measurement Accuracy Class IE indicates the "Class B", then the concerned RNC₂ shall perform the measurements with the highest supported accuracy within the accuracy classes B and C.
- If the $T_{UTRAN-GANSS}$ Measurement Accuracy Class IE indicates "Class C", then the concerned RNC₂ shall perform the measurements with the highest supported accuracy according to class C.

Higher layer filtering

The *Measurement Filter Coefficient* IE indicates how filtering of the measurement values shall be performed before measurement event evaluation and reporting.

The averaging shall be performed according to the following formula.

$$F_n = (1-a) \cdot F_{n-1} + a \cdot M_n$$

The variables in the formula are defined as follows

 F_n is the updated filtered measurement result

 F_{n-1} is the old filtered measurement result

 M_n is the latest received measurement result from physical layer measurements, the unit used for M_n is the same unit as the reported unit in the COMMON MEASUREMENT INITIATION RESPONSE, COMMON MEASUREMENT REPORT messages or the unit used in the event evaluation (i.e. same unit as for Fn).

 $A = \frac{1}{2}(k^2)$, where k is the parameter received in the *Measurement Filter Coefficient* IE. If the *Measurement Filter Coefficient* IE is not present, a shall be set to 1 (no filtering).

In order to initialise the averaging filter, F_0 is set to M_1 when the first measurement result from the physical layer measurement is received.

Measurement Recovery Behavior:

If the *Measurement Recovery Behavior* IE is included in the COMMON MEASUREMENT INITIATION REQUEST message, the RNC₂ shall, if Measurement Recovery Behavior is supported, include the *Measurement Recovery Support Indicator* IE in the COMMON MEASUREMENT INITIATION RESPONSE message and perform the Measurement Recovery Behavior as described in subclause 8.5.3.2.

Response message

If the RNC₂ was able to initiate the measurement requested by RNC, it shall respond with the COMMON MEASUREMENT INITIATION RESPONSE message. The message shall include the same Measurement ID that was used in the COMMON MEASUREMENT INITIATION REQUEST message.

In the case in which the Report Characteristics IE is set to "On Demand" or "On Modification":

- The COMMON MEASUREMENT INITIATION RESPONSE message shall include the *Common Measurement Object Type* IE containing the measurement result. It shall also include the *Common Measurement Achieved Accuracy* IE if the *Common Measurement Type* IE is set to "UTRAN GPS Timing of Cell Frames for UE positioning" or "UTRAN GANSS Timing of Cell Frames for UE positioning".
- If the *Common Measurement Type* IE is not set to "SFN-SFN Observed Time Difference" and if the *SFN Reporting Indicator* IE is set to "FN Reporting Required", then the RNC₂ shall include the *SFN* IE in the COMMON MEASUREMENT INITIATION RESPONSE message,. The reported SFN shall be the SFN at the time when the measurement value was reported by the layer 3 filter, referred to as point C in the measurement model [26]. If the *Common Measurement Type* IE is set to "SFN-SFN Observed Time Difference", then the *SFN Reporting Indicator* IE is ignored.
- If the Common Measurement Type IE is set to "SFN-SFN Observed Time Difference", then the RNC₂ shall report all the available measurements in the Successful Neighbouring cell SFN-SFN Observed Time Difference Measurement Information IE, and the RNC₂ shall report the neighbouring cells with no measurement result available in the Unsuccessful Neighbouring cell SFN-SFN Observed Time Difference Measurement Information IE. For all available measurement results, the RNC₂ shall include in the Successful Neighbouring Cell SFN-SFN Observed Time Difference Measurement Information IE the SFN-SFN Quality IE and the SFN-SFN Drift Rate Quality IE, if available.

If the *Common Measurement Type* IE is set to "UTRAN GPS Timing of Cell Frames for UE Positioning" and the *Report Characteristics* IE is set to "On Demand" or "On Modification", the RNC₂ shall include in the $T_{UTRAN-GPS}$ *Measurement Value Information* IE the $T_{UTRAN-GPS}$ *Quality* IE and the $T_{UTRAN-GPS}$ *Drift Rate Quality* IE, if available.

If the Common Measurement Type IE is set to "UTRAN GANSS Timing of Cell Frames for UE Positioning" and the Report Characteristics IE is set to "On Demand" or "On Modification", the RNC₂ shall include in the $T_{UTRAN-GANSS}$ Measurement Value Information IE, the $T_{UTRAN-GANSS}$ Quality IE and the $T_{UTRAN-GANSS}$ Drift Rate Quality IE, if available.

8.5.2.2.1 Successful Operation for lur-g

The procedure is initiated with a COMMON MEASUREMENT INITIATION REQUEST message sent from the RNC₁ to the BSS₂ or from the BSS₁ to the RNC₂/BSS₂.

Upon receipt, the RNC₂/BSS₂ shall initiate the requested measurement according to the parameters given in the request.

Common measurement type on Iur-g

If the Common Measurement Type IE is set to "load", the RNC₂/BSS₂ shall initiate measurements and report results as described in section 8.5.2.2.

If the Common Measurement Type IE is set to "RT load", the RNC₂/BSS₂ shall initiate measurements and report results as described in section 8.5.2.2.

If the *Common Measurement Type* IE is set to "NRT load Information", the RNC₂/BSS₂ shall initiate measurements and report results as described in section 8.5.2.2.

Report characteristics on Iur-g

The *Report Characteristics* IE indicates how the reporting of the measurement shall be performed. This IE is used as described in section 8.5.2.2.

Response message for Iur-g

If the RNC₂/BSS₂ was able to initiate the measurement requested by RNC₁/BSS₁ it shall respond with the COMMON MEASUREMENT INITIATION RESPONSE message sent. The message shall include the same Measurement ID that was used in the measurement request. Only in the case when the *Report Characteristics* IE is set to "On Demand", the COMMON MEASUREMENT INITIATION RESPONSE message shall contain the measurement result.

8.5.2.3 Unsuccessful Operation




Figure 30B: Common Measurement Initiation procedure, Unsuccessful Operation

If the requested measurement cannot be initiated, the RNC₂ shall send a COMMON MEASUREMENT INITIATION FAILURE message. The message shall include the same *Measurement ID* IE that was used in the COMMON MEASUREMENT INITIATION REQUEST message and shall include the *Cause* IE set to an appropriate value.

Typical cause values are as follows:

Radio Network Layer Cause

- Measurement not supported for the object.
- Measurement Temporarily not Available

8.5.2.4 Abnormal Conditions

If the COMMON MEASUREMENT INITIATION REQUEST message contains the *SFN-SFN Measurement Threshold Information* IE (in the *Measurement Threshold* IE contained in the *Report Characteristics* IE) and it does not contain at least one IE, the RNC₂ shall reject the procedure using the COMMON MEASUREMENT INITIATION FAILURE message.

If the COMMON MEASUREMENT INITIATION REQUEST message contains the $T_{UTRAN-GPS}$ Measurement Threshold Information IE (in the Measurement Threshold IE contained in the Report Characteristics IE) and it does not contain at least one IE, the RNC₂ shall reject the procedure using the COMMON MEASUREMENT INITIATION FAILURE message.

If the COMMON MEASUREMENT INITIATION REQUEST message contains the $T_{UTRAN-GANSS}$ Measurement Threshold Information IE (in the Measurement Threshold IE contained in the Report Characteristics IE) and it does not contain at least one IE, the RNC₂ shall reject the procedure using the COMMON MEASUREMENT INITIATION FAILURE message.

If the Common Measurement Type IE is set to "UTRAN GPS Timing of Cell Frames for UE positioning", but the $T_{UTRAN-GPS}$ Measurement Accuracy Class IE in the Common Measurement Accuracy IE is not included in the COMMON

MEASUREMENT INITIATION REQUEST message, the RNC₂ shall reject the Common Measurement Initiation procedure using the COMMON MEASUREMENT INITIATION FAILURE message.

If the Common Measurement Type IE is set to "UTRAN GANSS Timing of Cell Frames for UE positioning", but the $T_{UTRAN-GANSS}$ Measurement Accuracy Class IE in the Common Measurement Accuracy IE is not included in the COMMON MEASUREMENT INITIATION REQUEST message, the RNC₂ shall reject the Common Measurement Initiation procedure using the COMMON MEASUREMENT INITIATION FAILURE message.

If the Common Measurement Type received in the *Common Measurement Type* IE is not "load", "RT load" or "NRT load Information", and if the Common Measurement Type received in the *Common Measurement Type* IE is not defined in ref. [11] or [15] to be measured on the Common Measurement Object Type indicated in the COMMON MEASUREMENT INITIATION REQUEST message the RNC₂ shall reject the Common Measurement Initiation procedure using the COMMON MEASUREMENT INITIATION FAILURE message.

If the *Common Measurement Type* IE is set to "SFN-SFN Observed Time Difference", but the *Neighbouring Cell Measurement Information* IE is not received in the COMMON MEASUREMENT INITIATION REQUEST message, the RNC₂ shall reject the Common Measurement Initiation procedure using the COMMON MEASUREMENT INITIATION FAILURE message.

The allowed combinations of the Common Measurement Type and Report Characteristics Type are shown in the table below marked with "X". For not allowed combinations, the RNC₂ shall reject the Common Measurement Initiation procedure using the COMMON MEASUREMENT INITIATION FAILURE message.

Table 5: Allowed Common Measurement Type and Report Characteristics Type Combinations

| Common measurement type | Report characteristics type | | | | | | | | |
|--|-----------------------------|----------|---------|---------|---------|---------|---------|---------|--------------------|
| | On Demand | Periodic | Event A | Event B | Event C | Event D | Event E | Event F | On Modification |
| Received total wide band power | X | X | X | X | Х | Х | X | Х | |
| Transmitted Carrier Power | Х | X | Х | X | Х | X | Х | Х | |
| UL Timeslot ISCP | Х | Х | Х | Х | Х | Х | Х | Х | |
| Load | Х | Х | Х | Х | Х | Х | Х | Х | |
| UTRAN GPS Timing of Cell Frames for UE Positioning | Х | Х | | | | | | | Х |
| SFN-SFN Observed Time Difference | Х | Х | | | | | | | Х |
| RT load | X | X | Х | Х | Х | Х | Х | Χ | |
| NRT load Information | Х | Х | Х | Х | Х | Х | Х | Х | |
| UpPTS interference | X | X | Χ | Χ | Χ | Χ | X | Χ | |
| UTRAN GANSS Timing of Cell Frames for UE Positioning | Х | X | | | | | | | Х |

[TDD – If the Common Measurement Type requires the Time Slot Information but the [3.84Mcps TDD and 7.68 Mcps TDD – *Time Slot* IE] [1.28Mcps TDD – *Time Slot LCR* IE] is not provided in the COMMON MEASUREMENT INITIATION REQUEST message the RNS₂ shall reject the Common Measurement Initiation procedure using the COMMON MEASUREMENT INITIATION FAILURE message.]

If the *SFN* IE is included in the COMMON MEASUREMENT INITIATION REQUEST message and the *Report Characteristics* IE is other than "Periodic", "On Demand" or "On Modification", the RNS₂ shall reject the Common Measurement Initiation procedure using the COMMON MEASUREMENT INITIATION FAILURE message.

8.5.2.4.1 Abnormal Conditions for lur-g

The measurements which can be requested on the Iur and Iur-g interfaces are shown in the table below marked with "X".

Table 6: Allowed Common measurement type on lur and lur-g interfaces

| Common Measurement Type | Interface | | |
|--------------------------------|-----------|-------|--|
| | lur | lur-g | |
| Received total wide band power | X | | |
| Transmitted Carrier Power | X | | |
| UL Timeslot ISCP | X | | |
| Load | X | X | |
| UTRAN GPS Timing of Cell | Х | | |
| Frames for LCS | | | |
| SFN-SFN Observed Time | Х | | |
| Difference | | | |
| RT load | X | X | |
| NRT load Information | X | Χ | |
| UTRAN GANSS Timing of Cell | Х | | |
| Frames for UE Positioning | | | |

If the RNC₂ receives from the BSS₁ a COMMON MEASUREMENT INITIATION REQUEST message in which a measurement, which is not applicable on the Iur-g interface, is requested, the RNC₂ shall reject the Common Measurement Initiation procedure.

If the BSS_2 receives from the BSS_1/RNC_1 a COMMON MEASUREMENT INITIATION REQUEST message in which a measurement, which is not applicable on the Iur-g interface, is requested, the BSS_2 shall reject the Common Measurement Initiation procedure.

If the RNC₂ receives from the BSS₁ a COMMON MEASUREMENT INITIATION REQUEST message in which the SFN reporting indicator IE is set to "FN Reporting Required", the RNC₂ shall ignore that IE.

If the BSS₂ receives from the BSS₁ / RNC₁ a COMMON MEASUREMENT INITIATION REQUEST message in which the *SFN reporting indicator* IE is set to "FN Reporting Required", the BSS₂ shall ignore that IE.

The allowed combinations of the Common measurement type and Report characteristics type are shown in the table in section 8.5.2.4 marked with "X". For not allowed combinations, the RNC₂/BSS₂ shall reject the Common Measurement Initiation procedure.

8.5.3 Common Measurement Reporting

8.5.3.1 General

This procedure is used by an RNC to report the result of measurements requested by another RNC using the Common Measurement Initiation.

This procedure uses the signalling bearer connection for the relevant Distant RNC Context.

8.5.3.2 Successful Operation



Figure 30C: Common Measurement Reporting procedure, Successful Operation

If the requested measurement reporting criteria are met, the RNC₂ shall initiate the Common Measurement Reporting procedure. Unless specified below, the meaning of the parameters are given in other specifications.

The *Measurement ID* IE shall be set to the Measurement ID provided by RNC_1 when initiating the measurement with the Common Measurement Initiation procedure.

If the achieved measurement accuracy does not fulfil the given accuracy requirement (see ref. [23] and [24]) or the measurement is temporarily not available in case Measurement Recovery Behavior is supported, the *Common Measurement Value Information* IE shall indicate Measurement not Available. If the RNC₂ was configured to perform the Measurement Recovery Behavior, the RNC₂ shall indicate Measurement Available to the RNC₁ when the achieved measurement accuracy again fulfils the given accuracy requirement (see ref. [23] and [24]) and include the *Measurement Recovery Report Indicator* IE in the COMMON MEASUREMENT REPORT message if the requested measurement reporting criteria are not met.

For measurements included in the Successful Neighbouring Cell SFN-SFN Observed Time Difference Measurement Information IE, the RNC₂ shall include the SFN-SFN Quality IE and the SFN-SFN Drift Rate Quality IE if available.

If the Common Measurement Type provided by RNC₁ when initiating the measurement with the Common Measurement Initiation procedure was "UTRAN GPS Timing of Cell Frames for UE Positioning", then the RNC₂ shall include in the $T_{UTRAN-GPS}$ Measurement Value Information IE the $T_{UTRAN-GPS}$ Quality IE and the $T_{UTRAN-GPS}$ Drift Rate Quality IE, if available.

If the Common Measurement Type provided by RNC₁ when initiating the measurement with the Common Measurement Initiation procedure was "UTRAN GANSS Timing of Cell Frames for UE Positioning", then the RNC₂ shall include in the $T_{UTRAN-GANSS}$ Measurement Value Information IE the $T_{UTRAN-GANSS}$ Quality IE and the $T_{UTRAN-GANSS}$ Drift Rate Quality IE, if available.

8.5.3.2.1 Successful Operation for lur-g

If the requested measurement reporting criteria are met, the RNC₂/BSS₂ shall initiate a Measurement Reporting procedure. Unless specified below, the meaning of the parameters are given in other specifications.

The *Common Measurement ID* IE shall be set to the Common Measurement ID provided by RNC₁/BSS₁ when initiating the measurement with the Common Measurement Initiation procedure.

If the Common measurement type provided by RNC₁ when initiating the measurement with the Common Measurement Initiation procedure was "SFN-SFN Observed Time Difference", then RNC₂ shall include in the COMMON MEASUREMENT REPORT all the available measurements in the *Successful Neighbouring cell SFN-SFN Observed Time Difference Measurement Information* IE and shall include the neighbouring cells with no measurement result available in the *Unsuccessful Neighbouring cell SFN-SFN Observed Time Difference Measurement Information* IE.

If the Common measurement type provided by RNC₁ when initiating the measurement with the Common Measurement Initiation procedure was not set to "SFN-SFN Observed Time Difference" and the SFN Reporting Indicator when initiating the measurement was set to "FN Reporting Required", the RNC₂ shall include the SFN IE in the COMMON MEASUREMENT REPORT message. The reported SFN shall be the SFN at the time when the measurement value was reported by the layer 3 filter, referred to as point C in the measurement model [26]. If the Common Measurement Type IE is set to "SFN-SFN Observed Time Difference", then the SFN Reporting Indicator IE is ignored.

8.5.3.3 Abnormal Conditions

8.5.4 Common Measurement Termination

8.5.4.1 General

This procedure is used by an RNC to terminate a measurement previously requested by the Common Measurement Initiation procedure.

This procedure uses the signalling bearer connection for the relevant Distant RNC Context.

8.5.4.2 Successful Operation



Figure 30D: Common Measurement Termination procedure, Successful Operation

This procedure is initiated with a COMMON MEASUREMENT TERMINATION REQUEST message.

Upon receipt, RNC₂ shall terminate reporting of common measurements corresponding to the received *Measurement ID* IE.

8.5.4.2.1 Successful Operation for lur-g

The RNC_1/BSS_1 and RNC_2/BSS_2 shall use the Common Measurement Termination procedure as specified in section 8.5.4.2.

8.5.4.3 Abnormal Conditions

-

8.5.5 Common Measurement Failure

8.5.5.1 General

This procedure is used by an RNC to notify another RNC that a measurement previously requested by the Common Measurement Initiation procedure can no longer be reported.

This procedure uses the signalling bearer connection for the relevant Distant RNC Context.

8.5.5.2 Successful Operation



Figure 30E: Common Measurement Failure procedure, Successful Operation

This procedure is initiated with a COMMON MEASUREMENT FAILURE INDICATION message, sent from RNC₂ to RNC₁ to inform the RNC₁ that a previously requested measurement can no longer be reported. RNC₂ has locally terminated the indicated measurement. The RNC₂ shall include in the COMMON MEASUREMENT FAILURE INDICATION message the reason for the failure in the *Cause* IE.

8.5.5.2.1 Successful Operation for lur-g

The RNC₁/BSS₁ and RNC₂/BSS₂ shall use the Common Measurement Failure procedure as specified in section 8.5.5.2.

8.5.5.3 Abnormal Conditions

-

8.5.6 Information Exchange Initiation

8.5.6.1 General

This procedure is used by an RNC to request the initiation of an information exchange with another RNC.

This procedure uses the signalling bearer connection for the relevant Distant RNC Context.

8.5.6.2 Successful Operation




Figure 30F: Information Exchange Initiation procedure, Successful Operation

The procedure is initiated with an INFORMATION EXCHANGE INITIATION REQUEST message sent from RNC₁ to RNC₂.

Upon receipt, the RNC₂ shall provide the requested information according to the parameters given in the request. Unless specified below, the meaning of the parameters are given in other specifications.

If the *Information Exchange Object Type* is set to "MBMS Bearer Service" and the *Information Type Item* IE is set to "MBMS Bearer Service Full Address", the RNC₂ shall report for each TMGI included in the received *MBMS Bearer Service Identifiers List* IE, the Access Point Name and the IP Multicast Address corresponding to this TMGI in the *MBMS Bearer Service Identifiers List* IE in the INFORMATION EXCHANGE INITIATION RESPONSE message.

[FDD – If the *Information Exchange Object Type* is set to "MBMS Bearer Service in MBMS Cell" and the *Information Type Item* IE is set to "MBMS Counting Information", the RNC₂ shall perform counting in cells as defined in [50] and report in the *Counting Result* IE for each TMGI included in the received *MBMS Bearer Service Identifiers List* IE for each cell included in the received *MBMS Cell List* IE either the counting information or, if relevant counting information is not available in RNC₂ [50], the value "0" in the INFORMATION EXCHANGE INITIATION RESPONSE message.]

[FDD – If the *Information Exchange Object Type* is set to "MBMS Bearer Service" in MBMS Cell" and the *Information Type Item* IE is set to "MBMS Transmission Mode", the RNC₂ shall report for each TMGI included in the received *MBMS Bearer Service Identifiers List* IE for each cell included in the received *MBMS Cell List* IE, the transmission mode for each TMGI in the cells of RNC₂ that have a neighbour relation to the cells received in *MBMS Cell List* IE as defined in [50] in the INFORMATION EXCHANGE INITIATION RESPONSE message. If no cells of RNC₂ have a neighbour relation to a cell received in *MBMS Cell List* IE for a TMGI the value "Not Provided" shall be used]

[FDD – If the *Information Exchange Object Type* is set to "MBMS Cell" and the *Information Type Item* IE is set to "MBMS Neighbouring Cell Information", the RNC₂ shall report for each cell included in the received *MBMS Cell List* IE, the MBMS radio bearer information for each cells in the INFORMATION EXCHANGE INITIATION RESPONSE message.]

[FDD – If the *Information Exchange Object Type* is set to "MBMS Bearer Service in MBMS Cell" and the *Information Type Item* IE is set to "MBMS RLC Sequence Number", the RNC₂ shall report for each TMGI included in the received *MBMS Bearer Service Identifiers List* IE for each cell included in the received *MBMS Cell List* IE, the RLC sequence number for each TMGI for the indicated cells in the INFORMATION EXCHANGE INITIATION RESPONSE message.]

If the Information Type IE contains a GANSS Generic Data IE, at least one of the GANSS Navigation Model And Time Recovery, GANSS Time Model GNSS-GNSS, GANSS UTC Model, GANSS Almanac, GANSS Real Time Integrity, GANSS Data Bit Assistance, GANSS Additional Navigation Models And Time Recovery, GANSS Additional UTC Models, GANSS Auxiliary Information IEs shall be present in the GANSS Generic Data IE.

- If the *GANSS Generic Data* IE does not contain the *GANSS ID* IE, the RNC₂ shall assume that the corresponding GANSS is "Galileo".

Information Report Characteristics:

The Information Report Characteristics IE indicates how the reporting of the information shall be performed.

If the *Information Report Characteristics* IE is set to "On Demand", the RNC₂ shall report the requested information immediately.

If the *Information Report Characteristics* IE is set to "Periodic", the RNC₂ shall report the requested information immediately and then shall periodically initiate the Information Reporting procedure for all the requested information, with the report frequency indicated by the *Information Report Periodicity* IE.

If the *Information Report Characteristics* IE is set to "On Modification", the RNC₂ shall report the requested information immediately if available. If the requested information is not available at the moment of receiving the INFORMATION EXCHANGE INITIATION REQUEST message, but expected to become available after some acquisition time, the RNC₂ shall initiate the Information Reporting procedure when the requested information becomes available. The RNC₂ shall then initiate the Information Reporting procedure in accordance to the following conditions:

- If the *Information Type Item* IE is set to "IPDL Parameters", the RNC₂ shall initiate the Information Reporting procedure when any change in the parameters occurs.
- If the *Information Type Item* IE is set to "DGPS Corrections", the RNC₂ shall initiate the Information Reporting procedure for this specific Information Type when either the PRC has drifted from the previously reported value more than the threshold indicated in the *PRC Deviation* IE in the *Information Threshold* IE or a change has occurred in the IODE.
- If the *Information Type Item* IE is set to "GPS Information" and the *GPS Information Item* IE includes "GPS Navigation Model & Recovery Assistance", the RNC₂ shall initiate the Information Reporting procedure for this specific GPS Information Item when a change has occurred regarding either the IODC or the list of visible satellites, identified by the *Sat ID* IEs.
- If the *Information Type Item* IE is set to "GPS Information" and the *GPS Information Item* IE includes "GPS Ionospheric Model", the RNC₂ shall initiate the Information Reporting procedure for this specific GPS Information Item when any change has occurred.
- If the *Information Type Item* IE is set to "GPS Information" and the *GPS Information Item* IE includes "GPS UTC Model", the RNC₂ shall initiate the Information Reporting procedure for this specific GPS Information Item when a change has occurred in the t_{ot} or WN_t parameter.
- If the *Information Type Item* IE is set to "GPS Information" and the *GPS Information Item* IE includes "GPS Almanac", the RNC₂ shall initiate the Information Reporting procedure for this specific GPS Information Item when a change in the t_{oa} or WN_a parameter has occurred.
- If the *Information Type Item* IE is set to "GPS Information" and the *GPS Information Item* IE includes "GPS Real-Time Integrity", the RNC₂ shall initiate the Information Reporting procedure for this specific GPS Information Item when any change has occurred.
- If the *Information Type* IE is set to "Cell Capacity Class", the RNC₂ shall initiate the Information Reporting procedure for uplink and downlink cell capacity class when any change has occurred. If either uplink or downlink cell capacity class satisfies the requested report characteristics, the RNC₂ shall report the result of both uplink and downlink cell capacity information.
- If any of the above *Information Type* IEs becomes temporarily unavailable, the RNC₂ shall initiate the Information Reporting procedure for this specific Information Item by indicating "Information Not Available" in the *Requested Data Value Information* IE. If the Information becomes available again, the RNC₂ shall initiate the Information Reporting procedure for this specific Information.
- If the *Information Type* IE is set to "NACC related data", the RNC₂ shall initiate the Information Reporting procedure for NACC related data if any change has occurred.
- If the *Information Type* IE is set to "Inter-frequency Cell Information", the RNC₂ shall initiate the Information Reporting procedure for this specific Information Item when any change has occurred to the inter-frequency cell information broadcasted in the SIB11 or SIB12.

- If the *Information Type Item* IE is set to "DGANSS Corrections", the RNC₂ shall initiate the Information Reporting procedure for this specific Information Type when either the PRC has drifted from the previously reported value more than the threshold indicated in the *PRC Deviation* IE in the *Information Threshold* IE or a change has occurred in the IODE.
- If the *Information Type Item* IE is set to "GANSS Information" and the *GANSS Information* IE includes the *GANSS Navigation Model And Time Recovery* IE, the RNC₂ shall initiate the Information Reporting procedure for this specific GANSS Information Item when a change has occurred regarding either the IOD or the list of visible satellites, identified by the *Sat ID* IEs.
- If the *Information Type Item* IE is set to "GANSS Information" and the *GANSS Information* IE includes the *GANSS Ionospheric Model* IE, the RNC₂ shall initiate the Information Reporting procedure for this specific GANSS Information Item when any change has occurred.
- If the *Information Type Item* IE is set to "GANSS Information" and the *GANSS Information* IE includes the *GANSS UTC Model* IE, the RNC₂ shall initiate the Information Reporting procedure for this specific GANSS Information Item when a change has occurred in the t_{ot} or WN_t parameter.
- If the *Information Type Item* IE is set to "GANSS Information" and the *GANSS Information* IE includes the *GANSS Almanac* IE, the RNC₂ shall initiate the Information Reporting procedure for this specific GANSS Information Item when a change in the T_{oa}, IOD_a, or Week Number parameter has occurred.
- If the *Information Type Item* IE is set to "GANSS Information" and the *GANSS Information* IE includes the *GANSS Real Time Integrity* IE, the RNC₂ shall initiate the Information Reporting procedure for this specific GANSS Information Item when any change has occurred.
- If the *Information Type Item* IE is set to "GANSS Information" and the *GANSS Information* IE includes the *GANSS Data Bit Assistance* IE, the RNC₂ shall initiate the Information Reporting procedure for this specific GANSS Information Item when any change has occurred.
- If the *Information Type Item* IE is set to "MBMS Transmission Mode", the RNC₂ shall initiate the Information Reporting procedure when any change in the parameter occurs.
- If the *Information Type Item* IE is set to "MBMS Neighbouring Cell Information", the RNC₂ shall initiate the Information Reporting procedure when any change in the parameters occurs.
- If the *Information Type Item* IE is set to "GANSS Information" and the *GANSS Information* IE includes the *GANSS Additional Navigation Models And Time Recovery* IE, the RNC₂ shall initiate the Information Reporting procedure for this specific GANSS Information item when a change has occurred regarding either the IOD or the list of visible satellites, identified by the *Sat ID* IEs.
- If the *Information Type Item* IE is set to "GANSS Information" and the *GANSS Information* IE includes the *GANSS Additional Ionospheric Model* IE, the RNC₂ shall initiate the Information Reporting procedure for this specific GANSS Information item when any change has occurred.
- If the *Information Type Item* IE is set to "GANSS Information" and the *GANSS Information* IE includes the *GANSS Additional UTC Models* IE, the RNC₂ shall initiate the Information Reporting procedure for this specific GANSS Information item when a change has occurred in the t_{ot}, WN_{ot}, WN_t, or N^A parameter.
- If the *Information Type Item* IE is set to "GANSS Information" and the *GANSS Information* IE includes the *GANSS Earth Orientation Parameters* IE, the RNC₂ shall initiate the Information Reporting procedure for this specific GANSS Information item when a change has occurred in the t_{EOP} parameter.
- If the *Information Type Item* IE is set to "GANSS Information" and the *GANSS Information* IE includes the *GANSS Auxiliary Information* IE, the RNC₂ shall initiate the Information Reporting procedure for this specific GANSS Information item when a change has occurred in the *Signals Available* or *Channel Number* IE parameter.

Response message:

If the RNC₂ is able to determine the information requested by the RNC₁, it shall respond with the INFORMATION EXCHANGE INITIATION RESPONSE message. The message shall include the *Information Exchange ID* IE set to the same value that was included in the INFORMATION EXCHANGE INITIATION REQUEST message. When the *Report Characteristics* IE is set to or "On Modification" or "Periodic", the INFORMATION EXCHANGE INITIATION RESPONSE message shall contain the *Requested Data Value* IE if the data are available. When the

Report Characteristics IE is set to "On Demand", the INFORMATION EXCHANGE INITIATION RESPONSE message shall contain the Requested Data Value IE.

If the Requested DataValue IE contains the GANSS Common Data IE, at least one of the GANSS Ionospheric Model, GANSS RX Pos, GANSS Additional Ionospheric Model, or GANSS Earth Orientation Parameters IEs shall be present.

Any GANSS Generic Data IE associated with a given GANSS included in the Requested DataValue IE shall contain at least one of the DGANSS Corrections, GANSS Navigation Model And Time Recovery, GANSS Time Model, GANSS UTC Model, GANSS Almanac, GANSS Real Time Integrity, GANSS Data Bit Assistance, GANSS Additional Time Models, GANSS Additional Navigation Models And Time Recovery, GANSS Additional UTC Models, or GANSS Auxiliary Information IEs.

- If the GANSS Generic Data IE does not contain the GANSS ID IE, the corresponding GANSS is "Galileo".
- The *DGANSS Corrections* IE contains one or several *DGANSS Information* IE(s), each of them associated with a GANSS Signal. A *DGANSS Information* IE for a particular GANSS that does not contain the *GANSS Signal ID* IE is by default associated with the default signal defined in [16], clause 10.3.3.45a.
- The *GANSS Real Time Integrity* IE contains one or several *Satellite Information* IEs, each of them associated with a satellite and a GANSS Signal. A *Satellite Information* IE for a particular GANSS that does not contain the *Bad GANSS Signal ID* IE is by default associated with all the signals of the corresponding satellite (see [53, 55, 56, 57, 58, 59, 60]).

If the *Information Type Item* IE is set to "GANSS Information" and the *GANSS Information* IE includes the *GANSS Time Model GNSS-GNSS* IE with exactly one bit set to value "1", the RNC₂ shall include the *GANSS Time Model* IE in the *Requested Data Value* IE with the requested time information.

If the *Information Type Item* IE is set to "GANSS Information" and the *GANSS Information* IE includes the *GANSS Time Model GNSS-GNSS* IE with more than one bit set to value "1", the RNC₂ shall include the *GANSS Additional Time Models* IE in *Requested Data Value* IE with the requested time information for each GANSS.

If the *Information Type Item* IE is set to "DGPS Corrections", the RNC₂ shall include the *DGPS Corrections* IE in *Requested Data Value* IE with the *DGNSS Validity Period* IE included, if available.

If the *Information Type Item* IE is set to "DGANSS Corrections", the Node B shall include the *DGANSS Corrections* IE in *Requested Data Value* IE with the *DGNSS Validity Period* IE included, if available.

8.5.6.2.1 Successful Operation for lur-g

The procedure is initiated with an INFORMATION EXCHANGE INITIATION REQUEST message sent from BSS₁ to BSS₂/RNC₂ or by RNC₁ to BSS₂.

Upon receipt, the BSS₂/RNC₂ shall provide the requested information according to the parameters given in the request. Unless specified below, the meaning of the parameters are given in other specifications.

Information Report Characteristics on Iur-g:

If the *Information Type Item* IE is set to "Cell Capacity Class", the RNC₂/BSS₂ shall initiate measurements and report results as described in section 8.5.6.2.

The *Information Report Characteristics* IE indicates how the reporting of the information shall be performed. This IE is used as described in section 8.5.6.2.

8.5.6.3 Unsuccessful Operation

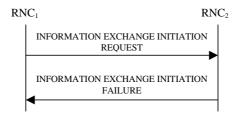


Figure 30G: Information Exchange Initiation procedure, Unsuccessful Operation

If the requested Information Type received in the *Information Type* IE indicates a type of information that RNC₂ cannot provide, the RNC₂ shall reject the Information Exchange Initiation procedure.

If the requested information provision cannot be accessed, the RNC₂ shall reject the procedure and shall send the INFORMATION EXCHANGE INITIATION FAILURE message.

The message shall include the *Information Exchange ID* IE set to the same value that was used in the INFORMATION EXCHANGE INITIATION REQUEST message and the *Cause* IE set to an appropriate value.

Typical cause values are as follows:

Radio Network Layer Cause:

- Information temporarily not available.
- Information Provision not supported for the object.

8.5.6.4 Abnormal Conditions

If the *Information Report Characteristics* IE is set to "On Modification", and the *Information Type Item* IE is set to "DGPS Corrections", but the *Information Threshold* IE is not received in the INFORMATION EXCHANGE INITIATION REQUEST message, the RNC₂ shall reject the Information Exchange Initiation procedure and shall send the INFORMATION EXCHANGE INITIATION FAILURE message.

If the *Information Exchange Object Type* IE is set to a value other than "GSM Cell" and the *Information Type Item* IE set to "NACC related data" the RNC₂ shall reject the Information Exchange Initiation procedure and shall send the INFORMATION EXCHANGE INITIATION FAILURE message.

If the *Information Type Item* IE is set to the value "MBMS Bearer Service Full Address" and the *Information Exchange Object Type* IE is not set to "MBMS Bearer Service", the RNC₂ shall reject the Information Exchange Initiation procedure and shall send the INFORMATION EXCHANGE INITIATION FAILURE message.

The allowed combinations of the Information type and Information Report Characteristics type are shown in the table below marked with "X". For not allowed combinations, the RNC₂ shall reject the Information Exchange Initiation procedure using the INFORMATION EXCHANGE INITIATION FAILURE message.

Table 6a: Allowed Information Type and Information Report Characteristics type combinations

| Туре | Information Report Characteristics Type | | | | |
|--------------------------------------|---|----------|-----------------|--|--|
| | On Demand | Periodic | On Modification | | |
| UTRAN Access Point Position with | Χ | | | | |
| Altitude Information | | | | | |
| UTRAN Access Point Position | Χ | | | | |
| IPDL Parameters | Χ | X | X | | |
| GPS Information | Χ | X | X | | |
| DGPS Corrections | Χ | Χ | X | | |
| GPS RX Pos | Χ | | | | |
| SFN-SFN Measurement Reference Point | Χ | | | | |
| Position | | | | | |
| Cell Capacity Class | Χ | | X | | |
| NACC related data | Χ | | X | | |
| MBMS Bearer Service Full Address | Χ | | | | |
| Inter-frequency Cell Information | Χ | | X | | |
| GANSS Information | Χ | X | X | | |
| DGANSS Corrections | Χ | Χ | X | | |
| GANSS RX Pos | Χ | | | | |
| MBMS Counting Information [FDD only] | Χ | | | | |
| MBMS Transmission Mode [FDD only] | | | X | | |
| MBMS Neighbouring Cell Information | Χ | | X | | |
| [FDD only] | | | | | |
| MBMS RLC Sequence Number | Χ | | | | |
| [FDD only] | | | | | |

8.5.6.4.1 Abnormal Conditions for lur-g

The information types that can be requested on the Iur and Iur-g interfaces are shown in the table below marked with "X". For information types that are not applicable on the Iur-g interface, the BSS shall reject the Information Exchange Initiation procedure.

Table 7: Allowed Information types on lur and lur-g interfaces

| Information Type | Interface | |
|---|-----------|-------|
| | lur | lur-g |
| UTRAN Access Point Position with Altitude Information | X | |
| UTRAN Access Point Position | X | |
| IPDL Parameters | X | |
| DGPS Corrections | X | |
| GPS Information | X | |
| GPS RX Pos | X | |
| SFN-SFN Measurement Reference Point Position | X | |
| Cell Capacity Class | X | X |
| NACC related data | X | |
| MBMS Bearer Service Full Address | X | |
| Inter-frequency Cell Information | X | |
| DGANSS Corrections | X | |
| GANSS Information | X | |
| GANSS RX Pos | X | |
| MBMS Counting Information [FDD only] | X | |
| MBMS Transmission Mode [FDD only] | X | |
| MBMS Neighbouring Cell Information [FDD only] | X | |
| MBMS RLC Sequence Number [FDD only] | X | |

8.5.7 Information Reporting

8.5.7.1 General

This procedure is used by a RNC to report the result of information requested by another RNC using the Information Exchange Initiation.

This procedure uses the signalling bearer connection for the relevant Distant RNC Context.

8.5.7.2 Successful Operation



Figure 30H: Information Reporting procedure, Successful Operation

If the requested information reporting criteria are met, the RNC₂ shall initiate an Information Reporting procedure. Unless specified below, the meaning of the parameters are given in other specifications.

The *Information Exchange ID* IE shall be set to the Information Exchange ID provided by the RNC_1 when initiating the information exchange with the Information Exchange Initiation procedure.

The Requested Data Value IE shall include at least one IE containing the data to be reported.

8.5.7.2.1 Successful Operation for lur-g

The RNC₁/BSS₁ and RNC₂/BSS₂ shall use the Information Reporting procedure as specified in section 8.5.7.2.

8.5.7.3 Abnormal Conditions

-

8.5.8 Information Exchange Termination

8.5.8.1 General

This procedure is used by a RNC to terminate the information exchange requested using the Information Exchange Initiation.

This procedure uses the signalling bearer connection for the relevant Distant RNC Context.

8.5.8.2 Successful Operation



Figure 30I: Information Exchange Termination procedure, Successful Operation

This procedure is initiated with a INFORMATION EXCHANGE TERMINATION REQUEST message.

Upon receipt, the RNC₂ shall terminate the information exchange corresponding to the *Information Exchange ID* IE provided by the RNC₁ when initiating the information exchange with the Information Exchange Initiation procedure.

8.5.8.2.1 Successful Operation for lur-g

The RNC_1/BSS_1 and RNC_2/BSS_2 shall use the Information Exchange Termination procedure as specified in section 8.5.8.2.

8.5.8.3 Abnormal Conditions

-

8.5.9 Information Exchange Failure

8.5.9.1 General

This procedure is used by a RNC to notify another that the information exchange it previously requested using the Information Exchange Initiation can no longer be reported.

This procedure uses the signalling bearer connection for the relevant Distant RNC Context.

8.5.9.2 Successful Operation



Figure 30J: Information Exchange Failure procedure, Successful Operation

This procedure is initiated with a INFORMATION EXCHANGE FAILURE INDICATION message, sent from the RNC₂ to the RNC₁, to inform the RNC₁ that information previously requested by the Information Exchange Initiation procedure can no longer be reported. The RNC₂ shall include in the INFORMATION EXCHANGE FAILURE INDICATION message the *Information Exchange ID* IE set to the same value provided by the RNC₁ when initiating the information exchange with the Information Exchange Initiation procedure, and the RNC₂ shall include the *Cause* IE set to an appropriate value.

Typical cause values are as follows:

Radio Network Layer Cause:

Information temporarily not available.

8.5.9.2.1 Successful Operation for lur-g

The RNC₁/BSS₁ and RNC₂/BSS₂ shall use the Information Exchange Failure procedure as specified in section 8.5.9.2.

8.5.10 Reset

8.5.10.1 General

The purpose of the reset procedure is to align the resources in RNC₁ and RNC₂ in the event of an abnormal failure.

The procedure uses connectionless signalling.

8.5.10.2 Successful Operation

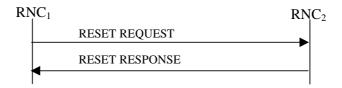


Figure 30K: Reset procedure, Successful Operation

The procedure is initiated with a RESET REQUEST message sent from the RNC₁ to the RNC₂.

If the *Reset Indicator* IE is set to "Context", then:

- For all indicated UE Contexts identified by the *S-RNTI* IE, the RNC₁ in the role of DRNC, shall remove all the indicated UE Contexts and all the radio resources allocated for these UE Contexts. In addition, the RNC₂ shall take actions according to Annex D.2.
- For all indicated UE Contexts identified by the *D-RNTI* IE, the RNC2 in the role of SRNC, shall remove the information related to the RNC1 for all indicated UE Contexts and the radio resources allocated for these UE Contexts.

If the Reset Indicator IE is set to "Context Group", then:

- For all indicated UE Context Groups identified by the *S-RNTI Group* IE, the RNC₂ in the role of DRNC, shall remove all the indicated UE Contexts and all the radio resources allocated for these UE Contexts. In addition, the RNC2 shall take actions according to Annex D.2.

If the *Reset Indicator* IE is set to "All Contexts", then the RNC₂ shall:

- In the role of DRNC, remove all the UE Contexts for which the RNC₁ is the SRNC and all the radio resources allocated for these UE Contexts. In addition, the RNC₂ shall take actions according to Annex D.2.
- In the role of SRNC, remove the information related to the RNC₁ for all the UE Contexts and all the radio resources allocated for these UE Contexts.

For all the removed UE Contexts and for all the UE Contexts for which the RNC_2 has removed information related to the RNC_1 , the RNC_2 shall also initiate release of the dedicated or common user plane resources that were involved in these UE Contexts. After clearing all related resources, the RNC_2 shall return the RESET RESPONSE message to the RNC_1 .

8.5.10.3 Abnormal Conditions

If the RESET message is received, any other ongoing procedure (except another Reset procedure) on same Iur interface related to a context indicated explicitly or implicitly in the message shall be aborted.

8.5.11 Direct Information Transfer

8.5.11.1 General

This procedure is used by an RNC to transfer information to another RNC spontaneously.

This procedure shall use the connectionless mode of signalling bearer.

8.5.11.2 Successful Operation



Figure 30L: Direct Information Transfer procedure, Successful Operation

The procedure is initiated with an DIRECT INFORMATION TRANSFER message sent from RNC₁ to RNC₂.

If the initiating RNC of this procedure is RNC₁, RNC₁ shall provide appropriate information in the *Provided Information* IE.

MBMS Channel Type Indication:

At the start time of a session for an MBMS bearer service, if the RNC₁ is in the DRNC role for some Ues whose UE Link contains the concerned MBMS bearer service and whose SRNC is RNC₂ and if the channel type is determined by the RNC₁ for certain cells in the DRNS, the procedure shall be initiated by the RNC₁ to the RNC₂. In this case, the RNC₁ shall include in the *Provided Information* IE the *Channel Type Information* IE in the DIRECT INFORMATION TRANSFER message.

During a session of an MBMS bearer service, if the RNC₁ is in the DRNC role for some Ues whose UE Link contains the concerned MBMS bearer service and whose SRNC is RNC₂, then the RNC₁ may initiate this procedure to indicate channel type change for the MBMS bearer service in certain cells. In this case, the RNC₁ shall include in the *Provided Information* IE the *Channel Type Information* IE in the DIRECT INFORMATION TRANSFER message.

The RNC₁ shall include the available information within the *PTM Cell List* IE, the *PTP Cell List* IE and/or the *Not Provided Cell List* IE in the *Channel Type Information* IE.

MBMS Preferred Frequency Layer Indication:

At the start time of a session for an MBMS bearer service, if the RNC₁ is in the DRNC role for at least one CELL_DCH UE whose UE Link contains the concerned MBMS bearer service and whose SRNC is RNC₂ and if the preferred frequency layer is determined by the RNC₁ for certain cells that host at least one of these CELL_DCH Ues whose SRNC is RNC₂, the procedure shall be initiated by the RNC₁ to the RNC₂. In this case, the RNC₁ shall include in the *Provided Information* IE the *Preferred Frequency Layer Information* IE in the DIRECT INFORMATION TRANSFER message.

If some of the cells controlled by RNC₁ that host at least one of these CELL_DCH Ues whose SRNC is RNC₂ are configured with different preferred frequencies, the *Additional Preferred Frequency* IE as well as *Default Preferred Frequency* IE shall be included in the *Preferred Frequency Layer Information* IE. In this case, for each preferred frequency different from the *Default Preferred Frequency* IE, one *Additional Preferred Frequency* IE shall be included containing at least one *Corresponding Cells* IE.

8.6 MBMS Procedures

8.6.1 MBMS Attach

8.6.1.1 General

The MBMS Attach procedure is used by the SRNC to either create a UE Link/URA Link in the DRNC or inform the DRNC about any addition of one or several MBMS bearer services in an already stored UE Link or URA Link.

This procedure shall use the signalling bearer mode specified below.

8.6.1.2 Successful Operation



Figure 31: MBMS Attach procedure, Successful Operation

The SRNC initiates the procedure by sending the message MBMS ATTACH COMMAND message to the DRNC.

When the UE is utilising one or more radio links in the DRNC, the message shall be sent using the connection oriented service of the signalling bearer and no further identification of the UE Context in the DRNC is required. If the UE is not utilising any radio link, the message shall be sent using the connectionless service of the signalling bearer.

If no *UE State* IE is included in the message or the *UE State* IE is set to "CELL_FACH/CELL_PCH", the DRNC shall perform the UE Linking as specified in [50], section 5.1.6.

If the UE State IE is set to "URA_PCH", the DRNC shall perform the URA Linking as specified in [50], section 5.1.10.

8.6.1.3 Abnormal Conditions

-

8.6.2 MBMS Detach

8.6.2.1 General

The MBMS Detach procedure is used by the SRNC to either delete a UE Link/URA Link in the DRNC or to inform DRNC about any removal of one or several MBMS bearer services in an already stored UE link or URA Link.

This procedure shall use the signalling bearer mode specified below.

8.6.2.2 Successful Operation



Figure 32: MBMS Detach procedure, Successful Operation

The SRNC initiates the procedure by sending the message MBMS DETACH COMMAND message to the DRNC.

When the UE is utilising one or more radio links in the DRNC, the message shall be sent using the connection oriented service of the signalling bearer and no further identification of the UE Context in the DRNC is required. If the UE is not utilising any radio link, the message shall be sent using the connectionless service of the signalling bearer.

If no *UE State* IE is included in the message or the *UE State* IE is set to "CELL_FACH/CELL_PCH", the DRNC shall perform the UE De-linking as specified in [50], section 5.1.6.

If the *UE State* IE is set to "URA_PCH", the DRNC shall perform the URA De-linking as specified in [50], section 5.1.10.

8.6.2.3 Abnormal Conditions

_

9 Elements for RNSAP Communication

9.1 Message Functional Definition and Content

9.1.1 General

This subclause defines the structure of the messages required for the RNSAP protocol in tabular format. The corresponding ASN.1 definition is presented in subclause 9.3. In case there is contradiction between the tabular format in subclause 9.1 and the ASN.1 definition, the ASN.1 shall take precedence, except for the definition of conditions for the presence of conditional IEs, in which the tabular format shall take precedence.

NOTE: The messages have been defined in accordance to the guidelines specified in [28].

9.1.2 Message Contents

9.1.2.1 Presence

An information element can be of the following types:

| M | IEs marked as Mandatory (M) shall always be included in the message. |
|---|---|
| 0 | IEs marked as Optional (O) may or may not be included in the message. |
| С | IEs marked as Conditional I shall be included in a message only if the condition is satisfied. Otherwise the IE |
| | shall not be included. |

In the case of an Information Element group, the group is preceded by a name for the info group (in bold). It is also indicated how many times a group may be repeated in the message and whether the group is conditional. Each group may be also repeated within one message. The presence field of the Information Elements inside one group defines if the Information Element is mandatory, optional or conditional if the group is present.

9.1.2.2 Criticality

Each information element or Group of information elements may have criticality information applied to it. Following cases are possible:

| - | No criticality information is applied explicitly. | | | | | |
|--------|---|--|--|--|--|--|
| YES | Criticality information is applied. 'YES' is usable only for non-repeatable information elements. | | | | | |
| GLOBAL | The information element and all its repetitions together have one common criticality information. | | | | | |
| | 'GLOBAL' is usable only for repeatable information elements. | | | | | |
| EACH | Each repetition of the information element has its own criticality information. It is not allowed to assign | | | | | |
| | different criticality values to the repetitions. 'EACH' is usable only for repeatable information elements. | | | | | |

9.1.2.3 Range

The Range column indicates the allowed number of copies of repetitive IEs/IE groups.

9.1.2.4 Assigned Criticality

This column provides the actual criticality information as defined in subclause 10.3.2, if applicable.

9.1.3 RADIO LINK SETUP REQUEST

9.1.3.1 FDD Message

| IE/Group Name | Presence | Range | IE Type and Reference | Semantics Description | Criticality | Assigned Criticality |
|---|------------------|-------|-----------------------------|--|-------------|-------------------------|
| Message Type | М | | 9.2.1.40 | | YES | reject |
| Transaction ID | M | | 9.2.1.59 | | _ | • |
| SRNC-ID | M | | RNC-ID 9.2.1.50 | If the Extended SRNC-ID IE is included in the message, the SRNC-ID IE shall be ignored. | YES | reject |
| S-RNTI | M | | 9.2.1.53 | | YES | reject |
| D-RNTI | 0 | | 9.2.1.24 | | YES | reject |
| Allowed Queuing Time | 0 | | 9.2.1.2 | | YES | reject |
| UL DPCH Information | | 1 | | | YES | reject |
| >UL Scrambling Code | M | | 9.2.2.53 | | _ | |
| >Min UL Channelisation Code Length | М | | 9.2.2.25 | | _ | |
| >Max Number of UL DPDCHs | C – CodeLen | | 9.2.2.24 | | _ | |
| >Puncture Limit | M | | 9.2.1.46 | For the UL. | _ | |
| >TFCS | M | | 9.2.1.63 | | _ | |
| >UL DPCCH Slot Format | M | | 9.2.2.52 | | _ | |
| >Uplink SIR Target | 0 | | Uplink SIR | | _ | |
| z opiiiik on c raigot | | | 9.2.1.69 | | | |
| >Diversity mode | М | | 9.2.2.8 | | _ | |
| >Not Used | 0 | | NULL | | _ | |
| >Not Used | 0 | | NULL | | _ | |
| >DPC Mode | 0 | | 9.2.2.12A | | YES | reject |
| >UL DPDCH Indicator for E- DCH operation | 0 | | 9.2.2.52A | This IE may be present without the presence of the <i>E-DPCH</i> <i>Information</i> IE | YES | reject |
| DL DPCH Information | | 01 | | | YES | reject |
| >TFCS | М | | | | _ | |
| | | | 9.2.1.63 | | | |
| >DL DPCH Slot Format | M | | 9.2.2.9 | | _ | |
| >Number of DL | М | | 9.2.2.26A | | _ | |
| Channelisation Codes | 1 | | | | | |
| >TFCI Signalling Mode | M | | 9.2.2.46 | | _ | |
| >TFCI Presence | C- SlotFormat | | 9.2.1.55 | | _ | |
| >Multiplexing Position | M | | 9.2.2.26 | | _ | |
| >Power Offset Information | 1 | 1 | | | _ | |
| >>P01 | M | | Power Offset 9.2.2.30 | Power offset for the TFCI bits. | _ | |
| >>PO2 | M | | Power Offset 9.2.2.30 | Power offset for the TPC bits. | _ | |
| >>PO3 | М | | Power Offset 9.2.2.30 | Power offset for the pilot bits. | _ | |
| >FDD TPC Downlink Step Size | M | | 9.2.2.16 | | _ | |

| IE/Group Name | Presence | Range | IE Type and Reference | Semantics Description | Criticality | Assigned Criticality |
|--|--------------------------|-----------------------------------|--|--------------------------|-------------|-------------------------|
| >Limited Power Increase | М | | 9.2.2.21A | | _ | |
| >Inner Loop DL PC Status | М | | 9.2.2.21a | | _ | |
| DCH Information | М | | DCH FDD Information 9.2.2.4A | | YES | reject |
| RL Information | | 1 <maxno ofRLs></maxno | 0.2.2.17 | | EACH | notify |
| >RL ID | М | | 9.2.1.49 | | _ | |
| >C-ID | М | | 9.2.1.6 | | _ | |
| >First RLS Indicator | М | | 9.2.2.16A | | _ | |
| >Frame Offset | М | | 9.2.1.30 | | _ | |
| >Chip Offset | М | | 9.2.2.1 | | _ | |
| >Propagation Delay | 0 | | 9.2.2.33 | | _ | |
| >Diversity Control Field | C – NotFirstRL | | 9.2.1.20 | | _ | |
| >Initial DL TX Power | 0 | | DL Power 9.2.1.21A | | _ | |
| >Primary CPICH Ec/No | 0 | | 9.2.2.32 | | _ | |
| >Not Used | 0 | | NULL | | _ | |
| >Transmit Diversity Indicator | C – Diversity mode | | 9.2.2.48 | | _ | |
| >Enhanced Primary CPICH Ec/No | 0 | | 9.2.2.131 | | YES | ignore |
| >RL Specific DCH Information | 0 | | 9.2.1.49A | | YES | ignore |
| >Delayed Activation | 0 | | 9.2.1.19Aa | | YES | reject |
| >Cell Portion ID | 0 | | 9.2.2.E | | YES | ignore |
| >RL specific E-DCH Information | 0 | | 9.2.2.35a | | YES | reject |
| >E-DCH RL Indication | 0 | | 9.2.2.4E | | YES | reject |
| >Extended Propagation Delay | 0 | | 9.2.2.33a | | YES | ignore |
| >Synchronisation Indicator | 0 | | 9.2.2.45A | | YES | reject |
| >HS-DSCH Preconfiguration Setup | 0 | | 9.2.2.100 | | YES | ignore |
| >Non-Serving RL Preconfiguration Setup | 0 | | 9.2.2.124 | | YES | ignore |
| Transmission Gap Pattern Sequence Information | 0 | | 9.2.2.47A | | YES | reject |
| Active Pattern Sequence Information | 0 | | 9.2.2.A | | YES | reject |
| Permanent NAS UE Identity | 0 | | 9.2.1.73 | | YES | ignore |
| DL Power Balancing Information | 0 | | 9.2.2.10A | | YES | ignore |
| HS-DSCH Information | 0 | | HS-DSCH FDD Information 9.2.2.19a | | YES | reject |
| HS-PDSCH RL ID | C – InfoHSDS CH | | RL ID 9.2.1.49 | | YES | reject |
| MBMS Bearer Service List | | 0 <maxno ofMBMS></maxno | | | GLOBAL | notify |
| >TMGI | M | | 9.2.1.80 | | | |
| E-DPCH Information | | 01 | | | YES | reject |
| >Maximum Set of E- DPDCHs | М | | 9.2.2.24e | | | |
| >Puncture Limit | М | | 9.2.1.46 | | _ | |
| >E-TFCS Information | М | | 9.2.2.4G | | _ | |
| >E-TTI | М | | 9.2.2.4J | | _ | |
| >E-DPCCH Power Offset | M | | 9.2.2.4K | | _ | |
| >E-RGCH 2-Index-Step Threshold | М | | 9.2.2.64 | | | |

| IE/Group Name | Presence | Range | IE Type and Reference | Semantics Description | Criticality | Assigned Criticality |
|---|----------------|--|---------------------------------|---|-------------|-------------------------|
| >E-RGCH 3-Index-Step | М | | 9.2.2.65 | | _ | |
| Threshold | | | 0.000 | | | |
| >HARQ Info for E-DCH | M | | 9.2.2.66 9.2.2.19C | | _ | |
| >HS-DSCH Configured Indicator | | | | | _ | |
| > Minimum Reduced E- DPDCH Gain Factor | 0 | | 9.2.2.102 | | YES | ignore |
| E-DCH FDD Information | C- EDCHInfo | | 9.2.2.4B | | YES | reject |
| Serving E-DCH RL | 0 | | 9.2.2.38C | | YES | reject |
| F-DPCH Information | | 01 | | | YES | reject |
| >Power Offset Information | | 1 | | | _ | |
| >>P02 | M | | Power Offset 9.2.2.30 | This IE shall be ignored by DRNS. | _ | |
| >FDD TPC Downlink Step Size | М | | 9.2.2.16 | | _ | |
| >Limited Power Increase | М | | 9.2.2.21A | | | |
| >Inner Loop DL PC Status | М | | 9.2.2.21a | | _ | |
| >F-DPCH Slot Format Support Request | 0 | | 9.2.2.86 | | YES | reject |
| >F-DPCH Slot Format | 0 | | 9.2.2.85 | | YES | Ignore |
| Initial DL DPCH Timing Adjustment Allowed | 0 | | 9.2.2.21b | | YES | ignore |
| DCH Indicator For E-DCH- HSDPA Operation | 0 | | 9.2.2.67 | | YES | reject |
| Serving Cell Change CFN | 0 | | CFN 9.2.1.9 | | YES | reject |
| Continuous Packet Connectivity DTX-DRX Information | 0 | | 9.2.2.72 | | YES | reject |
| Continuous Packet Connectivity HS-SCCH less Information | 0 | | 9.2.2.74 | | YES | reject |
| Extended SRNC-ID | 0 | | Extended RNC-ID 9.2.1.50a | The Extended SRNC-ID IE shall be used if the RNC identity has a value larger than 4095. | YES | reject |
| Additional HS Cell Information RL Setup | | 0 <maxno ofHSDSC H-1></maxno | | For secondary serving HS- DSCH cell. Max 1 in this 3GPP release. | EACH | reject |
| >HS-PDSCH RL ID | М | | RL ID 9.2.1.49 | | _ | |
| >C-ID | М | | 9.2.1.6 | | _ | |
| >HS-DSCH Secondary Serving Information | М | | 9.2.2.19aa | | | |
| UE Aggregate Maximum Bit Rate | 0 | | 9.2.1.137 | | YES | ignore |
| Additional E-DCH Cell Information RL Setup Req | | 01 | | For E-DCH on multiple frequencies in this DRNS. | YES | reject |
| >Multicell E-DCH | М | | 9.2.2.113 | | _ | |
| Transport Bearer Mode | | | | | | |

| IE/Group Name | Presence | Range | IE Type and Reference | Semantics Description | Criticality | Assigned Criticality |
|---|----------|--|-----------------------------|---|-------------|-------------------------|
| >Additional E-DCH Cell Information Setup | | 1 <maxno ofEDCH- 1></maxno | | E-DCH on Secondary uplink frequency – max 1 in this 3GPP release. | - | |
| >> Additional E-DCH FDD Setup Information | М | | 9.2.2.110 | | - | |

| Condition | Explanation |
|----------------|---|
| CodeLen | The IE shall be present if Min UL Channelisation Code length IE |
| | equals to 4 |
| SlotFormat | The IE shall be present if the DL DPCH Slot Format IE is equal to |
| | any of the values from 12 to 16. |
| NotFirstRL | The IE shall be present if the RL is not the first one in the RL |
| | Information IE. |
| Diversity mode | The IE shall be present if <i>Diversity Mode</i> IE in <i>UL DPCH Information</i> |
| | IE is not equal to "none". |
| InfoHSDSCH | This IE shall be present if HS-DSCH Information IE is present. |
| EDCHInfo | This IE shall be present if <i>E-DPCH Information</i> IE is present. |

| Range bound | Explanation |
|-----------------|---|
| maxnoofRLs | Maximum number of RLs for one UE. |
| maxnoofMBMS | Maximum number of MBMS bearer services that a UE can join. |
| maxnoofHSDSCH-1 | Maximum number of Secondary Serving HS-DSCH cells for one UE. |
| maxnoofEDCH-1 | Maximum number of uplink frequencies -1 for E-DCH for one UE |

9.1.3.2 TDD Message

| IE/Group Name | Presence | Range | IE Type and | Semantics Description | Criticality | Assigned Criticality |
|--|----------|-------|--------------------|---|-------------|----------------------|
| | | | Reference | _ | | _ |
| Message Type | M | | 9.2.1.40 | | YES | reject |
| Transaction ID | M | | 9.2.1.59 | | _ | |
| SRNC-ID | M | | RNC-ID 9.2.1.50 | If the Extended SRNC-ID IE is included in the message, the SRNC-ID IE shall be ignored. | YES | reject |
| S-RNTI | M | | 9.2.1.53 | | YES | reject |
| D-RNTI | 0 | | 9.2.1.24 | | YES | reject |
| UL Physical Channel Information | | 1 | | | YES | reject |
| >Maximum Number of Timeslots | М | | 9.2.3.3A | For the UL | - | |
| >Minimum Spreading Factor | М | | 9.2.3.4A | For the UL | _ | |
| >Maximum Number of UL Physical Channels per Timeslot | М | | 9.2.3.3B | | - | |
| >Support of 8PSK | 0 | | 9.2.3.7H | Applicable to 1.28Mcps TDD only | YES | ignore |
| >Minimum Spreading Factor 7.68Mcps | 0 | | 9.2.3.19 | Applicable to 7.68Mcps TDD only | YES | ignore |
| DL Physical Channel Information | | 1 | | | YES | reject |
| >Maximum Number of Timeslots | М | | 9.2.3.3A | For the DL | _ | |
| >Minimum Spreading Factor | М | | 9.2.3.4A | For the DL | - | |
| >Maximum Number of DL Physical Channels | M | | 9.2.3.3C | | _ | |
| >Maximum Number of DL Physical Channels per Timeslot | 0 | | 9.2.3.3D | | YES | ignore |
| >Support of 8PSK | 0 | | 9.2.3.7H | Applicable to 1.28Mcps TDD only | YES | ignore |
| >Support of PLCCH | 0 | | 9.2.3.16 | Applicable to 1.28Mcps TDD only | YES | ignore |

| >Minimum Spreading Factor 7.68Mcps | 0 | | 9.2.3.19 | Applicable to 7.68Mcps TDD only | YES | ignore |
|---|---|--|-------------------------------------|---|------|--------|
| >Maximum Number of DL Physical Channels 7.68Mcps | 0 | | 9.2.3.20 | Applicable to 7.68Mcps TDD only | YES | ignore |
| >Maximum Number of DL Physical Channels per Timeslot 7.68Mcps | 0 | | 9.2.3.21 | Applicable to 7.68Mcps TDD only | YES | ignore |
| Allowed Queuing Time | 0 | | 9.2.1.2 | | YES | reject |
| UL CCTrCH Information | | 0 <maxn oofCCTr CHs></maxn | 0.22 | For DCH and USCH | EACH | notify |
| >CCTrCH ID | M | | 9.2.3.2 | | _ | |
| >TFCS | M | | 9.2.1.63 | For the UL. | _ | |
| >TFCI Coding | M | | 9.2.3.11 | | _ | |
| >Puncture Limit | M | | 9.2.1.46 | | _ | |
| >TDD TPC Uplink Step Size | 0 | | 9.2.3.10a | Mandatory for 1.28Mcps TDD, not applicable to 3.84Mcps TDD or 7.68Mcps TDD | YES | reject |
| DL CCTrCH Information | | 0 <maxn oofCCTr CHs></maxn | | For DCH and DSCH | EACH | notify |
| >CCTrCH ID | М | | 9.2.3.2 | | _ | |
| >TFCS | М | | 9.2.1.63 | For the DL. | _ | |
| >TFCI Coding | М | | 9.2.3.11 | | _ | |
| >Puncture Limit | М | | 9.2.1.46 | | _ | |
| >TDD TPC Downlink Step Size | М | | 9.2.3.10 | | - | |
| >TPC CCTrCH List | | 0 <maxn oCCTrC Hs></maxn | | List of uplink CCTrCH which provide TPC | - | |
| >>TPC CCTrCH ID | М | | CCTrCH ID 9.2.3.2 | | _ | |
| DCH Information | 0 | | DCH TDD Information 9.2.3.2A | | YES | reject |
| DSCH Information | 0 | | DSCH TDD Information 9.2.3.3a | | YES | reject |
| USCH Information | 0 | | 9.2.3.15 | | YES | reject |
| RL Information | | 1 | | | YES | reject |
| >RL ID | M | | 9.2.1.49 | | | |
| >C-ID | M | | 9.2.1.6 | | _ | |
| >Frame Offset | M | | 9.2.1.30 | | _ | |
| >Special Burst Scheduling | M | | 9.2.3.7D | | _ | |
| >Primary CCPCH RSCP | 0 | | 9.2.3.5 | | _ | |
| >DL Time Slot ISCP Info | 0 | | 9.2.3.2D | Applicable to 3.84Mcps TDD and 7.68Mcps TDD only | _ | |
| >DL Time Slot ISCP Info LCR | 0 | | 9.2.3.2F | Applicable to 1.28Mcps TDD only | YES | reject |
| >TSTD Support Indicator | 0 | | 9.2.3.13F | Applicable to 1.28Mcps TDD only | YES | ignore |
| >RL Specific DCH Information | 0 | | 9.2.1.49A | | YES | ignore |
| >Delayed Activation | 0 | 1 | 9.2.1.19Aa | | YES | reject |

| >UL Synchronisation Parameters LCR | M | 01 | 0.0.2.4.2.1 | Mandatory for 1.28Mcps TDD. Not Applicable to 3.84Mcps TDD or 7.68Mcps TDD. | YES | reject |
|--|-----------------------|---------------------------------------|--|--|--------|--------|
| >>Uplink Synchronisation Step Size | M | | 9.2.3.13J | | _ | |
| >>Uplink Synchronisation Frequency | М | | 9.2.3.131 | | _ | |
| >Primary CCPCH RSCP Delta | 0 | | 9.2.3.5a | | YES | ignore |
| >Idle Interval Configuration Indicator | 0 | | NULL | TDD only | YES | ignore |
| >Cell Portion LCR ID | 0 | | 9.2.3.73 | Applicable to 1.28Mcps TDD only | YES | ignore |
| Permanent NAS UE Identity | 0 | | 9.2.1.73 | | YES | ignore |
| HS-DSCH Information | 0 | | HS-DSCH TDD Information 9.2.3.3aa | | YES | reject |
| HS-PDSCH RL ID | C – InfoHSDSC H | | RL ID 9.2.1.49 | | YES | reject |
| PDSCH-RL-ID | 0 | | RL ID 9.2.1.49 | | YES | ignore |
| MBMS Bearer Service List | | 0 <maxn oofMBM S></maxn | | | GLOBAL | notify |
| >TMGI | M | | 9.2.1.80 | | _ | |
| E-DCH Information | | 01 | | 3.84Mcps TDD only | YES | reject |
| >E-PUCH Information | M | | 9.2.3.36 | | _ | |
| >E-TFCS Information TDD | M | | 9.2.3.37 | | _ | |
| >E-DCH MAC-d Flows Information TDD | M | | 9.2.3.38 | | _ | |
| >E-DCH TDD Information | M | | 9.2.3.40 | | _ | |
| E-DCH Serving RL | 0 | | 9.2.1.49 | TDD only | YES | reject |
| E-DCH Information 7.68Mcps | | 01 | | 7.68Mcps TDD only | YES | reject |
| >E-PUCH Information | M | | 9.2.3.36 | | _ | |
| >E-TFCS Information TDD | M | | 9.2.3.37 | | _ | |
| >E-DCH MAC-d Flows Information TDD | M | | 9.2.3.38 | | _ | |
| >E-DCH TDD Information 7.68Mcps | М | | 9.2.3.51 | | _ | |
| E-DCH Information 1.28Mcps | | 01 | | 1.28Mcps TDD only | YES | reject |
| >E-PUCH Information LCR | M | | 9.2.3.36a | | _ | |
| >E-TFCS Information TDD | M | | 9.2.3.37 | | _ | |
| >E-DCH MAC-d Flows Information TDD | М | | 9.2.3.38 | | - | |
| >E-DCH TDD Information LCR | M | | 9.2.3.40a | | _ | |
| Extended SRNC-ID | 0 | | Extended RNC-ID 9.2.1.50a | The Extended SRNC-ID IE shall be used if the RNC identity has a value larger than 4095. | YES | reject |
| Continuous Packet Connectivity DRX Information LCR | 0 | | 9.2.3.61 | 1.28 Mcps TDD only | YES | reject |

| HS-DSCH Semi-Persistent | 0 | 9.2.3.64 | 1.28 Mcps | YES | reject |
|----------------------------|---|------------|-----------|-----|--------|
| scheduling Information LCR | | | TDD only | | - |
| E-DCH Semi-Persistent | 0 | 9.2.3.66 | 1.28 Mcps | YES | reject |
| scheduling Information LCR | | | TDD only | | |
| RNTI Allocation Indicator | 0 | ENUMERA | 1.28 Mcps | YES | ignore |
| | | TED (True) | TDD only | | - |
| DCH Measurement Type | 0 | 9.2.3.76 | 1.28 Mcps | YES | reject |
| indicator | | | TDD only | | - |

| Condition | Explanation | | | | | |
|------------|--|--|--|--|--|--|
| InfoHSDSCH | This IE shall be present if HS-DSCH Information IE is present. | | | | | |

| Range bound | Explanation |
|----------------|--|
| maxnoofCCTrCHs | Maximum number of CCTrCH for one UE. |
| maxnoofMBMS | Maximum number of MBMS bearer services that a UE can join. |

9.1.4 RADIO LINK SETUP RESPONSE

9.1.4.1 FDD Message

| IE/Group Name | Presence | Range | IE Type and Reference | Semantics Description | Criticality | Assigned Criticality |
|--|----------|----------------------------------|--|---|-------------|-------------------------|
| Message Type | M | | 9.2.1.40 | | YES | reject |
| Transaction ID | M | | 9.2.1.59 | | _ | |
| D-RNTI | 0 | | 9.2.1.24 | | YES | ignore |
| CN PS Domain Identifier | 0 | | 9.2.1.12 | | YES | ignore |
| CN CS Domain Identifier | 0 | | 9.2.1.11 | | YES | ignore |
| RL Information Response | | 1 <maxno ofRLs></maxno | | | EACH | ignore |
| >RL ID | M | | 9.2.1.49 | | _ | |
| >RL Set ID | M | | 9.2.2.35 | | _ | |
| >URA Information | 0 | | 9.2.1.70B | | _ | |
| >SAI | M | | 9.2.1.52 | | _ | |
| >Cell GAI | 0 | | 9.2.1.5A | | _ | |
| >UTRAN Access Point Position | 0 | | 9.2.1.70A | | _ | |
| >Received Total Wide Band Power | М | | 9.2.2.35A | | - | |
| >Not Used | 0 | | NULL | | _ | |
| >DL Code Information | М | | FDD DL Code Information 9.2.2.14A | | _ | |
| >CHOICE Diversity Indication | М | | | | _ | |
| >>Combining | | | | | _ | |
| >>>RL ID | M | | 9.2.1.49 | Reference RL ID for the combining | _ | |
| >>>DCH Information Response | 0 | | 9.2.1.16A | | YES | ignore |
| >>>E-DCH FDD Information Response | 0 | | 9.2.2.4C | | YES | ignore |
| >>Non Combining or First RL | | | | | _ | |
| >>>DCH Information Response | М | | 9.2.1.16A | | _ | |
| >>>E-DCH FDD Information Response | 0 | | 9.2.2.4C | | YES | ignore |
| >SSDT Support Indicator | M | | 9.2.2.43 | | _ | |
| >Maximum Uplink SIR | М | | Uplink SIR 9.2.1.69 | | _ | |
| >Minimum Uplink SIR | М | | Uplink SIR 9.2.1.69 | | _ | |
| >Closed Loop Timing Adjustment Mode | 0 | | 9.2.2.3A | | _ | |
| >Maximum Allowed UL Tx Power | М | | 9.2.1.35 | | _ | |
| >Maximum DL TX Power | М | | DL Power 9.2.1.21A | | - | |
| >Minimum DL TX Power | М | | DL Power 9.2.1.21A | | _ | |
| >Primary Scrambling Code | 0 | | 9.2.1.45 | | _ | |
| >UL UARFCN | 0 | | UARFCN 9.2.1.66 | Corresponds to Nu in ref. [6] | _ | |
| >DL UARFCN | 0 | | UARFCN 9.2.1.66 | Corresponds to Nd in ref. [6] | - | |
| >Primary CPICH Power | М | | 9.2.1.44 | [~] | _ | |
| >Not Used | O | | NULL | | _ | |

| IE/Group Name | Presence | Range | IE Type and Reference | Semantics Description | Criticality | Assigned Criticality |
|--|----------|--|--|--|-------------|-------------------------|
| >Neighbouring UMTS Cell Information | 0 | | 9.2.1.41A | | _ | |
| >Neighbouring GSM Cell Information | 0 | | 9.2.1.41C | | _ | |
| >PC Preamble | М | | 9.2.2.27a | | _ | |
| >SRB Delay | M | | 9.2.2.39A | | _ | |
| >Cell GA Additional Shapes | 0 | | 9.2.1.5B | | YES | ignore |
| >DL Power Balancing Activation Indicator | 0 | | 9.2.2.10B | | YES | ignore |
| >HCS Prio | 0 | | 9.2.1.30N | | YES | ignore |
| >Primary CPICH Usage For Channel Estimation | 0 | | 9.2.2.32A | | YES | ignore |
| >Secondary CPICH Information | 0 | | 9.2.2.38A | | YES | ignore |
| >Active MBMS Bearer Service List | | 0 <maxno ofActiveM BMS></maxno | | | GLOBAL | ignore |
| >>TMGI | М | | 9.2.1.80 | | _ | |
| >>Transmission Mode | 0 | | 9.2.1.81 | | _ | |
| >>Preferred Frequency Layer | 0 | | UARFCN 9.2.1.66 | | _ | |
| >E-DCH RL Set ID | 0 | | RL Set ID 9.2.2.35 | | YES | ignore |
| >E-DCH FDD DL Control Channel Information | 0 | | 9.2.2.4D | | YES | ignore |
| >Initial DL DPCH Timing Adjustment | 0 | | DL DPCH Timing Adjustment 9.2.2.9A | | YES | ignore |
| >F-DPCH Slot Format | 0 | | 9.2.2.85 | | YES | ignore |
| >Frame Offset | Ō | | 9.2.1.30 | | YES | ignore |
| >Chip Offset | 0 | | 9.2.2.1 | | YES | ignore |
| >Neighbouring E-UTRA Cell Information | 0 | | 9.2.1.41De | | YES | ignore |
| >HS-DSCH Preconfiguration Info | 0 | | 9.2.2.99 | | YES | ignore |
| >Non-Serving RL Preconfiguration Info | 0 | | 9.2.2.125 | | YES | ignore |
| Uplink SIR Target | 0 | | Uplink SIR 9.2.1.69 | | YES | ignore |
| Criticality Diagnostics | 0 | | 9.2.1.13 | | YES | ignore |
| HS-DSCH-RNTI | 0 | | 9.2.1.30P | | YES | ignore |
| HS-DSCH Information Response | 0 | | HS-DSCH FDD Information Response 9.2.2.19b | | YES | ignore |
| Continuous Packet Connectivity HS-SCCH less Information Response | 0 | | 9.2.2.75 | | YES | ignore |
| SixtyfourQAM DL Support Indicator | 0 | | 9.2.1.123 | | YES | ignore |
| Additional HS Cell Information Response | | 0 <maxno ofHSDSC H-1></maxno | | For secondary serving HS- DSCH cell. Max 1 in this 3GPP release. | EACH | ignore |
| >HS-PDSCH RL ID | М | | RL ID 9.2.1.49 | | _ | |
| >HS-DSCH-RNTI | M | | 9.2.1.30P | | _ | |
| >HS-DSCH FDD Secondary | M | | 9.2.2.19ba | | _ | |
| Serving Information | | |] | | | |

| IE/Group Name | Presence | Range | IE Type and Reference | Semantics Description | Criticality | Assigned Criticality |
|---|----------|--|-----------------------------|---|-------------|-------------------------|
| Response | | | | | | |
| >SixtyfourQAM DL Support Indicator | 0 | | 9.2.1.123 | | ı | |
| Additional E-DCH Cell Information Response | | 0 <maxno ofEDCH- 1></maxno | | E-DCH on Secondary uplink frequency – max 1 in this 3GPP release. | EACH | ignore |
| >Additional E-DCH FDD Information Response | M | | 9.2.2.120 | | - | |

| Range bound | Explanation |
|-------------------|---|
| maxnoofRLs | Maximum number of RLs for one UE. |
| maxnoofActiveMBMS | Maximum number of MBMS bearer services that are active in parallel. |
| maxnoofHSDSCH-1 | Maximum number of Secondary Serving HS-DSCH cells for one UE. |
| maxnoofEDCH-1 | Maximum number of uplink frequencies -1 for E-DCH for one UE |

9.1.4.2 TDD Message

| IE/Group Name | Presence | Range | IE Type and Reference | Semantics Description | Criticality | Assigned Criticality |
|-----------------------------------|----------|---|-----------------------------|---|-------------|-------------------------|
| Message Type | M | | 9.2.1.40 | | YES | reject |
| Transaction ID | M | | 9.2.1.59 | | _ | - |
| D-RNTI | 0 | | 9.2.1.24 | | YES | ignore |
| CN PS Domain Identifier | 0 | | 9.2.1.12 | | YES | ignore |
| CN CS Domain Identifier | 0 | | 9.2.1.11 | | YES | ignore |
| RL Information Response | | 01 | | Mandatory for 3.84Mcps TDD, not applicable to 1.28Mcps TDD or 7.68Mcps TDD | YES | ignore |
| >RL ID | M | | 9.2.1.49 | | _ | |
| >URA Information | 0 | | 9.2.1.70B | | _ | |
| >SAI | M | | 9.2.1.52 | | _ | |
| >Cell GAI | 0 | | 9.2.1.5A | | _ | |
| >UTRAN Access Point Position | 0 | | 9.2.1.70A | | _ | |
| >UL Time Slot ISCP Info | M | | 9.2.3.13D | | _ | |
| >Maximum Uplink SIR | M | | Uplink SIR 9.2.1.69 | | _ | |
| >Minimum Uplink SIR | M | | Uplink SIR | | _ | |
| · | | | 9.2.1.69 | | | |
| >Maximum Allowed UL Tx Power | М | | 9.2.1.35 | | - | |
| >Maximum DL TX Power | М | | DL Power 9.2.1.21A | | - | |
| >Minimum DL TX Power | М | | DL Power 9.2.1.21A | | _ | |
| >UARFCN | 0 | | 9.2.1.66 | Corresponds to Nt in ref. [7] | _ | |
| >Cell Parameter ID | 0 | | 9.2.1.8 | | _ | |
| >Sync Case | 0 | | 9.2.1.54 | | _ | |
| >SCH Time Slot | C-Case2 | | 9.2.1.51 | | _ | |
| >SCTD Indicator | 0 | | 9.2.1.78 | | _ | |
| >PCCPCH Power | M | | 9.2.1.43 | | _ | |
| >Timing Advance Applied | M | | 9.2.3.12A | | _ | |
| >Alpha Value | M | | 9.2.3.a | | _ | |
| >UL PhysCH SF Variation | M | | 9.2.3.13B | | _ | |
| >Synchronisation Configuration | М | | 9.2.3.7E | | _ | |
| >Secondary CCPCH Info | 0 | | 9.2.3.7B | | _ | |
| >UL CCTrCH Information | | 0 <maxno ofCCTrCH s></maxno | | For DCH | GLOBAL | ignore |
| >>CCTrCH ID | М | | 9.2.3.2 | | _ | |
| >>UL DPCH Information | | 01 | | | YES | ignore |
| >>>Repetition Period | М | | 9.2.3.7 | | _ | <u> </u> |
| >>>Repetition Length | М | | 9.2.3.6 | | _ | |
| >>>TDD DPCH Offset | М | | 9.2.3.8A | | _ | |
| >>>UL Timeslot Information | М | | 9.2.3.13C | | _ | |
| >>Uplink SIR Target CCTrCH | 0 | | Uplink SIR 9.2.1.69 | | YES | ignore |
| >DL CCTrCH Information | | 0 <maxno ofCCTrCH s></maxno | | For DCH | GLOBAL | ignore |
| >>CCTrCH ID | М | | 9.2.3.2 | | _ | |
| >>DL DPCH Information | | 01 | - | | YES | ignore |
| | • | • | | • | • | |

| IE/Group Name | Presence | Range | IE Type and | Semantics Description | Criticality | Assigned Criticality |
|---|----------|---|--------------------------|---|-------------|----------------------|
| >>>Repetition Period | M | | Reference 9.2.3.7 | | _ | |
| >>>Repetition Length | M | | 9.2.3.6 | | _ | |
| >>>TDD DPCH Offset | M | | 9.2.3.8A | | _ | |
| >>>DL Timeslot | M | | 9.2.3.2C | | | |
| Information | 141 | | 0.2.0.20 | | | |
| >>CCTrCH Maximum DL TX Power | 0 | | DL Power 9.2.1.21A | Maximum allowed power on DPCH | YES | ignore |
| >>CCTrCH Minimum DL TX Power | 0 | | DL Power 9.2.1.21A | Minimum allowed power on DPCH | YES | ignore |
| >DCH Information Response | 0 | | 9.2.1.16A | | YES | ignore |
| >DSCH Information Response | | 0 <maxnoof DSCHs></maxnoof | | | GLOBAL | ignore |
| >>DSCH ID | M | | 9.2.3.3ae | | _ | |
| >>DSCH Flow Control Information | M | | 9.2.3.3ag | | _ | |
| >>Binding ID | 0 | | 9.2.1.3 | | _ | |
| >>Transport Layer Address | 0 | | 9.2.1.62 | | _ | |
| >>Transport Format Management | М | | 9.2.3.13 | | _ | |
| >USCH Information Response | | 0 <maxnoof USCHs></maxnoof | | | GLOBAL | ignore |
| >>USCH ID | М | | 9.2.3.14 | | _ | |
| >>Binding ID | 0 | | 9.2.1.3 | | _ | |
| >>Transport Layer Address | 0 | | 9.2.1.62 | | _ | |
| >>Transport Format Management | M | | 9.2.3.13 | | _ | |
| >Neighbouring UMTS Cell Information | 0 | | 9.2.1.41A | | _ | |
| >Neighbouring GSM Cell Information | 0 | | 9.2.1.41C | | _ | |
| >Cell GA Additional Shapes | 0 | | 9.2.1.5B | | YES | ignore |
| >HCS Prio | 0 | | 9.2.1.30N | | YES | ignore |
| >Time Slot for SCH | C-Case1 | | Time Slot | | YES | ignore |
| | | | 9.2.1.56 | | | |
| >Neighbouring E-UTRA Cell Information | 0 | | 9.2.1.41De | | YES | ignore |
| Uplink SIR Target | М | | Uplink SIR 9.2.1.69 | | YES | ignore |
| Criticality Diagnostics RL Information Response LCR | 0 | 01 | 9.2.1.13 | Mandatory for 1.28Mcps TDD, not applicable to 3.84Mcps TDD or 7.68Mcps TDD | YES YES | ignore ignore |
| >RL ID | M | | 9.2.1.49 | | - | |
| >URA Information | M | | 9.2.1.70B | | - | |
| >SAI | M | | 9.2.1.52 | | _ | |
| >Cell GAI | 0 | 1 | 9.2.1.5A | | _ | |
| >UTRAN Access Point Position | 0 | | 9.2.1.70A | | - | |
| >UL Time Slot ISCP Info LCR | М | | 9.2.3.13H | | _ | |
| >Maximum Uplink SIR | М | | Uplink SIR 9.2.1.69 | | _ | |

| IE/Group Name | Presence | Range | IE Type and | Semantics Description | Criticality | Assigned Criticality |
|-------------------------------------|----------|--|------------------------|--------------------------|-------------|----------------------|
| | | | Reference | | | |
| >Minimum Uplink SIR | M | | Uplink SIR 9.2.1.69 | | _ | |
| >Maximum Allowed UL Tx Power | М | | 9.2.1.35 | | _ | |
| >Maximum DL TX Power | М | | DL Power 9.2.1.21A | | _ | |
| >Minimum DL TX Power | М | | DL Power 9.2.1.21A | | _ | |
| >UARFCN | 0 | | 9.2.1.66 | Corresponds | _ | |
| >Cell Parameter ID | 0 | | 9.2.1.8 | to Nt in ref. [7] | _ | |
| >SCTD Indicator | 0 | | 9.2.1.78 | | _ | |
| >PCCPCH Power | M | | 9.2.1.43 | | _ | |
| >Alpha Value | М | | 9.2.3.a | | _ | |
| >UL PhysCH SF Variation | M | | 9.2.3.13B | | _ | |
| >Synchronisation | M | | 9.2.3.7E | | _ | |
| Configuration >Secondary CCPCH Info | 0 | | 9.2.3.7F | | | |
| TDD LCR | 0 | | 9.2.3.77 | | | |
| >UL CCTrCH Information LCR | | 0 <maxno ofCCTrCH sLCR></maxno | | For DCH | GLOBAL | ignore |
| >>CCTrCH ID | М | | 9.2.3.2 | | _ | |
| >>UL DPCH Information LCR | | 01 | | | YES | ignore |
| >>>Repetition Period | М | | 9.2.3.7 | | _ | |
| >>>Repetition Length | M | | 9.2.3.6 | | _ | |
| >>>TDD DPCH Offset | M | | 9.2.3.8A | | _ | |
| >>>UL Timeslot Information LCR | M | | 9.2.3.13G | | _ | |
| >>Uplink SIR Target CCTrCH | 0 | | Uplink SIR 9.2.1.69 | | YES | ignore |
| >DL CCTrCH Information | | 0 <maxno< td=""><td>9.2.1.09</td><td>For DCH</td><td>GLOBAL</td><td>ignore</td></maxno<> | 9.2.1.09 | For DCH | GLOBAL | ignore |
| LCR | | ofCCTrCH sLCR> | | FOLDCH | GLOBAL | ignore |
| >>CCTrCH ID | М | | 9.2.3.2 | | _ | |
| >>DL DPCH Information LCR | | 01 | | | YES | ignore |
| >>>Repetition Period | М | | 9.2.3.7 | | _ | |
| >>>Repetition Length | M | | 9.2.3.6 | | _ | |
| >>>TDD DPCH Offset | M | | 9.2.3.8A | | _ | |
| >>>DL Timeslot | M | | 9.2.3.2E | | _ | |
| Information LCR | | | | | _ | |
| >>>TSTD Indicator | M | | 9.2.3.13E | | - | |
| >DCH Information Response | 0 | | 9.2.1.16A | | YES | ignore |
| >DSCH Information Response LCR | | 0 <maxnoof DSCHsLC R></maxnoof | | | GLOBAL | ignore |
| >>DSCH ID | М | 112 | 9.2.3.3ae | | _ | |
| >>DSCH Flow Control | M | | 9.2.3.3ag | | _ | |
| Information | | - | 0242 | | | |
| >>Binding ID >>Transport Layer | 0 | | 9.2.1.3 9.2.1.62 | | | |
| Address >>Transport Format | M | | 9.2.3.13 | | _ | |
| Management >USCH Information | | 0 | | | GLOBAL | ignore |
| Response LCR | | <maxnoof USCHsLC R></maxnoof | | | | |
| >>USCH ID | M | 7.5 | 9.2.3.14 | | _ | |
| | IVI | | | | | |

| IE/Group Name | Presence | Range | IE Type and Reference | Semantics Description | Criticality | Assigned Criticality |
|--|----------|--|---|---|-------------|-------------------------|
| >>Transport Layer Address | 0 | | 9.2.1.62 | | _ | |
| >>Transport Format Management | М | | 9.2.3.13 | | _ | |
| >Neighbouring UMTS Cell Information | 0 | | 9.2.1.41A | | _ | |
| >Neighbouring GSM Cell Information | 0 | | 9.2.1.41C | | _ | |
| >HCS Prio | 0 | | 9.2.1.30N | | YES | ignore |
| >Cell GA Additional Shapes | 0 | | 9.2.1.5B | | YES | ignore |
| >Uplink Timing Advance Control LCR | M | | 9.2.3.13K | | YES | ignore |
| >PowerControl GAP | 0 | | INTEGER (1255) | Unit: umber of subframes Applicable to 1.28Mcps TDD only | YES | ignore |
| >SixtyfourQAM DL Support Indicator | 0 | | 9.2.1.123 | Applicable to 1.28Mcps TDD only | YES | ignore |
| >Neighbouring E-UTRA Cell Information | 0 | | 9.2.1.41De | | YES | ignore |
| >Idle Interval Information | 0 | | 9.2.3.60 | TDD only | YES | ignore |
| HS-DSCH-RNTI | 0 | | 9.2.1.30P | | YES | ignore |
| HS-DSCH Information | 0 | | HS-DSCH | | YES | ignore |
| Response | | | TDD Information Response 9.2.3.3ab | | | |
| DSCH-RNTI | 0 | | 9.2.3.3ah | | YES | ignore |
| Active MBMS Bearer Service List | | 0 <maxno ofActiveM BMS></maxno | | | GLOBAL | ignore |
| >TMGI | M | | 9.2.1.80 | | _ | |
| >Transmission Mode | 0 | | 9.2.1.81 | | _ | |
| >Preferred Frequency Layer | 0 | | UARFCN 9.2.1.66 | | _ | |
| RL Information Response 7.68Mcps | | 01 | | Mandatory for 7.68Mcps TDD, not applicable to 1.28Mcps TDD or 3.84Mcps TDD | YES | ignore |
| >RL ID | M | | 9.2.1.49 | | _ | |
| >URA Information >SAI | O M | | 9.2.1.70B 9.2.1.52 | | _ | |
| >SAI >Cell GAI | O | | 9.2.1.52 9.2.1.5A | | | |
| >UTRAN Access Point Position | 0 | | 9.2.1.70A | | | |
| >UL Time Slot ISCP Info | M | | 9.2.3.13D | | _ | |
| >Maximum Uplink SIR | M | | Uplink SIR | | | |
| · | | | 9.2.1.69 | | _ | |
| >Minimum Uplink SIR | М | | Uplink SIR 9.2.1.69 | | _ | |
| >Maximum Allowed UL Tx Power | М | | 9.2.1.35 | | _ | |
| >Maximum DL TX Power | M | | DL Power 9.2.1.21A | | _ | |
| >Minimum DL TX Power | M | | DL Power 9.2.1.21A | | _ | |
| >UARFCN | 0 | | UARFCN 9.2.1.66 | Corresponds to Nt in ref. [7] | - | |

| IE/Group Name | Presence | Range | IE Type and Reference | Semantics Description | Criticality | Assigned Criticality |
|---|----------|---|-----------------------------|-------------------------------------|-------------|-------------------------|
| >Cell Parameter ID | 0 | | 9.2.1.8 | | _ | |
| >Sync Case | 0 | | 9.2.1.54 | | _ | |
| >SCH Time Slot | C-Case2 | | 9.2.1.51 | | _ | |
| >SCTD Indicator | 0 00302 | | 9.2.1.78 | | _ | |
| >PCCPCH Power | M | | 9.2.1.43 | | _ | |
| >Timing Advance Applied | M | | 9.2.3.12A | | _ | |
| >Alpha Value | M | | 9.2.3.a | | _ | |
| >UL PhysCH SF Variation | M | | 9.2.3.13B | | _ | |
| >Synchronisation Configuration | M | | 9.2.3.7E | | _ | |
| >Secondary CCPCH Info 7.68Mcps TDD | 0 | | 9.2.3.22 | | _ | |
| >UL CCTrCH Information 7.68 Mcps | | 0 <maxno ofCCTrCH s></maxno | | For DCH | GLOBAL | ignore |
| >>CCTrCH ID | M | | 9.2.3.2 | | _ | |
| >>UL DPCH Information | | 01 | | | YES | ignore |
| >>>Repetition Period | M | | 9.2.3.7 | | _ | |
| >>>Repetition Length | M | | 9.2.3.6 | | _ | |
| >>>TDD DPCH Offset | M | | 9.2.3.8A | | _ | |
| >>>UL Timeslot Information 7.68Mcps | M | | 9.2.3.26 | | _ | |
| >>Uplink SIR Target CCTrCH | 0 | | Uplink SIR 9.2.1.69 | | _ | |
| >DL CCTrCH Information 7.68 Mcps | | 0 <maxno ofCCTrCH s></maxno | | For DCH | GLOBAL | ignore |
| >>CCTrCH ID | M | | 9.2.3.2 | | _ | |
| >>DL DPCH Information | | 01 | | | YES | ignore |
| >>>Repetition Period | M | | 9.2.3.7 | | _ | |
| >>>Repetition Length | M | | 9.2.3.6 | | _ | |
| >>>TDD DPCH Offset | М | | 9.2.3.8A | | _ | |
| >>>DL Timeslot Information 7.68Mcps | М | | 9.2.3.28 | | - | |
| >>CCTrCH Maximum DL TX Power | 0 | | DL Power 9.2.1.21A | Maximum allowed power on DPCH | _ | |
| >>CCTrCH Minimum DL TX Power | 0 | | DL Power 9.2.1.21A | Minimum allowed power on DPCH | _ | |
| >DCH Information Response | 0 | | 9.2.1.16A | | YES | ignore |
| >DSCH Information Response 7.68 Mcps | | 0 <maxnoof DSCHs></maxnoof | | | GLOBAL | ignore |
| >>DSCH ID | М | | 9.2.3.3ae | | _ | |
| >>DSCH Flow Control Information | М | | 9.2.3.3ag | | | |
| >>Binding ID | 0 | | 9.2.1.3 | | _ | |
| >>Transport Layer Address | 0 | | 9.2.1.62 | | | |
| >>Transport Format Management | М | | 9.2.3.13 | | - | |
| >USCH Information Response 7.68 Mcps | | 0 <maxnoof USCHs></maxnoof | | | GLOBAL | ignore |
| >>USCH ID | М | | 9.2.3.14 | | _ | |
| >>Binding ID | 0 | | 9.2.1.3 | | _ | |
| >>Transport Layer Address | 0 | | 9.2.1.62 | | _ | |
| >>Transport Format Management | М | | 9.2.3.13 | | - | |
| >Neighbouring UMTS Cell Information | 0 | | 9.2.1.41A | | _ | |

| IE/Group Name | Presence | Range | IE Type and Reference | Semantics Description | Criticality | Assigned Criticality |
|---|----------|-------|--|--------------------------|-------------|-------------------------|
| >Neighbouring GSM Cell Information | 0 | | 9.2.1.41C | | _ | |
| >Cell GA Additional Shapes | 0 | | 9.2.1.5B | | _ | |
| >HCS Prio | 0 | | 9.2.1.30N | | _ | |
| >Time Slot for SCH | C-Case1 | | Time Slot 9.2.1.56 | | _ | |
| >Neighbouring E-UTRA Cell Information | 0 | | 9.2.1.41De | | YES | ignore |
| E-DCH Information Response | 0 | | E-DCH TDD Information Response 9.2.3.41 | 3.84Mcps TDD only | YES | ignore |
| E-DCH Information Response 7.68Mcps | 0 | | E-DCH TDD Information Response 7.68Mcps 9.2.3.52 | 7.68Mcps TDD only | YES | ignore |
| E-DCH Information Response 1.28Mcps | 0 | | E-DCH TDD Information Response 1.28Mcps 9.2.3.41a | 1.28Mcps TDD only | YES | ignore |
| Continuous Packet Connectivity DRX Information Response LCR | 0 | | 9.2.3.63 | 1.28 Mcps TDD only | YES | ignore |
| HS-DSCH Semi-Persistent scheduling Information Response LCR | 0 | | 9.2.3.68 | 1.28 Mcps TDD only | YES | ignore |
| E-DCH Semi-Persistent scheduling Information Response LCR | 0 | | 9.2.3.69 | 1.28 Mcps TDD only | YES | ignore |
| E-RNTI for FACH | 0 | | E-RNTI 9.2.1.94 | 1.28 Mcps TDD only | YES | ignore |
| H-RNTI for FACH | 0 | | HS-DSCH- RNTI 9.2.1.30P | 1.28 Mcps TDD only | YES | ignore |
| DCH Measurement Occasion Information | 0 | | 9.2.3.75 | 1.28 Mcps TDD only | YES | reject |

| Condition | Explanation |
|-----------|---|
| Case2 | The IE shall be present if Sync Case IE is equal to "Case2". |
| Case1 | This IE shall be present if Sync Case IE is equal to "Case1". |

| Range bound | Explanation |
|-------------------|---|
| maxnoofDSCHs | Maximum number of DSCHs for one UE for 3.84Mcps TDD or 7.68Mcps TDD. |
| maxnoofUSCHs | Maximum number of USCHs for one UE for 3.84Mcps TDD or 7.68Mcps TDD. |
| maxnoofCCTrCHs | Maximum number of CCTrCH for one UE for 3.84Mcps TDD or 7.68Mcps TDD. |
| maxnoofDSCHsLCR | Maximum number of DSCHs for one UE for 1.28Mcps TDD. |
| maxnoofUSCHsLCR | Maximum number of USCHs for one UE for 1.28Mcps TDD. |
| maxnoofCCTrCHsLCR | Maximum number of CCTrCH for one UE for 1.28Mcps TDD. |
| maxnoofActiveMBMS | Maximum number of MBMS bearer services that are active in parallel. |

9.1.5 RADIO LINK SETUP FAILURE

9.1.5.1 FDD Message

| IE/Group Name | Presence | Range | IE Type and Reference | Semantics Description | Criticality | Assigned Criticality |
|---|---------------------------------|---|----------------------------------|---|-------------|-------------------------|
| Message Type | М | | 9.2.1.40 | | YES | reject |
| Transaction ID | M | | 9.2.1.59 | | - 120 | 10,000 |
| D-RNTI | O | | 9.2.1.24 | | YES | ignore |
| CN PS Domain Identifier | 0 | | 9.2.1.12 | | YES | ignore |
| CN CS Domain Identifier | 0 | | 9.2.1.12 | | YES | |
| CHOICE Cause Level | M | | 9.2.1.11 | | | ignore |
| | IVI | | | | YES | ignore |
| >General | | | 0045 | | _ | |
| >>Cause | М | | 9.2.1.5 | | _ | |
| >RL Specific | | | | | _ | |
| >>Unsuccessful RL Information Response | | 1 <maxno ofRLs></maxno | | | EACH | ignore |
| >>>RL ID | M | | 9.2.1.49 | | _ | |
| >>>Cause | М | | 9.2.1.5 | | _ | |
| >>>Max UE DTX Cycle | C-DTX- CycleNotA vailable | | 9.2.2.87 | | YES | ignore |
| >>Successful RL | valiable | 0 <maxno< td=""><td></td><td></td><td>EACH</td><td>ignore</td></maxno<> | | | EACH | ignore |
| Information Response | | ofRLs-1> | | | LAUIT | ignore |
| >>>RL ID | M | OII (LS-1/ | 9.2.1.49 | | _ | |
| >>>RL ID | M | | 9.2.1.49 | | | |
| | | | | | _ | |
| >>>URA Information | 0 | | 9.2.1.70B | | _ | |
| >>>SAI | М | | 9.2.1.52 | | _ | |
| >>>Cell GAI | 0 | | 9.2.1.5A | | _ | |
| >>>UTRAN Access Point Position | 0 | | 9.2.1.70A | | _ | |
| >>>Received Total Wide Band Power | М | | 9.2.2.35A | | _ | |
| >>>Not Used | 0 | | NULL | | _ | |
| >>>DL Code Information | M | | FDD DL | | _ | |
| | | | Code Information 9.2.2.14A | | | |
| >>>CHOICE Diversity Indication | М | | | | _ | |
| >>>> Combining | | | | | _ | |
| >>>>RL ID | M | | 9.2.1.49 | Reference RL ID for the combining | _ | |
| >>>>DCH Information Response | 0 | | 9.2.1.16A | V | YES | ignore |
| >>>>E-DCH FDD Information Response | 0 | | 9.2.2.4C | | YES | ignore |
| >>>Non Combining or First RL | | | | | | |
| >>>>DCH Information Response | М | | 9.2.1.16A | | _ | |
| >>>>E-DCH FDD Information Response | 0 | | 9.2.2.4C | | YES | ignore |
| >>>SSDT Support Indicator | М | | 9.2.2.43 | | - | |
| >>>Maximum Uplink SIR | М | | Uplink SIR 9.2.1.69 | | _ | |
| >>>Minimum Uplink SIR | М | | Uplink SIR 9.2.1.69 | | _ | |
| >>>Closed Loop Timing Adjustment Mode | 0 | | 9.2.2.3A | | _ | |
| >>>Maximum Allowed UL Tx Power | М | | 9.2.1.35 | | _ | |

| IE/Group Name | Presence | Range | IE Type and Reference | Semantics Description | Criticality | Assigned Criticality |
|--|----------|---|-----------------------------|---------------------------|-------------|-------------------------|
| >>>Maximum DL TX | М | | DL Power | | _ | |
| Power | | | 9.2.1.21A | | | |
| >>>Minimum DL TX | М | | DL Power | | _ | |
| Power | | | 9.2.1.21A | | | |
| >>>Primary CPICH | М | | 9.2.1.44 | | _ | |
| Power | | | 0.2 | | | |
| >>>Primary Scrambling | 0 | | 9.2.1.45 | | _ | |
| Code | | | | | | |
| >>>UL UARFCN | 0 | | UARFCN | Carragnanda | | |
| >>>UL UARFCN | 0 | | 9.2.1.66 | Corresponds to Nu in ref. | _ | |
| | | | 9.2.1.00 | | | |
| | | | | [6] | | |
| >>>DL UARFCN | 0 | | UARFCN | Corresponds | _ | |
| 7772237 3.1 | | | 9.2.1.66 | to Nd in ref. | | |
| | | | 0.2.1.00 | [6] | | |
| >>>Not Used | 0 | | NULL | [0] | _ | |
| >>Neighbouring UMTS | 0 | | 9.2.1.41A | | _ | |
| Cell Information | | 1 | 3.2.1.417 | | _ | |
| >>>Neighbouring GSM | 0 | 1 | 9.2.1.41C | 1 | | |
| >>>Neignbouring GSIVI Cell Information | | 1 | 9.2.1.410 | | _ | |
| >>>PC Preamble | N 4 | | 0.0.0.07- | | | |
| | M | | 9.2.2.27a | | _ | |
| >>>SRB Delay | M | - | 9.2.2.39A | | - | |
| >>>Cell GA Additional | 0 | | 9.2.1.5B | | YES | ignore |
| Shapes | | | | | | |
| >>>DL Power Balancing | 0 | | 9.2.2.10B | | YES | ignore |
| Activation Indicator | | | | | | |
| >>>HCS Prio | 0 | | 9.2.1.30N | | YES | ignore |
| >>>Primary CPICH | 0 | | 9.2.2.32A | | YES | ignore |
| Usage For Channel | | | | | | |
| Estimation | | | | | | |
| >>>Secondary CPICH | 0 | | 9.2.2.38A | | YES | ignore |
| Information | | | | | | |
| >>>Active MBMS | | 0 <maxno< td=""><td></td><td></td><td>GLOBAL</td><td>ignore</td></maxno<> | | | GLOBAL | ignore |
| Bearer Service List | | ofActiveM | | | | |
| | | BMS> | | | | |
| >>>>TMGI | M | | 9.2.1.80 | | _ | |
| >>>>Transmission | 0 | | 9.2.1.81 | | _ | |
| Mode | | | | | | |
| >>>>Preferred | 0 | | UARFCN | | _ | |
| Frequency Layer | | | 9.2.1.66 | | | |
| >>>E-DCH RL Set ID | 0 | | RL Set ID | | YES | ignore |
| | | | 9.2.2.35 | | | |
| >>>E-DCH FDD DL | 0 | 1 | 9.2.2.4D | | YES | ignore |
| Control Channel | | 1 | 5.2.2.15 | | | .9.1510 |
| Information | | 1 | | | | |
| >>>Initial DL DPCH | 0 | † | DL DPCH | | YES | ignore |
| Timing Adjustment | | 1 | Timing | | '-5 | Ignore |
| rining / tajastinent | | 1 | Adjustment | | | |
| | | 1 | 9.2.2.9A | | | |
| >>>Neighbouring E- | 0 | | 9.2.2.9A 9.2.1.41De | | YES | ignore |
| UTRA Cell Information | | 1 | 3.2.1.4100 | | IES | ignore |
| >>> HS-DSCH | 0 | + | 9.2.2.99 | 1 | YES | ianoro |
| >>> no-boon Preconfiguration Info | | 1 | 3.2.2.33 | | 153 | ignore |
| | | + | 02205 | | VEC | ianoro |
| >>>F-DPCH Slot Format | 0 | + | 9.2.2.85 | 1 | YES | ignore |
| >>>Non-Serving RL | 0 | 1 | 9.2.2.125 | | YES | ignore |
| Preconfiguration Info | | 1 | 0.04.005 | 1 | VEC | : |
| >>HS-DSCH-RNTI | 0 | | 9.2.1.30P | | YES | ignore |
| >>HS-DSCH Information | 0 | 1 | HS-DSCH | | YES | ignore |
| Response | | 1 | FDD | | | |
| | | 1 | Information | | | |
| | | 1 | Response | | | |
| | | | 9.2.2.19b | | | |
| >>Continuous Packet | 0 | | 9.2.2.75 | | YES | ignore |

| IE/Group Name | Presence | Range | IE Type and Reference | Semantics Description | Criticality | Assigned Criticality |
|--|----------|--|-----------------------------|---|-------------|-------------------------|
| Connectivity HS-SCCH | | | | | | |
| less Information Response | | | | | | |
| >>SixtyfourQAM DL | 0 | | 9.2.1.123 | | YES | ignore |
| Support Indicator | | | | | | |
| >>Additional HS Cell Information Response | 0 | 0 <maxno ofHSDSC H-1></maxno | | For secondary serving HS- DSCH cell. Max 1 in this 3GPP release. | EACH | ignore |
| >>>HS-PDSCH RL ID | М | | RL ID 9.2.1.49 | | _ | |
| >>>HS-DSCH-RNTI | М | | 9.2.1.30P | | _ | |
| >>>HS-DSCH FDD Secondary Serving | М | | 9.2.2.19ba | | - | |
| Information Response | | | | | | |
| >>>SixtyfourQAM DL Support Indicator | 0 | | 9.2.1.123 | | - | |
| >>Additional E-DCH Cell Information Response | | 0 <maxno ofEDCH- 1></maxno | | E-DCH on Secondary uplink frequency – max 1 in this 3GPP release. | EACH | ignore |
| >>>Additional E-DCH FDD Information Response | М | | 9.2.2.120 | | - | |
| Uplink SIR Target | 0 | | Uplink SIR 9.2.1.69 | | YES | ignore |
| Criticality Diagnostics | 0 | | 9.2.1.13 | | YES | ignore |

| Condition | Explanation |
|-----------------------|---|
| DTX-CycleNotAvailable | The IE shall be present if the Cause IE is set to Continuous Packet |
| | Connectivity UE DTX Cycle not Available ". |

| Range bound | Explanation |
|-------------------|---|
| maxnoofRLs | Maximum number of RLs for one UE. |
| maxnoofActiveMBMS | Maximum number of MBMS bearer services that are active in parallel. |
| maxnoofHSDSCH-1 | Maximum number of Secondary Serving HS-DSCH cells for one UE. |
| maxnoofEDCH-1 | Maximum number of uplink frequencies -1 for E-DCH for one UE |

9.1.5.2 TDD Message

| IE/Group Name | Presence | Range | IE Type and Reference | Semantics Description | Criticality | Assigned Criticality |
|---|----------|-------|-----------------------------|--------------------------|-------------|-------------------------|
| Message Type | M | | 9.2.1.40 | | YES | reject |
| Transaction ID | M | | 9.2.1.59 | | _ | |
| CHOICE Cause Level | M | | | | YES | ignore |
| >General | | | | | _ | _ |
| >>Cause | M | | 9.2.1.5 | | _ | |
| >RL Specific | | | | | _ | |
| >>Unsuccessful RL Information Response | | 1 | | | YES | ignore |
| >>>RL ID | M | | 9.2.1.49 | | _ | |
| >>>Cause | M | | 9.2.1.5 | | _ | |
| >>SixtyfourQAM DL Support Indicator | 0 | | 9.2.1.123 | | YES | ignore |
| Criticality Diagnostics | 0 | | 9.2.1.13 | | YES | ignore |

9.1.6 RADIO LINK ADDITION REQUEST

9.1.6.1 FDD Message

| IE/Group Name | Presence | Range | IE Type and Reference | Semantics Description | Criticality | Assigned Criticality |
|--|----------|--|-----------------------------|--|-------------|-------------------------|
| Message Type | М | | 9.2.1.40 | | YES | reject |
| Transaction ID | M | | 9.2.1.59 | | _ | |
| Uplink SIR Target | М | | Uplink SIR 9.2.1.69 | | YES | reject |
| RL Information | | 1 <maxn oofRLs- 1></maxn | | | EACH | notify |
| >RL ID | М | | 9.2.1.49 | | _ | |
| >C-ID | М | | 9.2.1.6 | | _ | |
| >Frame Offset | М | | 9.2.1.30 | | _ | |
| >Chip Offset | М | | 9.2.2.1 | | _ | |
| >Diversity Control Field | М | | 9.2.1.20 | | _ | |
| >Primary CPICH Ec/No | 0 | | 9.2.2.32 | | _ | |
| >Not Used | 0 | | NULL | | _ | |
| >Transmit Diversity Indicator | 0 | | 9.2.2.48 | | - | |
| >DL Reference Power | 0 | | DL Power 9.2.1.21A | Power on DPCH or on F-DPCH | YES | ignore |
| >Enhanced Primary CPICH Ec/No | 0 | | 9.2.2.131 | | YES | ignore |
| >RL Specific DCH Information | 0 | | 9.2.1.49A | | YES | ignore |
| >Delayed Activation | 0 | | 9.2.1.19Aa | | YES | reject |
| >RL specific E-DCH Information | 0 | | 9.2.2.35a | | YES | reject |
| >E-DCH RL Indication | 0 | | 9.2.2.4E | | YES | reject |
| >Synchronisation Indicator | 0 | | 9.2.2.45A | | YES | ignore |
| >HS-DSCH Preconfiguration Setup | 0 | | 9.2.2.100 | | YES | Ignore |
| >Non-Serving RL Preconfiguration Setup | 0 | | 9.2.2.124 | | YES | Ignore |
| Active Pattern Sequence Information | 0 | | 9.2.2A | Either all the already active Transmissio n Gap Sequence(s) are addressed (Transmissio n Gap Pattern sequence shall overlap with the existing one) or none of the transmission gap sequences is activated. | YES | reject |
| DPC Mode | 0 | | 9.2.2.12A | | YES | reject |
| Permanent NAS UE Identity | 0 | | 9.2.1.73 | | YES | ignore |
| Serving E-DCH RL | 0 | | 9.2.2.38C | | YES | reject |
| Initial DL DPCH Timing Adjustment Allowed | 0 | | 9.2.2.21b | | YES | ignore |
| HS-DSCH Serving Cell Change Information | 0 | | 9.2.2.19f | | YES | reject |

| 0 : 0 !! 0! 0 0 0 | | 1 | OEN | | \/F0 | |
|-------------------------------------|----------|--|----------------------|--------------------|------|--------|
| Serving Cell Change CFN | 0 | | CFN 9.2.1.9 | | YES | reject |
| E-DPCH Information | | 01 | 9.2.1.9 | | YES | roioot |
| >Maximum Set of E- | M | 01 | 9.2.2.24e | | YES | reject |
| DPDCHs | IVI | | 9.2.2.246 | | _ | |
| >Puncture Limit | M | | 9.2.1.46 | | _ | |
| >E-TFCS Information | M | | 9.2.1.40 9.2.2.4G | | _ | |
| >E-TTI | M | | 9.2.2.4J | | _ | |
| >E-DPCCH Power Offset | M | | 9.2.2.4K | | _ | |
| >E-RGCH 2-Index-Step | M | | 9.2.2.41 | | _ | |
| Threshold | IVI | | 5.2.2.04 | | | |
| >E-RGCH 3-Index-Step | М | | 9.2.2.65 | | _ | |
| Threshold | | | | | | |
| >HARQ Info for E-DCH | М | | 9.2.2.66 | | _ | |
| >HS-DSCH Configured | М | | 9.2.2.19C | | YES | reject |
| Indicator | | | | | | • |
| > Minimum Reduced E- | 0 | | 9.2.2.102 | | YES | ignore |
| DPDCH Gain Factor | | | | | | - |
| E-DCH FDD Information | C- | | 9.2.2.4B | | YES | reject |
| | EDCHInfo | | | | | |
| Additional HS Cell | | 0 <maxn< td=""><td></td><td>For</td><td>EACH</td><td>reject</td></maxn<> | | For | EACH | reject |
| Information RL Addition | | oofHSDS | | secondary | | |
| | | CH-1> | | serving HS- | | |
| | | | | DSCH cell. | | |
| | | | | Max 1 in this 3GPP | | |
| | | | | release. | | |
| >HS-PDSCH RL ID | M | | RL ID | release. | _ | |
| >no-Pusch KL id | IVI | | 9.2.1.49 | | _ | |
| >C-ID | М | | 9.2.1.6 | | _ | |
| >HS-DSCH FDD Secondary | M | | 9.2.2.19aa | | _ | |
| Serving Information | IVI | | 3.2.2.1344 | | | |
| UE Aggregate Maximum Bit | 0 | | 9.2.1.137 | | YES | ignore |
| Rate | | | 0.2 | | 0 | .9 |
| Additional E-DCH Cell | | 01 | | For E-DCH | YES | reject |
| Information RL Add Req | | 01 | | on multiple | | • |
| | | | | frequencies | | |
| | | | | in this | | |
| | | | | DRNS. | | |
| >CHOICE Setup Or Addition | M | | | | YES | reject |
| Of E-DCH On Secondary UL | | | | | | |
| Frequency | | | | | | |
| >> Setup | | | | Used when | _ | |
| | | | | the | | |
| | | | | secondary UL | | |
| | | | | frequency | | |
| | | | | does not | | |
| | | | | exist or is | | |
| | | | | not | | |
| | | | | configured | | |
| | | | | with E-DCH | | |
| | | | | in the current | | |
| | | | | UE context | | |
| >>>Multicell E-DCH | М | | 9.2.2.113 | | _ | |
| Transport Bearer Mode | | <u> </u> | | | | |
| >>>Additional E-DCH | | 1 <maxn< td=""><td></td><td>E-DCH on</td><td>_</td><td></td></maxn<> | | E-DCH on | _ | |
| Cell Information Setup | | oofEDCH | | Secondary | | |
| | | -1> | | uplink | | |
| | | | | frequency – | | |
| | | | | max 1 in this | | |
| | | | | 3GPP release. | | |
| >>>> Additional E- | M | | 9.2.2.110 | release. | | |
| >>>> Additional E- DCH FDD Setup | IVI | | J.∠.∠.11U | | _ | |
| Information | | | | | | |
| >> Addition | | | | Used when | _ | |
| e e riadition | 1 | 1 | l . | 5554 WHOT | _ | |

| | | | | there exist additional E- DCH RLs in the current UE context | | |
|--|---|---|------------------------|---|-----|--------|
| >>>Additional E-DCH Cell Information Addition | | 1 <maxn oofEDCH -1></maxn | | E-DCH on Secondary uplink frequency – max 1 in this 3GPP release. | - | |
| >>>UL DPCH Information | | 1 | | | _ | |
| >>>> Uplink SIR Target | М | | Uplink SIR 9.2.1.69 | | _ | |
| >>>> Additional E-DCH RL Specific Information To Add | М | | 9.2.2.116 | | - | |
| >>>> Additional E-DCH FDD Information | 0 | | 9.2.2.112 | | _ | |
| >>>> Multicell E-DCH Information | 0 | | 9.2.2.114 | | YES | ignore |

| Condition | Explanation |
|-----------|--|
| EDCHInfo | This IE shall be present if <i>E-DPCH Information</i> IE is present. |

| Range bound | Explanation |
|-----------------|---|
| maxnoofRLs | Maximum number of radio links for one UE. |
| maxnoofHSDSCH-1 | Maximum number of Secondary Serving HS-DSCH cells for one UE. |
| maxnoofEDCH-1 | Maximum number of uplink frequencies -1 for E-DCH for one UE |

9.1.6.2 TDD Message

| IE/Group Name | Presence | Range | IE Type and Reference | Semantics Description | Criticality | Assigned Criticality |
|---|----------|--------------------------------|--|--|-------------|-------------------------|
| Message Type | M | | 9.2.1.40 | | YES | reject |
| Transaction ID | M | | 9.2.1.59 | | - | |
| RL Information | | 1 | | | YES | reject |
| >RL ID | M | | 9.2.1.49 | | | |
| >C-ID | M | | 9.2.1.6 | | _ | |
| >Frame Offset | M | | 9.2.1.30 | | _ | |
| >Diversity Control Field | M | | 9.2.1.20 | | _ | |
| >Primary CCPCH RSCP >DL Time Slot ISCP Info | 0 | | 9.2.3.5 | Applicable to | _ | |
| | | | 9.2.3.2D | Applicable to 3.84Mcps TDD and 7.68Mcps TDD only | ı | |
| >DL Time Slot ISCP Info LCR | 0 | | 9.2.3.2F | Applicable to 1.28Mcps TDD only | YES | reject |
| >RL Specific DCH Information | 0 | | 9.2.1.49A | | YES | ignore |
| >Delayed Activation | 0 | | 9.2.1.19Aa | | YES | reject |
| >UL Synchronisation Parameters LCR | | 01 | | Mandatory for 1.28Mcps TDD. Not Applicable to 3.84Mcps TDD or 7.68Mcps TDD. | YES | reject |
| >>Uplink Synchronisation Step Size | M | | 9.2.3.13J | | - | |
| >>Uplink Synchronisation Frequency | М | | 9.2.3.131 | | - | |
| > Primary CCPCH RSCP Delta | 0 | | 9.2.3.5a | | YES | ignore |
| > Idle Interval Configuration Indicator | 0 | | NULL | TDD only | YES | ignore |
| Permanent NAS UE Identity | 0 | | 9.2.1.73 | | YES | ignore |
| UL CCTrCH Information | | 0< maxno ofCCTr CHs > | | | EACH | notify |
| >CCTrCH ID | M | <u> </u> | 9.2.3.2 | | _ | |
| >TDD TPC Uplink Step Size | 0 | | 9.2.3.10a | Applicable to 1.28Mcps TDD only | _ | |
| DL CCTrCH Information | | 0< maxno ofCCTr CHs > | | | EACH | notify |
| >CCTrCH ID | М | | 9.2.3.2 | | - | |
| >TDD TPC Downlink Step Size | 0 | | 9.2.3.10 | | _ | |
| HS-DSCH Information | 0 | | HS-DSCH TDD Information 9.2.3.3aa | | YES | reject |
| HS-PDSCH RL ID | 0 | | RL ID 9.2.1.49 | | YES | reject |
| E-DCH Information | | 01 | | 3.84Mcps TDD only | YES | reject |
| >E-PUCH Information | М | | 9.2.3.36 | | _ | |

| | 1 | | | 1 | 1 | |
|----------------------------|---|----|-----------|-----------|-----|---|
| >E-TFCS Information TDD | M | | 9.2.3.37 | | _ | |
| >E-DCH MAC-d Flows | M | | 9.2.3.38 | | _ | |
| Information TDD | | | | | | |
| >E-DCH TDD Information | M | | 9.2.3.40 | | _ | |
| E-DCH Serving RL | 0 | | 9.2.1.49 | 3.84Mcps | YES | reject |
| | | | | TDD only | | |
| E-DCH Information | | 01 | | 7.68Mcps | YES | reject |
| 7.68Mcps | | | | TDD only | | , |
| >E-PUCH Information | M | | 9.2.3.36 | | _ | |
| >E-TFCS Information TDD | M | | 9.2.3.37 | | _ | |
| >E-DCH MAC-d Flows | М | | 9.2.3.38 | | _ | |
| Information TDD | | | | | | |
| >E-DCH TDD Information | М | | 9.2.3.51 | | _ | |
| 7.68Mcps | | | | | | |
| E-DCH Information | | 01 | | 1.28Mcps | YES | reject |
| 1.28Mcps | | | | TDD only | | ., |
| >E-PUCH Information LCR | М | | 9.2.3.36a | | _ | |
| >E-TFCS Information TDD | М | | 9.2.3.37 | | _ | |
| >E-DCH MAC-d Flows | М | | 9.2.3.38 | | _ | |
| Information TDD | | | | | | |
| >E-DCH TDD Information | М | | 9.2.3.40a | | _ | |
| LCR | | | | | | |
| Continuous Packet | 0 | | 9.2.3.61 | 1.28 Mcps | YES | reject |
| Connectivity DRX | | | | TDD only | | ,,,,,,,,,,,,,,,,,,,,,,,,,,,,,,,,,,,,,,, |
| Information LCR | | | | | | |
| HS-DSCH Semi-Persistent | 0 | | 9.2.3.64 | 1.28 Mcps | YES | reject |
| scheduling Information LCR | | | | TDD only | _ | , |
| E-DCH Semi-Persistent | 0 | | 9.2.3.66 | 1.28 Mcps | YES | reject |
| scheduling Information LCR | _ | | | TDD only | 1 | , |
| DCH Measurement Type | 0 | | 9.2.3.76 | 1.28 Mcps | YES | reject |
| indicator | | | | TDD only | | ,,,,,,, |
| indicator | | | | TDD only | | |

| Range bound | Explanation |
|----------------|--------------------------------------|
| maxnoofCCTrCHs | Maximum number of CCTrCH for one UE. |

9.1.7 RADIO LINK ADDITION RESPONSE

9.1.7.1 FDD Message

| IE/Group Name | Presence | Range | IE Type and Reference | Semantics Description | Criticality | Assigned Criticality |
|--|----------|---|--|--------------------------|-------------|-------------------------|
| Message Type | М | | 9.2.1.40 | | YES | reject |
| Transaction ID | M | | 9.2.1.59 | | _ | |
| RL Information Response | | 1 <maxnoof RLs-1></maxnoof | | | EACH | ignore |
| >RL ID | M | | 9.2.1.49 | | _ | |
| >RL Set ID | M | | 9.2.2.35 | | _ | |
| >URA Information | 0 | | 9.2.1.70B | | _ | |
| >SAI | M | | 9.2.1.52 | | _ | |
| >Cell GAI | 0 | | 9.2.1.5A | | _ | |
| >UTRAN Access Point Position | 0 | | 9.2.1.70A | | _ | |
| >Received Total Wide Band Power | M | | 9.2.2.35A | | _ | |
| >Not Used | 0 | | NULL | | _ | |
| >DL Code Information | M | | FDD DL Code Information 9.2.2.14A | | YES | ignore |
| >CHOICE Diversity Indication | М | | | | _ | |
| >>Combining | | | | | _ | |
| >>>RL ID | М | | 9.2.1.49 | Reference RL ID | _ | |
| >>>DCH Information Response | 0 | | 9.2.1.16A | | YES | ignore |
| >>>E-DCH FDD Information Response | 0 | | 9.2.2.4C | | YES | ignore |
| >>Non Combining | | | | | _ | |
| >>>DCH Information Response | M | | 9.2.1.16A | | _ | |
| >>>E-DCH FDD Information Response | 0 | | 9.2.2.4C | | YES | ignore |
| >SSDT Support Indicator | M | | 9.2.2.43 | | _ | |
| >Minimum Uplink SIR | M | | Uplink SIR 9.2.1.69 | | _ | |
| >Maximum Uplink SIR | M | | Uplink SIR 9.2.1.69 | | _ | |
| >Closed Loop Timing Adjustment Mode | 0 | | 9.2.2.3A | | - | |
| >Maximum Allowed UL Tx Power | М | | 9.2.1.35 | | - | |
| >Maximum DL TX Power | М | | DL Power 9.2.1.21A | | _ | |
| >Minimum DL TX Power | М | | DL Power 9.2.1.21A | | _ | |
| >Neighbouring UMTS Cell Information | 0 | | 9.2.1.41A | | _ | |
| >Neighbouring GSM Cell Information | 0 | | 9.2.1.41C | | _ | |
| >PC Preamble | М | | 9.2.2.27a | | _ | |
| >SRB Delay | M | | 9.2.2.39A | | _ | |
| >Primary CPICH Power | M | | 9.2.1.44 | | _ | |
| >Cell GA Additional Shapes | O | | 9.2.1.5B | | YES | ignore |
| >DL Power Balancing Activation Indicator | 0 | | 9.2.2.10B | | YES | ignore |
| >HCS Prio | 0 | | 9.2.1.30N | | YES | ignore |
| >Active MBMS Bearer | _ | 0 <maxnoof< td=""><td></td><td></td><td>GLOBAL</td><td>ignore</td></maxnoof<> | | | GLOBAL | ignore |

| IE/Group Name | Presence | Range | IE Type and Reference | Semantics Description | Criticality | Assigned Criticality |
|----------------------------------|----------|---|---|---|-------------|-------------------------|
| Service List | | ActiveMBM S> | | | | |
| >>TMGI | M | 32 | 9.2.1.80 | | _ | |
| >>Transmission Mode | 0 | | 9.2.1.81 | | _ | |
| >>Preferred Frequency | 0 | | UARFCN | | _ | |
| Layer | O | | 9.2.1.66 | | _ | |
| >E-DCH RL Set ID | 0 | | RL Set ID | | YES | ignore |
| >E-DOITING Set ID | O | | 9.2.2.35 | | 120 | ignore |
| >E-DCH FDD DL Control | 0 | | 9.2.2.4D | | YES | ignore |
| Channel Information | O | | 3.2.2.70 | | 120 | ignore |
| >Initial DL DPCH Timing | 0 | | DL DPCH | | YES | ignore |
| Adjustment | 0 | | Timing | | 120 | ignore |
| Adjustifient | | | Adjustment | | | |
| | | | 9.2.2.9.A | | | |
| >F-DPCH Slot Format | 0 | | 9.2.2.85 | | YES | ignore |
| >Neighbouring E-UTRA | 0 | | 9.2.1.41De | | YES | ignore |
| Cell Information | 0 | | 3.2.1.4106 | | 120 | ignore |
| >HS-DSCH | 0 | | 9.2.2.99 | | YES | ignore |
| Preconfiguration Info | 0 | | 3.2.2.33 | | 120 | ignore |
| >Non-Serving RL | 0 | | 9.2.2.125 | | YES | ignore |
| Preconfiguration Info | O | | 9.2.2.123 | | ILO | ignore |
| Criticality Diagnostics | 0 | | 9.2.1.13 | | YES | ignore |
| HS-DSCH Serving Cell | 0 | | 9.2.1.13 9.2.2.19g | | YES | ignore |
| Change Information | O | | 9.2.2.199 | | ILS | ignore |
| Response | | | | | | |
| E-DCH Serving Cell Change | 0 | | 9.2.2.19h | | YES | ianoro |
| Information Response | O | | 9.2.2.1911 | | ILS | ignore |
| MAC-hs Reset Indicator | 0 | | 9.2.1.34B | | YES | ignore |
| Additional HS Cell Change | 0 | 0 <maxnoof< td=""><td>3.2.1.340</td><td>For</td><td>EACH</td><td>ignore</td></maxnoof<> | 3.2.1.340 | For | EACH | ignore |
| Information Response | | HSDSCH-1> | | secondary serving HS- DSCH cell. Max 1 in this 3GPP release. | 27.011 | ignoro |
| >HS-PDSCH RL ID | М | | RL ID | | _ | |
| | | | 9.2.1.49 | | | |
| >HS-DSCH Secondary | M | | 9.2.2.19ga | | _ | |
| Serving Cell Change | | | - | | | |
| Information Response | | | | | | |
| Additional E-DCH Cell | | 0 <maxnoof< td=""><td></td><td>E-DCH on</td><td>EACH</td><td>ignore</td></maxnoof<> | | E-DCH on | EACH | ignore |
| Information Response RL Add | | EDCH-1> | | Secondary uplink frequency – max 1 in this 3GPP release. | | |
| >Additional E-DCH FDD | 0 | | 9.2.2.120 | | | |
| Information Response | | | | | | |
| >Additional E-DCH Serving | 0 | | E-DCH | | _ | |
| Cell Change Information response | | | Serving Cell Change Information Response 9.2.2.19h | | | |

| Range bound | Explanation | | | | |
|-------------------|---|--|--|--|--|
| maxnoofRLs | Maximum number of radio links for one UE. | | | | |
| maxnoofActiveMBMS | Maximum number of MBMS bearer services that are active in parallel. | | | | |
| maxnoofHSDSCH-1 | Maximum number of Secondary Serving HS-DSCH cells for one UE. | | | | |
| maxnoofEDCH-1 | Maximum number of uplink frequencies -1 for E-DCH for one UE | | | | |

9.1.7.2 TDD Message

| IE/Group Name | Presence | Range | IE Type and Reference | Semantics Description | Criticality | Assigned Criticality |
|---------------------------------|----------|--|-----------------------------|---|-------------|-------------------------|
| Message Type | М | | 9.2.1.40 | | YES | reject |
| Transaction ID | М | | 9.2.1.59 | | _ | ., |
| RL Information Response | | 01 | | Mandatory for 3.84Mcps TDD, not applicable to 1.28Mcps TDD or 7.68Mcps TDD | YES | ignore |
| >RL ID | M | | 9.2.1.49 | | _ | |
| >URA Information | 0 | | 9.2.1.70B | | _ | |
| >SAI | M | | 9.2.1.52 | | _ | |
| >Cell GAI | 0 | | 9.2.1.5A | | _ | |
| >UTRAN Access Point Position | 0 | | 9.2.1.70A | | _ | |
| >UL Time Slot ISCP Info | M | | 9.2.3.13D | | _ | |
| >Minimum Uplink SIR | М | | Uplink SIR 9.2.1.69 | | _ | |
| >Maximum Uplink SIR | M | | Uplink SIR | | _ | |
| · | | | 9.2.1.69 | | | |
| >Maximum Allowed UL Tx Power | М | | 9.2.1.35 | | _ | |
| >Maximum DL TX Power | М | | DL Power | | _ | |
| | | | 9.2.1.21A | | | |
| >Minimum DL TX Power | M | | DL Power 9.2.1.21A | | _ | |
| >PCCPCH Power | M | | 9.2.1.43 | | _ | |
| >Timing Advance Applied | M | | 9.2.3.12A | | _ | |
| >Alpha Value | M | | 9.2.3.a | | _ | |
| >UL PhysCH SF Variation | M | | 9.2.3.13B | | _ | |
| >Synchronisation Configuration | M | | 9.2.3.7E | | _ | |
| >Secondary CCPCH Info TDD | 0 | | 9.2.3.7B | | _ | |
| >UL CCTrCH Information | | 0 <maxnoof CCTrCHs></maxnoof | | For DCH | GLOBAL | ignore |
| >>CCTrCH ID | М | 001101101 | 9.2.3.2 | | _ | |
| >>UL DPCH | | 01 | 0.2.0.2 | | YES | ignore |
| Information | | | | | | garara |
| >>>Repetition Period | М | | 9.2.3.7 | | _ | |
| >>>Repetition Length | M | | 9.2.3.6 | | _ | |
| >>>TDD DPCH Offset | M | | 9.2.3.8A | | _ | |
| >>>UL Timeslot Information | M | | 9.2.3.13C | | _ | |
| >DL CCTrCH Information | | 0 <maxnoof CCTrCHs></maxnoof | | For DCH | GLOBAL | ignore |
| >>CCTrCH ID | М | 221.0.10 | 9.2.3.2 | | _ | |
| >>DL DPCH Information | | 01 | | | YES | ignore |
| >>>Repetition Period | M | 1 | 9.2.3.7 | | _ | |
| >>>Repetition Length | M | | 9.2.3.6 | | _ | |
| >>>TDD DPCH Offset | M | | 9.2.3.8A | | _ | |
| >>>DL Timeslot | M | | 9.2.3.2C | | _ | |
| Information >>CCTrCH Maximum DL | 0 | 1 | DL Power | Maximum | YES | ignoro |
| TX Power | | | 9.2.1.21A | allowed power on DPCH | 169 | ignore |
| >>CCTrCH Minimum DL | 0 | | DL Power | Minimum | YES | ignore |
| TX Power | <u> </u> | | 9.2.1.21A | allowed | | |

| | | Range | IE Type | Semantics | Criticality | Assigned |
|--|--|---|------------------|---|-------------|-------------|
| | | | and Reference | Description | | Criticality |
| | | | Kororonoo | power on | | |
| >DCH Information | _ | 01 | | DPCH | _ | |
| >>CHOICE Diversity | M | 01 | | | | |
| Indication | 141 | | | | | |
| >>>Combining | + | | 0.0.4.40 | D (| _ | |
| >>>RL ID | M | | 9.2.1.49 | Reference RL | _ | |
| >>>>DCH | 0 | | 9.2.1.16A | | YES | ignore |
| Information | | | | | | |
| Response | | | | | | |
| >>>Non Combining | 1.4 | | 0.0.4.404 | | _ | |
| >>>>DCH Information | M | | 9.2.1.16A | | _ | |
| Response >DSCH Information | | | | | GLOBAL | : |
| Response | | 0 <maxnoof DSCHs></maxnoof | | | GLOBAL | ignore |
| >>DSCH ID | М | 200,102 | 9.2.3.3ae | | _ | |
| >>Transport Format | M | | 9.2.3.13 | | _ | |
| Management | | | | | | |
| >>DSCH Flow Control | М | | 9.2.3.3ag | | _ | |
| Information | | | | | | |
| >>CHOICE Diversity Indication | 0 | | | | _ | |
| >>>Non Combining | | | | | _ | |
| >>>>Binding ID | 0 | | 9.2.1.3 | | _ | |
| >>>>Transport | 0 | | 9.2.1.62 | | _ | |
| Layer Address | | | | | OL OBAL | |
| >USCH Information Response | | 0 <maxnoof USCHs></maxnoof | | | GLOBAL | ignore |
| >>USCH ID | М | | 9.2.3.14 | | _ | |
| >>Transport Format Management | М | | 9.2.3.13 | | - | |
| >>CHOICE Diversity | 0 | | | | _ | |
| Indication | | | | | | |
| >>>Non Combining | | | | | _ | |
| >>>>Binding ID | 0 | | 9.2.1.3 | | _ | |
| >>>>Transport | 0 | | 9.2.1.62 | | _ | |
| Layer Address | | | | | | |
| >Neighbouring UMTS Cell Information | 0 | | 9.2.1.41A | | _ | |
| >Neighbouring GSM Cell Information | 0 | | 9.2.1.41C | | _ | |
| >Cell GA Additional | 0 | | 9.2.1.5B | | YES | ignore |
| Shapes | | | | | | |
| >HCS Prio | 0 | | 9.2.1.30N | | YES | ignore |
| >Neighbouring E-UTRA Cell Information | 0 | | 9.2.1.41De | | YES | ignore |
| Criticality Diagnostics | 0 | | 9.2.1.13 | | YES | ignore |
| RL Information Response | 1 | 01 | | Mandatory | YES | ignore |
| LCR | | | | for 1.28Mcps TDD, not applicable to 3.84Mcps TDD or 7.68Mcps | . = 9 | 35 |
| | | | | TDD | | |
| >RL ID | M | | 9.2.1.49 | TDD | _ | |
| >URA Information | М | | 9.2.1.70B | TDD | _ _ _ | |
| | | | | TDD | | |

| IE/Group Name | Presence | Range | IE Type and | Semantics Description | Criticality | Assigned Criticality |
|------------------------------------|----------|--|------------------------|--------------------------|-------------|----------------------|
| | | | Reference | • | | , |
| Position | | | | | | |
| >UL Time Slot ISCP Info LCR | М | | 9.2.3.13H | | _ | |
| >Maximum Uplink SIR | М | | Uplink SIR 9.2.1.69 | | _ | |
| >Minimum Uplink SIR | М | | Uplink SIR 9.2.1.69 | | _ | |
| >PCCPCH Power | M | | 9.2.1.43 | | _ | |
| >Maximum Allowed UL Tx Power | M | | 9.2.1.35 | | _ | |
| >Maximum DL TX Power | M | | DL Power 9.2.1.21A | | _ | |
| >Minimum DL TX Power | М | | DL Power | | _ | |
| >Alpha Value | M | | 9.2.1.21A 9.2.3.a | | _ | |
| >UL PhysCH SF Variation | M | | 9.2.3.4 9.2.3.13B | | | |
| >Synchronisation | M | | 9.2.3.7E | | _ | |
| Configuration | | | | | _ | |
| >Secondary CCPCH Info | 0 | | 9.2.3.7F | | - | |
| >UL CCTrCH Information LCR | | 0 <maxnoof CCTrCHsLC R></maxnoof | | For DCH | GLOBAL | ignore |
| >>CCTrCH ID | M | | 9.2.3.2 | | _ | |
| >>UL DPCH | | 01 | | | YES | ignore |
| Information LCR | | | | | | |
| >>>Repetition Period | M | | 9.2.3.7 | | _ | |
| >>>Repetition Length | M | | 9.2.3.6 | | _ | |
| >>>TDD DPCH Offset | M | | 9.2.3.8A | | _ | |
| >>>UL Timeslot Information LCR | М | | 9.2.3.13G | | _ | |
| >DL CCTrCH Information LCR | | 0 <maxnoof CCTrCHsLC R></maxnoof | | For DCH | GLOBAL | ignore |
| >>CCTrCH ID | М | | 9.2.3.2 | | _ | |
| >>DL DPCH | | 01 | | | YES | ignore |
| Information LCR | | | | | | · · |
| >>>Repetition Period | M | | 9.2.3.7 | | _ | |
| >>>Repetition Length | M | | 9.2.3.6 | | _ | |
| >>>TDD DPCH Offset | M | | 9.2.3.8A | | _ | |
| >>>DL Timeslot | M | | 9.2.3.2E | | _ | |
| Information LCR | | | 0.000.40= | | | |
| >>>TSTD Indicator | M | | 9.2.3.13E | | _ | |
| >DCH Information Response | M | | 9.2.1.16A | | _ | |
| >DSCH Information Response LCR | | 0 <maxnoof DSCHsLCR</maxnoof | | | GLOBAL | ignore |
| | | > | | | | |
| >>DSCH ID | M | | 9.2.3.3ae | | _ | |
| >>DSCH Flow Control Information | M | | 9.2.3.3ag | | _ | |
| >>Binding ID | 0 | | 9.2.1.3 | | _ | |
| >>Transport Layer Address | 0 | | 9.2.1.62 | | | |
| >>Transport Format Management | М | | 9.2.3.13 | | _ | |
| >USCH Information | | 0 | | | GLOBAL | ignore |
| Response LCR | | <maxnoof USCHsLCR</maxnoof | | | | Ŭ |
| >>USCH ID | M | > | 9.2.3.14 | | _ | |
| >>Transport Format | M | | 9.2.3.14 | | | |
| Management | 141 | | 0.2.0.10 | | | |

| IE/Group Name | Presence | Range | IE Type and Reference | Semantics Description | Criticality | Assigned Criticality |
|--|----------|-------|-----------------------------|--|-------------|-------------------------|
| >>CHOICE Diversity Indication | 0 | | | | - | |
| >>>Non Combining | | | | | _ | |
| >>>Binding ID | 0 | | 9.2.1.3 | | _ | |
| >>>>Transport Layer Address | 0 | | 9.2.1.62 | | _ | |
| >Neighbouring UMTS Cell Information | 0 | | 9.2.1.41A | | - | |
| >Neighbouring GSM Cell Information | 0 | | 9.2.1.41C | | _ | |
| >Cell GA Additional Shapes | 0 | | 9.2.1.5B | | YES | ignore |
| >HCS Prio | 0 | | 9.2.1.30N | | YES | ignore |
| >Uplink Timing Advance Control LCR | M | | 9.2.3.13K | | YES | ignore |
| >UARFCN | 0 | | 9.2.1.66 | Applicable to 1.28Mcps TDD only. Mandatory for 1.28Mcps TDD when using multiple frequencies. Corresponds to Nt □3GPP TS 25.105□. | YES | ignore |
| >PowerControl GAP | 0 | | INTEGER (1255) | Unit: umber of subframes Applicable to 1.28Mcps TDD only | YES | ignore |
| >Neighbouring E-UTRA Cell Information | 0 | | 9.2.1.41De | | YES | ignore |
| RL Information Response 7.68Mcps | | 01 | | Mandatory for 7.68Mcps TDD, not applicable to 1.28Mcps TDD or 3.84Mcps TDD | YES | ignore |
| >RL ID | M | | 9.2.1.49 | | _ | |
| >URA Information | 0 | | 9.2.1.70B | | _ | |
| >SAI | M | | 9.2.1.52 | | _ | |
| >Cell GAI | 0 | | 9.2.1.5A | | _ | |
| >UTRAN Access Point Position | 0 | | 9.2.1.70A | | _ | |
| >UL Time Slot ISCP Info | M | | 9.2.3.13D | | _ | |
| >Minimum Uplink SIR | М | | Uplink SIR 9.2.1.69 | | _ | |
| >Maximum Uplink SIR | М | | Uplink SIR 9.2.1.69 | | _ | |
| >Maximum Allowed UL Tx Power | М | | 9.2.1.35 | | | |
| >Maximum DL TX Power | М | | DL Power 9.2.1.21A | | _ | |
| >Minimum DL TX Power | М | | DL Power 9.2.1.21A | | _ | |
| >PCCPCH Power | М | | 9.2.1.43 | | _ | |
| >Timing Advance Applied | M | | 9.2.3.12A | | _ | |
| >Alpha Value | M | | 9.2.3.a | | _ | |
| >UL PhysCH SF Variation | M | | 9.2.3.13B | | _ | |
| >Synchronisation | M | 1 | 9.2.3.7E | 1 | _ | |

| IE/Group Name | Presence | Range | IE Type and Reference | Semantics Description | Criticality | Assigned Criticality |
|---|----------|---|-----------------------------|--|-------------|-------------------------|
| Configuration | | | | | | |
| >Secondary CCPCH Info | 0 | | 9.2.3.22 | | _ | |
| 7.68Mcps TDD | | | | | | |
| >UL CCTrCH Information 7.68 Mcps | | 0 <maxnoof CCTrCHs></maxnoof | | For DCH | GLOBAL | ignore |
| >>CCTrCH ID | М | | 9.2.3.2 | | _ | |
| >>UL DPCH | | 01 | 0121012 | | YES | ignore |
| Information 7.68 Mcps | | | | | | .9 |
| >>>Repetition Period | М | | 9.2.3.7 | | _ | |
| >>>Repetition Length | M | | 9.2.3.6 | | _ | |
| >>>TDD DPCH Offset | M | | 9.2.3.8A | | _ | |
| >>>UL Timeslot | М | | 9.2.3.26 | | _ | |
| Information 7.68Mcps | | | | | | |
| >DL CCTrCH Information 7.68 Mcps | | 0 <maxnoof CCTrCHs></maxnoof | | For DCH | GLOBAL | ignore |
| >>CCTrCH ID | М | | 9.2.3.2 | | _ | |
| >>DL DPCH | 1 | 01 | 3.2.3.2 | | YES | ignore |
| Information 7.68 Mcps | 1 | | | | | 3 |
| >>>Repetition Period | М | 1 | 9.2.3.7 | | _ | |
| >>>Repetition Length | M | | 9.2.3.6 | | _ | |
| >>>TDD DPCH Offset | M | 1 | 9.2.3.8A | | _ | |
| >>>DL Timeslot | M | <u> </u> | 9.2.3.28 | | _ | |
| Information 7.68Mcps | | | | | | |
| >>CCTrCH Maximum DL TX Power | 0 | | DL Power 9.2.1.21A | Maximum allowed power on DPCH | _ | |
| >>CCTrCH Minimum DL TX Power | 0 | | DL Power 9.2.1.21A | Minimum allowed power on | _ | |
| >DCH Information | | 0.4 | | DPCH | | |
| >>CHOICE Diversity | M | 01 | | | _ | |
| Indication | IVI | | | | _ | |
| >>>Combining | | | | | _ | |
| >>>>RL ID | М | | 9.2.1.49 | Reference | _ | |
| >>>NL 1D | IVI | | 9.2.1.49 | RL | _ | |
| >>>>DCH Information | 0 | | 9.2.1.16A | 112 | YES | ignore |
| Response | | | | | | |
| >>>Non Combining | ļ., | | 001151 | | _ | |
| >>>>DCH Information Response | М | | 9.2.1.16A | | _ | |
| >DSCH Information | | 0 | | | GLOBAL | ignore |
| Response 7.68 Mcps | | <maxnoof DSCHs></maxnoof | | | | |
| >>DSCH ID | М | | 9.2.3.3ae | | _ | |
| >>Transport Format Management | М | | 9.2.3.13 | | _ | |
| >>DSCH Flow Control Information | М | | 9.2.3.3ag | | - | |
| >>CHOICE Diversity Indication | 0 | | | | - | |
| >>>Non Combining | | | | | _ | |
| >>>Binding ID | 0 | | 9.2.1.3 | | _ | |
| >>>>Transport | 0 | | 9.2.1.62 | | _ | |
| Layer Address | | | | | | |
| >USCH Information Response 7.68 Mcps | | 0 <maxnoof USCHs></maxnoof | | | GLOBAL | ignore |
| >>USCH ID | М | | 9.2.3.14 | | _ | |
| >>Transport Format | М | | 9.2.3.13 | | _ | |
| | 1 | 1 | 1 | 1 | i . | i |

| IE/Group Name | Presence | Range | IE Type and | Semantics Description | Criticality | Assigned Criticality |
|---|----------|--|--|--------------------------|-------------|----------------------|
| 0110105 8: " | | | Reference | | | |
| >>CHOICE Diversity Indication | 0 | | | | _ | |
| >>>Non Combining | | | | | _ | |
| >>>Binding ID | 0 | | 9.2.1.3 | | _ | |
| >>>>Transport | 0 | | 9.2.1.62 | | _ | |
| Layer Address | | | | | | |
| >Neighbouring UMTS Cell Information | 0 | | 9.2.1.41A | | _ | |
| >Neighbouring GSM Cell Information | 0 | | 9.2.1.41C | | _ | |
| >Cell GA Additional Shapes | 0 | | 9.2.1.5B | | _ | |
| >HCS Prio | 0 | | 9.2.1.30N | | _ | |
| >Neighbouring E-UTRA Cell Information | 0 | | 9.2.1.41De | | YES | ignore |
| >Idle Interval Information | 0 | | 9.2.3.60 | TDD only | YES | ignore |
| Active MBMS Bearer | - | 0 <maxnoof< td=""><td></td><td>,</td><td>GLOBAL</td><td>ignore</td></maxnoof<> | | , | GLOBAL | ignore |
| Service List | | ActiveMBM S> | | | | |
| >TMGI | М | | 9.2.1.80 | | _ | |
| >Transmission Mode | 0 | | 9.2.1.81 | | _ | |
| >Preferred Frequency | 0 | | UARFCN | | - | |
| Layer HS-DSCH Information | 0 | | 9.2.1.66 HS-DSCH | | YES | ianoro |
| Response | O | | TDD Information Response 9.2.3.3ab | | 123 | ignore |
| HS-DSCH-RNTI | 0 | | 9.2.3.3ab 9.2.1.30P | | YES | ignore |
| E-DCH Information Response | 0 | | E-DCH TDD Information Response 9.2.3.41 | 3.84Mcps TDD only | YES | ignore |
| E-DCH Information Response 7.68Mcps | 0 | | E-DCH TDD Information Response 7.68Mcps 9.2.3.52 | 7.68Mcps TDD only | YES | ignore |
| E-DCH Information Response 1.28Mcps | 0 | | E-DCH TDD Information Response 1.28Mcps 9.2.3.41a | 1.28Mcps TDD only | YES | ignore |
| Continuous Packet Connectivity DRX Information Response LCR | 0 | | 9.2.3.63 | 1.28 Mcps TDD only | YES | ignore |
| HS-DSCH Semi-Persistent scheduling Information Response LCR | 0 | | 9.2.3.68 | 1.28 Mcps TDD only | YES | ignore |
| E-DCH Semi-Persistent scheduling Information Response LCR | 0 | | 9.2.3.69 | 1.28 Mcps TDD only | YES | ignore |
| DCH Measurement Occasion Information | 0 | | 9.2.3.75 | 1.28 Mcps TDD only | YES | reject |

| Range Bound | Explanation |
|-------------------|---|
| maxnoofDSCHs | Maximum number of DSCHs for one UE for 3.84Mcps TDD. |
| maxnoofUSCHs | Maximum number of USCHs for one UE for 3.84Mcps TDD. |
| maxnoofCCTrCHs | Maximum number of CCTrCHs for one UE for 3.84Mcps TDD. |
| maxnoofDSCHsLCR | Maximum number of DSCHs for one UE for 1.28Mcps TDD. |
| maxnoofUSCHsLCR | Maximum number of USCHs for one UE for 1.28Mcps TDD. |
| maxnoofCCTrCHsLCR | Maximum number of CCTrCH for one UE for 1.28Mcps TDD. |
| maxnoofActiveMBMS | Maximum number of MBMS bearer services that are active in |
| | parallel. |

9.1.8 RADIO LINK ADDITION FAILURE

9.1.8.1 FDD Message

| IE/Group Name | Presence | Range | IE Type and Reference | Semantics Description | Criticality | Assigned Criticality |
|---|----------|---|----------------------------------|--------------------------|-------------|-------------------------|
| Message Type | М | | 9.2.1.40 | | YES | reject |
| Transaction ID | M | | 9.2.1.59 | | _ | |
| CHOICE Cause Level | M | | | | YES | ignore |
| >General | | | | | _ | |
| >>Cause | M | | 9.2.1.5 | | _ | |
| >RL Specific | | | | | _ | |
| >>Unsuccessful RL | | 1 <maxnoof< td=""><td></td><td></td><td>EACH</td><td>ignore</td></maxnoof<> | | | EACH | ignore |
| Information Response | | RLs-1> | | | | |
| >>>RL ID | M | | 9.2.1.49 | | _ | |
| >>>Cause | M | | 9.2.1.5 | | _ | |
| >>Successful RL Information Response | | 0 <maxnoof RLs-2></maxnoof | | | EACH | ignore |
| >>>RL ID | M | | 9.2.1.49 | | _ | |
| >>>RL Set ID | M | | 9.2.2.35 | | _ | |
| >>>URA Information | 0 | | 9.2.1.70B | | _ | |
| >>>SAI | M | | 9.2.1.52 | | _ | |
| >>>Cell GAI | 0 | | 9.2.1.5A | | _ | |
| >>>UTRAN Access Point Position | 0 | | 9.2.1.70A | | - | |
| >>>Received Total Wide Band Power | M | | 9.2.2.35A | | _ | |
| >>>Not Used | 0 | | NULL | | _ | |
| >>>DL Code | M | | FDD DL | | YES | ignore |
| Information | | | Code Information 9.2.2.14A | | | |
| >>>CHOICE Diversity Indication | М | | 0.2.2.1 | | _ | |
| >>>Combining | | | | | _ | |
| >>>>RL ID | M | | 9.2.1.49 | Reference RL ID | _ | |
| >>>>DCH Information Response | 0 | | 9.2.1.16A | | YES | ignore |
| >>>>E-DCH FDD Information Response | 0 | | 9.2.2.4C | | YES | ignore |
| >>>Non Combining | | | | | _ | |
| >>>>DCH Information Response | M | | 9.2.1.16A | | _ | |
| >>>>E-DCH FDD Information Response | 0 | | 9.2.2.4C | | YES | ignore |
| >>>SSDT Support Indicator | М | | 9.2.2.43 | | - | |
| >>>Minimum Uplink SIR | М | | Uplink SIR 9.2.1.69 | | _ | |
| >>>Maximum Uplink SIR | М | | Uplink SIR 9.2.1.69 | | _ | |
| >>>Closed Loop Timing Adjustment Mode | 0 | | 9.2.2.3A | | _ | |
| >>>Maximum Allowed UL Tx Power | М | | 9.2.1.35 | | _ | _ |
| >>>Maximum DL TX Power | М | | DL Power 9.2.1.21A | | _ | |
| >>>Minimum DL TX Power | М | | DL Power 9.2.1.21A | | _ | |

| IE/Group Name | Presence | Range | IE Type and Reference | Semantics Description | Criticality | Assigned Criticality |
|---|----------|--|--|--|-------------|----------------------|
| >>>Neighbouring UMTS Cell Information | 0 | | 9.2.1.41A | | _ | |
| >>Neighbouring GSM Cell Information | 0 | | 9.2.1.41C | | _ | |
| >>>Primary CPICH Power | М | | 9.2.1.44 | | _ | |
| >>>PC Preamble | М | | 9.2.2.27a | | _ | |
| >>>SRB Delay | М | | 9.2.2.39A | | _ | |
| >>>Cell GA Additional Shapes | 0 | | 9.2.1.5B | | YES | ignore |
| >>>DL Power Balancing Activation Indicator | 0 | | 9.2.2.10B | | YES | ignore |
| >>>HCS Prio | 0 | | 9.2.1.30N | | YES | ignore |
| >>>Active MBMS Bearer Service List | | 0 <maxnoof ActiveMBM S></maxnoof | | | GLOBAL | ignore |
| >>>>TMGI | M | | 9.2.1.80 | | _ | |
| >>>>Transmission Mode | 0 | | 9.2.1.81 | | _ | |
| >>>Preferred Frequency Layer | 0 | | UARFCN 9.2.1.66 | | _ | |
| >>>E-DCH RL Set ID | 0 | | RL Set ID 9.2.2.35 | | YES | ignore |
| >>>E-DCH FDD DL Control Channel Information | 0 | | 9.2.2.4D | | YES | ignore |
| >>>Initial DL DPCH Timing Adjustment | 0 | | DL DPCH Timing Adjustment 9.2.2.9.A | | YES | ignore |
| >>>Neighbouring E- UTRA Cell Information | 0 | | 9.2.1.41De | | YES | ignore |
| >>>HS-DSCH Preconfiguration Info | 0 | | 9.2.2.99 | | YES | ignore |
| >>>F-DPCH Slot Format | 0 | | 9.2.2.85 | | YES | ignore |
| >>>Non-Serving RL Preconfiguration Info | 0 | | 9.2.2.125 | | YES | ignore |
| Criticality Diagnostics | 0 | | 9.2.1.13 | | YES | ignore |
| HS-DSCH Serving Cell Change Information Response | 0 | | 9.2.2.19g | | YES | Ignore |
| E-DCH Serving Cell Change Information Response | 0 | | 9.2.2.19h | | YES | Ignore |
| Additional HS Cell Change Information Response | | 0 <maxnoof HSDSCH-1></maxnoof | | For secondary serving HS- DSCH cell. Max 1 in this 3GPP release. | EACH | Ignore |
| >HS-PDSCH RL ID | М | | RL ID 9.2.1.49 | | _ | |
| >HS-DSCH Secondary Serving Cell Change Information Response | М | | 9.2.2.19ga | | _ | |
| MAC-hs Reset Indicator | 0 | | 9.2.1.34B | | YES | ignore |
| Additional E-DCH Cell Information Response RL Add | | 0 <maxnoof EDCH-1></maxnoof | | E-DCH on Secondary uplink frequency – max 1 in this 3GPP | EACH | ignore |

| IE/Group Name | Presence | Range | IE Type and Reference | Semantics Description | Criticality | Assigned Criticality |
|--|----------|-------|--|--------------------------|-------------|-------------------------|
| | | | | release. | | |
| >Additional E-DCH FDD Information Response | 0 | | 9.2.2.120 | | _ | |
| >Additional E-DCH Serving Cell Change Information response | 0 | | E-DCH Serving Cell Change Information Response 9.2.2.19h | | _ | |

| Range bound | Explanation |
|-------------------|---|
| maxnoofRLs | Maximum number of radio links for one UE. |
| maxnoofActiveMBMS | Maximum number of MBMS bearer services that are active in parallel. |
| maxnoofHSDSCH-1 | Maximum number of Secondary Serving HS-DSCH cells for one UE. |
| maxnoofEDCH-1 | Maximum number of uplink frequencies -1 for E-DCH for one UE |

9.1.8.2 TDD Message

| IE/Group Name | Presence | Range | IE Type and Reference | Semantics Description | Criticality | Assigned Criticality |
|---|----------|-------|-----------------------------|--------------------------|-------------|-------------------------|
| Message Type | М | | 9.2.1.40 | | YES | reject |
| Transaction ID | M | | 9.2.1.59 | | _ | |
| CHOICE Cause Level | M | | | | YES | ignore |
| >General | | | | | _ | |
| >>Cause | M | | 9.2.1.5 | | _ | |
| >RL Specific | | | | | _ | |
| >>Unsuccessful RL Information Response | | 1 | | | YES | ignore |
| >>>RL ID | М | | 9.2.1.49 | | _ | |
| >>>Cause | M | | 9.2.1.5 | | _ | |
| Criticality Diagnostics | 0 | | 9.2.1.13 | | YES | ignore |

9.1.9 RADIO LINK DELETION REQUEST

| IE/Group Name | Presence | Range | IE Type and Reference | Semantics Description | Criticality | Assigned Criticality |
|----------------|----------|----------------------------------|-----------------------------|--------------------------|-------------|-------------------------|
| Message Type | М | | 9.2.1.40 | | YES | reject |
| Transaction ID | M | | 9.2.1.59 | | _ | - |
| RL Information | | 1 <maxno ofRLs></maxno | | | EACH | notify |
| >RL ID | M | | 9.2.1.49 | | _ | |

| Range bound | Explanation | | | |
|-------------|--|--|--|--|
| maxnoofRLs | Maximum number of radio links for one UE | | | |

9.1.10 RADIO LINK DELETION RESPONSE

| IE/Group Name | Presence | Range | IE Type and Reference | Semantics Description | Criticality | Assigned Criticality |
|-------------------------|----------|-------|-----------------------------|--------------------------|-------------|-------------------------|
| Message Type | M | | 9.2.1.40 | | YES | reject |
| Transaction ID | M | | 9.2.1.59 | | _ | |
| Criticality Diagnostics | 0 | | 9.2.1.13 | | YES | ignore |

9.1.11 RADIO LINK RECONFIGURATION PREPARE

FDD Message 9.1.11.1

| IE/Group Name | Presence | Range | IE Type and | Semantics Description | Criticality | Assigned Criticality |
|---------------------------------------|------------------|-------------------------------------|------------------------------------|--------------------------|-------------|----------------------|
| Managa Tuna | M | | Reference 9.2.1.40 | | YES | rainat |
| Message Type Transaction ID | M | | | | 150 | reject |
| Allowed Queuing Time | 0 | | 9.2.1.59 9.2.1.2 | | YES | roiget |
| UL DPCH Information | 0 | 0.1 | 9.2.1.2 | | YES | reject |
| | | 01 | 9.2.2.53 | | 150 | reject |
| >UL Scrambling Code >UL SIR Target | 0 | | Uplink SIR | | | |
| • | | | 9.2.1.69 | | _ | |
| >Min UL Channelisation Code Length | 0 | | 9.2.2.25 | | _ | |
| >Max Number of UL DPDCHs | C – CodeLen | | 9.2.2.24 | | _ | |
| >Puncture Limit | 0 | | 9.2.1.46 | For the UL. | _ | |
| >TFCS | 0 | | 9.2.1.63 | TFCS for the UL. | _ | |
| >UL DPCCH Slot Format | 0 | | 9.2.2.52 | OL. | _ | |
| >Diversity Mode | Ö | | 9.2.2.8 | 1 | _ | |
| >Not Used | 0 | | NULL | | _ | |
| >Not Used | 0 | | NULL | | _ | |
| >UL DPDCH Indicator For | 0 | | 9.2.2.52A | | YES | reject |
| E-DCH Operation DL DPCH Information | | 01 | | | YES | reject |
| >TFCS | 0 | 01 | 9.2.1.63 | TFCS for the | 163 | reject |
| | | | | DL. | _ | |
| >DL DPCH Slot Format | 0 | | 9.2.2.9 | | _ | |
| >Number of DL Channelisation Codes | 0 | | 9.2.2.26A | | _ | |
| >TFCI Signalling Mode | 0 | | 9.2.2.46 | | _ | |
| >TFCI Presence | C- SlotFormat | | 9.2.1.55 | | _ | |
| >Multiplexing Position | 0 | | 9.2.2.26 | | _ | |
| >Limited Power Increase | 0 | | 9.2.2.21A | | _ | |
| >DL DPCH Power Information | | 01 | | | YES | reject |
| >>Power Offset Information | | 1 | | | _ | |
| >>>PO1 | М | | Power | Power offset | _ | |
| >>>i | IVI | | Offset 9.2.2.30 | for the TFCI | | |
| >>>PO2 | M | 1 | 9.2.2.30 Power | Power offset | _ | |
| >>>1 OZ | IVI | | Offset 9.2.2.30 | for the TPC | _ | |
| >>>PO3 | M | | 9.2.2.30 Power | Power offset | | |
| >>>PU3 | IVI | | Offset 9.2.2.30 | for the pilot | _ | |
| >>FDD TPC Downlink | M | | 9.2.2.16 | טונס | _ | |
| Step Size >>Inner Loop DL PC | M | | 9.2.2.21a | | _ | |
| Status DCHo To Modify | 0 | | EDD DOUE | 1 | VEC | w=!= -1 |
| DCHs To Modify | | | FDD DCHs To Modify 9.2.2.13C | | YES | reject |
| DCHo To Add | | | | 1 | VEC | roicat |
| DCHs To Add | 0 | | DCH FDD Information | | YES | reject |
| DCHo To Doloto | | 0 | 9.2.2.4A | | CLODAL | p=:=-4 |
| DCHs To Delete | | 0 <maxnoof DCHs></maxnoof | | | GLOBAL | reject |

| IE/Group Name | Presence | Range | IE Type and Reference | Semantics Description | Criticality | Assigned Criticality |
|---|--------------------------|------------------------------------|--|-------------------------------------|-------------|-------------------------|
| >DCH ID | М | | 9.2.1.16 | | _ | |
| RL Information | | 0 <maxnoof RLs></maxnoof | | | EACH | reject |
| >RL ID | М | | 9.2.1.49 | | _ | |
| >Not Used | 0 | | NULL | | _ | |
| >Not Used | 0 | | NULL | | _ | |
| >Transmit Diversity Indicator | C – Diversity mode | | 9.2.2.48 | | _ | |
| >DL Reference Power | 0 | | DL Power 9.2.1.21A | Power on DPCH | YES | ignore |
| >RL Specific DCH Information | 0 | | 9.2.1.49A | | YES | ignore |
| >DL DPCH Timing Adjustment | 0 | | 9.2.2.9A | Required RL Timing Adjustment | YES | reject |
| >Phase Reference Update Indicator | 0 | | 9.2.2.27B | | YES | ignore |
| >RL specific E-DCH Information | 0 | | 9.2.2.35a | | YES | reject |
| >E-DCH RL Indication | 0 | | 9.2.2.4E | | YES | reject |
| >HS-DSCH Preconfiguration Setup | 0 | | 9.2.2.100 | | YES | ignore |
| >Non-Serving RL Preconfiguration Setup | 0 | | 9.2.2.124 | | YES | ignore |
| >Non-Serving RL Preconfiguration Removal | 0 | | Non- Serving RL Preconfigu ration Setup 9.2.2.124 | | YES | ignore |
| Transmission Gap Pattern Sequence Information | 0 | | 9.2.2.47A | | YES | reject |
| HS-DSCH Information | 0 | | HS-DSCH FDD Information 9.2.2.19a | | YES | reject |
| HS-DSCH Information To Modify | 0 | | 9.2.1.30Q | | YES | reject |
| HS-DSCH MAC-d Flows To Add | 0 | | HS-DSCH MAC-d Flows Information 9.2.1.300A | | YES | reject |
| HS-DSCH MAC-d Flows To Delete | 0 | | 9.2.1.30OB | | YES | reject |
| HS-PDSCH RL ID | 0 | | RL ID 9.2.1.49 | | YES | reject |
| E-DPCH Information | | 01 | <u> </u> | | YES | reject |
| >Maximum Set of E- DPDCHs | 0 | | 9.2.2.24e | | _ | -,,,,,,,, |
| >Puncture Limit | 0 | | 9.2.1.46 | | _ | |
| >E-TFCS Information | 0 | | 9.2.2.4G | | _ | |
| >E-TTI | 0 | | 9.2.2.4J | | _ | |
| >E-DPCCH Power Offset | 0 | | 9.2.2.4K | | _ | |
| >E-RGCH 2-Index-Step Threshold | 0 | | 9.2.2.64 | | _ | |
| >E-RGCH 3-Index-Step Threshold | 0 | | 9.2.2.65 | | - | |
| >HARQ Info for E-DCH | 0 | | 9.2.2.66 | | _ | |
| >HS-DSCH Configured Indicator | 0 | | 9.2.2.19C | | _ | |
| > Minimum Reduced E- | 0 | | 9.2.2.102 | | YES | ignore |

| IE/Group Name | Presence | Range | IE Type and | Semantics Description | Criticality | Assigned Criticality |
|---|----------|---|---|---|-------------|-------------------------|
| DDDOLL Oning Fronting | | | Reference | | | |
| DPDCH Gain Factor E-DCH FDD Information | 0 | | 0 2 2 4 B | | YES | roigot |
| | 0 | | 9.2.2.4B 9.2.2.4F | | | reject |
| E-DCH FDD Information to Modify | | | | | YES | reject |
| E-DCH MAC-d Flows to Add | 0 | | E-DCH MAC-d flows Information 9.2.2.4MC | | YES | reject |
| E-DCH MAC-d Flows to Delete | 0 | | 9.2.1.90 | | YES | reject |
| Serving E-DCH RL | 0 | | 9.2.2.38C | | YES | reject |
| F-DPCH Information | | 01 | 0.2.2.000 | | YES | reject |
| >Power Offset | | 1 | | | - | 10,000 |
| Information | | ' | | | | |
| >>PO2 | М | | Power Offset 9.2.2.30 | This IE shall be ignored by DRNS. | - | |
| >FDD TPC Downlink Step Size | М | | 9.2.2.16 | | _ | |
| >Limited Power Increase | М | | 9.2.2.21A | | - | |
| >Inner Loop DL PC Status | М | | 9.2.2.21a | | _ | |
| >F-DPCH Slot Format Support Request | 0 | | 9.2.2.86 | | YES | reject |
| >F-DPCH Slot Format | 0 | | 9.2.2.85 | | YES | Ignore |
| Fast Reconfiguration Mode | 0 | | 9.2.2.70 | | YES | ignore |
| CPC Information | | 01 | 0.2.2.7 | | YES | reject |
| >Continuous Packet Connectivity DTX-DRX Information | 0 | 01 | 9.2.2.72 | | - | 10,000 |
| >Continuous Packet Connectivity DTX-DRX Information To Modify | 0 | | 9.2.2.73 | | - | |
| >Continuous Packet Connectivity HS-SCCH less Information | 0 | | 9.2.2.74 | | - | |
| >Continuous Packet Connectivity HS-SCCH less Deactivate Indicator | 0 | | 9.2.2.75A | | YES | reject |
| Additional HS Cell Information RL Reconf Prep | | 0 <maxnoof HSDSCH-1></maxnoof | | For secondary serving HS-DSCH cell. Max 1 in this 3GPP release. | EACH | reject |
| >HS-PDSCH RL ID | М | | RL ID 9.2.1.49 | | _ | |
| >C-ID | 0 | | 9.2.1.6 | | _ | |
| >HS-DSCH FDD Secondary Serving | 0 | | 9.2.2.19aa | | - | |
| Information >HS-DSCH FDD Secondary Serving Information To Modify | 0 | | 9.2.2.19bb | | _ | |
| >HS-DSCH Secondary Serving Remove | 0 | | NULL | | _ | |
| UE Aggregate Maximum Bit | 0 | | 9.2.1.137 | | YES | ignore |
| Additional E-DCH Cell Information RL Reconf Prep | | 01 | | For E-DCH on multiple frequencies in this | YES | reject |

| IE/Group Name | Presence | Range | IE Type and Reference | Semantics Description | Criticality | Assigned Criticality |
|--|----------|---------------------------------------|-----------------------------|--|-------------|-------------------------|
| | | | | DRNS. | | |
| >CHOICE Setup, Configuration Change or Removal of E-DCH On Secondary UL Frequency | М | | | | YES | reject |
| >>Setup >>>Multicell E-DCH | М | | 9.2.2.113 | Used when RLs on the secondary UL frequency does not exist or is not configured with E-DCH in the current UE context | - | |
| Transport Bearer Mode | IVI | | 9.2.2.113 | - POU | | |
| >>>Additional E- DCH Cell Information Setup | | 1 <maxnoof EDCH-1></maxnoof | | E-DCH on Secondary uplink frequency – max 1 in this 3GPP release. | _ | |
| >>>Additional E- DCH FDD Setup Information | M | | 9.2.2.110 | | - | |
| >>Configuration Change | | | | Used when RLs with additional E-DCH on the secondary UL frequency exist in the current UE context and the configuration is modified (adding new RLs or modification of existing RLs) | _ | |
| >>>Additional E- DCH Cell Information Configuration Change | | 1 <maxnoof EDCH-1></maxnoof | | E-DCH on Secondary uplink frequency – max 1 in this 3GPP release. | - | |
| >>>>Additional E- DCH Configuration Change Information | М | | 9.2.2.111 | | - | |
| >>Removal | | | | Used when all RLs on the indicated secondary UL | _ | |

| IE/Group Name | Presence | Range | IE Type and Reference | Semantics Description | Criticality | Assigned Criticality |
|--|----------|---------------------------------------|---------------------------------|---|-------------|-------------------------|
| | | | | frequency is removed. | | |
| >>>Additional E- DCH Cell Information Removal | | 1 <maxnoof EDCH-1></maxnoof | | E-DCH on Secondary uplink frequency – max 1 in this 3GPP release. | - | |
| >>>RL on Secondary UL Frequency | М | | ENUMERA TED (Remove,) | Removal of all RL on secondary UL frequency | - | |

| Condition | Explanation |
|----------------|---|
| CodeLen | The IE shall be present only if the Min UL |
| | Channelisation Code length IE equals to 4. |
| SlotFormat | The IE shall only be present if the DL DPCH Slot |
| | Format IE is equal to any of the values from 12 to 16. |
| Diversity mode | The IE shall be present if <i>Diversity Mode</i> IE is present in the <i>UL DPCH Information</i> IE and is not equal to |
| | "none". |

| Range bound | Explanation |
|-----------------|---|
| maxnoofDCHs | Maximum number of DCHs for a UE. |
| maxnoofRLs | Maximum number of RLs for a UE. |
| maxnoofHSDSCH-1 | Maximum number of Secondary Serving HS-DSCH cells for one UE. |
| maxnoofEDCH-1 | Maximum number of uplink frequencies -1 for E-DCH for one UE |

9.1.11.2 TDD Message

| IE/Group Name | Presence | Range | IE Type and Reference | Semantics Description | Criticality | Assigned Criticality |
|--------------------------------|----------|--|-----------------------------|---|-------------|-------------------------|
| Message Type | М | | 9.2.1.40 | | YES | reject |
| Transaction ID | M | | 9.2.1.59 | | _ | |
| Allowed Queuing Time | 0 | | 9.2.1.2 | | YES | reject |
| UL CCTrCH To Add | | 0 <maxn oofCCTr CHs></maxn | | For DCH and USCH | EACH | notify |
| >CCTrCH ID | M | | 9.2.3.2 | | _ | |
| >TFCS | M | | 9.2.1.63 | For the UL. | _ | |
| >TFCI Coding | M | | 9.2.3.11 | | _ | |
| >Puncture Limit | M | | 9.2.1.46 | | _ | |
| >UL SIR Target | 0 | | Uplink SIR 9.2.1.69 | Mandatory for 1.28Mcps TDD; not applicable to 3.84Mcps TDD or 7.68Mcps TDD | YES | reject |
| >TDD TPC Uplink Step Size | 0 | | 9.2.3.10a | Mandatory for 1.28Mcps TDD, not applicable to 3.84Mcps TDD or 7.68Mcps TDD | YES | reject |
| UL CCTrCH To Modify | | 0 <maxn oofCCTr CHs></maxn | | | EACH | notify |
| >CCTrCH ID | М | | 9.2.3.2 | | _ | |
| >TFCS | 0 | | 9.2.1.63 | For the UL. | _ | |
| >TFCI Coding | 0 | | 9.2.3.11 | | _ | |
| >Puncture Limit | 0 | | 9.2.1.46 | | _ | |
| >UL SIR Target | 0 | | Uplink SIR 9.2.1.69 | Applicable to 1.28Mcps TDD only | YES | reject |
| >TDD TPC Uplink Step Size | 0 | | 9.2.3.10a | Applicable to 1.28Mcps TDD only | YES | reject |
| UL CCTrCH to Delete | | 0 <maxn oofCCTr CHs></maxn | | | EACH | notify |
| >CCTrCH ID | М | | 9.2.3.2 | | _ | |
| DL CCTrCH To Add | | 0 <maxn oofCCTr CHs></maxn | | For DCH and DSCH | EACH | notify |
| >CCTrCH ID | М | | 9.2.3.2 | | _ | |
| >TFCS | М | | 9.2.1.63 | For the DL. | _ | |
| >TFCI Coding | М | | 9.2.3.11 | | _ | |
| >Puncture Limit | М | | 9.2.1.46 | | _ | |
| >TPC CCTrCH List | | 0 <maxn oCCTrC Hs></maxn | | List of uplink CCTrCH which provide TPC | _ | |
| >>TPC CCTrCH ID | М | | 9.2.3.2 | | - | |
| >TDD TPC Downlink Step Size | 0 | | 9.2.3.10 | | YES | reject |
| DL CCTrCH To Modify | | 0 <maxn oofCCTr CHs></maxn | | | EACH | notify |

| IE/Group Name | Presence | Range | IE Type and Reference | Semantics Description | Criticality | Assigned Criticality |
|--|----------|--|-------------------------------------|--|-------------|-------------------------|
| >CCTrCH ID | М | | 9.2.3.2 | | _ | |
| >TFCS | 0 | | 9.2.1.63 | For the DL. | _ | |
| >TFCI Coding | 0 | | 9.2.3.11 | | _ | |
| >Puncture Limit | 0 | | 9.2.1.46 | | _ | |
| >TPC CCTrCH List | | 0 <maxn oCCTrC Hs></maxn | | List of uplink CCTrCH which provide TPC | - | |
| >>TPC CCTrCH ID | М | | CCTrCH ID 9.2.3.2 | | _ | |
| >TDD TPC Downlink Step Size | 0 | | 9.2.3.10 | | YES | reject |
| DL CCTrCH to Delete | | 0 <maxn oofCCTr CHs></maxn | | | EACH | notify |
| >CCTrCH ID | M | | 9.2.3.2 | | _ | |
| DCHs To Modify | 0 | | TDD DCHs To Modify 9.2.3.8B | | YES | reject |
| DCHs To Add | 0 | | DCH TDD Information 9.2.3.2A | | YES | reject |
| DCHs to Delete | | 0 <maxn oofDCHs ></maxn | | | GLOBAL | reject |
| >DCH ID | M | | 9.2.1.16 | | _ | |
| DSCHs To Modify | | 0 <maxn oofDSCH s></maxn | | | GLOBAL | reject |
| >DSCH ID | М | | 9.2.3.3ae | | _ | |
| >CCTrCH ID | 0 | | 9.2.3.2 | DL CCTrCH in which the DSCH is mapped. | - | |
| >TrCH Source Statistics Descriptor | 0 | | 9.2.1.65 | | _ | |
| >Transport Format Set | 0 | | 9.2.1.64 | | _ | |
| >Allocation/Retention Priority | 0 | | 9.2.1.1 | | _ | |
| >Scheduling Priority Indicator | 0 | | 9.2.1.51A | | _ | |
| >BLER | 0 | | 9.2.1.4 | | _ | |
| >Transport Bearer Request Indicator | М | | 9.2.1.61 | | _ | |
| >Traffic Class | 0 | | 9.2.1.58A | | YES | ignore |
| >Binding ID | 0 | | 9.2.1.3 | Shall be ignored if bearer establishment with ALCAP. | YES | ignore |
| >Transport Layer Address | 0 | | 9.2.1.62 | Shall be ignored if bearer establishment with ALCAP. | YES | ignore |
| >TNL QoS | 0 | | 9.2.1.56A | Shall be ignored if bearer establishment with ALCAP. | YES | ignore |
| DSCHs To Add | 0 | | DSCH TDD Information 9.2.3.3a | | YES | reject |

302

| IE/Group Name | Presence | Range | IE Type and | Semantics Description | Criticality | Assigned Criticality |
|--|----------|--|----------------|--|-------------|----------------------|
| | | | Reference | 200011711011 | | Citalounty |
| DSCHs to Delete | | 0 <maxn oofDSCH s></maxn | | | GLOBAL | reject |
| >DSCH ID | M | | 9.2.3.3ae | | _ | |
| USCHs To Modify | | 0 <maxn oofUSCH s></maxn | | | GLOBAL | reject |
| >USCH ID | M | | 9.2.3.14 | | _ | |
| >CCTrCH ID | 0 | | 9.2.3.2 | UL CCTrCH in which the USCH is mapped. | _ | |
| >TrCH Source Statistics Descriptor | 0 | | 9.2.1.65 | | _ | |
| >Transport Format Set | 0 | | 9.2.1.64 | | _ | |
| >Allocation/Retention Priority | 0 | | 9.2.1.1 | | _ | |
| >Scheduling Priority Indicator | 0 | | 9.2.1.51A | | _ | |
| >BLER | 0 | | 9.2.1.4 | | _ | |
| >Transport Bearer Request Indicator | M | | 9.2.1.61 | | _ | |
| >RB Info | | 0 <maxn oofRB></maxn | | All Radio Bearers using this USCH | _ | |
| >>RB Identity | M | | 9.2.3.5B | | _ | |
| >Traffic class | 0 | | 9.2.1.58A | | YES | ignore |
| >Binding ID | 0 | | 9.2.1.3 | Shall be ignored if bearer establishment with ALCAP. | YES | ignore |
| >Transport Layer Address | 0 | | 9.2.1.62 | Shall be ignored if bearer establishment with ALCAP. | YES | ignore |
| >TNL QoS | 0 | | 9.2.1.56A | | YES | ignore |

| IE/Group Name | Presence | Range | IE Type and Reference | Semantics Description | Criticality | Assigned Criticality |
|--------------------------------------|----------|--|--|--|-------------|----------------------|
| USCHs To Add | 0 | | USCH Information 9.2.3.15 | | YES | reject |
| USCHs to Delete | | 0 <maxn oofUSCH s></maxn | | | GLOBAL | reject |
| >USCH ID | М | | 9.2.3.14 | | _ | |
| Primary CCPCH RSCP | 0 | | 9.2.3.5 | | YES | ignore |
| DL Time Slot ISCP Info | 0 | | 9.2.3.2D | Applicable to 3.84Mcps TDD and 7.68Mcps TDD only | YES | ignore |
| DL Time Slot ISCP Info LCR | 0 | | 9.2.3.2F | Applicable to 1.28Mcps TDD only | YES | ignore |
| HS-DSCH Information | 0 | | HS-DSCH TDD Information 9.2.3.3aa | | YES | reject |
| HS-DSCH Information To Modify | 0 | | 9.2.1.30Q | | YES | reject |
| HS-DSCH MAC-d Flows To Add | 0 | | HS-DSCH MAC-d Flows Information 9.2.1.30OA | | YES | reject |
| HS-DSCH MAC-d Flows To Delete | 0 | | 9.2.1.30OB | | YES | reject |
| HS-PDSCH RL ID | 0 | | RL ID 9.2.1.49 | | YES | reject |
| PDSCH-RL-ID | 0 | | RL ID 9.2.1.49 | | YES | ignore |
| UL Synchronisation Parameters LCR | | 01 | | Mandatory for 1.28Mcps TDD. Not Applicable to 3.84Mcps TDD or 7.68Mcps TDD. | YES | ignore |
| >Uplink Synchronisation Step Size | М | | 9.2.3.13J | | _ | |
| >Uplink Synchronisation Frequency | М | | 9.2.3.131 | | _ | |
| RL Information | | 0 <maxn oofRLs.</maxn | | | YES | ignore |
| >RL ID | М | | 9.2.1.49 | | _ | |
| >RL Specific DCH Information | 0 | | 9.2.1.49A | | _ | |
| Primary CCPCH RSCP Delta | 0 | | 9.2.3.5a | | YES | ignore |
| E-DCH Information | | 01 | | 3.84Mcps TDD only | YES | reject |
| >E-PUCH Information | 0 | | 9.2.3.36 | | _ | |
| >E-TFCS Information TDD | 0 | | 9.2.3.37 | | _ | |
| >E-DCH MAC-d Flows to Add | 0 | | 9.2.3.38 | | _ | |
| >E-DCH MAC-d Flows to Delete | 0 | | 9.2.1.90 | | _ | |
| >E-DCH TDD Information | 0 | | 9.2.3.40 | | _ | |
| >E-DCH TDD Information to Modify | 0 | | 9.2.3.42 | | _ | |
| Modify | 1 | 1 | İ. | 1 | 1 | 1 |

| IE/Group Name | Presence | Range | IE Type and | Semantics Description | Criticality | Assigned Criticality |
|---|----------|-------|---------------------------------|--------------------------|-------------|----------------------|
| | | | Reference | Description | | Criticality |
| E-DCH Serving RL | 0 | | 9.2.1.49 | 3.84Mcps TDD only | YES | reject |
| E-DCH Information 7.68Mcps | | 01 | | 7.68Mcps TDD only | YES | reject |
| >E-PUCH Information | 0 | | 9.2.3.36 | | _ | |
| >E-TFCS Information TDD | 0 | | 9.2.3.37 | | 1 | |
| >E-DCH MAC-d Flows to Add | 0 | | 9.2.3.38 | | _ | |
| >E-DCH MAC-d Flows to Delete | 0 | | 9.2.1.90 | | _ | |
| >E-DCH TDD Information 7.68Mcps | 0 | | 9.2.3.51 | | _ | |
| >E-DCH TDD Information to Modify | 0 | | 9.2.3.42 | | _ | |
| E-DCH Information 1.28Mcps | | 01 | | 1.28Mcps TDD only | YES | reject |
| >E-PUCH Information LCR | 0 | | 9.2.3.36a | 155 01119 | _ | |
| >E-TFCS Information TDD | 0 | | 9.2.3.37 | | _ | |
| >E-DCH MAC-d Flows to | 0 | | 9.2.3.38 | | _ | |
| >E-DCH MAC-d Flows to Delete | 0 | | 9.2.1.90 | | _ | |
| >E-DCH TDD Information LCR | 0 | | 9.2.3.40a | | _ | |
| >E-DCH TDD Information to Modify | 0 | | 9.2.3.42 | | _ | |
| Need for Idle Interval | 0 | | ENUMERA TED (True, False) | TDD only | YES | ignore |
| CPC Information | | 01 | | 1.28Mcps TDD only | YES | reject |
| >Continuous Packet Connectivity DRX Information LCR | 0 | | 9.2.3.61 | | _ | |
| >Continuous Packet Connectivity DRX Information To Modify LCR | 0 | | 9.2.3.62 | | _ | |
| >HS-DSCH Semi-Persistent scheduling Information LCR | 0 | | 9.2.3.64 | | _ | |
| >HS-DSCH Semi-Persistent scheduling Information to modify LCR | 0 | | 9.2.3.65 | | | |
| >HS-DSCH Semi-Persistent scheduling Deactivate Indicator LCR | 0 | | 9.2.3.70 | | _ | |
| >E-DCH Semi-Persistent scheduling Information LCR | 0 | | 9.2.3.66 | | _ | |
| >E-DCH Semi-Persistent scheduling Information to modify LCR | 0 | | 9.2.3.67 | | _ | |
| >E-DCH Semi-Persistent scheduling Deactivate Indicator LCR | 0 | | 9.2.3.71 | | _ | |
| RNTI Allocation Indicator | 0 | | ENUMERA TED (True) | 1.28 Mcps TDD only | YES | ignore |
| DCH Measurement Type indicator | 0 | | 9.2.3.76 | 1.28 Mcps TDD only | YES | reject |

| Range bound | Explanation |
|----------------|-------------------------------------|
| maxnoofDCHs | Maximum number of DCHs for a UE. |
| maxnoofCCTrCHs | Maximum number of CCTrCHs for a UE. |
| maxnoofDSCHs | Maximum number of DSCHs for one UE. |
| maxnoofUSCHs | Maximum number of USCHs for one UE. |
| maxnoofRLs | Maximum number of RLs for one UE |

9.1.12 RADIO LINK RECONFIGURATION READY

9.1.12.1 FDD Message

| IE/Group Name | Presence | Range | IE Type and Reference | Semantics Description | Criticality | Assigned Criticality |
|--|----------|--|--|--|-------------|-------------------------|
| Message Type | М | | 9.2.1.40 | | YES | reject |
| Transaction ID | М | | 9.2.1.59 | | _ | • |
| RL Information Response | | 0 <maxno ofRLs></maxno | | | EACH | ignore |
| >RL ID | М | | 9.2.1.49 | | _ | |
| >Maximum Uplink SIR | 0 | | Uplink SIR 9.2.1.69 | | - | |
| >Minimum Uplink SIR | 0 | | Uplink SIR 9.2.1.69 | | 1 | |
| >Maximum DL TX Power | 0 | | DL Power 9.2.1.21A | | ı | |
| >Minimum DL TX Power | 0 | | DL Power 9.2.1.21A | | - | |
| >Not Used | 0 | | NULL | | 1 | |
| >DL Code Information | 0 | | FDD DL Code Information 9.2.2.14A | | YES | ignore |
| >DCH Information Response | 0 | | 9.2.1.16A | | YES | ignore |
| >Not Used | 0 | | NULL | | 1 | |
| >DL Power Balancing Updated Indicator | 0 | | 9.2.2.10D | | YES | ignore |
| >Primary CPICH Usage For Channel Estimation | 0 | | 9.2.2.32A | | YES | ignore |
| >Secondary CPICH Information Change | 0 | | 9.2.2.38B | | YES | ignore |
| >E-DCH FDD Information Response | 0 | | 9.2.2.4C | | YES | ignore |
| >E-DCH RL Set ID | 0 | | RL Set ID 9.2.2.35 | | YES | ignore |
| >E-DCH FDD DL Control Channel Information | 0 | | 9.2.2.4D | | YES | ignore |
| >F-DPCH Slot Format | 0 | | 9.2.2.85 | | YES | ignore |
| >HS-DSCH Preconfiguration Info | 0 | | 9.2.2.99 | | YES | ignore |
| >Non-Serving RL Preconfiguration Info | 0 | | 9.2.2.125 | | YES | ignore |
| Criticality Diagnostics | 0 | | 9.2.1.13 | | YES | ignore |
| HS-DSCH-RNTI | 0 | | 9.2.1.30P | | YES | ignore |
| HS-DSCH Information Response | 0 | | HS-DSCH FDD Information Response 9.2.2.19b | | YES | ignore |
| MAC-hs Reset Indicator | 0 | | 9.2.1.34B | | YES | ignore |
| Fast Reconfiguration Permission | 0 | | 9.2.2.71 | FDD only | YES | ignore |
| Continuous Packet Connectivity HS-SCCH less Information Response | 0 | | 9.2.2.75 | | YES | ignore |
| Additional HS Cell Information Response | | 0 <maxno ofHSDSC H-1></maxno | | For secondary serving HS- DSCH cell. Max 1 in this 3GPP release. | EACH | ignore |

| IE/Group Name | Presence | Range | IE Type and Reference | Semantics Description | Criticality | Assigned Criticality |
|--|----------|--|-----------------------------|---|-------------|-------------------------|
| >HS-PDSCH RL ID | M | | RL ID 9.2.1.49 | | _ | |
| >HS-DSCH-RNTI | М | | 9.2.1.30P | | _ | |
| >HS-DSCH FDD Secondary Serving Information Response | М | | 9.2.2.19ba | | - | |
| Additional E-DCH Cell Information Response RLReconf | | 0 <maxno ofEDCH- 1></maxno | | E-DCH on Secondary uplink frequency – max 1 in this 3GPP release. | EACH | ignore |
| >Additional E-DCH FDD Information Response | 0 | | 9.2.2.120 | For new E- DCH Radio Links on secondary carrier | - | |
| >Additional Modified E- DCH FDD Information Response | 0 | | 9.2.2.121 | | - | |

| Range bound | Explanation |
|-----------------|---|
| maxnoofRLs | Maximum number of RLs for a UE. |
| maxnoofHSDSCH-1 | Maximum number of Secondary Serving HS-DSCH cells for one UE. |
| maxnoofEDCH-1 | Maximum number of uplink frequencies -1 for E-DCH for one UE |

9.1.12.2 TDD Message

| IE/Group Name | Presence | Range | IE Type and Reference | Semantics Description | Criticality | Assigned Criticality |
|--|----------|--|-----------------------------|---------------------------------------|-------------|-------------------------|
| Message Type | М | | 9.2.1.40 | | YES | reject |
| Transaction ID | М | | 9.2.1.59 | | _ | - |
| RL Information Response | | 0 <maxn oofRLs></maxn | | See Note 1 below | YES | ignore |
| >RL ID | М | | 9.2.1.49 | | _ | |
| >Maximum Uplink SIR | 0 | | Uplink SIR 9.2.1.69 | | _ | |
| >Minimum Uplink SIR | 0 | | Uplink SIR 9.2.1.69 | | _ | |
| >Maximum DL TX Power | 0 | | DL Power 9.2.1.21A | | _ | |
| >Minimum DL TX Power | 0 | | DL Power 9.2.1.21A | | _ | |
| >Secondary CCPCH Info TDD | 0 | | 9.2.3.7B | Applicable to 3.84Mcps TDD only | _ | |
| >UL CCTrCH Information | | 0 <maxn oofCCTr CHs></maxn | | For DCH | GLOBAL | ignore |
| >>CCTrCH ID | М | | 9.2.3.2 | | _ | |
| >>UL DPCH to be Added | | 01 | | Applicable to 3.84Mcps TDD only | YES | ignore |
| >>>Repetition Period | М | | 9.2.3.7 | • | _ | |
| >>>Repetition Length | М | | 9.2.3.6 | | _ | |
| >>>TDD DPCH Offset | М | | 9.2.3.8A | | _ | |
| >>> Rx Timing Deviation | 0 | | 9.2.3.7A | | _ | |
| >>>UL Timeslot Information | М | | 9.2.3.13C | | _ | |
| >>> Rx Timing Deviation 3.84 Mcps Extended | 0 | | 9.2.3.35 | | YES | Ignore |
| >>UL DPCH to be Modified | | 01 | | | YES | ignore |
| >>>Repetition Period | 0 | | 9.2.3.7 | | _ | |
| >>>Repetition Length | 0 | | 9.2.3.6 | | _ | |
| >>>TDD DPCH Offset | 0 | | 9.2.3.8A | | _ | |
| >>>UL Timeslot Information | | 0 <maxn oOfTS></maxn | 0.2.0.07 | Applicable to 3.84Mcps TDD only | _ | |
| >>>Time Slot | М | | 9.2.1.56 | - | _ | |
| >>>>Midamble Shift And Burst Type | 0 | | 9.2.3.4 | | _ | |
| >>>TFCI Presence | 0 | | 9.2.1.55 | | _ | |
| >>>UL Code Information | | 0 <maxn oOfDPC Hs></maxn | | | _ | |
| >>>>DPCH ID | М | | 9.2.3.3 | | _ | |
| >>>>TDD Channelisation Code | 0 | | 9.2.3.8 | | _ | |
| >>>UL Timeslot Information LCR | | 0 <maxn oOfTSLC R></maxn | | Applicable to 1.28Mcps TDD only | GLOBAL | ignore |
| >>>Time Slot LCR | М | | 9.2.3.12a | | _ | |
| >>>Midamble | 0 | | 9.2.3.4C | | | |

| IE/Group Name | Presence | Range | IE Type and Reference | Semantics Description | Criticality | Assigned Criticality |
|--|----------|---|-----------------------------|---------------------------------------|-------------|-------------------------|
| Shift LCR | | | | | | |
| >>>TFCI Presence | 0 | | 9.2.1.55 | | _ | |
| >>>>UL Code Information LCR | | 0 <maxn oOfDPC HLCR></maxn | | | GLOBAL | ignore |
| >>>>DPCH ID | M | | 9.2.3.3 | | _ | |
| >>>>TDD Channelisation Code LCR | 0 | | 9.2.3.8a | | _ | |
| >>>> TDD UL DPCH Time Slot Format LCR | 0 | | 9.2.3.10C | | YES | reject |
| >>>UL Timeslot Information 7.68Mcps | | 0 <maxn oOfTS></maxn | | Applicable to 7.68Mcps TDD only | GLOBAL | ignore |
| >>>Time Slot | M | | 9.2.1.56 | | _ | |
| >>>>Midamble Shift And Burst Type 7.68Mcps | 0 | | 9.2.3.23 | | _ | |
| >>>TFCI Presence | 0 | | 9.2.1.55 | | _ | |
| >>>UL Code Information 7.68Mcps | | 0 <maxn oOfDPC Hs768></maxn | | | GLOBAL | ignore |
| >>>>DPCH ID | М | | 9.2.3.3 | | _ | |
| >>>>TDD Channelisation Code 7.68Mcps | 0 | | 9.2.3.25 | | _ | |
| >>UL DPCH to be Deleted | | 0 <maxn oofDPCH s></maxn | | | GLOBAL | ignore |
| >>>DPCH ID | М | | 9.2.3.3 | | _ | |
| >>UL DPCH to be Added LCR | | 01 | | Applicable to 1.28Mcps TDD only | YES | ignore |
| >>>Repetition Period | М | | 9.2.3.7 | • | _ | |
| >>>Repetition Length | M | | 9.2.3.6 | | _ | |
| >>>TDD DPCH Offset | M | | 9.2.3.8A | | _ | |
| >>>UL Timeslot Information LCR | M | | 9.2.3.13G | | _ | |
| >>UL DPCH to be Added 7.68Mcps | | 01 | | Applicable to 7.68Mcps TDD only | YES | ignore |
| >>>Repetition Period | M | | 9.2.3.7 | | _ | |
| >>>Repetition Length | M | | 9.2.3.6 | | _ | |
| >>>TDD DPCH Offset | M | | 9.2.3.8A | | | |
| >>> Rx Timing Deviation 7.68Mcps | 0 | | 9.2.3.30 | | _ | |
| >>>UL Timeslot Information 7.68Mcps | М | | 9.2.3.26 | F 50:: | - | |
| >DL CCTrCH Information | | 0 <maxn oofCCTr CHs></maxn | | For DCH | GLOBAL | ignore |
| >>CCTrCH ID | M | | 9.2.3.2 | | _ | |
| >>DL DPCH to be Added | | 01 | | Applicable to 3.84Mcps TDD only | YES | ignore |
| >>>Repetition Period | М | | 9.2.3.7 | | _ | |

| IE/Group Name | Presence | Range | IE Type and | Semantics Description | Criticality | Assigned Criticality |
|--|----------|---|-----------------------|---------------------------------------|-------------|----------------------|
| Donatition Langth | N.4 | | Reference | | | |
| >>>Repetition Length >>>TDD DPCH Offset | M | | 9.2.3.6 9.2.3.8A | | _ | |
| >>> TDD DPCH Offset | M | | 9.2.3.8A 9.2.3.2C | | _ | |
| Information | IVI | | 9.2.3.20 | | _ | |
| >>DL DPCH to be Modified | | 01 | | | YES | ignore |
| >>>Repetition Period | 0 | | 9.2.3.7 | | _ | |
| >>>Repetition Length | 0 | | 9.2.3.6 | | _ | |
| >>>TDD DPCH Offset | 0 | | 9.2.3.8A | | _ | |
| >>>DL Timeslot Information | | 0 <maxn oOfTS></maxn | | Applicable to 3.84Mcps TDD only | _ | |
| >>>>Time Slot | M | | 9.2.1.56 | • | _ | |
| >>>>Midamble Shift And Burst Type | 0 | | 9.2.3.4 | | _ | |
| >>>TFCI Presence | 0 | | 9.2.1.55 | | _ | |
| >>>DL Code Information | | 0 <maxn oOfDPC</maxn | 0.2.1.00 | | _ | |
| >>>>DPCH ID | M | Hs> | 9.2.3.3 | 1 | _ | |
| >>>>TDD Channelisation Code | O | | 9.2.3.8 | | _ | |
| >>>DL Timeslot Information LCR | | 0 <maxn oOfTSLC R></maxn | | Applicable to 1.28Mcps TDD only | GLOBAL | ignore |
| >>>>Time Slot LCR | M | | 9.2.3.12a | | _ | |
| >>>>Midamble Shift LCR | 0 | | 9.2.3.4C | | _ | |
| >>>TFCI Presence | 0 | | 9.2.1.55 | | _ | |
| >>>>DL Code Information LCR | | 0 <maxn oOfDPC HLCR></maxn | | | GLOBAL | ignore |
| >>>>DPCH ID | M | nluk> | 9.2.3.3 | | _ | |
| >>>>TDD Channelisation Code LCR | O | | 9.2.3.8a | | _ | |
| >>>> TDD DL DPCH Time Slot Format LCR | 0 | | 9.2.3.8E | | YES | reject |
| >>>>Maximum DL TX Power | 0 | | DL Power 9.2.1.21A | Maximum allowed power on DPCH | YES | ignore |
| >>>>Minimum DL TX Power | 0 | | DL Power 9.2.1.21A | Minimum allowed power on DPCH | YES | ignore |
| >>>DL Timeslot Information 7.68Mcps | | 0 <maxn oOfTS></maxn | | Applicable to 7.68Mcps TDD only | GLOBAL | ignore |
| >>>>Time Slot | М | | 9.2.1.56 | | _ | |
| >>>>Midamble Shift And Burst Type 7.68Mcps | 0 | | 9.2.3.23 | | _ | |
| >>>TFCI Presence | 0 | | 9.2.1.55 | | _ | |
| >>>>DL Code Information | | 0 <maxn oOfDPC Hs768></maxn | | | _ | |
| >>>>DPCH ID 7.68Mcps | М | | 9.2.3.34 | | _ | |
| >>>>TDD Channelisation Code 7.68Mcps | 0 | | 9.2.3.25 | | - | |
| >>DL DPCH to be | | 0 <maxn< td=""><td></td><td></td><td>GLOBAL</td><td>ignore</td></maxn<> | | | GLOBAL | ignore |

| IE/Group Name | Presence | Range | IE Type and Reference | Semantics Description | Criticality | Assigned Criticality |
|--|----------|--|-----------------------------|---|-------------|-------------------------|
| Deleted | | oofDPCH | | | | |
| DDCILID | N A | S> | 0.000 | | | |
| >>>DPCH ID >>DL DPCH to be | M | 0 <maxn< td=""><td>9.2.3.3</td><td></td><td>GLOBAL</td><td>ignore</td></maxn<> | 9.2.3.3 | | GLOBAL | ignore |
| Deleted 7.68Mcps TDD | | oofDPCH s768> | | | GLOBAL | ignore |
| >>>DPCH ID 7.68Mcps | M | | 9.2.3.34 | | _ | |
| >>DL DPCH to be Added LCR | | 01 | | Applicable to 1.28Mcps TDD only | YES | ignore |
| >>>Repetition Period | M | | 9.2.3.7 | | _ | |
| >>>Repetition Length | M | | 9.2.3.6 | | _ | |
| >>>TDD DPCH Offset | M | | 9.2.3.8A | | _ | |
| >>>DL Timeslot Information LCR | М | 0.4 | 9.2.3.2E | Anglia della da | - | |
| >>DL DPCH to be Added 7.68Mcps | | 01 | | Applicable to 7.68Mcps TDD only | YES | ignore |
| >>>Repetition Period | M | | 9.2.3.7 | | - | |
| >>>Repetition Length | M | | 9.2.3.6 | | _ | |
| >>>TDD DPCH Offset >>>DL Timeslot | M | | 9.2.3.8A | | _ | |
| Information 7.68Mcps >>CCTrCH Maximum DL | O | | 9.2.3.28 DL Power | Maximum | YES | i |
| TX Power | O | | 9.2.1.21A | allowed power on DPCH Applicable to 3.84Mcps TDD and 7.68Mcps TDD only | | ignore |
| >>CCTrCH Minimum DL TX Power | 0 | | DL Power 9.2.1.21A | Minimum allowed power on DPCH Applicable to 3.84Mcps TDD and 7.68Mcps TDD only | YES | ignore |
| >DCH Information Response | 0 | | 9.2.1.16A | | YES | ignore |
| >DSCH to be Added or Modified | | 0 <maxnoo f DSCHs></maxnoo | | | GLOBAL | ignore |
| >>DSCH ID | М | | 9.2.3.3ae | | _ | |
| >>Transport Format Management | M | | 9.2.3.13 | | _ | |
| >>DSCH Flow Control Information | M | | 9.2.3.3ag | | _ | |
| >>Binding ID | 0 | | 9.2.1.3 | | _ | |
| >>Transport Layer Address | 0 | | 9.2.1.62 | | - | |
| >USCH to be Added or Modified | | 0 <maxnoo f USCHs></maxnoo | | | GLOBAL | ignore |
| >>USCH ID | М | | 9.2.3.14 | | _ | |
| >>Transport Format Management | М | | 9.2.3.13 | | _ | |
| >>Binding ID | 0 | | 9.2.1.3 | | _ | |
| >>Transport Layer Address | 0 | | 9.2.1.62 | | _ | |
| >Uplink Timing Advance Control LCR | 0 | | 9.2.3.13K | Applicable to 1.28Mcps TDD | YES | ignore |

| IE/Group Name | Presence | Range | IE Type and | Semantics Description | Criticality | Assigned Criticality |
|---|----------|-------|--|---|-------------|----------------------|
| | | | Reference | - | | _ |
| | | | | only | | |
| >Secondary CCPCH Info TDD LCR | 0 | | 9.2.3.7F | Applicable to 1.28Mcps TDD only | YES | ignore |
| >Secondary CCPCH Info 7.68Mcps TDD | 0 | | 9.2.3.22 | Applicable to 7.68Mcps TDD only | YES | ignore |
| >UARFCN | 0 | | 9.2.1.66 | Applicable to 1.28Mcps TDD only. Mandatory for 1.28Mcps TDD when using multiple frequencies. Corresponds to Nt (3GPP TS 25.105) | YES | ignore |
| Criticality Diagnostics | 0 | | 9.2.1.13 | | YES | ignore |
| HS-DSCH-RNTI | 0 | | 9.2.1.30P | | YES | ignore |
| HS-DSCH Information Response | 0 | | HS-DSCH TDD Information Response 9.2.3.3ab | | YES | ignore |
| DSCH-RNTI | 0 | | 9.2.3.3ah | | YES | ignore |
| MAC-hs Reset Indicator | 0 | | 9.2.1.34B | | YES | ignore |
| E-DCH Information Response | 0 | | E-DCH TDD Information Response 9.2.3.41 | 3.84Mcps TDD only | YES | ignore |
| E-DCH Information Response 7.68Mcps | 0 | | E-DCH TDD Information Response 7.68Mcps 9.2.3.52 | 7.68Mcps TDD only | YES | ignore |
| E-DCH Information Response 1.28Mcps | 0 | | E-DCH TDD Information Response 1.28Mcps 9.2.3.41a | 1.28Mcps TDD only | YES | ignore |
| PowerControl GAP | 0 | | INTEGER (1255) | 1.28Mcps TDD only | YES | ignore |
| Idle Interval Information | 0 | | 9.2.3.60 | TDD only | YES | ignore |
| Continuous Packet Connectivity DRX Information Response LCR | 0 | | 9.2.3.63 | 1.28 Mcps TDD only | YES | ignore |
| HS-DSCH Semi-Persistent scheduling Information Response LCR | 0 | | 9.2.3.68 | 1.28 Mcps TDD only | YES | ignore |
| E-DCH Semi-Persistent scheduling Information Response LCR | 0 | | 9.2.3.69 | 1.28 Mcps TDD only | YES | ignore |
| E-RNTI for FACH | 0 | | E-RNTI 9.2.1.94 | 1.28 Mcps TDD only | YES | ignore |
| H-RNTI for FACH | 0 | | HS-DSCH- RNTI 9.2.1.30P | 1.28 Mcps TDD only | YES | ignore |
| DCH Measurement Occasion Information | 0 | | 9.2.3.75 | 1.28 Mcps TDD only | YES | reject |

Information | only | Note 1: This information element is a simplified representation of the ASN.1. Repetition 1 and repetition 2 through maxnoofRLs are represented by separate ASN.1 structures with different criticalities.

| Range bound | Explanation |
|-----------------|--|
| maxnoofDSCHs | Maximum number of DSCHs for one UE. |
| maxnoofUSCHs | Maximum number of USCHs for one UE. |
| maxnoofCCTrCHs | Maximum number of CCTrCHs for a UE. |
| maxnoofTS | Maximum number of Timeslots for a UE for 3.84Mcps TDD or 7.68Mcps TDD. |
| maxnoofDPCHs | Maximum number of DPCH for a UE for 3.84Mcps TDD. |
| maxnoofTSLCRs | Maximum number of Timeslots for a UE for 1.28Mcps TDD. |
| maxnoofDPCHLCRs | Maximum number of DPCH for a UE for 1.28Mcps TDD. |
| maxnoofRLs | Maximum number of RLs for one UE |
| maxnoofDPCHs768 | Maximum number of DPCH for a UE for 7.68Mcps |
| | TDD. |

9.1.13 RADIO LINK RECONFIGURATION COMMIT

| IE/Group Name | Presence | Range | IE Type and Reference | Semantics Description | Criticality | Assigned Criticality |
|-------------------------------------|----------|-------|-----------------------------|--------------------------|-------------|-------------------------|
| Message Type | M | | 9.2.1.40 | | YES | ignore |
| Transaction ID | M | | 9.2.1.59 | | _ | |
| CFN | M | | 9.2.1.9 | | YES | ignore |
| Active Pattern Sequence Information | 0 | | 9.2.2.A | FDD only | YES | ignore |
| Fast Reconfiguration Mode | 0 | | 9.2.2.70 | FDD only | YES | reject |

9.1.14 RADIO LINK RECONFIGURATION FAILURE

| IE/Group Name | Presence | Range | IE Type and Reference | Semantics Description | Criticality | Assigned Criticality |
|---------------------------------------|---------------------------------|------------------------------------|-----------------------------|--------------------------|-------------|-------------------------|
| Message Type | M | | 9.2.1.40 | | YES | reject |
| Transaction ID | M | | 9.2.1.59 | | _ | |
| CHOICE Cause Level | M | | | | YES | ignore |
| >General | | | | | _ | |
| >>Cause | M | | 9.2.1.5 | | _ | |
| >RL Specific | | | | | _ | |
| >>RLs Causing Reconfiguration Failure | | 0 <maxnoof RLs></maxnoof | | | EACH | ignore |
| >>>RL ID | M | | 9.2.1.49 | | _ | |
| >>>Cause | M | | 9.2.1.5 | | _ | |
| >>>Max UE DTX Cycle | C-DTX- CycleNotA vailable | | 9.2.2.87 | | YES | ignore |
| Criticality Diagnostics | 0 | | 9.2.1.13 | | YES | ignore |

| Condition | Explanation |
|-----------------------|--|
| DTX-CycleNotAvailable | The IE shall be present if the Cause IE is set to "Continuous Packet |
| | Connectivity UE DTX Cycle not Available ". |

| Range bound | Explanation | | | |
|-------------|---------------------------------|--|--|--|
| maxnoofRLs | Maximum number of RLs for a UE. | | | |

9.1.15 RADIO LINK RECONFIGURATION CANCEL

| IE/Group Name | Presence | Range | IE Type and Reference | Semantics Description | Criticality | Assigned Criticality |
|----------------|----------|-------|-----------------------------|--------------------------|-------------|-------------------------|
| Message Type | M | | 9.2.1.40 | | YES | ignore |
| Transaction ID | M | | 9.2.1.59 | | _ | |

9.1.16 RADIO LINK RECONFIGURATION REQUEST

9.1.16.1 FDD Message

| IE/Group Name | Presence | Range | IE Type and Reference | Semantics Description | Criticality | Assigned Criticality |
|---|----------|-----------------------------------|--|--------------------------|-------------|-------------------------|
| Message Type | M | | 9.2.1.40 | | YES | reject |
| Transaction ID | М | | 9.2.1.59 | | 1 | |
| Allowed Queuing Time | 0 | | 9.2.1.2 | | YES | reject |
| UL DPCH Information | | 01 | | | YES | reject |
| >TFCS | 0 | | 9.2.1.63 | TFCS for the UL. | - | • |
| >UL DPDCH Indicator For E-DCH Operation | 0 | | 9.2.2.52A | | YES | reject |
| DL DPCH Information | | 01 | | | YES | reject |
| >TFCS | 0 | | 9.2.1.63 | TFCS for the DL. | - | |
| >TFCI Signalling Mode | 0 | | 9.2.2.46 | | _ | |
| >Limited Power Increase | 0 | | 9.2.2.21A | | _ | |
| DCHs To Modify | 0 | | FDD DCHs To Modify 9.2.2.13C | | YES | reject |
| DCHs To Add | 0 | | DCH FDD Information 9.2.2.4A | | YES | reject |
| DCHs To Delete | | 0 <maxno ofDCHs></maxno | | | GLOBAL | reject |
| >DCH ID | M | | 9.2.1.16 | | ı | |
| Transmission Gap Pattern Sequence Information | 0 | | 9.2.2.47A | | YES | reject |
| RL Information | | 0 <maxno ofRLs></maxno | | | EACH | ignore |
| >RL ID | M | | 9.2.1.49 | | 1 | |
| >RL Specific DCH Information | 0 | | 9.2.1.49A | | - | |
| >RL specific E-DCH Information | 0 | | 9.2.2.35a | | YES | reject |
| >E-DCH RL Indication | 0 | | 9.2.2.4E | | YES | reject |
| >HS-DSCH Preconfiguration Setup | 0 | | 9.2.2.100 | | YES | ignore |
| >Non-Serving RL Preconfiguration Setup | 0 | | 9.2.2.124 | | YES | ignore |
| >Non-Serving RL Preconfiguration Removal | 0 | | Non- Serving RL Preconfigu ration Setup 9.2.2.124 | | YES | ignore |
| DL Reference Power Information | 0 | | 9.2.2.10C | | YES | ignore |
| HS-DSCH Information | 0 | | HS-DSCH FDD Information 9.2.2.19a | | YES | reject |
| HS-DSCH Information To Modify Unsynchronised | 0 | | 9.2.1.30NA | | YES | reject |
| HS-DSCH MAC-d Flows To Add | 0 | | HS-DSCH MAC-d Flows Information 9.2.1.300A | | YES | reject |
| HS-DSCH MAC-d Flows To Delete | 0 | | 9.2.1.30OB | | YES | reject |

| He precipility | | | DI ID | 1 | VEC | l maia at |
|---|---|--|---|--|------|-----------|
| HS-PDSCH RL ID | 0 | | RL ID 9.2.1.49 | | YES | reject |
| E-DPCH Information | | 01 | | | YES | reject |
| >Maximum Set of E- DPDCHs | O | | 9.2.2.24e | | _ | |
| >Puncture Limit | 0 | | 9.2.1.46 | | _ | |
| >E-TFCS Information | 0 | | 9.2.2.4G | | _ | |
| >E-TTI | О | | 9.2.2.4J | | _ | |
| >E-DPCCH Power Offset | 0 | | 9.2.2.4K | | - | |
| >E-RGCH 2-Index-Step Threshold | 0 | | 9.2.2.64 | | _ | |
| >E-RGCH 3-Index-Step Threshold | 0 | | 9.2.2.65 | | _ | |
| >HARQ Info for E-DCH | 0 | | 9.2.2.66 | | _ | |
| > Minimum Reduced E- | 0 | | 9.2.2.102 | | YES | ignore |
| DPDCH Gain Factor >HS-DSCH Configured | 0 | | 9.2.2.19C | | _ | |
| Indicator | | | 0.0.0.40 | | 7/20 | |
| E-DCH FDD Information | 0 | | 9.2.2.4B | | YES | reject |
| E-DCH FDD Information to Modify | 0 | | 9.2.2.4F | | YES | reject |
| E-DCH MAC-d Flows to Add | 0 | | E-DCH MAC-d flows Information 9.2.2.4MC | | YES | reject |
| E-DCH MAC-d Flows to Delete | 0 | | 9.2.1.90 | | YES | reject |
| Serving E-DCH RL | 0 | | 9.2.2.38C | | YES | reject |
| CPC Information | | 01 | | | YES | reject |
| >Continuous Packet Connectivity DTX-DRX Information | 0 | | 9.2.2.72 | | _ | |
| >Continuous Packet Connectivity DTX-DRX Information To Modify | 0 | | 9.2.2.73 | | _ | |
| >Continuous Packet Connectivity HS-SCCH less Information | 0 | | 9.2.2.74 | | _ | |
| >Continuous Packet Connectivity HS-SCCH less Deactivate Indicator | 0 | | 9.2.2.75A | | YES | reject |
| No of Target Cell HS-SCCH Order | 0 | | INTEGER (130) | | YES | ignore |
| Additional HS Cell Information RL Reconf Req | | 0 <maxno ofHSDSC H-1></maxno | (50) | For secondary serving HS- DSCH cell. Max 1 in this 3GPP release. | EACH | reject |
| >HS-PDSCH RL ID | М | | RL ID 9.2.1.49 | 1010000 | _ | |
| >C-ID | 0 | | 9.2.1.49 | | _ | |
| >HS-DSCH FDD Secondary Serving Information | 0 | | 9.2.1.0 9.2.2.19aa | | _ | |
| >HS-DSCH FDD Secondary Serving Information To Modify Unsynchronised | 0 | | 9.2.2.19bc | | _ | |

| >HS-DSCH Secondary Serving Remove | 0 | | NULL | | _ | |
|--|---|--|-----------|--|-----|--------|
| UE Aggregate Maximum Bit Rate | 0 | | 9.2.1.137 | | YES | ignore |
| Additional E-DCH Cell Information RL Reconf Req | | 01 | | For E-DCH on multiple frequencies in this DRNS. | YES | reject |
| >CHOICE Setup, Configuration Change or Removal of E-DCH On Secondary UL Frequency | М | | | | YES | reject |
| >>Setup | | | | Used when RLs on the secondary UL frequency does not exist or is not configured with E-DCH in the current UE context | _ | |
| >>>Multicell E-DCH Transport Bearer Mode | M | | 9.2.2.113 | | _ | |
| >>>Additional E-DCH Cell Information Setup | | 1 <maxno ofEDCH- 1></maxno | | E-DCH on Secondary uplink frequency – max 1 in this 3GPP release. | - | |
| >>>Additional E- DCH FDD Setup Information | M | | 9.2.2.110 | | - | |
| >>Configuration Change | | | | Used when RLs with additional E-DCH on the secondary UL frequency exist in the current UE context and the configuration is modified (adding new RLs or modification of existing RLs) | _ | |
| >>>Additional E-DCH Cell Information Configuration Change | | 1 <maxno ofEDCH- 1></maxno | | E-DCH on Secondary uplink frequency – max 1 in this 3GPP release. | - | |
| >>>> Additional E- DCH Configuration Change Information | M | | 9.2.2.111 | | _ | |
| >>Removal | | | | Used when all RLs on the indicated | | |

| | | | | oooondon/ | | |
|---------------------|-----|--|----------|---------------|---|--|
| | | | | secondary | | |
| | | | | UL . | | |
| | | | | frequency is | | |
| | | | | removed. | | |
| >>>Additional E-DCH | | 1 <maxno< th=""><th></th><th>E-DCH on</th><th>_</th><th></th></maxno<> | | E-DCH on | _ | |
| Cell Information | | ofEDCH- | | Secondary | | |
| Removal | | 1> | | uplink | | |
| | | | | frequency – | | |
| | | | | max 1 in this | | |
| | | | | 3GPP | | |
| | | | | release. | | |
| >>>RL on | М | | ENUMERA | Removal of | _ | |
| | IVI | | TED | | _ | |
| Secondary UL | | | | all RL on | | |
| Frequency | | | (Remove, | secondary | | |
| | | |) | UL | | |
| | | | | frequency | | |

318

| Range Bound | Explanation |
|-----------------|---|
| maxnoofDCHs | Maximum number of DCHs for one UE. |
| maxnoofRLs | Maximum number of RLs for a UE. |
| maxnoofHSDSCH-1 | Maximum number of Secondary Serving HS-DSCH |
| | cells for one UE. |
| maxnoofEDCH-1 | Maximum number of uplink frequencies -1 for E-DCH |
| | for one UE |

9.1.16.2 TDD Message

| IE/Group Name | Presence | Range | IE Type and Reference | Semantics Description | Criticality | Assigned Criticality |
|---|----------|--|---|--|-------------|----------------------|
| Message Type | М | | 9.2.1.40 | | YES | reject |
| Transaction ID | М | | 9.2.1.59 | | _ | , |
| Allowed Queuing Time | 0 | | 9.2.1.2 | | YES | reject |
| UL CCTrCH Information To Modify | | 0 <maxn oofCCTr CHs></maxn | | | EACH | notify |
| >CCTrCH ID | M | | 9.2.3.2 | | _ | |
| >TFCS | 0 | | 9.2.1.63 | | _ | |
| >UL SIR Target | 0 | | Uplink SIR 9.2.1.69 | Applicable to 1.28Mcps TDD only | YES | reject |
| UL CCTrCH Information to Delete | | 0 <maxn oofCCTr CHs></maxn | | | EACH | notify |
| >CCTrCH ID | M | | 9.2.3.2 | | _ | |
| DL CCTrCH Information To Modify | | 0 <maxn oofCCTr CHs></maxn | | | EACH | notify |
| >CCTrCH ID | М | | 9.2.3.2 | | _ | |
| >TFCS | 0 | | 9.2.1.63 | | _ | |
| DL CCTrCH Information to Delete | | 0 <maxn oofCCTr CHs></maxn | | | EACH | notify |
| >CCTrCH ID | M | | 9.2.3.2 | | _ | |
| DCHs To Modify | 0 | | TDD DCHs To Modify 9.2.3.8B | | YES | reject |
| DCHs To Add | 0 | | DCH TDD Information 9.2.3.2A | | YES | reject |
| DCHs to Delete | | 0 <maxn oofDCHs ></maxn | | | GLOBAL | reject |
| >DCH ID | М | | 9.2.1.16 | | _ | |
| RL Information | | 0 <maxn oofRLs></maxn | | | YES | ignore |
| >RL ID | M | | 9.2.1.49 | | _ | |
| >RL Specific DCH Information | 0 | | 9.2.1.49A | | _ | |
| UL Synchronisation Parameters LCR | | 01 | | Mandatory for 1.28Mcps TDD. Not Applicable to 3.84Mcps TDD. | YES | ignore |
| >Uplink Synchronisation Step Size | М | | 9.2.3.13J | | _ | |
| >Uplink Synchronisation Frequency | М | | 9.2.3.131 | | _ | |
| HS-DSCH Information | 0 | | HS-DSCH TDD Information9. 2.3.3aa | | YES | reject |
| HS-DSCH Information To Modify Unsynchronised | 0 | | 9.2.1.30NA | | YES | reject |
| HS-DSCH MAC-d Flows To Add | 0 | | HS-DSCH MAC-d Flows Information 9.2.1.30OA | | YES | reject |
| HS-DSCH MAC-d Flows To Delete | 0 | | 9.2.1.30OB | | YES | reject |
| HS-PDSCH RL ID | 0 | | RL ID | | YES | reject |

| IE/Group Name | Presence | Range | IE Type and Reference 9.2.1.49 | Semantics Description | Criticality | Assigned Criticality |
|---|----------|-------|--------------------------------------|--------------------------|-------------|----------------------|
| E-DCH Information | | 01 | 3.2.1.43 | 3.84Mcps | YES | reject |
| | | 0 | | TDD only | . 20 | 10,000 |
| >E-PUCH Information | 0 | | 9.2.3.36 | , | _ | |
| >E-TFCS Information TDD | 0 | | 9.2.3.37 | | _ | |
| >E-DCH MAC-d Flows to | 0 | | 9.2.3.38 | | _ | |
| Add | | | | | | |
| >E-DCH MAC-d Flows to Delete | 0 | | 9.2.1.90 | | _ | |
| >E-DCH TDD Information | 0 | | 9.2.3.40 | | _ | |
| >E-DCH TDD Information to | 0 | | 9.2.3.42 | | _ | |
| Modify | | | | | | |
| E-DCH Serving RL | 0 | | 9.2.1.49 | 3.84Mcps TDD only | YES | reject |
| E-DCH Information 7.68Mcps | | 01 | | 7.68Mcps TDD only | YES | reject |
| >E-PUCH Information | 0 | | 9.2.3.36 | j | _ | |
| >E-TFCS Information TDD | 0 | | 9.2.3.37 | | _ | |
| >E-DCH MAC-d Flows to Add | 0 | | 9.2.3.38 | | _ | |
| >E-DCH MAC-d Flows to Delete | 0 | | 9.2.1.90 | | _ | |
| >E-DCH TDD Information 7.68Mcps | 0 | | 9.2.3.51 | | _ | |
| >E-DCH TDD Information to Modify | 0 | | 9.2.3.42 | | _ | |
| E-DCH Information 1.28Mcps | | 01 | | 1.28Mcps TDD only | YES | reject |
| >E-PUCH Information LCR | 0 | | 9.2.3.36a | TDD Only | _ | |
| >E-TFCS Information TDD | 0 | | 9.2.3.37 | | _ | |
| >E-DCH MAC-d Flows to Add | 0 | | 9.2.3.38 | | _ | |
| >E-DCH MAC-d Flows to Delete | 0 | | 9.2.1.90 | | _ | |
| >E-DCH TDD Information LCR | 0 | | 9.2.3.40a | | _ | |
| >E-DCH TDD Information to Modify | 0 | | 9.2.3.42 | | _ | |
| Need for Idle Interval | 0 | | ENUMERAT | TDD only | YES | ignoro |
| Need for fale interval | | | ED (True, False) | TOD Only | TES | ignore |
| CPC Information | | 01 | raise) | | YES | reject |
| >Continuous Packet | 0 | 01 | 9.2.3.61 | | 11.5 | reject |
| Connectivity DRX Information LCR | | | 9.2.3.01 | | _ | |
| >Continuous Packet | 0 | | 9.2.3.62 | | <u> </u> | |
| Connectivity DRX Information To Modify LCR | J | | 0.2.0.02 | | _ | |
| >HS-DSCH Semi-Persistent scheduling Information LCR | 0 | | 9.2.3.64 | | _ | |
| >HS-DSCH Semi-Persistent scheduling Information to modify LCR | 0 | | 9.2.3.65 | | _ | |
| >HS-DSCH Semi-Persistent scheduling Deactivate Indicator LCR | 0 | | 9.2.3.70 | | _ | |
| >E-DCH Semi-Persistent scheduling Information LCR | 0 | | 9.2.3.66 | | _ | |
| >E-DCH Semi-Persistent scheduling Information to modify LCR | 0 | | 9.2.3.67 | | _ | |
| >E-DCH Semi-Persistent scheduling Deactivate Indicator LCR | 0 | | 9.2.3.71 | | _ | |

| IE/Group Name | Presence | Range | IE Type and Reference | Semantics Description | Criticality | Assigned Criticality |
|--------------------------------|----------|-------|-----------------------|--------------------------|-------------|----------------------|
| RNTI Allocation Indicator | 0 | | ENUMERAT ED (True) | 1.28 Mcps TDD only | YES | ignore |
| DCH Measurement Type indicator | 0 | | 9.2.3.76 | 1.28 Mcps TDD only | YES | reject |

| Range Bound | Explanation |
|----------------|-------------------------------------|
| maxnoofCCTrCHs | Maximum number of CCTrCHs for a UE. |
| maxnoofDCHs | Maximum number of DCHs for one UE. |
| maxnoofRLs | Maximum number of RLs for one UE |

9.1.17 RADIO LINK RECONFIGURATION RESPONSE

9.1.17.1 FDD Message

| IE/Group Name | Presence | Range | IE Type and Reference | Semantics Description | Criticality | Assigned Criticality |
|--|----------|---|--|--|-------------|-------------------------|
| Message Type | М | | 9.2.1.40 | | YES | reject |
| Transaction ID | M | | 9.2.1.59 | | _ | |
| RL Information Response | | 0 <maxno ofRLs></maxno | | | EACH | ignore |
| >RL ID | M | | 9.2.1.49 | | _ | |
| >Maximum Uplink SIR | 0 | | Uplink SIR 9.2.1.69 | | _ | |
| >Minimum Uplink SIR | 0 | | Uplink SIR 9.2.1.69 | | _ | |
| >Maximum DL TX Power | 0 | | DL Power 9.2.1.21A | | _ | |
| >Minimum DL TX Power | 0 | | DL Power 9.2.1.21A | | _ | |
| >Not Used | 0 | | NULL | | _ | |
| >DCH Information Response | 0 | | 9.2.1.16A | | YES | ignore |
| >DL Code Information | 0 | | FDD DL Code Information 9.2.2.14A | | YES | ignore |
| >DL Power Balancing Updated Indicator | 0 | | 9.2.2.10D | | YES | ignore |
| >E-DCH FDD Information Response | 0 | | 9.2.2.4C | | YES | ignore |
| >E-DCH RL Set ID | 0 | | RL Set ID 9.2.2.35 | | YES | ignore |
| >E-DCH FDD DL Control Channel Information | 0 | | 9.2.2.4D | | YES | ignore |
| >F-DPCH Slot Format | 0 | | 9.2.2.85 | | YES | ignore |
| >HS-DSCH Preconfiguration Info | 0 | | 9.2.2.99 | | YES | ignore |
| >Non-Serving RL Preconfiguration Info | 0 | | 9.2.2.125 | | YES | ignore |
| Criticality Diagnostics | 0 | | 9.2.1.13 | | YES | ignore |
| HS-DSCH-RNTI | 0 | | 9.2.1.30P | | YES | ignore |
| HS-DSCH Information Response | 0 | | HS-DSCH FDD Information Response 9.2.2.19b | | YES | ignore |
| MAC-hs Reset Indicator | 0 | | 9.2.1.34B | | YES | ignore |
| Continuous Packet Connectivity HS-SCCH less Information Response | 0 | | 9.2.2.75 | | YES | Ignore |
| Additional HS Cell Information Response | | 0 <maxno ofHSDSC H-1></maxno | | For secondary serving HS- DSCH cell. Max 1 in this 3GPP release. | EACH | ignore |
| >HS-PDSCH RL ID | М | | RL ID 9.2.1.49 | | _ | |
| >HS-DSCH-RNTI | М | | 9.2.1.30P | | _ | |
| >HS-DSCH FDD Secondary Serving | M | | 9.2.2.19ba | | _ | |
| Information Response Additional E-DCH Cell | | 0 <maxno< td=""><td></td><td>E-DCH on</td><td>EACH</td><td>ignore</td></maxno<> | | E-DCH on | EACH | ignore |

| IE/Group Name | Presence | Range | IE Type and Reference | Semantics Description | Criticality | Assigned Criticality |
|--|----------|---------------|-----------------------------|---|-------------|-------------------------|
| Information Response RLReconf | | ofEDCH- 1> | | Secondary uplink frequency – max 1 in this 3GPP release. | | |
| >Additional E-DCH FDD Information Response | 0 | | 9.2.2.120 | For new E- DCH Radio Links on secondary carrier | ı | |
| >Additional Modified E- DCH FDD Information Response | 0 | | 9.2.2.121 | | - | |

| Range Bound | Explanation | | |
|-----------------|---|--|--|
| maxnoofRLs | Maximum number of RLs for a UE. | | |
| maxnoofHSDSCH-1 | Maximum number of Secondary Serving HS-DSCH cells for one UE. | | |
| maxnoofEDCH-1 | Maximum number of uplink frequencies -1 for E-DCH for one UE | | |

9.1.17.2 TDD Message

| IE/Group Name | Presence | Range | IE Type and Reference | Semantics Description | Criticality | Assigned Criticality |
|---------------------------------------|----------|---|--|--|-------------|----------------------|
| Message Type | М | | 9.2.1.40 | | YES | reject |
| Transaction ID | М | | 9.2.1.59 | | _ | |
| RL Information Response | | 0 <max noofRLs ></max | | See note 1 below | YES | ignore |
| >RL ID | M | | 9.2.1.49 | | _ | |
| >Maximum Uplink SIR | 0 | | Uplink SIR 9.2.1.69 | | _ | |
| >Minimum Uplink SIR | 0 | | Uplink SIR 9.2.1.69 | | _ | |
| >Maximum DL TX Power | 0 | | DL Power 9.2.1.21A | | _ | |
| >Minimum DL TX Power | 0 | | DL Power 9.2.1.21A | | _ | |
| >DCH Information Response | 0 | | 9.2.1.16A | | YES | ignore |
| >DL CCTrCH Information | | 0 <max noofCC TrCHs></max | | For DCH | GLOBAL | ignore |
| >>CCTrCH ID | М | | 9.2.3.2 | | _ | |
| >>DL DPCH To Modify LCR | | 01 | | Applicable to 1.28Mcps TDD only | YES | ignore |
| >>>DL Timeslot Information LCR | | 0 <max noOfTS LCR></max | | | _ | |
| >>>>Time Slot LCR | M | | 9.2.3.12a | | _ | |
| >>>>Maximum DL TX Power | 0 | | DL Power 9.2.1.21A | Maximum allowed power on DPCH | _ | |
| >>>>Minimum DL TX Power | 0 | | DL Power 9.2.1.21A | Minimum allowed power on DPCH | _ | |
| >>CCTrCH Maximum DL TX Power | 0 | | DL Power 9.2.1.21A | Maximum allowed power on DPCH Applicable to 3.84Mcps TDD and 7.68Mcps TDD only | YES | ignore |
| >>CCTrCH Minimum DL TX Power | 0 | | DL Power 9.2.1.21A | Minimum allowed power on DPCH Applicable to 3.84Mcps TDD and 7.68Mcps TDD only | YES | ignore |
| >Uplink Timing Advance Control LCR | 0 | | 9.2.3.13K | Applicable to 1.28Mcps TDD only | YES | ignore |
| Criticality Diagnostics | 0 | | 9.2.1.13 | | YES | ignore |
| HS-DSCH-RNTI | 0 | | 9.2.1.30P | | YES | ignore |
| HS-DSCH Information Response | 0 | | HS-DSCH TDD Information Response 9.2.3.3ab | | YES | ignore |
| MAC-hs Reset Indicator | 0 | | 9.2.1.34B | | YES | ignore |
| E-DCH Information Response | 0 | | E-DCH TDD Information | 3.84Mcps TDD only | YES | ignore |

| IE/Group Name | Presence | Range | IE Type and Reference | Semantics Description | Criticality | Assigned Criticality |
|---|----------|-------|---|--------------------------|-------------|----------------------|
| | | | Response 9.2.3.41 | | | |
| E-DCH Information Response 7.68Mcps | 0 | | E-DCH TDD Information Response 7.68Mcps 9.2.3.52 | 7.68Mcps TDD only | YES | ignore |
| E-DCH Information Response 1.28Mcps | 0 | | E-DCH TDD Information Response 1.28Mcps 9.2.3.41a | 1.28Mcps TDD only | YES | ignore |
| PowerControl GAP | 0 | | INTEGER (1255) | 1.28Mcps TDD only | YES | ignore |
| Idle Interval Information | 0 | | 9.2.3.60 | TDD only | YES | ignore |
| Continuous Packet Connectivity DRX Information Response LCR | 0 | | 9.2.3.63 | 1.28 Mcps TDD only | YES | ignore |
| HS-DSCH Semi-Persistent scheduling Information Response LCR | 0 | | 9.2.3.68 | 1.28 Mcps TDD only | YES | ignore |
| E-DCH Semi-Persistent scheduling Information Response LCR | 0 | | 9.2.3.69 | 1.28 Mcps TDD only | YES | ignore |
| E-RNTI for FACH | 0 | | E-RNTI 9.2.1.94 | 1.28 Mcps TDD only | YES | ignore |
| H-RNTI for FACH | 0 | | HS-DSCH- RNTI 9.2.1.30P | 1.28 Mcps TDD only | YES | ignore |
| DCH Measurement Occasion Information | 0 | | 9.2.3.75 | 1.28 Mcps TDD only | YES | reject |

Note 1: This information element is a simplified representation of the ASN.1. Repetition 1 and repetition 2 through maxnoofRLs are represented by separate ASN.1 structures with different criticalities.

| Range bound | Explanation |
|----------------|--|
| maxnoofCCTrCHs | Maximum number of CCTrCHs for a UE. |
| maxnoofTSLCRs | Maximum number of Timeslots for a UE for 1.28Mcps TDD. |
| maxnoofRLs | Maximum number of RLs for one UE |

9.1.18 RADIO LINK FAILURE INDICATION

| IE/Group Name | Presence | Range | IE Type | Semantics | Criticality | Assigned |
|-------------------------|----------|---------------------------------------|-----------|---|-------------|-------------|
| | | | and | Description | | Criticality |
| | | | Reference | | | |
| Message Type | M | | 9.2.1.40 | | YES | ignore |
| Transaction ID | M | | 9.2.1.59 | | _ | |
| CHOICE Reporting Object | М | | | Object for which the Failure shall be reported. | YES | ignore |
| >RL | | | | | _ | |
| >>RL Information | | 1 <maxnoof RLs></maxnoof | | | EACH | ignore |
| >>>RL ID | M | | 9.2.1.49 | | - | |
| >>>Cause | M | | 9.2.1.5 | | _ | |
| >RLS | | | | FDD only | _ | |
| >>RL Set Information | | 1 <maxnoof RLSets></maxnoof | | | EACH | ignore |
| >>>RL Set ID | M | | 9.2.2.35 | | _ | |
| >>>Cause | M | | 9.2.1.5 | | _ | |
| >CCTrCH | | | | TDD only | | |
| >>RL ID | M | | 9.2.1.49 | | _ | |
| >>CCTrCH List | | 1 <maxnoc CTrCHs></maxnoc | | | EACH | ignore |
| >>>CCTrCH ID | М | | 9.2.3.2 | | _ | |
| >>>Cause | M | | 9.2.1.5 | | _ | |

| Range bound | Explanation |
|----------------|---------------------------------------|
| maxnoofRLs | Maximum number of RLs for one UE. |
| maxnoofRLSets | Maximum number of RL Sets for one UE. |
| maxnoofCCTrCHs | Maximum number of CCTrCHs for a UE. |

9.1.19 RADIO LINK RESTORE INDICATION

| IE/Group Name | Presence | Range | IE Type and Reference | Semantics Description | Criticality | Assigned Criticality |
|-------------------------|----------|--|-----------------------------|---|-------------|-------------------------|
| Message Type | M | | 9.2.1.40 | | YES | ignore |
| Transaction ID | M | | 9.2.1.59 | | _ | |
| CHOICE Reporting Object | M | | | Object for which the Restoration shall be reported. | YES | ignore |
| >RL | | | | TDD only | _ | |
| >>RL Information | | 1 <max noofRLs ></max | | | EACH | ignore |
| >>>RL ID | М | | 9.2.1.49 | | _ | |
| >RLS | | | | FDD only | _ | |
| >>RL Set Information | | 1 <max noofRL Sets></max | | | EACH | ignore |
| >>>RL Set ID | M | | 9.2.2.35 | | _ | |
| >CCTrCH | | | | TDD only | | |
| >>RL ID | M | | 9.2.1.49 | | _ | |
| >>CCTrCH List | | 1 <max noCCTr CHs></max | | | EACH | ignore |
| >>>CCTrCH ID | M | | 9.2.3.2 | | _ | |

| Range bound | Explanation |
|----------------|---------------------------------------|
| maxnoofRLs | Maximum number of RLs for one UE. |
| maxnoofRLSets | Maximum number of RL Sets for one UE. |
| maxnoofCCTrCHs | Maximum number of CCTrCHs for a UE. |

9.1.20 DL POWER CONTROL REQUEST [FDD]

| IE/Group Name | Presence | Range | IE Type and Reference | Semantics Description | Criticality | Assigned Criticality |
|--------------------------------|------------------------------|-----------------------------------|-----------------------------|--------------------------|-------------|-------------------------|
| Message Type | M | | 9.2.1.40 | | YES | ignore |
| Transaction ID | M | | 9.2.1.59 | | _ | |
| Power Adjustment Type | M | | 9.2.2.28 | | YES | ignore |
| DL Reference Power | C- Common | | DL Power 9.2.1.21A | | YES | ignore |
| Inner Loop DL PC Status | 0 | | 9.2.2.21a | | YES | ignore |
| DL Reference Power Information | C- Individual | 1 <maxnoo fRLs></maxnoo | | | EACH | ignore |
| >RL ID | M | | 9.2.1.49 | | _ | |
| >DL Reference Power | М | | DL Power 9.2.1.21A | | _ | |
| Max Adjustment Step | C- CommonO rIndividual | | 9.2.2.23 | | YES | ignore |
| Adjustment Period | C- CommonO rIndividual | | 9.2.2.B | | YES | ignore |
| Adjustment Ratio | C- CommonO rIndividual | | 9.2.2.C | | YES | ignore |

| Condition | Explanation |
|--------------------|--|
| Common | The IE shall be present if the <i>Power Adjustment Type</i> IE is set to "Common". |
| Individual | The IE shall be present if the <i>Power Adjustment Type</i> IE is set to |
| maividuai | "Individual". |
| CommonOrIndividual | The IE shall be present if the Power Adjustment Type IE is set to |
| | "Common" or "Individual". |

| Range Bound | Explanation | | | |
|-------------|-----------------------------------|--|--|--|
| maxnoofRLs | Maximum number of RLs for one UE. | | | |

9.1.21 PHYSICAL CHANNEL RECONFIGURATION REQUEST

9.1.21.1 FDD Message

| IE/Group Name | Presence | Range | IE Type and | Semantics Description | Criticality | Assigned Criticality |
|----------------------|----------|-------|----------------|--------------------------|-------------|----------------------|
| | | | Reference | | | |
| Message Type | M | | 9.2.1.40 | | YES | reject |
| Transaction ID | M | | 9.2.1.59 | | _ | |
| RL Information | | 1 | | | YES | reject |
| >RL ID | M | | 9.2.1.49 | | _ | |
| >DL Code Information | М | | FDD DL | | YES | notify |
| | | | Code | | | |
| | | | Information | | | |
| | | | 9.2.2.14A | | | |
| >F-DPCH Slot Format | 0 | | 9.2.2.85 | | YES | Ignore |

9.1.21.2 TDD Message

| IE/Group Name | Presence | Range | IE Type and Reference | Semantics Description | Criticality | Assigned Criticality |
|---|----------|---|---|---------------------------------------|-------------|-------------------------|
| Message Type | М | | 9.2.1.40 | | YES | reject |
| Transaction ID | M | | 9.2.1.59 | | _ | , |
| RL Information | | 1 | | | YES | reject |
| >RL ID | М | | 9.2.1.49 | | _ | , |
| >UL CCTrCH Information | | 0 <maxnoof CCTrCHs></maxnoof | | | GLOBAL | reject |
| >>CCTrCH ID | М | | 9.2.3.2 | | _ | |
| >>UL DPCH Information | | 1 | | | YES | notify |
| >>>Repetition Period | 0 | | 9.2.3.7 | | _ | , |
| >>>Repetition Length | Ō | | 9.2.3.6 | | _ | |
| >>>TDD DPCH Offset | 0 | | 9.2.3.8A | | _ | |
| >>>UL Timeslot Information | | 0 <maxno OfTS></maxno | | Applicable to 3.84Mcps TDD only | - | |
| >>>>Time Slot | М | | 9.2.1.56 | | - | |
| >>>>Midamble Shift And Burst Type | 0 | | 9.2.3.4 | | - | |
| >>>TFCI Presence | 0 | | 9.2.1.55 | | _ | |
| >>>>UL Code Information | 0 | | TDD UL Code Information 9.2.3.10A | | _ | |
| >>>UL Timeslot Information LCR | | 0 <maxno OfTSLCR ></maxno | | Applicable to 1.28Mcps TDD only | GLOBAL | reject |
| >>>>Time Slot LCR | М | | 9.2.3.12a | | _ | |
| >>>>Midamble Shift LCR | 0 | | 9.2.3.4C | | _ | |
| >>>TFCI Presence | 0 | | 9.2.1.55 | | _ | |
| >>>>UL Code Information LCR | 0 | | TDD UL Code Information LCR 9.2.3.10B | | - | |
| >>>>PLCCH Information | 0 | | 9.2.3.17 | | YES | Reject |
| >>>UL Timeslot Information 7.68Mcps | | 0 <maxno OfTS></maxno | | Applicable to 7.68Mcps TDD only | GLOBAL | reject |
| >>>>Time Slot | М | | 9.2.1.56 | | - | |
| >>>Midamble Shift And Burst Type 7.68Mcps | 0 | | 9.2.3.23 | | I | |
| >>>TFCI Presence | 0 | | 9.2.1.55 | | _ | |
| >>>>UL Code Information 7.68Mcps | 0 | | TDD UL Code Information 9.2.3.27 | | - | |
| >DL CCTrCH Information | | 0 <maxno ofCCTrCH s></maxno | | | GLOBAL | reject |
| >>CCTrCH ID | М | - | 9.2.3.2 | 1 | _ | |
| >>DL DPCH Information | 1 | 1 | 5.2.0.2 | 1 | YES | notify |
| >>Repetition Period | 0 | <i>'</i> | 9.2.3.7 | | - | |
| >>>Repetition Length | 0 | | 9.2.3.6 | | _ | |
| >>>TDD DPCH Offset | 0 | | 9.2.3.8A | | _ | |
| >>>DL Timeslot Information | | 0 <maxno OfTS></maxno | 0.2.0.071 | Applicable to 3.84Mcps TDD only | _ | |
| >>>Time Slot | М | | 9.2.1.56 | | _ | |
| >>>Midamble Shift | 0 | 1 | 9.2.3.4 | | _ | |

| And Burst Type | | | | | | |
|--|---|---|---|---------------------------------------|--------|--------|
| >>>>TFCI Presence | 0 | | 9.2.1.55 | | _ | |
| >>>>DL Code Information | 0 | | TDD DL Code Information 9.2.3.8C | | - | |
| >>>DL Timeslot Information LCR | | 0 <maxno OfTSLCR ></maxno | | Applicable to 1.28Mcps TDD only | GLOBAL | reject |
| >>>>Time Slot LCR | M | | 9.2.3.12a | | _ | |
| >>>>Midamble Shift LCR | 0 | | 9.2.3.4C | | _ | |
| >>>>TFCI Presence | 0 | | 9.2.1.55 | | _ | |
| >>>>DL Code Information LCR | 0 | | TDD DL Code Information LCR 9.2.3.8D | | _ | |
| >>>DL Timeslot Information 7.68Mcps | | 0 <maxno OfTS></maxno | | Applicable to 7.68Mcps TDD only | GLOBAL | reject |
| >>>>Time Slot | M | | 9.2.1.56 | | _ | |
| >>>>Midamble Shift And Burst Type 7.68Mcps | 0 | | 9.2.3.23 | | _ | |
| >>>>TFCI Presence | 0 | | 9.2.1.55 | | _ | |
| >>>>DL Code Information 7.68Mcps | 0 | | TDD DL Code Information 7.68Mcps 9.2.3.29 | | - | |
| >HS-PDSCH Timeslot Specific Information | | 0 <maxno ofDLts></maxno | | Applicable to 3.84Mcps TDD only. | GLOBAL | reject |
| >>Time Slot | М | | 9.2.1.56 | | _ | |
| >>Midamble Shift And Burst Type | M | | 9.2.3.4 | | - | |
| >HS-PDSCH Timeslot Specific Information LCR | | 0 <maxno ofDLtsLCR ></maxno | | Applicable to 1.28Mcps TDD only | GLOBAL | reject |
| >>Time Slot LCR | М | | 9.2.3.12a | | _ | |
| >>Midamble Shift LCR | M | | 9.2.3.4C | | _ | |
| >HS-PDSCH Timeslot Specific Information 7.68Mcps | | 0 <maxno ofDLts></maxno | | Applicable to 7.68Mcps TDD only. | GLOBAL | reject |
| >>Time Slot | М | | 9.2.1.56 | | _ | |
| >>Midamble Shift And Burst Type 7.68Mcps | M | | 9.2.3.23 | | _ | |
| >UARFCN | 0 | | 9.2.1.66 | Applicable to 1.28Mcps TDD only. | YES | ignore |

| Range bound | Explanation |
|----------------|--|
| | |
| maxnoofCCTrCHs | Maximum number of CCTrCHs for a UE. |
| maxnoofTS | Maximum number of Timeslots for a UE for 3.84Mcps TDD or |
| | 7.68Mcps TDD. |
| maxnoofTSLCR | Maximum number of Timeslots for a UE for 1.28Mcps TDD. |
| maxnoofDLts | Maximum number of downlink time slots per Radio Link for |
| | 3.84Mcps TDD or 7.68Mcps TDD. |
| maxnoofDLtsLCR | Maximum number of Downlink time slots per Radio Link for |
| | 1.28Mcps TDD. |

9.1.22 PHYSICAL CHANNEL RECONFIGURATION COMMAND

| IE/Group Name | Presence | Range | IE Type and Reference | Semantics Description | Criticality | Assigned Criticality |
|-------------------------|----------|-------|-----------------------------|--------------------------|-------------|-------------------------|
| Message Type | M | | 9.2.1.40 | | YES | reject |
| Transaction ID | M | | 9.2.1.59 | | _ | |
| CFN | M | | 9.2.1.9 | | YES | ignore |
| Criticality Diagnostics | 0 | | 9.2.1.13 | | YES | ignore |

9.1.23 PHYSICAL CHANNEL RECONFIGURATION FAILURE

| IE/Group Name | Presence | Range | IE Type and Reference | Semantics Description | Criticality | Assigned Criticality |
|-------------------------|----------|-------|-----------------------------|--------------------------|-------------|-------------------------|
| Message Type | M | | 9.2.1.40 | | YES | reject |
| Transaction ID | M | | 9.2.1.59 | | _ | |
| Cause | M | | 9.2.1.5 | | YES | ignore |
| Criticality Diagnostics | 0 | | 9.2.1.13 | | YES | ignore |

9.1.24 UPLINK SIGNALLING TRANSFER INDICATION

9.1.24.1 FDD Message

| IE/Group Name | Presence | Range | IE Type | Semantics | Criticality | Assigned |
|------------------------------|----------|-------|-----------|-------------|-------------|-------------|
| | | | and | Description | | Criticality |
| | | | Reference | | | |
| Message Type | M | | 9.2.1.40 | | YES | ignore |
| Transaction ID | M | | 9.2.1.59 | | - | |
| UC-ID | M | | 9.2.1.71 | | YES | ignore |
| SAI | М | | 9.2.1.52 | | YES | ignore |
| Cell GAI | 0 | | 9.2.1.5A | | YES | ignore |
| C-RNTI | М | | 9.2.1.14 | | YES | ignore |
| S-RNTI | М | | 9.2.1.53 | | YES | ignore |
| D-RNTI | 0 | | 9.2.1.24 | | YES | ignore |
| Propagation Delay | М | | 9.2.2.33 | | YES | ignore |
| STTD Support Indicator | М | | 9.2.2.45 | | YES | ignore |
| Closed Loop Mode1 Support | М | | 9.2.2.2 | | YES | ignore |
| Indicator | | | | | | |
| L3 Information | M | | 9.2.1.32 | | YES | ignore |
| CN PS Domain Identifier | 0 | | 9.2.1.12 | | YES | ignore |
| CN CS Domain Identifier | 0 | | 9.2.1.11 | | YES | ignore |
| URA Information | 0 | | 9.2.1.70B | | YES | ignore |
| Cell GA Additional Shapes | 0 | | 9.2.1.5B | | YES | ignore |
| DPC Mode Change Support | 0 | | 9.2.2.56 | | YES | ignore |
| Indicator | | | | | | |
| Common Transport Channel | 0 | | 9.2.1.12F | | YES | Ignore |
| Resources Initialisation Not | | | | | | |
| Required | | | | | | |

| Cell Capability Container FDD | 0 | | 9.2.2.D | YES | ignore |
|--|-----------------------------|---|--|--------|--------|
| SNA Information | 0 | | 9.2.1.52Ca | YES | ignore |
| Cell Portion ID | 0 | | 9.2.2.E | YES | ignore |
| Active MBMS Bearer Service List | | 0 <max noofActiv eMBMS ></max | | GLOBAL | ignore |
| >TMGI | M | | 9.2.1.80 | _ | |
| >Transmission Mode | M | | 9.2.1.81 | _ | |
| Inter-frequency Cell List | | 0 <max CellsMe as></max | | GLOBAL | ignore |
| >DL UARFCN | М | | UARFCN 9.2.1.66 | _ | |
| >UL UARFCN | 0 | | UARFCN 9.2.1.66 | - | |
| >Primary Scrambling Code | M | | 9.2.1.45 | _ | |
| Extended Propagation Delay | 0 | | 9.2.2.33a | YES | ignore |
| HS-DSCH-RNTI | 0 | | 9.2.1.30P | YES | ignore |
| Multiple PLMN List | 0 | | 9.2.1.117 | YES | ignore |
| E-RNTI | 0 | | 9.2.1.94 | YES | ignore |
| Max UE DTX Cycle | C-DTX- DRXCapab ility | | 9.2.2.87 | YES | ignore |
| Cell Capability Container FDD Extension | 0 | | 9.2.2.123 | YES | ignore |
| Secondary Serving Cell List | 0 | | 9.2.2.101 | YES | ignore |
| Dual Band Secondary Serving Cell List | 0 | | Secondary Serving Cell List 9.2.2.101 | YES | ignore |

| Condition | Explanation |
|-------------------|---|
| DTX-DRXCapability | The IE shall be present if the Continuous Packet Connectivity DTX-DRX |
| | Support Indicator IE in Cell Capability Container FDD IE is set to 1. |

| Range bound | Explanation |
|-------------------|---|
| maxnoofActiveMBMS | Maximum number of MBMS bearer services that are active in parallel. |
| maxCellsMeas | Maximum number of inter-frequency cells measured by a UE. |

9.1.24.2 TDD Message

| IE/Group Name | Presence | Range | IE Type | Semantics | Criticality | Assigned |
|--|----------|---|------------------|---------------------------------------|-------------|-------------|
| | | | and Reference | Description | | Criticality |
| Message Type | M | | 9.2.1.40 | | YES | ignore |
| Transaction ID | М | | 9.2.1.59 | | _ | |
| UC-ID | М | | 9.2.1.71 | | YES | ignore |
| SAI | М | | 9.2.1.52 | | YES | ignore |
| Cell GAI | 0 | | 9.2.1.5A | | YES | Ignore |
| C-RNTI | М | | 9.2.1.14 | | YES | ignore |
| S-RNTI | М | | 9.2.1.53 | | YES | ignore |
| D-RNTI | 0 | | 9.2.1.24 | | YES | ignore |
| Rx Timing Deviation | М | | 9.2.3.7A | | YES | ignore |
| L3 Information | М | | 9.2.1.32 | | YES | ignore |
| CN PS Domain Identifier | 0 | | 9.2.1.12 | | YES | ignore |
| CN CS Domain Identifier | 0 | | 9.2.1.11 | | YES | ignore |
| URA Information | 0 | | 9.2.1.70B | | YES | ignore |
| Cell GA Additional Shapes | 0 | | 9.2.1.5B | | YES | ignore |
| Common Transport Channel Resources Initialisation Not Required | 0 | | 9.2.1.12F | | YES | ignore |
| Cell Capability Container TDD | 0 | | 9.2.3.1a | Applicable to 3.84Mcps TDD only | YES | ignore |
| Cell Capability Container TDD LCR | 0 | | 9.2.3.1b | Applicable to 1.28Mcps TDD only | YES | ignore |
| SNA Information | 0 | | 9.2.1.52Ca | | YES | ignore |
| Active MBMS Bearer Service List | | 0 <max noofActiv eMBMS ></max | | | GLOBAL | ignore |
| >TMGI | М | | 9.2.1.80 | | _ | |
| >Transmission Mode | М | | 9.2.1.81 | | _ | |
| Cell Capability Container 7.68Mcps TDD | 0 | | 9.2.3.31 | Applicable to 7.68Mcps TDD only | YES | ignore |
| Rx Timing Deviation 7.68Mcps | 0 | | 9.2.3.30 | Applicable to 7.68Mcps TDD only | YES | ignore |
| Rx Timing Deviation 3.84Mcps Extended | 0 | | 9.2.3.35 | Applicable to 3.84Mcps TDD only | YES | ignore |
| Multiple PLMN List | 0 | | 9.2.1.117 | - | YES | ignore |
| HS-DSCH-RNTI | 0 | | 9.2.1.30P | | YES | ignore |
| E-RNTI | 0 | | 9.2.1.94 | | YES | ignore |
| Cell Portion LCR ID | 0 | | 9.2.3.73 | Applicable to 1.28Mcps TDD only | YES | ignore |

| Range bound | Explanation | | | | | |
|-------------------|---|--|--|--|--|--|
| maxnoofActiveMBMS | Maximum number of MBMS bearer services that are active in | | | | | |
| | parallel. | | | | | |

9.1.24A GERAN UPLINK SIGNALLING TRANSFER INDICATION

| IE/Group Name | Presence | Range | IE type and | Semantics description | Criticality | Assigned Criticality |
|-------------------------|----------|-------|----------------|---|-------------|----------------------|
| | | | reference | decomplien | | Orthodiny |
| Message Type | М | | 9.2.1.40 | | YES | ignore |
| Transaction ID | M | | 9.2.1.59 | | _ | |
| UC-ID | М | | 9.2.1.71 | UC-ID may be a GERAN cell identifier. | YES | ignore |
| SAI | М | | 9.2.1.52 | | YES | ignore |
| S-RNTI | М | | 9.2.1.53 | | YES | ignore |
| D-RNTI | 0 | | 9.2.1.24 | | YES | ignore |
| L3 Information | М | | 9.2.1.32 | | YES | ignore |
| CN PS Domain Identifier | 0 | | 9.2.1.12 | | YES | ignore |
| CN CS Domain Identifier | 0 | | 9.2.1.11 | | YES | ignore |
| URA Information | 0 | | 9.2.1.70B | URA information may be GRA information | YES | ignore |

9.1.25 DOWNLINK SIGNALLING TRANSFER REQUEST

| IE/Group Name | Presence | Range | IE Type and Reference | Semantics Description | Criticality | Assigned Criticality |
|---------------------------|----------|-----------------------------------|---------------------------------|---|-------------|-------------------------|
| Message Type | M | | 9.2.1.40 | | YES | ignore |
| Transaction ID | М | | 9.2.1.59 | | _ | |
| C-ID | M | | 9.2.1.6 | May be a GERAN cell identifier | YES | ignore |
| D-RNTI | M | | 9.2.1.24 | | YES | ignore |
| L3 Information | M | | 9.2.1.32 | | YES | ignore |
| D-RNTI Release Indication | М | | 9.2.1.25 | | YES | ignore |
| URA-ID | 0 | | 9.2.1.70 | | YES | ignore |
| MBMS Bearer Service List | | 0 <maxno ofMBMS></maxno | | | GLOBAL | ignore |
| >TMGI | М | | 9.2.1.80 | | _ | |
| Old URA-ID | 0 | | URA-ID 9.2.1.70 | | YES | ignore |
| SRNC-ID | C-URA | | RNC-ID 9.2.1.50 | If the Extended SRNC-ID IE is included in the message, the SRNC-ID IE shall be ignored. | YES | ignore |
| Extended SRNC-ID | 0 | | Extended RNC-ID 9.2.1.50a | The Extended SRNC-ID IE shall be used if the RNC identity has a value larger than 4095. | YES | reject |
| Enhanced PCH Capability | 0 | | 9.2.1.132 | FDD and 1.28Mcps TDD only | YES | Ignore |

| Condition | Explanation | | | | |
|-----------|---|--|--|--|--|
| URA | The IE shall be present if the URA-ID IE or Old URA-ID IE is present. | | | | |

| Range bound | Explanation |
|-------------|--|
| maxnoofMBMS | Maximum number of MBMS bearer services that a UE can join. |

9.1.26 RELOCATION COMMIT

| IE/Group Name | Presence | Range | IE Type and Reference | Semantics Description | Criticality | Assigned Criticality |
|------------------------------|----------|-------|-----------------------------|--------------------------|-------------|-------------------------|
| Message Type | M | | 9.2.1.40 | | YES | ignore |
| Transaction ID | M | | 9.2.1.59 | | _ | |
| D-RNTI | 0 | | 9.2.1.24 | | YES | ignore |
| RANAP Relocation Information | 0 | | 9.2.1.47 | | YES | ignore |

9.1.27 PAGING REQUEST

| IE/Group Name | Presence | Range | IE Type and Reference | Semantics Description | Criticality | Assigned Criticality |
|---|----------|-------|---------------------------------|--|-------------|-------------------------|
| Message Type | M | | 9.2.1.40 | | YES | ignore |
| Transaction ID | M | | 9.2.1.59 | | - | |
| CHOICE Paging Area | M | | | | YES | ignore |
| >URA | | | | | - | |
| >>URA-ID | М | | 9.2.1.70 | May be a GRA-ID. | _ | |
| >Cell | | | | UTRAN only | - | |
| >>C-ID | M | | 9.2.1.6 | _ | _ | |
| SRNC-ID | M | | RNC-ID 9.2.1.50 | May be a BSC-ID. If the Extended SRNC-ID IE is included in the message, the SRNC-ID IE shall be ignored. | YES | ignore |
| S-RNTI | М | | 9.2.1.53 | 9 | YES | ignore |
| IMSI | М | | 9.2.1.31 | | YES | ignore |
| DRX Cycle Length Coefficient | М | | 9.2.1.26 | | YES | ignore |
| CN Originated Page to Connected Mode UE | | 01 | | | YES | ignore |
| >Paging Cause | M | | 9.2.1.41E | | _ | |
| >CN Domain Type | M | | 9.2.1.11A | | _ | |
| >Paging Record Type | M | | 9.2.1.41F | | 1 | |
| Extended SRNC-ID | 0 | | Extended RNC-ID 9.2.1.50a | The Extended SRNC-ID IE shall be used if the RNC identity has a value larger than 4095. | YES | reject |
| Enhanced PCH Capability | 0 | | 9.2.1.132 | FDD and 1.28Mcps TDD only | YES | Ignore |

9.1.28 DEDICATED MEASUREMENT INITIATION REQUEST

| IE/Group Name | Presence | Range | IE Type and Reference | Semantics Description | Criticality | Assigned Criticality |
|--|----------|--|---|--------------------------|-------------|-------------------------|
| Message Type | M | | 9.2.1.40 | | YES | reject |
| Transaction ID | M | | 9.2.1.59 | | - | |
| Measurement ID | M | | 9.2.1.37 | | YES | reject |
| CHOICE Dedicated Measurement Object Type | M | | | | YES | reject |
| >RL | | | | | - | |
| >>RL Information | | 1 <maxn oofRLs></maxn | | | EACH | reject |
| >>>RL-ID | M | | 9.2.1.49 | | - | |
| >>>DPCH ID | 0 | | 9.2.3.3 | TDD only | ı | |
| >>>DPCH ID 7.68Mcps | 0 | | 9.2.3.34 | 7.68Mcps TDD only | - | |
| >>>HS-SICH Information | | 0 <maxn oofHSSI CHs></maxn | | TDD only | GLOBAL | reject |
| >>>HS-SICH ID | M | | 9.2.3.3ad | | _ | |
| >RLS | | | | FDD only | _ | |
| >>RL Set Information | | 1 <maxn oofRLSet s></maxn | | | EACH | reject |
| >>>RL-Set-ID | М | | 9.2.2.35 | | _ | |
| >ALL RL | | | NULL | | _ | |
| >ALL RLS | | | NULL | FDD only | _ | |
| Dedicated Measurement Type | M | | 9.2.1.18 | | YES | reject |
| Measurement Filter Coefficient | 0 | | 9.2.1.36 | | YES | reject |
| Report Characteristics | M | | 9.2.1.48 | | YES | reject |
| CFN reporting indicator | М | | FN reporting indicator 9.2.1.28A | | YES | reject |
| CFN | 0 | | 9.2.1.9 | | YES | reject |
| Partial Reporting Indicator | 0 | | 9.2.1.41Fa | | YES | ignore |
| Measurement Recovery Behavior | 0 | | 9.2.1.38A | | YES | ignore |
| Alternative Format Reporting Indicator | 0 | | 9.2.1.2D | | YES | ignore |

| Range bound | Explanation |
|---------------|---|
| maxnoofRLs | Maximum number of individual RLs a measurement can be started on. |
| maxnoofRLSets | Maximum number of individual RL Sets a measurement can be started |
| | on. |

9.1.29 DEDICATED MEASUREMENT INITIATION RESPONSE

| IE/Group Name | Presence | Range | IE Type and Reference | Semantics Description | Criticality | Assigned Criticality |
|--|----------|--|-----------------------------|---|-------------|-------------------------|
| Message Type | М | | 9.2.1.40 | | YES | reject |
| Transaction ID | M | | 9.2.1.59 | | _ | , |
| Measurement ID | M | | 9.2.1.37 | | YES | ignore |
| CHOICE Dedicated | 0 | | 0.2.1.07 | Dedicated | YES | ignore |
| Measurement Object Type | | | | Measurement Object Type the measurement was initiated with | 120 | ignolo |
| >RL or ALL RL | | | | See Note 1 | _ | |
| >>RL Information | | 1 <maxno ofRLs></maxno | | | EACH | ignore |
| >>>RL ID | M | | 9.2.1.49 | | _ | |
| >>>DPCH ID | 0 | | 9.2.3.3 | TDD only | _ | |
| >>>DPCH ID 7.68Mcps | 0 | | 9.2.3.34 | 7.68Mcps TDD only | - | |
| >>>Dedicated Measurement Value | М | | 9.2.1.19 | | - | |
| >>>CFN | 0 | | 9.2.1.9 | Dedicated Measuremen t Time Reference | - | |
| >>>HS-SICH ID | 0 | | 9.2.3.3ad | TDD only | YES | reject |
| >>>Multiple Dedicated Measurement Value Information | | 0 <maxno ofDPCHsP erRL-1></maxno | | Applicable to 3.84Mcps TDD only | GLOBAL | ignore |
| >>>DPCH ID | М | | 9.2.3.3 | | _ | |
| >>>Dedicated Measurement Value | M | | 9.2.1.19 | | - | |
| >>>Multiple Dedicated Measurement Value Information LCR | | 0 <maxno ofDPCHsL CRPerRL- 1></maxno | | Applicable to 1.28McpsTD D only | GLOBAL | ignore |
| >>>DPCH ID | М | | 9.2.3.3 | | _ | |
| >>>>Dedicated | M | | 9.2.1.19 | | | |
| Measurement Value | IVI | | 9.2.1.19 | | _ | |
| >>>Multiple HS-SICH Measurement Value | | 0 <maxno ofHSSICHs</maxno | | TDD only | GLOBAL | ignore |
| Information | | -1> | | | | |
| >>>>HS-SICH ID | М | 1 | 9.2.3.3ad | | _ | |
| | | + | | | | |
| >>>>Dedicated Measurement Value | М | | 9.2.1.19 | | _ | |
| >>>Multiple Dedicated Measurement Value Information 7.68Mcps | | 0 <maxno ofDPCHs7 68PerRL- 1></maxno | | Applicable to 7.68Mcps TDD only | GLOBAL | ignore |
| >>>DPCH ID 7.68Mcps | М | | 9.2.3.34 | | _ | |
| >>>Dedicated | М | | 9.2.1.19 | | - | |
| Measurement Value >RLS or ALL RLS | | | | FDD only | _ | |
| >>RL Set Information | | 1 <maxno ofRLSets></maxno | | See Note 2 | EACH | ignore |
| >>>RL Set ID | M | 5.7.LO0107 | 9.2.2.35 | | _ | |
| >>>Dedicated | М | | 9.2.1.19 | | _ | |

| Measurement Value | | | | | |
|--|---|-----------|--|-----|--------|
| >>>CFN | 0 | 9.2.1.9 | Dedicated Measuremen t Time Reference | - | |
| Criticality Diagnostics | 0 | 9.2.1.13 | | YES | Ignore |
| Measurement Recovery Support Indicator | 0 | 9.2.1.38C | | YES | ignore |

This is a simplified representation of the ASN.1: there are two different choice tags "RL" and "ALL RL" in the ASN.1, each having exactly the same structure.

This is a simplified representation of the ASN.1: there are two different choice tags "RLS" and "ALL RLS" in Note 1:

Note 2: the ASN.1, each having exactly the same structure.

| Range bound | Explanation |
|----------------------|---|
| maxnoofRLs | Maximum number of individual RLs the measurement can be started on. |
| maxnoofRLSets | Maximum number of individual RL Sets the measurement can be started on. |
| maxnoofDPCHsPerRL | Maximum number of DPCHs per RL a measurement can be started on for 3.84Mcps TDD |
| maxnoofDPCHsLCRPerRL | Maximum number of DPCHs per RL a measurement can be started on for 1.28Mcps TDD |
| maxnoofHSSICHs | Maximum number of HSSICHs per RL a measurement can be started on |
| maxnoofDPCHs768PerRL | Maximum number of DPCHs per RL a measurement can be started on for 7.68Mcps TDD |

9.1.30 DEDICATED MEASUREMENT INITIATION FAILURE

| IE/Group Name | Presence | Range | IE Type and Reference | Semantics Description | Criticality | Assigned Criticality |
|---|----------|---|-----------------------------|--|-------------|-------------------------|
| Message Type | М | | 9.2.1.40 | | YES | reject |
| Transaction ID | М | | 9.2.1.59 | | _ | |
| Measurement ID | М | | 9.2.1.37 | | YES | ignore |
| Cause | М | | 9.2.1.5 | | YES | ignore |
| Criticality Diagnostics | 0 | | 9.2.1.13 | | YES | ignore |
| CHOICÉ Dedicated Measurement Object Type | 0 | | | Dedicated Measuremen t Object Type the measuremen t was initiated with | YES | ignore |
| >RL or ALL RL | | | | | _ | |
| >>Unsuccessful RL Information | | 1 <maxno ofRLs></maxno | | | EACH | ignore |
| >>>RL ID | М | | 9.2.1.49 | | _ | |
| >>>Individual Cause | 0 | | Cause 9.2.1.5 | | _ | |
| >>Successful RL | | 0 <maxno< td=""><td></td><td></td><td>EACH</td><td>ignore</td></maxno<> | | | EACH | ignore |
| Information | N4 | ofRLs-1> | 0.04.40 | | _ | |
| >>>RL ID >>>DPCH ID | M | | 9.2.1.49 | TDD ank | | |
| >>>DPCH ID | M | | 9.2.3.3 9.2.1.19 | TDD only | _ | |
| Measurement Value | | | | | _ | |
| >>>CFN | 0 | | 9.2.1.9 | Dedicated Measuremen t Time Reference | _ | |
| >>>HS-SICH ID | 0 | | 9.2.3.3ad | TDD only | YES | reject |
| >RLS or ALL RLS | | | | FDD only | _ | |
| >>Unsuccessful RL Set Information | | 1 <maxno ofrlsets=""></maxno> | | | EACH | ignore |
| >>>RL Set ID | М | | 9.2.2.35 | | _ | |
| >>>Individual Cause | 0 | | Cause 9.2.1.5 | | _ | |
| >>Successful RL Set Information | | 0 <maxno ofRLSets- 1></maxno | | | EACH | ignore |
| >>>RL Set ID | М | | 9.2.2.35 | | _ | |
| >>>Dedicated Measurement Value | М | | 9.2.1.19 | | _ | |
| >>>CFN | 0 | | 9.2.1.9 | Dedicated Measuremen t Time Reference | _ | |

| Range bound | Explanation |
|---------------|---|
| maxnoofRLs | Maximum number of individual RLs the measurement can be started on. |
| maxnoofRLSets | Maximum number of individual RL Sets the measurement can be started |
| | on. |

9.1.31 DEDICATED MEASUREMENT REPORT

| IE/Group Name | Presence | Range | IE Type and Reference | Semantics Description | Criticality | Assigned Criticality |
|--|----------|--------------------------------------|-----------------------------|--|-------------|-------------------------|
| Message Type | M | | 9.2.1.40 | | YES | ignore |
| Transaction ID | M | | 9.2.1.59 | | _ | |
| Measurement ID | M | | 9.2.1.37 | | YES | ignore |
| CHOICE Dedicated Measurement Object Type | М | | | Dedicated Measuremen t Object Type the measuremen t was initiated with | YES | ignore |
| >RL or ALL RL | | | | See Note 1 | _ | |
| >>RL Information | | 1 <maxnoo fRLs></maxnoo | | | EACH | ignore |
| >>>RL-ID | М | | 9.2.1.49 | | _ | |
| >>>DPCH ID | 0 | | 9.2.3.3 | TDD only | _ | |
| >>>DPCH ID 7.68Mcps | 0 | | 9.2.3.34 | 7.68Mcps TDD only | _ | |
| >>>Dedicated Measurement Value Information | М | | 9.2.1.19A | | _ | |
| >>>HS-SICH ID | 0 | | 9.2.3.3ad | TDD only | YES | ignore |
| >RLS or ALL RLS | | | | FDD only See Note 2 | _ | |
| >>RL Set Information | | 1 <maxnoo fRLSets></maxnoo | | | EACH | ignore |
| >>>RL Set ID | М | | 9.2.2.35 | | _ | |
| >>>Dedicated Measurement Value Information | М | | 9.2.1.19A | | - | |
| Measurement Recovery Reporting Indicator | 0 | | 9.2.1.38B | | YES | ignore |

Note 1: This is a simplified representation of the ASN.1: there are two different choice tags "RL" and "ALL RL" in the ASN.1, each having exactly the same structure.

Note 2: This is a simplified representation of the ASN.1: there are two different choice tags "RLS" and "ALL RLS" in the ASN.1, each having exactly the same structure.

| Range bound | Explanation |
|---------------|---|
| maxnoofRLs | Maximum number of individual RLs the measurement can be started |
| | on. |
| maxnoofRLSets | Maximum number of individual RL Sets the measurement can be started on. |

9.1.32 DEDICATED MEASUREMENT TERMINATION REQUEST

| IE/Group Name | Presence | Range | IE Type and Reference | Semantics Description | Criticality | Assigned Criticality |
|----------------|----------|-------|-----------------------------|--------------------------|-------------|-------------------------|
| Message Type | М | | 9.2.1.40 | | YES | ignore |
| Transaction ID | М | | 9.2.1.59 | | _ | |
| Measurement ID | М | _ | 9.2.1.37 | | YES | ignore |

9.1.33 DEDICATED MEASUREMENT FAILURE INDICATION

| IE/Group Name | Presence | Range | IE Type | Semantics | Criticality | Assigned |
|--|----------|---------------------------------------|---------------|--|-------------|-------------|
| | | | and | Description | | Criticality |
| | | | Reference | | | |
| Message Type | M | | 9.2.1.40 | | YES | ignore |
| Transaction ID | M | | 9.2.1.59 | | - | |
| Measurement ID | M | | 9.2.1.37 | | YES | ignore |
| Cause | M | | 9.2.1.5 | | YES | ignore |
| CHOICE Dedicated Measurement Object Type | 0 | | | Dedicated Measuremen t Object Type the measuremen t was initiated with | YES | ignore |
| >RL or ALL RL | | | | | _ | |
| >>Unsuccessful RL Information | | 1 <maxnoof RLs></maxnoof | | | EACH | ignore |
| >>>RL ID | М | | 9.2.1.49 | | - | |
| >>>Individual Cause | 0 | | Cause 9.2.1.5 | | - | |
| >RLS or ALL RLS | | | | FDD only | - | |
| >>Unsuccessful RL Set Information | | 1 <maxnoof RLSets></maxnoof | | | EACH | ignore |
| >>>RL Set ID | М | | 9.2.2.35 | | ı | |
| >>>Individual Cause | 0 | | Cause 9.2.1.5 | | ı | |

| Range bound | Explanation |
|---------------|---|
| maxnoofRLs | Maximum number of individual RLs the measurement can be started on. |
| maxnoofRLSets | Maximum number of individual RL Sets the measurement can be started |
| | on. |

9.1.34 COMMON TRANSPORT CHANNEL RESOURCES RELEASE REQUEST

| IE/Group Name | Presence | Range | IE Type and | Semantics Description | Criticality | Assigned Criticality |
|----------------|----------|-------|----------------|--------------------------|-------------|----------------------|
| | | | Reference | • | | |
| Message Type | M | | 9.2.1.40 | | YES | ignore |
| Transaction ID | M | | 9.2.1.59 | | _ | |
| D-RNTI | M | | 9.2.1.24 | | YES | ignore |

9.1.35 COMMON TRANSPORT CHANNEL RESOURCES REQUEST

| IE/Group Name | Presence | Range | IE Type and Reference | Semantics Description | Criticality | Assigned Criticality |
|--|----------|--------------------------------------|-----------------------------|--|-------------|-------------------------|
| Message Type | M | | 9.2.1.40 | | YES | reject |
| Transaction ID | M | | 9.2.1.59 | | _ | |
| D-RNTI | M | | 9.2.1.24 | | YES | reject |
| C-ID | 0 | | 9.2.1.6 | | YES | reject |
| Transport Bearer Request Indicator | M | | 9.2.1.61 | Request a new transport bearer or to use an existing bearer for the user plane. | YES | reject |
| Transport Bearer ID | М | | 9.2.1.60 | Indicates the lur transport bearer to be used for the user plane. | YES | reject |
| Permanent NAS UE Identity | 0 | | 9.2.1.73 | | YES | ignore |
| Binding ID | 0 | | 9.2.1.3 | Shall be ignored if bearer establishme nt with ALCAP. | YES | ignore |
| Transport Layer Address | 0 | | 9.2.1.62 | Shall be ignored if bearer establishme nt with ALCAP. | YES | ignore |
| MBMS Bearer Service List | | 0 <max noofMB MS></max | | | GLOBAL | notify |
| >TMGI | M | | 9.2.1. 80 | | _ | |
| TNL QoS | 0 | | 9.2.1.56A | Shall be ignored if bearer establishme nt with ALCAP. | YES | ignore |
| Enhanced FACH Support Indicator | 0 | | 9.2.1.131 | FDD and 1.28Mcps TDD only | YES | Ignore |
| Common E-DCH Support Indicator | 0 | | 9.2.2.92 | FDD only | YES | Ignore |
| HS-DSCH Physical Layer Category | 0 | | 9.2.1.30Oa | | Yes | Ignore |
| UE with enhanced HS- SCCH support indicator | 0 | | NULL | UE supports enhanced HS-SCCH functionality: - UE supports different HS- SCCH in consecutive TTIs | YES | ignore |

| Range bound | Explanation |
|-------------|--|
| maxnoofMBMS | Maximum number of MBMS bearer services that a UE can join. |

9.1.36 COMMON TRANSPORT CHANNEL RESOURCES RESPONSE

9.1.36.1 FDD Message

| IE/Group Name | Presence | Range | IE Type and Reference | Semantics Description | Criticality | Assigned Criticality |
|--|----------|---|---|---|-------------|-------------------------|
| Message Type | М | | 9.2.1.40 | | YES | reject |
| Transaction ID | М | | 9.2.1.59 | | 1 | , |
| S-RNTI | M | | 9.2.1.53 | | YES | ignore |
| C-RNTI | 0 | | 9.2.1.14 | | YES | ignore |
| FACH Info for UE Selected S-CCPCH | | 1 | | | YES | ignore |
| >FACH Flow Control Information | M | | 9.2.1.26C | If the Enhanced FACH Information Response IE is included in the message, the FACH Flow Control Information IE shall be ignored. | YES | ignore |
| Transport Layer Address | 0 | | 9.2.1.62 | J | YES | ignore |
| Binding Identity | 0 | | 9.2.1.3 | | YES | ignore |
| Criticality Diagnostics | 0 | | 9.2.1.13 | | YES | ignore |
| C-ID | M | | 9.2.1.6 | | YES | ignore |
| Active MBMS Bearer Service List | | 0 <maxnoo fActiveMB MS></maxnoo | | | GLOBAL | ignore |
| >TMGI | M | | 9.2.1.80 | | _ | |
| >Transmission Mode | M | | 9.2.1.81 | | - | |
| Enhanced FACH Information Response | | 01 | | | YES | ignore |
| >Common HS-DSCH- RNTI Priority Queue Information for Enhanced FACH | М | | Priority Queue Information for Enhanced FACH/PC H 9.2.1.133 | | - | |
| >Dedicated HS-DSCH- RNTI Priority Queue Information for Enhanced FACH | М | | Priority Queue Information for Enhanced FACH/PC H 9.2.1.133 | | _ | |
| >Priority Queue Information for Enhanced PCH | 0 | | Priority Queue Information for Enhanced FACH/PC H 9.2.1.133 | | - | |
| >HS-DSCH Initial Capacity Allocation | M | | 9.2.1.30Na | | _ | |
| >HS-DSCH-RNTI | 0 | | 9.2.1.30P | | _ | |
| Common E-DCH MAC-d Flow Specific Information | 0 | | 9.2.2.93 | | _ | |

344

| E-RNTI | 0 | 9.2.1.94 | YES | ignore |
|--------|---|----------|-----|--------|

| Range bound | Explanation |
|-------------------|---|
| maxnoofActiveMBMS | Maximum number of MBMS bearer services that are active in |
| | parallel. |

9.1.36.2 TDD Message

| IE/Group Name | Presence | Range | IE Type | Semantics | Criticality | Assigned |
|--|----------|--|---|---|-------------|-------------|
| | | | and Reference | Description | | Criticality |
| Message Type | М | | 9.2.1.40 | | YES | reject |
| Transaction ID | М | | 9.2.1.59 | | 1 | , |
| S-RNTI | М | | 9.2.1.53 | | YES | ignore |
| C-RNTI | 0 | | 9.2.1.14 | | YES | ignore |
| FACH Info for UE Selected S-CCPCHs | | 1 | | | YES | ignore |
| >FACH Flow Control Information | М | | 9.2.1.26C | If the Enhanced FACH Information Response IE is included in the message, the FACH Flow Control Information IE shall be ignored. | YES | ignore |
| Transport Layer Address | 0 | | 9.2.1.62 | .ge.e. | YES | ignore |
| Binding Identity | 0 | | 9.2.1.3 | | YES | ignore |
| Criticality Diagnostics | 0 | | 9.2.1.13 | | YES | ignore |
| C-ID | M | | 9.2.1.6 | | YES | ignore |
| Active MBMS Bearer Service List | | 0 <maxno ofActiveMB MS></maxno | 0.20 | | GLOBAL | ignore |
| >TMGI | М | | 9.2.1.80 | | _ | |
| >Transmission Mode | М | | 9.2.1.81 | | - | |
| Enhanced FACH Information Response | | 0 1 | | | YES | ignore |
| >Common HS-DSCH- RNTI Priority Queue Information for Enhanced FACH | М | | Priority Queue Information for Enhanced FACH/PC H 9.2.1.133 | | - | |
| >Dedicated HS-DSCH- RNTI Priority Queue Information for Enhanced FACH | М | | Priority Queue Information for Enhanced FACH/PC H 9.2.1.133 | | _ | |
| >Priority Queue Information for Enhanced PCH | 0 | | Priority Queue Information for Enhanced FACH/PC H 9.2.1.133 | | - | |
| >HS-DSCH Initial | M | | 9.2.1.30Na | | _ | |
| Capacity Allocation | | | | | | |
| >HS-DSCH-RNTI | 0 | | 9.2.1.30P | | | |
| Common E-DCH MAC-d Flow Specific Information LCR | 0 | | 9.2.3.58 | | YES | ignore |

| Range bound | Explanation |
|-------------------|---|
| maxnoofActiveMBMS | Maximum number of MBMS bearer services that are active in |
| | parallel. |

9.1.37 COMMON TRANSPORT CHANNEL RESOURCES FAILURE

| IE/Group Name | Presence | Range | IE Type and | Semantics Description | Criticality | Assigned Criticality |
|-------------------------|----------|-------|-------------|--------------------------|-------------|----------------------|
| | | | Reference | | | |
| Message Type | M | | 9.2.1.40 | | YES | reject |
| Transaction ID | M | | 9.2.1.59 | | - | |
| S-RNTI | M | | 9.2.1.53 | | YES | ignore |
| Cause | M | | 9.2.1.5 | | YES | ignore |
| Criticality Diagnostics | 0 | | 9.2.1.13 | | YES | ignore |

9.1.38 COMPRESSED MODE COMMAND [FDD]

| IE/Group Name | Presence | Range | IE Type and Reference | Semantics Description | Criticality | Assigned Criticality |
|-------------------------------------|----------|-------|-----------------------------|--------------------------|-------------|-------------------------|
| Message Type | M | | 9.2.1.40 | | YES | ignore |
| Transaction ID | M | | 9.2.1.59 | | _ | |
| Active Pattern Sequence Information | M | | 9.2.2.A | | YES | ignore |

9.1.39 ERROR INDICATION

| IE/Group Name | Presence | Range | IE Type and Reference | Semantics Description | Criticality | Assigned Criticality |
|-------------------------|----------|-------|-----------------------------|--------------------------|-------------|-------------------------|
| Message Type | M | | 9.2.1.40 | | YES | ignore |
| Transaction ID | M | | 9.2.1.59 | | - | |
| Cause | 0 | | 9.2.1.5 | | YES | ignore |
| Criticality Diagnostics | 0 | | 9.2.1.13 | | YES | ignore |
| S-RNTI | 0 | | 9.2.1.53 | | YES | ignore |
| D-RNTI | 0 | | 9.2.1.24 | | YES | ignore |

9.1.40 DL POWER TIMESLOT CONTROL REQUEST [TDD]

| IE/Group Name | Presence | Range | IE Type and Reference | Semantics Description | Criticality | Assigned Criticality |
|----------------------------|----------|-------|-----------------------------|--|-------------|-------------------------|
| Message Type | M | | 9.2.1.40 | | YES | ignore |
| Transaction ID | M | | 9.2.1.59 | | _ | _ |
| DL Time Slot ISCP Info | 0 | | 9.2.3.2D | Mandatory for 3.84Mcps TDD and 7.68Mcps TDD, not applicable to 1.28Mcps TDD | YES | ignore |
| DL Time Slot ISCP Info LCR | 0 | | 9.2.3.2F | Mandatory for 1.28Mcps TDD, not applicable to 3.84Mcps TDD or 7.68Mcps TDD | YES | ignore |
| Primary CCPCH RSCP | 0 | | 9.2.3.5 | | YES | ignore |
| Primary CCPCH RSCP Delta | 0 | | 9.2.3.5a | | YES | ignore |

9.1.41 RADIO LINK PREEMPTION REQUIRED INDICATION

| IE/Group Name | Presence | Range | IE Type and | Semantics Description | Criticality | Assigned Criticality |
|--|----------|--|----------------|--------------------------|-------------|----------------------|
| | | | Reference | • | | - |
| Message Type | M | | 9.2.1.40 | | YES | ignore |
| Transaction ID | M | | 9.2.1.59 | | ı | |
| RL Information | | 0 <maxno ofRLs></maxno | | | EACH | ignore |
| >RL ID | M | | 9.2.1.49 | | 1 | |
| >E-DCH MAC-d Flow Specific Information | | 0 <maxno ofEDCHM ACdFlows ></maxno | | | EACH | ignore |
| >>E-DCH MAC-d Flow ID | M | | 9.2.1.91 | | - | |
| HS-DSCH MAC-d Flow Specific Information | | 0 <maxno ofMACdFl ows></maxno | | | EACH | ignore |
| >HS-DSCH MAC-d Flow ID | М | | 9.2.1.300 | | ı | |

| Range bound | Explanation |
|----------------------|--|
| maxnoofRLs | Maximum number of radio links for one UE |
| maxnoofMACdFlows | Maximum number of HS-DSCH MAC-d flows |
| maxnoofEDCHMACdFlows | Maximum number of E-DCH MAC-d flows |

9.1.42 RADIO LINK CONGESTION INDICATION

| IE/Group Name | Presence | Range | IE Type and Reference | Semantics Description | Criticality | Assigned Criticality |
|--|----------|--|-----------------------------|--------------------------|-------------|-------------------------|
| Message Type | M | | 9.2.1.40 | | YES | ignore |
| Transaction ID | M | | 9.2.1.59 | | ı | |
| Congestion Cause | 0 | | 9.2.1.79 | | YES | ignore |
| RL Information | | 1 <maxno ofRLs></maxno | | | EACH | ignore |
| >RL ID | M | | 9.2.1.49 | | _ | |
| >DCH Rate Information | | 1 <maxno ofDCHs></maxno | | | EACH | ignore |
| >>DCH ID | M | | 9.2.1.16 | | - | |
| >>Allowed Rate Information | 0 | | 9.2.1.2A | | - | |
| >E-DCH MAC-d Flow Specific Information | | 0 <maxno ofEDCHM ACdFlows ></maxno | | | EACH | ignore |
| >>E-DCH MAC-d Flow ID | M | | 9.2.1.91 | | _ | |
| >DCH Indicator For E- DCH-HSDPA Operation | 0 | | 9.2.2.67 | | YES | ignore |

| Range bound | Explanation | | | |
|----------------------|--|--|--|--|
| maxnoofRLs | Maximum number of Radio Links for one UE | | | |
| maxnoofDCHs | Maximum number of DCHs for one UE. | | | |
| maxnoofEDCHMACdFlows | Maximum number of E-DCH MAC-d flows | | | |

9.1.43 COMMON MEASUREMENT INITIATION REQUEST

| IE/Group Name | Presence | Range | IE Type and Reference | Semantics Description | Criticality | Assigned Criticality |
|---|----------|--|---|--|-------------|-------------------------|
| Message Type | М | | 9.2.1.40 | | YES | reject |
| Transaction ID | М | | 9.2.1.59 | | _ | |
| Measurement ID | M | | 9.2.1.37 | | YES | reject |
| CHOICE Common | M | | | | YES | reject |
| Measurement Object Type | | | | | | |
| >Cell | | | | | _ | |
| >>Reference Cell Identifier | M | | UTRAN Cell Identifier 9.2.1.71 | May be a GERAN Cell Identifier | _ | |
| >>Time Slot | 0 | | 9.2.1.56 | 3.84Mcps TDD and 7.68 Mcps TDD only | _ | |
| >>Time Slot LCR | 0 | | 9.2.3.12a | 1.28Mcps TDD only | _ | |
| >>Neighbouring Cell Measurement Information | | 0 <maxnoof MeasNCells ></maxnoof | | UTRAN only | - | |
| >>>CHOICE Neighbouring Cell Measurement Information | | | | | _ | |
| >>>Neighbourin g FDD Cell Measurement Information | | | | FDD only | _ | |
| >>>>Neighbo uring FDD Cell Measurement Information | М | | 9.2.1.41G | | _ | |
| >>>Neighbourin g TDD Cell Measurement Information | | | | 3.84Mcps TDD only | _ | |
| >>>>Neighbo uring TDD Cell Measurement Information | M | | 9.2.1.41H | | - | |
| >>>Additional Neighbouring Cell Measurement Information | | | | | - | |
| >>>>Neighbo uring TDD Cell Measurement InformationLC R | | | | 1.28Mcps TDD only | _ | |
| >>>>Neig hbouring TDD Cell Measureme nt InformationL CR | M | | 9.2.1.41Dd | | YES | reject |
| >>>>Additional Neighbouring Cell Measurement Information 7.68Mcps | | | | | - | |
| >>>>Neighbo uring TDD Cell | | | | 7.68Mcps TDD only | _ | |

| Measurement | 1 | 1 | | | |
|--|---|---|--|-----|--------|
| Information | | | | | |
| 7.68 Mcps | | | | | |
| >>>>>Neig hbouring TDD Cell Measureme nt | М | 9.2.3.32 | | YES | reject |
| Information 7.68 Mcps | | | | | |
| >>UARFCN | 0 | 9.2.1.66 | Applicable to 1.28Mcps TDD only. | YES | ignore |
| >>UpPCH Position LCR | 0 | 9.2.3.56 | Applicable to 1.28Mcps TDD only. | YES | ignore |
| Common Measurement Type | M | 9.2.1.12C | | YES | reject |
| Measurement Filter Coefficient | 0 | 9.2.1.41 | UTRAN only | YES | reject |
| Report Characteristics | M | 9.2.1.48 | | YES | reject |
| SFN reporting indicator | M | FN reporting indicator 9.2.1.28A | | YES | reject |
| SFN | 0 | 9.2.1.52A | UTRAN only | YES | reject |
| Common Measurement Accuracy | 0 | 9.2.1.12A | UTRAN only | YES | reject |
| Measurement Recovery Behavior | 0 | 9.2.1.38A | UTRAN only | YES | ignore |
| GANSS Time ID | 0 | 9.2.1.119a | This IE may only be present if the Common Measuremen t Type IE is set to "UTRAN GANSS Timing of Cell Frames for UE Positioning". If the Common Measuremen t Type IE is set to "UTRAN GANSS Timing of Cell Frames for UE Positioning" and this IE is absent, the GANSS time is Galileo system time. | YES | ignore |

| Range bound | Explanation |
|------------------|---|
| maxnoofMeasNCell | Maximum number of neighbouring cells on which |
| | measurements can be performed. |

9.1.44 COMMON MEASUREMENT INITIATION RESPONSE

| IE/Group Name | Presence | Range | IE Type and Reference | Semantics Description | Criticality | Assigned Criticality |
|--|----------|-------|--|---|-------------|-------------------------|
| Message Type | M | | 9.2.1.40 | | YES | reject |
| Transaction ID | M | | 9.2.1.59 | | - | |
| Measurement ID | M | | 9.2.1.37 | | YES | ignore |
| CHOICE Common Measurement Object Type | 0 | | | Common Measuremen t Object Type that the measuremen t was initiated with. | YES | ignore |
| >Cell | | | | | - | |
| >>Common Measurement value | М | | 9.2.1.12D | | _ | |
| SFN | 0 | | 9.2.1.52A | Common Measuremen t Time Reference, UTRAN only. | YES | ignore |
| Criticality Diagnostics | 0 | | 9.2.1.13 | | YES | ignore |
| Common Measurement Achieved Accuracy | 0 | | Common Measurem ent Accuracy 9.2.1.12A | UTRAN only | YES | ignore |
| Measurement Recovery Support Indicator | 0 | | 9.2.1.38C | UTRAN only | YES | ignore |

9.1.45 COMMON MEASUREMENT INITIATION FAILURE

| IE/Group Name | Presence | Range | IE Type and | Semantics Description | Criticality | Assigned Criticality |
|-------------------------|----------|-------|----------------|--------------------------|-------------|-------------------------|
| | | | Reference | | | |
| Message Type | M | | 9.2.1.40 | | YES | reject |
| Transaction ID | M | | 9.2.1.59 | | _ | |
| Measurement ID | M | | 9.2.1.37 | | YES | ignore |
| Cause | M | | 9.2.1.5 | | YES | ignore |
| Criticality Diagnostics | 0 | | 9.2.1.13 | | YES | ignore |

9.1.46 COMMON MEASUREMENT REPORT

| IE/Group Name | Presence | Range | IE Type and Reference | Semantics Description | Criticality | Assigned Criticality |
|---|----------|-------|-----------------------------|---|-------------|-------------------------|
| Message Type | M | | 9.2.1.40 | | YES | ignore |
| Transaction ID | M | | 9.2.1.59 | | - | |
| Measurement ID | M | | 9.2.1.37 | | YES | ignore |
| CHOICE Common Measurement Object Type | M | | | Common Measuremen t Object Type that the measuremen t was initiated with. | YES | ignore |
| >Cell | | | | | 1 | |
| >>Common Measurement Value Information | M | | 9.2.1.12E | | - | |
| SFN | 0 | | 9.2.1.52A | Common Measuremen t Time Reference, UTRAN only. | YES | ignore |
| Measurement Recovery Reporting Indicator | 0 | | 9.2.1.38B | UTRAN only | YES | ignore |

9.1.47 COMMON MEASUREMENT TERMINATION REQUEST

| IE/Group Name | Presence | Range | IE Type and Reference | Semantics Description | Criticality | Assigned Criticality |
|----------------|----------|-------|-----------------------------|--------------------------|-------------|-------------------------|
| Message Type | М | | 9.2.1.40 | | YES | ignore |
| Transaction ID | M | | 9.2.1.59 | | _ | |
| Measurement ID | M | | 9.2.1.37 | | YES | ignore |

9.1.48 COMMON MEASUREMENT FAILURE INDICATION

| IE/Group Name | Presence | Range | IE Type and | Semantics Description | Criticality | Assigned Criticality |
|----------------|----------|-------|----------------|--------------------------|-------------|----------------------|
| | | | Reference | - | | - |
| Message Type | M | | 9.2.1.40 | | YES | ignore |
| Transaction ID | M | | 9.2.1.59 | | _ | |
| Measurement ID | M | | 9.2.1.37 | | YES | ignore |
| Cause | M | | 9.2.1.5 | | YES | ignore |

9.1.49 INFORMATION EXCHANGE INITIATION REQUEST

| IE/Group Name | Presence | Range | IE Type | Semantics | Criticality | Assigned |
|--|----------|---|------------------|---|-------------|-------------|
| | | | and Reference | Description | | Criticality |
| Message Type | М | | 9.2.1.40 | | YES | reject |
| Transaction ID | M | | 9.2.1.59 | | _ | • |
| Information Exchange ID | M | | 9.2.1.31A | | YES | reject |
| CHOICE Information | M | | | | YES | reject |
| Exchange Object Type | | | | | | , |
| >Cell | | | | | _ | |
| >>C-ID | M | | 9.2.1.6 | May be a GERAN cell identifier | - | |
| >Additional Information Exchange Object Types | | | | | _ | |
| >>GSM Cell | | | | | _ | |
| >>>CGI | М | | 9.2.1.5D | | _ | |
| >>MBMS Bearer | | | | | _ | |
| Service | | | | | | |
| >>>MBMS Bearer Service List | | 1 <maxno ofMBMS></maxno | | | GLOBAL | reject |
| >>>TMGI | М | OIIVIBINIO? | 9.2.1.80 | | _ | |
| >>MBMS Bearer Service in MBMS Cell | | | 0.211.00 | FDD only | GLOBAL | reject |
| >>>MBMS Cell List | | 1 <maxno ofcell></maxno | | | _ | |
| >>>>C-ID | M | | 9.2.1.6 | Cell identifier of cell in RNC initiating Information Exchange Initiation procedure | Ι | |
| >>>>MBMS Bearer | | 1 <maxno< td=""><td></td><td>•</td><td>_</td><td></td></maxno<> | | • | _ | |
| Service List | | ofMBMS> | | | | |
| >>>>TMGI | M | | 9.2.1.80 | | - | |
| >>MBMS Cell | | | | FDD only | GLOBAL | reject |
| >>>MBMS Cell List | | 1 <maxno ofcell=""></maxno> | | | _ | |
| >>>C-ID | M | | 9.2.1.6 | Cell identifier of cell in receiving RNC not initiating Information Exchange Initiation procedure | - | |
| Information Type | М | | 9.2.1.31E | | YES | reject |
| Information Report Characteristics | М | | 9.2.1.31C | | YES | reject |

| Range bound | Explanation |
|-------------|--|
| maxnoofMBMS | Maximum number of MBMS bearer services that a UE can join. |
| Maxnoofcell | Maximum number of cells that can be indicated in the corresponding IE. |

9.1.50 INFORMATION EXCHANGE INITIATION RESPONSE

| IE/Group Name | Presence | Range | IE Type and Reference | Semantics Description | Criticality | Assigned Criticality |
|---------------------------------------|----------|---|-----------------------------|---|-------------|-------------------------|
| Message Type | М | | 9.2.1.40 | | YES | reject |
| Transaction ID | M | | 9.2.1.59 | | ı | |
| Information Exchange ID | М | | 9.2.1.31A | | YES | ignore |
| CHOICE Information | 0 | | | | YES | ignore |
| Exchange Object Type | | | | | | |
| >Cell >>Requested Data | M | | 9.2.1.48A | | - | |
| Value | IVI | | 9.2.1.40A | | - | |
| >Additional Information | | | | | _ | |
| Exchange Object Types | | | | | | |
| >>MBMS Bearer | | | | | - | |
| Service | | | | | | |
| >>>MBMS Bearer | | 1 <maxno< td=""><td></td><td></td><td>GLOBAL</td><td>ignore</td></maxno<> | | | GLOBAL | ignore |
| Service List | | ofMBMS> | | | | |
| >>>TMGI | M | | 9.2.1.80 | | _ | |
| >>>Requested | M | | 9.2.1.48A | | _ | |
| Data Value | | | | | 01.0541 | |
| >>MBMS Bearer Service in MBMS Cell | | | | FDD only | GLOBAL | ignore |
| >>>MBMS Cell List | | 1 <maxno< td=""><td></td><td></td><td></td><td></td></maxno<> | | | | |
| >>>IVIDIVIS CEII LIST | | ofcell> | | | _ | |
| >>>>C-ID | M | | 9.2.1.6 | Cell identifier of cell in RNC initiating Information Exchange Initiation procedure | - | |
| >>>>MBMS Bearer Service List | | 1 <maxno ofMBMS></maxno | | | _ | |
| >>>>TMGI | М | | 9.2.1.80 | | _ | |
| >>>>Requested Data Value | М | | 9.2.1.48A | | _ | |
| >>MBMS Cell | | | | FDD only | GLOBAL | ignore |
| >>>MBMS Cell List | | 1 <maxno ofcell></maxno | | | _ | |
| >>>C-ID | M | | 9.2.1.6 | Cell identifier of cell in sending RNC not initiating Information Exchange Initiation procedure | - | |
| >>>>Requested Data Value | M | | 9.2.1.48A | | - | |
| Criticality Diagnostics | 0 | | 9.2.1.13 | | YES | ignore |

| Range bound | Explanation |
|-------------|--|
| maxnoofMBMS | Maximum number of MBMS bearer services that a UE can join. |
| Maxnoofcell | Maximum number of cells that can be indicated in the corresponding |

9.1.51 INFORMATION EXCHANGE INITIATION FAILURE

| IE/Group Name | Presence | Range | IE Type and Reference | Semantics Description | Criticality | Assigned Criticality |
|-------------------------|----------|-------|-----------------------------|--------------------------|-------------|-------------------------|
| Message Type | М | | 9.2.1.40 | | YES | reject |
| Transaction ID | М | | 9.2.1.59 | | - | |
| Information Exchange ID | М | | 9.2.1.31A | | YES | ignore |
| Cause | M | | 9.2.1.5 | | YES | ignore |
| Criticality Diagnostics | 0 | | 9.2.1.13 | | YES | ignore |

9.1.52 INFORMATION REPORT

| IE/Group Name | Presence | Range | IE Type and Reference | Semantics Description | Criticality | Assigned Criticality |
|--|----------|-----------------------------------|-----------------------------|---|-------------|-------------------------|
| Message Type | M | | 9.2.1.40 | | YES | ignore |
| Transaction ID | М | | 9.2.1.59 | | _ | |
| Information Exchange ID | М | | 9.2.1.31A | | YES | ignore |
| CHOICE Information Exchange Object Type | М | | | | YES | ignore |
| >Cell | | | | | - | |
| >>Requested Data Value Information | M | | 9.2.1.48B | | ı | |
| >Additional Information Exchange Object Types | | | | | _ | |
| >>MBMS Bearer Service in MBMS Cell | | | | FDD only | GLOBAL | ignore |
| >>>MBMS Cell List | | 1 <maxno ofcell></maxno | | | _ | |
| >>>>C-ID | M | | 9.2.1.6 | Cell identifier of cell in receiving RNC initiating Information Exchange Initiation procedure | _ | |
| >>>MBMS Bearer Service List | | 1 <maxno ofMBMS></maxno | | | _ | |
| >>>>TMGI | М | OIIVIDIVI32 | 9.2.1.80 | | | |
| >>>>Requested Data Value Information | M | | 9.2.1.48B | | _ | |
| >>MBMS Cell | | | | FDD only | GLOBAL | ignore |
| >>>MBMS Cell List | | 1 <maxno ofcell></maxno | | | 1 | |
| >>>C-ID | M | | 9.2.1.6 | Cell identifier of cell in sending RNC not initiating Information Exchange Initiation procedure | - | |
| >>>Requested Data Value Information | M | | 9.2.1.48B | | _ | |

| Range bound | Explanation |
|-------------|--|
| maxnoofMBMS | Maximum number of MBMS bearer services that a UE can join. |
| Maxnoofcell | Maximum number of cells that can be indicated in the corresponding IE. |

9.1.53 INFORMATION EXCHANGE TERMINATION REQUEST

| IE/Group Name | Presence | Range | IE Type and Reference | Semantics Description | Criticality | Assigned Criticality |
|-------------------------|----------|-------|-----------------------------|--------------------------|-------------|-------------------------|
| Message Type | M | | 9.2.1.40 | | YES | ignore |
| Transaction ID | M | | 9.2.1.59 | | _ | |
| Information Exchange ID | M | | 9.2.1.31A | | YES | ignore |

9.1.54 INFORMATION EXCHANGE FAILURE INDICATION

| IE/Group Name | Presence | Range | IE Type and Reference | Semantics Description | Criticality | Assigned Criticality |
|-------------------------|----------|-------|-----------------------------|--------------------------|-------------|-------------------------|
| Message Type | M | | 9.2.1.40 | | YES | ignore |
| Transaction ID | M | | 9.2.1.59 | | - | |
| Information Exchange ID | M | | 9.2.1.31A | | YES | ignore |
| Cause | M | | 9.2.1.5 | | YES | ignore |

9.1.55 RESET REQUEST

| IE/Group Name | Presence | Range | IE Type and Reference | Semantic s Descripti on | Criticality | Assigned Criticality |
|----------------|----------|-------|-----------------------------|----------------------------------|-------------|-------------------------|
| Message Type | М | | 9.2.1.40 | | YES | reject |
| Transaction ID | M | | 9.2.1.59 | | _ | |

| RNC-ID | M | | 9.2.1.50 | Identity of the sending RNC. If the Extended RNC-ID IE is included in the message, the RNC-ID IE shall be ignored. | YES | reject |
|--------------------------------|-----|--|-----------|--|--------|--------|
| CHOICE Reset Indicator | IVI | | | | 169 | reject |
| >Context | | 1 .may[]= | | | - - | |
| >>Context Information | | 1 <maxre setContext ></maxre | | | EACH | reject |
| >>>CHOICE Context Type | M | | | | - | |
| >>>SRNTI | | | | | - | |
| >>>>S-RNTI | М | | 9.2.1.53 | | 1 | |
| >>>DRNTI | | | | | - | |
| >>>>D-RNTI | M | | 9.2.1.24 | | _ | |
| >All Contexts | | | NULL | | - | |
| >Context Group | | | | | _ | |
| >>Context Group Information | | 1 <maxre setContext Groups></maxre | | | EACH | reject |
| >>>S-RNTI Group | М | | 9.2.1.53a | | _ | |
| Extended RNC-ID | 0 | | 9.2.1.50a | Identity of the sending RNC. The Extended RNC-ID IE shall be used if the RNC identity has a value larger than 4095 | YES | reject |

| Range bound | Explanation |
|-----------------------|--|
| maxResetContext | Maximum number of contexts that can be reset by |
| | one RESET message. |
| maxResetContextGroups | Maximum number of context groups that can be reset |
| | by one RESET message. |

9.1.56 RESET RESPONSE

| IE/Group Name | Presence | Range | IE Type and Reference | Semantics Description | Criticality | Assigned Criticality |
|-------------------------|----------|-------|-----------------------------|---|-------------|-------------------------|
| Message Type | M | | 9.2.1.40 | | YES | reject |
| Transaction ID | М | | 9.2.1.59 | | _ | |
| RNC-ID | M | | 9.2.1.50 | Identity of the sending RNC. If the Extended RNC-ID IE is included in the message, the RNC-ID IE shall be ignored. | YES | ignore |
| Criticality Diagnostics | 0 | | 9.2.1.13 | | YES | ignore |
| Extended RNC-ID | 0 | | 9.2.1.50a | Identity of the sending RNC. The Extended RNC-ID IE shall be used if the RNC identity has a value larger than 4095. | YES | reject |

9.1.57 RADIO LINK ACTIVATION COMMAND

9.1.57.1 FDD Message

| IE/Group Name | Presence | Range | IE Type and Reference | Semantics Description | Criticality | Assigned Criticality |
|-------------------------------|----------|---|-----------------------|--------------------------|-------------|----------------------|
| Message Type | M | | 9.2.1.46 | | YES | ignore |
| Transaction ID | M | | 9.2.1.62 | | - | |
| Delayed activation | | 1 <maxnoofrl< td=""><td></td><td></td><td>EACH</td><td>ignore</td></maxnoofrl<> | | | EACH | ignore |
| Information | | S> | | | | |
| >RL ID | M | | 9.2.1.49 | | _ | |
| >Delayed Activation Update | M | | 9.2.1.19Ab | | _ | |

9.1.57.2 TDD Message

| IE/Group Name | Presence | Range | IE Type and Reference | Semantics Description | Criticality | Assigned Criticality |
|-------------------------------|----------|---|-----------------------|--------------------------|-------------|----------------------|
| Message Type | M | | 9.2.1.46 | | YES | ignore |
| Transaction ID | M | | 9.2.1.62 | | - | |
| Delayed activation | | 1 <maxnoofrl< td=""><td></td><td></td><td>EACH</td><td>ignore</td></maxnoofrl<> | | | EACH | ignore |
| Information | | S> | | | | |
| >RL ID | M | | 9.2.1.49 | | _ | |
| >Delayed Activation Update | M | | 9.2.1.19Ab | | - | |

9.1.58 RADIO LINK PARAMETER UPDATE INDICATION

9.1.58.1 FDD Message

| IE/Group name | Presence | Range | IE Type and Reference | Semantic Description | Criticality | Assigned Criticality |
|--|----------|---|-----------------------------|---|-------------|-------------------------|
| Message type | M | | 9.2.1.40 | | YES | ignore |
| Transaction ID | M | | 9.2.1.59 | | _ | |
| HS-DSCH FDD Update Information | 0 | | 9.2.2.19c | | YES | ignore |
| RL Information | | 0 <max noofRLs ></max | | | EACH | ignore |
| >RL Id | М | | 9.2.1.49 | | - | |
| >Phase Reference Update Indicator | 0 | | 9.2.2.27B | | - | |
| E-DCH FDD Update Information | 0 | | 9.2.2.19e | | YES | ignore |
| Additional HS Cell Information RL Param Upd | | 0 <max noofHS DSCH- 1></max | | For secondary serving HS- DSCH cell. Max 1 in this 3GPP release. | EACH | ignore |
| >HS-PDSCH RL ID | M | | RL ID 9.2.1.49 | | ı | |
| >HS-DSCH FDD Secondary Serving Update Information | 0 | | 9.2.2.19ca | | - | |
| Additional E-DCH Cell Information RL Param Upd | | 0 <max noofED CH-1></max | | For E-DCH on multiple frequencies in this DRNS. E-DCH on Secondary uplink frequency – max 1 in this 3GPP release. | EACH | ignore |
| >Additional E-DCH FDD Update Information | М | | 9.2.2.122 | | - | |

| Range bound | Explanation |
|-----------------|---|
| maxnoofHSDSCH-1 | Maximum number of Secondary Serving HS-DSCH cells for one UE. |
| maxnoofEDCH-1 | Maximum number of uplink frequencies -1 for E-DCH for one UE |

9.1.58.2 TDD Message

| IE/Group name | Presence | Range | IE Type and Reference | Semantic Description | Criticality | Assigned Criticality |
|-----------------------------------|----------|-------|-----------------------------|-------------------------|-------------|-------------------------|
| Message type | M | | 9.2.1.40 | | YES | ignore |
| Transaction ID | M | | 9.2.1.59 | | _ | |
| HS-DSCH TDD Update Information | 0 | | 9.2.3.3ac | | YES | ignore |

9.1.59 UE MEASUREMENT INITIATION REQUEST [TDD]

| IE/Group Name | Presence | Range | IE Type and Reference | Semantics Description | Criticality | Assigned Criticality |
|---|----------|-------|-----------------------------|--------------------------|-------------|-------------------------|
| Message Type | M | | 9.2.1.40 | | YES | reject |
| Transaction ID | M | | 9.2.1.59 | | _ | |
| Allowed Queing Time | 0 | | 9.2.1.2 | | YES | reject |
| Measurement ID | M | | 9.2.1.37 | | YES | reject |
| UE Measurement Type | M | | 9.2.3.13Fh | | YES | reject |
| UE Measurement Timeslot information HCR | 0 | | 9.2.3.13Fe | 3.84 Mcps TDD only | YES | reject |
| UE Measurement Timeslot information LCR | 0 | | 9.2.3.13Ff | 1.28 Mcps TDD only | YES | reject |
| UE Measurement Timeslot information 7.68Mcps | 0 | | 9.2.3.33 | 7.68 Mcps TDD only | YES | reject |
| Measurement Filter Coefficient | 0 | | 9.2.1.36 | | YES | reject |
| UE Measurement Report Characteristics | М | | 9.2.3.13Fc | | YES | reject |
| UE Measurement Parameter Modification Allowed | 0 | | 9.2.3.13Fb | | YES | reject |

9.1.60 UE MEASUREMENT INITIATION RESPONSE [TDD]

| IE/Group Name | Presence | Range | IE Type and Reference | Semantics Description | Criticality | Assigned Criticality |
|---------------------------------------|----------|-------|-----------------------------|--------------------------|-------------|-------------------------|
| Message Type | M | | 9.2.1.40 | | YES | reject |
| Transaction ID | M | | 9.2.1.59 | | _ | |
| Measurement ID | M | | 9.2.1.37 | | YES | ignore |
| Measurement Filter Coefficient | 0 | | 9.2.1.36 | | YES | reject |
| UE Measurement Report Characteristics | 0 | | 9.2.3.13Fc | | YES | reject |
| Criticality Diagnostics | 0 | | 9.2.1.13 | | YES | ignore |

9.1.61 UE MEASUREMENT INITIATION FAILURE [TDD]

| IE/Group Name | Presence | Range | IE Type and Reference | Semantics Description | Criticality | Assigned Criticality |
|-------------------------|----------|-------|-----------------------------|--------------------------|-------------|-------------------------|
| Message Type | М | | 9.2.1.40 | | YES | reject |
| Transaction ID | М | | 9.2.1.59 | | _ | |
| Measurement ID | М | | 9.2.1.37 | | YES | ignore |
| Cause | М | | 9.2.1.5 | | YES | ignore |
| Criticality Diagnostics | 0 | | 9.2.1.13 | | YES | ignore |

9.1.62 UE MEASUREMENT REPORT [TDD]

| IE/Group Name | Presence | Range | IE Type and Reference | Semantics Description | Criticality | Assigned Criticality |
|----------------------------------|----------|-------|-----------------------------|--------------------------|-------------|-------------------------|
| Message Type | M | | 9.2.1.40 | | YES | ignore |
| Transaction ID | M | | 9.2.1.59 | | _ | |
| Measurement ID | M | | 9.2.1.37 | | YES | ignore |
| UE Measurement Value Information | М | | 9.2.3.13Fj | | YES | ignore |

9.1.63 UE MEASUREMENT TERMINATION REQUEST [TDD]

| IE/Group Name | Presence | Range | IE Type and Reference | Semantics Description | Criticality | Assigned Criticality |
|----------------|----------|-------|-----------------------------|--------------------------|-------------|-------------------------|
| Message Type | М | | 9.2.1.40 | | YES | ignore |
| Transaction ID | M | | 9.2.1.59 | | _ | |
| Measurement ID | M | | 9.2.1.37 | | YES | ignore |

9.1.64 UE MEASUREMENT FAILURE INDICATION [TDD]

| IE/Group Name | Presence | Range | IE Type and Reference | Semantics Description | Criticality | Assigned Criticality |
|----------------|----------|-------|-----------------------------|--------------------------|-------------|-------------------------|
| Message Type | M | | 9.2.1.40 | | YES | ignore |
| Transaction ID | M | | 9.2.1.59 | | _ | |
| Measurement ID | M | | 9.2.1.37 | | YES | ignore |
| Cause | M | | 9.2.1.5 | | YES | ignore |

9.1.65 IUR INVOKE TRACE

| IE/Group Name | Presence | Range | IE Type and Reference | Semantics Description | Criticality | Assigned Criticality |
|-----------------------------------|----------|------------------------|-------------------------------|--------------------------|-------------|-------------------------|
| Message Type | M | | 9.2.1.40 | | YES | ignore |
| Transaction ID | M | | 9.2.1.59 | | _ | |
| D-RNTI | 0 | | 9.2.1.24 | | YES | ignore |
| Trace Reference | M | | 9.2.1.58c | | YES | ignore |
| UE Identity | M | | 9.2.1.66A | | YES | ignore |
| Trace Recording Session Reference | M | | 9.2.1.58b | | YES | ignore |
| List Of Interfaces To Trace | | 0maxnoo fInterfaces | | | EACH | ignore |
| >Interface | M | | ENUMERA TED (lub, lur,) | | _ | |
| Trace Depth | M | | 9.2.1.58a | | YES | ignore |

| Range bound | Explanation |
|-------------------|-------------------------------------|
| maxnoofInterfaces | Maximum of Interfaces to be traced. |

9.1.66 IUR DEACTIVATE TRACE

| IE/Group Name | Presence | Range | IE Type and | Semantics Description | Criticality | Assigned Criticality |
|-----------------|----------|-------|-------------|--------------------------|-------------|----------------------|
| | | | Reference | | | |
| Message Type | M | | 9.2.1.40 | | YES | ignore |
| Transaction ID | M | | 9.2.1.59 | | _ | |
| D-RNTI | 0 | | 9.2.1.24 | | YES | ignore |
| Trace Reference | M | | 9.2.1.58c | | YES | ignore |

9.1.67 MBMS ATTACH COMMAND

| IE/Group Name | Presence | Range | IE Type and Reference | Semantics Description | Criticality | Assigned Criticality |
|--------------------------|----------|-----------------------------------|---------------------------------|---|-------------|-------------------------|
| Message Type | M | | 9.2.1.40 | | YES | ignore |
| Transaction ID | M | | 9.2.1.59 | | 1 | |
| MBMS Bearer Service List | | 1 <maxno ofMBMS></maxno | | | GLOBAL | ignore |
| >TMGI | M | | 9.2.1.80 | | _ | |
| CHOICE UE State | 0 | | | | YES | ignore |
| >CELL_FACH/CELL_PCH | | | | | ı | |
| >>D-RNTI | M | | 9.2.1.24 | | ı | |
| >URA_PCH | | | | | 1 | |
| >>SRNC-ID | М | | RNC-ID 9.2.1.50 | If the Extended SRNC-ID IE is included in the message, the SRNC-ID IE shall be ignored. | _ | |
| >>URA-ID | M | | 9.2.1.70 | | _ | |
| >>Extended SRNC-ID | 0 | | Extended RNC-ID 9.2.1.50a | The Extended SRNC-ID IE shall be used if the RNC identity has a value larger than 4095. | YES | reject |

| Range bound | Explanation |
|-------------|--|
| maxnoofMBMS | Maximum number of MBMS bearer services that a UE can join. |

9.1.68 MBMS DETACH COMMAND

| IE/Group Name | Presence | Range | IE Type and Reference | Semantics Description | Criticality | Assigned Criticality |
|--------------------------|----------|-----------------------------------|---------------------------------|---|-------------|-------------------------|
| Message Type | M | | 9.2.1.40 | | YES | ignore |
| Transaction ID | M | | 9.2.1.59 | | 1 | |
| MBMS Bearer Service List | | 1 <maxno ofMBMS></maxno | | | GLOBAL | ignore |
| >TMGI | M | | 9.2.1.80 | | _ | |
| CHOICE UE State | 0 | | | | YES | ignore |
| >CELL_FACH/CELL_PCH | | | | | - | |
| >>D-RNTI | M | | 9.2.1.24 | | ı | |
| >URA_PCH | | | | | 1 | |
| >>SRNC-ID | М | | RNC-ID 9.2.1.50 | If the Extended SRNC-ID IE is included in the message, the SRNC-ID IE shall be ignored. | - | |
| >>URA-ID | M | | 9.2.1.70 | | _ | |
| >>Extended SRNC-ID | 0 | | Extended RNC-ID 9.2.1.50a | The Extended SRNC-ID IE shall be used if the RNC identity has a value larger than 4095. | YES | reject |

| Range bound | Explanation |
|-------------|--|
| maxnoofMBMS | Maximum number of MBMS bearer services that a UE can join. |

9.1.69 DIRECT INFORMATION TRANSFER

| IE/Group Name | Presence | Range | IE Type and Reference | Semantics Description | Criticality | Assigned Criticality |
|----------------------|----------|-------|-----------------------------|---|-------------|-------------------------|
| Message Type | М | | 9.2.1.40 | | YES | ignore |
| Transaction ID | M | | 9.2.1.59 | | _ | |
| RNC-ID | M | | 9.2.1.50 | ID of an RNC which initiates the procedure. If the Extended RNC-ID IE is included in the message, the RNC-ID IE shall be ignored. | YES | ignore |
| Provided Information | M | | 9.2.1.85 | | YES | ignore |
| Extended RNC-ID | 0 | | 9.2.1.50a | The Extended RNC-ID IE shall be used if the RNC identity has a value larger than 4095. | YES | reject |

9.1.70 ENHANCED RELOCATION REQUEST

| IE/Group Name | Presence | Range | IE Type and | Semantics Description | Criticality | Assigned Criticality |
|--|----------|-------|---------------------------------|---|-------------|----------------------|
| | | | Reference | Description | | Orthodinty |
| Message Type | M | | 9.2.1.40 | | YES | reject |
| Transaction ID | M | | 9.2.1.59 | | _ | |
| Cause | M | | 9.2.1.5 | | YES | reject |
| Permanent NAS UE Identity | M | | 9.2.1.73 | | YES | reject |
| SRNC-ID | 0 | | RNC-ID 9.2.1.50 | If the Extended SRNC-ID IE is included in the message, the SRNC-ID IE shall be ignored. | YES | reject |
| Extended SRNC-ID | 0 | | Extended RNC-ID 9.2.1.50a | The Extended SRNC-ID IE shall be used if the RNC identity has a value larger than 4095. | YES | reject |
| S-RNTI | М | | 9.2.1.53 | | YES | reject |
| RANAP Enhanced Relocation Information Request | М | | 9.2.1.124 | | YES | reject |

9.1.71 ENHANCED RELOCATION RESPONSE

| IE/Group Name | Presence | Range | IE Type and Reference | Semantics Description | Criticality | Assigned Criticality |
|---------------------------|----------|-------|-----------------------------|--------------------------|-------------|-------------------------|
| Message Type | M | | 9.2.1.40 | | YES | reject |
| Transaction ID | M | | 9.2.1.59 | | _ | |
| RANAP Enhanced Relocation | M | | 9.2.1.125 | | YES | ignore |
| Information Response | | | | | | |

9.1.72 ENHANCED RELOCATION FAILURE

| IE/Group Name | Presence | Range | IE Type and | Semantics Description | Criticality | Assigned Criticality |
|-------------------------|----------|-------|----------------|--------------------------|-------------|----------------------|
| | | | Reference | • | | , |
| Message Type | M | | 9.2.1.40 | | YES | reject |
| Transaction ID | M | | 9.2.1.59 | | - | |
| Cause | M | | 9.2.1.5 | | YES | ignore |
| Criticality Diagnostics | 0 | | 9.2.1.13 | | YES | ignore |

9.1.73 ENHANCED RELOCATION CANCEL

| IE/Group Name | Presence | Range | IE Type and Reference | Semantics Description | Criticality | Assigned Criticality |
|----------------|----------|-------|-----------------------------|--------------------------|-------------|-------------------------|
| Message Type | M | | 9.2.1.40 | | YES | ignore |
| Transaction ID | M | | 9.2.1.59 | | - | |
| Cause | M | | 9.2.1.5 | | YES | ignore |

9.1.74 ENHANCED RELOCATION SIGNALLING TRANSFER

| IE/Group Name | Presence | Range | IE Type and Reference | Semantics Description | Criticality | Assigned Criticality |
|----------------|----------|-------|-----------------------------|--------------------------|-------------|-------------------------|
| Message Type | М | | 9.2.1.40 | | YES | ignore |
| Transaction ID | M | | 9.2.1.59 | | _ | |
| L3 Information | М | | 9.2.1.32 | | YES | ignore |

9.1.75 ENHANCED RELOCATION RELEASE

| IE/Group Name | Presence | Range | IE Type and Reference | Semantics Description | Criticality | Assigned Criticality |
|--------------------|----------|-------|-----------------------------|--------------------------|-------------|-------------------------|
| Message Type | M | | 9.2.1.40 | | YES | ignore |
| Transaction ID | M | | 9.2.1.59 | | - | |
| Released CN Domain | M | | 9.2.1.126 | | YES | ignore |

9.1.76 MBSFN MCCH INFORMATION (FDD)

| IE/Group Name | Presence | Range | IE Type and Reference | Semantics Description | Criticality | Assigned Criticality |
|---|----------|--|-----------------------------|--------------------------|-------------|-------------------------|
| Message Type | M | | 9.2.1.40 | | YES | reject |
| Transaction ID | M | | 9.2.1.59 | | _ | |
| MBSFN Cluster Identity | M | | 9.2.1.128 | | YES | ignore |
| MCCH Message List | | 1 <maxno ofMCCHM essages></maxno | | | YES | reject |
| >L3 Information | М | | 9.2.1.32 | See Note1 below. | _ | |
| CFN | M | | 9.2.1.9 | | YES | reject |
| MCCH Configuration Info | | 01 | | | YES | ignore |
| >Secondary CCPCH system information MBMS | M | | 9.2.1.127 | | _ | |
| MBSFN Scheduling Transmission Time Interval info List | | 0< maxNrOf MBMSL3> | | | YES | ignore |
| >TMGI | М | | 9.2.1.80 | | _ | |
| >MBSFN Scheduling Transmission Time Interval | M | | 9.2.1.129 | | - | |

Note 1: The IE Contains one of the following messages defined in ref. [16]: MBMS MODIFIED SERVICES INFORMATION, MBMS UNMODIFIED SERVICES INFORMATION, MBMS GENERAL INFORMATION, MBMS COMMON P-T-M RB INFORMATION, MBMS CURRENT Cell PTM RB INFORMATION.

| Range bound | Explanation |
|---------------------|---|
| maxnoofMCCHMessages | Maximum number of MCCH Messages simultaneous sent on MCCH |
| maxNrOfMBMSL3 | Maximum number of MBMS service in L3 information |

9.1.77 SECONDARY UL FREQUENCY REPORT

9.1.77.1 FDD Message

| IE/Group Name | Presence | Range | IE Type and | Semantics | Criticality | Assigned |
|------------------------|----------|-------|-------------|-------------|-------------|-------------|
| | | | Reference | Description | | Criticality |
| Message Type | M | | 9.2.1.40 | | YES | ignore |
| Transaction ID | M | | 9.2.1.59 | | _ | |
| Activation Information | M | | 9.2.2.109 | | YES | ignore |

9.1.78 SECONDARY UL FREQUENCY UPDATE INDICATION

9.1.78.1 FDD Message

| IE/Group Name | Presence | Range | IE Type and Reference | Semantics Description | Criticality | Assigned Criticality |
|------------------------|----------|-------|-----------------------|--------------------------|-------------|----------------------|
| Message Type | M | | 9.2.1.40 | | YES | ignore |
| Transaction ID | M | | 9.2.1.59 | | _ | |
| Activation Information | М | | 9.2.2.109 | | YES | ignore |

9.2 Information Element Functional Definition and Contents

9.2.0 General

Subclause 9.2 presents the RNSAP IE definitions in tabular format. The corresponding ASN.1 definition is presented in subclause 9.3. In case there is a contradiction between the tabular format in subclause 9.2 and the ASN.1 definition, the ASN.1 shall take precedence, except for the definition of conditions for the presence of conditional elements, in which the tabular format shall take precedence.

When specifying information elements which are to be represented by bitstrings, if not otherwise specifically stated in the semantics description of the concerned IE or elsewhere, the following principle applies with regards to the ordering of bits:

- The first bit (leftmost bit) contains the most significant bit (MSB);
- The last bit (rightmost bit) contains the least significant bit (LSB);
- When importing bitstrings from other specifications, the first bit of the bitstring contains the first bit of the concerned information;

9.2.1 Common Parameters

This subclause contains parameters that are common to FDD and TDD.

9.2.1.1 Allocation/Retention Priority

This parameter indicates the priority level in the allocation and retention of transport channel resources in DRNS. DRNS may use the Allocation/Retention priority information of the transport channels composing the RL to prioritise requests for RL Setup/addition and reconfiguration. In similar way, DRNS may use the allocation/Retention priority information of the transport channels composing the RL to prioritise which RL shall be set to failure, in case prioritisation is possible. See Annex A.

| IE/Group Name | Presence | Range | IE Type and Reference | Semantics Description |
|---------------------------|----------|-------|--|---|
| Priority Level | M | | INTEGER(0. .15) | This IE indicates the priority of the request. Usage: Value "0" means "Spare"; It shall be treated as a logical error if received. Values between 1 and 14 are ordered in decreasing order of priority, "1" being the highest and "14" the lowest. Value "15" means "No Priority". |
| Pre-emption Capability | М | | ENUMERAT ED(shall not trigger pre- emption, may trigger pre-emption) | |
| Pre-emption Vulnerability | M | | ENUMERAT ED(not pre- emptable, pre- emptable) | |

9.2.1.2 Allowed Queuing Time

This parameter specifies the maximum queuing time that is allowed in the DRNS until the DRNS must start to execute the request.

| IE/Group Name | Presence | Range | IE Type and Reference | Semantics Description |
|----------------------|----------|-------|-----------------------|-----------------------|
| Allowed Queuing Time | | | INTEGER(160) | Unit: Seconds |

9.2.1.2A Allowed Rate Information

The *Allowed Rate Information* IE indicates the TFI corresponding to the highest allowed bit rate for the uplink and/or the downlink of a DCH. The SRNC is allowed to use any rate being lower than or equal to the rate corresponding to the indicated TFI.

| IE/Group Name | Presence | Range | IE Type and Reference | Semantics Description |
|-----------------|----------|-------|---------------------------|---|
| Allowed UL Rate | 0 | | INTEGER(1. .maxTFcount | "1": TFI 0, "2": TFI 1, "3": TFI 2, |
| Allowed DL Rate | 0 | | INTEGER(1. .maxTFcount | "1": TFI 0, "2": TFI 1, "3": TFI 2, |

9.2.1.2B Altitude and Direction

This IE contains a description of Altitude and Direction.

| IE/Group Name | Presence | Range | IE Type and Reference | Semantics Description |
|-----------------------|----------|-------|----------------------------------|---|
| Direction of Altitude | M | | ENUMERAT ED(Height, Depth) | |
| Altitude | M | | INTEGER(02 ¹⁵ -1) | The relation between the value (N) and the altitude (a) in meters it describes is N≤ a <n+1, except="" for="" n="2<sup">15-1 for which the range is extended to include all grater values of (a).</n+1,> |

9.2.1.2C Antenna Co-location Indicator

The Antenna Co-location Indicator indicates whether the antenna of the serving and neighbouring cells are approximately co-located.

| IE/Group Name | Presence | Range | IE Type and Reference | Semantics Description |
|---------------------|----------|-------|-----------------------|-----------------------|
| Antenna Co-location | | | ENUMERAT | |
| Indicator | | | ED(co- | |
| | | | located) | |

9.2.1.2D Alternative Format Reporting Indicator

This IE indicates if DRNS may report a measurement using an alternative format.

| IE/Group Name | Presence | Range | IE Type and Reference | Semantics Description |
|---|----------|-------|----------------------------------|-----------------------|
| Alternative Format Reporting Indicator | | | ENUMERAT ED (Alternative | |
| | | | (Alternative format is allowed,) | |

9.2.1.3 Binding ID

The Binding ID is the identifier of a user data stream.

In case of transport bearer establishment with ALCAP [3][35], this IE contains the identifier that is allocated at the DRNS and that is unique for each transport bearer under establishment to/from the DRNS.

If the Transport Layer Address contains an IP address [33], this IE contains the UDP port [34] intended to be used for the user plane transport.

| IE/Group Name | Presence | Range | IE Type and | Semantics Description |
|---------------|----------|-------|--------------------------|---|
| | | | Reference | |
| Binding ID | | | OCTET STRING (14,) | If the Binding ID includes an UDP port, the UDP port is included in octet 1 and 2. The first octet of the UDP |
| | | | | port field shall be included in the first octet of the Binding ID. |

9.2.1.4 BLER

This Block Error Rate defines the target radio interface Transport Block Error Rate of the transport channel . BLER is used by the DRNS to determine the needed SIR targets, for admission control and power management reasons.

| IE/Group Name | Presence | Range | IE Type and Reference | Semantics Description |
|---------------|----------|-------|-----------------------|--|
| BLER | | | INTEGER(- 630) | Step 0.1. (Range –6.30). It is the Log10 of the BLER |

9.2.1.4A Block STTD Indicator

Void.

9.2.1.4B Burst Mode Parameters

The Burst Mode Parameters IE provides all the relevant information in order to able IPDL in the Burst mode.

| IE/Group name | Presence | Range | IE Type and Reference | Semantics Description |
|---------------|----------|-------|-----------------------|-----------------------|
| Burst Start | M | | INTEGER(015) | See [10] and [22] |
| Burst Length | M | | INTEGER(1 025) | See [10] and [22] |
| Burst freq | M | | INTEGER(116) | See [10] and [22] |

9.2.1.5 Cause

The purpose of the cause information element is to indicate the reason for a particular event for the whole protocol.

| CHOICE Cause Group M Shadlo Network Layer | IE/Group Name | Presence | Range | IE Type and Reference | Semantics Description |
|---|---|----------|-------|--|--------------------------|
| Sexual Service | CHOICE Cause Group | M | | | |
| Cause (Unknown C-ID, Cell not Available, Power Level not Supported, UL Scrambling Code Aiready in Use, DL Radio Resources not Available, UL Radio Resources not Available, Measurement not Supported For The Occurrent of Measurement of Supported For The Occurrent of Measurement of Supported, Recomplication not Available, Combining not Supported, Reconfiguration not Aloved, Requested Configuration not Supported, Synchronisation Failure, Requested To Nibersity Mode not Supported, Synchronisation Failure, Requested To Nibersity Mode not Supported, Measurement Temporarily not Available, Unspeed of Reconfiguration of Supported, Dedicated Transport Channel Type not Supported, Dedicated Transport Channel Type not Supported, DL Shared Channel Type not Supported, DL Shared Channel Type not Supported, UL Shared Channel Type not Supported, Common Transport Channel Type not Supported, Common Type Note Type | | | | | |
| DTX Cycle not available, MIMO not available, SixteenQAM UL not supported, HS-DSCH MAC-d PDU Size Format | CHOICE Cause Group >Radio Network Layer >>Radio Network Layer | | | ENUMERATED (Unknown C-ID, Cell not Available, Power Level not Supported, UL Scrambling Code Already in Use, DL Radio Resources not Available, UL Radio Resources not Available, Measurement not Supported For The Object, Combining Resources Not Available, Combining Resources Not Available, Combining not Supported, Reconfiguration not Allowed, Requested Configuration not Supported, Synchronisation Failure, Requested Tx Diversity Mode not Supported, Measurement Temporarily not Available, Unspecified, Invalid CM Settings, Reconfiguration CFN not Elapsed, Number of DL Codes Not Supported, Dedicated Transport Channel Type not Supported, UL Shared Channel Type not Supported, UL Shared Channel Type not Supported, UL Spreading Factor not Supported, Common Transport Channel Type not Supported, UL Spreading Factor not Supported, CM not Supported, Transaction not Supported by Destination Node B, RL Already Activated/Allocated,, Number of UL Codes Not Supported, Cell reserved for operator use, DPC Mode Change not Supported, Information temporarily not available, Information Provision not supported for the object, Power Balancing status not compatible, Delayed Activation not Supported, RL Timing Adjustment Not Supported, Unknown RNTI, Measurement Repetition Rate not Compatible with Current Measurements, UE not Capable to Implement Measurement, F-DPCH not supported, Continuous Packet Connectivity DTX- DRX operation not supported, Continuous Packet Connectivity DTX- DRX operation not supported, Continuous Packet Connectivity DTX- DRX operation not available, | Description |
| not supported, F-DPCH Slot Format operation not | | | | Continuous Packet Connectivity UE DTX Cycle not available, MIMO not available, SixteenQAM UL not supported, HS-DSCH MAC-d PDU Size Format not supported, | |

| | • | | |
|-------------------------|-----|---|--|
| | | E-DCH MAC-d PDU Size Format not available, E-DPCCH Power Boosting not supported, Trelocprep Expiry, Relocation Cancelled, Traffic Load In The Target Cell Higher Than In The Source Cell, Time critical Relocation, Resource optimisation relocation, Relocation desirable for radio reasons, Directed Retry, Reduce Load in Serving Cell, No Iu CS UP relocation, SixtyfourQAM DL and MIMO Combined not available, Multi Cell operation not available, Multi Cell operation not supported, Semi-Persistent scheduling not supported, Continuous Packet Connectivity DRX not supported, Continuous Packet Connectivity DRX not available, Enhanced Relocation not Supported, Relocation Not Supported Due To PUESBINE Feature, Relocation Failure In Target RNC, Relocation Failure In Target RNC, Relocation Target not allowed, Requested Ciphering and/or Integrity Protection Algorithms not Supported, SixtyfourQAM DL and MIMO Combined not supported, TX diversity for MIMO UE on DL Control Channels not available, Single Stream MIMO not supported, Single Stream MIMO not supported, Single Stream MIMO not available, Multi Cell operation with MIMO not available, Multi Cell operation with MIMO not supported, Multi Cell operation with Single Stream MIMO not available, Multi Cell E-DCH operation not supported, Multi Cell poperation with Single Stream MIMO not available, Multi Cell poperation with Single Stream MIMO not supported, Cell Specific Tx Diversity Handling For Multi Cell Operation Not Available, Cell Specific Tx Diversity Handling For Multi Cell Operation Not Available, Cell Specific Tx Diversity Handling For Multi Cell Operation Not Supported) | |
| >Transport Layer | | | |
| >>Transport Layer Cause | М | ENUMERATED (Transport Resource Unavailable, Unspecified,) | |
| >Protocol | | | |
| >>Protocol Cause >Misc | M | ENUMERATED (Transfer Syntax Error, Abstract Syntax Error (Reject), Abstract Syntax Error (Ignore and Notify), Message not Compatible with Receiver State, Semantic Error, Unspecified, Abstract Syntax Error (Falsely Constructed Message),) | |
| | NA. | ENLIMEDATED | |
| >>Miscellaneous Cause | M | ENUMERATED (Control Processing Overload, Hardware Failure, O&M Intervention, | |

| Not enough User Plane Processing Resources, |
|---|
| Unspecified,) |

The meaning of the different cause values is described in the following table. In general, "not supported" cause values indicate that the concerned capability is missing. On the other hand, "not available" cause values indicate that the concerned capability is present, but insufficient resources were available to perform the requested action.

| Radio Network Layer cause | Meaning |
|---|---|
| Cell not Available | The concerned cell is not available |
| Cell reserved for operator use | The concerned cell is reserved for operator use |
| Cell Specific Tx Diversity Handling | Cell specific tx diversity handling for multi cell operation not available in |
| For Multi Cell Operation Not | the concerned cell(s) |
| Available | |
| Cell Specific Tx Diversity Handling | The concerned cell(s) do not support the cell specific tx diversity |
| For Multi Cell Operation Not Supported | handling for multi cell operation |
| CM not Supported | The concerned cell(s) do not support Compressed Mode |
| Combining not Supported | The DRNS does not support the RL combining for the concerned cells |
| Combining Resources Not | The value of the received <i>Diversity Control Field</i> IE was set to "Must", |
| Available | but the DRNS cannot perform the requested combining |
| Common Transport Channel Type | The concerned cell(s) do not support the RACH and/or FACH Common |
| not Supported | Transport Channel Type |
| Continuous Packet Connectivity | CPC resources for DTX-DRX operation not available in the concerned |
| DTX-DRX operation not available | cell(s). |
| Continuous Packet Connectivity | HSPA resources for DRX operation not available in the concerned |
| DRX not available | cell(s). (for 1.28Mcps TDD only) |
| Continuous Packet Connectivity | The concerned cell(s) do not support the Continuous Packet Connectivity |
| DRX not supported | DRX operation (for 1.28Mcps TDD only) |
| Continuous Packet Connectivity | The concerned cell(s) do not support the Continuous Packet Connectivity |
| DTX-DRX operation not | DTX-DRX operation |
| Supported | |
| Continuous Packet Connectivity | The concerned cell(s) do not support the Continuous Packet Connectivity |
| HS-SCCH less operation not | HS-SCCH less operation |
| Supported | |
| Continuous Packet Connectivity | CPC resources for the UE DTX Cycle not available in the concerned |
| UE DTX Cycle not available | cell(s). |
| Dedicated Transport Channel Type | The concerned cell(s) do not support the Dedicated Transport Channel |
| not Supported | Type |
| Delayed Activation not Supported | The concerned cell(s) do not support delayed activation of RLs |
| Directed Retry | The reason for action is Directed Retry |
| DL Radio Resources not Available | The DRNS does not have sufficient DL radio resources available |
| DL SF not Supported | The concerned cell(s) do not support the requested DL SF |
| DL Shared Channel Type not | The concerned cell(s) do not support the Downlink Shared Channel Type |
| Supported DPC Mode Change not Supported | The concerned calls do not support the DDC mode changes |
| E-DCH MAC-d PDU Size Format | The concerned cells do not support the DPC mode changes The selected E-DCH MAC-d PDU Size Format is not available in the |
| not available | concerned cell(s). |
| E-DCH not supported | The concerned cell(s) do not support E-DCH |
| E-DCH TTI2ms not supported | The concerned cell(s) do not support the E-DCH 2ms TTI operation |
| E-DPCCH Power Boosting not | The concerned cell(s) do not support the E-DPCCH Power Boosting. |
| supported | The concerned cent(s) do not support the E-DI CCII FOWEI DOOSTING. |
| Enhanced Relocation not | The DRNS does not support the Enhanced Relocation. |
| Supported | The Die to does not support the Dimaneed Reformition. |
| F-DPCH not supported | The concerned cell(s) do not support the Fractional DPCH |
| F-DPCH Slot Format operation not | The concerned cell(s) do not support the F-DPCH Slot Format operation |
| supported | 2.1.2 Contained con(s) do not support the 1 D1 C11 blot 1 office operation |
| HS-DSCH MAC-d PDU Size | The concerned cell(s) do not support the selected HS-DSCH MAC-d |
| Format not supported | PDU Size Format |
| 11 | |

| T 0 1 D 11 | |
|------------------------------------|--|
| Information Provision not | The RNS doesn't support provision of the requested information for the |
| supported for the object | concerned object types |
| Information temporarily not | The RNS can temporarily not provide the requested information |
| available | |
| Invalid CM Settings | The concerned cell(s) consider the requested Compressed Mode settings |
| | invalid |
| Measurement not Supported For | At least one of the concerned cell(s) does not support the requested |
| The Object | measurement on the concerned object type |
| Measurement Repetition Rate not | The requested parameters for a forwarded UE measurement are not |
| Compatible with Current | compatible with the current measurement schedule in the SRNC. |
| Measurements | compande with the current measurement schedule in the SKIVC. |
| | |
| Measurement Temporarily not | The DRNS can temporarily not provide the requested measurement value |
| Available | |
| MIMO not available | MIMO resources not available in the concerned cell(s). |
| MIMO not supported | The concerned cell(s) do not support the MIMO operation |
| Multi Cell E-DCH operation not | Multi cell E-DCH operation is not available in the concerned cell(s). |
| available | |
| Multi Cell E-DCH operation not | The concerned cell(s) do not support Multi cell E-DCH operation |
| supported | 1555000 con(a) ao not support india con 12 12011 operation |
| ** | Multi Call operation recourses not available in the concerned call(a) |
| Multi Cell operation not available | Multi Cell operation resources not available in the concerned cell(s). |
| Multi Cell operation not supported | The concerned cell(s) do not support Multi Cell operation |
| Multi Cell operation with MIMO | Multi Cell operation with MIMO resources not available in the |
| not available | concerned cell(s). |
| Multi Cell operation with MIMO | The concerned cell(s) do not support Multi Cell operationwith MIMO |
| not supported | |
| Multi Cell operation with Single | Multi Cell operation with Single Stream MIMO resources not available |
| Stream MIMO not available | in the concerned cell(s). |
| Multi Cell operation with Single | The concerned cell(s) do not support Multi Cell operation with Single |
| | Stream MIMO |
| Stream MIMO not supported | |
| No Iu CS UP relocation | The relocation is triggered by CS call and the source RNC has no Iu CS |
| | user plane. |
| Number of DL Codes not | The concerned cell(s) do not support the requested number of DL codes |
| Supported | |
| Number of UL Codes not | The concerned cell(s) do not support the requested number of UL codes |
| Supported | |
| Power Balancing status not | The power balancing status in the SRNC is not compatible with that of |
| compatible | the DRNC. |
| Power Level not Supported | A DL power level was requested which the concerned cell(s) do not |
| Tower Level not Supported | support |
| Description CEN not Flored | |
| Reconfiguration CFN not Elapsed | The requested action cannot be performed due to that a COMMIT |
| | message was received previously, but the concerned CFN has not yet |
| D. C. | elapsed |
| Reconfiguration not Allowed | The SRNC does currently not allow the requested reconfiguration |
| Reduce Load in Serving Cell | Load on serving cell needs to be reduced. |
| Relocation Cancelled | The reason for the action is relocation cancellation. |
| Relocation Desirable For Radio | The reason for requesting relocation is radio related. |
| Reasons | |
| Relocation Failure In Target RNC | Relocation failed due to a failure in target RNC. |
| Relocation Not Supported Due To | The DRNS can not support the relocation due to the PUESBINE Feature. |
| | The Diviso can not support the relocation due to the roesonive realtife. |
| PUESBINE Feature | Delegation and a left country of the state o |
| Relocation Target not allowed | Relocation to the indicated target cell is not allowed for the UE in |
| | question. |
| Requested Ciphering And/Or | The DRNS does not support the requested ciphering and/or integrity |
| Integrity Protection Algorithms | protection algorithms. |
| Not Supported | |
| Requested Configuration not | The concerned cell(s) do not support the requested configuration i.e. |
| Supported | power levels, Transport Formats, physical channel parameters, |
| Requested Tx Diversity mode not | The concerned cell(s) do not support the requested transmit diversity |
| Supported | mode |
| Resource Optimisation Relocation | The reason for requesting relocation is resource optimisation. |
| Resource Optimisation Relocation | The reason for requesting refocation is resource optimisation. |

| RL Already Activated/ Allocated | The DRNS has already allocated an RL with the requested RL ID for this UE Context |
|---|---|
| RL Timing Adjustment not Supported | The concerned cell(s) do not support adjustments of the RL timing |
| Semi-Persistent scheduling not supported | The concerned cell(s) do not support the Semi-Persistent scheduling operation (for 1.28Mcps TDD only) |
| SixteenQAM UL not Supported | The concerned cell(s) do not support the 16 QAM UL |
| SixtyfourQAM DL and MIMO Combined not available | SixtyfourQAM DL and MIMO Combined not available in the concerned cell(s) |
| SixtyfourQAM DL and MIMO | The DRNS does not support SixtyfourQAM DL and MIMO Combined |
| Combined not supported | for the concerned cells. |
| Synchronisation Failure | Loss of UL Uu synchronisation |
| Time Critical Relocation | Relocation is requested for time critical reason i.e. this cause value is reserved to represent all critical cases where the connection is likely to be dropped if relocation is not performed. |
| Traffic Load In The Target Cell Higher Than In The Source Cell | Relocation to reduce load in the source cell is rejected, as the target cell's traffic load is higher than that in the source cell. |
| Transaction not Supported by | The requested action cannot be performed due to lack of support of the |
| Destination Node B | corresponding action in the destination Node B |
| T _{RELOCprep} Expiry | Relocation Preparation procedure is cancelled when timer $T_{\text{RELOC}prep}$ expires. |
| Single Stream MIMO not supported | The concerned cell(s) do not support the Single Stream MIMO. |
| Single Stream MIMO not available | Single Stream MIMO resources not available in the concerned cell(s). |
| TX diversity for MIMO UE on DL | The DRNS does not have sufficient radio resources available to support |
| Control Channels not available | transmit diversity on downlink control channels when the UE is |
| | configured in MIMO mode with P-CPICH & S-CPICH as phase references [8] |
| UE not Capable to Implement | The UE is not capable to initiate/report a requested measurement due to |
| Measurement | its current state or capabilities. |
| UL Radio Resources not Available | The DRNS does not have sufficient UL radio resources available |
| UL Scrambling Code Already in Use | The concerned UL scrambling code is already in use for another UE |
| UL SF not Supported | The concerned cell(s) do not support the requested minimum UL SF |
| UL Shared Channel Type not Supported | The concerned cell(s) do not support the Uplink Shared Channel Type |
| Unknown C-ID | The DRNS is not aware of a cell with the provided C-ID |
| Unknown RNTI | The SRNC or DRNC is not aware of a UE indicated with the provided RNTI |
| Unspecified | Sent when none of the above cause values applies but still the cause is Radio Network Layer related |

| Transport Network Layer cause | Meaning |
|--------------------------------|---|
| Transport resource unavailable | The required transport resources are not available |
| Unspecified | Sent when none of the above cause values applies but still the cause is |
| | Transport Network Layer related |

| Protocol cause | Meaning |
|-----------------------------------|--|
| Abstract Syntax Error (Reject) | The received message included an abstract syntax error and the |
| | concerned criticality indicated "reject" (see subclause 10.3) |
| Abstract Syntax Error (Ignore and | The received message included an abstract syntax error and the |
| Notify) | concerned criticality indicated "ignore and notify" (see subclause 10.3) |
| Abstract syntax error (falsely | The received message contained IEs or IE groups in wrong order or with |
| constructed message) | too many occurrences (see subclause 10.3) |
| Message not Compatible with | The received message was not compatible with the receiver state (see |
| Receiver State | subclause 10.4) |
| Semantic Error | The received message included a semantic error (see subclause 10.4) |
| Transfer Syntax Error | The received message included a transfer syntax error (see subclause |
| | 10.2) |

| Unspecified | Sent when none of the above cause values applies but still the cause is |
|-------------|---|
| | Protocol related |

| Miscellaneous cause | Meaning |
|----------------------------------|---|
| Control Processing Overload | DRNS control processing overload |
| Hardware Failure | DRNS hardware failure |
| Not enough User Plane Processing | DRNS has insufficient user plane processing resources available |
| Resources | |
| O&M Intervention | Operation and Maintenance intervention related to DRNS equipment |
| Unspecified | Sent when none of the above cause values applies and the cause is not |
| | related to any of the categories Radio Network Layer, Transport Network |
| | Layer or Protocol. |

9.2.1.5A Cell Geographical Area Identity (Cell GAI)

The Cell Geographical Area is used to identify the geographical area of a cell. The area is represented as a polygon. See ref. [25].

| IE/Group Name | Presence | Range | IE Type and Reference | Semantics Description |
|------------------------------------|----------|--------------------------------------|--|--|
| Cell GAI Geographical Co-ordinates | | 1 <maxnoofpoints></maxnoofpoints> | | |
| >Latitude Sign | M | | ENUMERAT ED(North, South) | |
| >Degrees of Latitude | M | | INTEGER(02 ²³ -1) | The IE value (N) is derived by this formula: N≤2 ²³ X /90 < N+1 X being the latitude in degree (0° 90°) |
| >Degrees of Longitude | M | | INTEGER(-2 ²³ 2 ²³ -1) | The IE value (N) is derived by this formula: N≤2 ²⁴ X /360 < N+1 X being the longitude in degree (-180°+180°) |

| Range bound | Explanation |
|---------------|-----------------------------------|
| maxnoofPoints | Maximum no. of points in polygon. |

9.2.1.5B Cell Geographical Area Additional Shapes (Cell GAI Additional Shapes)

This IE is used to provide several descriptions of the geographical area of a cell.

| IE/Group Name | Presence | Range | IE Type and Reference | Semantics Description |
|---|----------|-------|-----------------------|---|
| CHOICE Cell GAI | | | | |
| Additional Shapes | | | | |
| >GA Point With Uncertainty | | | | |
| >>GA Point With | M | | 9.2.1.30A | Ellipsoid point with |
| Uncertainty | | | | uncertainty circle |
| >GA Ellipsoid point with uncertainty Ellipse | | | | · |
| >>GA Ellipsoid point with uncertainty | M | | 9.2.1.30B | Ellipsoid point with uncertainty Ellipse |
| Ellipse | | | | |
| >GA Ellipsoid point with altitude | | | | |
| >>GA Ellipsoid point with altitude | M | | 9.2.1.30C | Ellipsoid point with altitude |
| >GA Ellipsoid point with altitude and uncertainty Ellipsoid | | | | |
| >>GA Ellipsoid point with altitude and uncertainty | М | | 9.2.1.30D | Ellipsoid point with altitude and uncertainty Ellipsoid |
| Ellipsoid >GA Ellipsoid Arc | | | | |
| >>GA Ellipsoid Arc | M | | 9.2.1.30E | Ellipsoid Arc |

9.2.1.5C Cell Capacity Class Value

The *Cell Capacity Class Value* IE contains the capacity class for both the uplink and downlink. *Cell Capacity Class Value* IE is the value that classifies the cell capacity with regards to the other cells. *Cell Capacity Class Value* IE only indicates resources that are configured for traffic purposes.

| IE/Group Name | Presence | Range | IE Type and Reference | Semantics Description |
|---------------------------------------|----------|-------|-----------------------|--|
| Uplink Cell Capacity Class Value | M | | INTEGER(1100,) | Value 1 shall indicate the minimum uplink cell capacity, and 100 shall indicate the maximum uplink cell capacity. There should be linear relation between uplink cell capacity and Uplink Cell Capacity Class Value. |
| Downlink Cell Capacity Class Value | М | | INTEGER(1100,) | Value 1 shall indicate the minimum downlink cell capacity, and 100 shall indicate the maximum downlink cell capacity. There should be linear relation between downlink cell capacity and Downlink Cell Capacity Class Value. |

9.2.1.5D Cell Global Identifier (CGI)

The Cell Global Identifier IE contains the Cell Global Identity as defined in ref. [1].

| IE/Group Name | Presence | Range | IE Type and Reference | Semantics Description |
|----------------|----------|-------|-----------------------|---|
| LAI | | 1 | | |
| >PLMN Identity | M | | OCTET STRING (3) | - digits 0 to 9, two digits per octet, - each digit encoded 0000 to 1001, - 1111 used as filler - bit 4 to 1 of octet n encoding digit 2n-1 - bit 8 to 5 of octet n encoding digit 2n -The PLMN Identity consists of 3 digits from MCC followed by either -a filler plus 2 digits from MNC (in case of 2 digit MNC) or -3 digits from MNC (in case of a 3 digit MNC). |
| >LAC | M | | OCTET STRING (2) | 0000 and FFFE not allowed |
| CI | М | | OCTET STRING (2) | |

9.2.1.6 Cell Identifier (C-ID)

The C-ID (Cell Identifier) is the identifier of a cell in one RNS.

| IE/Group Name | Presence | Range | IE Type and Reference | Semantics Description |
|---------------|----------|-------|-----------------------|-----------------------|
| C-ID | | | INTEGER | |
| | | | (065535) | |

9.2.1.7 Cell Individual Offset

Cell individual offset is an offset that will be applied by UE to the measurement results for a Primary-CPICH[FDD]/ Primary-CCPCH[TDD] or for GSM Carrier RSSI according to [16].

| IE/Group Name | Presence | Range | IE Type and Reference | Semantics Description |
|------------------------|----------|-------|-----------------------------|-------------------------------|
| Cell Individual Offset | | | INTEGER(-20+20) | -20 -> -10dB -19 -> -9.5dB |
| | | | | +20 -> +10dB |

9.2.1.8 Cell Parameter ID

The Cell Parameter ID identifies unambiguously the [3.84 Mcps TDD and 7.68Mcps TDD – Code Groups, Scrambling Codes, Midambles and Toffset] [1.28 Mcps TDD – SYNC-DL and SYNC-UL sequences, the scrambling codes and the midamble codes] (see ref. [20]).

| IE/Group Name | Presence | Range | IE Type and Reference | Semantics Description |
|-------------------|----------|-------|-----------------------|-----------------------|
| Cell Parameter ID | | | INTEGER(0127) | |

9.2.1.9 CFN

Connection Frame Number for the radio connection, see ref. [17].

| IE/Group Name | Presence | Range | IE Type and Reference | Semantics Description |
|---------------|----------|-------|-----------------------|-----------------------|
| CFN | | | INTEGER(0. . 255) | |

9.2.1.10 CFN Offset

Void

9.2.1.11 CN CS Domain Identifier

Identification of the CN node in the CS Domain.

| IE/Group Name | Presence | Range | IE Type and Reference | Semantics Description |
|---------------|----------|-------|-----------------------|--|
| PLMN Identity | M | | OCTET STRING (3) | - digits 0 to 9, two digits per octet, - each digit encoded 0000 to 1001, - 1111 used as filler - bit 4 to 1 of octet n encoding digit 2n-1 - bit 8 to 5 of octet n encoding digit 2n - The PLMN Identity consists of 3 digits from MCC followed by either -a filler plus 2 digits from MNC (in case of 2 digit MNC) or -3 digits from MNC (in case of a 3 digit MNC). |
| LAC | М | | OCTET STRING (2) | 0000 and FFFE not allowed |

9.2.1.11A CN Domain Type

Identifies the type of core network domain.

| IE/Group Name | Presence | Range | IE Type and Reference | Semantics Description |
|----------------|----------|-------|-----------------------|-----------------------|
| CN Domain Type | | | ENUMERAT | See in [16] |
| | | | ED(CS | |
| | | | domain, PS | |
| | | | domain, | |
| | | | Don't | |
| | | | care,) | |

9.2.1.12 CN PS Domain Identifier

Identification of the CN Node in the PS Domain.

| IE/Group Name | Presence | Range | IE Type and Reference | Semantics Description |
|---------------|----------|-------|-----------------------|---|
| PLMN Identity | M | | OCTET STRING (3) | - digits 0 to 9, two digits per octet, - each digit encoded 0000 to 1001, - 1111 used as filler - bit 4 to 1 of octet n encoding digit 2n-1 - bit 8 to 5 of octet n encoding digit 2n -The PLMN Identity consists of 3 digits from MCC followed by either -a filler plus 2 digits from MNC (in case of 2 digit MNC) or -3 digits from MNC (in case of a 3 digit MNC). |
| LAC | M | | OCTET STRING (2) | 0000 and FFFE not allowed |
| RAC | M | | OCTET STRING (1) | |

9.2.1.12A Common Measurement Accuracy

The Common Measurement Accuracy IE indicates the accuracy of the common measurement.

| IE/Group Name | Presence | Range | IE Type and Reference | Semantics Description |
|---|----------|-------|--|-----------------------|
| CHOICE Common Measurement Accuracy | M | | | |
| >T _{UTRAN-GPS} Measurement Accuracy Class | | | | |
| >>T _{UTRAN-GPS} Measurement Accuracy Class | M | | T _{UTRAN-GPS} Accuracy Class 9.2.1.59B | |
| >T _{UTRAN-GANSS} Measurement Accuracy Class | | | | |
| >>T _{UTRAN-GANSS} Measurement Accuracy Class | M | | T _{UTRAN-GANSS} Accuracy Class 9.2.1.112 | |

9.2.1.12B Common Measurement Object Type

Void.

9.2.1.12C Common Measurement Type

The Common Measurement Type identifies which measurement that shall be performed.

| IE/Group Name | Presence | Range | IE Type and | Semantics Description |
|-------------------------|----------|-------|----------------|-------------------------------|
| | | | Reference | |
| Common Measurement Type | | | ENUMERATED | UL timeslot ISCP shall only |
| | | | (UTRAN GPS | be used by TDD. |
| | | | Timing of Cell | For measurements, which are |
| | | | Frames for UE | requested on the lur-g |
| | | | Positioning, | interface, only load, RT Load |
| | | | SFN-SFN | and NRT Load information |
| | | | Observed Time | are used. |
| | | | Difference, | "UpPTS interference" is used |
| | | | load, | by 1.28Mcps TDD only |
| | | | transmitted | "UpPTS interference" means |
| | | | carrier power, | "UpPCH interference" in the |
| | | | received total | whole 25.423, refer to [14] |
| | | | wide band | and [22]. |
| | | | power, UL | |
| | | | timeslot ISCP, | |
| | | | , RT Load, | |
| | | | NRT Load | |
| | | | Information, | |
| | | | UpPTS | |
| | | | interference, | |
| | | | UTRAN | |
| | | | GANSS Timing | |
| | | | of Cell Frames | |
| | | | for UE | |
| | | | Positioning) | |

9.2.1.12D Common Measurement Value

The Common Measurement Value shall be the most recent value for this measurement, for which the reporting criteria were met.

| IE/Group Name | Presence | Range | IE Type and Reference | Semantics Description | Criticality | Assigned Criticality |
|---|----------|-------|---|------------------------------|-------------|----------------------|
| CHOICE Common Measurement Value | М | | | , | - | |
| > T _{UTRAN-GPS} Measurement Value Information | | | | UTRAN only | - | |
| >>T _{UTRAN-GPS} Measurement Value Information | M | | 9.2.1.59D | | _ | |
| > SFN-SFN Measurement Value Information | | | | UTRAN only | _ | |
| >>SFN-SFN Measurement Value Information | M | | 9.2.1.52C | | _ | |
| >Load Value | | | | | _ | |
| >>Load Value | M | | 9.2.1.33A | | _ | |
| >Transmitted Carrier Power Value | | | | UTRAN only | _ | |
| >>Transmitted Carrier Power Value | М | | Transmitted Carrier Power 9.2.1.59A | | _ | |
| >Received Total Wide Band Power Value | | | | UTRAN only | _ | |
| >>Received Total Wide Band Power Value | М | | Received Total Wide Band Power 9.2.2.35A | | _ | |
| >UL Timeslot ISCP Value | | | | TDD Only | _ | |
| >>UL Timeslot ISCP Value | M | | UL Timeslot ISCP 9.2.3.13A | | _ | |
| >Additional Common Measurement Values | | | | | _ | |
| >>RT Load Value | | | | | _ | |
| >>>RT Load Value | М | | 9.2.1.50B | | YES | ignore |
| >>NRT Load Information Value | | | | | - | |
| >>>NRT Load Information Value | М | | 9.2.1.411 | | YES | ignore |
| >>UpPTS interference | | | | 1.28Mcps TDD Only | - | |
| >>>UpPTS interference Value | М | | INTEGER (0127,) | According to mapping in [24] | YES | reject |
| >> T _{UTRAN-GANSS} Measurement Value Information | | | | UTRAN only | _ | |
| >>>T _{UTRAN-GANSS} Measurement Value Information | M | | 9.2.1.114 | | YES | reject |

9.2.1.12E Common Measurement Value Information

The *Common Measurement Value Information* IE provides information both on whether the Common Measurement Value is provided in the message or not and if provided also the Common Measurement Value itself.

| IE/Group Name | Presence | Range | IE Type and | Semantics Description |
|----------------------------|----------|-------|-------------|-----------------------|
| | | | Reference | |
| CHOICE Measurement | M | | | |
| Availability | | | | |
| >Measurement Available | | | | |
| >>Common Measurement | M | | 9.2.1.12D | |
| Value | | | | |
| >Measurement not Available | | | NULL | |

9.2.1.12F Common Transport Channel Resources Initialisation Not Required

If present, this IE indicates that as far as the DRNC is concerned, there is no need to initiate a Common Transport Channel Resources Initialisation procedure if the SRNC wants to allocate common transport channel resources in the new cell.

| IE/Group Name | Presence | Range | IE Type and | Semantics Description |
|-----------------------------|----------|-------|-------------|-----------------------|
| | | | Reference | |
| Common Transport | | | ENUMERAT | |
| Channel Resources | | | ED(Not | |
| Initialisation Not Required | | | Required) | |

9.2.1.12G Coverage Indicator

The Coverage Indicator indicates whether the serving and the neighbouring cell are overlapped, i.e. the cells have approximately same coverage area or whether the neighbouring cell covers or contained in the serving cell.

| IE/Group Name | Presence | Range | IE Type and Reference | Semantics Description |
|--------------------|----------|-------|-----------------------|-----------------------|
| Coverage Indicator | | | ENUMERAT | |
| _ | | | ED(Overlap, | |
| | | | Covers, | |
| | | | Contained | |
| | | | in,) | |

9.2.1.13 Criticality Diagnostics

The *Criticality Diagnostics* IE is sent by an RNC when parts of a received message have not been comprehended or were missing, or if the message contained logical errors. When applicable, it contains information about which IEs that were not comprehended or were missing.

For further details on how to use the Criticality Diagnostics IE, see Annex C.

| IE/Group Name | Presence | Range | IE Type and Reference | Semantics Description | Criticality | Assigned Criticality |
|---|----------|--|---|---|-------------|----------------------|
| Procedure ID | | 01 | | Procedure ID is to be used if Criticality Diagnostics is part of Error Indication procedure, and not within the response message of the same procedure that caused the error | - | |
| >Procedure Code | М | | INTEGER(0255 | 0.000 | _ | |
| >Ddmode | М | | ENUMERATED(FDD, TDD, Common) | Common = common to FDD and TDD. Common Ddmode is also applicable for lurg procedures listed in section 7. | - | |
| Triggering Message | 0 | | ENUMERATED(i nitiating message, successful outcome, unsuccessful outcome, outcome) | The Triggering Message is used only if the Criticality Diagnostics is part of Error Indication. | - | |
| Procedure Criticality | 0 | | ENUMERATED(r eject, ignore, notify) | This Procedure Criticality is used for reporting the Criticality of the Triggering message (Procedure). | - | |
| Transaction ID | 0 | | Transaction ID | | _ | |
| Information Element Criticality Diagnostics | | 0 <max noof errors></max | | | - | |
| >IE Criticality | M | | ENUMERATED(r eject, ignore, notify) | The IE Criticality is used for reporting the criticality of the triggering IE. The value "Ignore" shall never be used. | - | |
| >IE ID | M | | INTEGER(0655 35) | The IE ID of the not understood or missing IE as defined in the ASN.1 part of the specification. | _ | |
| >Repetition Number | O | | INTEGER(0255) | The Repetition Number IE gives In case of a not understood IE: The number of occurrences of the reported IE up to and including the not understood occurrence In case of a missing IE: The number of occurrences up to but not including the missing occurrence. Note: All the counted | | |

| | | | | occurrences of the reported IE must have the same topdown hierarchical message structure of IEs with assigned criticality above them. | | |
|-----------------------|---|-------|----------------------------------|--|-----|--------|
| >Message Structure | 0 | 9.2. | I.39A | The Message Structure IE describes the structure in which the not understood or missing IE was detected. This IE is included if the not understood IE is not the top level of the message. | YES | ignore |
| >Type of Error | M | not u | MERATED(understood, ing,) | | YES | ignore |

| Range bound | Explanation |
|---------------|--|
| maxnooferrors | Maximum number of IE errors allowed to be reported with a single |
| | message. |

9.2.1.14 C-RNTI

C-RNTI (Cell RNTI) is the UE identifier allocated by the DRNS to be used over the radio interface. It is unique in the cell. One UE Context has one unique C-RNTI value allocated in the DRNS.

| IE/Group Name | Presence | Range | IE Type and Reference | Semantics Description |
|---------------|----------|-------|-----------------------|-----------------------|
| C-RNTI | | | INTEGER(0. | |
| | | | .65535) | |

9.2.1.14A CTFC

The CTFC is an integer number calculated in accordance with [16], subclause 14.10. Regarding the channel ordering, for all transport channels, 'TrCH1' corresponds to the transport channel having the lowest transport channel identity among all configured transport channels on this CCTrCH. 'TrCH2' corresponds to the transport channel having the next lowest transport channel identity, and so on.

| IE/Group Name | Presence | Range | IE Type and Reference | Semantics Description |
|--------------------|----------|-------|--------------------------|-----------------------|
| CHOICE CTFC Format | | | | |
| >2 bits long | | | | |
| >>CTFC value | M | | INTEGER (03) | |
| >4 bits long | | | | |
| >>CTFC value | M | | INTEGER (015) | |
| >6 bits long | | | | |
| >>CTFC value | M | | INTEGER (063) | |
| >8 bits long | | | | |
| >>CTFC value | M | | INTEGER (0255) | |
| >12 bits long | | | | |
| >>CTFC value | M | | INTEGER (04095) | |
| >16 bits long | | | | |
| >>CTFC value | M | | INTEGER (065535) | |
| >max nb bits long | | | | |
| >>CTFC value | M | | INTEGER | |
| | | | (0maxCTFC) | |

| Range Bound | Explanation |
|-------------|--|
| MaxCTFC | Maximum number of the CTFC value is calculated according to the following: |
| | $\sum_{i=1}^{I} (L_i - 1)P_i$ |
| | with the notation according to ref. [16] |

9.2.1.15 DCH Combination Indicator

Void

9.2.1.16 DCH ID

The DCH ID is the identifier of an active dedicated transport channel. It is unique for each active DCH among the active DCHs simultaneously allocated for the same UE.

| IE/Group Name | Presence | Range | IE Type and Reference | Semantics Description |
|---------------|----------|-------|-----------------------|-----------------------|
| DCH ID | | | INTEGER | |
| | | | (0255) | |

9.2.1.16A DCH Information Response

The DCH Information IE provides information for DCHs that have been established or modified.

| IE/Group Name | Presence | Range | IE Type and Reference | Semantics Description | Criticality | Assigned Criticality |
|--|----------|-----------------------------------|-----------------------------|---|-------------|-------------------------|
| DCH Information Response | | 1 <maxno ofDCHs></maxno | | Several DCHs belonging to the same set of coordinated DCHs may be included. | I | |
| >DCH ID | M | | 9.2.1.16 | | - | |
| >Binding ID | 0 | | 9.2.1.3 | | | |
| >Transport Layer Address | 0 | | 9.2.1.62 | | | |
| >Allowed Rate Information | 0 | | 9.2.1.2A | | YES | ignore |
| >Transport Bearer Not Setup Indicator | 0 | | 9.2.2.4T | FDD Only | YES | Ignore |

| Range bound | Explanation |
|-------------|------------------------------------|
| maxnoofDCHs | Maximum number of DCHs for one UE. |

9.2.1.17 Dedicated Measurement Object Type

Void.

9.2.1.18 Dedicated Measurement Type

The Dedicated Measurement Type identifies the type of measurement that shall be performed.

| IE/Group Name | Presence | Range | IE Type and | Semantics Description |
|-----------------------|----------|-------|-------------|------------------------------|
| | | | Reference | |
| Dedicated Measurement | | | ENUMERAT | RSCP and HS-SICH |
| Type | | | ED(SIR, SIR | Receptions Quality are used |
| | | | Error, | by TDD only, Rx Timing |
| | | | Transmitted | Deviation and Rx Timing |
| | | | Code Power, | Deviation 384 Extended are |
| | | | RSCP, Rx | used by 3.84 Mcps TDD only, |
| | | | Timing | Rx Timing Deviation LCR is |
| | | | Deviation, | used by 1.28 TDD only, |
| | | | Round Trip | Round Trip Time, SIR Error |
| | | | Time,, Rx | are used by FDD only. |
| | | | Timing | Angle Of Arrival LCR is used |
| | | | Deviation | by 1.28Mcps TDD only. |
| | | | LCR, Angle | Rx Timing Deviation 768 is |
| | | | Of Arrival | used by 7.68Mcps TDD only. |
| | | | LCR, | |
| | | | HS-SICH | |
| | | | Reception | |
| | | | Quality, Rx | |
| | | | Timing | |
| | | | Deviation | |
| | | | 768, Rx | |
| | | | Timing | |
| | | | Deviation | |
| | | | 384 | |
| | | | Extended) | |

NOTE: For definitions of the measurement types refer to ref. [11] and [14].

9.2.1.19 Dedicated Measurement Value

The Dedicated Measurement Value shall be the most recent value for this measurement, for which the reporting criteria were met.

| IE/Group Name | Presence | Range | IE Type and Reference | Semantics Description | Criticality | Assigned Criticality |
|---|----------|-------|---|--|-------------|-------------------------|
| CHOICE Dedicated Measurement Value | М | | | | _ | |
| >SIR Value | | | | | _ | |
| >>SIR Value | М | | INTEGER(063) | According to mapping in ref. [23] and [24] | - | |
| >SIR Error Value | | | | FDD Only | _ | |
| >>SIR Error Value | М | | INTEGER(0125) | According to mapping in [23] | I | |
| >Transmitted Code Power Value | | | | | _ | |
| >>Transmitted Code Power Value | М | | INTEGER(0127) | According to mapping in ref. [23] and [24] Values 0 to 9 and 123 to 127 shall not be used. | _ | |
| >RSCP | | | | TDD Only | _ | |
| >>RSCP | М | | INTEGER(0127) | According to mapping in ref. [24] | - | |
| >Rx Timing Deviation Value | | | | 3.84Mcps TDD Only | - | |
| >>Rx Timing Deviation | М | | INTEGER(08191) | According to mapping in [24] | - | |
| >Round Trip Time | | | | FDD Only | _ | |
| >>Round Trip Time | М | | INTEGER(032767) | According to mapping in [23] | - | |
| >Additional Dedicated Measurement Values | | | | | ı | |
| >>Rx Timing Deviation Value LCR | | | | 1.28Mcps TDD Only | YES | reject |
| >>>Rx Timing Deviation LCR | М | | INTEGER(0511) | According to mapping in [24] | I | |
| >>Angle of Arrival Value LCR | | | | 1.28Mcps TDD only | YES | reject |
| >>>AOA LCR | М | | INTEGER(0719) | According to mapping in [24] | - | |
| >>>AOA LCR Accuracy Class | M | | ENUMER ATED(A, B, C, D, E, F, G, H,) | According to mapping in [24] | - | |
| >>HS-SICH reception quality | | | | Applicable to TDD only | _ | |
| >>>HS-SICH reception quality Value | | 1 | | | YES | reject |
| >>>>Failed HS-SICH | M | | INTEGER (020) | According to mapping in [24] | - | |
| >>>Missed HS-SICH | M | | INTEGER (020) | According to mapping in [24] | - | |
| >>>Total HS-SICH | M | | INTEGER (020) | According to mapping in [24] | - | |
| >>Rx Timing Deviation | | | | 7.68Mcps | YES | reject |

| Value 7.68Mcps | | | TDD Only | | |
|---|---|------------------------------|--|-----|--------|
| >>>Rx Timing Deviation 7.68Mcps | M | INTEGER(065535) | According to mapping in [24] | - | |
| >>Rx Timing Deviation Value 3.84Mcps Extended | | | 3.84 Mcps TDD Only | YES | reject |
| >>>Rx Timing Deviation 3.84Mcps Extended | M | INTEGER(032767) | According to mapping in [24] | I | |
| >>Extended Round Trip Time | | | FDD Only | YES | ignore |
| >>>Extended Round Trip Time Value | М | INTEGER (3276710 3041) | Continuation of intervals with step size as defined in [23]. | - | |

9.2.1.19A Dedicated Measurement Value Information

The *Dedicated Measurement Value Information* IE provides information both on whether or not the Dedicated Measurement Value is provided in the message and if provided also the Dedicated Measurement Value itself.

| IE/Group Name | Presence | Range | IE Type and Reference | Semantics Description | Criticality | Assigned Criticality |
|---|----------|-------|-----------------------------|--|-------------|-------------------------|
| CHOICE Measurement Availability Indicator | М | | | | - | |
| >Measurement Available | | | | | - | |
| >>Dedicated Measurement Value | М | | 9.2.1.19 | | ı | |
| >>CFN | 0 | | 9.2.1.9 | Dedicated Measuremen t Time Reference | _ | |
| >Measurement not Available | | | NULL | | - | |

9.2.1.19Aa Delayed Activation

The *Delayed Activation* IE indicates that the activation of the DL power shall be delayed until an indicated CFN or until a separate activation indication is received.

| IE/Group Name | Presence | Range | IE Type and Reference | Semantics Description |
|---------------------------|----------|-------|-----------------------|-----------------------|
| CHOICE Delayed Activation | M | | | |
| >CFN | | | | |
| >>Activation CFN | M | | CFN 9.2.1.7 | |
| >Separate Indication | | | NULL | |

9.2.1.19Ab Delayed Activation Update

The Delayed Activation Update IE indicates a change of the activation of the DL power for a specific RL.

| IE/Group Name | Presence | Range | IE Type and Reference | Semantics Description |
|----------------------------------|----------|-------|-----------------------|-----------------------|
| CHOICE Delayed Activation Update | М | | | |
| >Activate | | | | |
| >>CHOICE Activation Type | M | | | |
| >>>Synchronised | | | | |
| >>>Activation CFN | M | | CFN 9.2.1.7 | |
| >>>Unsynchronised | | | NULL | |
| >>Initial DL TX Power | M | | DL Power | |
| | | | 9.2.1.21 | |
| >>First RLS Indicator | 0 | | 9.2.2.16A | FDD Only |
| >>Propagation Delay | 0 | | 9.2.2.35 | FDD Only |
| >>Extended Propagation | 0 | | 9.2.2.33a | FDD Only |
| Delay | | | | |
| >Deactivate | | | | |
| >>CHOICE Deactivation type | M | | | |
| >>>Synchronised | | | | |
| >>>>Deactivation CFN | М | | CFN 9.2.1.7 | |
| >>>Unsynchronised | | | NULL | |

9.2.1.19B DGPS Corrections

The *DGPS Corrections* IE contains DGPS information used by the UE Positioning A-GPS method. For further details on the meaning of parameters, see [31].

| IE/Group Name | Presence | Range | IE Type and Reference | Semantics Description | Criticality | Assigned Criticality |
|---------------------------|----------|--|---|--|-------------|----------------------|
| GPS TOW | M | | INTEGER(060479 9) | Time in seconds. This field indicates the baseline time for which the corrections are valid | - | |
| Status/Health | М | | ENUMERATED (UDRE scale 1.0, UDRE scale 0.75, UDRE scale 0.5, UDRE scale 0.3, UDRE scale 0.1, no data, invalid data) | This field indicates the status of the differential corrections | - | |
| Satellite DGPS | | 1 <ma< td=""><td></td><td></td><td>-</td><td></td></ma<> | | | - | |
| Corrections | | xNoSa | | | | |
| Information | | t> | | | | |
| >SatID | М | | SAT ID 9.2.1.50A | | - | |
| >IODE | M | | BIT STRING(8) ENUMERATED | This IE is the sequence number for the ephemeris for the particular satellite. It can be used to determine if new ephemeris is used for calculating the corrections that are provided. This eight-bit IE is incremented for each new set of ephemeris for the satellite and may occupy the numerical range of [0, 239] during normal operations. | - | |
| >UDRE | M | | UDRE ≤ 1.0m, 1.0m < UDRE ≤ 4.0m, 4.0m < UDRE ≤ 8.0m, 8.0m < UDRE,) | User Differential Range Error. This field provides an estimate of the uncertainty (1-σ) in the corrections for the particular satellite. The value in this field shall be multiplied by the UDRE Scale Factor in the common Corrections Status/Health field to determine the final UDRE estimate for the particular satellite | - | |
| >PRC | М | | INTEGER(-20472047) | Scaling factor 0.32 meters | - | |
| >Range Correction Rate | М | | INTEGER(-127 127) | Scaling factor 0.032 m/s | - | |
| >DGNSS Validity Period | 0 | | 9.2.1.138 | | YES | ignore |

| Range Bound | Explanation | | |
|-------------|---|--|--|
| maxNoSat | Maximum number of satellites for which information can be | | |
| | provided | | |

9.2.1.19C Discard Timer

The *Discard Timer* IE defines the time to live for a MAC-hs SDU starting from the instant of its arrival into an HSDPA Priority Queue. The DRNS shall use this information to discard out-of-date MAC-hs SDUs from the HSDPA Priority Queues.

| IE/Group Name | Presence | Range | IE type and | Semantics description |
|---------------|----------|-------|--------------|-----------------------|
| | | | reference | |
| Discard Timer | | | ENUMERAT | Unit: ms |
| | | | ED (20, 40, | |
| | | | 60, 80, 100, | |
| | | | 120, 140, | |
| | | | 160, 180, | |
| | | | 200, 250, | |
| | | | 300, 400, | |
| | | | 500, 750, | |
| | | | 1000, 1250, | |
| | | | 1500, 1750, | |
| | | | 2000, 2500, | |
| | | | 3000, 3500, | |
| | | | 4000, 4500, | |
| | | | 5000, 7500, | |
| | | |) | |

9.2.1.20 Diversity Control Field

The Diversity Control Field indicates if the current RL may, must or must not be combined with the already existing RLs.

| IE/Group Name | Presence | Range | IE Type and | Semantics Description |
|-------------------------|----------|-------|-------------|-----------------------|
| | | | Reference | |
| Diversity Control Field | | | ENUMERAT | |
| | | | ED(May, | |
| | | | Must, Must | |
| | | | not, | |
| | | |) | |

9.2.1.21 Diversity Indication

Void.

9.2.1.21A DL Power

The *DL Power* IE indicates a power level relative to the [FDD – primary CPICH power] [TDD – PCCPCH power] configured in a cell. [FDD – If referred to a DPCH, it indicates the power of the transmitted DPDCH symbols. If referred to an F-DPCH, it indicates the Reference F-DPCH TX Power.] If Transmit Diversity is applied to a downlink physical channel, the *DL Power* IE indicates the power offset between the linear sum of the power for this downlink physical channel on all branches and the [FDD – primary CPICH power] [TDD – PCCPCH power] configured in a cell.

[TDD-If referred to a DPCH, it indicates the power of a spreading factor 16 code, the power for a spreading factor 1 code would be 12 dB higher.]

| IE/Group Name | Presence | Range | IE Type and Reference | Semantics Description |
|---------------|----------|-------|-----------------------|--|
| DL Power | | | INTEGER (- 350150) | Value = DL Power /10 Unit dB Range –35.0 +15.0 Step 0.1dB |

9.2.1.22 Downlink SIR Target

Void

9.2.1.23 DPCH Constant Value

DPCH Constant Value is the power margin used by a UE to set the proper uplink power.

| IE/Group Name | Presence | Range | IE Type and Reference | Semantics Description |
|---------------------|----------|-------|-----------------------|-----------------------|
| DPCH Constant Value | | | INTEGER (- | Unit dB |
| | | | 1010) | Granularity 1 dB. |

9.2.1.24 D-RNTI

The D-RNTI identifies the UE Context in the DRNC.

| IE/Group Name | Presence | Range | IE Type and Reference | Semantics Description |
|---------------|----------|-------|-----------------------|-----------------------|
| D-RNTI | | | INTEGER(02^20 -1) | |

9.2.1.25 D-RNTI Release Indication

The D-RNTI Release Indication indicates whether or not a DRNC shall release the D-RNTI allocated for a particular UE.

| IE/Group Name | Presence | Range | IE Type and Reference | Semantics Description |
|---------------------------|----------|-------|-----------------------|-----------------------|
| D-RNTI Release Indication | | | ENUMERAT | |
| | | | ED(Release | |
| | | | D-RNTI, not | |
| | | | Release | |
| | | | D-RNTI) | |

9.2.1.26 DRX Cycle Length Coefficient

The DRX Cycle Length Coefficient is used as input for the formula to establish the paging occasions to be used in DRX.

| IE/Group Name | Presence | Range | IE Type and Reference | Semantics Description |
|------------------|----------|-------|-----------------------|---------------------------------|
| DRX Cycle Length | | | INTEGER | Refers to 'k' in the formula as |
| Coefficient | | | (39) | specified in ref. [15], |
| | | | | Discontinuous Reception. |

9.2.1.26A DSCH ID

Void.

9.2.1.26Aa DSCH Initial Window Size

Void.

9.2.1.26B DSCH Flow Control Information

Void.

9.2.1.26Ba DSCH-RNTI

Void.

9.2.1.26Bb Extended GSM Cell Individual Offset

Extended GSM Cell individual offset is an offset that will be applied by UE to the measurement results for GSM carrier RSSI according to [16]. It shall be used when the offset exceeds the range of values that can be indicated using the *Cell Individual Offset* IE (Subclause 9.2.1.7).

| IE/Group Name | Presence | Range | IE Type and Reference | Semantics Description |
|------------------------------|----------|-------|-----------------------|--------------------------------|
| Extended GSM Cell Individual | | | INTEGER (- | Unit in dB. Step size is 1 dB. |
| Offset | | | 5011 | · |
| | | | 1150) | |

9.2.1.26C FACH Flow Control Information

The FACH Flow Control Information IE provides flow control information for each scheduling priority class for the FACH FP over Iur.

| IE/Group Name | Presence | Range | IE Type and Reference | Semantics Description | Criticality | Assigned Criticality |
|-------------------------------|----------|--|--|--------------------------|-------------|-------------------------|
| FACH Flow Control Information | | 116 | | | _ | |
| >FACH Scheduling Priority | М | | Scheduling Priority Indicator 9.2.1.51A | | - | |
| >MAC-c/sh SDU Length | | 1 <maxnb MAC- c/shSDUL ength></maxnb | | | - | |
| >>MAC-c/sh SDU Length | M | | 9.2.1.34 | | _ | |
| >FACH Initial Window Size | M | | 9.2.1.27 | | _ | |

| Range bound | Explanation |
|------------------------|---|
| maxNbMAC-c/shSDULength | Maximum number of different MAC-c/sh SDU lengths. |

9.2.1.27 FACH Initial Window Size

Indicates the initial number of MAC-c/sh SDUs that may be transmitted before an acknowledgement is received from the DRNC.

| IE/Group Name | Presence | Range | IE Type and | Semantics Description |
|--------------------------|----------|-------|-------------|----------------------------|
| | | | Reference | |
| FACH Initial Window Size | | | INTEGER(0. | Number of frames (MAC-c/sh |
| | | | .255) | SDUs.) |
| | | | | 255 = Unlimited number of |
| | | | | FACH data frames. |

9.2.1.28 FACH Priority Indicator

Void

9.2.1.28A FN Reporting Indicator

Frame Number reporting indicator.

Indicates if the SFN or CFN shall be included together with the reported measurement value.

| IE/Group Name | Presence | Range | IE Type and | Semantics Description |
|------------------------|----------|-------|---------------|-----------------------|
| | | | Reference | |
| FN reporting indicator | | | ENUMERAT | |
| | | | ED(FN | |
| | | | reporting | |
| | | | required, FN | |
| | | | reporting not | |
| | | | required) | |

9.2.1.29 Frame Handling Priority

This parameter indicates the priority level to be used during the lifetime of the DCH, [TDD – DSCH] for temporary restriction of the allocated resources due overload reason.

| IE/Group Name | Presence | Range | IE Type and Reference | Semantics Description |
|-------------------------|----------|-------|-----------------------|-----------------------|
| Frame Handling Priority | | | INTEGER (015) | 0=Lowest Priority, |
| | | | (611.6) | 15=Highest Priority |

9.2.1.30 Frame Offset

Frame Offset is the required offset between the dedicated channel downlink transmission frames (CFN, Connection Frame Number) and the broadcast channel frame offset (Cell Frame Number). The Frame Offset is used in the translation between Connection Frame Number (CFN) on Iub/Iur and least significant 8 bits of SFN (System Frame Number) on Uu. The Frame Offset is UE and cell specific.

| IE/Group Name | Presence | Range | IE Type and Reference | Semantics Description |
|---------------|----------|-------|--------------------------|-----------------------|
| Frame Offset | | | INTEGER (0255) | Frames |

9.2.1.30A GA Point with Uncertainty

This IE contains one of the possible descriptions of a Cell Geographical Area.

| IE/Group Name | Presence | Range | IE Type and Reference | Semantics Description |
|--------------------------|----------|-------|-----------------------|--|
| Geographical Coordinates | М | | 9.2.1.30F | |
| Uncertainty Code | М | | INTEGER(0127) | The uncertainty "r" is derived from the "uncertainty code" k by r = 10x(1.1 ^k -1) |

9.2.1.30B GA Ellipsoid Point with Uncertainty Ellipse

This IE contains one of the possible descriptions of a Cell Geographical Area.

| IE/Group Name | Presence | Range | IE Type and Reference | Semantics Description |
|--------------------------|----------|-------|-----------------------|-----------------------|
| Geographical Coordinates | M | | 9.2.1.30F | |
| Uncertainty Ellipse | M | | 9.2.1.68A | |
| Confidence | M | | INTEGER(| |
| | | | 0127) | |

9.2.1.30C GA Ellipsoid Point with Altitude

This IE contains one of the possible descriptions of a Cell Geographical Area.

| IE/Group Name | Presence | Range | IE Type and Reference | Semantics Description |
|--------------------------|----------|-------|-----------------------|-----------------------|
| Geographical Coordinates | M | | 9.2.1.30F | |
| Altitude and direction | M | | 9.2.1.2B | |

9.2.1.30D GA Ellipsoid Point with Altitude and Uncertainty Ellipsoid

This IE contains one of the possible descriptions of a Cell Geographical Area.

| IE/Group Name | Presence | Range | IE Type and Reference | Semantics Description |
|--------------------------|----------|-------|-----------------------|-----------------------|
| Geographical Coordinates | M | | 9.2.1.30F | |
| Altitude and direction | M | | 9.2.1.2B | |
| Uncertainty Ellipse | M | | 9.2.1.68A | |
| Uncertainty Altitude | M | | INTEGER(| |
| | | | 0127) | |
| Confidence | M | | INTEGER(| |
| | | | 0127) | |

9.2.1.30E GA Ellipsoid Arc

This IE contains one of the possible descriptions of a Cell Geographical Area.

| IE/Group Name | Presence | Range | IE Type and | Semantics Description |
|--------------------------|----------|-------|----------------------------------|---|
| | | | Reference | |
| Geographical Coordinates | M | | 9.2.1.30F | |
| Inner radius | M | | INTEGER(02 ¹⁶ -1) | The relation between the value (N) and the radius I in meters it describes is 5N≤ r <5(N+1), except for N=2 ¹⁶ -1 for which the range is extended to include all grater values of I. |
| Uncertainty radius | М | | INTEGER(0127) | The uncertainty "r" is derived from the "uncertainty code" k by $r = 10x(1.1^k-1)$ |
| Offset angle | М | | INTEGER(0179) | The relation between the value (N) and the angle (a) in degrees it describes is 2N≤ a <2(N+1) |
| Included angle | М | | INTEGER(0179) | The relation between the value (N) and the angle (a) in degrees it describes is 2N< a ≤2(N+1) |
| Confidence | M | | INTEGER(0127) | |

9.2.1.30F Geographical Coordinates

This IE contains the description of geographical coordinates.

| IE/Group Name | Presence | Range | IE Type and Reference | Semantics Description |
|----------------------|----------|-------|--|--|
| Latitude Sign | М | | ENUMERAT ED(North, South) | |
| Degrees Of Latitude | M | | INTEGER(02 ²³ -1) | The IE value (N) is derived by this formula: N≤2 ²³ X /90 < N+1 X being the latitude in degree (0° 90°) |
| Degrees Of Longitude | М | | INTEGER(-2 ²³ 2 ²³ -1) | The IE value (N) is derived by this formula: N≤2 ²⁴ X /360 < N+1 X being the longitude in degree (-180°+180°) |

9.2.1.30Fa GERAN Cell Capability

The GERAN Cell Capability IE is used to transfer the capabilities of a certain GERAN cell via the Iur interface.

| IE/Group Name | Presence | Range | IE type and reference | Semantics description |
|-----------------------|----------|-------|-----------------------|---|
| GERAN Cell Capability | M | | BIT STRING (16) | Each bit indicates whether a cell supports a particular functionality or not. The value 1 of a bit indicates that the corresponding functionality is supported in a cell and value 0 indicates that the corresponding functionality is not supported in a cell. Each bit is defined as follows. The first bit: A/Gb mode. The second bit: lu mode. Note that undefined bits are considered as a spare bit and spare bits shall be set to 0 by the transmitter and shall be ignored by the receiver. |

9.2.1.30Fb GERAN Classmark

The GERAN Classmark IE is used to transfer the capabilities of a certain GERAN Iu-mode capable cell via the Iur interface.

| IE/Group Name | Presence | Range | IE type and reference | Semantics description |
|-----------------|----------|-------|-----------------------|--------------------------|
| GERAN Classmark | M | | OCTET | Contents defined in [38] |
| | | | STRING | |

9.2.1.30Fc GERAN System Information

The GERAN System Information IE provides GERAN specific information.

| IE/Group Name | Presence | Range | IE Type and Reference | Semantics Description |
|-----------------------------|----------|---|--------------------------|--|
| GERAN System Info | | 1 <maxnrofger ANSI></maxnrofger | | |
| >GERAN System Info Block | M | | OCTET STRING (123) | The first octet contains octet 1 of the GERAN system information block, the second octet contains octet 2 of the GERAN system information block and so on. |

| Range bound | Explanation |
|----------------|---|
| maxNrOfGERANSI | Maximum number of GERAN SI blocks that can be provided as |
| | part of NACC information |

9.2.1.30G GPS Almanac

This IE provides the information regarding the GPS Almanac. For further details on the meaning of parameters, see [30].

| IE/Group name | Presence | Range | IE Type and Reference | Semantics Description |
|-------------------------------|----------|--|-----------------------|-----------------------|
| WN _a | М | | BIT STRING(8) | |
| Satellite Almanac Information | М | 1 <maxno OfSatAlma nac></maxno | | See Note 1. |
| >DataID | М | | INTEGER (03) | |
| >SatID | М | | SAT ID 9.2.1.50A | |
| >e | М | | BIT STRING(16) | |
| >t _{oa} | М | | BIT STRING(8) | |
| >δί | М | | BIT STRING(16) | |
| >OMEGADOT | M | | BIT STRING(16) | |
| >SV Health | М | | BIT STRING(8) | |
| >A ^{1/2} | М | | BIT STRING(24) | |
| >OMEGA ₀ | М | | BIT STRING(24) | |
| >M ₀ | М | | BIT STRING(24) | |
| >0 | М | | BIT STRING(24) | |
| >af ₀ | М | | BIT STRING(11) | |
| >af₁ | М | | BIT STRING(11) | |
| SV Global Health | 0 | | BIT STRING(364) | |

Note 1: This information element is a simplified representation of the ASN.1 description. Repetitions 1 through maxNoSat and repetitions maxNoSat+1 through maxNoOfSatAlmanac are represented by separate ASN.1 structures with different criticality.

| Range Bound | Explanation |
|-------------------|--|
| maxNoOfSatAlmanac | Maximum number of satellite almanacs for which information |
| | can be provided |

9.2.1.30H GPS Ionospheric Model

This IE provides the information regarding the GPS Ionospheric Model. For further details on the meaning of parameters, see [30].

| IE/Group Name | Presence | Range | IE Type and Reference | Semantics Description |
|----------------|----------|-------|-----------------------|-----------------------|
| α ₀ | M | | BIT STRING(8) | |
| α ₁ | M | | BIT STRING(8) | |
| α2 | M | | BIT STRING(8) | |
| α3 | M | | BIT STRING(8) | |
| βο | M | | BIT STRING(8) | |
| β1 | M | | BIT STRING(8) | |
| β_2 | M | | BIT STRING(8) | |
| β_3 | M | | BIT STRING(8) | |

9.2.1.30I GPS Navigation Model and Time Recovery

This IE contains subframes 1 to 3 of the GPS navigation message. For further details on the meaning of parameters, see [30].

| IE/Group Name | Presence | Range | IE Type and Reference | Semantics Description |
|---|----------|-------------------------|-----------------------|---|
| Navigation Message 1to3 | | 1 <maxnosat></maxnosat> | | • |
| >Transmission TOW | M | | INTEGER010485 75) | Time of the Week when the message is broadcast. |
| >SatID | М | | SAT ID 9.2.1.50A | |
| >TLM Message | М | | BIT STRING(14) | |
| >TIm Revd I | М | | BIT STRING(2) | |
| >HO-Word | М | | BIT STRING(22) | |
| >WN | М | | BIT STRING(10) | |
| >C/A or P on L2 | М | | BIT STRING(2) | |
| >User Range Accuracy Index | М | | BIT STRING(4) | |
| >SV Health | М | | BIT STRING(6) | |
| >IODC | М | | BIT STRING(10) | |
| >L2 P Data Flag | М | | BIT STRING(1) | |
| >SF 1 Reserved | М | | BIT STRING(87) | |
| >T _{GD} | М | | BIT STRING(8) | |
| >t _{oc} | M | | BIT STRING(16) | |
| >af ₂ | M | | BIT STRING(8) | |
| >af₁ | M | | BIT STRING(16) | |
| >af ₀ | M | | BIT STRING(22) | |
| >C _{rs} | M | | BIT STRING(16) | |
| >∆n | M | | BIT STRING(16) | |
| >M ₀ | M | | BIT STRING(32) | |
| >C _{uc} | M | | BIT STRING(16) | |
| >e | M | | BIT STRING(32) | |
| >C _{us} >(A) ^{1/2} | M | | BIT STRING(16) | |
| >(A) ^{1/2} | M | | BIT STRING(32) | |
| >t _{oe} | M | | BIT STRING(16) | |
| >Fit Interval Flag | M | | BIT STRING(1) | |
| >AODO | M | | BIT STRING(5) | |
| >C _{ic} | M | | BIT STRING(16) | |
| >OMEGA ₀ | M | | BIT STRING(32) | |
| >C _{is} | M | | BIT STRING(16) | |
| >i ₀ | M | | BIT STRING(32) | |
| >C _{rc} | M | | BIT STRING(16) | |
| >ω | M | | BIT STRING(32) | |
| >OMEGAdot | M | | BIT STRING(24) | |
| >ldot | M | | BIT STRING(14) | |
| >Spare/zero fill | M | | BIT STRING(20) | |

| Range Bound | Explanation |
|-------------|---|
| maxNoSat | Maximum number of satellites for which information can be |
| | provided |

9.2.1.30J GPS Real-Time Integrity

This IE provides the information regarding the status of the GPS constellation. For further details on the meaning of parameters, see [30].

| IE/Group name | Presence | Range | IE Type and | Semantics Description |
|--------------------------------|----------|---|-------------|-----------------------|
| | | | Reference | |
| CHOICE Bad Satellites Presence | M | | | |
| >Bad Satellites | | | | |
| >>Satellite Information | | 1 <maxn< td=""><td></td><td></td></maxn<> | | |
| | | oSat> | | |
| >>>BadSatID | M | | SAT ID | |
| | | | 9.2.1.50A | |
| >No Bad Satellites | | | NULL | • |

| Range Bound | Explanation |
|-------------|---|
| MaxNoSat | Maximum number of satellites for which information can be |
| | provided |

9.2.1.30K GPS Receiver Geographical Position (GPS RX Pos)

The GPS Receiver Geographical Position is used to identify the geographical coordinates of a GPS receiver relevant for a certain Information Exchange Object.

| IE/Group Name | Presence | Range | IE Type and Reference | Semantics Description |
|--------------------------|----------|-------|-----------------------|-----------------------|
| Geographical Coordinates | M | | 9.2.1.30F | |
| Altitude and direction | M | | 9.2.1.2B | |

9.2.1.30L GPS UTC Model

This IE provides the information regarding the GPS UTC Model. For further details on the meaning of parameters, see [30].

| IE/Group name | Presence | Range | IE Type and Reference | Semantics Description |
|-------------------|----------|-------|-----------------------|-----------------------|
| A ₁ | M | | BIT STRING(24) | |
| A ₀ | M | | BIT STRING(32) | |
| tot | M | | BIT STRING(8) | |
| Δt _{LS} | M | | BIT STRING(8) | |
| WNt | M | | BIT STRING(8) | |
| WN _{LSF} | M | | BIT STRING(8) | |
| DN | M | | BIT STRING(8) | |
| Δt_{LSF} | M | | BIT STRING(8) | |

9.2.1.30M Guaranteed Rate Information

The *Guaranteed Rate Information* IE indicates the TFI corresponding to the guaranteed bit rate for the uplink and/or the downlink of a DCH.

| IE/Group Name | Presence | Range | IE Type and Reference | Semantics Description |
|--------------------|----------|-------|---------------------------|---|
| Guaranteed UL Rate | 0 | | INTEGER(1. .maxTFcount | "1": TFI 0, "2": TFI 1, "3": TFI 2, |
| Guaranteed DL Rate | 0 | | INTEGER(1. .maxTFcount | "1": TFI 0, "2": TFI 1, "3": TFI 2, |

9.2.1.30N HCS Prio

The HCS Prio is the characteristics of the cell as defined in [15].

| IE/Group Name | Presence | Range | IE Type and Reference | Semantics Description |
|---------------|----------|-------|-----------------------|-----------------------|
| HCS Prio | | | INTEGER | 0=Lowest Priority, |
| | | | (07) | |
| | | | | 7=Highest Priority |

9.2.1.30NA HS-DSCH Information To Modify Unsynchronised

The *HS-DSCH Information To Modify Unsynchronised* IE is used for modification of HS-DSCH information in a UE Context with the Unsynchronised Radio Link Reconfiguration procedure.

| IE/Group Name | Presence | Range | IE Type and Reference | Semantics Description | Criticality | Assigned Criticality |
|---|----------|---|---|--|-------------|----------------------|
| HS-DSCH MAC-d Flow Specific Information | | 0 <maxn oofMACd Flows></maxn | | • | _ | |
| >HS-DSCH MAC-d Flow ID | М | 110000 | 9.2.1.300 | | _ | |
| >Allocation/Retention Priority | 0 | | 9.2.1.1 | | _ | |
| >Transport Bearer Request Indicator | М | | 9.2.1.61 | | _ | |
| >Traffic Class | 0 | | 9.2.1.58A | | _ | |
| >Binding ID | 0 | | 9.2.1.3 | Shall be ignored if bearer establishment with ALCAP. | _ | |
| >Transport Layer Address | 0 | | 9.2.1.62 | Shall be ignored if bearer establishment with ALCAP. | _ | |
| >TNL QoS | 0 | | 9.2.1.56A | Shall be ignored if bearer establishment with ALCAP. | YES | ignore |
| Priority Queue Information | | 0 <maxn oofPrioQ ueues></maxn | | | _ | |
| >Priority Queue ID | М | | 9.2.1.45A | | _ | |
| >Scheduling Priority Indicator | 0 | | 9.2.1.51A | | _ | |
| >Discard Timer | 0 | | 9.2.1.19C | | _ | |
| >MAC-hs Guaranteed Bit Rate | 0 | | 9.2.1.34Aa | | _ | |
| CQI Power Offset | 0 | | 9.2.2.24b | For FDD only | _ | |
| ACK Power Offset | 0 | | 9.2.2.b | For FDD only | _ | |
| NACK Power Offset | 0 | | 9.2.2.26a | For FDD only | _ | |
| HS-SCCH Power Offset TDD ACK NACK Power Offset | 0 | | 9.2.2.19d 9.2.3.7l | For FDD only For TDD only | _ | |
| HARQ Preamble Mode | 0 | | 9.2.2.57 | For FDD only | YES | ignore |
| MIMO Mode Indicator | Ö | | 9.2.1.135 | For FDD and 1.28Mcps TDD only | YES | reject |
| Sixtyfour QAM Usage Allowed Indicator | 0 | | 9.2.2.79A | For FDD only | YES | ignore |
| Enhanced HS Serving CC Abort | 0 | | ENUMERAT ED (Abort Enhanced HS Serving CC,) | For FDD only | YES | reject |
| UE Support Indicator Extension | 0 | | 9.2.2.103 | | YES | ignore |
| Power Offset For S-CPICH for MIMO Request Indicator | 0 | | 9.2.2.105 | For FDD only | YES | ignore |
| Single Stream MIMO Mode Indicator | 0 | | 9.2.2.107 | For FDD only | YES | reject |

9.2.1.30Na HS-DSCH Initial Capacity Allocation

The *HS-DSCH Initial Capacity Allocation* IE provides flow control information for each scheduling priority class for the HS-DSCH FP over Iur.

| IE/Group Name | Presence | Range | IE Type and Reference | Semantics Description | Criticality | Assigned Criticality |
|--|----------|----------------------------------|--|--|-------------|----------------------|
| HS-DSCH Initial Capacity Allocation | | 1< maxnoof PrioQueu es> | | | - | |
| >Scheduling Priority Indicator | М | | 9.2.1.51A | | _ | |
| >Maximum MAC-d PDU Size | М | | MAC-d PDU Size 9.2.1.34A | Shall be ignored if Maximum MAC-d PDU Size Extended IE is present. | - | |
| >HS-DSCH Initial Window Size | М | | 9.2.1.30Nb | | _ | |
| >Maximum MAC-d PDU Size Extended | 0 | | MAC PDU Size Extended 9.2.1.34D | | YES | ignore |

| Range Bound | Explanation |
|--------------------|-----------------------------------|
| maxnoofPrioQueuess | Maximum number of Priority Queues |

9.2.1.30Nb HS-DSCH Initial Window Size

Indicates the initial number of MAC-d PDUs (or octets in case *HS-DSCH MAC-d PDU Size Format* = "Flexible MAC-d PDU Size") that may be transmitted before new credits are received from the DRNC.

| IE/Group Name | Presence | Range | IE type and reference | Semantics description |
|--------------------------------|----------|-------|-----------------------|---|
| HS-DSCH Initial Window Size | | | INTEGER (1255) | Number of MAC-d PDUs If HS-DSCH MAC-d PDU Size Format = "Flexible MAC-d PDU Size" the credit shall be determined in octets: credit (in octets) = Maximum MAC-d PDU Size extended* HS-DSCH Initial Window Size |

9.2.1.300 HS-DSCH MAC-d Flow ID

HS-DSCH MAC-d Flow ID is the unique identifier for one MAC-d flow.

| IE/Group Name | Presence | Range | IE Type and Reference | Semantics Description |
|-----------------------|----------|-------|--------------------------|-----------------------|
| HS-DSCH MAC-d Flow ID | | | INTEGER (07) | |

9.2.1.30OA HS-DSCH MAC-d Flows Information

The *HS-DSCH MAC-d Flows Information* IE is used for the establishment of HS-DSCH MAC-d flows for a UE Context.

| IE/Group Name | Presence | Range | IE Type and Reference | Semantics Description | Criticality | Assigned Criticality |
|---|----------|--|--|--|-------------|----------------------|
| HS-DSCH MAC-d Flow Specific Information | | 1 <maxn oofMACd Flows></maxn | | • | _ | |
| >HS-DSCH MAC-d Flow ID | М | 71000 | 9.2.1.300 | | _ | |
| >Allocation/Retention Priority | М | | 9.2.1.1 | | - | |
| >Traffic Class | M | | 9.2.1.58A | | _ | |
| >Binding ID | 0 | | 9.2.1.3 | Shall be ignored if bearer establishment with ALCAP. | _ | |
| >Transport Layer Address | 0 | | 9.2.1.62 | Shall be ignored if bearer establishment with ALCAP. | _ | |
| >TNL QoS | 0 | | 9.2.1.56A | Shall be ignored if bearer establishment with ALCAP. | YES | ignore |
| >TrCH Source Statistics Descriptor | 0 | | 9.2.1.65 | | YES | ignore |
| Priority Queue Information | | 1 <maxn oofPrioQ ueues></maxn | | | _ | |
| >Priority Queue ID | M | | 9.2.1.45A | | _ | |
| >Associated HS-DSCH MAC-d Flow | M | | HS-DSCH MAC-d Flow ID 9.2.1.30O | The HS-DSCH MAC-d Flow ID shall be one of the flow IDs defined in the HS-DSCH MAC-d Flow Specific Information of this IE. Multiple Priority Queues can be associated with the same HS- DSCH MAC-d Flow ID. | _ | |
| >Scheduling Priority Indicator | M | | 9.2.1.51A | | _ | |
| >T1 | M | | 9.2.1.54A | | _ | |
| >Discard Timer | 0 | | 9.2.1.19C | | _ | |
| >MAC-hs Window Size >MAC-hs Guaranteed Bit | М О | | 9.2.1.34C 9.2.1.34Aa | | | |
| Rate >MAC-d PDU Size Index | | 1 <maxn oofMACd PDUinde xes></maxn | | | _ | |
| >>SID | M | | 9.2.1.52D | Shall be ignored if Maximum MAC-d PDU Size extended IE is present. | - | |
| >>MAC-d PDU Size | М | | 9.2.1.34A | Shall be ignored if <i>Maximum</i> <i>MAC-d PDU</i> | _ | |

| | | | Size extended IE is present. | | |
|-----------------------|---|-----------|---------------------------------|-----|--------|
| >RLC Mode | M | 9.2.1.48D | | _ | |
| >Maximum MAC-d PDU | 0 | MAC PDU | | YES | reject |
| Size extended | | Size | | | |
| | | Extended | | | |
| | | 9.2.1.34D | | | |
| >DL RLC PDU Size | 0 | 9.2.1.136 | | YES | ignore |
| Format | | | | | |
| >UE Aggregate Maximum | 0 | NULL | | YES | ignore |
| Bit Rate Enforcement | | | | | |
| Indicator | | | | | |

| Range Bound | Explanation |
|-----------------------|--|
| maxnoofMACdFlows | Maximum number of HS-DSCH MAC-d flows |
| maxnoofPrioQueues | Maximum number of Priority Queues |
| maxnoofMACdPDUindexes | Maximum number of different MAC-d PDU SIDs |

9.2.1.30OB HS-DSCH MAC-d Flows To Delete

The HS-DSCH MAC-d Flows To Delete IE is used for the removal of HS-DSCH MAC-d flows from a UE Context.

| IE/Group Name | Presence | Range | IE Type and Reference | Semantics Description |
|----------------------------------|----------|---|--------------------------|-----------------------|
| HS-DSCH MAC-d Flows To Delete | | 1 <maxno ofMACdFl ows></maxno | | |
| >HS-DSCH MAC-d Flow ID | М | | 9.2.1.300 | |

| Range Bound | Explanation |
|------------------|---------------------------------------|
| maxnoofMACdFlows | Maximum number of HS-DSCH MAC-d flows |

9.2.1.30OC HS-DSCH MAC-d PDU Size Format

The *HS-DSCH MAC-d PDU Size Format* IE provides information about the type of MAC-d PDU Size Format used for HS-DSCH. "Indexed MAC-d PDU Size" uses MAC-d PDU sizes based on *SID* IE and *MAC-d PDU Size* IE of *MAC-d PDU Size* IE. "Flexible MAC-d PDU Size" uses a flexible MAC-d PDU size with a maximum PDU size as defined by *Maximum MAC-d PDU Size extended* IE of *Priority Queue Information* IE. The actual MAC-d PDU size is determined as specified in [32] and [41].

| IE/Group Name | Presence | Range | IE Type and Reference | Semantics Description |
|------------------------|----------|-------|--------------------------|-----------------------|
| HS-DSCH MAC-d PDU Size | | | ENUMERATED | |
| Format | | | (Indexed MAC-d | |
| | | | PDU Size, Flexible | |
| | | | MAC-d PDU Size) | |

9.2.1.30Oa HS-DSCH Physical Layer Category

The HS-DSCH Physical Layer Category IE defines a set of UE radio access capabilities related to HSDPA, as defined in [42].

| IE/Group Name | Presence | Range | IE Type and Reference | Semantics Description |
|------------------------------------|----------|-------|--------------------------|-----------------------|
| HS-DSCH Physical Layer Category | | | INTEGER (164,) | |

9.2.1.30P HS-DSCH-RNTI

The HS-DSCH-RNTI is needed for the UE-specific CRC in HS-SCCH and HS-DSCH.

| IE/Group Name | Presence | Range | IE Type and Reference | Semantics Description |
|---------------|----------|-------|-----------------------|-----------------------|
| HS-DSCH-RNTI | | | INTEGER (065535) | |

9.2.1.30Q HS-DSCH Information To Modify

The HS-DSCH Information To Modify IE is used for modification of HS-DSCH information in a UE Context.

| IE/Group Name | Presence | Range | IE Type and Reference | Semantics Description | Criticality | Assigned Criticality |
|---|----------|--|--|--|-------------|-------------------------|
| HS-DSCH MAC-d Flow Specific Information | | 0 <maxn oofMACd Flows></maxn | | | _ | |
| >HS-DSCH MAC-d Flow ID | M | | 9.2.1.300 | | _ | |
| >Allocation/Retention Priority | 0 | | 9.2.1.1 | | _ | |
| >Transport Bearer Request Indicator | M | | 9.2.1.61 | | _ | |
| >Traffic Class | 0 | | 9.2.1.58A | | _ | |
| >Binding ID | 0 | | 9.2.1.3 | Shall be ignored if bearer establishment with ALCAP. | - | |
| >Transport Layer Address | 0 | | 9.2.1.62 | Shall be ignored if bearer establishment with ALCAP. | _ | |
| >TNL QoS | 0 | | 9.2.1.56A | Shall be ignored if bearer establishment with ALCAP. | YES | ignore |
| Priority Queue Information | | 0 <maxn oofPrioQ ueues></maxn | | | _ | |
| >CHOICE Priority Queue | М | | | | _ | |
| >>Add Priority Queue | | | | | _ | |
| >>>Priority Queue ID | М | | 9.2.1.45A | | _ | |
| >>>Associated HS-DSCH MAC-d Flow | М | | HS-DSCH MAC-d Flow ID 9.2.1.300 | Shall only refer to a HS- DSCH MAC-d flow already existing in the old configuration. Multiple Priority Queues can be associated with the same HS-DSCH MAC-d Flow ID. | - | |
| >>>Scheduling Priority Indicator | M | | 9.2.1.51A | | _ | |
| >>>T1 | M | | 9.2.1.54A | | _ | |
| >>>Discard Timer | 0 | | 9.2.1.19C | | | |
| >>>MAC-hs Window Size >>>MAC-hs Guaranteed | M O | | 9.2.1.34C 9.2.1.34Aa | | | |
| Bit Rate | | | | | | |
| >>>MAC-d PDU Size Index | | 1 <maxn oofMACd PDUinde xes></maxn | | | _ | |
| >>>SID | М | | 9.2.1.52D | Shall be ignored if Maximum MAC-d PDU Size extended IE is present. | _ | |
| >>>>MAC-d PDU Size | M | | 9.2.1.34A | Shall be ignored if | _ | |

| IE/Group Name | Presence | Range | IE Type and | Semantics Description | Criticality | Assigned Criticality |
|-------------------------------------|----------|--|----------------|--------------------------|-------------|----------------------|
| | | | Reference | A 4 : | | |
| | | | | Maximum MAC-d PDU | | |
| | | | | Size extended | | |
| | | | | IE is present. | | |
| >>>RLC Mode | М | | 9.2.1.48D | TE 15 present. | _ | |
| >>>Maximum MAC-d | 0 | | MAC PDU | | YES | reject |
| PDU Size extended | | | Size | | | 10,000 |
| | | | Extended | | | |
| | | | 9.2.1.34D | | | |
| >>>DL RLC PDU Size | 0 | | 9.2.1.136 | | Yes | ignore |
| Format | | | | | | |
| >>Modify Priority Queue | | | | | _ | |
| >>>Priority Queue ID | M | | 9.2.1.45A | Shall only | _ | |
| | | | | refer to a | | |
| | | | | Priority Queue | | |
| | | | | already | | |
| | | | | existing in the | | |
| | | | | old | | |
| San Cohoduling Drievity | 0 | | 0 2 4 5 4 4 | configuration. | | |
| >>>Scheduling Priority Indicator | | | 9.2.1.51A | | _ | |
| >>>T1 | 0 | | 9.2.1.54A | | _ | |
| >>>Discard Timer | 0 | | 9.2.1.19C | | _ | |
| >>>MAC-hs Window Size | 0 | | 9.2.1.34C | | _ | |
| >>MAC-hs Guaranteed | 0 | | 9.2.1.34Aa | | _ | |
| Bit Rate | | | 3.2.1.04/\d | | | |
| >>>MAC-d PDU Size | | 0 <maxn< td=""><td></td><td></td><td>_</td><td></td></maxn<> | | | _ | |
| Index | | oofMACd | | | | |
| | | PDUinde | | | | |
| | | xes> | | | | |
| >>>SID | M | | 9.2.1.52D | Shall be | _ | |
| | | | | ignored if | | |
| | | | | Maximum | | |
| | | | | MAC-d PDU | | |
| | | | | Size extended | | |
| | | | | IE is present. | | |
| >>>MAC-d PDU Size | M | | 9.2.1.34A | Shall be | _ | |
| | | | | ignored if | | |
| | | | | Maximum | | |
| | | | | MAC-d PDU | | |
| | | | | Size extended | | |
| >>>Maximum MAC-d | 0 | + | MAC PDU | IE is present. | YES | reject |
| >>>Maximum MAC-d PDU Size extended | | | Size | | 153 | reject |
| i Do Size exteriueu | | | Extended | | | |
| | | | 9.2.1.34D | | | |
| >>>DL RLC PDU Size | 0 | 1 | 9.2.1.136 | | Yes | ignore |
| Format | ~ | | 0.2.1.100 | | .53 | .911010 |
| >>Delete Priority Queue | | 1 | | | _ | |
| >>>Priority Queue ID | М | 1 | 9.2.1.45A | Shall only | _ | |
| , | | | | refer to a | | |
| | | | | Priority Queue | | |
| | | | | already | | |
| | | | | existing in the | | |
| | | | | old | | |
| | | | | configuration. | | |
| MAC-hs Reordering Buffer Size | 0 | | 9.2.1.34Ab | | _ | |
| for RLC-UM | | | | | | |
| CQI Feedback Cycle k | 0 | | 9.2.2.24a | For FDD only | _ | |
| CQI Repetition Factor | 0 | 1 | 9.2.2.24c | For FDD only | _ | |
| ACK-NACK Repetition Factor | 0 | <u> </u> | 9.2.2.a | For FDD only | _ | |
| CQI Power Offset | 0 | <u> </u> | 9.2.2.24b | For FDD only | _ | |
| ACK Power Offset NACK Power Offset | 0 | | 9.2.2.b | For FDD only | _ | |
| NIACK Davies Offers | 0 | 1 | 9.2.2.26a | For FDD only | _ | l . |

| IE/Group Name | Presence | Range | IE Type and Reference | Semantics Description | Criticality | Assigned Criticality |
|---|----------|-------|--|---|-------------|-------------------------|
| HS-SCCH Power Offset | 0 | | 9.2.2.19d | For FDD only | _ | |
| HS-SCCH Code Change Grant | 0 | | 9.2.1.30S | | _ | |
| TDD ACK NACK Power Offset | 0 | | 9.2.3.71 | For TDD only | _ | |
| HARQ Preamble Mode | 0 | | 9.2.2.57 | For FDD only | YES | ignore |
| HS-PDSCH Code Change Grant | 0 | | 9.2.1.30W | For FDD only | YES | ignore |
| MIMO Mode Indicator | 0 | | 9.2.1.135 | For FDD and 1.28Mcps TDD only | YES | reject |
| HS-DSCH MAC-d PDU Size Format | 0 | | 9.2.1.30O C | | YES | reject |
| Sixtyfour QAM Usage Allowed Indicator | 0 | | 9.2.2.79A | For FDD only | YES | ignore |
| UE Capabilities Information | 0 | | | | YES | ignore |
| >HS-DSCH Physical Layer Category | М | | 9.2.1.30O a | | _ | |
| >1.28 Mcps TDD uplink physical channel capability | 0 | | 9.2.3.10D | Applicable to 1.28Mcps TDD only | YES | ignore |
| >Number of Supported Carriers >Multi-carrier HS-DSCH | 0 | | ENUMER ATED (One-one carrier, One-three carrier, Three- three carrier, One-six carrier, Tree-six carrier, Six-six carrier,) | Applicable to 1.28Mcps TDD only This IE indicates the number of carrier that UE can support at the same time, where " One-three carrier" means the number of supported carrier is one for the uplink, and three for the downlink. Applicable to | YES | reject |
| >Multi-carrier HS-DSCH Physical Layer Category | 0 | | 9.2.1.30O a | Applicable to 1.28Mcps TDD only | YES | ignore |
| >MIMO SF Mode Supported For HS-PDSCH dual stream | 0 | | ENUMER ATED (SF1, SF1/SF16) | Applicable to 1.28Mcps TDD only | YES | ignore |
| >UE TS0 Capability LCR | 0 | | ENUMER ATED (TS0 Capable, TS0 Non- Capable) | Applicable to 1.28Mcps TDD only | YES | ignore |
| Enhanced HS Serving CC Abort | 0 | | ENUMER ATED (Abort Enhanced HS Serving CC,) | For FDD only | YES | reject |
| UE Support Indicator Extension | 0 | | 9.2.2.103 | | YES | ignore |
| Power Offset For S-CPICH for MIMO Request Indicator | 0 | | 9.2.2.105 | For FDD only | YES | ignore |
| Single Stream MIMO Mode Indicator | 0 | | 9.2.2.107 | For FDD only | YES | reject |

| Range bound | Explanation |
|-----------------------|--|
| maxnoofMACdFlows | Maximum number of MAC-d flows. |
| maxnoofPrioQueues | Maximum number of Priority Queues. |
| maxnoofMACdPDUindexes | Maximum number of MAC-d PDU Size Indexes |
| | (SIDs). |

9.2.1.30R HS-SCCH Code Change Indicator

The HS-SCCH Code Change Indicator indicates whether the HS-SCCH Code change is needed or not.

| IE/Group Name | Presence | Range | IE type and reference | Semantics description |
|----------------------------------|----------|-------|--|-----------------------|
| HS-SCCH Code Change Indicator | | | ENUMERAT ED (HS- SCCH Code Change | |
| | | | needed) | |

9.2.1.30S HS-SCCH Code Change Grant

The HS-SCCH Code Change Grant IE indicates that modification of HS-SCCH Codes is granted.

| IE/Group Name | Presence | Range | IE Type and Reference | Semantics Description |
|---------------------|----------|-------|-----------------------|-----------------------|
| HS-SCCH Code Change | | | ENUMERAT | |
| Grant | | | ED(Change | |
| | | | Granted) | |

9.2.1.30T IMEI

The IMEI is a permanent UE Equipment Identity, see ref. [1].

| IE/Group Name | Presence | Range | IE Type and Reference | Semantics Description |
|---------------|----------|-------|----------------------------|---|
| IMEI | | | OCTET STRING (SIZE (8)) | - hexadecimal digits 0 to F, two hexadecimal digits per octet, - each hexadecimal digit encoded 0000 to 1111, - 1111 used as filler for bits 8 to 5 of last octet - bit 4 to 1 of octet n encoding digit 2n-1 - bit 8 to 5 of octet n encoding digit 2n |
| | | | | Number of hexadecimal digits shall be 15. |

9.2.1.30U IMEISV

The IMEISV is a permanent UE Equipment Identity, see ref. [1].

| IE/Group Name | Presence | Range | IE Type and Reference | Semantics Description |
|---------------|----------|-------|----------------------------|--|
| IMEISV | | | OCTET STRING (SIZE (8)) | - hexadecimal digits 0 to F, two hexadecimal digits per octet, - each hexadecimal digit encoded 0000 to 1111, - 1111 used as filler for bits 8 to 5 of last octet - bit 4 to 1 of octet n encoding digit 2n-1 - bit 8 to 5 of octet n encoding digit 2n Number of hexadecimal digits shall be 16. |

9.2.1.30V HS-PDSCH Code Change Indicator [FDD]

The HS-PDSCH Code Change Indicator indicates whether the HS-PDSCH Code change is needed or not.

| IE/Group Name | Presence | Range | IE Type and Reference | Semantics Description |
|----------------------|----------|-------|--------------------------|-----------------------|
| HS-PDSCH Code Change | | | ENUMERATED (HS- | |
| Indicator | | | PDSCH Code | |
| | | | Change needed) | |

9.2.1.30W HS-PDSCH Code Change Grant [FDD]

The HS-PDSCH Code Change Grant IE indicates that modification of HS-PDSCH Codes is granted.

| IE/Group Name | Presence | Range | IE Type and Reference | Semantics Description |
|----------------------|----------|-------|--------------------------|-----------------------|
| HS-PDSCH Code Change | | | ENUMERATED(Chan | |
| Grant | | | ge Granted) | |

9.2.1.31 IMSI

The IMSI is the permanent UE user Identity, see ref. [1].

| IE/Group Name | Presence | Range | IE Type and Reference | Semantics Description |
|---------------|----------|-------|-------------------------------|---|
| IMSI | | | OCTET STRING (SIZE(38)) | -Decimal digits coded in BCD -"1111" used as filler -bit 4 to 1 of octet n is encoding digit 2n-1 -bit 8 to 5 of octet n is encoding digit 2n |

9.2.1.31A Information Exchange ID

The Information Exchange ID uniquely identifies any requested information per RNS.

| IE/Group Name | Presence | Range | IE Type and Reference | Semantics Description |
|-------------------------|----------|-------|-----------------------|-----------------------|
| Information Exchange ID | M | | INTEGER(0 | |
| | | | 2^20-1) | |

9.2.1.31B Information Exchange Object Type

Void.

9.2.1.31C Information Report Characteristics

The information report characteristics define how the reporting shall be performed.

| IE/Group Name | Presence | Range | IE Type and Reference | Semantics Description |
|---------------------------|----------|-------|--------------------------|-------------------------------|
| CHOICE Information Report | M | | | |
| Characteristics Type | | | | |
| >On Demand | | | NULL | |
| >Periodic | | | | |
| >>CHOICE Information | M | | | The frequency with which the |
| Report Periodicity Scale | | | | Node B shall send information |
| | | | | reports. |
| >>>minute | | | | |
| >>>Report | M | | INTEGER | |
| Periodicity Value | | | (160,) | |
| >>>hour | | | | |
| >>>Report | M | | INTEGER | |
| Periodicity Value | | | (124,) | |
| >On Modification | | | | |
| >>Information Threshold | 0 | | 9.2.1.31D | |

9.2.1.31D Information Threshold

The Information Threshold indicates which kind of information shall trigger the Information Reporting procedure.

| IE/Group Name | Presence | Range | IE Type and Reference | Semantics Description | Criticality | Assigned Criticality |
|--------------------|----------|-------|--------------------------|--------------------------|-------------|----------------------|
| CHOICE Information | M | | | | _ | |
| Type Item | | | | | | |
| >DGPS | | | | | | |
| Corrections | | | | | | |
| >>PRC Deviation | M | | ENUMERATED(| PRC deviation in | _ | |
| | | | 1, 2, 5, 10,) | meters from the | | |
| | | | | previously reported | | |
| | | | | value, which shall | | |
| | | | | trigger a report | | |
| >DGANSS | | | | | | |
| >>PRC Deviation | M | | ENUMERATED | PRC deviation in | _ | |
| | | | (1, 2, 5, 10,) | meters from the | | |
| | | | | previously reported | | |
| | | | | value, which shall | | |
| | | | | trigger a report | | |

9.2.1.31E Information Type

The Information Type indicates which kind of information the RNS shall provide.

| IE/Group Name | Presence | Range | IE Type and Reference | Semantics Description | Criticality | Assigned Criticality |
|--------------------------------------|----------|---|--|--|-------------|----------------------|
| Information Type Item | M | | ENUMERATED (UTRAN Access Point Position with Altitude, UTRAN Access Point Position, IPDL Parameters, GPS Information, DGPS Corrections, GPS RX Pos, SFN-SFN Measurement Reference Point Position,, Cell Capacity Class, NACC Related Data, MBMS Bearer Service Full Address, Inter-frequency Cell Information, GANSS Information, DGANSS Corrections, GANSS RX Pos, MBMS Counting Information, MBMS Transmission Mode, MBMS Neighbouring Cell Information, MBMS Transmission Mode, MBMS Neighbouring Cell Information, MBMS RLC Sequence Number) | For information exchange on the lur-g interface, only the Cell Capacity Class is used. MBMS Counting Information, MBMS Transmission Mode, MBMS Neighbouring Cell Information and MBMS RLC Sequence Numbe shall only be used by FDD. | _ | |
| GPS Information | C-GPS | 1 <maxn oofGPST ypes></maxn | | | _ | |
| >GPS Information Item | | | ENUMERATED (GPS Navigation Model and Time Recovery, GPS Ionospheric Model, GPS UTC Model, GPS Almanac, GPS Real-Time Integrity,) | | _ | |
| GANSS Information | C-GANSS | 0.4 | | | YES | Ignore |
| >GANSS Common Data | | 01 | | | _ | |
| >>Ionospheric Model | 0 | | BOOLEAN | True means requested | - | |
| >>Additional lonospheric Model | 0 | | Additional lonospheric Model Request 9.2.1.122d | Presence means requested. | YES | Ignore |
| >>Earth Orientation Parameters | 0 | | Earth Orientation Parameters Request 9.2.1.122e | | YES | Ignore |

| >GANSS Generic Data | | 0 <maxn oofGANS S></maxn | | | _ | |
|--|---------------------------------|--|---|--|-----|--------|
| >>GANSS ID | 0 | 0, | 9.2.1.119 | | _ | |
| >>GANSS Navigation Model And Time Recovery | 0 | | BOOLEAN | True means requested | _ | |
| >>GANSS Time Model GNSS- GNSS | 0 | | BIT STRING(9) | Defines the time model required. Bit 1 is the MSB and bit 9 is the LSB (see section 9.2.0). Bit 1:GPS, Bit 2:Galileo, Bit 3:QZSS, Bit 4:GLONASS. Other bits are reserved. | - | |
| >>GANSS UTC Model | 0 | | BOOLEAN | True means requested | _ | |
| >>GANSS Almanac | 0 | | BOOLEAN | True means requested | _ | |
| >>GANSS Real Time Integrity | 0 | | BOOLEAN | True means requested | _ | |
| >>GANSS Data Bit Assistance | | 01 | | | _ | |
| >>>GANSS TOD | М | | INTEGER (086399) | The GANSS Time Of Day for which the data bits are requested | - | |
| >>>Data Bit Assistance | | 1 | | | _ | |
| >>>DGANS S Signal ID | М | | BIT STRING(8) | Defined in [16] | _ | |
| >>>>GANSS Data Bit Interval | M | | INTEGER (015) | Defined in [16] | - | |
| >>>Satellite Information | | 0 <max GANSS Sat></max | | | - | |
| >>>Sat ID | M | | INTEGER(063) | Identifies the satellite and is equal to (SV ID No – 1) | ı | |
| >>GANSS Additional Navigation Models And Time Recovery | 0 | | GANSS Additional Navigation Models And Time Recovery Request 9.2.1.122f | | YES | Ignore |
| >>GANSS Additional UTC Models | 0 | | GANSS Additional UTC Models Request 9.2.1.122g | | YES | Ignore |
| >>GANSS Auxiliary Information | 0 | | GANSS Auxiliary Information Request 9.2.1.122h | | YES | Ignore |
| >>SBAS ID | C-GANSS- ID | | 9.2.1.122b | | YES | Ignore |
| DGANSS Corrections Req | C- DGANSS Correction s | 1 | | | YES | ignore |

| >DGANSS Signal | М | | BIT STRING(8) | Defined in [16] | _ | |
|-------------------------------|----------|--------------------------------------|---------------|-----------------|-----|--------|
| >GANSS ID | 0 | | 9.2.1.119 | | YES | Ignore |
| MBMS RLC | C- | | | FDD only | YES | Ignore |
| Sequence Number | MBMSRL | | | | | |
| Information | CSequenc | | | | | |
| | eNumber | | | | | |
| >MBMS Cell List | | 1 <max noofcell</max | | | 1 | |
| >>C-ID | M | | 9.2.1.6 | | _ | |
| >>MBMS Bearer Service List | | 1 <max noofMB MS></max | | | - | |
| >>>TMGI | M | | 9.2.1.80 | | _ | |
| >>>Time Stamp | М | | 9.2.2.98 | | _ | |

| Condition | Explanation |
|-----------------------|---|
| DGANSSCorrections | The IE shall be present if the Information Type Item IE |
| | indicates "DGANSS Corrections". |
| GPS | This IE shall be present if the Information Type Item IE |
| | indicates "GPS Information". |
| GANSS | This IE shall be present if the Information Type Item IE |
| | indicates "GANSS Information". |
| GANSS-ID | This IE shall be present if the GANSS ID IE indicates "SBAS". |
| MBMSRLCSequenceNumber | This IE shall be present if the Information Type Item IE |
| | indicates " MBMS RLC Sequence Number ". |

| Range Bound | Explanation |
|-----------------|--|
| maxGANSSSat | Maximum number of satellites for which data is included in the |
| | IE . |
| maxnoofGPSTypes | Maximum number of GPS Information Types supported in one |
| | Information Exchange. |
| maxnoofGANSS | Maximum number of GANSS Systems. |
| maxnoofMBMS | Maximum number of MBMS bearer services that a UE can |
| | join. |
| Maxnoofcell | Maximum number of cells that can be indicated in the |
| | corresponding IE. |

9.2.1.31F IPDL Parameters

| IE/Group Name | Presence | Range | IE Type and Reference | Semantics Description | Criticality | Assigned Criticality |
|------------------------------|----------|-------|-----------------------------|--|-------------|-------------------------|
| CHOICE IPDL Parameters | | | 11010101100 | | - | |
| >IPDL FDD Parameters | | | | | | |
| >>IPDL FDD parameters | M | | 9.2.2.21B | | _ | |
| >IPDL TDD Parameters | | | | Applicable to 3.84Mcps TDD and 7.68Mcps TDD only | | |
| >>IPDL TDD parameters | M | | 9.2.3.4B | | _ | |
| >Additional IPDL Parameters | | | | | | |
| >>IPDL TDD Parameters LCR | | | | Applicable to 1.28Mcps TDD only | _ | |
| >>>IPDL TDD parameters LCR | М | | 9.2.3.4Bb | | YES | reject |

9.2.1.31G Inter-frequency Cell Information

This IE contains the inter-frequency cell information of a cell in the DRNS broadcased in SIB11 or SIB12.

| IE/Group Name | Presence | Range | IE Type and Reference | Semantics Description |
|--|----------|--|-----------------------|--|
| SIB11 | | 02 | | |
| >Inter-frequency Cell Indication- SIB11 | М | | Integer(01) | Value tag in 10.3.7.45 in [16] with the same IE name. |
| >Inter-frequency Cell List in SIB11 | | 0 <maxcellsib11 OrSIB12></maxcellsib11 | | |
| >>Inter-frequency Cell Id | М | | Integer(031) | The order of the inter- frequency cell in SIB11. |
| >>DL UARFCN | М | | UARFCN 9.2.1.66 | |
| >>UL UARFCN | 0 | | UARFCN 9.2.1.66 | If this IE is not present, the default duplex distance defined for the operating frequency band shall be used [43] |
| >>Primary Scrambling Code | М | | 9.2.1.45 | |
| SIB12 | | 02 | | |
| >Inter-frequency Cell Indication- SIB12 | М | | | Value tag in 10.3.7.45 in [16] with the same IE name. |
| >Inter-frequency Cell List in SIB12 | | 0 <maxcellsib11 OrSIB12></maxcellsib11 | | |
| >>Inter-frequency Cell Id | | | Integer(031) | The order of the inter- frequency cell in SIB12. |
| >>DL UARFCN | М | | UARFCN 9.2.1.66 | |
| >>UL UARFCN | 0 | | UARFCN 9.2.1.66 | If this IE is not present, the default duplex distance defined for the operating frequency band shall be used [43] |
| >>Primary Scrambling Code | M | | 9.2.1.45 | |

| Range bound | Explanation |
|---------------------|--|
| maxCellSIB11OrSIB12 | Maximum number of inter-frequency cells broadcased in SIB11 or |
| | SIB12. |

9.2.1.32 L3 Information

This parameter contains the Layer 3 Information from a Uu message as received from the UE over the Uu interface or the Layer 3 Information for a Uu message to be sent to a UE by the DRNC, as defined in ref. [16].

| IE/Group Name | Presence | Range | IE Type and Reference | Semantics Description |
|----------------|----------|-------|--------------------------|-------------------------------------|
| L3 Information | | | BIT STRING | The content is defined in ref. [16] |

9.2.1.33 Limited Power Increase

Void.

9.2.1.33A Load Value

The *Load Value* IE contains the total load on the measured object relative to the maximum planned load for both the uplink and downlink. It is defined as the load percentage of the Cell Capacity Class.

| IE/Group Name | Presence | Range | IE Type and Reference | Semantics Description |
|---------------------|----------|-------|-----------------------|--|
| Uplink Load Value | M | | INTEGER(0100) | Value 0 shall indicate the minimum load, and 100 shall indicate the maximum load. Load should be measured on a linear scale. |
| Downlink Load Value | M | | INTEGER(0100) | Value 0 shall indicate the minimum load, and 100 shall indicate the maximum load. Load should be measured on a linear scale. |

9.2.1.34 MAC-c/sh SDU Length

Indicates the MAC-c/sh SDU Length. Which is used for FACH, [TDD – DSCH and USCH]. There may be multiple MAC-c/sh SDU Lengths per priority class.

| IE/Group Name | Presence | Range | IE Type and Reference | Semantics Description |
|---------------------|----------|-------|-----------------------|---|
| MAC-c/sh SDU Length | | | INTEGER(15000) | Size of the MAC-c/sh SDU in number of bits. |

9.2.1.34A MAC-d PDU Size

The MAC-d PDU Size IE provides the size in bits of the MAC-d PDU.

| IE/Group Name | Presence | Range | IE Type and Reference | Semantics Description |
|----------------|----------|-------|-----------------------|------------------------------|
| MAC-d PDU Size | | | INTEGER | In case of E-DCH, value 8 |
| | | | (15000,) | and values not multiple of 8 |
| | | | | shall not be used. |

9.2.1.34Aa MAC-hs Guaranteed Bit Rate

The MAC-hs Guaranteed Bit Rate IE indicates the guaranteed number of bits per second that Node B should deliver over the air interface under normal operating conditions (provided there is data to deliver). If the MAC-hs Guaranteed Bit Rate IE is received with the value set to 0 during RL set up or modification, no guarantee is applied.

| IE/Group Name | Presence | Range | IE type and reference | Semantics description |
|-------------------------------|----------|-------|---|-----------------------|
| MAC-hs Guaranteed Bit Rate | | | INTEGER (02^24-1,, 2^24256,000, 000) | Unit: bit/s |

9.2.1.34Ab MAC-hs Reordering Buffer Size for RLC-UM

The *MAC-hs Reordering Buffer Size for RLC-UM* IE indicates the portion of the buffer in the UE that can be used for RLC-UM traffic (i.e. for Priority Queues whose *RLC Mode* IE is set to "RLC-UM").

| IE/Group Name | Presence | Range | IE Type and | Semantics Description |
|--------------------------|----------|-------|-------------|---|
| | | | Reference | |
| MAC-hs Reordering Buffer | | | INTEGER | Unit: kBytes |
| Size for RLC-UM | | | (0300,) | And N kBytes = N*1024 |
| | | | | Bytes. |
| | | | | The DRNS shall use this |
| | | | | value to avoid the overflow of the UE buffer. |

9.2.1.34B MAC-hs Reset Indicator

The MAC-hs Reset Indicator IE indicates that a reset of the MAC-hs is not required.

| IE/Group Name | Presence | Range | IE Type and Reference | Semantics Description |
|------------------------|----------|-------|--------------------------|-----------------------|
| MAC-hs Reset Indicator | | | ENUMERATED (MAC-hs | |
| | | | Not Reset) | |

9.2.1.34C MAC-hs Window Size

The MAC-hs Window Size IE is used for MAC-hs/MAC-ehs PDU retransmission as defined in [41]. [FDD – the values 64 and 128 is only allowed when the MAC header type is MAC-ehs and under conditions defined in [32]].

| IE/Group Name | Presence | Range | IE type and reference | Semantics description |
|--------------------|----------|-------|---|-----------------------|
| MAC-hs Window Size | | | ENUMERAT ED (4, 6, 8, 12, 16, 24, 32,) | |

9.2.1.34D MAC PDU Size Extended

The MAC PDU Size Extended IE provides the size in octets of the MAC level PDU when an extended MAC level PDU size is required.

| IE/Group Name | Presence | Range | IE Type and Reference | Semantics Description |
|-----------------------|----------|-------|--------------------------|---|
| MAC PDU Size Extended | | | INTEGER (11504,,1505) | In case of E-DCH, value 1 shall not be used |

9.2.1.35 Maximum Allowed UL Tx Power

Maximum Allowed UL Tx Power is the maximum power that a UE in a particular cell is allowed to transmit.

| IE/Group Name | Presence | Range | IE Type and Reference | Semantics Description |
|-----------------------|----------|-------|-----------------------|-----------------------|
| Maximum Allowed UL Tx | | | INTEGER(- | dBm |
| Power | | | 50+33) | |

9.2.1.35A Measurement Availability Indicator

Void

9.2.1.35B Measurement Change Time

| IE/Group Name | Presence | Range | IE Type and Reference | Semantics Description |
|-------------------------|----------|-------|--------------------------|--|
| Measurement Change Time | M | | INTEGER (16000,) | Unit: ms Range: 1060000 ms Step: 10 ms |

9.2.1.36 Measurement Filter Coefficient

The Measurement Filter Coefficient determines the amount of filtering to be applied for measurements.

| IE/Group Name | Presence | Range | IE Type and Reference | Semantics Description |
|--------------------|----------|-------|-----------------------|-----------------------|
| Measurement Filter | | | ENUMERAT | |
| Coefficient | | | ED(0, 1, 2, | |
| | | | 3, 4, 5, 6, 7, | |
| | | | 8, 9, 11, 13, | |
| | | | 15, 17, | |
| | | | 19,) | |

9.2.1.36A Measurement Hysteresis Time

The Measurement Hysteresis Time provides the duration during which a reporting criterion has to be fulfilled for the Measurement Reporting procedure to be triggered.

| IE/Group Name | Presence | Range | IE Type and | Semantics Description |
|-----------------------------|----------|-------|-------------|-----------------------|
| | | | Reference | |
| Measurement Hysteresis Time | | | INTEGER | Unit: ms |
| | | | (16000,) | Range: 1060000 ms |
| | | | | Step: 10 ms |

9.2.1.37 Measurement ID

The Measurement ID uniquely identifies a dedicated measurement within a UE Context or a common measurement within a Distant RNC Context [TDD – or a UE measurement within a UE Context].

| Presence | Range | IE Type and Reference | Semantics Description |
|----------|----------|--------------------------|-----------------------|
| | | INTEGER(0 | |
| | Presence | Presence Range | Reference |

9.2.1.38 Measurement Increase/Decrease Threshold

The Measurement Increase/Decrease Threshold defines the threshold that shall trigger Event C or D.

| IE/Group Name | Presence | Range | IE Type and Reference | Semantics Description | Criticality | Assigned Criticality |
|--|----------|-------|--------------------------|--|-------------|----------------------|
| CHOICE Measurement | М | | Kelelelice | Description | _ | Criticality |
| Increase/Decrease | | | | | | |
| Threshold >SIR | | | | | | |
| >>SIR | M | | INTEGER(062) | 0: 0 dB 1: 0.5 dB 2: 1 dB | - | |
| | | | | 62: 31dB | | |
| >SIR Error | | | DITEOED/0 404 | FDD Only | | |
| >>SIR Error | M | | INTEGER(0124) | 0: 0 dB 1: 0.5 dB 2: 1 dB | _ | |
| >Transmitted Code | | | | 124: 62 dB | | |
| Power >>Transmitted | M | | INTEGER(0112 | 0: 0 dB | _ | |
| Code Power | I W | | ,) | 1: 0.5 dB 2: 1 dB | | |
| | | | | 112: 56 dB | | |
| >RSCP | | | INITEOED/O 400 | TDD Only | | |
| >>RSCP | M | | INTEGER(0126 | 0: 0 dB 1: 0.5 dB 2: 1 dB | _ | |
| | | | | 126: 63 dB | | |
| >Round Trip Time | N 4 | | INITEOED/O 007 | FDD Only | | |
| >>Round Trip Time | M | | INTEGER(0327 66) | 0: 0 chips 1: 0.0625 chips 2: 0.1250 chips | _ | |
| | | | | 32766: 2047.875 chips | | |
| >Additional Measurement Thresholds | | | | | | |
| >>Load >>>Load | M | | INTEGER(0100 | Units are the same as | _ | |
| >>>Load | IVI | |) | for the Uplink Load Value IE and Downlink Load Value IE. | | |
| >>Transmitted | | | | | | |
| Carrier Power >>>Transmitted Carrier Power | M | | INTEGER(0100 | According to mapping | YES | reject |
| >>Received Total Wide Band Power | | | | in [23] and [24]. | | |
| >>>Received Total Wide Band Power | М | | INTEGER(0620 | 0: 0dB 1: 0.1dB 2: 0.2dB | YES | reject |
| | | | | 620: 62dB | | |
| >>UL Timeslot ISCP | | | | TDD Only | | |
| >>>UL Timeslot ISCP | М | | INTEGER(0126) | 0: 0dB 1: 0.5dB 2: 1dB | YES | reject |
| | | | | 126: 63dB | | |
| >>RT Load | | | | | | |

| >>>RT Load | M | INTEGER(0100) | Units are the same as for the <i>Uplink RT</i> <i>Load Value</i> IE and <i>Downlink RT Load</i> <i>Value</i> IE. | YES | reject |
|-----------------------------------|---|--------------------|--|-----|--------|
| >>NRT Load Information | | | | | |
| >>>NRT Load Information | M | INTEGER(03) | | YES | reject |
| >>UpPTS interference | | | 1.28Mcps TDD Only | | |
| >>>UpPTS interference Value | M | INTEGER (0127,) | According to mapping in [24] | YES | reject |

9.2.1.38A Measurement Recovery Behavior

This IE controls the Measurement Recovery Behavior.

| IE/Group Name | Presence | Range | IE Type and Reference | Semantics Description |
|----------------------------------|----------|-------|-----------------------|-----------------------|
| Measurement Recovery Behavior | | | NULL | |

9.2.1.38B Measurement Recovery Reporting Indicator

This IE indicates the Measurement Recovery Reporting.

| IE/Group Name | Presence | Range | IE Type and Reference | Semantics Description |
|--|----------|-------|-----------------------|-----------------------|
| Measurement Recovery Reporting Indicator | | | NULL | |

9.2.1.38C Measurement Recovery Support Indicator

This IE indicates the Measurement Recovery Support.

| IE/Group Name | Presence | Range | IE Type and Reference | Semantics Description |
|----------------------|----------|-------|-----------------------|-----------------------|
| Measurement Recovery | | | NULL | |
| Support Indicator | | | | |

9.2.1.39 Measurement Threshold

The Measurement Threshold defines which threshold that shall trigger Event A, B, E, F or On Modification.

| Presence | Range | IE Type and Reference | Semantics Description | Criticality | Assigned Criticality |
|--|-------|-----------------------|---|-------------|----------------------|
| | | 11010101100 | 2000 | - | |
| | | | | | |
| | | | | | |
| | | | | | |
| М | | INTEGER(063) | According to mapping | _ | |
| | | | in ref. [23] and [24]. | | |
| | | | | | |
| M | | INTEGER(0125 | According to mapping | _ | |
| | |) | in [23] | | |
| | | | | | |
| | | | | | |
| М | | INTEGER(0127 | | _ | |
| | |) | | | |
| | | | | | |
| M | | INTEGER(0127 | According to mapping | _ | |
| | |) | | | |
| | | | | | |
| | | | | | |
| М | | | | _ | |
| | | 1) | | | |
| | | | | | |
| М | | INTEGER(0327 | | _ | |
| | | 67) | in [23] | | |
| | | | | | |
| | | | | | |
| | | | | | |
| | | | | | |
| | | | | | |
| | | | | | |
| | | | | | |
| М | | 9.2.1.59C | | YES | reject |
| | | | | | |
| | | | | | |
| | | | | | |
| | | | | | |
| | | | | | |
| | | | | | |
| N.4 | | 0.04.500 | | VEO | |
| IVI | | 9.2.1.52B | | YES | reject |
| | | | | | |
| | | | | | |
| | | + | | | |
| N/ | | INTEGED(0 100 | 0 is the minimum | VEC | roicot |
| IVI | | | | 153 | reject |
| | | , | 100 is the maximum | | |
| | | | | | |
| | | | maicated idad. | | |
| | | | | | |
| М | | INTEGER(0 100 | According to manning | YES | reject |
| | |) | | ' | 10,000 |
| | | / | [20] and [27]. | | |
| | | | | | |
| | | | | | |
| М | | INTEGER(0621 | According to mapping | YES | reject |
| <u>-</u> | |) | | | |
| | | , | | | |
| | | | TDD Only | | |
| | | | _ , | | |
| М | | INTEGER(0127 | According to mapping | YES | reject |
| l | |) | in [24] | | -,,,,,, |
| | | i i | | | t |
| | | | | | |
| M | | INTEGER(0100 | | YES | reject |
| | M | M | M INTEGER(063) M INTEGER(0125) M INTEGER(0127) M INTEGER(0127) M INTEGER(0327) M INTEGER(0100) M INTEGER(0100) | M | M |

| Information | | | | | |
|---|---|--------------------------|--|-----|--------|
| >>>NRT Load Information | M | INTEGER(03) | | YES | reject |
| >>Rx Timing Deviation LCR | | | Applicable to 1.28Mcps TDD Only | | |
| >>>Rx Timing Deviation LCR | М | INTEGER(0511) | According to mapping in [24] | YES | reject |
| >>HS-SICH reception quality | | | Applicable to TDD Only | | |
| >>>HS-SICH reception quality | M | INTEGER (020) | According to mapping in [24] | YES | reject |
| >>UpPTS interference | | | 1.28Mcps TDD Only | | |
| >>>UpPTS interference Value | M | INTEGER (0127,) | According to mapping in [24] | YES | reject |
| >>Rx Timing Deviation 768 | | | Applicable to 7.68Mcps TDD Only | | |
| >>>Rx Timing Deviation 768 | М | INTEGER(0655 35) | According to mapping in [24] | YES | reject |
| >>Rx Timing Deviation 384 Extended | | | Applicable to 3.84Mcps TDD Only | | |
| >>>Rx Timing Deviation 384 Extended | M | INTEGER(0327 67) | According to mapping in [24] | YES | reject |
| >>Extended Round Trip Time | | | FDD Only | | |
| >>>Extended Round Trip Time Value | M | INTEGER (32767103041) | Continuation of intervals with step size as defined in [23]. | YES | reject |
| >>T _{UTRAN-GANSS} Measurement Threshold Information | | | | | |
| >>>T _{UTRAN} . GANSS Measurement Threshold Information | M | 9.2.1.113 | | YES | reject |

9.2.1.39A Message Structure

The *Message Structure* IE gives information for each level with assigned criticality in an hierarchical message structure from top level down to the lowest level above the reported level for the occurred error (reported in the *Information Element Criticality Diagnostics* IE).

| IE/Group Name | Presence | Range | IE Type and Reference | Semantics Description | Criticality | Assigned Criticality |
|-----------------------|----------|--------------------------------------|-----------------------------|--|-------------|----------------------|
| Message structure | | 1 <maxnoo flevels></maxnoo | | The first repetition of the Message Structure IE corresponds to the top level of the message. The last repetition of the Message Structure IE corresponds to the level above the reported level for the occurred error of the message. | - | |
| >IE ID | М | | INTEGER(065535) | The IE ID of this level's IE containing the not understood or missing IE. | - | |
| >Repetition Number | 0 | | INTEGER(1256) | The Repetition Number IE gives, if applicable, the number of occurrences of this level's reported IE up to and including the occurrence containing the not understood or missing IE. Note: All the counted occurrences of the reported IE must have the same topdown hierarchical message structure of IEs with assigned criticality above them. | _ | |

| Range bound | Explanation |
|---------------|--|
| maxnooflevels | Maximum no. of message levels to report. The value for |
| | maxnooflevels is 256. |

9.2.1.40 Message Type

The Message Type uniquely identifies the message being sent.

| | | | Reporting "55" = Secondary UL Frequency Update |
|-----------------|---|------------|--|
| >Ddmode | M | ENUMERATE | TED(FDD, Common = common to FDD and TDD. |
| | | TDD, Comr | mmon,) |
| Type of Message | M | ENUMERATE | TED(Initiati |
| | | ng Message | age, |
| | | Successful | ul |
| | | Outcome, | , |
| | | Unsuccessi | ssful |
| | | Outcome, C | , Outcome) |

9.2.1.41 Multiple URAs Indicator

The Multiple URAs Indicator indicates whether the accessed cell has multiple URAs.

| IE/Group Name | Presence | Range | IE Type and Reference | Semantics Description |
|-------------------------|----------|-------|--|-----------------------|
| Multiple URAs Indicator | | | ENUMERAT ED(Multiple URA s exist, Single URA Exists) | |

9.2.1.41a NACC Related Data

The NACC related data IE provides NACC related information for the indicated GSM cell.

| IE/Group Name | Presence | Range | IE Type and Reference | Semantics Description |
|-------------------------------|----------|-------|-----------------------|---|
| CHOICE GERAN System Info Type | M | | | |
| >SI | | | | |
| >>SI | М | | 9.2.1.30Fc | GERAN system information SI3, SI13, SI1 [47] |
| >PSI | | | | |
| >>PSI | M | | 9.2.1.30Fc | GERAN system information PSI1, PSI2, PSI4 [47] |

9.2.1.41A Neighbouring UMTS Cell Information

The *Neighbouring UMTS Cell Information* IE provides information for UMTS Cells that are neighbouring cells to a cell in the DRNC. The neighbouring cell information is provided for each RNC (including the DRNC) that has cells that are neighbouring cells to the cell in the DRNC.

| IE/Group Name | Presence | Range | IE Type and Reference | Semantics Description | Criticality | Assigned Criticality |
|---|----------|--|-----------------------------|--|-------------|-------------------------|
| Neighbouring UMTS Cell Information | | 1 <maxnoof neighbourin gRNCs></maxnoof | | | EACH | ignore |
| >RNC-ID | M | | 9.2.1.50 | If the Extended RNC-ID IE is included in the Neighbourin g UMTS Cell Information IE, the RNC-ID IE shall be ignored. | | |
| >CN PS Domain Identifier | 0 | | 9.2.1.12 | | _ | |
| >CN CS Domain Identifier | 0 | | 9.2.1.11 | | - | |
| >Neighbouring FDD Cell Information | 0 | | 9.2.1.41B | | _ | |
| >Neighbouring TDD Cell Information | 0 | | 9.2.1.41D | | _ | |
| >Neighbouring TDD Cell Information LCR | 0 | | 9.2.1.72 | | YES | ignore |
| >Extended RNC-ID | 0 | | 9.2.1.50a | The Extended RNC-ID IE shall be used if the RNC identity has a value larger than 4095. | YES | reject |

| Range bound | Explanation | | |
|-------------------------|--------------------------------------|--|--|
| maxnoofneighbouringRNCs | Maximum number of neighbouring RNCs. | | |

9.2.1.41B Neighbouring FDD Cell Information

The *Neighbouring FDD Cell Information* IE provides information for FDD cells that are neighbouring cells to a cell in the DRNC.

| IE/Group Name | Presence | Range | IE Type and Reference | Semantics Description | Criticality | Assigned Criticality |
|---|----------------------------------|--|---|-------------------------------------|-------------|----------------------|
| Neighbouring FDD Cell Information | | 1 <max noofFDD neighbou rs></max | | | - | |
| >C-ID | M | | 9.2.1.6 | | _ | |
| >UL UARFCN | M | | UARFCN 9.2.1.66 | Corresponds to Nu in ref. [6] | _ | |
| >DL UARFCN | M | | UARFCN 9.2.1.66 | Corresponds to Nd in ref. [6] | _ | |
| >Frame Offset | 0 | | 9.2.1.30 | | _ | |
| >Primary Scrambling Code | M | | 9.2.1.45 | | _ | |
| >Primary CPICH Power | 0 | | 9.2.1.44 | | _ | |
| >Cell Individual Offset | 0 | | 9.2.1.7 | | _ | |
| >Tx Diversity Indicator | М | | 9.2.2.50 | | | |
| >STTD Support Indicator | 0 | | 9.2.2.45 | | _ | |
| >Closed Loop Mode1 Support Indicator | 0 | | 9.2.2.2 | | _ | |
| >Not Used | 0 | | NULL | | _ | |
| >Restriction State Indicator | 0 | | 9.2.1.48C | | YES | ignore |
| >DPC Mode Change Support Indicator | 0 | | 9.2.2.56 | | YES | ignore |
| >Coverage Indicator | 0 | | 9.2.1.12G | | YES | ignore |
| >Antenna Co-location Indicator | 0 | | 9.2.1.2C | | YES | ignore |
| >HCS Prio | 0 | | 9.2.1.30N | | YES | ignore |
| >Cell Capability Container FDD | 0 | | 9.2.2.D | | YES | ignore |
| >SNA Information | 0 | | 9.2.1.52Ca | | YES | ignore |
| >Frequency Band Indicator | 0 | | 9.2.2.59 | | YES | ignore |
| >Max UE DTX Cycle | C-CPC- DTX- DRXCapab le | | 9.2.2.87 | | YES | ignore |
| >Multiple PLMN List | 0 | | 9.2.1.117 | | YES | ignore |
| >Secondary Serving Cell List | C-MC- Capable | | 9.2.2.101 | | YES | ignore |
| >Dual Band Secondary Serving Cell List | C-DB- Capable | | Secondary Serving Cell List 9.2.2.101 | | YES | ignore |
| >Cell Capability Container Extension FDD | 0 | | 9.2.2.123 | | YES | ignore |
| >Cell List Validity Indicator | 0 | | ENUMERAT ED (Ignore Secondary Serving Cell List, Ignore Dual Band Secondary Serving Cell List, Ignore Both) | | YES | ignore |

| Range bound | Explanation |
|----------------------|---|
| maxnoofFDDneighbours | Maximum number of neighbouring FDD cell for one cell. |

| Condition | Explanation |
|--------------------|---|
| CPC-DTX-DRXCapable | The IE shall be present if the the fifteenth bit Continuous Packet |
| | Connectivity DTX-DRX Support Indicator in the Cell Capability Container |
| | FDD IE is set to the value "1". |
| MC-Capable | The IE shall be present if the the Multi Cell Support Indicator in the Cell |
| | Capability Container FDD IE is set to the value "1". |
| DB-Capable | The IE shall be present if the the Dual Band Support Indicator in the Cell |
| | Capability Container FDD IE is set to the value "1". |

9.2.1.41C Neighbouring GSM Cell Information

The *Neighbouring GSM Cell Information* IE provides information for all GSM Cells that are a neighbouring cell to a cell in the DRNC.

| IE/Group Name | Presence | Range | IE Type and Reference | Semantics Description | Criticality | Assigned Criticality |
|--------------------------------------|----------|--|--|---|-------------|-------------------------|
| Neighbouring GSM Cell Information | | 1 <max noofGS Mneighb ours></max | | | GLOBAL | ignore |
| >CGI | | 1 | | Cell Global Identity as defined in ref. [1]. | _ | |
| >>LAI >>>PLMN Identity | M | 1 | OCTET STRING (3) | - digits 0 to 9, two digits per octet, - each digit encoded 0000 to 1001, - 1111 used as filler - bit 4 to 1 of octet n encoding digit 2n-1 - bit 8 to 5 of octet n encoding digit 2n -The PLMN Identity consists of 3 digits from MCC followed by either -a filler plus 2 digits from MNC (in case of 2 digit MNC) or -3 digits from MNC (in case of a 3 digit MNC). | - | |
| >>>LAC | М | | OCTET STRING (2) | 0000 and FFFE not allowed | _ | |
| >>Cl | М | | OCTET STRING (2) | | _ | |
| >Cell Individual Offset | 0 | | 9.2.1.7 | The Cell Individual Offset to be used for Ues using DCHs. If the Extended GSM Cell Individual Offset IE is present, the Cell Individual Offset IE shall be set to a) -10dB if the Extended GSM Cell Individual Offset IE is < -10dB and b) 10dB if the Extended GSM Cell Individual Offset IE is > 10dB. | _ | |
| >BSIC | | 1 | | Base Station Identity Code as defined in ref. [1]. | - | |
| >>NCC | М | | BIT STRING(3) | Network Colour Code. | _ | |
| >>BCC | М | | BIT STRING(3) | Base Station Colour Code. | _ | |
| >Band Indicator | М | | ENUMERAT ED(DCS 1800 band, PCS 1900 band,) | Indicates whether or not the BCCH ARFCN belongs to the 1800 band or 1900 band of GSM frequencies. | - | |
| >BCCH ARFCN | М | | INTEGER(01023) | BCCH Frequency as defined in ref. [29]. | _ | |
| >Coverage Indicator | 0 | | 9.2.1.12G | | YES | ignore |
| >Antenna Co-location Indicator | 0 | | 9.2.1.2C | | YES | ignore |
| >HCS Prio | 0 | | 9.2.1.30N | | YES | ignore |

| > SNA Information | 0 | 9.2.1.52Ca | | YES | ignore | ĺ |
|---|---|------------|---|-----|--------|---|
| >GERAN Cell Capability | 0 | 9.2.1.30Fa | | YES | ignore | ĺ |
| >GERAN Classmark | 0 | 9.2.1.30Fb | | YES | ignore | ĺ |
| >Extended GSM Cell Individual Offset | 0 | 9.2.1.26Bb | The Extended GSM Cell Individual Offset to be used for Ues using DCHs, for values that exceed the range of the Cell Individual Offset IE. | YES | ignore | |

| Range bound | Explanation | | |
|----------------------|--|--|--|
| maxnoofGSMneighbours | Maximum number of neighbouring GSM cells for one cell. | | |

9.2.1.41D Neighbouring TDD Cell Information

The *Neighbouring TDD Cell Information* IE provides information for 3.84Mcps TDD or 7.68Mcps TDD cells that are neighbouring cells to a cell in the DRNC.

| IE/Group Name | Presence | Range | IE Type and Reference | Semantics Description | Criticality | Assigned Criticality |
|--|----------|--|-----------------------------|-------------------------------------|-------------|----------------------|
| Neighbouring TDD Cell Information | | 1 <maxnoo fTDDneighb ours></maxnoo | | | _ | |
| >C-ID | M | | 9.2.1.6 | | _ | |
| >UARFCN | M | | 9.2.1.66 | Corresponds to Nt in ref. [7] | _ | |
| >Frame Offset | 0 | | 9.2.1.30 | | _ | |
| >Cell Parameter ID | М | | 9.2.1.8 | | _ | |
| >Sync Case | М | | 9.2.1.54 | | _ | |
| >Time Slot For SCH | C-Case1 | | Time Slot 9.2.1.56 | | _ | |
| >SCH Time Slot | C-Case2 | | 9.2.1.51 | | _ | |
| >SCTD Indicator | М | | 9.2.1.78 | | _ | |
| >Cell Individual Offset | 0 | | 9.2.1.7 | | _ | |
| >DPCH Constant Value | 0 | | 9.2.1.23 | | _ | |
| >PCCPCH Power | 0 | | 9.2.1.43 | | _ | |
| >Restriction State Indicator | 0 | | 9.2.1.48C | | YES | ignore |
| >Coverage Indicator | 0 | | 9.2.1.12G | | YES | ignore |
| >Antenna Co-location Indicator | 0 | | 9.2.1.2C | | YES | ignore |
| >HCS Prio | 0 | | 9.2.1.30N | | YES | ignore |
| >Cell Capability Container TDD | 0 | | 9.2.3.1a | | YES | ignore |
| >Cell Capability Container 7.68Mcps TDD | 0 | | 9.2.3.31 | | YES | ignore |
| > SNA Information | 0 | | 9.2.1.52Ca | | YES | ignore |
| >Multiple PLMN List | 0 | | 9.2.1.117 | | YES | ignore |

| Condition | Explanation | | | |
|-----------|--|--|--|--|
| Case1 | The IE shall be present if the Sync Case IE is set to "Case1". | | | |
| Case2 | The IE shall be present if the Sync Case IE is set to "Case2". | | | |

| Range bound | Explanation | | |
|----------------------|--|--|--|
| maxnoofTDDneighbours | Maximum number of neighbouring 3.84Mcps TDD or 7.68Mcps TDD cell for one cell. | | |

9.2.1.41Dd Neighbouring TDD Cell Measurement Information LCR

This IE provides information on the 1.28Mcps TDD neighbouring cells used for the purpose of Measurements. Since the measurement can be performed on every time slot and midamble shift, the *Time slot LCR* IE and *Midamble shift LCR* IE shall be included if available.

| IE/Group Name | Presence | Range | IE Type and | Semantics Description |
|-----------------------|----------|-------|-------------|------------------------|
| | | | Reference | |
| UTRAN Cell Identifier | M | | 9.2.1.71 | |
| UARFCN | M | | 9.2.1.66 | Corresponds to Nt [15] |
| Cell Parameter ID | M | | 9.2.1.8 | |
| Time Slot LCR | 0 | | 9.2.3.12a | |
| Midamble shift LCR | 0 | | 9.2.3.4C | |

9.2.1.41De Neighbouring E-UTRA Cell Information

The *Neighbouring E-UTRA Cell Information* IE provides information for all E-UTRA Cells that are a neighbouring cell to a cell in the DRNC.

| IE/Group Name | Presence | Range | IE Type and | Semantics | Criticality | Assigned |
|--------------------------------------|----------|--|----------------------|---|-------------|-------------|
| - | | | Reference | Description | _ | Criticality |
| Neighbouring E-UTRA Cell Information | | 1 <max noofEUT RAneigh bours></max | | | - | |
| >ECGI | | 1 | | EUTRAN Cell Global Identity as defined in ref. [61]. | - | |
| >>PLMN Identity | M | | OCTET STRING (3) | - digits 0 to 9, two digits per octet, - each digit encoded 0000 to 1001, - 1111 used as filler - bit 4 to 1 of octet n encoding digit 2n-1 - bit 8 to 5 of octet n encoding digit 2n -The PLMN Identity consists of 3 digits from MCC followed by either -a filler plus 2 digits from MNC (in case of 2 digit MNC) or -3 digits from MNC (in case of a 3 digit MNC). | _ | |
| >>E-UTRAN Cell Identifier | М | | BIT STRING (28) | The leftmost bits of the E-UTRAN Cell Identifier IE value correspond to the value of the eNB ID. | - | |
| >CHOICE EARFCN Information | М | | | | _ | |
| >>FDD | | | | | | |
| >>>EARFCN-FDD | | 1 | | | | |
| >>>UL EARFCN | М | | 9.2.1.41Df EARFCN | Corresponds to NuL in [62] | _ | |
| >>>DL EARFCN | M | | 9.2.1.41Df EARFCN | Corresponds to NdL in [62] | _ | |
| >>TDD | | | | | | |
| >>> EARFCN | М | | 9.2.1.41Df EARFCN | Corresponds to NdL in [62] | - | |

| Range bound | Explanation | | | |
|----------------------|--|--|--|--|
| maxnoofLTEneighbours | Maximum number of neighbouring LTE cells for one cell. | | | |

9.2.1.41Df EARFCN

The EARFCN (E-UTRA Absolute Radio Frequency Channel Number) defines the carrier.

| IE/Group Name | Presence | Range | IE Type and Reference | Semantics Description |
|---------------|----------|-------|-----------------------|-----------------------|
| EARFCN | | | INTEGER | Defined in [62]. |
| | | | (0maxEAR | |
| | | | FCN) | |

9.2.1.41E Paging Cause

Cause for a CN originated page.

| IE/Group Name | Presence | Range | IE Type and Reference | Semantics Description |
|---------------|----------|-------|--|-----------------------|
| Paging Cause | | | ENUMERAT ED(Terminating Conversatio nal Call, Terminating Streaming Call, Terminating Interactive Call, Terminating Background Call, Terminating Low Priority Signalling, , Terminating High Priority Signalling, Terminating - cause unknown | See in [16] |

9.2.1.41F Paging Record Type

| IE/Group Name | Presence | Range | IE Type and | Semantics Description |
|--------------------|----------|-------|-------------|-----------------------|
| | | | Reference | |
| Paging Record Type | | | ENUMERAT | See ref. [16] |
| | | | ED(IMSI | |
| | | | (GSM-MAP), | |
| | | | TMSI (GSM- | |
| | | | MAP), P- | |
| | | | TMSI (GSM- | |
| | | | MAP), IMSI | |
| | | | (DS-41), | |
| | | | TMSI (DS- | |
| | | | 41),) | |

9.2.1.41Fa Partial Reporting Indicator

This IE indicates if DRNS may report partially successful measurements.

| IE/Group Name | Presence | Range | IE type and reference | Semantics description |
|-----------------------------|----------|-------|---|-----------------------|
| Partial Reporting Indicator | | | ENUMERAT ED(partial reporting allowed) | |

9.2.1.41G Neighbouring FDD Cell Measurement Information

This IE provides information on the FDD neighbouring cells used for the purpose of Measurements.

| IE/Group Name | Presence | Range | IE Type and Reference | Semantics Description |
|-------------------------|----------|-------|-----------------------------|-----------------------|
| UTRAN Cell Identifier | M | | 9.2.1.71 | |
| UARFCN | M | | 9.2.1.66 | Corresponds to Nd [6] |
| Primary Scrambling Code | M | | 9.2.1.45 | |

9.2.1.41H Neighbouring TDD Cell Measurement Information

This IE provides information on the 3.84Mcps TDD neighbouring cells used for the purpose of Measurements. Since the measurement can be performed on every time slot and midamble shift, the *Time slot* IE and *Midamble shift and burst type* IE shall be included if available.

| IE/Group Name | Presence | Range | IE Type and Reference | Semantics Description |
|-------------------------------|----------|-------|-----------------------|------------------------|
| UTRAN Cell Identifier | M | | 9.2.1.71 | |
| UARFCN | М | | 9.2.1.66 | Corresponds to Nt [15] |
| Cell Parameter ID | M | | 9.2.1.8 | |
| Time slot | 0 | _ | 9.2.1.56 | |
| Midamble Shift And Burst Type | 0 | | 9.2.3.4 | |

9.2.1.41I NRT Load Information Value

The NRT Load Information IE indicates the load situation on the cell for the Non Real-Time traffic. Non Real Time traffic corresponds to the Interactive and Background traffic classes.

| IE/Group Name | Presence | Range | IE Type and Reference | Semantics Description |
|--|----------|-------|-----------------------|---|
| Uplink NRT Load Information Value | М | | INTEGER(03) | Mapping of the status: 0: low: The Uplink NRT load is low. 1: medium: The Uplink NRT load is medium. 2: high: Uplink NRT load is high. Probability to admit a new user is low. 3: overloaded: Uplink NRT overload. The probability to admit a new user is low, packets are discarded and the source is recommended to reduce the data flow. |
| Downlink NRT Load Information Value | М | | INTEGER(03) | Mapping of the status: 0: low: The Downlink NRT load is low. 1: medium: The Downlink NRT load is medium. 2: high: Downlink NRT load is high. Probability to admit a new user is low. 3: overloaded: Downlink NRT overload. The probability to admit a new user is low, packets are discarded and the source is recommended to reduce the data flow. |

9.2.1.42 Payload CRC Present Indicator

This parameter indicates whether FP payload 16 bit CRC is used or not.

| IE/Group Name | Presence | Range | IE Type and Reference | Semantics Description |
|----------------------|----------|-------|-----------------------|-----------------------|
| Payload CRC Presence | | | ENUMERAT | |
| Indicator | | | ED(CRC | |
| | | | Included, | |
| | | | CRC not | |
| | | | included) | |

9.2.1.43 PCCPCH Power

Primary CCPCH power is the power that shall be used for reference power value in a TDD cell. The reference point is the antenna connector. If Transmit Diversity is applied to the Primary CCPCH, the PCCPCH Power is the linear sum of the power that is used for transmitting the PCCPCH on all branches.

| IE/Group Name | Presence | Range | IE Type and Reference | Semantics Description |
|---------------|----------|-------|-----------------------|--|
| PCCPCH Power | | | NTEGER (- 150400,) | Unit dBm Range −15.0 to 40.0 dBm, Step size 0.1 dB15.0 shall indicate P≤ -15dBm +40.0 shall indicate P≥ 40dBm. |

9.2.1.44 Primary CPICH Power

Primary CPICH power is the power that is used for transmitting the Primary CPICH in a cell. The reference point is the antenna connector. If Transmit Diversity is applied to the Primary CPICH, the Primary CPICH Power is the linear sum of the power that is used for transmitting the Primary CPICH on all branches.

| IE/Group Name | Presence | Range | IE Type and Reference | Semantics Description |
|---------------------|----------|-------|-----------------------|--|
| Primary CPICH Power | | | INTEGER (- 100500) | Value = Primary CPICH Power/10 Unit dBm Range –10.0+50.0 Step 0.1 dB |

9.2.1.45 Primary Scrambling Code

The Primary scrambling code to be used in the cell.

| IE/Group Name | Presence | Range | IE Type and Reference | Semantics Description |
|-------------------------|----------|-------|-----------------------|-----------------------|
| Primary Scrambling Code | | | INTEGER(0 511) | |

9.2.1.45A Priority Queue ID

The *Priority Queue ID* IE provides the identity of the Priority Queue. The Priority Queue ID is unique across all MAC-d flows that are currently allocated for one UE Context or across all Common MAC flows within a cell.

| IE/Group Name | Presence | Range | IE Type and Reference | Semantics Description |
|-------------------|----------|-------|-----------------------|-----------------------|
| Priority Queue ID | | | INTEGER | |
| | | | (07) | |

9.2.1.45B Process Memory Size

The *Process Memory Size* IE is the size of an HARQ process in the DRNS expressed in bits. It provides the maximum number of soft channel bits in the virtual IR buffer [9] or [46].

| IE/Group Name | Presence | Range | IE Type and Reference | Semantics Description |
|---------------------|----------|-------|-------------------------|-----------------------|
| Process Memory Size | | | ENUMERATED (| |
| - | | | 800, 1600, 2400, 3200, | |
| | | | 4000, 4800, 5600, 6400, | |
| | | | 7200, 8000, 8800, 9600, | |
| | | | 10400, 11200, 12000, | |
| | | | 12800, 13600, 14400, | |
| | | | 15200, 16000, 17600, | |
| | | | 19200, 20800, 22400, | |
| | | | 24000, 25600, 27200, | |
| | | | 28800, 30400, 32000, | |
| | | | 36000, 40000, 44000, | |
| | | | 48000, 52000, 56000, | |
| | | | 60000, 64000, 68000, | |
| | | | 72000, 76000, 80000, | |
| | | | 88000, 96000, 104000, | |
| | | | 112000, 120000, 128000, | |
| | | | 136000, 144000, 152000, | |
| | | | 160000, 176000, 192000, | |
| | | | 208000, 224000, 240000, | |
| | | | 256000, 272000, 288000, | |
| | | | 304000,) | |

9.2.1.46 Puncture Limit

The maximum amount of puncturing for a transport channel in rate matching.

| IE/Group Name | Presence | Range | IE Type and Reference | Semantics Description |
|----------------|----------|-------|-----------------------|--|
| Puncture Limit | | | INTEGER (015) | 0: 40% 1: 44 % |
| | | | (010) | 14: 96% 15: 100% (no puncturing) [FDD – Value 0 is not applicable for E-DPCH.] |

9.2.1.46A QE-Selector

The QE-Selector indicates from which source the value for the quality estimate (QE) shall be taken.

| IE/Group Name | Presence | Range | IE Type and Reference | Semantics Description |
|---------------|----------|-------|-----------------------|-----------------------|
| QE-Selector | | | ENUMERAT | |
| | | | ED(selected, | |
| | | | non- | |
| | | | selected) | |

9.2.1.47 RANAP Relocation Information

This parameter is transparent to the RNSAP. The parameter contains information for the Relocation procedure as defined in [2].

| IE/Group Name | Presence | Range | IE Type and Reference | Semantics Description |
|------------------|----------|-------|-----------------------|--------------------------------|
| RANAP Relocation | | | BIT STRING | The content is defined in ref. |
| Information | | | | [2]. |

9.2.1.48 Report Characteristics

The Report Characteristics, defines how the reporting shall be performed.

| IE/Group Name | Presence | Range | IE Type and Reference | Semantics Description | Criticality | Assigned Criticality |
|---|----------|-------|--|--|-------------|-------------------------|
| CHOICE Report Characteristics | М | | | | _ | |
| >On Demand | | | NULL | | _ | |
| >Periodic | | | | | | |
| >>Report Periodicity >Event A | M | | 9.2.1.48a | The periodicity with which the DRNS shall send measuremen t reports. | - | |
| >>Measurement Threshold | М | | 9.2.1.39 | The threshold for which the DRNS shall trigger a measuremen t report. | I | |
| >>Measurement Hysteresis Time | 0 | | 9.2.1.36A | | - | |
| >Event B >>Measurement Threshold | M | | 9.2.1.39 | The threshold for which the DRNS shall trigger a measuremen t report. | - | |
| >>Measurement Hysteresis Time >Event C | 0 | | 9.2.1.36A | | - | |
| >>Measurement Increase/Decrease Threshold | M | | 9.2.1.38 | | - | |
| >>Measurement Change Time | М | | 9.2.1.35B | The time within which the measuremen t entity shall rise, in order to trigger a measuremen t report. | 1 | |
| >Event D | | | | тторота. | | |
| >>Measurement Increase/Decrease Threshold | M | | 9.2.1.38 | | - | |
| >>Measurement Change Time | M | | 9.2.1.35B | The time within which the measuremen t entity shall fall, in order to trigger a measuremen t report. | .1 | |
| >Event E | | | | | | |
| >>Measurement Threshold 1 | M | | Measureme nt Threshold 9.2.1.39 | | - | |
| >>Measurement Threshold 2 | 0 | | Measureme nt Threshold | | - | |

| IE/Group Name | Presence | Range | IE Type and Reference | Semantics Description | Criticality | Assigned Criticality |
|---------------------------------------|----------|-------|--|--|-------------|-------------------------|
| | | | 9.2.1.39 | | | |
| >>Measurement Hysteresis Time | 0 | | 9.2.1.36A | The hysteresis time in ms | 1 | |
| >>Report Periodicity | 0 | | 9.2.1.48a | The periodicity with which the DRNS shall send measuremen t reports. | - | |
| >Event F | | | | | | |
| >>Measurement Threshold 1 | М | | Measureme nt Threshold 9.2.1.39 | | - | |
| >>Measurement Threshold 2 | 0 | | Measureme nt Threshold 9.2.1.39 | | _ | |
| >>Measurement Hysteresis Time | 0 | | 9.2.1.36A | The hysteresis time in ms | _ | |
| >>Report Periodicity | 0 | | 9.2.1.48a | The periodicity with which the DRNS shall send measuremen t reports. | - | |
| >Additional Report Characteristics | | | | | | |
| >>On Modification | | | | | | |
| >>> On Modification | | 1 | | | YES | reject |
| >>>>Measure ment Threshold | M | | 9.2.1.39 | | | |

9.2.1.48a Report Periodicity

The Report Periodicity defines the frequency at which the Node B shall send measurement reports.

| IE/Group Name | Presence | Range | IE Type and Reference | Semantics Description |
|----------------------------|----------|-------|--------------------------|--|
| CHOICE Report Periodicity | М | | | |
| Scale | | | | |
| >millisecond | | | | |
| >>Report Periodicity Value | M | | INTEGER (16000,) | Unit: ms Range: 1060000 ms Step: 10 ms |
| >minute | | | | |
| >>Report Periodicity Value | М | | INTEGER (160,) | Unit: min Range: 160 min Step: 1 min |

9.2.1.48A Requested Data Value

The Requested Data Value contains the relevant data concerned the ongoing information exchange. *Requested Data Value* IE shall include at least one of the following IE.

| IE/Group Name | Presence | Range | IE Type and Reference | Semantics Description | Criticality | Assigned Criticality |
|--|----------------|---|-----------------------------|--------------------------|-------------|-------------------------|
| UTRAN Access Point Position with Altitude | 0 | | 9.2.1.75 | | - | |
| IPDL Parameters | 0 | | 9.2.1.31F | | _ | |
| DGPS Corrections | 0 | | 9.2.1.19B | | _ | |
| GPS Navigation Model and | 0 | | 9.2.1.301 | | | |
| Time Recovery | | | 3.2.1.301 | | | |
| GPS Ionospheric Model | 0 | | 9.2.1.30H | | _ | |
| GPS UTC Model | 0 | | 9.2.1.30L | | _ | |
| GPS Almanac | 0 | | 9.2.1.30G | | _ | |
| GPS Real-Time Integrity | 0 | | 9.2.1.30J | | _ | |
| GPS RX Pos | 0 | | 9.2.1.30K | | _ | |
| SFN-SFN Measurement | Ō | | 9.2.1.74 | | _ | |
| Reference Point Position | | | 0.2 | | | |
| Cell Capacity Class Value | 0 | | 9.2.1.5C | | YES | ignore |
| NACC Related Data | 0 | | 9.2.1.41a | | YES | ignore |
| MBMS Bearer Service Full Address | 0 | | 9.2.1.84 | | YES | ignore |
| Inter-frequency Cell Information | 0 | | 9.2.1.31G | | YES | ignore |
| GANSS Common Data | | 01 | | | YES | ignore |
| >GANSS Ionospheric | 0 | 01 | 9.2.1.105 | | - | ignore |
| Model | | | 0.04.400 | | | |
| >GANSS RX Pos | 0 | | 9.2.1.109 | | - | |
| >GANSS Additional Ionospheric Model | 0 | | 9.2.1.105a | | YES | Ignore |
| >GANSS Earth Orientation Parameters | 0 | | 9.2.1.122a | | YES | Ignore |
| GANSS Generic Data | | 0 <maxno ofGANSS ></maxno | | | GLOBAL | ignore |
| >GANSS ID | 0 | | 9.2.1.119 | | _ | |
| >DGANSS Corrections | 0 | | 9.2.1.102 | | _ | |
| >GANSS Navigation Model And Time Recovery | 0 | | 9.2.1.120 | | - | |
| >GANSS Time Model | 0 | | 9.2.1.110 | | _ | |
| >GANSS UTC Model | 0 | | 9.2.1.111 | | _ | |
| >GANSS Almanac | 0 | | 9.2.1.103 | | _ | |
| >GANSS Real Time | 0 | | 9.2.1.108 | | _ | |
| Integrity | | | 0.2 | | | |
| >GANSS Data Bit Assistance | 0 | | 9.2.1.118 | | _ | |
| >GANSS Additional Time | 0 | | 9.2.1.110a | | YES | Ignore |
| Models >GANSS Additional Navigation Models And | 0 | | 9.2.1.120a | | YES | Ignore |
| Time Recovery | | | 0.04.444- | | VEC | lena a |
| >GANSS Additional UTC Models | 0 | | 9.2.1.111a | | YES | Ignore |
| >GANSS Auxiliary Information | 0 | | 9.2.1.122c | | YES | Ignore |
| >SBAS ID | C-GANSS- ID | | 9.2.1.122b | | YES | Ignore |
| Counting Information | 0 | | 9.2.2.94 | FDD only | YES | ignore |
| Transmission Mode Information | 0 | | 9.2.2.95 | FDD only | YES | ignore |
| MBMS Neighbouring Cell Information | 0 | | 9.2.2.96 | FDD only | YES | ignore |
| RLC Sequene Number | 0 | | 9.2.2.97 | FDD only | YES | ignore |

| Condition | Explanation | | | |
|-----------|---|--|--|--|
| GANSS-ID | This IE shall be present if the GANSS ID IE indicates "SBAS". | | | |

| Range Bound | Explanation | | | |
|--------------|---------------------------------|--|--|--|
| maxnoofGANSS | Maximum number of GANSS Systems | | | |

9.2.1.48B Requested Data Value Information

The *Requested Data Value Information* IE provides information on whether or not the Requested Data Value is available in the message and also the Requested Data Value itself if available. In case of "Periodic" and "On Modification" reporting, "Information Not Available" shall be used when at least one part of the requested information was not available at the moment of initiating the Information Reporting procedure.

| IE/Group Name | Presence | Range | IE Type and Reference | Semantics Description | Criticality | Assigned Criticality |
|---|----------|-------|-----------------------------|--------------------------|-------------|-------------------------|
| CHOICE Information Availability Indicator | M | | | | - | |
| >Information Available | | | | | _ | |
| >>Requested Data Value | М | | 9.2.1.48A | | ı | |
| >Information not Available | | | NULL | | _ | |

9.2.1.48C Restriction State Indicator

The Restriction state indicator is the identifier indicates whether the cell is "Cell Reserved for Operator Use" or not. It is provided by DRNS and reported to SRNC.

| IE/Group Name | Presence | Range | IE Type and Reference | Semantics Description |
|-----------------------------|----------|-------|---|-----------------------|
| Restriction state indicator | | | ENUMERAT ED(Cell Not Reserved for Operator Use, Cell Reserved for Operator Use,) | |

9.2.1.48D RLC Mode

The RLC Mode IE indicates the RLC Mode used for a Priority Queue.

| IE/Group Name | Presence | Range | IE Type and Reference | Semantics Description |
|---------------|----------|-------|---|-----------------------|
| RLC Mode | | | ENUMERAT ED (RLC-AM, RLC-UM,) | |

9.2.1.49 RL ID

The RL ID is the unique identifier for one RL associated with a UE.

| IE/Group Name | Presence | Range | IE Type and Reference | Semantics Description |
|---------------|----------|-------|-----------------------|-----------------------|
| RL ID | | | INTEGER (031) | |

9.2.1.49A RL Specific DCH Information

The *RL Specific DCH Information* IE provides RL Specific DCH Information for DCHs. In case of a set of co-ordinated DCHs requiring a new transport bearer on Iur, the *Transport Layer Address* IE and the *Binding ID* IE in the *RL Specific DCH Information* IE shall be included only for one of the DCHs in the set of co-ordinated DCHs.

| IE/Group Name | Presence | Range | IE Type and Reference | Semantics Description | Criticality | Assigned Criticality |
|--|----------|-----------------------------------|-----------------------------|---|-------------|-------------------------|
| RL Specific DCH Information | | 1 <maxno ofDCHs></maxno | | | _ | |
| >DCH ID | M | | 9.2.1.16 | | _ | |
| >Binding ID | 0 | | 9.2.1.3 | Shall be ignored if bearer establishme nt with ALCAP. | - | |
| >Transport Layer Address | 0 | | 9.2.1.62 | Shall be ignored if bearer establishme nt with ALCAP. | - | |
| >Transport Bearer Not Requested Indicator | 0 | | 9.2.2.4\$ | FDD Only | YES | Ignore |

| Range bound | Explanation |
|-------------|------------------------------------|
| maxnoofDCHs | Maximum number of DCHs for one UE. |

9.2.1.50 RNC-ID

This is the identifier of one RNC in UTRAN.

| IE/Group Name | Presence | Range | IE Type and Reference | Semantics Description |
|---------------|----------|-------|-----------------------|-----------------------|
| RNC-ID | | | INTEGER(0. | |
| | | | .4095) | |

9.2.1.50a Extended RNC-ID

This is the identifier of one RNC in UTRAN.

| IE/Group Name | Presence | Range | IE Type and Reference | Semantics Description |
|-----------------|----------|-------|-----------------------|----------------------------|
| Extended RNC-ID | | | INTEGER(4 | Note: Application of the |
| | | | 09665535) | Extended RNC-ID IE to very |
| | | | | large networks is FFS. |

9.2.1.50A SAT ID

The SAT ID indicates the identity of the satellite.

| IE/Group Name | Presence | Range | IE Type and Reference | Semantics Description |
|---------------|----------|-------|-----------------------|--|
| SAT ID | | | INTEGER(063) | Identifies the satellite and is equal to (SV ID No – 1) where SV ID No is defined in [30]. |

9.2.1.50B RT Load Value

The *RT Load Value* IE indicates in percents the ratio of the load generated by Real Time traffic, relative to the measured Load Value. Real Time traffic corresponds to the Conversational and Streaming traffic classes.

| IE/Group Name | Presence | Range | IE Type and Reference | Semantics Description |
|------------------------|----------|-------|-----------------------|-----------------------|
| Uplink RT Load Value | М | | INTEGER(0100) | |
| Downlink RT Load Value | М | | INTEGER(0100) | |

9.2.1.51 SCH Time Slot

The *SCH Time Slot* IE represents the first time slot (k) of a pair of time slots inside a Radio Frame that is assigned to the Physical Channel SCH. The *SCH Time Slot* IE is only applicable if the value of *Sync Case* IE is Case 2 since in this case the SCH is allocated in TS#k and TS#k+8.

| IE/Group Name | Presence | Range | IE Type and Reference | Semantics Description |
|---------------|----------|-------|-----------------------|-----------------------|
| SCH Time Slot | | | INTEGER(0. | |

9.2.1.51A Scheduling Priority Indicator

Indicates the relative priority of the FACH, [TDD – DSCH, USCH,] HS-DSCH [FDD – or E-DCH] data frame. Used by the DRNC when scheduling FACH, [TDD – DSCH, USCH,] HS-DSCH [FDD – or E-DCH] traffic.

| IE/Group Name | Presence | Range | IE Type and | Semantics Description |
|-------------------------------|----------|-------|-------------|--------------------------------|
| | | | Reference | |
| Scheduling Priority Indicator | | | INTEGER(0. | Relative priority of the FACH, |
| | | | .15) | [TDD – DSCH, USCH,] HS- |
| | | | | DSCH [FDD – or E-DCH] |
| | | | | data frame: |
| | | | | 0=Lowest Priority |
| | | | | |
| | | | | 15=Highest Priority |

9.2.1.52 Service Area Identifier (SAI)

This information element is used to identify an area consisting of one or more cells belonging to the same Location Area. Such an area is called a Service Area and can be used for indicating the location of a UE to the CN. For this protocol, only a Service Area that is defined to be applicable to the PS and CS domains shall be used.

| IE/Group Name | Presence | Range | IE Type and Reference | Semantics Description |
|---------------|----------|-------|-----------------------|---|
| PLMN Identity | M | | OCTET STRING (3) | - digits 0 to 9, two digits per octet, - each digit encoded 0000 to 1001, - 1111 used as filler - bit 4 to 1 of octet n encoding digit 2n-1 - bit 8 to 5 of octet n encoding digit 2n -The PLMN Identity consists of 3 digits from MCC followed by either -a filler plus 2 digits from MNC (in case of 2 digit MNC) or -3 digits from MNC (in case of a 3 digit MNC). |
| LAC | M | | OCTET STRING (2) | 0000 and FFFE not allowed |
| SAC | M | | OCTET STRING (2) | |

9.2.1.52A SFN

System Frame Number of the cell, see ref. [17].

| IE/Group Name | Presence | Range | IE Type and Reference | Semantics Description |
|---------------|----------|-------|-----------------------|-----------------------|
| SFN | | | INTEGER(04095) | |

9.2.1.52B SFN-SFN Measurement Threshold Information

The SFN-SFN Measurement Threshold Information defines the related thresholds SFN-SFN Observed Time Difference measurements which shall trigger the Event On Modification.

| IE/Group Name | Presence | Range | IE Type and Reference | Semantics Description |
|-----------------------------------|----------|-------|--------------------------|---|
| SFN-SFN Change Limit | 0 | | INTEGER(1256) | Change of SFN-SFN value compared to previously reported value, which shall trigger a new report. Unit in 1/16 chip. |
| Predicted SFN-SFN Deviation Limit | 0 | | INTEGER(1256) | Deviation the Predicted SFN- SFN from the latest measurement result, which shall trigger a new report. Unit in 1/16 chip. |

9.2.1.52C SFN-SFN Measurement Value Information

The *SFN-SFN Measurement Value Information* IE indicates the measurement result related to SFN-SFN Observed Time Difference measurements as well as other related information.

| IE/Group Name | Presence | Range | IE Type and Reference | Semantics Description |
|--|----------|---|-----------------------|---|
| Successful Neighbouring cell SFN-SFN Observed Time Difference Measurement Information | | 1 <maxnoofmeasn Cell></maxnoofmeasn | | |
| >UTRAN Cell Identifier | М | | 9.2.1.71 | |
| >SFN-SFN Value | М | | 9.2.1.77 | |
| >SFN-SFN Quality | 0 | | INTEGER(0255) | Indicates the standard deviation (std) of the SFN-SFN otd (observed time difference) measurements in 1/16 chip. SFN-SFN Quality = $\sqrt{E[(x-\mu)^2]}$ = std of reported SFN-SFN Value, where x is the reported SFN-SFN Value and μ = $E[x]$ is the expectation value of x. |
| >SFN-SFN Drift Rate | М | | INTEGER(- 100100) | Indicates the SFN-SFN drift rate in 1/256 chip per second. A positive value indicates that the Reference cell clock is running at a greater frequency than the measured neighbouring cell. |
| >SFN-SFN Drift Rate Quality | 0 | | INTEGER(0100) | Indicates the standard deviation (std) of the SFN-SFN drift rate measurements in 1/256 chip per second. SFN-SFN Drift Rate Quality = $\sqrt{E[(x-\mu)^2]}$ = std of reported SFN-SFN Drift Rate, where x is the reported SFN-SFN Drift Rate and $\mu = E[x]$ is the expectation value of x. |
| >SFN-SFN Measurement Time Stamp | М | | 9.2.1.76 | , |
| Unsuccessful Neighbouring cell SFN- SFN Observed Time Difference Measurement Information | | 0 <maxnoofmeasn Cell-1></maxnoofmeasn | | |
| >UTRAN Cell Identifier | М | | 9.2.1.71 | |

| Range bound | Explanation |
|------------------|---|
| maxnoofMeasNCell | Maximum number of neighbouring cells on which |
| | measurements can be performed. |

9.2.1.52Ca Shared Network Area (SNA) Information

This information element contains a list of Shared Network Areas, identified by the Shared Network Area Code (SNAC, see [1]) which a certain cell belongs to. For a broader description of the SNA access control see [40].

| IE/Group Name | Presence | Range | IE type and reference | Semantics description |
|---------------|----------|---|-----------------------|--|
| PLMN Identity | M | | OCTET STRING (3) | - digits 0 to 9, two digits per octet, - each digit encoded 0000 to 1001, - 1111 used as filler - bit 4 to 1 of octet n encoding digit 2n-1 - bit 8 to 5 of octet n encoding digit 2n - The PLMN Identity consists of 3 digits from MCC followed by either -a filler plus 2 digits from MNC (in case of 2 digit MNC) or -3 digits from MNC (in case of a 3 digit MNC). |
| List of SNAs | | 0 <maxnoofsnas< td=""><td></td><td></td></maxnoofsnas<> | | |
| > SNAC | М | | INTEGER (0 65535) | |

| Range bound | Explanation |
|-------------|---|
| maxnoofSNAs | Maximum number of SNAs one cell can be part of. |

9.2.1.52D SID

The SID IE provides the identity of the Size Index.

| Presence | Range | IE Type and Reference | Semantics Description |
|----------|----------|--------------------------|-----------------------|
| | | INTEGER | |
| | Presence | Presence Range | Reference |

9.2.1.53 S-RNTI

The S-RNTI identifies the UE in the SRNC.

| IE/Group Name | Presence | Range | IE Type and Reference | Semantics Description |
|---------------|----------|-------|-----------------------|-----------------------|
| S-RNTI | | | INTEGER(0. | |
| | | | .2^20 -1) | |

9.2.1.53a S-RNTI Group

The S-RNTI Group identifies a group of Ues in the SRNC.

| IE/Group Name | Presence | Range | IE Type and Reference | Semantics Description |
|-----------------------|----------|-------|-----------------------|-----------------------|
| S-RNTI | M | | 9.2.1.53 | |
| S-RNTI bit mask index | M | | Enumerated(| |
| | | | b1, | |
| | | | b2,b19,) | |

The S-RNTI group is identified by all S-RNTI values whose bits starting from the most significant bit down to, and including, the bit indicated by S-RNTI bit mask index, are equal to the corresponding bits of the S-RNTI in this IE.

The bits of the S-RNTI in this IE that are less significant than the bit position indicated by the S-RNTI bit mask index shall be ignored.

9.2.1.54 Sync Case

The SCH and PCCPCH in a TDD cell are mapped on one or two downlink slots per frame. There are two cases of Sync Case as follows:

Case 1) SCH and PCCPCH allocated in a single TS#k

Case 2) SCH allocated in two TS: TS#k and TS#k+8

PCCPCH allocated in TS#k

[1.28Mcps TDD – There is no Sync Case indication needed for 1.28Mcps TDD. If the *Sync Case* IE must be included in a message from DRNC to SRNC used for 1.28Mcps TDD, the DRNC shall indicate Sync Case 1 and the SRNC shall ignore it.]

| IE/Group Name | Presence | Range | IE Type and Reference | Semantics Description |
|---------------|----------|-------|-----------------------|-----------------------|
| Sync Case | | | INTEGER | |
| | | | (12,) | |

9.2.1.54A T1

The T1 IE is used as described in ref [41] subclause 11.6.2.3.

| IE/Group Name | Presence | Range | IE type and reference | Semantics description |
|---------------|----------|-------|---|---|
| T1 | | | ENUMERAT ED (10, 20, 30, 40, 50, 60, 70, 80, 90, 100, 120, 140, 160, 200, 300, 400,) | Unit: ms Node B may use this value to stop the re-transmission of the corresponding MAC-hs PDU. |

9.2.1.55 TFCI Presence

The TFCI Presence parameter indicates whether the TFCI shall be included. [TDD – If it is present in the timeslot, it will be mapped to the channelisation code defined by [12].]

| IE/Group Name | Presence | Range | IE Type and Reference | Semantics Description |
|---------------|----------|-------|-----------------------|-----------------------|
| TFCI Presence | | | ENUMERATE | |
| | | | D(Present, | |
| | | | not present) | |

9.2.1.56 Time Slot

The Time Slot represents the time interval assigned to a Physical Channel referred to the start of a Radio Frame.

| IE/Group Name | Presence | Range | IE Type and Reference | Semantics Description |
|---------------|----------|-------|-----------------------|-----------------------|
| Time Slot | | | INTEGER | |
| | | | (014) | |

9.2.1.56A TNL QoS

This IE indicates the TNL QoS characteristics of the transport bearer for the uplink data traffic.

When the DS field IE is used, the value of this IE is configurable by the operator.

When the Generic Traffic Category IE is used, generic traffic categories are implementation-specific (e.g. they may be determined by the sender from the application parameters). The value assigned to each of these categories and sent in the Generic Traffic Category IE is configurable by the operator, as well as the mapping of this value to DS field [44] at the DRNS side.

| IE/Group Name | Presence | Range | IE Type and Reference | Semantics Description |
|----------------------------|----------|-------|-----------------------|--|
| CHOICE TNL QoS type | M | | | |
| >DS Field | | | | |
| >>DS field | М | | BIT STRING (8) | DS field as defined in [44]. Typically used when the DRNS and its SRNC are in the same DS domain as defined in [45]. |
| >Generic Traffic | | | | |
| Category | | | | |
| >>Generic Traffic Category | M | | BIT STRING (8) | |

9.2.1.57 ToAWE

ToAWE is the window endpoint. DL data frames are expected to be received before this window endpoint. ToAWE is defined with a positive value relative Latest Time of Arrival (LtoA). A data frame arriving after ToAWE gives a Timing Adjustment Control frame response.

| IE/Group Name | Presence | Range | IE Type and Reference | Semantics Description |
|---------------|----------|-------|-----------------------|-----------------------|
| ToAWE | | | INTEGER (02559) | Unit: msec. |

9.2.1.58 ToAWS

ToAWS is the window startpoint. DL data frames are expected to be received after this window startpoint. ToAWS is defined with a positive value relative Time of Arrival Window Endpoint (ToAWE). A data frame arriving before ToAWS gives a Timing Adjustment Control frame response.

| IE/Group Name | Presence | Range | IE Type and Reference | Semantics Description |
|---------------|----------|-------|--------------------------|-----------------------|
| ToAWS | | | INTEGER (01279) | Unit: msec. |

9.2.1.58a Trace Depth

The Trace Depth IE is Trace Configuration Parameter what should be traced by the DRNC on the indicated interfaces.

| IE/Group Name | Presence | Range | IE Type and | Semantics Description |
|---------------|----------|-------|--------------|------------------------------|
| | | | Reference | |
| Trace Depth | | | ENUMERATED (| Meaning of this parameter is |
| - | | | Minimum, | described in [49] |
| | | | Medium, | |
| | | | Maximum,) | |

9.2.1.58b Trace Recording Session Reference

The *Trace Recording Session Reference* IE provides a Trace Recording Session Reference allocated by the triggering entity.

| IE/Group Name | Presence | Range | IE Type and Reference | Semantics Description |
|-----------------------------------|----------|-------|--------------------------|-----------------------|
| Trace Recording Session Reference | | | INTEGER (065535) | |

9.2.1.58c Trace Reference

The Trace Reference IE provides a Trace Reference allocated by the triggering entity.

| IE/Group Name | Presence | Range | IE Type and Reference | Semantics Description |
|-----------------|----------|-------|--------------------------|-----------------------|
| Trace Reference | | | OCTET STRING | |
| | | | (SIZE(23)) | |

9.2.1.58A Traffic Class

This IE indicates the type of application the Radio Bearer is optimised for.

| IE/Group Name | Presence | Range | IE Type and Reference | Semantics Description |
|---------------|----------|-------|--|-----------------------|
| Traffic Class | | | ENUMERATED (conversational, streaming, interactive, background,) | |

9.2.1.59 Transaction ID

The Transaction ID is used to associate all the messages belonging to the same procedure. Messages belonging to the same procedure shall use the same Transaction ID.

The Transaction ID is determined by the initiating peer of a procedure.

For procedures addressed to a specific UE Context, the Transaction ID shall uniquely identify a procedure among all ongoing parallel procedures for the same UE using the same procedure code, and initiated by the same protocol peer.

For procedures not addressed to a specific UE Context, the Transaction ID shall uniquely identify a procedure among all ongoing parallel procedures using the same procedure code, and initiated by the same protocol peer.

| IE/Group Name | Presence | Range | IE Type and Reference | Semantics Description |
|---------------------------------|----------|-------|--------------------------|--|
| CHOICE Transaction ID Length | | | | The Transaction ID shall be interpreted for its integer value, not for the type of encoding ("short" or "long"). |
| >Short | | | | |
| >>Transaction ID Value | M | | INTEGER (0127) | |
| >Long | | | | |
| >>Transaction ID Value | M | | INTEGER (032767) | |

9.2.1.59A Transmitted Carrier Power

The Transmitted Carrier Power IE contains the Transmitted Carrier Power in a cell, as defined in [11] & [14].

| IE/Group Name | Presence | Range | IE Type and Reference | Semantics Description |
|---------------------------|----------|-------|-----------------------|--|
| Transmitted Carrier Power | | | INTEGER(0100) | According to mapping in [23] and [24]. |

452

9.2.1.59B T_{UTRAN-GPS} Accuracy Class

| IE/Group Name | Presence | Range | IE Type and | Semantics Description |
|---------------------------------------|----------|-------|-------------|-------------------------------|
| | | | Reference | |
| T _{UTRAN-GPS} Accuracy Class | | | ENUMERAT | More information about |
| | | | ED(Accuracy | Measurement Accuracy Class is |
| | | | Class A, | included in [23]. |
| | | | Accuracy | |
| | | | Class B, | |
| | | | Accuracy | |
| | | | Class C,) | |

9.2.1.59C T_{UTRAN-GPS} Measurement Threshold Information

The $T_{UTRAN-GPS}$ Measurement Threshold Information defines the related thresholds for UTRAN GPS Timing of Cell Frames for UE Positioning measurements shall trigger the Event On Modification.

| IE/Group Name | Presence | Range | IE Type and Reference | Semantics Description |
|--|----------|-------|-----------------------|--|
| T _{UTRAN-GPS} Change Limit | 0 | | INTEGER(1256) | Change of T _{UTRAN-GPS} value compared to previously reported value, which shall trigger a new report. Unit in 1/16 chip. |
| Predicted T _{UTRAN-GPS} Deviation Limit | 0 | | INTEGER(1256) | Deviation of the Predicted T _{UTRAN-GPS} from the latest measurement result, which shall trigger a new report. Unit in 1/16 chip. |

9.2.1.59D T_{UTRAN-GPS} Measurement Value Information

The T_{UTRAN-GPS} *Measurement Value Information* IE indicates the measurement results related to the UTRAN GPS Timing of Cell Frames for UE Positioning measurements.

| IE/Group Name | Presence | Range | IE Type and Reference | Semantics Description |
|---|----------|-------|------------------------------|---|
| Tutran-gps | | 1 | | Indicates the UTRAN GPS Timing of Cell Frames for UE Positioning. According to mapping in [23] and [24]; significant values range from 0 to 37158911999999. |
| >MS | M | | INTEGER (016383) | Most Significant Part |
| >LS | M | | INTEGER (04294967 295) | Least Significant Part |
| Tutran-gps Quality | 0 | | INTEGER(0. .255) | Indicates the standard deviation (std) of the $T_{UTRAN\text{-}GPS}$ measurements in 1/16 chip. $T_{UTRAN\text{-}GPS}$ Quality = $\sqrt{E[(x-\mu)^2]}$ = std of reported $T_{UTRAN\text{-}GPS}$ Value, where x is the reported $T_{UTRAN\text{-}GPS}$ Value and μ = $E[x]$ is the expectation value of x. |
| T _{UTRAN-GPS} Drift Rate | М | | INTEGER(- 5050) | Indicates the T _{UTRAN-GPS} drift rate in 1/256 chip per second. A positive value indicates that the UTRAN clock is running at a lower frequency than GPS clock. |
| T _{UTRAN-GPS} Drift Rate Quality | 0 | | INTEGER(050) | Indicates the standard deviation (std) of the T _{UTRAN-GPS} drift rate measurements in 1/256 chip per second. T _{UTRAN-GPS} Drift Rate Quality = $\sqrt{E[(x-\mu)^2]}$ = std of reported T _{UTRAN-GPS} Drift Rate, where x is the reported T _{UTRAN-GPS} Drift Rate and μ = E[x] is the expectation value of x. |

9.2.1.60 Transport Bearer ID

The Transport Bearer ID uniquely identifies an Iur transport bearer.

| IE/Group Name | Presence | Range | IE Type and Reference | Semantics Description |
|---------------------|----------|-------|-----------------------|-----------------------|
| Transport Bearer ID | | | INTEGER(04095) | |

9.2.1.61 Transport Bearer Request Indicator

Indicates whether a new Iur transport bearer needs to be established for carrying the corresponding data stream(s), or whether an existing transport bearer will be used.

| IE/Group Name | Presence | Range | IE Type and Reference | Semantics Description |
|--------------------------|----------|-------|-----------------------|-----------------------|
| Transport Bearer Request | | | ENUMERAT | |
| Indicator | | | ED(Bearer | |
| | | | Requested, | |
| | | | Bearer not | |
| | | | Requested, | |
| | | |) | |

9.2.1.62 Transport Layer Address

In case of transport bearer establishment with ALCAP [3] [35], this IE contains the address to be used for Transport Network Control Plane signalling to establish the transport bearer according to [3] [35].

In order to allow transport bearer establishment without ALCAP, this IE contains the address of the transport bearer to be used for the user plane transport.

For details on the Transport Address used see [3].

| IE/Group Name | Presence | Range | IE Type and Reference | Semantics Description |
|-------------------------|----------|-------|-----------------------|-----------------------|
| Transport Layer Address | | | BIT | |
| | | | STRING(11 | |
| | | | 60,) | |

9.2.1.63 Transport Format Combination Set (TFCS)

The Transport Format Combination Set is defined as a set of Transport Format Combinations on a Coded Composite Transport Channel. It is the allowed Transport Format Combinations of the corresponding Transport Channels. The DL Transport Format Combination Set is applicable to DL Transport Channels.

| IE/Group Name | Presence | Range | IE Type and Reference | Semantics Description |
|--------------------------------|----------------|---|-----------------------------|---|
| CHOICE TFCS Values | М | | | |
| >Always Used | | | | This choice is always made. |
| >>TFCS | | 1 <maxnooftfcs ></maxnooftfcs | | The first instance of the parameter corresponds to TFCI zero, the second to 1 and so on. [TDD – The first entry (for TFCI 0) should be ignored by the receiver.] |
| >>>CTFC | M | | 9.2.1.14A | |
| >>>CHOICE Gain Factors | C- PhysChan | | | |
| >>>Signalled Gain Factors | | | | |
| >>>>Gain Factor β _C | М | | INTEGER(0 15) | [FDD – For UL DPCCH or control part of PRACH ref. [21].] [TDD - β for UL DPCH mapping in accordance to [13].] |
| >>>>Gain Factor β _D | М | | INTEGER(0 15) | [FDD – For UL DPDCH or data part of PRACH ref. [21].] [TDD – Should be set to 0 by the sender, and shall be ignored by the receiver.] |
| >>>>Reference TFC nr | 0 | | INTEGER(0 15) | If this TFC is a reference TFC, this IE indicates the reference number |
| >>>Computed Gain Factors | | | | |
| >>>>Reference TFC nr | M | | INTEGER(0 15) | Indicates the reference TFC to be used to calculate the gain factors for this TFC |
| >Not Used | | | NULL | This choice shall never be made by the SRNC and the DRNC shall consider the procedure as failed if it is received. |

| Condition | Explanation |
|-----------|--|
| PhysChan | The choice shall be present if the TFCS concerns a UL DPCH |
| | [FDD – or PRACH channel]. |

| Range bound | Explanation |
|-------------|--|
| maxnoofTFCs | The maximum number of Transport Format Combinations. |

9.2.1.64 Transport Format Set

The Transport Format Set is defined as the set of Transport Formats associated to a Transport Channel, e.g. DCH.

[TDD – The Transport Format Set for each transport channel within the same CCTrCH shall have the same value for the 2^{nd} Interleaving Mode IE.]

| IE/Group Name | Presence | Range | IE Type and Reference | Semantics Description |
|--|------------|-------------------------------|---|--|
| Dynamic Transport Format Information | | 1 <maxtfcount></maxtfcount> | | The first instance of the parameter corresponds to TFI zero, the second to 1 and so on. |
| >Number of Transport Blocks | М | | INTEGER (0512) | |
| >Transport Block Size | C – Blocks | | INTEGER (05000) | Unit: Bits |
| >CHOICE Mode | M | | | |
| >>TDD | | | | |
| >>>Transmission | C- | 1 <maxttlcount></maxttlcount> | | |
| Time Interval Information | TTIdynamic | | | |
| >>>Transmission Time Interval | M | | ENUMERAT ED(10, 20, 40, 80,) | Unit: msec |
| Semi-static Transport Format Information | | 1 | | |
| >Transmission Time Interval | M | | ENUMERAT ED (10, 20, 40, 80, dynamic,) | Unit: msec Value "dynamic" for TDD only. For FDD DCH, the value "80" is applicable only when DL DPCH Slot Format IE indicates a slot format with SF=512. |
| >Type of Channel Coding | М | | ENUMERAT ED (No codingTDD, Convolutiona I, Turbo,) | [FDD – The value "No codingTDD" shall be treated as logical error if received] |
| >Coding Rate | C – Coding | | ENUMERAT ED (1/2, 1/3,) | |
| >Rate Matching | M | | INTEGER | |
| Attribute | | | (1maxRM) | |
| >CRC size | М | | ENUMERAT ED (0, 8, 12, 16, 24,) | |
| >CHOICE Mode | М | | | |
| >>TDD >>>2 nd Interleaving Mode | M | | ENUMERAT ED(Frame related, Timeslot related,) | |

| Condition | Explanation |
|------------|--|
| Blocks | The IE shall be present if the Number of Transport Blocks IE is set |
| | to a value greater than 0. |
| Coding | The IE shall be present if <i>Type of Channel Coding</i> IE is set to |
| | "Convolutional" or "Turbo". |
| TTIdynamic | The IE shall be present if the <i>Transmission Time Interval</i> IE in the |
| | Semi-static Transport Format Information IE is set to "dynamic". |

| Range bound | Explanation |
|-------------|--|
| maxTFcount | The maximum number of different transport formats that can be |
| | included in the Transport format set for one transport channel. |
| maxRM | The maximum number that could be set as rate matching attribute |
| | for a transport channel. |
| maxTTlcount | The amount of different TTI that are possible for that transport |
| | format is. |

9.2.1.65 TrCH Source Statistics Descriptor

Defines the statistics of the data transmitted in the transport channel. This information may be used in reserving resources in the DRNS.

| IE/Group Name | Presence | Range | IE Type and Reference | Semantics Description |
|------------------------|----------|-------|-------------------------------------|--|
| TrCH Source Statistics | | | ENUMERAT | "Speech" = Statistics of the |
| Descriptor | | | ED(Speech, RRC, Unknown,) | data corresponds to speech. "RRC" = Statistics of the data corresponds to RRC signalling "Unknown" = The statistics of the data is unknown |

9.2.1.66 UARFCN

The UTRA Absolute Radio Frequency Channel Number defines the carrier.

| IE/Group Name | Presence | Range | IE Type and Reference | Semantics Description |
|---------------|----------|-------|-----------------------|------------------------------------|
| UARFCN | | | INTEGER(016383,) | Corresponds to: 0.0Hz 3276.6MHz |
| | | | | see ref. [6] and ref. [7]. |

9.2.1.66A UE Identity

The UE Identity IE identifies the UE by one of its Permanent NAS Identifier.

| IE/Group Name | Presence | Range | IE Type and Reference | Semantics Description |
|--------------------|----------|-------|--------------------------|-----------------------|
| CHOICE UE Identity | M | | | |
| >IMSI | | | | |
| >>IMSI | M | | 9.2.1.31 | |
| >IMEI | | | | |
| >>IMEI | M | | 9.2.1.30T | |
| >IMEISV | | | | |
| >>IMEISV | М | | 9.2.1.30U | |

9.2.1.67 UL FP Mode

This parameter defines if normal or silent mode of the Frame Protocol shall be used for the UL.

| IE/Group Name | Presence | Range | IE Type and Reference | Semantics Description |
|---------------|----------|-------|-----------------------|-----------------------|
| UL FP Mode | | | ENUMERAT | |
| | | | ED(Normal, | |
| | | | Silent,) | |

9.2.1.68 UL Interference Level

Void

9.2.1.68A Uncertainty Ellipse

This IE contains the uncertainty ellipse used to describe a possible shape of the geographical area of a cell.

| IE/Group Name | Presence | Range | IE Type and Reference | Semantics Description |
|---------------------------|----------|-------|-----------------------|---|
| Uncertainty semi-major | M | | INTEGER(0127) | The uncertainty "r" is derived from the "uncertainty code" k by r = 10x(1.1 ^k -1) |
| Uncertainty semi-minor | М | | INTEGER(0127) | The uncertainty "r" is derived from the "uncertainty code" k by $r = 10x(1.1^k-1)$ |
| Orientation of major axis | М | | INTEGER(0179) | The relation between the IE value (N) and the angle (a) in degrees it describes is 2N≤ a <2(N+1). The values 90179 shall not be used. |

9.2.1.68B Unidirectional DCH Indicator

The Unidirectional DCH Indicator IE indicates that the DCH is unidirectional.

| IE/Group Name | Presence | Range | IE Type and Reference | Semantics Description |
|------------------------------|----------|-------|--------------------------|-----------------------|
| Unidirectional DCH Indicator | | | ENUMERATED | |
| | | | (Downlink DCH only, | |
| | | | Uplink DCH only) | |

9.2.1.69 Uplink SIR

The UL SIR indicates a received UL SIR.

| IE/Group Name | Presence | Range | IE Type and Reference | Semantics Description |
|---------------|----------|-------|-----------------------|--|
| Uplink SIR | | | INTEGER (- 82173) | Value = Uplink SIR/10 Unit dB Range -8.2+17.3 Step 0.1 dB |

9.2.1.70 URA ID

| Presence | Range | IE Type and Reference | Semantics Description |
|----------|----------|--------------------------|-----------------------|
| | | INTEGER(0. | |
| | Presence | Presence Range | Reference |

9.2.1.70A UTRAN Access Point Position

The UTRAN Access Point Position indicates the exact geographical position of the base station antenna.

| IE/Group Name | Presence | Range | IE Type and Reference | Semantics Description |
|----------------------|----------|-------|--|--|
| Latitude Sign | M | | ENUMERAT ED(North, South) | |
| Degrees of Latitude | М | | INTEGER(02 ²³ -1) | The IE value (N) is derived by this formula: N≤2 ²³ X /90 < N+1 X being the latitude in degree (0° 90°) |
| Degrees of Longitude | М | | INTEGER(-2 ²³ 2 ²³ -1) | The IE value (N) is derived by this formula: N≤2 ²⁴ X /360 < N+1 X being the longitude in degree (-180°+180°) |

9.2.1.70B URA Information

The URA Information IE contains URA Information for one cell.

| IE/Group Name | Presence | Range | IE Type and Reference | Semantics Description | Criticality | Assigned Criticality |
|---|----------|---|-----------------------|--|-------------|----------------------|
| URA ID | М | | 9.2.1.70 | | _ | |
| Multiple URAs Indicator | М | | 9.2.1.41 | | _ | |
| RNCs with Cells in the Accessed URA | | 0 <maxrncin URA-1></maxrncin | | Other RNCs having at least one cell in the URA identified by the URA ID IE. | ŀ | |
| >RNC-ID | М | | 9.2.1.50 | If the Extended RNC-ID IE is included in the URA Information IE, the RNC-ID IE shall be ignored. | - | |
| >Extended RNC-ID | 0 | | 9.2.1.50a | The Extended RNC-ID IE shall be used if the RNC identity has a value larger than 4095. | YES | reject |

| Range Bound | Explanation |
|-------------|-----------------------------------|
| maxRNCinURA | Maximum number of RNC in one URA. |

9.2.1.70C User Plane Congestion Fields Inclusion

The *User Plane Congestion Fields Inclusion* IE is used by the DRNC to indicate to the SRNC to include in the HS-DSCH Data Frames the User Plane fields related to TNL Congestion Control for HSDPA (namely the Frame Sequence Number and the DRT, see [32]).

| IE/Group Name | Presence | Range | IE Type and Reference | Semantics Description |
|------------------------------|----------|-------|--------------------------|-----------------------|
| User Plane Congestion Fields | | | ENUMERATED (| |
| Inclusion | | | Shall be included) | |

9.2.1.71 UTRAN Cell Identifier (UC-ID)

The UC-ID (UTRAN Cell identifier) is the identifier of a cell in one UTRAN.

| IE/Group Name | Presence | Range | IE Type and Reference | Semantics Description |
|-----------------|----------|-------|--------------------------|--|
| RNC-ID | M | | 9.2.1.50 | If the Extended RNC-ID IE is included in the UC-ID IE, the RNC-ID IE shall be ignored. |
| C-ID | M | | 9.2.1.6 | |
| Extended RNC-ID | 0 | | 9.2.1.50a | The Extended RNC-ID IE shall be used if the RNC identity has a value larger than 4095. |

9.2.1.72 Neighbouring TDD Cell Information LCR

The *Neighbouring TDD Cell Information LCR* IE provides information for 1.28Mcps TDD cells that are neighbouring cells to a cell in the DRNC.

| IE/Group Name | Presence | Range | IE Type and | Semantics Description | Criticality | Assigned Criticality |
|--|----------|---|----------------|-------------------------------------|-------------|----------------------|
| | | | Reference | | | |
| Neighbouring TDD Cell Information LCR | | 1 <maxno ofLCRTDD neighbour s></maxno | | | _ | |
| >C-ID | M | | 9.2.1.6 | | _ | |
| >UARFCN | M | | 9.2.1.66 | Corresponds to Nt in ref. [7] | _ | |
| >Frame Offset | 0 | | 9.2.1.30 | | _ | |
| >Cell Parameter ID | M | | 9.2.1.8 | | _ | |
| >SCTD Indicator | M | | 9.2.1.78 | | _ | |
| >Cell Individual Offset | 0 | | 9.2.1.7 | | _ | |
| >DPCH Constant Value | 0 | | 9.2.1.23 | | _ | |
| >PCCPCH Power | 0 | | 9.2.1.43 | | _ | |
| >Restriction State Indicator | 0 | | 9.2.1.48C | | _ | |
| >Coverage Indicator | 0 | | 9.2.1.12G | | YES | ignore |
| >Antenna Co-location Indicator | 0 | | 9.2.1.2C | | YES | ignore |
| >HCS Prio | 0 | | 9.2.1.30N | | YES | ignore |
| >Cell Capability Container TDD LCR | 0 | | 9.2.3.1b | | YES | ignore |
| > SNA Information | 0 | | 9.2.1.52Ca | | YES | ignore |
| >Multiple PLMN List | 0 | | 9.2.1.117 | | YES | ignore |

| Range bound | Explanation | | |
|-------------------------|--|--|--|
| maxnoofLCRTDDneighbours | Maximum number of neighbouring 1.28Mcps TDD cell for one cell. | | |

9.2.1.73 Permanent NAS UE Identity

This element is used to identify the UE in UTRAN.

| IE/Group Name | Presence | Range | IE Type and Reference | Semantics Description |
|----------------------------------|----------|-------|-----------------------|-----------------------|
| Choice Permanent NAS UE Identity | | | | |
| >IMSI | | | | |
| >>IMSI | M | | 9.2.1.31 | |

9.2.1.74 SFN-SFN Measurement Reference Point Position

The SFN-SFN Measurement Reference Point Position indicates the exact geographical position of the SFN-SFN measurement reference point. The altitude shall be included when available.

| IE/Group Name | Presence | Range | IE Type and Reference | Semantics Description |
|--------------------------|----------|-------|--------------------------|-----------------------|
| Geographical Coordinates | M | | 9.2.1.30F | |
| Altitude and direction | 0 | | 9.2.1.2B | |

9.2.1.75 UTRAN Access Point Position with Altitude

The UTRAN Access Point Position with Altitude indicates the exact geographical position of the base station antenna. The altitude shall be included when available.

| IE/Group Name | Presence | Range | IE Type and Reference | Semantics Description |
|--------------------------|----------|-------|-----------------------|-----------------------|
| Geographical Coordinates | M | | 9.2.1.30F | |
| Altitude and direction | 0 | | 9.2.1.2B | |

9.2.1.76 SFN-SFN Measurement Time Stamp

| IE/Group Name | Presence | Range | IE Type and Reference | Semantics Description |
|---------------|----------|-------|-----------------------|---|
| CHOICE Mode | M | | | |
| >FDD | | | | |
| >>SFN | M | | 9.2.1.52A | Indicates the SFN of the reference cell at which the measurement has been performed. |
| >TDD | | | | |
| >>SFN | M | | 9.2.1.52A | Indicates the SFN of the reference cell at which the measurement has been performed. |
| >>Time Slot | М | | 9.2.1.56 | Indicates the Time Slot of the reference cell at which this measurement has been performed. |

9.2.1.77 SFN-SFN Value

| IE/Group Name | Presence | Range | IE Type and Reference | Semantics Description |
|---------------|----------|-------|-------------------------|-------------------------------|
| CHOICE Mode | M | | | |
| >FDD | | | | |
| >>SFN-SFN | M | | INTEGER(0. . 614399) | According to mapping in [23]. |
| >TDD | | | | 1.28Mcps or 3.84Mcps TDD |
| >>SFN-SFN | M | | INTEGER(0. . 40961) | According to mapping in [24]. |
| >TDD 7.68Mcps | | | | |
| >>SFN-SFN | М | | INTEGER(0. . 81923) | According to mapping in [24]. |

9.2.1.78 SCTD Indicator

Indicates if SCTD antenna diversity is applied or not to the PCCPCH and PICH [3.84Mcps TDD].

| IE/Group Name | Presence | Range | IE Type and Reference | Semantics Description |
|----------------|----------|-------|-------------------------------------|-----------------------|
| SCTD Indicator | | | ENUMERAT ED(active, inactive) | |

9.2.1.79 Congestion Cause

The Congestion Cause IE indicates the cause of a congestion situation:

| IE/Group Name | Presence | Range | IE Type and Reference | Semantics Description |
|------------------|----------|-------|---|--------------------------|
| Congestion Cause | | | ENUMERATED (UTRAN Dynamic Resources, UTRAN Semistatic Resources,) | |

The meaning of the different congestion cause values is described in the following table:

| Congestion cause | Meaning |
|----------------------------|--|
| UTRAN Dynamic Resources | UL and/or DL resource congestion situation mainly caused by the UL |
| | and/or DL UTRAN Dynamic Resources. This type of congestion situation is, e.g. related to the limitation of the DL transmitted carrier power of the |
| | cell(s), or the UL Interference situation in the concerned cell(s). |
| UTRAN Semistatic Resources | UL and/or DL resource congestion situation mainly related to UTRAN |
| | Semistatic Resources (e.g. channelisation codes, Node-B resources,). |

9.2.1.80 TMGI

The TMGI is the unique identifier for an MBMS bearer service, see ref.[1].

| IE/Group Name | Presence | Range | IE Type and Reference | Semantics Description |
|---------------|----------|-------|------------------------|---|
| PLMN Identity | M | | OCTET STRING (3) | - digits 0 to 9, two digits per octet, - each digit encoded 0000 to 1001, - 1111 used as filler - bit 4 to 1 of octet n encoding digit 2n-1 - bit 8 to 5 of octet n encoding digit 2n -The PLMN Identity consists of 3 digits from MCC followed by either -a filler plus 2 digits from MNC (in case of 2 digit MNC) or -3 digits from MNC (in case of a 3 digit MNC). |
| Service ID | M | | OCTET STRING (3) | |

9.2.1.81 Transmission Mode

The Transmission Mode IE indicates the transmission mode used for MBMS data transmission in one cell.

| IE/Group Name | Presence | Range | IE Type and Reference | Semantics Description |
|-------------------|----------|-------|---|--|
| Transmission Mode | | | ENUMERAT ED(PTP, PTM, Not Provided). | PTP: The MBMS data is transmitted through point to point channel. PTM: The MBMS data is transmitted through point to multipoint channel. Not Provided: The MBMS data is not transmitted in the DRNC. |

9.2.1.82 Access Point Name

The APN and IP Multicast Address uniquely identify an MBMS bearer service.

| IE/Group Name | Presence | Range | IE Type and Reference | Semantics Description |
|---------------|----------|-------|-----------------------------|-----------------------|
| APN | M | | OCTET | |
| | | | STRING | |
| | | | (1255) | |

9.2.1.83 IP Multicast Address

The APN and IP Multicast Address uniquely identify an MBMS bearer service.

| IE/Group Name | Presence | Range | IE Type and Reference | Semantics Description |
|----------------------|----------|-------|-----------------------------|-----------------------|
| IP Multicast Address | M | | OCTET STRING (416) | |

9.2.1.84 MBMS Bearer Service Full Address

This IE provides the full address of an MBMS Bearer Service otherwise identified by its TMGI.

| IE/Grou | p Name | Presence | Range | IE Type and Reference | Semantics Description |
|-----------------|--------|----------|-------|-----------------------|-----------------------|
| Access Point N | ame | M | | 9.2.1.82 | |
| IP Multicast Ad | dress | M | | 9.2.1.83 | |

9.2.1.85 Provided Information

This IE contains the relevant data concerned the direct information transfer procedure. *Provided Information* IE shall include at least one of the following IEs.

| IE/Group Name | Presence | Range | IE Type and Reference | Semantics Description | Criticality | Assigned Criticality |
|---|----------|-------|-----------------------------|----------------------------------|-------------|-------------------------|
| MBMS Channel Type Information | 0 | | 9.2.1.86 | | | |
| MBMS Preferred Frequency Layer Information | 0 | | 9.2.1.87 | | | |
| UpPCH Information LCR | 0 | | 9.2.3.55 | Applicable to 1.28Mcps TDD only. | YES | ignore |

9.2.1.86 MBMS Channel Type Information

This IE contains the channel types of a MBMS Bearer Service indicated by *TMGI* IE in one or more cells. *MBMS* Channel Type Information IE shall include at least one C-ID IE and Affected UE Information for MBMS IE in the PTM Cell List IE, the PTP Cell List IE and/or Not Provided Cell List IE.

| IE/Group Name | Presence | Range | IE Type and | Semantics Description |
|--------------------------|----------|---------------------------------|-------------|-----------------------|
| _ | | | Reference | - |
| TMGI | М | | 9.2.1.80 | |
| PTM Cell List | | 0 <maxnoofcells></maxnoofcells> | | |
| >C-ID | М | | 9.2.1.6 | |
| >Affected UE Information | | 0 <maxnoofues></maxnoofues> | | |
| for MBMS | | | | |
| >>S-RNTI | M | | 9.2.1.53 | |
| PTP Cell List | | 0 <maxnoofcells></maxnoofcells> | | |
| >C-ID | М | | 9.2.1.6 | |
| >Affected UE Information | | 0 <maxnoofues></maxnoofues> | | |
| for MBMS | | | | |
| >>S-RNTI | M | | 9.2.1.53 | |
| Not Provided Cell List | | 0 <maxnoofcells></maxnoofcells> | | |
| >C-ID | M | | 9.2.1.6 | |
| >Affected UE Information | | 0 <maxnoofues></maxnoofues> | | |
| for MBMS | | | | |
| >>S-RNTI | M | | 9.2.1.53 | · |

| Range Bound | Explanation |
|--------------|---|
| maxnoofCells | Maximum number of cells that can be indicated in the corresponding IE. |
| maxnoofUEs | Maximum number of S-RNTIs that can be indicated per cell in the respective IEs. |

9.2.1.87 MBMS Preferred Frequency Layer Information

This IE contains the preferred frequency layer of a MBMS Bearer Service indicated by *TMGI* IE in one or more cells that host at least one CELL_DCH UE whose UE Link contains the concerned MBMS Bearer Service and whose SRNC is different from the CRNC.

| IE/Group Name | Presence | Range | IE Type and Reference | Semantics Description |
|---------------------------------------|----------|--|-----------------------|--|
| TMGI | M | | 9.2.1.80 | |
| Preferred Frequency Layer Information | | | | |
| >Default Preferred | M | | UARFCN | |
| Frequency | | | 9.2.1.66 | |
| >Additional Preferred | | 0 <maxnoofaddfr< td=""><td></td><td>Preferred frequencies</td></maxnoofaddfr<> | | Preferred frequencies |
| Frequency | | eq> | | different from default preferred frequency |
| >>DL UARFCN | М | | UARFCN | professed frequency |
| | | | 9.2.1.66 | |
| >>Corresponding Cells | | 1 <maxnoofcellsp erFreq></maxnoofcellsp | | |
| >>>C-ID | М | | 9.2.1.6 | |

| Range Bound | Explanation |
|---------------------|---|
| maxnoofAddFreq | Maximum number of additional preferred frequencies different from |
| | default preferred frequency in an RNC. |
| maxnoofCellsPerFreq | Maximum number of cells whose preferred frequency is the same. |

9.2.1.88 E-DCH DDI Value

The *E-DCH DDI Value* IE is the Data Description Indicator value identifying a unique combination of E-DCH MAC-d Flow ID and MAC-d PDU Size.

| IE/Group Name | Presence | Range | IE Type and Reference | Semantics Description |
|-----------------|----------|-------|-----------------------|-----------------------|
| E-DCH DDI Value | | | INTEGER | |
| | | | (062) | |

9.2.1.89 E-DCH MAC-d Flow Multiplexing List

The E-DCH MAC-d Flow Multiplexing List indicates which E-DCH MAC-d flows are allowed to be multiplexed within a MAC-e PDU with the MAC-d flow it is associated to. If the E-DCH MAC-d Flow Multiplexing List is signalled for an E-DCH MAC-d flow it indicates that E-DCH MAC-d PDUs of this E-DCH MAC-d flow are the first E-DCH MAC-d PDU in the MAC-e PDU. If an E-DCH MAC-d Flow Multiplexing List was already received within a previous Radio Link related procedure and no E-DCH MAC-d Flow Multiplexing List is signalled for a E-DCH MAC-d flow, the DRNS shall continue to use the previously received one. If no E-DCH MAC-d Flow Multiplexing List was ever received for an E-DCH MAC-d flow no restrictions shall be assumed for the related E-DCH MAC-d flow for multiplexing E-DCH MAC-d flows.

| IE/Group Name | Presence | Range | IE Type and Reference | Semantics Description |
|---------------------------------------|----------|-------|-----------------------|---|
| E-DCH MAC-d Flow Multiplexing List | | | BIT STRING (8) | The first Bit corresponds to E-DCH MAC-d flow 0, the second bit corresponds to E-DCH MAC-d flow 1, etc. |

9.2.1.90 E-DCH MAC-d Flows To Delete

The E-DCH MAC-d Flows To Delete IE is used for the removal of E-DCH MAC-d flows.

| IE/Group Name | Presence | Range | IE Type and Reference | Semantics Description |
|--------------------------------|----------|--|-----------------------|-----------------------|
| E-DCH MAC-d Flows To Delete | | 1 <maxnoofedch MACdFlows></maxnoofedch | | |
| >E-DCH MAC-d Flow ID | М | | 9.2.1.91 | |

| I | Range Bound | Explanation |
|---|----------------------|-------------------------------------|
| | maxnoofEDCHMACdFlows | Maximum number of E-DCH MAC-d flows |

9.2.1.91 E-DCH MAC-d Flow ID

The E-DCH MAC-d Flow ID IE is the unique identifier for one MAC-d flow on E-DCH.

| IE/Group Name | Presence | Range | IE Type and | Semantics Description |
|---------------------|----------|-------|-------------|-----------------------|
| | | | Reference | |
| E-DCH MAC-d Flow ID | | | INTEGER | |
| | | | (0 | |
| | | | maxnoofEDC | |
| | | | HMACdFlow | |
| | | | s-1) | |

| Range Bound | Explanation |
|----------------------|-------------------------------------|
| maxnoofEDCHMACdFlows | Maximum number of E-DCH MAC-d flows |

9.2.1.91A E-DCH MAC-d PDU Size Format

The *E-DCH MAC-d PDU Size Format* IE provides information about the type of MAC-d PDU Size Format thet shall be used for the E-DCH in the new configuration. "Fixed MAC-d PDU Size" uses MAC-d PDU sizes defined in *MAC-d PDU Size List* IE of the *E-DCH Logical Channel Information* IE. "Flexible MAC-d PDU Size" uses a flexible MAC-d PDU size with a maximum PDU size as defined by *Maximum MAC-d PDU Size Extended* IE of *E-DCH Logical Channel Information* IE. The actual MAC-d PDU size is determined as specified in [24] and [32].

| IE/Group Name | Presence | Range | IE Type and Reference | Semantics Description |
|----------------------|----------|-------|--------------------------|-----------------------|
| E-DCH MAC-d PDU Size | | | ENUMERATED | |
| Format | | | (Fixed MAC-d PDU | |
| | | | Size, Flexible MAC-d | |
| | | | PDU Size) | |

9.2.1.92 E-DCH Logical Channel Information

The *E-DCH Logical Channel Information* IE is used for the establishment of E-DCH Logical Channels.

| IE/Group Name | Presenc e | Range | IE Type and | Semantics Description | Criticality | Assigned Criticality |
|--|--------------|--|--|---|-------------|-------------------------|
| E-DCH Logical Channel Information | | 1 <maxnoofl ogicalchanne ls></maxnoofl | Reference | | _ | |
| >Logical Channel ID | М | | 9.2.1.97 | | _ | |
| >Scheduling Priority Indicator | М | | 9.2.1.51A | | _ | |
| >Scheduling Information | М | | 9.2.1.101 | | _ | |
| >MAC-es Guaranteed Bit Rate | 0 | | 9.2.1.98 | | _ | |
| >E-DCH DDI Value | M | | 9.2.1.88 | If more than 1 MAC-d PDU size is configured for this Logical Channel, the different sizes will use subsequent DDI values starting from this DDI value. Value "0x3F" is reserved. Shall be ignored if Maximum MAC-d PDU Size Extended IE is present. | - | |
| >MAC-d PDU Size List | | 1< maxnoofMA CdPDUSize | | TE 15 prosent. | _ | |
| >>MAC-d PDU Size | M | | 9.2.1.34A | Shall be ignored if Maximum MAC-d PDU Size Extended IE is present. | - | |
| >Maximum MAC-d PDU Size Extended | 0 | | MAC PDU Size Extended 9.2.1.34D | | YES | reject |
| >MAC-es Maximum Bit Rate LCR | 0 | | 9.2.3.59 | 1.28Mcps TDD only | YES | ignore |
| >UE Aggregate Maximum Bit Rate Enforcement Indicator | 0 | | NULL | | YES | ignore |

| Range Bound | Explanation |
|------------------------|---|
| maxnooflogicalchannels | Maximum number of logical channels |
| maxnoofMACdPDUSize | Maximum number of MAC-d PDU size per Logical Channels |

9.2.1.93 E-DCH Logical Channel To Modify

The E-DCH Logical Channel To Modify IE is used for the reconfiguration of E-DCH Logical Channels.

| IE/Group Name | Presenc e | Range | IE Type and Reference | Semantics Description | Criticality | Assigned Criticality |
|--|--------------|--|--|---|-------------|-------------------------|
| E-DCH Logical Channel Information | | 1 <maxnoofl ogicalchanne ls></maxnoofl | | | 1 | |
| >Logical Channel ID | M | | 9.2.1.97 | | _ | |
| >Scheduling Priority Indicator | 0 | | 9.2.1.51A | | ı | |
| >Scheduling Information | 0 | | 9.2.1.101 | | - | |
| >MAC-es Guaranteed Bit Rate | 0 | | 9.2.1.98 | | ı | |
| >E-DCH DDI Value >MAC-d PDU Size List | 0 | 0< | 9.2.1.88 | If more than 1 MAC-d PDU size is configured for this Logical Channel, the different sizes will use subsequent DDI values starting from this DDI value. Value "0x3F" is reserved. Shall be ignored if Maximum MAC-d PDU Size Extended IE is present. | - | |
| | | maxnoofMA CdPDUSize | | | _ | |
| >>MAC-d PDU Size | M | | 9.2.1.34A | | _ | |
| >Maximum MAC-d PDU Size Extended | 0 | | MAC PDU Size Extended 9.2.1.34D | | YES | reject |
| >MAC-es Maximum Bit Rate LCR | 0 | | 9.2.3.59 | 1.28Mcps TDD only | YES | ignore |

| Range Bound | Explanation | | |
|------------------------|---|--|--|
| maxnooflogicalchannels | Maximum number of logical channels | | |
| maxnoofMACdPDUSize | Maximum number of MAC-d PDU size per Logical Channels | | |

9.2.1.94 E-RNTI

The *E-RNTI* IE is needed for the UE (or UE group) specific CRC in E-AGCH, see ref. [52].

| IE/Group Name | Presence | Range | IE Type and Reference | Semantics Description |
|---------------|----------|-------|-----------------------|-----------------------|
| E-RNTI | | | INTEGER | |
| | | | (065535) | |

9.2.1.95 E-DCH Processing Overload Level

The *E-DCH Processing Overload Level* IE defines the threshold that determines when DRNS shall indicate processing issue problems to the SRNC.

| IE/Group Name | Presence | Range | IE type and | Semantics description |
|---------------------------|----------|-------|-------------|-------------------------------|
| | | | reference | |
| E-DCH Processing Overload | | | INTEGER | Number of consecutive |
| Level | | | (010,) | TTIs. |
| | | | | The value "0" is a special |
| | | | | value, that means infinity, |
| | | | | i.e. when this value is used, |
| | | | | the DRNS shall never |
| | | | | indicate processing issue to |
| | | | | the RNC. |

9.2.1.96 E-DCH Power Offset for Scheduling Info

The E-DCH Power Offset for Scheduling Info is used to calculate the [FDD-E-DPDCH][TDD-E-PUCH] power for transmision of scheduling information without any MAC-d PDUs.

| IE/Group Name | Presence | Range | IE Type and Reference | Semantics Description |
|------------------------|----------|-------|-----------------------|-----------------------|
| E-DCH Power Offset for | | | INTEGER | Unit: dB |
| Scheduling Info | | | (06) | Step: 1 dB |

9.2.1.97 Logical channel ID

The Logical Channel ID IE is used to identify a E-DCH logical channel in Scheduling Information that is sent over Uu.

| IE/Group Name | Presence | Range | IE Type and Reference | Semantics Description |
|--------------------|----------|------------------|-----------------------|-----------------------|
| Logical Channel ID | | INTEGER (115) | | |

9.2.1.98 MAC-es Guaranteed Bit Rate

The MAC-es Guaranteed Bit Rate IE indicates the guaranteed number of bits per second to be delivered over the air interface under normal operating conditions (provided there is data to deliver) for which the Node B shall provide sufficient UL resources. If the MAC-es Guaranteed Bit Rate IE is received with the value set to 0 during RL set up or modification, no guarantee is applied.

| IE/Group Name | Presence | Range | IE type and reference | Semantics description |
|----------------------------|----------|-------|---|-----------------------|
| MAC-es Guaranteed Bit Rate | | | INTEGER (02^24-1,, 2^24256,000, 000) | Unit: bit/s |

9.2.1.99 MAC-e Reset Indicator

Indicates the MAC-e (or MAC-i) Reset is performed in UE.

| IE/Group Name | Presence | Range | IE Type and | Semantics Description |
|-----------------------|----------|-------|-------------|----------------------------|
| | | | Reference | |
| MAC-e Reset Indicator | | | ENUMERAT | Means MAC-I Reset in case |
| | | | ED (MAC-e | Maximum MAC-d PDU Size |
| | | | Reset) | Extended is configured for |
| | | | | an E-DCH Logical Channel. |

9.2.1.100 Maximum Number of Retransmissions for E-DCH

The *Maximum Number of Retransmissions for E-DCH* IE specifies the upper boundary for retransmissions for a single MAC-d flow.

| IE/Group Name | Presence | Range | IE Type and Reference | Semantics Description |
|--|----------|-------|-----------------------|-----------------------|
| Maximum Number of Retransmissions for E-DCH | | | INTEGER (015) | |

9.2.1.101 Scheduling Information

The *Scheduling Information* IE indicates whether the scheduling information is included for the E-DCH logical channel or not.

| IE/Group Name | Presence | Range | IE Type and Reference | Semantics Description |
|------------------------|----------|-------|--|-----------------------|
| Scheduling Information | | | ENUMERAT ED (Included, Not Included) | |

9.2.1.102 DGANSS Corrections

This IE contains DGANSS corrections.

| IE/Group name | Presence | Range | IE Type and Reference | Semantics description | Criticality | Assigned Criticality |
|-------------------------------|-------------------------|---|---|---|-------------|----------------------|
| DGANSS Reference Time | M | | INTEGER(035 70 by step of 30) | Seconds. Time in GNSS system time (modulo 3600 s) when the DGANSS corrections were calculated | - | |
| DGANSS Information | | 1 to <maxsg nType></maxsg | | | - | |
| >GANSS Signal ID | 0 | | 9.2.1.121 | | - | |
| >Status/Health | M | | ENUMERATED (UDRE scale 1.0, UDRE scale 0.75, UDRE scale 0.5, UDRE scale 0.3, UDRE scale 0.2, UDRE scale 0.1, no data, invalid data) | | - | |
| >DGANSS Signal Information | C- Status/He alth | 1 to <maxg ANSSS at></maxg | | If the Cipher information is included these fields are ciphered | - | |
| >>Sat ID | M | | INTEGER(063 | Defined in [16]. | - | |
| >>IOD | М | | BIT STRING(10) | | - | |

| IE/Group name | Presence | Range | IE Type and Reference | Semantics description | Criticality | Assigned Criticality |
|----------------------------|----------|-------|---|---|-------------|----------------------|
| >>UDRE | M | | ENUMERATED (UDRE ≤ 1.0 m, 1.0m < UDRE ≤ 4.0m, 4.0m < UDRE ≤ 8.0m, 8.0m < UDRE) | The value in this field shall be multiplied by the UDRE Scale Factor in the IE Status/Health to determine the final UDRE estimate for the particular satellite. | - | |
| >>PRC | М | | INTEGER(- 20472047) | Scaling factor 0.32 meters | - | |
| >>RRC | М | | INTEGER(- 127127) | Scaling factor 0.032 meters/sec | - | |
| >>DGNSS Validity Period | 0 | | 9.2.1.138 | | YES | ignore |

| Condition | Explanation | | | |
|---------------|--|--|--|--|
| Status/Health | This IE shall be present if the Status/Health IE value | | | |
| | is not equal to "no data" or "invalid data". | | | |

| Range Bound | Explanation |
|-------------|---|
| maxGANSSSat | Maximum number of satellites for which data is included in the IE |
| maxSgnType | Maximum number of signals for which data is included in the IE |

9.2.1.103 GANSS Almanac

This IE contains a reduced-precision subset of the ephemeris and clock correction parameters.

| IE/Group name | Presence | Range | IE Type and Reference | Semantics description | Criticality | Assigned Criticality |
|------------------------------------|----------|---|--------------------------|--|-------------|----------------------|
| Week Number | M | | INTEGER(02 55) | Almanac reference week, number of weeks since the beginning of GANSS specific system time (mod 256) | _ | |
| CHOICE Almanac Model | M | | | | - | |
| >Keplerian Parameters | M | | INTEGER(02 | Model 1 Scaling factor 2 ¹² s | | |
| >>T _{oa} | IVI | | 55) | Reference time of almanac within week in GANSS TOD time base | _ | |
| >>IOD _a | М | | INTEGER(03 | Issue-Of –Data, common to all satellites | _ | |
| >>Satellite Information KP | | 1 to <maxga NSSSatA Imanac></maxga | | Almanacs are in the order of the SV IDs, the smallest ID first. | _ | |
| >>>Sat ID | М | | INTEGER(06 3) | Defined in [16]. | _ | |
| >>>e | М | | BIT STRING(11) | Eccentricity, dimensionless [53] | _ | |
| >>>δi | М | | BIT STRING(11) | semi-circles [53] | _ | |
| >>>OMEGADOT | M | | BIT STRING(11) | Longitude of – | | |
| >>>SV Health KP | М | | BIT STRING(4) | dimensionless | _ | |
| >>>delta A ^{1/2} | M | | BIT STRING(17) | Semi-Major Axis delta (meters) ^{1/2} [53] | _ | |
| >>>OMEGA₀ | M | | BIT STRING(16) | Longitude of – | | |
| >>>M ₀ | М | | BIT STRING(16) | Mean Anomaly at Reference Time (semi-circles) [53] | _ | |
| >>>ω | М | | BIT STRING(16) | Argument of Perigee (semi-circles) [53] | _ | |
| >>>af ₀ | М | | BIT STRING(14) | Seconds [53] | _ | |
| >>>af ₁ | М | | BIT STRING(11) | sec/sec [53] – | | |
| >NAV Keplerian | | | | Model 2 | | |
| Parameters >>Keplerian NAV Almanac | M | | | | YES | ignore |
| >>>T _{0a} | М | | INTEGER(02 55) | Scaling factor 2 ¹² s Reference time of almanac within week in GANSS TOD time base | - | |
| >>>Satellite information NAV-KP | | 1 <maxga NSSSatA</maxga | | | _ | |

| | 1 | Imanac> | | | 1 | |
|----------------------------------|---|--|--------------------|---|-----------------------------|--------|
| >>>Sat ID | M | IIIIaiiac> | INTEGER | Defined in [16]. | _ | |
| >>>>0at 1D | | | (063) | | | |
| >>>e | М | | BIT STRING(16) | Eccentricity, dimensionless [59] | _ | |
| >>>δi | M | | BIT STRING (16) | Correction to – inclination, semi-circles [59] | | |
| >>>OMEGADOT | М | | BIT STRING (16) | Rate of right – ascension, semi-circles/sec [59] | | |
| >>>SV Health | М | | BIT STRING (8) | Satellite health [59] | - | |
| >>>A ^{1/2} | М | | BIT STRING (24) | Square root of the semi-major axis, meters ^{1/2} [59] | _ | |
| >>>>OMEGA ₀ | M | | BIT STRING (24) | Longitude of ascending node of orbit plane at weekly epoch, semi-circles [59] | _ | |
| >>>> | М | | BIT STRING (24) | Argument of perigee semi-circles [59] | - | |
| >>>M ₀ | М | | BIT STRING (24) | Mean anomaly at reference time semi-circles [59] | _ | |
| >>>af ₀ | М | | BIT STRING (11) | Apparent satellite clock correction seconds [59] | ent satellite correction | |
| >>>af ₁ | М | | BIT STRING (11) | Apparent satellite – clock correction sec/sec [59] | | |
| >Reduced Keplerian Parameters | | | | Model 3 | | |
| >>Keplerian Reduced Almanac | М | | | | YES | ignore |
| >>>T _{oa} | M | | INTEGER(02 55) | Scaling factor 2 ¹² s Reference time of almanac within week in GANSS TOD time base | _ | |
| >>>Satellite information RED-KP | | 1 <maxga NSSSatA Imanac></maxga | | | - | |
| >>>Sat ID | М | | INTEGER (063) | Defined in [16]. | - | |
| $>>>\delta_{\mathrm{A}}$ | М | | BIT STRING(8) | meters [55,56,57,59] | - | |
| >>>> Ω_0 | М | | BIT STRING (7) | semi-circles [55,56,57,59] | _ | |
| >>>> Φ ₀ | М | | BIT STRING (7) | semi-circles [55,56,57,59] | _ | |
| >>>L1 Health | М | | BIT STRING (1) | dimensionless [55,56,57,59] | - | |
| >>>L2 Health | М | | BIT STRING (1) | dimensionless [55,56,57,59] | - | |
| >>>L5 Health | М | | BIT STRING (1) | dimensionless [55,56,57,59] | - | |
| >Midi Keplerian Parameters | | | | Model 4 | | |
| >> Keplerian Midi Almanac | М | | | | YES | ignore |
| >>>T _{oa} | M | | INTEGER(02 55) | Scaling factor 2 ¹² s Reference time of almanac within week in GANSS TOD time | _ | |

| 0.4.1114 | | | | base | | |
|-------------------------------------|-----|--|---------------------------|--|-----|--------|
| >>>Satellite information MIDI-KP | | 1 <maxga NSSSatA Imanac></maxga | | | _ | |
| >>>Sat ID | М | iiiiaiiaC> | INTEGER (063) | Defined in [16]. | _ | |
| >>>e | М | | BIT STRING(11) | dimensionless [55,56,57,59] | _ | |
| >>>δ _i | М | | BIT STRING (11) | semi-circles [55,56,57,59] | _ | |
| >>>Ω_dot | М | | BIT STRING (11) | semi-circles/sec [55,56,57,59] | - | |
| >>>sqrtA | М | | BIT STRING (17) | meters ^{1/2} [55,56,57,59] | _ | |
| >>>Ω ₀ | М | | BIT STRING (16) | semi-circles [55,56,57,59] | _ | |
| >>>(ı) | М | | BIT STRING (16) | semi-circles [55,56,57,59] | - | |
| >>>M ₀ | М | | BIT STRING (16) | semi-circles [55,56,57,59] | _ | |
| >>>a _{fo} | М | | BIT STRING (11) | seconds [55,56,57,59] | _ | |
| >>>a _{f1} | M | | BIT STRING (10) | sec/sec [55,56,57,59] | - | |
| >>>L1 Health | M | | BIT STRING (1) | Dimensionless [55,56,57,59] | _ | |
| >>>L2 Health | M | | BIT STRING (1) BIT STRING | dimensionless [55,56,57,59] | _ | |
| >>>L5 Health >GLONASS Keplerian | M | | (1) | dimensionless [55,56,57,59] | _ | |
| Parameters >> Keplerian GLONASS | M | | | Model 5 | YES | ignoro |
| >> Repletian GLONASS >>> Satellite | IVI | 1 | | | 150 | ignore |
| information GLO-KP | | <pre><maxga imanac="" nsssata=""></maxga></pre> | | | | |
| >>>N ^A | М | | BIT STRING(11) | days [60] | _ | |
| >>>n ^A | М | | BIT STRING (5) | dimensionless [60] | _ | |
| >>>Hn ^A | М | | BIT STRING (5) | dimensionless [60] | _ | |
| >>>>\(\lambda_n\)^A | М | | BIT STRING (21) | semi-circles [60] | _ | |
| >>>t _{\(\lambda\)n}\)} | М | | BIT STRING (21) | seconds [60] | _ | |
| >>>>Δi _n ^A | М | | BIT STRING (18) | semi-circles [60] | _ | |
| >>>>\Delta T_n^A | M | | BIT STRING (22) | sec/orbit period [60] | _ | |
| >>>ΔT_DOT _n ^A | M | | BIT STRING (7) | sec/orbit period ² [60] | _ | |
| >>>>ε _n ^A | M | | BIT STRING (15) | dimensionless [60] | _ | |
| >>>\@n^A | M | | BIT STRING (16) | semi-circles [60] | _ | |
| >>>>t _n A | M | | BIT STRING (10) | seconds [60] | _ | |
| >>>I >>>>Mn ^A | М | | BIT STRING (1) | dimensionless [60] | | |
| >>>Mn >SBAS ECEF Parameters | | | BIT STRING (2) | dimensionless [60] Model 6 | | |
| >> ECEF SBAS | M | | | INIOUGIO | YES | ignore |
| Almanac | 141 | | | | 120 | ignore |

| >>>Satellite information SBAS- ECEF | | 1 <maxga NSSSatA Imanac></maxga | | | _ | |
|---|---|--|--------------------|--------------------|---|--|
| >>>Data ID | М | | BIT STRING(2) | Dimensionless [58] | _ | |
| >>>SV ID | М | | INTEGER (063) | Defined in [16]. | - | |
| >>>Health | М | | BIT STRING (8) | Dimensionless [58] | _ | |
| >>>X _G | М | | BIT STRING (15) | meters [58] | _ | |
| >>>Y _G | М | | BIT STRING (15) | meters [58] | _ | |
| >>>Z _G | М | | BIT STRING (9) | meters [58] | _ | |
| >>>X _G Rate-of- Change | М | | BIT STRING (3) | meters/sec [58] | _ | |
| >>>Y _G Rate-of- Change | M | | BIT STRING (3) | meters/sec [58] | _ | |
| >>>Z _G Rate-of- Change | М | | BIT STRING (4) | meters/sec [58] | _ | |
| >>>t ₀ | М | | BIT STRING (11) | seconds [58] | _ | |

| Range Bound | Explanation |
|--------------------|---|
| maxGANSSSatAlmanac | Maximum number of satellites for which data is included in the IE |

9.2.1.104 GANSS Clock Model

The IE contains fields needed to model the GANSS clock parameters.

| IE/Group name | Presence | Range | IE Type and Reference | Semantics description |
|-----------------------|----------|--|-----------------------|---|
| Satellite Clock Model | | 1 to <maxgan SSClockM od></maxgan | | Model -1 There may be more than one clock model included if defined in SIS ICD (e.g. two for Galileo) |
| >t _{oc} | М | | BIT STRING(14) | defined in [53] |
| >a _{i2} | M | | BIT STRING(12) | defined in [53] |
| >a _{i1} | M | | BIT STRING(18) | defined in [53] |
| >a _{i0} | M | | BIT STRING(28) | defined in [53] |
| >T _{GD} | 0 | | BIT STRING(10) | defined in [53] |
| >Model ID | 0 | | INTEGER(01) | Coded as defined in [16]. |

| Range bound | Explanation |
|------------------|---|
| maxGANSSClockMod | Maximum number of satellite clock models for which data is included |
| | in the IE. |

9.2.1.104a GANSS Additional Clock Models

The IE contains fields needed to model the GANSS clock parameters.

| IE/Group name | Presence | Range | IE Type and | Semantics description |
|---------------|----------|-------|-------------|-----------------------|
| | | | Reference | |

| IE/Group name | Presence | Range | IE Type and Reference | Semantics description |
|--------------------------------|----------|----------|-----------------------|---|
| CHOICE Additional Clock Models | | | | |
| >NAV-Clock Model | | | | Model-2 |
| >>t _{oc} | М | | BIT | Time of clock |
| 2 2 400 | | | STRING(16) | (seconds) [59] |
| >>af ₂ | М | | BIT STRING | Clock correction polynomial |
| | | | (8) | coefficient |
| | | | | (sec/sec ²) [59] |
| >>af ₁ | М | | BIT STRING | Clock correction polynomial |
| | | | (16) | coefficient |
| | | | | (sec/sec) [59] |
| >>af ₀ | M | | BIT STRING | Clock correction polynomial |
| | | | (22) | coefficient |
| | | | | (seconds) [59] |
| >>T _{GD} | M | | BIT STRING | Group delay |
| | | | (8) | (seconds) [59] |
| >CNAV/CNAV-2 Clock Model | | | | Model-3 |
| >>t _{oc} | M | | BIT STRING | Clock data reference time of |
| | | | (11) | week |
| | 1 | | DIT OTDINIO | (seconds) [55, 56, 57, 59] |
| >>t _{op} | M | | BIT STRING | Clock data predict time of |
| | | | (11) | week |
| >>URA _{oc} Index | M | | BIT STRING | (seconds) [55, 56, 57, 59] SV clock accuracy index |
| >>URA _{oc} Index | IVI | | | (dimensionless) [55, 56, 57, |
| | | | (5) | (difficultiess) [55, 56, 57, 59] |
| >>URA _{oc1} Index | M | | BIT STRING | SV clock accuracy change |
| John Index | IVI | | (3) | index |
| | | | (3) | (dimensionless) [55, 56, 57, |
| | | | | 59] |
| >>URA _{oc2} Index | М | | BIT STRING | SV clock accuracy change rate |
| 002 | | | (3) | index |
| | | | (-) | (dimensionless) [55, 56, 57, |
| | | | | 59] |
| >>a _{f2-n} | M | | BIT STRING | SV clock drift rate correction |
| | | | (10) | coefficient |
| | | | | (sec/sec ²) [55, 56, 57, 59] |
| >>a _{f1-n} | M | | BIT STRING | SV clock drift correction |
| | | | (20) | coefficient |
| | | | 517.075.010 | (sec/sec) [55, 56, 57, 59] |
| >>a _{f0-n} | M | | BIT STRING | SV clock bias correction |
| | | | (26) | coefficient |
| >>T _{GD} | M | | BIT STRING | (seconds) [55, 56, 57, 59] Group delay correction |
| >> I GD | IVI | | (13) | (seconds) [55, 56, 57, 59] |
| >>ISC _{L1CP} | 0 | | BIT STRING | Inter signal group delay |
| >>100L1CP | | | (13) | correction |
| | | | (10) | (seconds) [57, 59] |
| >>ISC _{L1CD} | 0 | | BIT STRING | Inter signal group delay |
| 1000 | | | (13) | correction |
| | | | | (seconds) [57, 59] |
| >>ISC _{L1C/A} | 0 | | BIT STRING | Inter signal group delay |
| | | | (13) | correction |
| | | | | (seconds) [55, 56, 59] |
| >>ISC _{L2C} | 0 | | BIT STRING | Inter signal group delay |
| | | | (13) | correction |
| 100 | <u> </u> | | 515 655 | (seconds) [55, 56, 59] |
| >>ISC _{L5I5} | 0 | | BIT STRING | Inter signal group delay |
| | | | (13) | correction |
| 100 | | | DIT OTDING | (seconds) [56, 59] |
| >>ISC _{L5Q5} | 0 | | BIT STRING | Inter signal group delay |
| | | | (13) | correction |
| >GLONASS Satellite Clock | | | + | (seconds) [56, 59] Model-4 |
| Model Satellite Clock | | | | IVIOUEI-4 |
| MOGO | 1 | <u> </u> | 1 | İ |

| IE/Group name | Presence | Range | IE Type and Reference | Semantics description |
|-----------------------------------|----------|-------|-----------------------|---|
| >τ _n (t _b) | М | | BIT STRING (22) | Satellite clock offset (seconds) [60] |
| $>\gamma_{n}(t_{b})$ | М | | BIT STRING (11) | Relative frequency offset from nominal value (dimensionless) [60] |
| >Δτ _n | 0 | | BIT STRING (5) | Time difference between transmission in G2 and G1 (seconds) [60] |
| >SBAS Satellite Clock Model | | | | Model-5 |
| >t ₀ | М | | BIT STRING (13) | (seconds) [58] |
| >a _{Gfo} | М | | BIT STRING (12) | (seconds) [58] |
| >a _{Gf1} | М | | BIT STRING (8) | (sec/sec) [58] |

9.2.1.105 GANSS Ionospheric Model

The IE contains fields needed to model the propagation delays of the GANSS signals through the ionosphere.

| IE/Group name | Presence | Range | IE Type and Reference | Semantics description |
|---------------------------------------|----------|-------|-----------------------|---|
| a_{i0} | М | | BIT STRING(12) | This parameter is used as defined in [53] |
| a _{i1} | M | | BIT STRING(12) | This parameter is used as defined in [53] |
| a_{i2} | M | | BIT STRING(12) | This parameter is used as defined in [53] |
| GANSS Ionosphere Regional Storm Flags | | 01 | | |
| >Storm Flag 1 | M | | BOOLEAN | This parameter is used as defined in [53] |
| >Storm Flag 2 | М | | BOOLEAN | This parameter is used as defined in [53] |
| >Storm Flag 3 | M | | BOOLEAN | This parameter is used as defined in [53] |
| >Storm Flag 4 | М | | BOOLEAN | This parameter is used as defined in [53] |
| >Storm Flag 5 | М | | BOOLEAN | This parameter is used as defined in [53] |

9.2.1.105a GANSS Additional Ionospheric Model

The IE contains fields needed to model the propagation delays of the GANSS signals through the ionosphere.

| IE/Group name | Presence | Range | IE Type and | Semantics description |
|---------------|----------|-------|-------------|-----------------------|
| | | _ | Reference | |

| IE/Group name | Presence | Range | IE Type and Reference | Semantics description |
|----------------|----------|-------|-----------------------|-------------------------------------|
| Data ID | М | | BIT STRING(2) | Coded as defined in [16] |
| αο | М | | BIT STRING (8) | seconds [59] |
| α_1 | М | | BIT STRING (8) | sec/semi-circle [59] |
| α ₂ | М | | BIT STRING (8) | sec/(semi-circle) ² [59] |
| α ₃ | М | | BIT STRING (8) | sec/(semi-circle) ³ [59] |
| βο | М | | BIT STRING (8) | seconds [59] |
| β ₁ | М | | BIT STRING (8) | sec/semi-circle [59] |
| β ₂ | M | | BIT STRING (8) | sec/(semi-circle) ² [59] |
| β_3 | M | | BIT STRING (8) | sec/(semi-circle) ³ [59] |

9.2.1.106 GANSS Navigation Model

Void.

9.2.1.107 GANSS Orbit Model

This IE contains information for GANSS orbit model parameters.

| IE/Group name | Presence | Range | IE Type and Reference | Semantics description |
|-----------------------|----------|-------|-----------------------|--|
| CHOICE Orbit Model | M | | | |
| >Keplerian Parameters | | | | Model-1 |
| >>t _{0e} | М | | BIT STRING(14) | Time-of-Ephemeris in seconds, scale factor 60 [53] |
| >>0 | M | | BIT STRING(32) | Argument of Perigee (semicircles) [53] |
| >>∆n | M | | BIT STRING(16) | Mean Motion Difference From Computed Value (semi- circles/sec) [53] |
| >>M ₀ | M | | BIT STRING(32) | Mean Anomaly at Reference Time (semi-circles) [53] |
| >>OMEGAdot | M | | BIT STRING(24) | Longitude of Ascending Node of Orbit Plane at Weekly Epoch (semi-circles/sec) [53] |
| >>e | М | | BIT STRING(32) | Eccentricity, scale factor 2 ⁻³³ [53] |
| >>ldot | М | | BIT STRING(14) | Rate of Inclination Angle (semi-circles/sec) [53] |
| >>sqrtA | M | | BIT STRING(32) | Least significant bits of Semi- Major Axis in (meters) ^{1/2} , scale factor 2 ⁻¹⁹ [53] |
| >>i ₀ | M | | BIT STRING (32) | Inclination Angle at Reference Time (semi-circles) [53] |
| >>OMEGA ₀ | M | | BIT STRING(32) | Longitude of Ascending Node of Orbit Plane at Weekly Epoch (semi-circles) [53] |
| >>C _{rs} | M | | BIT STRING(16) | Amplitude of the Sine Harmonic Correction Term to the Orbit Radius (meters) [53] |
| >>C _{is} | М | | STRING(16) | Amplitude of the Sine Harmonic Correction Term To The Angle Of Inclination (radians) [53] |

| IE/Group name | Presence | Range | IE Type and Reference | Semantics description |
|-------------------|----------|-------|-----------------------|--|
| >>C _{us} | M | | BIT STRING(16) | Amplitude of the Sine Harmonic Correction Term To The Argument Of Latitude (radians) [53] |
| >>C _{rc} | M | | BIT STRING(16) | Amplitude of the Cosine Harmonic Correction Term to the Orbit Radius (meters) [53] |
| >>C _{ic} | M | | BIT STRING(16) | Amplitude of the Cosine Harmonic Correction Term To The Angle Of Inclination (radians) [53] |
| >>C _{uc} | M | | BIT STRING(16) | Amplitude of the Cosine Harmonic Correction Term To The Argument Of Latitude (radians) [53] |

9.2.1.107a GANSS Additional Orbit Models

This IE contains information for GANSS orbit model parameters.

| IE/Group name | Presence | Range | IE Type and Reference | Semantics description |
|--------------------------------|----------|-------|-----------------------|---|
| CHOICE Additional Orbit Models | | | | |
| >NAV-Keplerian Parameters | | | | Model-2 |
| >>URA Index | М | | BIT STRING(4) | SV accuracy (dimensionless) [59] |
| >>Fit Interval Flag | M | | BIT STRING (1) | Fit interval indication (dimensionless) [59] |
| >>t _{oe} | М | | BIT STRING(16) | Time of ephemeris (seconds) [59] |
| >>0 | М | | BIT STRING (32) | Argument of perigee (semi-circles) [59] |
| >>∆n | M | | BIT STRING (16) | Mean motion difference from computed value (semi-circles/sec) [59] |
| >>M ₀ | M | | BIT STRING (32) | Mean anomaly at reference time (semi-circles) [59] |
| >>OMEGAdot | М | | BIT STRING (24) | Rate of right ascension (semi-circles/sec) [59] |
| >>e | М | | BIT STRING (32) | Eccentricity (dimensionless) [59] |
| >>ldot | М | | BIT STRING (14) | Rate of inclination angle (semi-circles/sec) [59] |
| >>sqrtA | М | | BIT STRING (32) | Square root of semi-major axis (meters ^{1/2}) [59] |
| >>i ₀ | M | | BIT STRING (32) | Inclination angle at reference time (semi-circles) [59] |
| >>OMEGA ₀ | M | | BIT STRING (32) | Longitude of ascending node of orbit plane at weekly epoch (semi-circles) [59] |
| >>C _{rs} | M | | BIT STRING (16) | Amplitude of sine harmonic correction term to the orbit radius (meters) [59] |
| >>C _{is} | M | | BIT STRING (16) | Amplitude of sine harmonic correction term to the angle of inclination (radians) [59] |

| IE/Group name | Presence | Range | IE Type and Reference | Semantics description |
|-------------------|----------|-------|-----------------------|---|
| >>C _{us} | М | | BIT STRING (16) | Amplitude of sine harmonic correction term to the argument of latitude (radians) [59] |
| >>Crc | M | | BIT STRING (16) | Amplitude of cosine harmonic correction term to the orbit radius (meters) [59] |
| >>C _{ic} | М | | BIT STRING (16) | Amplitude of cosine harmonic correction term to the angle of inclination (radians) [59] |
| >>C _{uc} | М | | BIT STRING (16) | Amplitude of cosine harmonic correction term to the argument of latitude (radians) [59] |

| IE/Group name | Presence | Range | IE Type and Reference | Semantics description |
|--------------------------------------|----------|-------|-----------------------|---|
| >CNAV/CNAV-2 Keplerian Parameters | | | | Model-3 |
| >>t _{op} | М | | BIT STRING (11) | Data predict time of week (seconds) [55,56,57,59] |
| >>URA _{oe} Index | М | | BIT STRING (5) | SV accuracy (dimensionless) [55,56,57,59] |
| >>∆A | М | | BIT STRING (26) | Semi-major axis difference at reference time (meters) [55,56,57,59] |
| >>A_dot | M | | BIT STRING (25) | Chane rate in semi-major axis (meters/sec) [55,56,57,59] |
| >>∆n ₀ | M | | BIT STRING (17) | Mean motion difference from computed value at reference time (semi-circles/sec) [55,56,57,59] |
| >>∆n ₀ _dot | М | | BIT STRING (23) | Rate of mean motion difference from computed value (semi-circles/sec ²) [55,56,57,59] |
| >>M _{0-n} | M | | Bit String(33) | Mean anomaly at reference time (semi-circles) [55,56,57,59] |
| >>e _n | М | | BIT STRING (33) | Eccentricity (dimensionless) [55,56,57,59] |
| >>\omega_n | M | | Bit String(33) | Argument of perigee (semi-circles) [55,56,57,59] |
| >>Ω _{0-n} | M | | BIT STRING (33) | Reference right ascension angle (semi-circles) [55,56,57,59] |
| >>ΔΩ_dot | M | | BIT STRING (17) | Rate of right ascension difference (semi-circles/sec) [55,56,57,59] |
| >>i _{o-n} | M | | BIT STRING (33) | Inclination angle at reference time (semi-circles) [55,56,57,59] |
| >>I _{0-n} _dot | M | | BIT STRING (15) | Rate of inclination angle (semi-circles/sec) [55,56,57,59] |
| >>C _{is-n} | M | | BIT STRING (16) | Amplitude of sine harmonic correction term to the angle of inclination (radians) [55,56,57,59] |
| >>C _{ic-n} | M | | BIT STRING (16) | Amplitude of cosine harmonic correction term to the angle of inclination (radians) [55,56,57,59] |
| >>C _{rs-n} | М | | BIT STRING (24) | Amplitude of sine harmonic correction term to the orbit radius (meters) [55,56,57,59] |
| >>C _{rc-n} | М | | BIT STRING (24) | Amplitude of cosine harmonic correction term to the orbit radius (meters) [55,56,57,59] |
| >>Cus-n | М | | BIT STRING (21) | Amplitude of sine harmonic correction term to the argument of latitude (radians) [55,56,57,59] |
| >>C _{uc-n} | M | | BIT STRING (21) | Amplitude of cosine harmonic correction term to the argument of latitude (radians) [55,56,57,59] |

| IE/Group name | Presence | Range | IE Type and Reference | Semantics description |
|--|------------------|-------|-----------------------|---|
| >GLONASS Earth-Centered, Earth-fixed Parameters | | | | Model-4 |
| >>E _n | М | | BIT STRING (5) | Age of data (days) [60] |
| >>P1 | М | | BIT STRING (2) | Time interval between two adjacent values of t _b (minutes) [60] |
| >>P2 | М | | BIT STRING (1) | Change of t _b flag (dimensionless) [60] |
| >>M | 0 | | BIT STRING (2) | Type of satellite (dimensionless) [60] |
| $\Rightarrow x_n(t_b)$ | М | | BIT STRING (27) | x-coordinate of satellite at time t _b (kilometers) [60] |
| $\Rightarrow \dot{x}_n(t_b)$ | М | | BIT STRING (24) | x-coordinate of satellite velocity at time t _b (kilometers/sec) [60] |
| $\Rightarrow \ddot{x}_n(t_b)$ | М | | BIT STRING (5) | x-coordinate of satellite acceleration at time t _b (kilometers/sec ²) [60] |
| $\Rightarrow y_n(t_b)$ | М | | BIT STRING (27) | y-coordinate of satellite at time t _b (kilometers) [60] |
| $\Rightarrow \dot{y}_n(t_b)$ | M | | BIT STRING (24) | y-coordinate of satellite velocity at time t _b (kilometers/sec) [60] |
| $\Rightarrow \ddot{y}_n(t_b)$ | М | | BIT STRING (5) | y-coordinate of satellite acceleration at time t _b (kilometers/sec ²) [60] |
| $\Rightarrow z_n(t_b)$ | М | | BIT STRING (27) | z-coordinate of satellite at time t _b (kilometers) [60] |
| $\Rightarrow \dot{z}_n(t_b)$ | М | | BIT STRING (24) | z-coordinate of satellite velocity at time t _b (kilometers/sec) [60] |
| $\Rightarrow \ddot{z}_n(t_b)$ | М | | BIT STRING (5) | z-coordinate of satellite acceleration at time t _b (kilometers/sec ²) [60] |
| >SBAS Earth-Centered, Earth- fixed Parameters | | | | Model-5 |
| >>t ₀ | C-ClockMo del | | BIT STRING (13) | Time of applicability (seconds) [58] |
| >>Accuracy | М | | BIT STRING (4) | (dimensionless) [58] |
| >>X _G | М | | BIT STRING (30) | (meters) [58] |
| >>Y _G | М | | BIT STRING (30) | (meters) [58] |
| >>Z _G | М | | BIT STRING (25) | (meters) [58] |
| >>X _G Rate-of-Change | M | | BIT STRING (17) | (meters/sec) [58] |
| >>Y _G Rate-of-Change | М | | BIT STRING (17) | (meters/sec) [58] |
| >>Z _G Rate-of-Change | М | | BIT STRING (18) | (meters/sec) [58] |
| >>X _G Acceleration | М | | BIT STRING (10) | (meters/sec ²) [58] |
| >>Y _G Acceleration | М | | BIT STRING (10) | meters/sec ²) [58] |
| >>Z _G Acceleration | М | | BIT STRING (10) | meters/sec ²) [58] |

| Condition | Explanation |
|------------|---|
| ClockModel | This IE shall be present if "SBAS Earth-Centered, Earth-fixed Parameters" (Model-5) in IE GANSS |
| | Additional Clock Models is not included in GANSS Additional Navigation Models IE. |

9.2.1.108 GANSS Real Time Integrity

This IE contains parameters that describe the real-time status of the GANSS constellation.

| IE/Group name | Presence | Range | IE Type and Reference | Semantics description |
|-----------------------|----------|--|-----------------------|---------------------------|
| Satellite Information | | 1 to <maxgan SSSat></maxgan | | |
| >Bad GANSS Sat ID | М | | INTEGER(063) | Defined in [16]. |
| >Bad GANSS Signal ID | 0 | | BIT STRING(8) | Coded as defined in [16]. |

| Range Bound | Explanation |
|-------------|---|
| maxGANSSSat | Maximum number of satellites for which data is included in the IE |

9.2.1.109 GANSS Receiver Geographical Position (GANSS RX Pos)

The GANSS Receiver Geographical Position IE is used to identify the geographical coordinates of a GANSS receiver relevant for a certain Information Exchange Object.

| IE/Group Name | Presence | Range | IE Type and Reference | Semantics Description |
|-----------------------|----------|-------|--|--|
| Latitude Sign | M | | ENUMERATED (North, South) | |
| Degrees of Latitude | М | | INTEGER (02 ³¹ -1) | The IE value (N) is derived by this formula: N≤2 ³¹ X /90 < N+1 X being the latitude in degree (0° 90°) |
| Degrees of Longitude | М | | INTEGER (-2 ³¹ 2 ³¹ -1) | The IE value (N) is derived by this formula: N≤2 ³² X /360 < N+1 X being the longitude in degree (-180°+180°) |
| Direction of Altitude | M | | ENUMERATED (Height, Depth) | |
| Altitude | M | | INTEGER (02 ¹⁵ -1) | The relation between the value (N) and the altitude (a) in meters it describes is N≤ a <n+1, except="" for="" n="2<sup">15-1 for which the range is extended to include all greater values of (a).</n+1,> |

9.2.1.110 GANSS Time Model

The *GANSS Time Model* IE contains a set of parameters needed to relate GANSS time to selected time reference indicated by GNSS_TO_ID.

| IE/Group name | Presence | Range | IE Type and Reference | Semantics description |
|------------------------------------|----------|-------|---|---|
| GANSS Time Model Reference Time | М | | INTEGER(0. .37799) | GANSS reference time (modulo 1 week) in seconds. The scale factor is 2 ⁴ |
| T _{A0} | М | | INTEGER(- 2147483648. .2147483647 | Seconds, scale factor 2 ⁻³⁵ |
| T _{A1} | 0 | | INTEGER (- 838860883 88607) | sec/sec, scale factor 2 ⁻⁵¹ |
| T _{A2} | 0 | | INTEGER (- 6463) | sec/sec ² , scale factor 2 ⁻⁶⁸ |
| GNSS_TO_ID | M | | ENUMERAT ED(GPS,, Galileo, QZSS, GLONASS) | |
| Week Number | 0 | | INTEGER(0. .8191) | Reference week of GANSS Time Model |

9.2.1.110a GANSS Additional Time Models

The GANSS Additional Time Models IE contains a set of parameters needed to relate GANSS time to selected time references.

| IE/Group name | Presence | Range | IE Type and Reference | Semantics description |
|----------------------|----------|----------------------------------|-----------------------|-----------------------|
| GNSS-GNSS Time Model | | 1 <maxga NSS-1></maxga | | |
| >GANSS Time Model | | | 9.2.1.110 | |

| Range Bound | Explanation |
|-------------|--|
| maxGANSS-1 | Maximum number of GANSS systems for which data is included in this IE. |

9.2.1.111 GANSS UTC Model

The *GANSS UTC Model* IE contains a set of parameters needed to relate GANSS time to Universal Time Coordinate (UTC).

| IE/Group name | Presence | Range | IE Type and Reference | Semantics description |
|-------------------|----------|-------|-----------------------|-----------------------|
| A ₁ | М | M BIT | | sec/sec [53] |
| A ₀ | M | | BIT STRING(32) | seconds [53] |
| t _{ot} | М | | BIT STRING(8) | seconds [53] |
| WN _t | M | | BIT STRING(8) | weeks [53] |
| Δt_{LS} | М | | BIT STRING(8) | seconds [53] |
| WN _{LSF} | М | | BIT STRING(8) | weeks [53] |
| DN | M | | BIT STRING(8) | days [53] |
| Δt_{LSF} | M | | BIT STRING(8) | seconds [53] |

9.2.1.111a GANSS Additional UTC Models

The *GANSS Additional UTC Models* IE contains several sets of parameters needed to relate GANSS time to Universal Time Coordinate (UTC), as defined in [55,56,57,58,59,60].

| IE/Group name | Presence | Range | IE Type and | Semantics description |
|---------------|----------|-------|-------------|-----------------------|
| | | | Reference | |

| IE/Group name | Presence | Range | IE Type and Reference | Semantics description |
|------------------------------|----------|-------|----------------------------------|---|
| CHOICE Additional UTC Models | | | | |
| >Model Set 1 | | | DIT | D: (0) 100 (1 |
| >A _{0-n} | M | | BIT STRING(16) | Bias coefficient of GNSS time scale relative to UTC time scale (seconds) [55,56,57,59] |
| >A _{1-n} | M | | BIT STRING (13) | Drift coefficient of GNSS time scale relative to UTC time scale (sec/sec) [55,56,57,59] |
| >A _{2-n} | M | | BIT STRING (7) | Drift rate correction coefficient of GNSS time scale relative to UTC time scale (sec/sec ²) [55,56,57,59] |
| >Δt _{LS} | M | | BIT STRING (8) | Current or past leap second count (seconds) [55,56,57,59] |
| >t _{ot} | M | | BIT STRING (16) | Time data reference time of week (seconds) [55,56,57,59] |
| >WN _{ot} | M | | BIT STRING (13) | Time data reference week number (weeks) [55,56,57,59] |
| >WN _{LSF} | М | | BIT STRING (8) | Leap second reference week number (weeks) [55,56,57,59] |
| >DN | M | | BIT STRING (4) | Leap second reference day number (days) [55,56,57,59] |
| $> \Delta t_{LSF}$ | М | | BIT STRING (8) | Current or future leap second count (seconds) [55,56,57,59] |
| >Model Set 2 | | | | , , , , , , , , |
| >N ^A | M | | BIT STRING (11) | Callendar day number within four-year period beginning since the leap year (days) [60] |
| >t _c | M | | BIT STRING (32) | GLONASS time scale correction to UTC(SU) (seconds) [60] |
| >Delta UT1 | 0 | | | |
| >>B1 | M | | BIT STRING (11) | Coefficient to determine ΔUT1 (seconds) [60] |
| >>B2 >KP | М | | BIT STRING (10) BIT STRING | Coefficient to determine ΔUT1 (seconds/msd) [60] Notification of expected leap |
| | Ŭ . | | (2) | second correction (dimensionless) [60] |
| >Model Set 3 | l N4 | | DIT CTDING | 000/000 |
| >A _{1WNT} | M | | BIT STRING (24) BIT STRING | sec/sec ([58], Message Type 12) seconds |
| >A _{OWNT} | M | | (32) BIT STRING | ([58], Message Type 12) seconds |
| - 101 | 141 | | (8) | ([58], Message Type 12) |
| >WN _t | М | | BIT STRING (8) | weeks ([58], Message Type 12) |
| >Δt _{LS} | М | | BIT STRING (8) | seconds ([58], Message Type 12) |
| >WN _{LSF} | M | | BIT STRING (8) | weeks ([58], Message Type 12) |
| >DN | M | | BIT STRING (8) | days ([58], Message Type 12) |
| $> \Delta t_{LSF}$ | М | | BIT STRING (8) | seconds ([58], Message Type 12) |

| IE/Group name | Presence | Range | IE Type and Reference | Semantics description |
|------------------|----------|-------|-----------------------|--|
| >UTC Standard ID | М | | BIT STRING (3) | dimensionless Coded as defined in [16] |

9.2.1.112 Tutran-Ganss Accuracy Class

The $T_{UTRAN-GANSS}$ Accuracy Class IE indicates the accuracy class of the UTRAN GANSS Timing of Cell Frames for UE Positioning measurement.

| IE/Group Name | Presence | Range | IE Type and Reference | Semantics Description |
|-----------------------------|----------|-------|---|--|
| Tutran-ganss Accuracy Class | | | ENUMERAT ED (Accuracy Class A, Accuracy Class B, Accuracy Class C,) | More information about Measurement Accuracy Class is included in [23]. |

9.2.1.113 T_{UTRAN-GANSS} Measurement Threshold Information

The $T_{UTRAN-GANSS}$ Measurement Threshold Information IE defines the related thresholds for UTRAN GANSS Timing of Cell Frames for UE Positioning measurements shall trigger the Event On Modification.

| IE/Group Name | Presence | Range | IE Type and | Semantics Description |
|---|----------|-------|---------------|--|
| | | | Reference | |
| Tutran-ganss Change Limit | 0 | | INTEGER(1256) | Change of T _{UTRAN-GANSS} value compared to previously reported value, which shall trigger a new report. Unit in 1/16 chip. |
| Predicted T _{UTRAN-GANSS} Deviation Limit | 0 | | INTEGER(1256) | Deviation of the Predicted T _{UTRAN-GANSS} from the latest measurement result, which shall trigger a new report. Unit in 1/16 chip. |

9.2.1.114 T_{UTRAN-GANSS} Measurement Value Information

The $T_{UTRAN-GANSS}$ *Measurement Value Information* IE indicates the measurement results related to the UTRAN GANSS Timing of Cell Frames for UE Positioning measurements.

| IE/Group Name | Presence | Range | IE Type | Semantics | Criticality | Assigned |
|---------------------------------|----------|-------|------------------------------|--|-------------|-------------|
| | | | and Reference | Description | | Criticality |
| Tutran-ganss | M | | | Indicates the UTRAN GANSS Timing of Cell Frames for UE Positioning. According to mapping in [23] and [24]; significant values range from 0 to 371589119999 99. | - | |
| >MS | М | | INTEGER(0 16383) | Most Significant Part | _ | |
| >LS | М | | INTEGER(0 42949672 95) | Least Significant Part | _ | |
| Tutran-ganss Quality | 0 | | INTEGER(0 255) | Indicates the standard deviation (std) of the T_{UTRAN} - GANSS measurements in 1/16 chip. T_{UTRAN} - GANSS Quality = $\sqrt{E[(x-\mu)^2]}$ = std of reported T_{UTRAN} - GANSS Value, where x is the reported T_{UTRAN} - GANSS Value and $\mu = E[x]$ is the expectation value of x. | - | |
| Tutran-ganss Drift Rate | M | | INTEGER(- 5050) | Indicates the T _{UTRAN- GANSS} drift rate in 1/256 chip per second. A positive value indicates that the UTRAN clock is running at a lower frequency than GANSS clock. | _ | |
| Tutran-ganss Drift Rate Quality | 0 | | INTEGER(050) | Indicates the standard deviation (std) of the T _{UTRAN-GANSS} drift rate measurements in 1/256 chip per second. T _{UTRAN-GANSS} Drift Rate Quality = $\sqrt{E[(x-\mu)^2]}$ = std of reported T _{UTRAN-GANSS} Drift Rate, where x is the reported T _{UTRAN-GANSS} | _ | |

| | | | GANSS Drift Rate and $\mu = E[x]$ is the expectation value of x. | | |
|---------------|---|------------|--|-----|--------|
| GANSS Time ID | 0 | 9.2.1.119a | Absence of this IE means Galileo system time. | YES | ignore |

9.2.1.115 GANSS Reference Time

Void.

9.2.1.116 HARQ Memory Partitioning

| IE/Group Name | Presence | Range | IE Type and Reference | Semantics Description | Criticality | Assigned Criticality |
|---|----------|---|-----------------------------|--|-------------|----------------------|
| CHOICE HARQ Memory | | 1 | 11010101100 | | _ | |
| Partitioning | | | | | | |
| >Implicit >>Number of Processes | M | | INTEGER | For HARQ | _ | |
| >>Number of Flucesses | IVI | | (18,12,1 4,16) | process IDs going from 0 to "Number of Processes" – 1 the Total number of soft channel bits [42] is partitioned equally between all HARQ processes according to the rules in [16]. | | |
| >Explicit | | | | raice in [10]. | _ | |
| >>HARQ Memory Partitioning I | | 1 <maxno ofHARQpr ocesses></maxno | | The first instance of the parameter corresponds to HARQ process with identifier 0, the second instance to HARQ process with identifier 1, and so on. | _ | |
| >>>Process Memory Size | M | | 9.2.1.49D | See [16] | _ | |
| >>HARQ Memory Partitioning Information Extension For MIMO | | 0, 4, 6 or 8 | | FDD and 1.28Mcps TDD only The 1 st instance corresponds to HARQ process with identifier set to "maxnoofHARQp rocesses", the 2 nd instance to HARQ process with identifier set to "maxnoofHARQp rocesses+1", and so on. | GLOBAL | ignore |
| >>>Process Memory Size | М | | 9.2.1.49D | See [16] | _ | |

| Range Bound | Explanation |
|----------------------|---|
| MaxnoofHARQprocesses | Maximum number of HARQ processes for one UE [FDD – per stream |
| | (the maximum number of HARQ processes per UE is 2 * |
| | MaxnoofHARQprocesses in dual stream transmission mode)] |

9.2.1.117 Multiple PLMN List

This information element contains a list of PLMN identities, which identifies the broadcasted PLMN Identities in MOCN and GWCN shared network configurations. The mandatory PLMN Identity in the MIB (called common PLMN in [54]) is the first PLMN.

| IE/Group Name | Presence | Range | IE type and reference | Semantics description |
|----------------|----------|--|-------------------------------|--|
| PLMN Identity | M | | OCTET STRING (SIZE (3)) | - digits 0 to 9, two digits per octet, - each digit encoded 0000 to 1001, - 1111 used as filler - bit 4 to 1 of octet n encoding digit 2n-1 - bit 8 to 5 of octet n encoding digit 2n -The PLMN identity consists of 3 digits from MCC followed by either -a filler plus 2 digits from MNC (in case of 2 digit MNC) or -3 digits from MNC (in case of |
| 11.4 (5).881 | | | | a 3 digit MNC). |
| List of PLMNs | | 0 <maxnrofbroadc astPLMNs></maxnrofbroadc | | |
| >PLMN Identity | М | | OCTET STRING (SIZE (3)) | - digits 0 to 9, two digits per octet, - each digit encoded 0000 to 1001, - 1111 used as filler - bit 4 to 1 of octet n encoding digit 2n-1 - bit 8 to 5 of octet n encoding digit 2n -The PLMN identity consists of 3 digits from MCC followed by either -a filler plus 2 digits from MNC (in case of 2 digit MNC) or -3 digits from MNC (in case of a 3 digit MNC). |

| Range bound | Explanation |
|-----------------------|---|
| maxNrOfBroadcastPLMNs | Maximum number of additional PLMN identitys that can be broadcasted in a cell involved in a MOCN or GWCN Shared |
| | Network configuration. The value for maxNrOfBroadcastPLMNs is 5. |

9.2.1.118 GANSS Data Bit Assistance

| IE/Group Name | Presence | Range | IE Type and Reference | Semantics Description |
|----------------------|----------|---|--------------------------|--|
| GANSS TOD | M | | INTEGER(059,) | Refererence time (modulo 1 minute) of the first bit of the data in <i>Data Bits</i> IE, in seconds. |
| Data Bit Assistance | | 1 <maxgans< td=""><td></td><td></td></maxgans<> | | |
| List | | SSat> | | |
| >Sat ID | M | | INTEGER(063) | Defined in [16]. |
| >Data Bit Assistance | | 1 <maxsgnty< td=""><td></td><td></td></maxsgnty<> | | |
| Sgn List | | pe> | | |
| >>GANSS Signal ID | M | | 9.2.1.121 | |
| >>Data Bits | M | | BIT STRING(11024) | Raw data bits as transmitted from a specific satellite at the time indicated by GANSS_TOD. See [16]. |

| Range Bound | Explanation |
|-------------|---|
| maxGANSSSat | Maximum number of satellites for which data is included in the IE |
| maxSgnType | Maximum number of GANSS signals included in the IE |

9.2.1.119 GANSS ID

This IE defines a particular GANSS.

| IE/Group Name | Presence | Range | IE Type and Reference | Semantics Description |
|---------------|----------|-------|--------------------------|--|
| GANSS ID | М | | INTEGER(07 ,) | Defines the GANSS and is coded as defined in [16]. |

9.2.1.119a GANSS Time ID

This IE defines a particular GANSS system time.

| IE/Group Name | Presence | Range | IE Type and Reference | Semantics Description |
|---------------|----------|-------|-----------------------|---|
| GANSS Time ID | M | | INTEGER(07 ,) | Defines the GANSS system time for the UTRAN GANSS Timing of Cell Frames for UE Positioning. Coded as defined in [16], subclause 10.3.7.93a. |

9.2.1.120 GANSS Navigation Model And Time Recovery

This IE contain information required to manage the transfer of precise navigation data to the GANSS-capable UE.

| IE/Group name | Presence | Range | IE Type and Reference | Semantics description |
|--------------------------|----------|--|-----------------------|---|
| GANSS Transmission Time | M | | 9.2.1.122 | GANSS Time when the Navigation model has been retrieved |
| Non-Broadcast Indication | 0 | | ENUMERAT ED(true) | If this IE is present, GANSS navigation model is not derived from satellite broadcast. See NOTE 1 |
| Satellite Information | | 1 to <maxgan SSSat></maxgan | | |
| >Sat ID | М | | INTEGER(063) | Defined in [16]. |
| >SV Health | М | | BIT STRING(5) | Coded as defined in [53] |
| >IOD | М | | BIT STRING(10) | |
| >GANSS Clock Model | М | | 9.2.1.104 | |
| >GANSS Orbit Model | M | | 9.2.1.107 | |

NOTE 1: The Non-Broadcast Indication allows to inform that the navigation model is not bit-to-bit the one broadcast by the satellite. If it is set to 1, the UE is informed that techniques such as data wiping off applied to the navigation model may not work for instance.

| Condition | Explanation |
|-------------|---|
| Orbit model | The IE shall be present if the GANSS Orbit Model IE |
| | indicates "Keplerian Parameters". |

| Range bound | Explanation |
|-------------|--|
| maxGANSSSat | Maximum number of satellites for which data is included in the IE. |

9.2.1.120a GANSS Additional Navigation Models And Time Recovery

This IE contain information required to manage the transfer of precise navigation data to the GANSS-capable UE.

| IE/Group name | Presence | Range | IE Type and Reference | Semantics description |
|-----------------------------------|----------|-----------------------------------|---|---|
| GANSS Transmission Time | M | | 9.2.1.122 | GANSS Time when the Navigation model has been retrieved |
| Non-Broadcast Indication | 0 | | ENUMERAT ED(true) | If this IE is present, GANSS navigation model is not derived from satellite broadcast. See NOTE 1 in 9.2.1.120. |
| Satellite Information | | 1 <maxga NSSSat></maxga | | |
| >Sat ID | М | | INTEGER(063) | Defined in [16]. |
| >SV Health | М | | BIT STRING(6) | Coded as defined in [16]. |
| >IOD | М | | BIT STRING(11) | Coded as defined in [16]. |
| >GANSS Additional Clock Models | M | | GANSS I Clock Models 9.2.1.104a | |
| >GANSS Additional Orbit Models | M | | GANSS Additional Orbit Models 9.2.1.107a | |

| Range bound | Explanation |
|-------------|---|
| maxGANSSSat | Maximum number of satellites for which data is included in this IE. |
| | The value of maxGANSSSat is 64 |

9.2.1.121 GANSS Signal ID

This IE defines a specific signal within a particular GANSS.

| IE/Group Name | Presence | Range | IE Type and Reference | Semantics Description |
|-----------------|----------|-------|--------------------------|---------------------------|
| GANSS Signal ID | M | | INTEGER(07,) | Coded as defined in [16]. |

9.2.1.122 GANSS Transmission Time

This IE indicates the GANSS Transmission Time.

| IE/Group name | Presence | Range | IE Type and Reference | Semantics description |
|---------------|----------|-------|-----------------------|---|
| GANSS Day | 0 | | INTEGER(0 8191) | The sequential number of days from the origin of the GNSS system time (indicated by the GANSS_ID given in the Requested Data Value IE) modulo 8192 days (about 22 years). |
| GANSS TOD | М | | INTEGER(0 86399) | GANSS Time of Day in seconds |

9.2.1.122a GANSS Earth Orientation Parameters

| IE/Group Name | Presence | Range | IE Type and Reference | Semantics Description |
|------------------|----------|-------|-----------------------|--|
| t _{EOP} | M | | BIT STRING(16) | EOP data reference time |
| | | | | (seconds) [55] |
| PM_X | M | | BIT STRING (21) | X-axis polar motion value at reference time |
| | | | | (arc-seconds) [55] |
| PM_X_dot | M | | BIT STRING (15) | X-axis polar motion drift at reference time |
| | | | | (arc-seconds/day) [55] |
| PM_Y | M | | BIT STRING (21) | Y-axis polar motion value at reference time |
| | | | | (arc-seconds) [55] |
| PM_Y_dot | М | | BIT STRING (15) | Y-axis polar motion drift at reference time |
| | | | | (arc-seconds/day) [55] |
| ΔUT1 | M | | BIT STRING (31) | UT1-UTC difference at reference time |
| | | | | (seconds) [55] |
| ΔUT1_dot | М | | BIT STRING (19) | Rate of UT1-UTC difference at reference time |
| | | | | (seconds/day) [55] |

9.2.1.122b SBAS ID

This IE defines a specific SBAS.

| IE/Group Name | Presence | Range | IE Type and Reference | Semantics Description |
|---------------|----------|-------|--|-----------------------|
| SBAS ID | M | | ENUMERATED(WAAS, EGNOS, MSAS, GAGAN,) | |

9.2.1.122c GANSS Auxiliary Information

| IE/Group name | Presence | Range | IE Type and | Semantics description |
|---------------|----------|-------|-------------|-----------------------|
| | | | Reference | |

| IE/Group name | Presence | Range | IE Type and Reference | Semantics description |
|----------------------|----------|---------------------------------------|-----------------------|--|
| CHOICE GANSS-ID | | | | |
| >GANSS-ID-1 | | | | This choice may only be present if GANSS ID indicated "Modernized GPS" |
| >>Aux Info List | | 1 <maxgan SSSat></maxgan | | |
| >>>Sat ID | М | | INTEGER(063) | Defined in [16]. |
| >>>Signals Available | М | | BIT STRING(8) | Coded as defined in [16]. |
| >GANSS-ID-3 | | | | This choice may be present if GANSS ID indicated "GLONASS" |
| >>Aux Info List | | 1 <maxgan SSSat></maxgan | | |
| >>>Sat ID | М | | INTEGER(063) | Defined in [16]. |
| >>>Signals Available | М | | BIT STRING(8) | Coded as defined in [16]. |
| >>>Channel Number | M | | INTEGER (-713) | This field indicates the GLONASS carrier frequency number of the satellite identified by <i>Sat ID</i> , as defined in [60]. |

| Range Bound | Explanation |
|-------------|---|
| maxGANSSSat | Maximum number of GANSS satellites for which data is included in this IE. |

9.2.1.122d Additional Ionospheric Model Request

| IE/Group Name | Presence | Range | IE Type and Reference | Semantics Description |
|------------------------------|----------|-------|-----------------------|--------------------------------|
| Additional Ionospheric Model | М | | BIT | Data ID for GANSS Additional |
| Request | | | STRING(2) | Ionospheric Model as defined |
| | | | | in [16], subclause 10.3.7.92b. |

9.2.1.122e Earth Orientation Parameters Request

| IE/Group Name | Presence | Range | IE Type and Reference | Semantics Description |
|--------------------|----------|-------|-----------------------|-----------------------|
| Earth Orientation | M | | BOOLEAN | True means requested. |
| Parameters Request | | | | |

9.2.1.122f GANSS Additional Navigation Models And Time Recovery Request

| IE/Group Name | Presence | Range | IE Type and | Semantics Description |
|----------------------------|----------|-------|-------------|-----------------------|
| - | | _ | Reference | - |
| GANSS Additional | M | | BOOLEAN | True means requested. |
| Navigation Models And Time | | | | |
| Recovery Request | | | | |

9.2.1.122g GANSS Additional UTC Models Request

| IE/Group Name | Presence | Range | IE Type and Reference | Semantics Description |
|--|----------|-------|-----------------------|-----------------------|
| GANSS Additional UTC Models Request | М | | BOOLEAN | True means requested. |

9.2.1.122h GANSS Auxiliary Information Request

| IE/Group Name | Presence | Range | IE Type and Reference | Semantics Description |
|-------------------------------------|----------|-------|-----------------------|-----------------------|
| GANSS Auxiliary Information Request | М | | BOOLEAN | True means requested. |

9.2.1.123 SixtyfourQAM DL Support Indicator

The SixtyfourQAM DL Support Indicator indicates whether the particular cell is capable to support Sixtyfour QAM in DL or not.

| IE/Group Name | Presence | Range | IE Type and | Semantics Description |
|-------------------------|----------|-------|--------------|-----------------------|
| | | | Reference | |
| SixtyfourQAM DL Support | | | ENUMERAT | |
| Indicator | | | ED | |
| | | | (SixtyfourQA | |
| | | | M DĽ | |
| | | | Supported, | |
| | | | SixtyfourQA | |
| | | | M DL Not | |
| | | | Supported) | |

9.2.1.124 RANAP Enhanced Relocation Information Request

This parameter is transparent to the RNSAP. The parameter contains information for the Enhanced Relocation procedure as defined in [2].

| IE/Group Name | Presence | Range | IE Type and Reference | Semantics Description |
|---|----------|-------|--------------------------|-------------------------------------|
| RANAP Enhanced Relocation Information Request | | | BIT STRING | The content is defined in ref. [2]. |

9.2.1.125 RANAP Enhanced Relocation Information Response

This parameter is transparent to the RNSAP. The parameter contains information for the Enhanced Relocation procedure as defined in [2].

| IE/Group Name | Presence | Range | IE Type and Reference | Semantics Description |
|--|----------|-------|--------------------------|-------------------------------------|
| RANAP Enhanced Relocation Information Response | | | BIT STRING | The content is defined in ref. [2]. |

9.2.1.126 Released CN Domain

The parameter indicates the CD Domain(s) which the RNC shall release the related resource for.

| IE/Group Name | Presence | Range | IE Type and Reference | Semantics Description |
|---------------------------|----------|-------|-----------------------|-----------------------|
| CHOICE Released CN Domain | M | | | |
| >PS Domain | | | NULL | |
| >CS Domain | | | NULL | |
| >PS and CS Domain | | | NULL | |

9.2.1.127 Secondary CCPCH system information MBMS

The parameter contains information for the Secondary CCPCH system information MBMS as defined in [16].

| IE/Group Name | Presence | Range | IE Type and Reference | Semantics Description |
|---|----------|-------|--------------------------|--------------------------------------|
| Secondary CCPCH system information MBMS | | | BIT STRING | The content is defined in ref. [16]. |

9.2.1.128 MBSFN Cluster Identity

The parameter is the identifier of a MBSFN cluster in one PLMN.

| IE/Group Name | Presence | Range | IE Type and Reference | Semantics Description |
|------------------------|----------|-------|-----------------------|---------------------------|
| MBSFN Cluster Identity | | | INTEGER | the identifier of a MBSFN |
| | | | (065535) | cluster in one PLMN |

9.2.1.129 MBSFN Scheduling Transmission Time Interval

The parameter is the identifier of an MBSFN Scheduling Transmission Time Interval.

| IE/Group Name | Presence | Range | IE Type and Reference | Semantics Description |
|--|----------|-------|------------------------|-----------------------|
| MBSFN Scheduling Transmission Time Interval | | | INTEGER (4,8,16,32, | Number of TTIs |
| | | | 64,128,256) | |

9.2.1.130 MAC-ehs Reset Timer

The MAC-ehs Reset Timer IE is used as Reset Timer(Treset) described in ref [41] subclause 11.6.4.5.

| IE/Group Name | Presence | Range | IE type and reference | Semantics description |
|---------------------|----------|-------|---------------------------------|---|
| MAC-ehs Reset Timer | | | ENUMERAT ED (1, 2, 3, 4,) | Timer in multiples of T1 values (milliseconds). Used when MAC-ehs reordering queue is reset in CELL_FACH and CELL_PCH |

9.2.1.131 Enhanced FACH Support Indicator

This IE indicates the Enhanced FACH Support. [1.28Mcps TDD – This IE indicates the Enhanced FACH Support in both downlink and uplink.]

| IE/Group Name | Presence | Range | IE Type and Reference | Semantics Description |
|---------------------------------|----------|-------|--------------------------|-----------------------|
| Enhanced FACH Support Indicator | | | NULL | |

9.2.1.132 Enhanced PCH Capability

This IE indicates the UE is capable of Enhanced PCH or not.

| IE/Group Name | Presence | Range | IE Type and Reference | Semantics Description |
|-------------------------|----------|-------|-----------------------|-----------------------|
| Enhanced PCH Capability | | | ENUMERAT ED | |
| | | | (Enhanced | |
| | | | PCH Capable, | |
| | | | Enhanced | |
| | | | PCH Not | |
| | | | Capable) | |

9.2.1.133 Priority Queue Information for Enhanced FACH/PCH

The *Priority Queue Information for Enhanced FACH/PCH* IE provides information associated to HSDPA Priority Queue used for Enhanced FACH and/or Enhanced PCH.

| IE/Group Name | Presence | Range | IE Type and Reference | Semantics Description |
|--------------------------------|----------|---|-----------------------|-----------------------|
| Priority Queue Information | | 1 <maxnoo< td=""><td></td><td></td></maxnoo<> | | |
| | | fPrioQueue | | |
| | | S> | | |
| >Priority Queue ID | M | | 9.2.1.45A | |
| >Scheduling Priority Indicator | M | | 9.2.1.51A | |
| >T1 | M | | 9.2.1.54A | |
| >MAC-ehs Reset Timer | M | | 9.2.1.130 | |
| >Discard Timer | 0 | | 9.2.1.19C | |
| >MAC-hs Window Size | M | | 9.2.1.34C | |
| >Maximum MAC-d PDU Size | M | | MAC PDU | |
| | | | Size | |
| | | | Extended | |
| | | | 9.2.1.34D | |

| Range Bound | Explanation |
|-------------------|-----------------------------------|
| maxnoofPrioQueues | Maximum number of Priority Queues |

9.2.1.134 MIMO Activation Indicator

| IE/Group Name | Presence | Range | IE Type and Reference | Semantics Description |
|---------------------------|----------|-------|--------------------------|-----------------------|
| MIMO Activation Indicator | M | | NULL | |

9.2.1.135 MIMO Mode Indicator

| IE/Group Name | Presence | Range | IE Type and Reference | Semantics Description |
|---------------------|----------|-------|--------------------------|-----------------------|
| MIMO Mode Indicator | | | ENUMERATED | |
| | | | (Activate, | |
| | | | Deactivate) | |

9.2.1.136 DL RLC PDU Size Format

The DL RLC PDU Size Format IE indicates the downlink RLC PDU size format used for a Priority Queue.

| IE/Group Name | Presence | Range | IE Type and Reference | Semantics Description |
|------------------------|----------|-------|-------------------------------|-----------------------|
| DL RLC PDU Size Format | | | ENUMERATED (Fixed RLC PDU | |
| | | | size, Flexible RLC | |
| | | | PDÚ size ,) | |

9.2.1.137 UE Aggregate Maximum Bit Rate

The *UE Aggregate Maximum Bitrate* IE is applicable for all Non-GBR bearers per UE which is defined for the Downlink and the Uplink direction and provided by the CN to the RNC. At least one of the *UE Aggregate Maximum Bit Rate Downlink* IE and *UE Aggregate Maximum Bit Rate Uplink* IE shall be included in the *UE Aggregate Maximum Bit Rate* IE.

| IE/Group Name | Presence | Range | IE type and reference | Semantics description |
|--|----------|-------|---------------------------------|--|
| UE Aggregate Maximum Bit Rate | | | | Desc: Applicable for non-GBR bearers |
| >UE Aggregate Maximum Bit Rate Downlink | 0 | | INTEGER (11,000,00 0,000) | Desc.: This IE indicates the aggregated maximum number of bits delivered by UTRAN and to UTRAN in DL within a period of time, divided by the duration of the period for all non-GBR bearers in one UE. The MBR of non-GBR bearers shall be ignored if this IE present. |
| >UE Aggregate Maximum Bit Rate Uplink | 0 | | INTEGER (11,000,00 0,000) | Desc.: This IE indicates the aggregated maximum number of bits delivered by UTRAN and to UTRAN in UL within a period of time, divided by the duration of the period for all non-GBR bearers in one UE. The MBR of non-GBR bearers shall be ignored if this IE present. |

9.2.1.138 DGNSS Validity Period

This IE defines the validity period of the GNSS differential corrections provided in *DGPS corrections* and *DGANSS corrections* IEs.

| IE/Group Name | Presence | Range | IE Type and Reference | Semantics Description |
|--|----------|-------|--|---|
| UDRE Growth Rate | М | | Enumerated(UDRE growth 1.5, UDRE growth 2, UDRE growth 4, UDRE growth 6, UDRE growth 8, UDRE growth 10, UDRE growth 12, UDRE growth 16) | This field provides an estimate of the growth rate of uncertainty (1- σ) in the corrections. The UDRE at time value specified in the <i>Time</i> of Validity for UDRE Growth Rate field is the value of this field times the value of UDRE provided in DGPS Corrections or DGANSS corrections IE [4]. |
| Time of Validity for UDRE Growth Rate | M | | Enumerated(val20sec, val40sec, val80sec, val160sec, val320sec, val640sec, val1280sec, val2560sec) | This field specifies the time when the UDRE Growth Rate field applies [4]. |

9.2.2 FDD Specific Parameters

This subclause contains parameters that are specific to FDD.

9.2.2.a ACK-NACK Repetition Factor

The ACK-NACK Repetition Factor IE indicates the consecutive repetition of the ACK and NACK.

| IE/Group Name | Presence | Range | IE type and reference | Semantics description |
|---------------------|----------|-------|-----------------------|-----------------------|
| ACK-NACK Repetition | | | INTEGER | Step: 1 |
| Factor | | | (1,4,) | |

9.2.2.b ACK Power Offset

The ACK Power Offset IE indicates Power offset used in the UL between the HS-DPCCH slot carrying HARQ ACK information and the associated DPCCH.

| IE/Group Name | Presence | Range | IE type and reference | Semantics description |
|------------------|----------|-------|-----------------------|--|
| ACK Power Offset | | | INTEGER (08,) | According to mapping in ref. [21] subclause 4.2.1. |

9.2.2.A Active Pattern Sequence Information

Defines the parameters for the compressed mode gap pattern sequence activation. For details see ref. [16].

| IE/Group Name | Presence | Range | IE Type and Reference | Semantics Description |
|---|----------|-----------------------|--|---|
| CM Configuration Change CFN | M | | CFN 9.2.1.9 | |
| Transmission Gap Pattern Sequence Status | | 0 <maxtgps></maxtgps> | | If the group is not present, none of the pattern sequences are activated. |
| >TGPSI Identifier | M | | INTEGER(1. . <maxtgps >)</maxtgps | Establish a reference to the compressed mode pattern sequence. Up to <maxtgps> simultaneous compressed mode pattern sequences can be activated.</maxtgps> |
| >TGPRC | M | | INTEGER(0. .511) | The number of transmission gap patterns within the Transmission Gap Pattern Sequence. 0=Infinity. |
| >TGCFN | М | | CFN 9.2.1.9 | Connection Frame Number of the first frame of the first pattern 1 within the Transmission Gap Pattern Sequence. |

| Range bound | Explanation | |
|-------------|--|--|
| maxTGPS | Maximum number of active pattern sequences. Value 6. | |

9.2.2.B Adjustment Period

Adjustment Period IE defines the period to be used for power balancing.

| IE/Group Name | Presence | Range | IE Type and Reference | Semantics Description |
|-------------------|----------|-------|-----------------------|-----------------------|
| Adjustment Period | | | INTEGER | Unit: Frames |
| | | | (1 256) | |

9.2.2.C Adjustment Ratio

Adjustment Ratio IE (Radj) defines the convergence rate used for the associated Adjustment Period.

| IE/Group Name | Presence | Range | IE Type and Reference | Semantics Description |
|------------------|----------|-------|--------------------------|--|
| Adjustment Ratio | | | INTEGER (0 100) | The Adjustment Ratio is given with a granularity of 0.01 0 -> 0.00 1 -> 0.01 100 -> 1.00 |

9.2.2.Ca Bundling Mode Indicator

The Bundling Mode Indicator indicates whether the bundling shall be done or shall not be done for Iur.

| IE/Group Name | Presence | Range | IE Type and Reference | Semantics Description |
|-------------------------|----------|-------|-----------------------|----------------------------|
| Bundling Mode Indicator | | | ENUMERATED (| The value "Bundling" is |
| _ | | | Bundling, No | applicable only when E-TTI |
| | | | bundling) | indicates "2ms". |

9.2.2.D Cell Capability Container FDD

The Cell Capability Container FDD indicates which functionalities a cell supports.

| IE/Group Name | Presence | Range | IE Type and Reference | Semantics Description |
|---------------------------|----------|-------|-----------------------|---|
| Cell Capability Container | | | BIT STRING | Each bit indicates whether a |
| FDD | | | (32) | cell supports a particular |
| | | | | functionality or not. The |
| | | | | value 1 of a bit indicates that |
| | | | | the corresponding |
| | | | | functionality is supported in a |
| | | | | cell and value 0 indicates |
| | | | | that the corresponding |
| | | | | functionality is not supported in a cell. Each bit is defined |
| | | | | as follows. |
| | | | | The first bit:Reserved. |
| | | | | The second bit: Delayed |
| | | | | Activation Support Indicator. |
| | | | | The third bit: HS-DSCH |
| | | | | Support Indicator. |
| | | | | The fourth bit:Reserved. |
| | | | | The fifth bit: F-DPCH |
| | | | | Support Indicator. |
| | | | | The sixth bit: E-DCH Support |
| | | | | Indicator. |
| | | | | The seventh bit: E-DCH |
| | | | | TTI2ms Support Indicator. The eighth bit: E-DCH |
| | | | | 2sf2and2sf4 and all inferior |
| | | | | SFs Support Indicator. |
| | | | | The ninth bit: E-DCH 2sf2 |
| | | | | and all inferior SFs Support |
| | | | | Indicator. |
| | | | | The tenth bit: E-DCH 2sf4 |
| | | | | and all inferior SFs Support |
| | | | | Indicator. |
| | | | | The eleventh bit: E-DCH sf4 |
| | | | | and all inferior SFs Support |
| | | | | Indicator. The twelveth bit: E-DCH sf8 |
| | | | | and all inferior SFs Support |
| | | | | Indicator. |
| | | | | The thirteenth bit: E-DCH |
| | | | | HARQ IR Combining |
| | | | | Support Indicator. |
| | | | | The fourteenth bit: E-DCH |
| | | | | HARQ Chase Combining |
| | | | | Support Indicator. |
| | | | | The fifteenth bit: Continuous |
| | | | | Packet Connectivity DTX- |
| | | | | DRX Support Indicator. The sixteenth bit: Continuous |
| | | | | Packet Connectivity HS- |
| | | | | SCCH less Support |
| | | | | Indicator. |
| | | | | The seventeenth bit: MIMO |
| | | | | Support Indicator. |
| | | | | The eighteenth bit: |
| | | | | SixteenQAM UL Support |
| | | | | Indicator. |
| | | | | The nineteenth bit: Flexible |
| | | | | MAC-d PDU Size Support |
| | | | | Indicator. |
| | | | | The twentieth bit: F-DPCH |
| | | | | Slot Format Support Indicator. |
| | | | | The twentyfirst bit: |
| | | | | SixtyfourQAM DL Support |
| | | | | Indicator. |
| | | | | The twentysecond bit: |
| | 1 | | | |

| T | | |
|---|---|-----------------------------------|
| | | Flexible E-DCH MAC-d PDU |
| | | Size Support Indicator. |
| | | The twentythird bit: E- |
| | | DPCCH Power Boosting |
| | | Support Indicator. |
| | | The twentytfourth bit: |
| | | SixtyfourQAM DL and MIMO |
| | | |
| | | Combined Support Indicator. |
| | | This bit shall not be set to 1 if |
| | | SixtyfourQAM DL Support |
| | | Indicator is set to 0 or MIMO |
| | | Support Indicator is set to 0. |
| | | The twentyfifth bit: Multi Cell |
| | | Support Indicator |
| | | The twentysixth bit: MBMS |
| | | Support Indicator. |
| | | The twentyseventh bit: TX |
| | | |
| | | Diversity on DL Control |
| | | Channels by MIMO Capable |
| | | UE when MIMO operation is |
| | | Active Support Indicator. |
| | | The twentyeighth bit: Dual |
| | | Band Support Indicator |
| | | The twentyninth bit: Single |
| | | Stream MIMO Support |
| | | Indicator. |
| | | The thirtieth bit: |
| | | |
| | | Preferred Precoding Weight |
| | | Set Restriction Support |
| | | Indicator. (See [16], the |
| | | value 1 indicates preferred) |
| | | |
| | | Note that undefined bits are |
| | | considered as a spare bit |
| | | and spare bits shall be set to |
| | | 0 by the transmitter and shall |
| | | be ignored by the receiver. |
| | | Note that Reserved bits are |
| | | |
| | | not considered as a spare |
| | | bit. They shall however be |
| | | set to 0 by the transmitter |
| | | and shall be ignored by the |
| | | receiver. |
| | • | |

9.2.2.E Cell Portion ID

Cell Portion ID is the unique identifier for a cell portion within a cell. See [11].

| IE/Group Name | Presence | Range | IE Type and Reference | Semantics Description |
|-----------------|----------|-------|--------------------------|-----------------------|
| Cell Portion ID | | | INTEGER | |
| | | | (063,) | |

9.2.2.1 Chip Offset

The Chip Offset is defined as the radio timing offset inside a radio frame. The Chip Offset is used as offset for the DL DPCH relative to the Primary CPICH timing for the DL DPCH or for the F-DPCH.

| IE/Group Name | Presence | Range | IE Type and Reference | Semantics Description |
|---------------|----------|-------|-----------------------|-----------------------|
| Chip Offset | | | INTEGER | Unit: Chips |
| | | | (038399) | |

9.2.2.2 Closed Loop Mode1 Support Indicator

The Closed Loop Mode1 Support Indicator indicates whether the particular cell is capable to support Closed loop mode1 or not

| IE/Group Name | Presence | Range | IE Type and Reference | Semantics Description |
|-------------------------------------|----------|-------|--------------------------|-----------------------|
| Closed Loop Mode1 Support Indicator | | | ENUMERAT ED(Closed | |
| | | | loop mode1 Supported, | |
| | | | Closed loop | |
| | | | mode1 not supported). | |

9.2.2.3 Closed Loop Mode2 Support Indicator

Void.

9.2.2.3A Closed Loop Timing Adjustment Mode

Indicates when the phase/amplitude adjustment is performed in the DL in relation to the receipt of the UL feedback command in case of closed loop mode transmit diversity on DPCH.

| IE/Group Name | Presence | Range | IE Type and | Semantics Description |
|-------------------------------|----------|-------|-------------|-----------------------------|
| | | | Reference | |
| Closed Loop Timing Adjustment | | | ENUMERAT | According to [10] subclause |
| Mode | | | ED(Offset1, | 7.1: |
| | | | Offset2,) | Offset1 = slot(j+1)mod15 |
| | | | | Offset2 = slot(j+2)mod15 |

9.2.2.4 Compressed Mode Method

Void

9.2.2.4A DCH FDD Information

The DCH FDD Information IE provides information for DCHs to be established.

| IE/Group Name | Presence | Range | IE Type and Reference | Semantics Description | Criticality | Assigned Criticality |
|-------------------------------------|----------|-----------------------------------|-----------------------------|--------------------------|-------------|----------------------|
| DCH FDD Information | | 1 <maxno ofDCHs></maxno | Reference | | _ | |
| >Payload CRC Presence Indicator | М | | 9.2.1.42 | | - | |
| >UL FP Mode | М | | 9.2.1.67 | | _ | |
| >ToAWS | М | | 9.2.1.58 | | _ | |
| >ToAWE | М | | 9.2.1.57 | | _ | |
| >DCH Specific Info | | 1 <maxno ofDCHs></maxno | | | _ | |
| >>DCH ID | M | | 9.2.1.16 | | _ | |
| >>TrCH Source Statistics Descriptor | М | | 9.2.1.65 | | _ | |
| >>Transport Format Set | М | | 9.2.1.64 | For the UL. | _ | |
| >>Transport Format Set | М | | 9.2.1.64 | For the DL. | _ | |
| >>BLER | M | | 9.2.1.4 | For the UL. | _ | |
| >>BLER | M | | 9.2.1.4 | For the DL. | _ | |
| >>Allocation/Retention Priority | М | | 9.2.1.1 | | _ | |
| >>Frame Handling Priority | М | | 9.2.1.29 | | _ | |
| >>QE-Selector | М | | 9.2.1.46A | | _ | |
| >>DRAC control | М | | 9.2.2.13 | | _ | |
| >>Guaranteed Rate Information | 0 | | 9.2.1.30M | | YES | ignore |
| >>Traffic Class | М | | 9.2.1.58A | | YES | ignore |
| >>Unidirectional DCH Indicator | 0 | | 9.2.1.68B | | YES | reject |
| >TNL QoS | 0 | | 9.2.1.56A | | YES | ignore |

| Range bound | Explanation |
|-------------|------------------------------------|
| maxnoofDCHs | Maximum number of DCHs for one UE. |

9.2.2.4B E-DCH FDD Information

The E-DCH FDD Information IE provides information for an E-DCH to be established.

| IE/Group Name | Presence | Range | IE Type and Reference | Semantics Description | Criticality | Assigned Criticality |
|--|--------------------------------------|-------|--|---|-------------|-------------------------|
| E-DCH MAC-d Flows Information | М | | 9.2.2.4MC | | _ | |
| HARQ Process Allocation For 2ms Scheduled Transmission Grant | 0 | | HARQ Process Allocation for 2ms TTI 9.2.2.40 | If this IE is not included, scheduled transmission in all HARQ processes is allowed. | ľ | |
| E-DCH Maximum Bitrate | 0 | | 9.2.2.4MG | | - | |
| E-DCH Processing Overload Level | 0 | | 9.2.1.95 | | ı | |
| E-DCH Reference Power Offset | 0 | | 9.2.2.4MI | | _ | |
| E-DCH Power Offset for Scheduling Info | 0 | | 9.2.1.96 | | YES | ignore |
| SixteenQAM UL Operation Indicator | 0 | | 9.2.2.90 | | YES | reject |
| E-AGCH Table Choice | C- SixteenQA M UL Operation | | 9.2.2.61A | If the SixteenQAM UL operation is not configured for this UE, Table 16B for E- AGCH in [9] shall be used. | YES | ignore |

| Condition | Explanation |
|-------------------------|--|
| SixteenQAM UL Operation | The IE shall be present if the SixteenQAM UL Operation Indicator IE is |
| | set to "Activate". |

9.2.2.4C E-DCH FDD Information Response

The *E-DCH FDD Information Response* IE provides information for E-DCH MAC-d flows that have been established or modified. It also provides additional E-DCH information determined within the DRNS.

| IE/Group Name | Presence | Range | IE Type and Reference | Semantics Description | Criticality | Assigned Criticality |
|--|----------|--|--|---|-------------|-------------------------|
| E-DCH MAC-d Flow Specific Information Response | | 1 <maxno ofEDCHM ACdFlows ></maxno | | | _ | |
| >E-DCH MAC-d Flow ID | M | | 9.2.1.91 | If only HARQ Process Allocation For 2ms Scheduled Transmissio n Grant IE and this IE (E-DCH MAC-d Flow ID) are present in the E-DCH FDD Information Response IE, the content of this IE shall be considered invalid | - | |
| >Binding ID | 0 | | 9.2.1.3 | | _ | |
| >Transport Layer Address | 0 | | 9.2.1.62 | | _ | |
| >HARQ Process Allocation For 2ms Non- Scheduled Transmission Grant | 0 | | HARQ Process Allocation for 2ms TTI 9.2.2.40 | | _ | |
| >Transport Bearer Not Setup Indicator | 0 | | 9.2.2.4T | | YES | ignore |
| HARQ Process Allocation For 2ms Scheduled Transmission Grant | 0 | | HARQ Process Allocation for 2ms TTI 9.2.2.40 | | _ | |

| Range bound | Explanation |
|----------------------|--------------------------------------|
| maxnoofEDCHMACdFlows | Maximum number of E-DCH MAC-d flows. |

9.2.2.4D E-DCH FDD DL Control Channel Information

The E-DCH FDD DL Control Channel Information IE provides information for E-DCH specific DL Control Channels to be provided to UE via RRC signalling.

| IE/Group Name | Presence | Range | IE Type | Semantics | Criticality | Assigned |
|--|----------|-------|---|--|-------------|-------------|
| | | | and Reference | Description | | Criticality |
| E-AGCH And E-RGCH/E- HICH FDD Scrambling Code | 0 | | DL Scrambling Code 9.2.2.11 | Scrambling code on which E-AGCH, E-RGCH and E-HICH are transmitted. 0= Primary scrambling code of the cell 115 = Secondary scrambling code | _ | |
| E-AGCH Channelisation Code | 0 | | FDD DL Channelisat ion Code Number 9.2.2.14 | | - | |
| Primary E-RNTI | 0 | | E-RNTI 9.2.1.94 | | | |
| Secondary E-RNTI | 0 | | E-RNTI 9.2.1.94 | | _ | |
| E-RGCH/E-HICH Channelisation Code | М | | FDD DL Channelisat ion Code Number 9.2.2.14 | | - | |
| E-RGCH Signature Sequence | 0 | | INTEGER (0maxnoof SigSeqERG HICH-1) | | - | |
| E-HICH Signature Sequence | 0 | | INTEGER (0maxnoof SigSeqERG HICH-1) | | 1 | |
| Serving Grant Value | 0 | | INTEGÉR (037,38) | (037) indicates E- DCH serving grant index as defined in [41]; index 38 means zero grant | - | |
| Primary/Secondary Grant Selector | 0 | | ENUMERA TED (Primary, Secondary) | Indicates whether the Serving Grant Value is granted with a primary E- RNTI or a secondary E- RNTI | _ | |
| E-RGCH Release Indicator | 0 | | 9.2.2.60 | | | |
| E-RGCH and E-HICH Channelisation Code Validity Indicator | 0 | | 9.2.2.68 | Indicates whether the value of E- RGCH and E- HICH Channelisatio n Code is invalid | YES | ignore |
| Default Serving Grant in DTX Cycle 2 | 0 | | INTEGER (037,38) | Serving Grant value to be | YES | ignore |

| used in DTX- Cycle-2. (037) indicates E- DCH serving grant index as |
|---|
| defined in [32]; index 38 |
| means zero grant |

| Range bound | Explanation |
|----------------------|---|
| maxnoofSigSeqERGHICH | Maximum number Signature Sequences for E-RGCH |
| | / E-HICH |

9.2.2.4E E-DCH RL Indication

Indicates whether a RL is an E-DCH RL.

| IE/Group Name | Presence | Range | IE Type and Reference | Semantics Description |
|---------------------|----------|-------|-----------------------|-----------------------|
| E-DCH RL Indication | | | ENUMERAT | |
| | | | ED(E-DCH, | |
| | | | non E-DCH) | |

9.2.2.4F E-DCH FDD Information To Modify

The E-DCH FDD Information IE provides information for an E-DCH to be modified.

| IE/Group Name | Presence | Range | IE Type and Reference | Semantics Description | Criticality | Assigned Criticality |
|--|----------|--|--|--|-------------|----------------------|
| E-DCH MAC-d Flow Specific Information | | 1 <maxno ofEDCHM ACdFlows ></maxno | Reference | See Note1 below. | _ | |
| >E-DCH MAC-d Flow ID | М | | 9.2.1.91 | | _ | |
| >Allocation/Retention Priority | 0 | | 9.2.1.1 | | _ | |
| >Transport Bearer Request Indicator | M | | 9.2.1.61 | | _ | |
| >TNL QoS | 0 | | 9.2.1.56A | | _ | |
| >Maximum Number of Retransmissions for E- DCH | 0 | | 9.2.1.100 | | _ | |
| >Traffic Class | 0 | | 9.2.1.58A | | _ | |
| >E-DCH HARQ Power Offset FDD | 0 | | 9.2.2.4L | | _ | |
| >E-DCH MAC-d Flow Multiplexing List | 0 | | 9.2.1.89 | | _ | |
| > CHOICE E-DCH grant type | 0 | | | | | |
| >>E-DCH Non- Scheduled Transmission Grant | | | | | | |
| >>>Maximum Number of Bits per MAC-e PDU for Non-scheduled Transmission | М | | 9.2.2.4N | If the Extended Maximum Number of Bits per MAC-e PDU for Non- scheduled Transmission IE is present, this IE shall be ignored. When Maximum MAC-d PDU Size Extended IE is configured for an E-DCH Logical Channel this IE indicates the maximum number of bits per MAC-I PDU. | | |
| >>>HARQ Process Allocation For 2ms Non-Scheduled Transmission Grant | 0 | | HARQ Process Allocation for 2ms TTI 9.2.2.40 | | - | |

| | | T | 00045 | T 147 | \/50 | |
|--|--------------------------------------|---|---|--|--------|--------|
| >>>Extended Maximum Number of Bits per MAC-e PDU for Non- scheduled Transmission | 0 | | 9.2.2.4R | When Maximum MAC-d PDU Size Extended IE is configured for an E-DCH | YES | reject |
| | | | | Logical Channel this IE indicates the extended | | |
| | | | | maximum number of bits per MAC-I PDU. | | |
| >>E-DCH Scheduled | | | NULL | | | |
| Transmission Grant >Bundling Mode Indicator | 0 | | 9.2.2.Ca | | _ | |
| >E-DCH Logical Channel | 0 | | E-DCH | | | |
| To Add | | | Logical Channel Information | | | |
| >E-DCH Logical Channel | | | 9.2.1.92 9.2.1.93 | | _ | |
| To Modify | | | | | | |
| >E-DCH Logical Channel To Delete | | 0< maxnooflo | | | _ | |
| To Delete | | gicalchann els> | | | | |
| >>Logical Channel ID | M | | 9.2.1.97 | | _ | |
| HARQ Process Allocation | 0 | | HARQ | | _ | |
| For 2ms Scheduled Transmission Grant | | | Process Allocation for 2ms TTI 9.2.2.40 | | | |
| E-DCH Maximum Bitrate | 0 | | 9.2.2.4MG | | _ | |
| E-DCH Processing Overload Level | 0 | | 9.2.1.95 | | _ | |
| E-DCH Reference Power Offset | 0 | | 9.2.2.4MI | | _ | |
| MAC-e Reset Indicator | 0 | | 9.2.1.99 | | _ | |
| E-DCH Power Offset for | 0 | | 9.2.1.96 | | YES | ignore |
| Scheduling Info | | | | | | |
| SixteenQAM UL Operation Indicator | 0 | | 9.2.2.90 | | YES | reject |
| E-DCH MAC-d PDU Size Format | 0 | | 9.2.1.91A | | YES | reject |
| E-DCH DL Control Channel Grant Information | | 0 <maxno ofEDCHR Ls></maxno | | | GLOBAL | ignore |
| >E-DCH RL ID | М | | RL ID 9.2.1.49 | | _ | |
| E-AGCH Table Choice | C- SixteenQA M UL Operation | | 9.2.2.61A | If sixteenQAM UL operation is not used in the new configuration for this UE, Table 16B for E-AGCH in [9] shall be used in the new configuration. | YES | ignore |

Note 1: Even if no E-DCH MAC-d Flow Specific Information needs to be modified, one E-DCH MAC-d Flow Information shall be included, which only contains the E-DCH MAC-d Flow ID IE and the Transport BearerRequest Indicator IE set to "Bearer not Requested".

| Condition | Explanation |
|-------------------------|---|
| SixteenQAM UL Operation | The IE shall be present if the SixteenQAM UL Operation Indicator IE |
| | is set to "Activate". |

| Range bound | Explanation |
|------------------------|--|
| maxnoofEDCHMACdFlows | Maximum number of E-DCH MAC-d flows. |
| Maxnooflogicalchannels | Maximum number of Logical Channels |
| maxnoofEDCHRLs | Maximum number of E-DCH RLs for one UE |

9.2.2.4G E-DCH Transport Format Combination Set Information (E-TFCS Information)

Whereas the related Transport Block sizes are standardised in [41] this IE gives details on the referenced Transport Block Size Table, the E-DCH Minimum Set E-TFCI, the Reference E-TFCIs and configuration parameters used for the calculation of the gain factors β_{ec} and β_{ed} defined in [10].

| IE/Group Name | Presence | Range | IE Type and Reference | Semantics Description | Criticality | Assigned Criticality |
|---|----------|---|-----------------------------|--|-------------|-------------------------|
| E-TFCI Table Index | M | | INTEGER (01,, 27) | Indicates which standardised E-TFCS Transport Block Size Table shall be used. The related tables are specified in [41]. | _ | |
| E-DCH Minimum Set E- TFCI | M | | INTEGER (0127) | For the concept of "E-DCH Minimum Set of TFCs" see [41] and [16]. | - | |
| Reference E-TFCI Information | | 1 <maxno ofRefETF Cls></maxno | | | - | |
| >Reference E-TFCI | М | | INTEGER (0127) | | _ | |
| >Reference E-TFCI Power Offset | М | | 9.2.2.4P | If the Extended Reference E- TFCI Power Offset IE is present, this IE shall be ignored | - | |
| >Extended Reference E- TFCI Power Offset | 0 | | 9.2.2.4Q | | YES | reject |
| E-DCH Minimum Set E- TFCI Validity Indicator | 0 | | 9.2.2.69 | Indicates whether the value of E- DCH Minimum Set E-TFCI is invalid | YES | reject |
| E-TFCI Boost Informatiion E-DPDCH Power Interpolation | 0 | | 9.2.2.91 BOOLEAN | True means that the E-DPDCH power interpolation formula shall be applied, False means that the E-DPDCH power extrapolation formula shall be applied for the computation of the gain factor β _{ed} according to [10] | YES YES | reject reject |

| Range Bound | Explanation |
|------------------|---|
| maxnoofRefETFCIs | Maximum number of signalled reference E-TFCIs |

9.2.2.4J E-TTI

The E-TTI parameter indicates the Transmission Time Interval for E-DPCH operation.

| IE/Group Name | Presence | Range | IE Type and Reference | Semantics Description |
|---------------|----------|-------|-----------------------|-----------------------|
| E-TTI | | | ENUMERAT | |
| | | | ED (2ms, | |
| | | | 10ms) | |

9.2.2.4K E-DPCCH Power Offset

The E-DPCCH Power Offset is used to calculate the E-DPCCH gain factor β_{ec} as defined in [10], whereas β_{ec} is related to the power difference between DPCCH and E-DPCCH.

| IE/Group Name | Presence | Range | IE Type and Reference | Semantics Description |
|----------------------|----------|-------|--------------------------|---|
| E-DPCCH Power Offset | | | INTEGER (08) | According to mapping in ref. [21] subclause 4.2.1.3 |

9.2.2.4KA Void

9.2.2.4L E-DCH HARQ Power Offset FDD

The E-DCH HARQ Power Offset FDD is used to calculate the unquantised gain factor for an E-TFC ($\beta_{ed,j,uq}$) as defined in [10].

| IE/Group Name | Presence | Range | IE Type and Reference | Semantics Description |
|-----------------------------|----------|-------|--------------------------|--|
| E-DCH HARQ Power Offset FDD | | | INTEGER (06) | According to mapping in ref. [21] subclause 4.2.1.3. |

9.2.2.4M Void

9.2.2.4MA Void

9.2.2.4MB Void

9.2.2.4MC E-DCH MAC-d Flows Information

The E-DCH MAC-d Flows Information IE is used for the establishment of E-DCH MAC-d flows.

| IE/Group Name | Presence | Range | IE Type and Reference | Semantics Description | Criticality | Assigned Criticality |
|--|----------|--|--|--|-------------|-------------------------|
| E-DCH MAC-d Flow Specific Information | | 1 <maxno ofEDCHM ACdFlows ></maxno | Kelelence | | - | |
| >E-DCH MAC-d Flow ID | М | | 9.2.1.91 | | _ | |
| >Allocation/Retention Priority | 0 | | 9.2.1.1 | | 1 | |
| >TNL QoS | 0 | | 9.2.1.56A | | ı | |
| >Payload CRC Presence Indicator | М | | 9.2.1.42 | | _ | |
| >Maximum Number of Retransmissions for E- DCH | M | | 9.2.1.100 | | _ | |
| >Traffic Class | М | | 9.2.1.58A | | - | |
| >E-DCH HARQ Power Offset FDD | М | | 9.2.2.4L | | - | |
| >E-DCH MAC-d Flow Multiplexing List | 0 | | 9.2.1.89 | | ı | |
| >CHOICE E-DCH grant type | М | | | | 1 | |
| >>E-DCH Non- Scheduled Transmission Grant | | | | | | |
| >>>Maximum Number of Bits per MAC-e PDU for Non-scheduled Transmission | M | | 9.2.2.4N | If the Extended Maximum Number of Bits per MAC-e PDU for Nonscheduled Transmission IE is present, this IE shall be ignored. When Maximum MAC-d PDU Size Extended IE is configured for an E-DCH Logical Channel this IE indicates the maximum number of bits per MAC-I PDU. | Į. | |
| >>>HARQ Process Allocation For 2ms Non-Scheduled Transmission Grant | 0 | | HARQ Process Allocation for 2ms TTI 9.2.2.40 | If this IE is not included, transmission in all HARQ processes is allowed. | - | |

| >>>Extended Maximum Number of Bits per MAC-e PDU for Non- scheduled Transmission | 0 | 9.2.2.4R | When Maximum MAC-d PDU Size Extended IE is configured for an E-DCH Logical Channel this IE indicates the extended maximum number of bits per MAC-I PDU. | YES | reject |
|--|---|----------|---|-----|--------|
| >>E-DCH Scheduled Transmission Grant | | NULL | | | |
| >Bundling Mode Indicator | 0 | 9.2.2.Ca | | _ | |
| >E-DCH Logical Channel Information | M | 9.2.1.92 | | - | |
| >TrCH Source Statistics Descriptor | 0 | 9.2.1.65 | | YES | ignore |

| Range bound | Explanation | |
|----------------------|--------------------------------------|--|
| maxnoofEDCHMACdFlows | Maximum number of E-DCH MAC-d flows. | |

9.2.2.4MD Void

9.2.2.4ME Void

9.2.2.4MF Void

9.2.2.4MG E-DCH Maximum Bitrate

The E-DCH Maximum Bitrate parameter indicates the Maximum Bitrate for an E-DCH.

| IE/Group Name | Presence | Range | IE Type and Reference | Semantics Description |
|-----------------------|----------|-------|-----------------------------------|--|
| E-DCH Maximum Bitrate | | | INTEGER (05742,, 574311498) | Bitrate on transport block level. Unit is kbits per second. |

9.2.2.4MH Void

9.2.2.4MI E-DCH Reference Power Offset

The E-DCH Reference Power Offset is used to estimate the E-DPDCH power from E-TFCI without decoding MAC-e PDUs.

| IE/Group Name | Presence | Range | IE Type and Reference | Semantics Description |
|---------------------------------|----------|-------|--------------------------|--|
| E-DCH Reference Power Offset | | | INTEGER (06) | According to mapping in ref. [21] subclause 4.2.1.3. |

9.2.2.4MJ Void

9.2.2.4N Maximum Number of Bits per MAC-e PDU for Non-scheduled Transmission

The Maximum Number of Bits per MAC-e PDU for Non-scheduled Transmission indicates the maximum numbers of bits allowed to be included in a MAC-e (or MAC-i) PDU per E-DCH MAC-d flow configured for non-scheduled transmissions. If the range of the *Maximum Number of Bits per MAC-e PDU for Non-scheduled Transmission* IE is insufficient to represent the value to be sent to the DRNS, the *Extended Maximum Number of Bits per MAC-e PDU for Non-scheduled Transmission* IE shall be used to represent the value to be sent to the DRNS, see section 9.2.2.4R.

| IE/Group Name | Presence | Range | IE Type and | Semantics Description |
|----------------------------|----------|-------|------------------|-----------------------|
| | | | Reference | |
| Maximum Number of Bits per | | | INTEGER (119982) | |
| MAC-e PDU for Non- | | | | |
| Scheduled Transmission | | | | |

9.2.2.40 HARQ Process Allocation For 2ms TTI

The HARQ Process Allocation for 2ms TTI indicates those HARQ processes that are allowed. MAC-d PDU's for a MAC-d flow are only allowed to be transmitted in those processes for which the bit is set to "1".

| IE/Group Name | Presence | Range | IE Type and Reference | Semantics Description |
|-------------------------------------|----------|-------|-----------------------|---|
| HARQ Process Allocation For 2ms TTI | | | BIT STRING (8) | The first Bit corresponds to HARQ process ID = 0, the second bit corresponds to HARQ process ID = 1, etc. The HARQ process ID for 2ms TTI is defined in [41], chapter 11.8.1.3. |

9.2.2.4P Reference E-TFCI Power Offset

The Reference E-TFCI Power Offset is used to calculate the reference E-TFC gain factor $\beta_{ed,ref}$ as defined in [10]. If the range of the *Reference E-TFCI Power Offset* IE is insufficient to represent the value to be sent to the DRNS, the *Extended Reference E-TFCI Power Offset* IE shall be used to represent the value to be sent to the DRNS, see section 9.2.2.4Q.

| IE/Group Name | Presence | Range | IE Type and Reference | Semantics Description |
|----------------------------------|----------|-------|--------------------------|---|
| Reference E-TFCI Power Offset | | | INTEGER (029) | According to mapping in ref. [21] subclause 4.2.1.3 |

9.2.2.4Q Extended Reference E-TFCI Power Offset

The Extended Reference E-TFCI Power Offset IE shall be used if the range of the Reference E-TFCI Power Offset IE (see section 9.2.2.4P) is insufficient to represent the value of the Reference E-TFCI Power Offset to be sent to the DRNS.

| IE/Group Name | Presence | Range | IE Type and Reference | Semantics Description |
|--|----------|-------|--------------------------|---|
| Extended Reference E-TFCI Power Offset | | | INTEGER (3031,) | According to mapping in ref. [21] subclause 4.2.1.3 |

9.2.2.4R Extended Maximum Number of Bits per MAC-e PDU for Non-scheduled Transmission

The Extended Maximum Number of Bits per MAC-e PDU for Non-scheduled Transmission IE shall be used if the range of the Maximum Number of Bits per MAC-e PDU for Non-scheduled Transmission IE (see section 9.2.2.4N) is insufficient to represent the value of the Maximum Number of Bits per MAC-e (or MAC-i) PDU for Non-scheduled Transmission to be sent to the DRNS.

| IE/Group Name | Presence | Range | IE Type and Reference | Semantics Description |
|-----------------------------|----------|-------|--------------------------|-----------------------|
| Extended Maximum Number of | | | INTEGER | |
| Bits per MAC-e PDU for Non- | | | (1998322978,) | |
| scheduled Transmission | | | | |

9.2.2.4S Transport Bearer Not Requested Indicator

The Transport Bearer Not Requested Indicator parameter indicates that a transport bearer shall not be established or may not to be established for DCH or an E-DCH MAC-d flow.

| IE/Group Name | Presence | Range | IE Type and | Semantics Description |
|----------------------|----------|-------|-------------------|-----------------------|
| | | | Reference | |
| Transport Bearer Not | | | ENUMERATED | |
| Requested Indicator | | | (Transport Bearer | |
| | | | shall not be | |
| | | | Established, | |
| | | | Transport Bearer | |
| | | | may not be | |
| | | | Established) | |

9.2.2.4T Transport Bearer Not Setup Indicator

The Transport Bearer Not Setup Indicator parameter indicates that a transport bearer will not be established for a DCH or an E-DCH MAC-d flow.

| IE/Group Name | Presence | Range | IE Type and | Semantics Description |
|----------------------------|----------|-------|-------------------|-----------------------|
| | | | Reference | |
| Transport Bearer Not Setup | | | ENUMERATED | |
| Indicator | | | (Transport Bearer | |
| | | | Not Setup) | |

9.2.2.5 D-Field Length

Void

9.2.2.6 Diversity Control Field

Void.

9.2.2.7 Diversity Indication

Void.

9.2.2.8 Diversity Mode

Define the diversity mode to be applied.

| IE/Group Name | Presence | Range | IE Type and Reference | Semantics Description |
|----------------|----------|-------|-----------------------|--------------------------------|
| Diversity Mode | | | ENUMERAT | The Diversity Mode IE shall |
| - | | | ED(None, | never be set to "Not Used". If |
| | | | STTD, | received it shall be rejected. |
| | | | Closed loop | |
| | | | mode 1, Not | |
| | | | Used) | |

9.2.2.9 DL DPCH Slot Format

Indicates the slot format used in DPCH in DL, according to ref. [8].

| IE/Group Name | Presence | Range | IE Type and Reference | Semantics Description |
|---------------------|----------|-------|-----------------------|-----------------------|
| DL DPCH Slot Format | | | INTEGER (016,) | |

9.2.2.9A DL DPCH Timing Adjustment

The DL DPCH Timing Adjustment indicates that a timing adjustment of the related radio link is required or that an Initial DL DPCH Timing Adjustment has been performed by the DRNS. It also indicates whether the timing adjustment consists of a timing advance or a timing delay with respect to the SFN timing. The adjustment always consists of 256 chips.

| IE/Group Name | Presence | Range | IE Type and Reference | Semantics Description |
|----------------|----------|-------|-----------------------|--------------------------|
| DL DPCH Timing | | | ENUMERAT | The size of the timing |
| Adjustment | | | ED(timing | adjustment is 256 chips. |
| | | | advance, | |
| | | | timing delay) | |

9.2.2.10 DL Power

Void

9.2.2.10A DL Power Balancing Information

The *DL Power Balancing Information* IE provides information for power balancing to be activated in the relevant RL(s).

| IE/Group Name | Presence | Range | IE Type and Reference | Semantics Description | Criticality | Assigned Criticality |
|--------------------------------|------------------------------|------------------------------------|-----------------------------|----------------------------------|-------------|-------------------------|
| Power Adjustment Type | M | | 9.2.2.28 | | _ | |
| DL Reference Power | C-Common | | DL power 9.2.1.21A | Power on DPCH or on F-DPCH | _ | |
| DL Reference Power Information | C-Individual | 1 <maxnoof RLs></maxnoof | | | _ | |
| >RL ID | M | | 9.2.1.49 | | _ | |
| >DL Reference Power | M | | DL power 9.2.1.21A | Power on DPCH or on F-DPCH | - | |
| Max Adjustment Step | C- CommonOrIn dividual | | 9.2.2.23 | | _ | |
| Adjustment Period | C- CommonOrIn dividual | | 9.2.2.B | | _ | |
| Adjustment Ratio | C- CommonOrIn dividual | | 9.2.2.C | | _ | |

| Condition | Explanation |
|--------------------|---|
| Common | The IE shall be present if the Power Adjustment Type IE is set to |
| | "Common". |
| Individual | The IE shall be present if the Power Adjustment Type IE is set to |
| | "Individual". |
| CommonOrIndividual | The IE shall be present if the Power Adjustment Type IE is set to |
| | "Common" or "Individual". |

| Range Bound | Explanation |
|-------------|---|
| maxnoofRLs | Maximum number of Radio Links for a UE. |

9.2.2.10B DL Power Balancing Activation Indicator

The *DL Power Balancing Activation Indicator* IE indicates that the power balancing is activated in the RL.

| IE/Group Name | Presence | Range | IE Type and Reference | Semantics Description |
|----------------------|----------|-------|--------------------------|-----------------------|
| DL Power Balancing | | | ENUMERATED(DL | |
| Activation Indicator | | | Power Balancing | |
| | | | Activated). | |

9.2.2.10C DL Reference Power Information

The *DL Reference Power Information* IE provides reference power of the power balancing to be used in the relevant RL(s).

| IE/Group Name | Presence | Range | IE Type and | Semantics Description | Criticality | Assigned Criticality |
|-------------------------|----------|--|----------------|--------------------------|-------------|----------------------|
| | | | Reference | - | | |
| Common DL Reference | 0 | | DL power | Power on | - | |
| Power | | | 9.2.1.21A | DPCH or on | | |
| | | | | F-DPCH | | |
| Individual DL Reference | | 0 <maxnoof< td=""><td></td><td></td><td>_</td><td></td></maxnoof<> | | | _ | |
| Power Information | | RLs> | | | | |
| >RL ID | M | | 9.2.1.49 | | _ | |
| >DL Reference Power | M | | DL power | Power on | _ | |
| | | | 9.2.1.21A | DPCH or on | | |
| | | | | F-DPCH | | |

| Range bound | Explanation | | |
|-------------|---------------------------------|--|--|
| maxnoofRLs | Maximum number of RLs for a UE. | | |

9.2.2.10D DL Power Balancing Updated Indicator

The *DL Power Balancing Updated Indicator* IE indicates that the power balancing related parameters is updated in the RL.

| IE/Group Name | Presence | Range | IE Type and Reference | Semantics Description |
|--------------------|----------|-------|--------------------------|-----------------------|
| DL Power Balancing | | | ENUMERATED(DL | |
| Updated Indicator | | | Power Balancing | |
| | | | Updated). | |

9.2.2.11 DL Scrambling Code

DL Scrambling code to be used by the RL. One cell may have multiple DL Scrambling codes available.

| IE/Group Name | Presence | Range | IE Type and Reference | Semantics Description |
|--------------------|----------|-------|-----------------------|---|
| DL Scrambling Code | | | INTEGER (015) | 0= Primary scrambling code of the cell 115= Secondary scrambling code |

9.2.2.12 Downlink Frame Type

Void

9.2.2.12A DPC Mode

The DPC Mode IE indicates the DPC mode to be applied [10].

| IE/Group Name | Presence | Range | IE Type and Reference | Semantics Description |
|---------------|----------|-------|---|---|
| DPC Mode | | | ENUMERAT TED (Mode0, Mode1,) | Mode0: The DRNS shall estimate the UE transmitted TPC command and update the DL power in every slot Mode1: The DRNS shall estimate the UE transmitted TPC command over three slots and shall update the DL power in every three slots |

9.2.2.13 DRAC Control

The possibility to use DRAC control has been removed.

| IE/Group Name | Presence | Range | IE Type and | Semantics Description |
|---------------|----------|-------|-------------|-----------------------------|
| | | | Reference | |
| DRAC Control | | | ENUMERAT | The DRAC Control IE shall |
| | | | ED (Not | never be set to "Not Used". |
| | | | Used, Not- | |
| | | | Requested) | |

9.2.2.13A DSCH FDD Information

Void.

9.2.2.13B DSCH FDD Information Response

Void.

9.2.2.13Bb DSCH-RNTI

Void.

9.2.2.13C FDD DCHs To Modify

The FDD DCHs To Modify IE provides information for DCHs to be modified.

| IE/Group Name | Presence | Range | IE Type and Reference | Semantics Description | Criticality | Assigned Criticality |
|-------------------------------------|----------|-----------------------------------|-----------------------------|--------------------------|-------------|-------------------------|
| FDD DCHs To Modify | | 1 <maxno ofDCHs></maxno | | | _ | |
| >UL FP Mode | 0 | | 9.2.1.67 | | _ | |
| >ToAWS | 0 | | 9.2.1.58 | | _ | |
| >ToAWE | 0 | | 9.2.1.57 | | _ | |
| >Transport Bearer Request Indicator | М | | 9.2.1.61 | | _ | |
| >DCH Specific Info | | 1 <maxno ofDCHs></maxno | | | _ | |
| >>DCH ID | М | | 9.2.1.16 | | _ | |
| >>Transport Format Set | 0 | | 9.2.1.64 | For the UL. | _ | |
| >>Transport Format Set | 0 | | 9.2.1.64 | For the DL. | _ | |
| >>Allocation/Retention Priority | 0 | | 9.2.1.1 | | _ | |
| >>Frame Handling Priority | 0 | | 9.2.1.29 | | _ | |
| >>Not Used | 0 | | NULL | | _ | |
| >>Guaranteed Rate Information | 0 | | 9.2.1.30M | | YES | ignore |
| >>Traffic Class | 0 | | 9.2.1.58A | | YES | ignore |
| >>Unidirectional DCH Indicator | 0 | | 9.2.1.68B | | YES | reject |
| >TNL QoS | 0 | | 9.2.1.56A | | YES | ignore |

| Range bound | Explanation |
|-------------|------------------------------------|
| maxnoofDCHs | Maximum number of DCHs for one UE. |

9.2.2.13D Enhanced DSCH PC

Void.

9.2.2.13E Enhanced DSCH PC Counter

Void.

9.2.2.13F Enhanced DSCH PC Indicator

Void.

9.2.2.13G Enhanced DSCH PC Wnd

Void.

9.2.2.13H Enhanced DSCH Power Offset

Void.

9.2.2.13I Enhanced Primary CPICH Ec/No

Energy per PN chip divided by the total received power spectral density measured on the Primary CPICH by the UE.

| IE/Group Name | Presence | Range | IE Type and Reference | Semantics Description |
|---------------------------------|----------|-------|-----------------------|---|
| Enhanced Primary CPICH Ec/No | | | INTEGER(049) | According to the mapping of the Primary CPICH Ec/lo UE measurement defined in ref. [23] and [24] |

9.2.2.14 FDD DL Channelisation Code Number

The DL Channelisation Code Number indicates the DL Channelisation Code number for a specific DL physical channel.

| IE/Group Name | Presence | Range | IE Type and Reference | Semantics Description |
|--------------------------------------|----------|-------|-----------------------|--|
| FDD DL Channelisation Code Number | | | INTEGER(0. . 511) | According to the mapping in [27]. The maximum value is equal |
| | | | | to the DL spreading factor -1 |

9.2.2.14A FDD DL Code Information

The *FDD DL Code Information* IE provides FDD DL Code information for all DPCHs or for the F-DPCH of one Radio Link.

| IE/Group Name | Presence | Range | IE Type and Reference | Semantics Description | Criticality | Assigned Criticality |
|--|----------|---------------------------------------|-----------------------------|--------------------------|-------------|-------------------------|
| FDD DL Code Information | | 1 <maxnoof DLCodes</maxnoof | | | - | |
| >DL Scrambling Code | M | | 9.2.2.11 | | _ | |
| >FDD DL Channelisation Code Number | М | | 9.2.2.14 | | - | |
| >Transmission Gap Pattern Sequence Scrambling Code Information | 0 | | 9.2.2.47B | | I | |

| Range bound | Explanation | | | |
|----------------|---|--|--|--|
| maxnoofDLCodes | Maximum number of DL Channelisation Codes for | | | |
| | one UE. | | | |

9.2.2.15 FDD S-CCPCH Offset

Void.

9.2.2.16 FDD TPC Downlink Step Size

This parameter indicates step size for the DL power adjustment.

| IE/Group Name | Presence | Range | IE Type and Reference | Semantics Description |
|-----------------------|----------|-------|-----------------------|-----------------------|
| FDD TPC Downlink Step | | | ENUMERAT | |
| Size | | | ED(0.5, 1, | |
| | | | 1.5. 2) | |

9.2.2.16A First RLS Indicator

The First *RLS Indicator* IE indicates if a specific Radio Link and all Radio Links which are part of the same Radio Link Set, shall be considered as the first radio links established towards the UE or not.

| IE/Group Name | Presence | Range | IE Type and Reference | Semantics Description |
|---------------------|----------|-------|-----------------------|-----------------------|
| First RLS Indicator | | | ENUMERAT | |
| | | | ED(first RLS, | |
| | | | not first RLS) | |

9.2.2.17 Gap Position Mode

Void.

9.2.2.18 Gap Period (TGP)

Void.

9.2.2.19 Gap Starting Slot Number (SN)

Void

9.2.2.19a HS-DSCH FDD Information

The HS-DSCH FDD Information IE is used for initial addition of HS-DSCH information to UE Context.

| HS-DSCH MAC-d Flows M | IE/Group Name | Presence | Range | IE Type and Reference | Semantics Description | Criticality | Assigned Criticality |
|--|--|----------|-------|--|---|-------------|-------------------------|
| Serving CC Ser | | М | | 9.2.1.30OA | | _ | • |
| SHEDSCH Physical Layer Category >128 Mogs TDD uplink physical channel capability >Number of Supported Carriers O ENUMERATE D (One-one carrier, One-three carrier, Three-three carrier, Three-three carrier, Chensix carrier, Tree-six carrier, Tree-six carrier, Six-six carrier, Six-six carrier, Six-six carrier, Chensix carrier | | | 1 | | | _ | |
| Layer Category -1 28 Mosp TDD uplink physical channel capability -Number of Supported Carriers O ENUMERATE D (One-one carrier, One-one carrier, One-six carrier, Three-three carrier, One-six carrier, Tree-six carrier, Six-six carrier, CQI Feedback Cycle k CQI Repetition Factor CQICyclek ACK-NACK Repetition ACGI Foedback Cycle k ACGI Reposer of Six carrier, Six-six carri | | | | | | | |
| Physical channel capability Not to be YES reject | Layer Category | | | | | _ | |
| Carriers D (One-one carrier, One-three carrier, Three-three carrier, | physical channel capability | 0 | | 9.2.3.10D | | YES | ignore |
| Physical Layer Category | | 0 | | D (One-one carrier, One- three carrier, Three-three carrier, One- six carrier, Tree-six carrier, Six-six carrier, | | YES | reject |
| MAC-hs Reordering Buffer Size for RLC-UM Size for RLC-UM | | 0 | | 9.2.1.30Oa | | YES | ignore |
| CQI Feedback Cycle k M 9.2.2.24a - | MAC-hs Reordering Buffer | М | | 9.2.1.34Ab | | - | |
| CQI Repetition Factor C-CQICyclek 9.2.2.24c | | М | | 9.2.2.24a | | _ | |
| ACK-NACK Repetition Factor COI Power Offset M 9.2.2.a ACK Power Offset M 9.2.2.b ACK Power Offset M 9.2.2.b NACK Power Offset M 9.2.2.6a HARQ Preamble Mode O 9.2.2.19d HARQ Preamble Mode O 9.2.2.57 MIMO Activation Indicator MIMO Activation Indicator Format Sixtyfour QAM Usage Allowed Indicator UE with enhanced HS-SCCH support indicator UE with enhanced HS-SCCH support indicator UE with enhanced HS-SCCH in consecutive TTIs and, in HS-SCCH-less operation mode the UE supports different HS-SCCH less operation mode the UE supports less operation mode the UE supports (in HS-SCCH-less operation mode the UE supports (in Radio Link Serving CC,) Enhanced HS Serving CC Abort PENUMERATE D (Abort Enhanced HS Serving CC Serving CC,) Setup and Radio Link Addition procedures. YES ignore | | C- | | | | _ | |
| CQI Power Offset M 9.2.2.24b — — — — — — — — — — — — — — — — — — — | | | | 9.2.2.a | | _ | |
| ACK Power Offset M | | М | | 9.2.2.24b | | _ | |
| NACK Power Offset M 9.2.2.26a — HS-SCCH Power Offset O 9.2.2.19d — HS-SCCH Power Offset O 9.2.2.19d — HS-DSCH Mode O 9.2.2.57 YES ignore MIMO Activation Indicator O 9.2.1.134 YES reject HS-DSCH MAC-d PDU Size Format PS-SCH MAC-d PDU Size Format PS-SCH MAC-d PDU Size Size Shall be used. Sixtyfour QAM Usage Allowed Indicator O 9.2.2.79A YES ignore MAC-d PDU Size Size Shall be used. Sixtyfour QAM Usage Allowed Indicator O NULL UE supports enhanced HS-SCCH support indicator UE with enhanced HS-SCCH in consecutive TTIs and, - in HS-SCCH-less operation mode the UE supports HS-SCCH orders SCCH order | | | | | | _ | |
| HS-SCCH Power Offset HARQ Preamble Mode O 9.2.2.57 HS-SCH MAC-d PDU Size HS-DSCH MAC-d PDU Size Format O 9.2.1.300C If not present, "Indexed MAC-d PDU Size Format "Indexed MAC-d PDU Size" shall be used. Sixtyfour QAM Usage Allowed Indicator UE with enhanced HS-SCCH support indicator O NULL UE supports enhanced HS-SCCH in consecutive TTIs and, - in HS-SCCH-less operation mode the UE supports HS-SCCH orders Enhanced HS Serving CC Abort Enhanced HS Serving CC,) UE Support Indicator O SIXTYFOUR MAC-d PDU Size 9.2.1.300C If not present, "Indexed MAC-d PDU Size" shall be used. YES ignore Idex of MAC-d PDU Size Feject Indexed MAC-d PDU Size" shall be used. YES ignore Idex of MAC-d PDU Size" shall be used. YES ignore Indexed HS-SCCH-less operation mode the UE supports HS-SCCH orders SCH orders SCH orders Schall be ignored in Radio Link Radio Link Addition procedures. VES ignore | | | | | | _ | |
| MIMO Activation Indicator O 9.2.1.134 YES reject HS-DSCH MAC-d PDU Size Format 9.2.1.300C If not present, "Indexed MAC-d PDU Size" shall be used. YES reject | | 0 | | | | _ | |
| HS-DSCH MAC-d PDU Size Format Format | HARQ Preamble Mode | 0 | | 9.2.2.57 | | YES | ignore |
| Format Format | | 0 | | 9.2.1.134 | | | |
| Allowed Indicator UE with enhanced HS-SCCH support indicator O NULL UE supports enhanced HS-SCCH functionality: - UE supports different HS-SCCH in consecutive TTIs and, - in HS-SCCH- less operation mode the UE supports HS-SCCH orders Enhanced HS Serving CC Abort Enhanced HS Serving CC,) ENUMERATE D (Abort Enhanced HS Serving CC,) ENUMERATE D (Abort Enhanced HS Serving CC,) Radio Link Addition procedures. UE Support Indicator O 9.2.2.103 YES ignore | | 0 | | 9.2.1.30OC | "Indexed MAC-d PDU Size" shall be | YES | reject |
| SCCH support indicator enhanced HS-SCCH functionality: - UE supports different HS-SCCH in consecutive TTIs and, - in HS-SCCH-less operation mode the UE supports HS-SCCH orders Enhanced HS Serving CC Abort Enhanced HS Serving CC, | | 0 | | 9.2.2.79A | | YES | ignore |
| Enhanced HS Serving CC, Setup and Radio Link Setup and Radio Link Addition procedures. UE Support Indicator O 9.2.2.103 YES ignore | UE with enhanced HS-SCCH support indicator Enhanced HS Serving CC | | | ENUMERATE | enhanced HS-SCCH functionality: - UE supports different HS-SCCH in consecutive TTIs and, - in HS-SCCH-less operation mode the UE supports HS-SCCH orders Shall be | | |
| UE Support Indicator O 9.2.2.103 YES ignore | Abort | | | D (Abort Enhanced HS Serving CC,) | ignored in Radio Link Setup and Radio Link Addition | | |
| | UE Support Indicator Extension | 0 | | 9.2.2.103 | | YES | ignore |

| Power Offset For S-CPICH | 0 | 9.2.2.105 | YES | ignore |
|----------------------------|---|-----------|-----|--------|
| for MIMO Request Indicator | | | | |
| Single Stream MIMO | 0 | 9.2.2.106 | YES | reject |
| Activation Indicator | | | | - |

| Condition | Explanation |
|-----------|--|
| CQICyclek | The IE shall be present if the CQI Feedback Cycle k IE is set to |
| | a value greater than 0. |

9.2.2.19aa HS-DSCH FDD Secondary Serving Information

The *HS-DSCH FDD Secondary Serving Information* IE is used for initial addition of Secondary Serving HS-DSCH information to UE Context and defines the cell specific parameters for the secondary serving HS-DSCH Radio Link.

| IE/Group Name | Presence | Range | IE Type and Reference | Semantics Description | Criticality | Assigned Criticality |
|--|----------|-------|-----------------------|---|-------------|----------------------|
| HS-SCCH Power Offset | 0 | | 9.2.2.19d | | _ | |
| Sixtyfour QAM Usage Allowed Indicator | 0 | | 9.2.2.79A | | _ | |
| MIMO Activation Indicator | 0 | | 9.2.1.119 | | YES | reject |
| Single Stream MIMO Activation Indicator | 0 | | 9.2.2.106 | | YES | reject |
| Diversity Mode | 0 | | 9.2.2.8 | If Diversity mode = "Closed loop mode 1" the procedure shall be rejected. | YES | reject |
| Transmit Diversity Indicator | 0 | | 9.2.2.48 | | YES | reject |

9.2.2.19b HS-DSCH FDD Information Response

The *HS-DSCH FDD Information Response* IE provides information for HS-DSCH MAC-d flows that have been established or modified. It also provides additional HS-DSCH information determined within the DRNS.

| IE/Group Name | Presence | Range | IE Type and Reference | Semantics Description | Criticality | Assigned Criticality |
|---|----------|--|-----------------------------------|--------------------------|-------------|----------------------|
| HS-DSCH MAC-d | | 0 <max< td=""><td></td><td>•</td><td>_</td><td>-</td></max<> | | • | _ | - |
| Flow Specific | | noofMA | | | | |
| Information | | CdFlow | | | | |
| Response | | s> | | | | |
| >HS-DSCH MAC-d Flow ID | M | | 9.2.1.300 | | _ | |
| >Binding ID | 0 | | 9.2.1.3 | | _ | |
| >Transport Layer Address | 0 | | 9.2.1.62 | | _ | |
| >HS-DSCH Initial Capacity Allocation | 0 | | 9.2.1.30Na | | _ | |
| HS-SCCH Specific | | 0 <max< td=""><td></td><td></td><td>_</td><td></td></max<> | | | _ | |
| Information | | noofHS | | | | |
| Response | | SCCHc odes> | | | | |
| >Code Number | M | | INTEGER (0127) | | _ | |
| HS-PDSCH And HS- SCCH Scrambling Code | 0 | | DL Scrambling Code 9.2.2.11 | | _ | |
| Measurement Power Offset | 0 | | 9.2.2.24d | | _ | |
| HARQ Memory Partitioning | 0 | | 9.2.1.116 | | _ | |
| User Plane Congestion Fields Inclusion | 0 | | 9.2.1.70C | | YES | ignore |
| HARQ Preamble Mode Activation Indicator | 0 | | 9.2.2.58 | | YES | ignore |
| MIMO Information Response | 0 | | 9.2.2.78 | | YES | Ignore |
| SixtyfourQAM DL Usage Indicator | 0 | | 9.2.2.79B | | YES | Ignore |
| HS-DSCH TB Size Table Indicator | 0 | | 9.2.2.19G | | YES | ignore |
| Power Offset For S- CPICH for MIMO | 0 | | 9.2.2.104 | | YES | ignore |

| Range bound | Explanation |
|--------------------|----------------------------------|
| maxnoofMACdFlows | Maximum number of MAC-d flows. |
| maxnoofHSSCCHcodes | Maximum number of HS-SCCH codes. |

9.2.2.19ba HS-DSCH FDD Secondary Serving Information Response

The *HS-DSCH FDD Secondary Serving Information Response* IE provides Secondary Serving HS-DSCH information determined within the DRNS.

| IE/Group Name | Presence | Range | IE Type and Reference | Semantics Description | Criticality | Assigned Criticality |
|--|----------|---|-----------------------------------|--------------------------|-------------|----------------------|
| HS-SCCH Specific Secondary Serving Information Response | | 0 <maxn oofHSSC CHcodes ></maxn | | | - | |
| >Code Number | M | | INTEGER (0127) | | - | |
| HS-PDSCH And HS- SCCH Scrambling Code | 0 | | DL Scrambling Code 9.2.2.11 | | - | |
| Measurement Power Offset | 0 | | 9.2.2.24d | | _ | |
| SixtyfourQAM DL Usage Indicator | 0 | | 9.2.2.79B | | _ | |
| HS-DSCH TB Size Table Indicator | 0 | | 9.2.2.19G | | ı | |
| MIMO Information Response | 0 | | 9.2.2.78 | | YES | ignore |

| Range bound | Explanation |
|--------------------|----------------------------------|
| maxnoofHSSCCHcodes | Maximum number of HS-SCCH codes. |

9.2.2.19bb HS-DSCH FDD Secondary Serving Information To Modify

The *HS-DSCH FDD Secondary Serving Information To Modify* IE is used for modification of cell specific Secondary Serving HS-DSCH information in a UE Context.

| IE/Group Name | Presence | Range | IE Type and Reference | Semantics | Criticality | Assigned |
|--|-------------------------|-------|-----------------------------------|---|-------------|-------------|
| 110,00011.0 | | | | Description | | Criticality |
| HS-SCCH Power Offset | 0 | | 9.2.2.19d | | _ | |
| HS-SCCH Code Change Grant | 0 | | 9.2.1.30S | | _ | |
| Sixtyfour QAM Usage Allowed Indicator | 0 | | 9.2.2.79A | | _ | |
| MIMO Mode Indicator | 0 | | 9.2.1.135 | | YES | reject |
| Single Stream MIMO Mode Indicator | 0 | | 9.2.2.107 | | YES | reject |
| Diversity Mode | 0 | | 9.2.2.8 | If Diversity mode = "Closed loop mode 1" the procedure shall be rejected. | YES | reject |
| Transmit Diversity Indicator | C- DiversityM ode | | 9.2.2.48 | | YES | reject |
| Non Cell Specific Tx Diversity | 0 | | ENUMERAT ED (Tx Diversity,) | Value = "Tx Diversity": Diversity Mode and Transmit Diversity Indicator shall be non cell specific. | YES | reject |

| Condition | Explanation |
|---------------|---|
| DiversityMode | The IE shall be present if Diversity Mode IE is present and not |
| | set to "None". |

9.2.2.19bc HS-DSCH FDD Secondary Serving Information To Modify Unsynchronised

The *HS-DSCH FDD Secondary Serving Information To Modify Unsynchronised* IE is used for modification of Secondary Serving HS-DSCH information in a UE Context with the Unsynchronised Radio Link Reconfiguration procedure.

| IE/Group Name | Presence | Range | IE Type and Reference | Semantics Description | Criticality | Assigned Criticality |
|--|----------|-------|-----------------------|--------------------------|-------------|-------------------------|
| HS-SCCH Power Offset | 0 | | 9.2.2.19d | | _ | |
| Sixtyfour QAM Usage Allowed Indicator | 0 | | 9.2.2.79A | | _ | |
| MIMO Mode Indicator | 0 | | 9.2.1.135 | | YES | reject |
| Single Stream MIMO Mode Indicator | 0 | | 9.2.2.107 | | YES | reject |

9.2.2.19c HS-DSCH FDD Update Information

The *HS-DSCH FDD Update Information* IE provides information for HS-DSCH to be updated. At least one IE shall be presented.

| IE/Group name | Presence | Range | IE Type and Reference | Semantic Description | Criticality | Assigned Criticality |
|--------------------------------|----------|-------|-----------------------------|-------------------------|-------------|-------------------------|
| HS-SCCH Code Change Indicator | 0 | | 9.2.1.30R | | _ | |
| CQI Feedback Cycle k | 0 | | 9.2.2.24a | | _ | |
| CQI Repetition Factor | 0 | | 9.2.2.24c | | _ | |
| ACK-NACK Repetition Factor | 0 | | 9.2.2.a | | _ | |
| CQI Power Offset | 0 | | 9.2.2.24b | | _ | |
| ACK Power Offset | 0 | | 9.2.2.b | | _ | |
| NACK Power Offset | 0 | | 9.2.2.26a | | _ | |
| HS-PDSCH Code Change Indicator | 0 | | 9.2.1.30V | | YES | ignore |

9.2.2.19ca HS-DSCH FDD Secondary Serving Update Information

The *HS-DSCH FDD Secondary Serving Update Information* IE provides information for HS-DSCH to be updated. At least one IE shall be presented.

| IE/Group name | Presence | Range | IE Type and Reference | Semantic Description |
|--------------------------------|----------|-------|-----------------------------|---|
| HS-SCCH Code Change Indicator | 0 | | 9.2.1.30R | |
| HS-PDSCH Code Change Indicator | 0 | | 9.2.1.30V | This IE shall never be included. If received it shall be ignored. |

9.2.2.19C HS-DSCH configured indicator

The *HS-DSCH Configured Indicator* IE indicates the configuration of HS-DSCH for the UE. The *HS-DSCH Configured Indicator* IE shall be used for the configuration of the E-DPDCH IQ branch mapping [21].

| IE/Group Name | Presence | Range | IE type and reference | Semantics description |
|------------------------------|----------|-------|---|--|
| HS-DSCH Configured Indicator | | | ENUMERATED (HS- DSCH configured, HS-DSCH not configured) | Indicator of the HS-DSCH configuration for configuration of the E-DPDCHs IQ branch mapping [21]. |

9.2.2.19d HS-SCCH Power Offset

The *HS-SCCH Power Offset* IE indicates the Power offset relative to the pilot bits on the DL DPCCH except when FDPCH is configured. When F-DPCH is configured, the *HS-SCCH Power Offset* IE indicates the Power offset relative to the power of transmitted TPC bits on the F-DPCH.

| IE/Group Name | Presence | Range | IE type and reference | Semantics description |
|----------------------|----------|-------|-----------------------|---------------------------------------|
| HS-SCCH Power Offset | | | INTEGER (0255) | Step 0.25 dB, range -32- +31.75 dB |

9.2.2.19e E-DCH FDD Update Information

The *E-DCH FDD Update Information* IE provides information for E-DCH to be updated. At least one IE shall be present.

| IE/Group Name | Presence | Range | IE Type and Reference | Semantics Description | Criticality | Assigned Criticality |
|---|----------|---|--|--------------------------|-------------|-------------------------|
| E-DCH MAC-d Flow Specific Update Information | | 0 <maxn oofEDCH MACdFlo ws></maxn | | | ŀ | |
| >E-DCH MAC-d Flow ID | M | | 9.2.1.91 | | ı | |
| >HARQ Process Allocation For 2ms Non-Scheduled Transmission Grant | 0 | | HARQ Process Allocation for 2ms TTI 9.2.2.4O | | ľ | |
| HARQ Process Allocation For 2ms Scheduled Transmission Grant | 0 | | HARQ Process Allocation for 2ms TTI 9.2.2.40 | | I | |
| E-DCH DL Control Channel Change Information | | 0 <maxn oofEDCH RLs></maxn | | | GLOBAL | ignore |
| >E-DCH RL ID | М | | RL ID 9.2.1.49 | | - | |

| Range bound | Explanation |
|----------------------|--|
| maxnoofEDCHMACdFlows | Maximum number of E-DCH MAC-d flows. |
| maxnoofEDCHRLs | Maximum number of E-DCH RLs for one UE |

9.2.2.19f HS-DSCH Serving Cell Change Information

The *HS-DSCH Serving Cell Change Information* IE contains information which is used in HS-DSCH Serving Cell change.

| IE/Group Name | Presence | Range | IE Type and Reference | Semantics Description | Criticality | Assigned Criticality |
|--|----------|-------|--|--------------------------|-------------|-------------------------|
| HS-PDSCH RL ID | M | | RL ID 9.2.1.49 | | 1 | |
| HS-DSCH Information | 0 | | HS-DSCH FDD Information 9.2.2.19a | | - | |
| Continuous Packet Connectivity HS-SCCH less Information | 0 | | 9.2.2.74 | | YES | reject |
| Continuous Packet Connectivity DTX-DRX Information | 0 | | 9.2.2.72 | | YES | reject |

9.2.2.19g HS-DSCH Serving Cell Change Information Response

The HS-DSCH Serving Cell Change Information Response IE contains information which is used in HS-DSCH Serving Cell change.

| IE/Group Name | Presence | Range | IE Type and Reference | Semantics Description | Criticality | Assigned Criticality |
|--|----------|-------|-----------------------------|--------------------------|-------------|-------------------------|
| CHOICE Serving Cell Change | | | | | _ | |
| >Successful | | | | | _ | |
| >>HS-DSCH FDD Information Response | М | | 9.2.2.19b | | _ | |
| >>HS-DSCH-RNTI | M | | 9.2.1.30P | | _ | |
| >>Continuous Packet Connectivity HS-SCCH less Information Response | 0 | | 9.2.2.75 | | YES | Ignore |
| >Unsuccessful | | | | | _ | |
| >>Cause | M | | 9.2.1.5 | | _ | |

9.2.2.19ga HS-DSCH Secondary Serving Cell Change Information Response

The *HS-DSCH Secondary Serving Cell Change Information Response* IE contains information which is used in HS-DSCH Secondary Serving Cell change.

| IE/Group Name | Presence | Range | IE Type and Reference | Semantics Description |
|--|----------|-------|--------------------------|-----------------------|
| CHOICE Secondary Serving Cell Change | | | | |
| >Successful | | | | |
| >>HS-DSCH FDD Secondary Serving Information Response | M | | 9.2.2.19ba | |
| >>HS-DSCH-RNTI | М | | 9.2.1.30P | |
| >Unsuccessful | | | | |
| >>Cause | M | | 9.2.1.5 | |

9.2.2.19G HS-DSCH TB Size Table Indicator

The HS-DSCH TB Size Table Indicator IE is used to indicate that octet aligned table [41] shall be used.

| IE/Group Name | Presence | Range | IE Type and Reference | Semantics Description |
|-----------------------|----------|-------|--------------------------|-----------------------|
| HS-DSCH TB Size Table | | | ENUMERATED | |
| Indicator | | | (octet aligned) | |

9.2.2.19h E-DCH Serving Cell Change Information Response

The *E-DCH Serving Cell Change Information Response* IE contains information which is used in E-DCH Serving Cell change.

| IE/Group Name | Presence | Range | IE Type and Reference | Semantics Description |
|----------------------------|----------|---|--------------------------|-----------------------|
| CHOICE Serving Cell Change | | | | |
| >Successful | | | | |
| >>RL Information | | 0 <maxno< td=""><td></td><td></td></maxno<> | | |
| Response | | ofRLs> | | |
| >>>RL ID | M | | 9.2.1.49 | |
| >>>E-DCH FDD DL | M | | 9.2.2.4D | |
| Control Channel | | | | |
| Information | | | | |
| >Unsuccessful | | | | |
| >>Cause | M | | 9.2.1.5 | |

| Range bound | Explanation |
|-------------|----------------------------------|
| maxnoofRLs | Maximum number of RLs for one UE |

9.2.2.20 IB_SG_POS

Void.

9.2.2.21 IB_SG_REP

Void.

9.2.2.21a Inner Loop DL PC Status

The *Inner Loop DL PC Status* IE indicates whether inner loop DL control shall be active or inactive for all radio links for the UE Context.

| IE/Group Name | Presence | Range | IE Type and Reference | Semantics Description |
|-------------------------|----------|-------|------------------------|-----------------------|
| Inner Loop DL PC Status | | | ENUMERAT ED(Active, | |
| | | | Inactive) | |

9.2.2.21b Initial DL DPCH Timing Adjustment Allowed

The *Initial DL DPCH Timing Adjustment Allowed* IE indicates that the DRNS is allowed to perform a timing adjustment (either a timing advance or a timing delay with respect to the SFN timing) when establishing a radio link.

| IE/Group Name | Presence | Range | IE Type and Reference | Semantics Description |
|------------------------|----------|-------|--------------------------|-----------------------|
| Initial DL DPCH Timing | | | ENUMERATED (| |
| Adjustment Allowed | | | initial DL DPCH | |
| | | | Timing Adjustment | |
| | | | Allowed) | |

9.2.2.21A Limited Power Increase

The parameter is used for a more efficient use of the inner loop DL power control for non real time data.

If the limited power increase is used, DRNS shall use the limited power increase algorithm as specified in [10], subclause 5.2.

| IE/Group Name | Presence | Range | IE Type and Reference | Semantics Description |
|------------------------|----------|-------|-----------------------|-----------------------|
| Limited Power Increase | | | ENUMERAT | |
| | | | ED(Used, | |
| | | | Not used ,) | |

9.2.2.21B IPDL FDD Parameters

The IPDL FDD Parameters IE provides the information for the IPDL Configuration applied in FDD mode.

| IE/Group name | Presence | Range | IE Type and Reference | Semantics Description |
|-----------------------|----------|-------|--|-----------------------|
| IP spacing FDD | M | | ENUMERAT ED(5,7,10,1 5,20,30,40,5 0,) | See [10] |
| IP length | М | | ENUMERAT ED(5,10,) | See [10] |
| IP offset | М | | INTEGER(09) | See [10] |
| Seed | М | | INTEGER(063) | See [10] |
| Burst mode parameters | 0 | | 9.2.1.4B | |

9.2.2.21C Length of TFCI2

Void.

9.2.2.21D Void

9.2.2.21E Void

9.2.2.21F Void

9.2.2.22 Max Adjustment Period

Void.

9.2.2.23 Max Adjustment Step

Defines the maximum allowed value for the change of DL power level during a certain number of slots that can be utilised by the downlink power balancing algorithm. *Max Adjustment Step* IE defines a time period, in terms of number of slots, in which the accumulated power adjustments shall be maximum 1 dB. This value does not include the DL inner loop PC adjustment.

| IE/Group Name | Presence | Range | IE Type and Reference | Semantics Description |
|---------------------|----------|-------|-----------------------|-----------------------|
| Max Adjustment Step | | | INTEGER (110) | Slots |

9.2.2.24 Max Number of UL DPDCHs

Maximum number of uplink DPDCHs during the connection. Needed by the rate matching algorithm.

| IE/Group Name | Presence | Range | IE Type and Reference | Semantics Description |
|-------------------------|----------|-------|-----------------------|-----------------------|
| Max Number of UL DPDCHs | | | INTEGER (16) | |

9.2.2.24a CQI Feedback Cycle k

The CQI Feedback Cycle k IE provides the duration of the CQI feedback cycle.

| IE/Group Name | Presence | Range | IE Type and Reference | Semantics Description |
|----------------------|----------|-------|--|---|
| CQI Feedback Cycle k | | | ENUMERAT ED (0, 2, 4, 8, 10, 20, 40, 80, 160,, 16, 32, 64) | Unit ms The allowed values for this IE depend on the configured CQI Repetition Factor and the HS-DSCH configuration as defined in [10]. |

9.2.2.24b CQI Power Offset

The *CQI Power Offset* IE indicates Power offset used in the UL between the HS-DPCCH slots carrying CQI information and the associated DPCCH.

| IE/Group Name | Presence | Range | IE type and reference | Semantics description |
|------------------|----------|-------|-----------------------|--|
| CQI Power Offset | | | INTEGER (08,) | According to mapping in ref. [21] subclause 4.2.1. |

9.2.2.24c CQI Repetition Factor

The CQI Repetition Factor IE indicates the consecutive repetition of the CQI.

| IE/Group Name | Presence | Range | IE type and reference | Semantics description |
|-----------------------|----------|-------|-----------------------|-----------------------|
| CQI Repetition Factor | | | INTEGER | Step: 1 |
| | | | (14) | |

9.2.2.24d Measurement Power Offset

The Measurement Power Offset IE is used as defined in [10] subclause 6A.2.

| IE/Group Name | Presence | Range | IE Type and Reference | Semantics Description |
|--------------------------|----------|-------|--------------------------|--|
| Measurement Power Offset | | | INTEGER (-1226) | Unit: dB Range: -613dB Step: 0.5dB |

9.2.2.24e Maximum Set of E-DPDCHs

The Maximum Set of E-DPDCHs as defined in [9]. Needed by rate matching algorithm.

| IE/Group Name | Presence | Range | IE Type and Reference | Semantics Description |
|-------------------------|----------|-------|--------------------------|-----------------------|
| | | | | |
| Maximum Set of E-DPDCHs | | | ENUMERATED | |
| | | | (vN256, vN128, | |
| | | | vN64, vN32, vN16, | |
| | | | vN8, vN4, v2xN4, | |
| | | | v2xN2, | |
| | | | v2xN2plus2xN4,, | |
| | | | v2xM2plus2xM4) | |

9.2.2.24f Void

9.2.2.24A Min DL Channelisation Code Length

Void

9.2.2.25 Min UL Channelisation Code Length

Minimum UL channelisation code length (spreading factor) of a DPDCH during the connection. Needed by rate matching algorithm.

| IE/Group Name | Presence | Range | IE Type and Reference | Semantics Description |
|-----------------------------------|----------|-------|--|-----------------------|
| Min UL Channelisation Code Length | | | ENUMERAT ED(4,8,16, 32,64,128, 256) | |

9.2.2.26 Multiplexing Position

Multiplexing Position specifies whether fixed or flexible positions of transport channels shall be used in the physical channel.

| IE/Group Name | Presence | Range | IE Type and | Semantics Description |
|-----------------------|----------|-------|-------------|-----------------------|
| | | | Reference | |
| Multiplexing Position | | | ENUMERAT | |
| | | | ED(Fixed, | |
| | | | Flexible) | |

9.2.2.26a NACK Power Offset

The NACK Power Offset IE indicates Power offset used in the UL between the HS-DPCCH slot carrying HARQ NACK information and the associated DPCCH.

| IE/Group Name | Presence | Range | IE type and reference | Semantics description |
|-------------------|----------|-------|-----------------------|--|
| NACK Power Offset | | | INTEGER (08,) | According to mapping in ref. [21] subclause 4.2.1. |

9.2.2.26A Number of DL Channelisation Codes

This parameter notifies DRNS of the number of DL channelisation codes required for the Radio Link(s).

| IE/Group Name | Presence | Range | IE Type and Reference | Semantics Description |
|----------------------|----------|-------|-----------------------|-----------------------|
| Number of DL | | | INTEGER | |
| Channelisation Codes | | | (18) | |

9.2.2.27 Pattern Duration (PD)

Void

9.2.2.27a PC Preamble

Indicates DPDCH power control preamble length see ref. [7].

| IE/Group Name | Presence | Range | IE Type and Reference | Semantics Description |
|---------------|----------|-------|-----------------------|-----------------------|
| PCP Preamble | | | INTEGER (07,) | In number of frames. |

9.2.2.27A PDSCH Code Mapping

Void.

9.2.2.27B Phase Reference Update Indicator

The Phase Reference Update Indicator IE indicates that the phase reference for the radio link needs to be changed.

| IE/Group Name | Presence | Range | IE Type and Reference | Semantics Description |
|----------------------------------|----------|-------|--|-----------------------|
| Phase Reference Update indicator | | | ENUMERATED (Phase Reference needs to be changed) | |

9.2.2.28 Power Adjustment Type

Defines the characteristic of the power adjustment.

| IE/Group Name | Presence | Range | IE Type and Reference | Semantics Description |
|-----------------------|----------|-------|-----------------------|-----------------------|
| Power Adjustment Type | | | ENUMERAT | |
| | | | ED(None, | |
| | | | Common, | |
| | | | Individual) | |

9.2.2.29 Power Control Mode (PCM)

Void.

9.2.2.30 Power Offset

This IE defines a power offset relative to the Downlink transmission power of a DPCH in case the UE Context is configured to use DPCH in the downlink.

| IE/Group Name | Presence | Range | IE Type and Reference | Semantics Description |
|---------------|----------|-------|--------------------------|--|
| Power Offset | | | INTEGER (024) | Unit dB, Step 0.25 dB, Range 06 dB |

9.2.2.31 Power Resume Mode (PRM)

Void.

9.2.2.31A Preamble Signatures

Void.

9.2.2.32 Primary CPICH Ec/No

Energy per chip divided by the power density per band measured on the Primary CPICH by the terminal.

| IE/Group Name | Presence | Range | IE Type and Reference | Semantics Description |
|---------------------|----------|-------|-----------------------|--|
| Primary CPICH Ec/No | | | INTEGER (-30+30) | Unit dB, step 1 dB The value range is typically within the range of -24 dB to 0 dB according to the CPICH Ec/lo UE measurement defined in ref. [23]. |

9.2.2.32A Primary CPICH Usage For Channel Estimation

The Primary CPICH Usage For Channel Estimation IE indicates whether the Primary CPICH may be used for channel estimation or not.

| IE/Group Name | Presence | Range | IE Type and Reference | Semantics Description |
|-------------------------|----------|-------|--------------------------|-----------------------|
| Primary CPICH Usage For | | | ENUMERATED | |
| Channel Estimation | | | (Primary CPICH | |
| | | | may be used, | |
| | | | Primary CPICH | |
| | | | shall not be | |
| | | | used) | |

9.2.2.33 Propagation Delay (PD)

Propagation delay is the one-way propagation delay of the radio signal from the UE to the Node B. If the range of the *Propagation Delay* IE is insufficient to represent the measured value, it shall be set to its maximum value, and the *Extended Propagation Delay* IE (see 9.2.2.33a) shall be used to represent the propagation delay value.

| IE/Group Name | Presence | Range | IE Type and Reference | Semantics Description |
|-------------------|----------|-------|-----------------------|-----------------------------|
| Propagation Delay | | | INTEGER | Unit: Chips. Step: 3 chips. |
| | | | (0255) | 0=0 chips, |
| | | | | 1=3 chips |

9.2.2.33a Extended Propagation Delay

The Extended Propagation delay is the one-way propagation delay of the radio signal from the MS to the Node B. It shall be used if the *Propagation Delay* IE (see 9.2.2.33) cannot represent the measured value, due to range limitation.

| IE/Group Name | Presence | Range | IE Type and Reference | Semantics Description |
|----------------------------|----------|-------|--------------------------|---|
| Extended Propagation Delay | | | INTEGER (2551023) | Continuation of intervals as defined in [23]. Unit: chip Range: 7653069 chips Step: 3 chips |

9.2.2.33A PRACH Minimum Spreading Factor

Void.

9.2.2.34 QE-Selector

Void.

9.2.2.34a Qth Parameter

Void.

9.2.2.34A RACH Sub Channel Numbers

Void.

9.2.2.35 RL Set ID

The RL Set ID uniquely identifies one RL Set within a UE Context.

| IE/Group Name | Presence | Range | IE Type and Reference | Semantics Description |
|---------------|----------|-------|-----------------------|-----------------------|
| RL Set ID | | | INTEGER (031) | |

9.2.2.35a RL Specific E-DCH Information

The RL Specific E-DCH Information IE provides RL specific E-DCH Information.

| IE/Group Name | Presence | Range | IE Type and Reference | Semantics Description | Criticality | Assigned Criticality |
|--|----------|---|-----------------------------|--|-------------|-------------------------|
| RL Specific E-DCH Information | | 1 <maxnoof EDCHMACd Flows></maxnoof | | | _ | |
| >E-DCH MAC-d Flow ID | М | | 9.2.1.91 | | _ | |
| >Binding ID | 0 | | 9.2.1.3 | Shall be ignored if bearer establishment with ALCAP. | - | |
| >Transport Layer Address | 0 | | 9.2.1.62 | Shall be ignored if bearer establishment with ALCAP. | - | |
| >Transport Bearer Not Requested Indicator | 0 | | 9.2.2.4\$ | | YES | ignore |
| E-AGCH Power Offset | 0 | | 9.2.2.61 | | _ | |
| E-RGCH Power Offset | 0 | | 9.2.2.62 | | _ | |
| E-HICH Power Offset | 0 | | 9.2.2.63 | | _ | |

| Range Bound | Explanation |
|----------------------|-------------------------------------|
| maxnoofEDCHMACdFlows | Maximum number of E-DCH MAC-d flows |

9.2.2.35A Received Total Wide Band Power

The parameter indicates the Received total wide band power in a cell, see ref. [11].

| IE/Group Name | Presence | Range | IE Type and Reference | Semantics Description |
|---------------------|----------|-------|-----------------------|-------------------------------|
| Received Total Wide | | | INTEGER(0. | According to mapping in [23]. |
| Band Power | | | .621) | |

9.2.2.36 S-Field Length

Void.

9.2.2.36A Void

9.2.2.37 Scrambling Code Change

Void.

9.2.2.37A Scrambling Code Number

Void.

9.2.2.37B Secondary CCPCH Info

Void.

9.2.2.38 Secondary CCPCH Slot Format

Void.

9.2.2.38A Secondary CPICH Information

The Secondary CPICH Information IE provides the information on the Secondary CPICH when it can be used for channel estimation.

| IE/Group Name | Presence | Range | IE Type and Reference | Semantics Description |
|-----------------------|----------|-------|--------------------------|-----------------------|
| DL Scrambling Code | М | | 9.2.2.11 | |
| FDD DL Channelisation | M | | 9.2.2.14 | |
| Code Number | | | | |

9.2.2.38B Secondary CPICH Information Change

The Secondary CPICH Information Change IE indicates modification of information of the Secondary CPICH for channel estimation.

| IE/Group Name | Presence | Range | IE Type and Reference | Semantics Description |
|---|----------|-------|--------------------------|-----------------------|
| CHOICE Secondary CPICH Information Change | М | | | |
| >New Secondary CPICH | | | | |
| >>Secondary CPICH Information | M | | 9.2.2.38A | |
| >Secondary CPICH Shall Not Be Used | | | NULL | |

9.2.2.38C Serving E-DCH RL

The Serving E-DCH RL IE indicates whether the Serving E-DCH RL is in the DRNS.

| IE/Group Name | Presence | Range | IE Type and Reference | Semantics Description |
|------------------------------------|----------|-------|--------------------------|-----------------------|
| CHOICE Serving E-DCH RL | M | | | |
| >Serving E-DCH RL in this DRNS | | | | |
| >>Serving E-DCH RL ID | М | | RL ID 9.2.1.49 | |
| >Serving E-DCH RL not in this DRNS | | | NULL | |

9.2.2.39 Slot Number (SN)

Void

9.2.2.39a Split Type

Void.

9.2.2.39A SRB Delay

Indicates the number of frames after the PC Preamble period during which transmission of data on some RRC Signalling Bearers shall be prohibited by UE in accordance with ref. [16].

| IE/Group Name | Presence | Range | IE Type and Reference | Semantics Description |
|---------------|----------|-------|-----------------------|-----------------------|
| SRB Delay | | | INTEGER(0. | In number of frames. |
| | | | .7,) | |

9.2.2.40 SSDT Cell Identity

Void.

9.2.2.40A SSDT Cell Identity for EDSCHPC

Void.

9.2.2.41 SSDT Cell Identity Length

Void.

9.2.2.42 SSDT Indication

Void.

9.2.2.43 SSDT Support Indicator

The possibility to use SSDT Support Indicator has been removed.

| IE/Group Name | Presence | Range | IE Type and | Semantics Description |
|------------------------|----------|-------|-------------|-------------------------------|
| | | | Reference | |
| SSDT Support Indicator | | | ENUMERAT | The SSDT Support Indicator |
| | | | ED(Not | IE shall never be set to "Not |
| | | | Used, SSDT | Used". |
| | | | not | |
| | | | supported). | |

9.2.2.44 STTD Indicator

Void.

9.2.2.45 STTD Support Indicator

The STTD Support Indicator indicates whether the STTD can be applied to DL DPCH and F-DPCH in the cell or not.

| IE/Group Name | Presence | Range | IE Type and Reference | Semantics Description |
|------------------------|----------|-------|-----------------------|-----------------------|
| STTD Support Indicator | | | ENUMERAT | |
| STID Support indicator | | | _ | |
| | | | ED(STTD | |
| | | | Supported, | |
| | | | STTD not | |
| | | | Supported). | |

9.2.2.45A Synchronisation Indicator

The *Synchronisation Indicator* IE indicates that Timing Maintained Synchronisation shall be used at start of Radio Link, see also [10].

| IE/Group Name | Presence | Range | IE Type and Reference | Semantics Description |
|---------------------------|----------|-------|---|-----------------------|
| Synchronisation Indicator | | | ENUMERATED (Timing Maintained Synchronisation,) | |

9.2.2.46 TFCI Signalling Mode

This parameter indicates has only one value with any meaning.

| IE/Group Name | Presence | Range | IE Type and Reference | Semantics Description |
|----------------------|----------|-------|-------------------------------------|--|
| TFCI Signalling Mode | | | ENUMERAT ED(Normal, Not Used) | The value "Not Used" shall not be used by the SRNC. The procedure shall be rejected by the DRNC if the value "Not Used" is received. |

9.2.2.46A TFCI PC Support Indicator

Void.

9.2.2.47 Transmission Gap Distance (TGD)

Void.

9.2.2.47A Transmission Gap Pattern Sequence Information

Defines the parameters for the compressed mode gap pattern sequence. For details see [16].

| IE/Group Name | Presence | Range | IE Type and Reference | Semantics Description |
|---|----------|-----------------------|---|---|
| Transmission Gap Pattern Sequence Information | | 1 <maxtgps></maxtgps> | | |
| >TGPSI Identifier | М | | INTEGER(1. . <maxtgps >)</maxtgps | Transmission Gap Pattern Sequence Identifier Establish a reference to the compressed mode pattern sequence. Up to <maxtgps> simultaneous compressed mode pattern sequences can be used.</maxtgps> |
| >TGSN | M | | INTEGER(014) | Transmission Gap Starting Slot Number The slot number of the first transmission gap slot within the TGCFN. |
| >TGL1 | M | | INTEGER(1. .14) | The length of the first Transmission Gap within the transmission gap pattern expressed in number of slots. |
| >TGL2 | 0 | | INTEGER(1. .14) | The length of the second Transmission Gap within the transmission gap pattern. If omitted, then TGL2=TGL1. |
| >TGD | M | | INTEGER (0, 15 269) | Transmission gap distance indicates the number of slots between the starting slots of two consecutive transmission gaps within a transmission gap pattern. If there is only one transmission gap in the transmission gap pattern, this parameter shall be set to 0 (0 = undefined). |
| >TGPL1 | М | | INTEGER(1144,) | The duration of transmission gap pattern 1 in frames. |
| >Not-to-be-used-1 | 0 | | INTEGER(1144,) | This IE shall never be included in the IE group. If received it shall be ignored. |
| >UL/DL mode | M | | ENUMERAT ED(UL only, DL only, UL/DL) | Defines whether only DL, only UL, or combined UL/DL compressed mode is used. |
| >Downlink Compressed Mode Method | C-DL | | ENUMERAT ED(not Used, SF/2, higher layer scheduling,) | Method for generating downlink compressed mode gap The Downlink Compressed Mode Method IE shall never be set to "not Used". |
| >Uplink Compressed Mode Method | C-UL | | ENUMERAT ED(SF/2, higher layer scheduling,) | Method for generating uplink compressed mode gap. |
| >Downlink Frame Type | М | | ENUMERAT ED(A, B,) | Defines if frame type "A" or "B" shall be used in downlink compressed mode. |
| >DeltaSIR1 | M | | INTEGER(030) | Delta in SIR target value to be set in the DRNS during the frame containing the start of the first transmission gap in the transmission gap pattern (without including the effect of the bit-rate increase) Step 0.1 dB, Range 0-3dB |
| >DeltaSIRafter1 | M | | INTEGER (030) | Delta in SIR target value to be set in the DRNS one frame after |

| | | | | the frame containing the start of the first transmission gap in the transmission gap pattern,. Step 0.1 dB, Range 0-3dB |
|-----------------|---|----|-----------------|--|
| >DeltaSIR2 | 0 | == | NTEGER (030) | Delta in SIR target value to be set in the DRNS during the frame containing the start of the second transmission gap in the transmission gap pattern (without including the effect of the bit-rate increase) When omitted, DeltaSIR2 = DeltaSIR1. Step 0.1 dB, Range 0-3dB |
| >DeltaSIRafter2 | 0 | | NTEGER (030) | Delta in SIR target value to be set in the DRNS one frame after the frame containing the start of the second transmission gap in the transmission gap pattern. When omitted, DeltaSIRafter2 = DeltaSIRafter1. Step 0.1 dB, Range 0-3dB |

| Condition | Explanation |
|-----------|---|
| UL | The IE shall be present if the <i>UL/DL mode</i> IE is set to "UL only" or "UL/DL". |
| DL | The IE shall be present if the <i>UL/DL mode</i> IE is set to "DL only" or "UL/DL". |

| Range bound | Explanation | | |
|-------------|---|--|--|
| maxTGPS | Maximum number of transmission gap pattern sequences. | | |

9.2.2.47B Transmission Gap Pattern Sequence Scrambling Code Information

This IE indicates whether or not the alternative scrambling code will be used in the DRNS for the Downlink compressed mode method "SF/2" in the Transmission Gap Pattern Sequence. For details see ref. [16].

| IE/Group Name | Presence | Range | IE Type and Reference | Semantics Description |
|---|----------|-------|--|---|
| Transmission Gap Pattern Sequence Scrambling Code Information | | | ENUMERAT ED(code change, no code change) | Code change = alternative scrambling code will be used. |

9.2.2.48 Transmit Diversity Indicator

The Transmit Diversity Indicator indicates whether Transmit Diversity shall be active or not.

| IE/Group Name | Presence | Range | IE Type and Reference | Semantics Description |
|------------------------------|----------|-------|-----------------------|-----------------------|
| Transmit Diversity Indicator | | | ENUMERAT | |
| - | | | ED(active, | |
| | | | inactive) | |

9.2.2.49 Transmit Gap Length (TGL)

Void

9.2.2.50 Tx Diversity Indicator

The Tx Diversity Indicator indicates if the following conditions are satisfied:

- Primary CPICH is broadcast from two antennas
- STTD is applied to Primary CCPCH
- TSTD is applied to Primary SCH and Secondary SCH

| IE/Group Name | Presence | Range | IE Type and Reference | Semantics Description |
|------------------------|----------|-------|-----------------------|-----------------------|
| Tx Diversity Indicator | | | ENUMERAT | |
| | | | ED(true, | |
| | | | false). | |

9.2.2.50A UE Support Of Dedicated Pilots For Channel Estimation

Void.

9.2.2.50B UE Support Of Dedicated Pilots For Channel Estimation Of HS-DSCH

Void.

9.2.2.51 UL/DL Compressed Mode Selection

Void

9.2.2.52 UL DPCCH Slot Format

Indicates the slot format used in DPCCH in UL, according to ref. [8].

| IE/Group Name | Presence | Range | IE Type and Reference | Semantics Description |
|----------------------|----------|-------|-----------------------|---|
| UL DPCCH Slot Format | | | INTEGER (05,) | Value 5 shall not be used. If value 5 is received, the procedure shall be rejected. |

9.2.2.52A UL DPDCH Indicator for E-DCH operation

This IE indicated whether the requested configuration actually contain an UL DPDCH.

| IE/Group Name | Presence | Range | IE Type and Reference | Semantics Description |
|---------------------------|----------|-------|-----------------------|-----------------------|
| UL DPDCH Indicator for E- | | | ENUMERAT | |
| DCH operation | | | ED (UL- | |
| · | | | DPDCH | |
| | | | present, UL- | |
| | | | DPDCH not | |
| | | | present) | |

9.2.2.53 UL Scrambling Code

The UL Scrambling Code is the scrambling code used by UE. Every UE has its specific UL Scrambling Code.

| IE/Group Name | Presence | Range | IE Type and | Semantics Description |
|---------------------------|----------|-------|------------------------|-----------------------|
| | | | Reference | |
| UL Scrambling Code | M | | INTEGER | |
| Number | | | (0 2 ²⁴ -1) | |
| UL Scrambling Code Length | M | | ENUMERAT | |
| | | | ED(Short, | |
| | | | Long) | |

9.2.2.54 Uplink Delta SIR

Void

9.2.2.55 Uplink Delta SIR After

Void

9.2.2.56 DPC Mode Change Support Indicator

The DPC Mode Change Support Indicator IE indicates that the particular cell is capable to support DPC mode change.

| IE/Group Name | Presence | Range | IE Type and Reference | Semantics Description |
|-------------------------|----------|-------|-----------------------|-----------------------|
| DPC Mode Change Support | | | ENUMERATTE | |
| Indicator | | | D (DPC Mode | |
| | | | Change | |
| | | | Supported) | |

9.2.2.57 HARQ Preamble Mode

The HARQ Preamble Mode IE is used as described as described in ref [10].

| IE/Group Name | Presence | Range | IE Type and Reference | Semantics Description |
|--------------------|----------|-------|--------------------------|-----------------------|
| HARQ Preamble Mode | | | ENUMERATED(mod | "mode0" means HARQ |
| | | | e0, mode1) | Preamble Mode =0 |
| | | | | "mode1" means HARQ |
| | | | | Preamble Mode =1 |

9.2.2.58 HARQ Preamble Mode Activation Indicator

The HARQ Preamble Activation Indicator indicates if the configured HARQ Preamble Mode has been activated in the DRNS.

| IE/Group Name | Presence | Range | IE Type and | Semantics Description |
|----------------------|----------|-------|-------------|-----------------------|
| | | | Reference | |
| HARQ Preamble Mode | | | ENUMERAT | |
| Activation Indicator | | | ED(HARQ | |
| | | | Preamble | |
| | | | Mode | |
| | | | Activated). | |

9.2.2.59 Frequency Band Indicator

The Frequency Band Indicator IE indicates frequency band as defined in [6].

| IE/Group Name | Presence | Range | IE type and | Semantics description |
|--------------------------|----------|-------|-------------|-----------------------|
| | | | reference | |
| Frequency Band Indicator | | | ENUMERAT | |
| | | | ED (Band I, | |
| | | | Band II, | |
| | | | Band III, | |
| | | | Band IV, | |
| | | | Band V, | |
| | | | Band VI, | |
| | | | Band VII, | |
| | | | Band VIII, | |
| | | | Band IX, | |
| | | | Band X, | |
| | | | Band XI, | |
| | | | Band XII, | |
| | | | Band XIII, | |
| | | | Band XIV, | |
| | | | Band XV, | |
| | | | Band XVI, | |
| | | | Band XVII, | |
| | | | Band XVIII, | |
| | | | Band XIX, | |
| | | | Band XX, | |
| | | | Band XXI, | |
| | | | Band | |
| | | | XXII,) | |

9.2.2.60 E-RGCH Release Indicator

Indicates that the E-RGCH is released..

| IE/Group Name | Presence | Range | IE Type and Reference | Semantics Description |
|--------------------------|----------|-------|--------------------------|-----------------------|
| E-RGCH Release Indicator | | | ENUMERATED (E- | |
| | | | RGCH released) | |

9.2.2.61 E-AGCH Power Offset

The *E-AGCH Power Offset* IE indicates the Power offset relative to the pilot bits on the DL DPCCH except when F-DPCH is configured. When F-DPCH is configured, the *E-AGCH Power Offset* IE indicates the Power offset relative to the power of transmitted TPC bits on the F-DPCH.

| IE/Group Name | Presence | Range | IE Type and Reference | Semantics Description |
|---------------------|----------|-------|--------------------------|-----------------------|
| E-AGCH Power Offset | | | INTEGER | Unit: dB |
| | | | (0255,) | Range: -32 +31.75 dB |
| | | | | Step: 0.25 dB |

9.2.2.61A E-AGCH Table Choice

The *E-AGCH Table Choice* IE indicates the choice of the E-AGCH table in[9].

| IE/Group Name | Presence | Range | IE Type and Reference | Semantics Description |
|---------------------|----------|-------|--|--|
| E-AGCH Table Choice | M | | ENUMERATED (Table 16B, Table 16B-1,) | Table 16B indicates the Table 16B: Mapping of Absolute Grant Value in [9] and Table 16B-1 indicates the Table 16B.1: Alternative Mapping of Absolute Grant Value in [9]. |

9.2.2.62 E-RGCH Power Offset

The *E-RGCH Power Offset* IE indicates the Power offset relative to the pilot bits on the DL DPCCH except when F-DPCH is configured. When F-DPCH is configured, the *E-RGCH Power Offset* IE indicates the Power offset relative to the power of transmitted TPC bits on the F-DPCH.

| IE/Group Name | Presence | Range | IE Type and Reference | Semantics Description |
|---------------------|----------|-------|--------------------------|---|
| E-RGCH Power Offset | | | INTEGER (0255,) | Unit: dB Range: -32 +31.75 dB Step: 0.25 dB |

9.2.2.63 E-HICH Power Offset

The *E-HICH Power Offset* IE indicates the Power offset relative to the pilot bits on the DL DPCCH except when F-DPCH is configured. When F-DPCH is configured, the *E-HICH Power Offset* IE indicates the Power offset relative to the power of transmitted TPC bits on the F-DPCH.

| IE/Group Name | Presence | Range | IE Type and Reference | Semantics Description |
|---------------------|----------|-------|--------------------------|----------------------------------|
| E-HICH Power Offset | | | INTEGER (0255,) | Unit: dB Range: -32 +31.75 dB |
| | | | | Step: 0.25 dB |

9.2.2.64 E-RGCH 2-Index-Step Threshold

The *E-RGCH 2-index-step-threshold* IE is used to determine the Serving Grant.

| IE/Group Name | Presence | Range | IE Type and Reference | Semantics Description |
|----------------------------------|----------|-------|--------------------------|--|
| E-RGCH 2-Index-Step Threshold | | | INTEGER (037) | Refers to an index in the "SG-Table" (see [41]). |

9.2.2.65 E-RGCH 3-Index-Step Threshold

The E-RGCH 3-index-step-threshold IE is used to determine the Serving Grant.

| IE/Group Name | Presence | Range | IE Type and Reference | Semantics Description |
|---------------------|----------|-------|-----------------------|--------------------------------|
| E-RGCH 3-Index-Step | | | INTEGER | Refers to an index in the "SG- |
| Threshold | | | (037) | Table" (see [41]). |

9.2.2.66 HARQ Info for E-DCH

The HARQ Info for E-DCH is used to indicate the use of redundancy version (RV) for the EDCH HARQ transmissions.

| IE/Group name | Presence | Range | IE Type and | Semantics description |
|---------------------|----------|-------|------------------|----------------------------------|
| | | | Reference | |
| HARQ Info for E-DCH | | | ENUMERATED (rv0, | "rv0" indicates that the UE will |
| | | | rvtable) | only use E_DCH RV index 0. |
| | | | | "rvtable" indicates that the UE |
| | | | | will use an RSN based RV |
| | | | | index as specified in [9] |

9.2.2.67 DCH Indicator For E-DCH-HSDPA Operation

The DCH Indicator For E-DCH-HSDPA Operation parameter indicates whether *DCH Information* IE should be ignored in the message in which the *DCH Indicator For E-DCH-HSDPA Operation* IE is included.

| IE/Group Name | Presence | Range | IE Type and Reference | Semantics Description |
|--------------------------|----------|-------|--------------------------|-----------------------|
| DCH Indicator For E-DCH- | | | ENUMERATED | |
| HSDPA Operation | | | (DCH not present) | |

9.2.2.68 E-RGCH and E-HICH Channelisation Code Validity Indicator

The *E-RGCH* and *E-HICH* Channelisation Code Validity Indicator parameter indicates if the *E-RGCH/E-HICH* Channelisation Code IE shall be ignored in the *E-DCH FDD DL Control Channel Information* IE in which the *E-RGCH* and *E-HICH* Channelisation Code Validity Indicator IE was included.

| IE/Group Name | Presence | Range | IE Type and Reference | Semantics Description |
|--|----------|-------|--|-----------------------|
| E-RGCH and E-HICH Channelisation Code Validity Indicator | | | ENUMERATED (E-RGCH and E- HICH Channelisation Code not valid) | |

9.2.2.69 E-DCH Minimum Set E-TFCI Validity Indicator

The *E-DCH Minimum Set E-TFCI Validity Indicator* parameter indicates if the *E-DCH Minimum Set E-TFCI* IE shall be ignored in the *E-DCH Transport Format Combination Set Information* IE in which the *E-DCH Minimum Set E-TFCI Validity Indicator* IE was included.

| IE/Group Name | Presence | Range | IE Type and Reference | Semantics Description |
|--|----------|-------|---|-----------------------|
| E-DCH Minimum Set E-TFCI Validity Indicator | | | ENUMERATED (E-DCH Minimum Set E-TFCI not valid) | |

9.2.2.70 Fast Reconfiguration Mode

The Fast Reconfiguration Mode IE is used to notify the DRNS that the SRNC would like to use the activation time "when the UE is detected on the new configuration" as the timing for the reconfiguration.

| IE/Group Name | Presence | Range | IE Type and Reference | Semantics Description |
|---------------------------|----------|-------|--------------------------|-----------------------|
| Fast Reconfiguration Mode | | | ENUMERATED (Fast) | |

9.2.2.71 Fast Reconfiguration Permission

The Fast Reconfiguration Permission IE is used to indicate to the SRNC that the DRNS can apply the activation time "when the UE is detected on the new configuration" for this reconfiguration.

| IE/Group Name | Presence | Range | IE Type and Reference | Semantics Description |
|---------------------------------|----------|-------|--------------------------|-----------------------|
| Fast Reconfiguration Permission | | | ENUMERATED (Allowed) | |

9.2.2.72 Continuous Packet Connectivity DTX-DRX Information

The *Continuous Packet Connectivity DTX-DRX Information* IE defines the parameters used for Continuos Packet Connectivity DTX-DRX operation (see ref. [10]).

| IE/Group Name | Presence | Range | IE Type and Reference | Semantics Description |
|--|----------|-------|--|--|
| UE DTX DRX Offset | М | | INTEGER (0159) | Units of subframes. Offset of the UE DTX and DRX cycles at the given TTI |
| Enabling Delay | M | | ENUMERATED (0, 1, 2, 4, 8, 16, 32, 64, 128) | Units of radio frames |
| DTX Information | | 1 | | |
| >CHOICE E-DCH TTI | М | | | |
| Length | | | | |
| >>2ms | | | | |
| >>>UE DTX Cycle 1 | М | | ENUMERATED (1, 4, 5, 8, 10, 16, 20) | Units of subframes |
| >>>UE DTX Cycle 2 | M | | ENUMERATED (4, 5, 8, 10, 16, 20, 32, 40, 64, 80, 128, 160) | Units of subframes |
| >>>MAC DTX Cycle | М | | ENUMERATED (1, 4, 5, 8, 10, 16, 20) | Units of subframes |
| >>10ms | | | | |
| >>>UE DTX Cycle 1 | М | | ENUMERATED (1, 5, 10, 20) | Units of subframes |
| >>>UE DTX Cycle 2 | М | | ENUMERATED (5, 10, 20, 40, 80, 160) | Units of subframes |
| >>>MAC DTX Cycle | М | | ENUMERATED (5, 10, 20) | Units of subframes |
| >Inactivity Threshold for UE DTX Cycle 2 | M | | ENUMERATED (1, 4, 8, 16, 32, 64, 128, 256) | Units of E-DCH TTIs |
| >UE DTX Long Preamble | М | | ENUMERATED (2,4,15) | Units of slots |
| >MAC Inactivity Threshold | M | | ENUMERATED (1, 2, 4, 8, 16, 32, 64, 128, 256, 512, Infinity) | Units of E-DCH TTIs |
| >CQI DTX Timer | M | | ENUMERATED (0, 1, 2, 4, 8, 16, 32, 64, 128, 256, 512, Infinity) | Units of subframes |
| >UE DPCCH burst1 | М | | ENUMERATED (1, 2, 5) | Units of subframes |
| >UE DPCCH burst2 | М | | ENUMERATED (1, 2, 5) | Units of subframes |
| DRX Information | | 01 | | |
| >UE DRX Cycle | М | | ENUMERATED (4, 5, 8, 10, 16, 20) | Units of subframes |
| >Inactivity Threshold for UE DRX Cycle | М | | ENUMERATED (0, 1, 2, 4, 8, 16, 32, 64, 128, 256, 512) | Units of subframes |
| >Inactivity Threshold for UE Grant Monitoring | М | | ENUMERATED (0, 1, 2, 4, 8, 16, 32, 64, 128, 256) | Units of E-DCH TTIs |
| >UE DRX Grant Monitoring | M | | BOOLEAN | True: DRX Grant Monitoring shall be applied. False: DRX Grant Monitoring shall not be applied. |

9.2.2.73 Continuous Packet Connectivity DTX-DRX Information To Modify

The *Continuous Packet Connectivity DTX-DRX Information To Modify* IE is used for modification of Continuous Packet Connectivity DTX-DRX information in a UE Context. The *Continuous Packet Connectivity DTX-DRX Information To Modify* IE shall include at least one of the following IE.

| IE/Group Name | Presence | Range | IE Type and Reference | Semantics Description |
|---|----------|-------|--|--|
| UE DTX DRX Offset | 0 | | INTEGER (0159) | Units of subframes. Offset of the UE DTX and DRX cycles at the given TTI |
| Enabling Delay | 0 | | ENUMERATED (0, 1, 2, 4, 8, 16, 32, 64, 128) | Units of radio frames |
| CHOICE DTX Information To Modify | 0 | | | |
| >Modify | | | | |
| >>CHOICE E-DCH TTI Length | 0 | | | |
| >>>2ms | | | | |
| >>>UE DTX Cycle 1 | 0 | | ENUMERATED (1, 4, 5, 8, 10, 16, 20) | Units of subframes |
| >>>UE DTX Cycle 2 | 0 | | ENUMERATED (4, 5, 8, 10, 16, 20, 32, 40, 64, 80, 128, 160) | Units of subframes |
| >>>MAC DTX Cycle | 0 | | ENUMERATED (1, 4, 5, 8, 10, 16, 20) | Units of subframes |
| >>>10ms | | | | |
| >>>UE DTX Cycle 1 | 0 | | ENUMERATED (1, 5, 10, 20) | Units of subframes |
| >>>UE DTX Cycle 2 | 0 | | ENUMERATED (5, 10, 20, 40, 80, 160) | Units of subframes |
| >>>MAC DTX Cycle | 0 | | ENUMERATED (5, 10, 20) | Units of subframes |
| >>Inactivity Threshold for UE DTX Cycle 2 | 0 | | ENUMERATED (1, 4, 8, 16, 32, 64, 128, 256) | Units of E-DCH TTIs |
| >>UE DTX Long Preamble | 0 | | ENUMERATED (2,4,15) | Units of slots |
| >>MAC Inactivity Threshold | 0 | | ENUMERATED (1, 2, 4, 8, 16, 32, 64, 128, 256, 512, Infinity) | Units of E-DCH TTIs |
| >>CQI DTX Timer | 0 | | ENUMERATED (0, 1, 2, 4, 8, 16, 32, 64, 128, 256, 512, Infinity) | Units of subframes |
| >>UE DPCCH burst1 | 0 | | ENUMERATED (1, 2, 5) | Units of subframes |
| >>UE DPCCH burst2 | 0 | | ENUMERATED (1, 2, 5) | Units of subframes |
| >Deactivate | | | | |
| CHOICE DRX Information To Modify | 0 | | | |
| >Modify | | | | |
| >>UE DRX Cycle | 0 | | ENUMERATED (4, 5, 8, 10, 16, 20) | Units of subframes |
| >>Inactivity Threshold for UE DRX Cycle | 0 | | ENUMERATED (0, 1, 2, 4, 8, 16, 32, 64, 128, 256, 512) | Units of subframes |
| >>Inactivity Threshold for UE Grant Monitoring | 0 | | ENUMERATED (0, 1, 2, 4, 8, 16, 32, 64, 128, 256) | Units of E-DCH TTIs |
| >>UE DRX Grant Monitoring | 0 | | BOOLEAN | True = DRX Grant Monitoring shall be applied. False = DRX Grant Monitoring shall not be applied. |
| >Deactivate | | | NULL | |

9.2.2.74 Continuous Packet Connectivity HS-SCCH less Information

The *Continuous Packet Connectivity HS-SCCH less Information* IE defines the parameters used for Continuos Packet Connectivity HS-SCCH less operation (see ref. [10]).

| IE/Group Name | Presence | Range | IE Type and Reference | Semantics Description |
|----------------------------------|----------|---|--------------------------------------|---|
| Transport Block Size List | | 1 <maxno ofHS- DSCHTBS sHS- SCCHless ></maxno | | |
| >Transport Block Size Index | M | | INTEGER (1maxnoofHS-DSC HTBSs) | |
| >HS-PDSCH Second Code Support | М | | BOOLÉAN | True = The second HS- PDSCH code shall also be used False = The second HS- PDSCH code shall not be used |

| Range Bound | Explanation |
|-------------------------------|---|
| maxnoofHS-DSCHTBSsHS-SCCHless | Maximum number of HS-DSCH Transport Block Sizes used for HS-SCCH-less operation |
| maxnoofHS-DSCHTBSs | Maximum number of HS-DSCH Transport Block Sizes |

9.2.2.75 Continuous Packet Connectivity HS-SCCH less Information Response

The *Continuous Packet Connectivity HS-SCCH less Information Response* IE provides information for HS-SCCH less operation determined within the Node B (see ref. [10]).

| IE/Group Name | Presence | Range | IE Type and Reference | Semantics Description |
|-------------------------------|----------|-------|---|--|
| HS-PDSCH First Code Index | М | | INTEGER (1maxHS-PDSCHC odeNrComp-1) | Index of first HS-PDSCH code |
| HS-PDSCH Second Code Index | 0 | | INTEGER (1maxHS-PDSCHC odeNrComp-1) | Index of second HS-PDSCH code. See Note 1. |

NOTE 1: The "HS-PDSCH second code index" value is the value of IE "HS-PDSCH First Code Index" incremented by 1.

| Range Bound | Explanation |
|-----------------------|---|
| maxHS-PDSCHCodeNrComp | Maximum number of codes at the defined spreading factor, within the |
| | complete code tree |

9.2.2.75A Continuous Packet Connectivity HS-SCCH Less Deactivate Indicator

The Continuous Packet Connectivity HS-SCCH Less Deactivate Indicator IE is used to deactive HS-SCCH less operation.

| IE/Group Name | Presence | Range | IE Type and Reference | Semantics Description |
|--|----------|-------|--------------------------|-----------------------|
| Continuous Packet Connectivity HS-SCCH Less Deactivate Indicator | M | | NULL | |

9.2.2.76 MIMO Activation Indicator

Void

9.2.2.77 MIMO Mode Indicator

Void

9.2.2.78 MIMO Information Response

| IE/Group Name | Presence | Range | IE Type and Reference | Semantics Description |
|---------------------------------------|----------|-------|---|-----------------------|
| CHOICE Pilot Configuration | M | | | |
| >Primary and Secondary CPICH | | | | |
| >>MIMO S-CPICH Channelisation Code | М | | INTEGER (0255) | |
| >Normal and Diversity Primary CPICH | | | NULL | |
| MIMO N/M Ratio | М | | ENUMERATED (1/2, 2/3, ¾, 4/5, 5/6, 6/7, 7/8, 8/9, 9/10, 1/1,) | |

9.2.2.79 SixtyfourQAM DL Support Indicator

Void.

9.2.2.79A Sixtyfour QAM Usage Allowed Indicator

The *Sixtyfour QAM Usage Allowed Indicator* IE indicates whether the Node B is allowed to use 64 QAM modulation for HS-DSCH transmission or not.

| IE/Group Name | Presence | Range | IE Type and Reference | Semantics Description |
|-----------------------------|----------|-------|--------------------------|-----------------------|
| Sixtyfour QAM Usage Allowed | M | | ENUMERATED | |
| Indicator | | | (Allowed, Not- | |
| | | | Allowed) | |

9.2.2.79B SixtyfourQAM DL Usage Indicator

The SixtyfourQAM DL Usage Indicator IE indicates if the Node B is using 64 QAM modulation for the HS-DSCH transmission, or if the Node B is not using 64 QAM modulation.

| IE/Group Name | Presence | Range | IE Type and Reference | Semantics Description |
|------------------------------------|----------|-------|--|-----------------------|
| SixtyfourQAM DL Usage Indicator | | | ENUMERATED (SixtyfourQAM DL Used, SixtyfourQAM DL Not Used) | |

9.2.2.80 Enhanced FACH Support Indicator

Void.

9.2.2.81 Enhanced PCH Support Indicator

Void.

9.2.2.82 Priority Queue Information for Enhanced FACH/PCH

Void.

9.2.2.83 SixteenQAM UL Information

Void.

9.2.2.84 SixteenQAM UL Information To Modify

Void.

9.2.2.85 F-DPCH Slot Format

The F-DPCH Slot Format IE defines the F-DPCH slot format for the TPC bits, as defined in [8].

| IE/Group Name | Presence | Range | IE Type and Reference | Semantics Description |
|--------------------|----------|-------|--------------------------|-----------------------|
| F-DPCH Slot Format | | | INTEGER (09) | |

9.2.2.86 F-DPCH Slot Format Support Request

| IE/Group Name | Presence | Range | IE Type and Reference | Semantics Description |
|----------------------------|----------|-------|--------------------------|-----------------------|
| F-DPCH Slot Format Support | | | NULL | |
| Request | | | | |

9.2.2.87 Max UE DTX Cycle

The *Max UE DTX Cycle* IE defines the maximum UE DTX cycle supported by the Node B for Continuous Packet Connectivity DTX-DRX operation.

| IE/Group Name | Presence | Range | IE Type and Reference | Semantics Description |
|------------------|----------|-------|--------------------------|-----------------------|
| Max UE DTX Cycle | M | | ENUMERATED (v5, | Units of subframes |
| | | | v10, v20, v40, v64, | |
| | | | v80, v128, v160,) | |

9.2.2.88 Enhanced PCH Capability

Void.

9.2.2.89 MAC-ehs Reset Timer

Void.

9.2.2.90 SixteenQAM UL Operation Indicator

| IE/Group Name | Presence | Range | IE Type and Reference | Semantics Description |
|-------------------------|----------|-------|--------------------------|-----------------------|
| SixteenQAM UL Operation | 0 | | ENUMERATED | |
| Indicator | | | (Activate, | |
| | | | Deactivate) | |

9.2.2.91 E-TFCI Boost Information

| IE/Group Name | Presence | Range | IE Type and Reference | Semantics Description |
|---------------------|--------------------------|-------|--------------------------|---|
| E-TFCI BetaEC Boost | M | | INTEGER (0127,) | E-TFCI threshold beyond which boosting of E-DPCCH is enabled |
| UL Delta T2TP | C-E- TFClboost 127 | | INTEGER (06,) | Total E-DPDCH power across all codes to the combined power of DPCCH and E-DPCCH |

| Condition | Explanation |
|----------------|--|
| E-TFClboost127 | The IE shall be present if the E-TFCI BetaEC Boost |
| | IE value is not set o 127. |

9.2.2.92 Common E-DCH Support Indicator

This IE indicates the Common E-DCH Support.

| IE/Group Name | Presence | Range | IE Type and Reference | Semantics Description |
|--------------------------------|----------|-------|--------------------------|-----------------------|
| Common E-DCH Support Indicator | | | NULL | |

9.2.2.93 Common E-DCH MAC-d Flow Specific Information

The *Common E-DCH MAC-d Flow Specific Information* IE provides information associated to Common E-DCH MAC-d Flow used for Common E-DCH.

| IE/Group Name | Presence | Range | IE Type and Reference | Semantics Description |
|---|----------|--|---------------------------------------|-----------------------|
| Common E-DCH MAC-d Flow Specific Information | | 1 <maxno ofEDCHM ACdFlows ></maxno | | |
| >Common E-DCH MAC-d Flow ID | M | | E-DCH MAC-d flow 9.2.1.91 | |
| >Maximum Number Of Retransmissions For E-DCH | М | | 9.2.1.100 | |
| >E-DCH HARQ Power Offset FDD | М | | 9.2.2.4L | |
| >E-DCH MAC-d Flow Multiplexing List | 0 | | 9.2.1.89 | |
| >Common E-DCH Logical Channel information | M | 1 <maxno oflogicalch annels></maxno | | |
| >>Logical Channel ID | М | | 9.2.1.97 | |
| >>Maximum MAC-d PDU Size Extended | M | | MAC PDU Size Extended 9.2.1.34D | |

| Range bound | Explanation |
|------------------------|-------------------------------------|
| maxnoofEDCHMACdFlows | Maximum number of E-DCH MAC-d Flows |
| maxnooflogicalchannels | Maximum number of logical channels |

9.2.2.94 Counting Information

The Counting Information IE provides counting result for MBMS service for each cell.

| IE/Group Name | Presence | Range | IE Type and Reference | Semantics Description |
|----------------------|----------|---|--------------------------|---|
| Counting Information | | 1 <maxno ofFDDneig hbours></maxno | | |
| >C-ID | M | | 9.2.1.6 | |
| >Counting Result | М | | INTEGER (063) | The number of Ues listen to the MBMS Service. If the number of the UE is more than 63, this IE set to 63. |

| Range bound | Explanation |
|----------------------|---|
| maxnoofFDDneighbours | Maximum number of neighbouring FDD cell for one cell. |

9.2.2.95 Transmission Mode Information

The Transmission Mode Information IE provides transmission mode for MBMS service for each cell.

| IE/Group Name | Presence | Range | IE Type and Reference | Semantics Description |
|----------------------|----------|---|--------------------------|-----------------------|
| Counting Information | | 1 <maxno ofFDDneig hbours></maxno | | |
| >C-ID | M | | 9.2.1.6 | |
| >Transmission Mode | М | | 9.2.1.81 | |

| Range bound | Explanation |
|----------------------|---|
| maxnoofFDDneighbours | Maximum number of neighbouring FDD cell for one cell. |

9.2.2.96 MBMS Neighbouring Cell Information

The parameter contains information for the MBMS p-t-m radio bearer configuration procedure as defined in [16].

| IE/Group Name | Presence | Range | IE Type and Reference | Semantics Description |
|------------------------------------|----------|--|--------------------------|---|
| MBMS Neighbouring Cell Information | | | | |
| >MBMS Concatenated Service List | | 1 <maxlen gthMBMSco ncatservlist s ></maxlen | | TMGI shall be uniquely defined by a reference to this index from the MBMS short transmission identity IE [16] in the L3 Information IE. |
| >>TMGI | M | | 9.2.1.80 | |
| >L3 Information | 0 | | 9.2.1.32 | The IE Contains MBMS COMMON P-T-M RB INFORMATION defined in ref. [16]. |
| >L3 Information | 0 | | 9.2.1.32 | The IE Contains MBMS CURRENT CELL P-T- M RB INFORMATION defined in ref. [16]. |

| Range bound | Explanation |
|------------------------------|--|
| maxlengthMBMSconcatservlists | Maximum length of the concatenated service lists contained in MBMS |
| | MODIFIED SERVICES INFORMATION and the MBMS UNMODIFIED |
| | SERVICES INFORMATION messages defined in ref. [16] |

9.2.2.97 RLC Sequence Number

This parameter indicates the RLC Sequence Number.

| IE/Group Name | Presence | Range | IE Type and Reference | Semantics Description |
|---------------------|----------|-------|--------------------------|-----------------------|
| RLC Sequence Number | | | INTEGER (0127) | |

9.2.2.98 Time Stamp

This parameter indicates the Time Stamp used for Inter-RNC MBMS synchronisation.

| IE/Group Name | Presence | Range | IE Type and Reference | Semantics Description |
|---------------|----------|-------|--------------------------|-----------------------|
| Time Stamp | | | INTEGER (09999) | Units: 10ms |

9.2.2.99 HS-DSCH Preconfiguration Info

The *HS-DSCH Preconfiguration Info* IE provides information of the target cell preconfiguration in the DRNS as defined in [18].

| IE/Group Name | Presence | Range | IE Type and Reference | Semantics Description | Criticality | Assigned Criticality |
|---|----------|--|---------------------------------------|---|-------------|----------------------|
| Sets of HS-SCCH Codes | | 1 <max noofHSD SCH></max | Kererence | Index 1 refers to the serving HS-DSCH cell Index 2 <maxnoofhsdsch> refer to secondary serving HS-DSCH cells in the order as listed in 9.2.2.100 HS-DSCH Preconfiguration Setup. Max index is 2 in this 3GPP release.</maxnoofhsdsch> | E | |
| > HS-SCCH Preconfigured Codes | | 1 <maxn oofHSSC CHcodes</maxn | | | - | |
| >> Code Number | М | | INTEGER (0127) | | _ | |
| > HS-DSCH- RNTI | М | | 9.2.1.31J | | _ | |
| > HS-PDSCH And HS-SCCH Scrambling Code | М | | DL Scramblin g Code 9.2.2.11 | | _ | |
| >SixtyfourQAM DL Support Indicator | 0 | | 9.2.1.123 | | ı | |
| SixtyfourQAMDL UsageIndicator | 0 | | 9.2.2.79B | | - | |
| > HS-DSCH TB Size Table Indicator | 0 | | 9.2.2.19G | | - | |
| > MIMO Information Response | 0 | | 9.2.2.78 | Applicable for multicarrier mode of operation. | YES | ignore |
| HARQ Memory Partitioning | М | | 9.2.1.116 | | _ | |
| E-DCH FDD DL Control Channel Information | 0 | | 9.2.2.4D | For the primary UL frequency in Dual-cell E-DCH mode of operation. | - | |
| HARQ Preamble Mode Activation Indicator | 0 | | 9.2.2.58 | | - | |
| MIMO Information Response | 0 | | 9.2.2.78 | Only applicable for MIMO in singe carrier mode of operation. Shall be ignored in multicarrier mode of operation. | - | |
| Continuous Packet Connectivity HS- SCCH less Information Response | 0 | | 9.2.2.75 | | ı | |
| Power Offset For S- CPICH for MIMO | 0 | | 9.2.2.104 | | YES | ignore |
| Additional E-DCH Preconfiguration Information | | 0 <maxn oofEDCH -1></maxn | | For E-DCH on multiple frequencies in this DRNS. E-DCH on Secondary uplink frequency – max 1 in this 3GPP release. Index 1 correspond to the secondary serving HS-DSCH cells with index 2 in the IE Sets of HS-SCCH Codes. The list is | EACH | ignore |

| | | | in the order as listed in 9.2.2.100 HS-DSCH Preconfiguration Setup. | | |
|-----------------|---|----------|---|---|--|
| >E-DCH FDD DL | M | 9.2.2.4D | For the secondary UL | - | |
| Control Channel | | | frequency In Dual-cell E- | | |
| Information | | | DCH mode of operation. | | |

| Range bound | Explanation |
|--------------------|---|
| maxnoofHSSCCHcodes | Maximum number of HS-SCCH codes |
| maxnoofHSDSCH | Maximum number of Primary Serving plus Secondary Serving HS-DSCH cells for one UE |
| maxnoofEDCH-1 | Maximum number of uplink frequencies -1 for E-DCH for one UE |

9.2.2.100 HS-DSCH Preconfiguration Setup

The *HS-DSCH Preconfiguration Setup* IE indicates that the DRNS shall preconfigure set(s) of HS-SCCH codes and may contain a list of secondary serving HS-DSCH cells to be preconfigured for Enhanced Service Cell Change. The Cell Change procedure for Dual Cell operation is described in [63]

| IE/Group Name | Prese nce | Range | IE Type and Reference | Semantics Description | Criticality | Assigned Criticality |
|---|--------------|---|---|---|-------------|----------------------|
| MAC-hs/ehs reset scheme | M | | ENUMERAT ED (Always, Inter NodeB Change) | MAC-hs/ehs reset handling at enhanced HS serving cell change: "Always" means always reset "Inter NodeB Change" means Only reset at inter Node B cell change | - | |
| HS-DSCH Physical Layer Category | M | | 9.2.1.30Oa | | _ | |
| MAC-hs Reordering Buffer Size for RLC-UM | М | | 9.2.1.34Ab | | _ | |
| Secondary Cells | | 0 <maxn oofHSDS CH-1></maxn | | Preconfigured secondary serving HS-DSCH cell. maxnoofHSDSCH-1 is max 1 in this 3GPP release. | _ | |
| >Secondary C-ID | M | | 9.2.1.9 | C-ID of the preconfigured secondary serving HS-DSCH cell | - | |
| >Num Secondary HS- SCCH Codes | 0 | | INTEGER (1maxnoofH SSCCHcode s) | For the secondary serving HS-DSCH cell | _ | |
| >Sixtyfour QAM Usage Allowed Indicator | 0 | | 9.2.2.79A | For the secondary serving HS-DSCH cell | _ | |
| >MIMO Activation Indicator | 0 | | 9.2.1.134 | For the secondary serving HS-DSCH cell | YES | ignore |
| >E-DCH Indicator | 0 | | NULL | The secondary serving HS-DSCH cell shall be pre- configured with E- DCH. | YES | ignore |
| Num Primary HS-SCCH Codes | 0 | | INTEGER (1 maxnoofHSS CCHcodes) | For the primary serving HS-DSCH cell | - | |
| MIMO Activation Indicator | 0 | | 9.2.1.134 9.2.1.134 | In multicarrier mode of operation the IE is for the serving HS- DSCH cell | | |
| HS-DSCH MAC-d PDU Size Format | 0 | | 9.2.1.30OC | If not present, "Indexed MAC-d PDU Size" shall be assumed. | - | |
| Sixtyfour QAM Usage Allowed Indicator | 0 | | 9.2.2.79A | For the serving HS- DSCH cell | _ | |
| UE with enhanced HS- SCCH support indicator | 0 | | NULL | UE supports enhanced HS-SCCH functionality: - UE supports different HS-SCCH in consecutive TTIs and, - in HS-SCCH-less operation mode the UE supports HS- SCCH orders | - | |
| Continuous Packet Connectivity HS-SCCH less Information | 0 | | 9.2.2.74 | | _ | |

| UE Support Indicator | 0 | 9.2.2.103 | YES | ignore |
|------------------------|---|-----------|-----|--------|
| Extension | | | | |
| Power Offset For S- | 0 | 9.2.2.105 | YES | ignore |
| CPICH for MIMO Request | | | | |
| Indicator | | | | |

| Range bound | Explanation |
|--------------------|--|
| maxnoofHSDSCH-1 | Maximum number of Secondary Serving HS-DSCH cells for one UE |
| maxnoofHSSCCHcodes | Maximum number of HS-SCCH codes |

9.2.2.101 Secondary Serving Cell List

This *Secondary Serving Cell List* IE identifies the possible secondary serving HS-DSCH cells for a Multi Cell/Dual-Band capable cell that is able to serve as a serving HS-DSCH cell.

| IE/Group Name | Presence | Range | IE Type and Reference | Semantics Description |
|---|----------|--|--------------------------|-------------------------------------|
| Possible Secondary Serving Cell List | | 1 <maxno ofHSDSC H-1></maxno | | For secondary serving HS-DSCH cell. |
| >Possible Secondary Serving Cell | М | | C-ID 9.2.1.9 | |

| Range bound | Explanation |
|-----------------|---|
| maxnoofHSDSCH-1 | Maximum number of Secondary Serving HS-DSCH cells for one UE. |

9.2.2.102 Minimum Reduced E-DPDCH Gain Factor

The minimum gain factor ($\beta_{ed,k,reduced,min}$) defined in [10].

| IE/Group Name | Presence | Range | IE Type and Reference | Semantics Description |
|-------------------------|----------|-------|--------------------------|-----------------------|
| Minimum Reduced E-DPDCH | | | ENUMERATED | |
| Gain Factor | | | (8/15, 11/15, 15/15, | |
| | | | 21/15, 30/15, 42/15, | |
| | | | 60/15, 84/15,) | |

9.2.2.103 UE Support Indicator Extension

The UE Support Indicator Extension IE is used to indicate the support level in the UE for optional HSDPA functions to the DRNS.

| IE/Group Name | Presence | Range | IE Type and | Semantics Description |
|--------------------------------|----------|-------|-----------------|--|
| | | | Reference | |
| UE support indicator extension | | | BIT STRING (32) | Each bit indicates whether the UE supports a particular HSDPA function or not. The value 1 of a bit indicates that the corresponding functionality is supported in the UE and value 0 indicates that the corresponding functionality is not supported in the UE. Each bit is defined as follows: the first bit: Different HS-SCCH In Consecutive TTIs Support Indicator, the second bit: HS-SCCH orders in HS-SCCH-less Operation Support Indicator. Note that undefined bits are considered as a spare bit and spare bits shall be set to 0 by the transmitter and shall be ignored by the receiver. |

9.2.2.104 Power Offset For S-CPICH for MIMO

The *Power Offset For S-CPICH for MIMO* IE indicates the the relative transmit power of the S-CPICH compared to the primary CPICH transmit power, when S-CPICH is used as a phase reference for a second transmit antenna in MIMO mode [10].

| IE/Group Name | Presence | Range | IE Type and Reference | Semantics Description |
|-----------------------------------|----------|-------|--------------------------|-----------------------|
| Power Offset For S-CPICH for MIMO | | | INTEGER(-6 0) | Offset in dB |

9.2.2.105 Power Offset For S-CPICH for MIMO Request Indicator

The *Power Offset For S-CPICH for MIMO Request Indicator* IE is present when the SRNC needs the DRNS to supply, if possible, the *Power Offset For S-CPICH for MIMO* IE when S-CPICH is used as a phase reference for a second transmit antenna in MIMO mode [10].

| IE/Group Name | Presence | Range | IE Type and Reference | Semantics Description |
|---|----------|-------|--------------------------|-----------------------|
| Power Offset For S-CPICH for MIMO Request Indicator | | | NULL | |

9.2.2.106 Single Stream MIMO Activation Indicator

| IE/Group Name | Presence | Range | IE Type and Reference | Semantics Description |
|--|----------|-------|--------------------------|-----------------------|
| Single Stream MIMO Activation Indicator | М | | NULL | |

9.2.2.107 Single Stream MIMO Mode Indicator

| IE/Group Name | Presence | Range | IE Type and Reference | Semantics Description |
|-------------------------|----------|-------|--------------------------|-----------------------|
| Single Stream MIMO Mode | | | ENUMERATED | |
| Indicator | | | (Activate, | |
| | | | Deactivate) | |

9.2.2.108 HS-DSCH MAC-ehs Format

Void.

9.2.2.109 Activation Information

The *Activation Information* IE defines the local activation state of the secondary uplink frequency of the UE in Dual Cell E-DCH operation.

| IE/Group Name | Presence | Range | IE Type and Reference | Semantics Description |
|------------------------|----------|--------------------------------------|--|--|
| Activation Information | | 1 <maxnoo fEDCH-1></maxnoo | For secondary E-DCH. Max 1 in this 3GPP release. | |
| >Uu Activation State | М | | ENUMERATED (Activated, De-activated,) | The activation state of the secondary UL frequency |

| Range Bound | Explanation |
|---------------|--|
| maxnoofEDCH-1 | Maximum number of uplink frequencies -1 for E-DCH for one UE |

9.2.2.110 Additional E-DCH FDD Setup Information

| IE/Group Name | Presence | Range | IE Type and Reference | Semantics Description | Criticality | Assigned Criticality |
|---|----------|-------|-----------------------|--------------------------|-------------|----------------------|
| UL DPCH Information | | 1 | | | _ | |
| >UL Scrambling Code | М | | 9.2.2.53 | | _ | |
| >UL SIR Target | 0 | | UL SIR 9.2.1.69 | | _ | |
| Additional E-DCH RL Specific Information To Setup | М | | 9.2.2.115 | | _ | |
| Additional E-DCH FDD Information | 0 | | 9.2.2.112 | | _ | |
| F-DPCH Information | | 1 | | | _ | |
| >FDD TPC DL Step Size | М | | 9.2.2.16 | | _ | |
| >Limited Power Increase | М | | 9.2.2.21A | | _ | |
| >Inner Loop DL PC Status | М | | 9.2.2.21a | | _ | |
| >F-DPCH Slot Format Support Request | 0 | | 9.2.2.86 | | _ | |
| Multicell E-DCH Information | 0 | | 9.2.2.114 | | YES | ignore |

9.2.2.111 Additional E-DCH Configuration Change Information

| IE/Group Name | Presence | Range | IE Type and Reference | Semantics Description | Criticality | Assigned Criticality |
|--|----------|-------|--|--|-------------|----------------------|
| UL DPCH Information | | 01 | | - | _ | - |
| >UL Scrambling Code | 0 | | 9.2.2.53 | | _ | |
| >UL SIR Target | 0 | | UL SIR 9.2.1.69 | | _ | |
| Additional E-DCH RL Specific Information To Add | 0 | | 9.2.2.116 | Used when the E-DCH RL to add does not exist in the current UE context on the secondary UL frequency. | _ | |
| Additional E-DCH RL Specific Information To Modify | 0 | | 9.2.2.117 | Used when an existing E-DCH RL on the secondary UL frequency is modified. | _ | |
| Additional E-DCH FDD Information To Modify | 0 | | Additional E- DCH FDD Information 9.2.2.112 | Used to modify the current additional E-DCH configuration with or without a new RL added in this procedure | - | |
| F-DPCH Information | | 01 | | | _ | |
| >FDD TPC DL Step Size | M | | 9.2.2.16 | | | |
| >Limited Power Increase | M | | 9.2.2.21A | | _ | |
| >Inner Loop DL PC Status | M | | 9.2.2.21a | | _ | |
| >F-DPCH Slot Format Support Request | 0 | | 9.2.2.86 | | _ | |
| Multicell E-DCH Information | 0 | | 9.2.2.114 | | YES | ignore |

9.2.2.112 Additional E-DCH FDD Information

| IE/Group Name | Presence | Range | IE Type and Reference | Semantics Description |
|---|----------|-------|---|---|
| Additional E-DCH FDD Information | | | | |
| >HARQ Process Allocation For 2ms Scheduled Transmission Grant | 0 | | HARQ Process Allocation for 2ms TTI 9.2.2.40 | |
| >E-DCH Maximum Bitrate | 0 | | 9.2.2.4MG | |
| >E-DCH Processing Overload Level | 0 | | 9.2.1.95 | |
| >E-DCH Minimum Set E- TFCI | 0 | | INTEGER (0127) | For the concept of "E-DCH Minimum Set of TFCs" see [41] and [16]. |

9.2.2.113 Multicell E-DCH Transport Bearer Mode

This parameter indicates the Multicell E-DCH Transport Bearer Mode. For *Multicell E-DCH Transport Bearer Mode* = "Separate Iur Transport Bearer Mode" the Mac-d flows from each carrier uses different Iur transport bearers, for *Multicell E-DCH Transport Bearer Mode* = "UL Flow Multiplexing Mode" the Mac-d flows received on the different carriers in the DRNS is multiplexed on one Iur transport bearer (per Mac-d flow). The SRNC should apply the stored cell capabilities for the cell on primary UL frequency for the capabilities related to Multicell E-DCH Transport Bearer Mode.

| IE/Group Name | Presence | Range | IE Type and Reference | Semantics Description |
|---------------------------|----------|-------|--------------------------|-----------------------|
| Multicell E-DCH Transport | | | ENUMERATED | |
| Bearer Mode | | | (Separate lur | |
| | | | Transport Bearer | |
| | | | Mode, UL Flow | |
| | | | Multiplexing Mode) | |

9.2.2.114 Multicell E-DCH Information

| IE/Group Name | Presence | Range | IE Type and Reference | Semantics Description |
|--|----------|-------|--------------------------------------|-----------------------|
| DL Power Balancing Information | 0 | | 9.2.2.10A | |
| Minimum Reduced E-DPDCH Gain Factor | 0 | | 9.2.2.102 | |
| Secondary UL Frequency Activation State | 0 | | ENUMERATED (Activated, Deactivated,) | |
| F-DPCH Slot Format | 0 | | 9.2.2.85 | |
| Common DL Reference Power | 0 | | DL power 9.2.1.21A | Power on F-DPCH |

9.2.2.115 Additional E-DCH RL Specific Information To Setup

| IE/Group Name | Presence | Range | IE Type and Reference | Semantics Description | Criticality | Assigned Criticality |
|---|----------|--|-----------------------|--------------------------|-------------|----------------------|
| E-DCH Additional RL Specific Information | | 1 <maxn oofEDCH RLs></maxn | - No. or or or or | | - | - Crimounty |
| >E-DCH Additional RL ID | М | | RL ID 9.2.1.49 | | _ | |
| >C-ID | 0 | | 9.2.1.6 | | _ | |
| >First RLS Indicator | M | | 9.2.2.16A | | _ | |
| >Propagation Delay | 0 | | 9.2.2.33 | | _ | |
| >Initial DL Tx Power | 0 | | DL Power 9.2.1.21A | | | |
| >Primary CPICH Ec/No | 0 | | 9.2.2.32 | | _ | |
| >E-AGCH Power Offset | 0 | | 9.2.2.61 | | _ | |
| >E-RGCH Power Offset | 0 | | 9.2.2.62 | | _ | |
| >E-HICH Power Offset | 0 | | 9.2.2.63 | | _ | |
| >Additional E-DCH MAC-d Flow Specific Information | 0 | | 9.2.2.118 | | - | |
| >Multicell E-DCH RL Specific Information | 0 | | 9.2.2.119 | | YES | ignore |

| Range bound | Explanation |
|----------------|--|
| maxnoofEDCHRLs | Maximum number of E-DCH RLs for one UE |

9.2.2.116 Additional E-DCH RL Specific Information To Add

| IE/Group Name | Presence | Range | IE Type and Reference | Semantics Description | Criticality | Assigned Criticality |
|---|----------|--|-----------------------------|--------------------------|-------------|-------------------------|
| E-DCH Additional RL Specific Information To Add | | 1 <maxn oofEDCH RLs></maxn | | | _ | |
| >E-DCH Additional RL ID | М | | RL ID 9.2.1.49 | | _ | |
| >C-ID | М | | 9.2.1.6 | | _ | |
| >Primary CPICH Ec/No | 0 | | 9.2.2.32 | | _ | |
| >E-AGCH Power Offset | 0 | | 9.2.2.61 | | _ | |
| >E-RGCH Power Offset | 0 | | 9.2.2.62 | | - | |
| >E-HICH Power Offset | 0 | | 9.2.2.63 | | ı | |
| >Additional E-DCH MAC-d Flow Specific Information | 0 | | 9.2.2.118 | | _ | |
| >Multicell E-DCH RL Specific Information | 0 | | 9.2.2.119 | | YES | ignore |

| Range bound | Explanation |
|----------------|--|
| maxnoofEDCHRLs | Maximum number of E-DCH RLs for one UE |

9.2.2.117 Additional E-DCH RL Specific Information To Modify

| IE/Group Name | Presence | Range | IE Type and Reference | Semantics Description | Criticality | Assigned Criticality |
|--|----------|---|--------------------------|--------------------------|-------------|-------------------------|
| E-DCH Additional RL Specific Information to Modify | | 1 <maxno ofEDCHRL s></maxno | | | ı | |
| >E-DCH Additional RL ID | M | | RL ID 9.2.1.49 | | _ | |
| >E-AGCH Power Offset | 0 | | 9.2.2.61 | | _ | |
| >E-RGCH Power Offset | 0 | | 9.2.2.62 | | _ | |
| >E-HICH Power Offset | 0 | | 9.2.2.63 | | _ | |
| >Additional E-DCH MAC-d Flow Specific Information | 0 | | 9.2.2.118 | | - | |
| >Multicell E-DCH RL Specific Information | 0 | | 9.2.2.119 | | YES | ignore |

| Range bound | Explanation |
|----------------|--|
| maxnoofEDCHRLs | Maximum number of E-DCH RLs for one UE |

9.2.2.118 Additional E-DCH MAC-d Flow Specific Information

| IE/Group Name | Presence | Range | IE Type and Reference | Semantics Description |
|--|----------|--|--------------------------|-----------------------|
| Additional E-DCH MAC-d Flow Specific Information | | 1 <maxno ofEDCHM ACdFlows ></maxno | | |
| >E-DCH MAC-d Flow ID | M | | 9.2.1.91 | |
| >Binding ID | 0 | | 9.2.1.3 | |
| >Transport Layer Address | 0 | | 9.2.1.62 | |

| Range Bound | Explanation |
|----------------------|-------------------------------------|
| maxnoofEDCHMACdFlows | Maximum number of E-DCH MAC-d flows |

9.2.2.119 Multicell E-DCH RL Specific Information

| IE/Group Name | Presence | Range | IE Type and Reference | Semantics Description |
|----------------------------|----------|-------|--------------------------|-----------------------|
| Extended Propagation Delay | 0 | | 9.2.2.33a | |
| Enhanced Primary CPICH | 0 | | 9.2.2.131 | |
| Ec/No | | | | |
| DL Reference Power | 0 | | DL power | |
| | | | 9.2.1.21A | |
| Phase Reference Update | 0 | | 9.2.2.27B | |
| Indicator | | | | |
| E-DCH DL Control Channel | 0 | | NULL | |
| Grant | | | | |

9.2.2.120 Additional E-DCH FDD Information Response

The Additional E-DCH FDD Information Response IE provides information for new E-DCH radio links on the secondary UL frequency.

| IE/Group Name | Presence | Range | IE Type and Reference | Semantics Description |
|--|----------|---|---|-------------------------------|
| Additional E-DCH RL | | 1 <maxno< td=""><td></td><td></td></maxno<> | | |
| Information Response | | ofEDCHRL s> | | |
| >E-DCH Additional RL ID | М | | RL ID 9.2.1.49 | |
| >Received Total Wide Band Power | M | | 9.2.2.35A | |
| >DL Power Balancing | 0 | | 9.2.2.10B | |
| Activation Indicator | | | | |
| >RL Set ID | M | | 9.2.2.35 | |
| >E-DCH RL Set ID | M | | RL Set ID 9.2.2.35 | |
| >E-DCH FDD DL Control | M | | 9.2.2.4D | |
| Channel Information | | | | |
| >DL Code Information | M | | FDD DL Code Information 9.2.2.14A | |
| >Additional E-DCH MAC-d Flow Specific Information Response | | 0 <maxno ofEDCHM ACdFlows</maxno | | |
| >>E-DCH MAC-d Flow ID | M | > | 9.2.1.91 | |
| >>Binding ID | 0 | | 9.2.1.3 | |
| >>Transport Layer Address | 0 | | 9.2.1.62 | |
| >HARQ Process Allocation | 0 | | HARQ Process | |
| For 2ms Scheduled | | | Allocation for 2ms | |
| Transmission Grant | | | TTI | |
| | N.4 | | 9.2.2.40 | |
| >Maximum Uplink SIR | M | | Uplink SIR 9.2.1.69 | |
| >Minimum Uplink SIR | М | | Uplink SIR 9.2.1.69 | |
| >Maximum Allowed UL Tx Power | М | | 9.2.1.35 | |
| >Maximum DL TX Power | М | | DL Power 9.2.1.21A | |
| >Minimum DL TX Power | M | | DL Power 9.2.1.21A | |
| >Primary Scrambling Code | 0 | | 9.2.1.45 | |
| >UL UARFCN | 0 | | UARFCN 9.2.1.66 | Corresponds to Nu in ref. [6] |
| >DL UARFCN | 0 | | UARFCN 9.2.1.66 | Corresponds to Nd in ref. [6] |
| >Primary CPICH Power | М | | 9.2.1.44 | |
| >PC Preamble | М | | 9.2.2.27a | |
| >Primary CPICH Usage For | 0 | | 9.2.2.32A | |
| Channel Estimation | | | | |
| >Secondary CPICH | 0 | | 9.2.2.38A | |
| Information | | | 0.005 | |
| >F-DPCH Slot Format | 0 | | 9.2.2.85 | |

| Range bound | Explanation |
|----------------|--|
| maxnoofEDCHRLs | Maximum number of E-DCH RLs for one UE |

9.2.2.121 Additional Modified E-DCH FDD Information Response

The Additional Modified E-DCH RL Information Response IE provides information for RLs on the secondary UL frequency that has been modified and existing in the UE Context configuration before the reconfiguration procedure.

| IE/Group Name | Presence | Range | IE Type and Reference | Semantics Description |
|---|----------|--|-------------------------------------|-----------------------|
| Additional Modified E-DCH | | 1 <maxno< td=""><td></td><td></td></maxno<> | | |
| RL Information Response | | ofEDCHRL | | |
| | | s>> | | |
| >E-DCH Additional RL ID | M | | RL ID 9.2.1.49 | |
| >DL Power Balancing Updated Indicator | 0 | | 9.2.2.10D | |
| >E-DCH FDD DL Control Channel Information | 0 | | 9.2.2.4D | |
| >Additional E-DCH MAC-d Flow Specific Information Response | | 0 <maxno ofEDCHM ACdFlows ></maxno | | |
| >>E-DCH MAC-d Flow ID | М | | 9.2.1.91 | |
| >>Binding ID | 0 | | 9.2.1.3 | |
| >>Transport Layer Address | 0 | | 9.2.1.62 | |
| >HARQ Process Allocation For 2ms Scheduled Transmission Grant | 0 | | HARQ Process Allocation for 2ms TTI | |
| >Maximum Uplink SIR | 0 | | 9.2.2.40 Uplink SIR 9.2.1.69 | |
| >Minimum Uplink SIR | 0 | | Uplink SIR 9.2.1.69 | |
| >Maximum DL TX Power | 0 | | DL Power 9.2.1.21A | |
| >Minimum DL TX Power | 0 | | DL Power 9.2.1.21A | |
| >Primary CPICH Usage For Channel Estimation | 0 | | 9.2.2.32A | |
| >Secondary CPICH Information Change | 0 | | 9.2.2.38B | |
| >F-DPCH Slot Format | 0 | | 9.2.2.85 | |

| Range bound | Explanation |
|----------------|--|
| maxnoofEDCHRLs | Maximum number of E-DCH RLs for one UE |

9.2.2.122 Additional E-DCH FDD Update Information

| IE/Group Name | Presenc e | Range | IE Type and Reference | Semantics Description |
|--|--------------|--|---|-----------------------|
| HARQ Process Allocation For 2ms Scheduled Transmission Grant | 0 | | HARQ Process Allocation for 2ms TTI 9.2.2.40 | |
| Additional E-DCH DL Control Channel Change Information | | 0 <max noofED CHRLs ></max | | |
| > E-DCH Additional RL ID | М | | RL ID 9.2.1.49 | |

| Range bound | Explanation | | |
|----------------|--|--|--|
| maxnoofEDCHRLs | Maximum number of E-DCH RLs for one UE | | |

9.2.2.123 Cell Capability Container Extension FDD

The Cell Capability Container Extension FDD IE is an extension to the Cell Capability Container FDD IE and indicates the cell capability in the same way as Cell Capability Container Extension FDD IE.

The cell capability of multi-cell related functions may depend on that the cell also is multi-cell capable (adjacent carrier). These capability indicators shall be ignored if the Multi Cell Support Indicator in the *Cell Capability Container FDD* IE is set to 0. These support indicators are indicated in the table below with /Multi-cell/. Support indicators marked /Multi-cell/ indicates the support regardless of the supported multi-cell type in a multicell configuration: supported multi-cell type is - both serving HS-DSCH and secondary serving HS-DSCH, - secondary serving HS-DSCH or - serving HS-DSCH.

| IE/Group Name | Presence | Range | IE Type and Reference | Semantics Description |
|---|----------|-------|-----------------------|--|
| Cell Capability Container Extension FDD | | | | Each bit indicates whether a cell supports a particular functionality or not. The value 1 of a bit indicates that the corresponding functionality is supported in a cell and value 0 indicates that the corresponding functionality is not supported in a cell. Each bit is defined as follows. The first bit: Cell Specific Tx Diversity Handling For Multi Cell Operation Support Indicator, /Multi-cell/. The second bit: Multi Cell and MIMO Support Indicator, /Multi-cell/. The third bit: Multi Cell and Single Stream MIMO Support Indicator, /Multi-cell/. The fourth bit: Multi Cell E-DCH Support Indicator, /Multi-cell/. This bit shall be ignored by the SRNC if the fifth bit: Separate Iur Transport Bearer Support Indicator = "0" and the sixth bit: E-DCH UL Flow Multiplexing Support Indicator = "0" The fifth bit: Separate Iur Transport Bearer Support Indicator, /Multi-cell/. This bit shall be ignored by the SRNC if the fourth bit: Multi Cell E-DCH Support Indicator, /Multi-cell/. This bit shall be ignored by the SRNC if the fourth bit: Multi Cell E-DCH Support Indicator, /Multi-cell/. This bit shall be ignored by the SRNC if the fourth bit: Multi Cell E-DCH Support Indicator, /Multi-cell/. This bit shall be ignored by the SRNC if the fourth bit: Multi Cell E-DCH Support Indicator = "0" Note that undefined bits are considered as a spare bit and spare bits shall be set to 0 by the transmitter and shall be ignored by the receiver. Note that Reserved bits are not considered as a spare bit. They shall however be set to 0 by the transmitter |
| | | | | and shall be ignored by the receiver. |

9.2.2.124 Non-Serving RL Preconfiguration Setup

The *Non-Serving RL Preconfiguration Setup* IE indicates that the DRNS may preconfigure E-DCH DL Code Information configured for new non-serving RL for Enhanced Service Cell Change and contains the information for the location of new serving RL after the Enhanced Serving Cell Change.

| IE/Group Name | Presence | Range | IE Type and Reference | Semantics Description | Criticality | Assigned Criticality |
|---|----------|-------|-----------------------------|--------------------------|-------------|-------------------------|
| CHOICE new Serving RL | M | | | | - | |
| >New Serving RL in the DRNS | | | NULL | | ı | |
| >New Serving RL Not in the DRNS | | | NULL | | - | |
| >New Serving RL in the DRNS or New Serving RL Not in the DRNS | | | NULL | | - | |
| Additional E-DCH Non- Serving RL Preconfiguration Setup | 0 | | NULL | | YES | ignore |

9.2.2.125 Non-Serving RL Preconfiguration Info

The Non-Serving RL $\,$ Preconfiguration Info IE provides information for the new non-serving RL after Enhanced Serving Cell Change.

| IE/Group Name | Presence | Range | IE Type and Reference | Semantics Description | Criticality | Assigned Criticality |
|---|----------|--|--|---|-------------|-------------------------|
| New non-serving RL E-DCH FDD DL Control Channel Information A | 0 | | 9.2.2.4D E-DCH FDD DL Control Channel Information | E-DCH FDD DL Control Channel Information for non- serving RL in Serving E- DCH RLS | - | |
| New non-serving RL E-DCH FDD DL Control Channel Information B | 0 | | 9.2.2.4D E-DCH FDD DL Control Channel Information | E-DCH FDD DL Control Channel Information for non- serving RL in non serving E-DCH RLS in in case serving RL is in the DRNS | - | |
| New non-serving RL E-DCH FDD DL Control Channel Information C | 0 | | 9.2.2.4D E-DCH FDD DL Control Channel Information | E-DCH FDD DL Control Channel Information for non- serving RL in case serving RL is not in the DRNS | - | |
| Additional E-DCH New non-serving RL E-DCH FDD DL Control Channel Information | | 0 <maxno ofEDCH- 1></maxno | | E-DCH on Secondary uplink frequency - max 1 in this 3GPP release. | EACH | ignore |
| >New non-serving RL E- DCH FDD DL Control Channel Information A | 0 | | 9.2.2.13Dc E-DCH FDD DL Control Channel Information | E-DCH FDD DL Control Channel Information for Additional non-serving RL in Serving E- DCH RLS | _ | |
| >New non-serving RL E- DCH FDD DL Control Channel Information B | O | | 9.2.2.13Dc E-DCH FDD DL Control Channel Information | E-DCH FDD DL Control Channel Information for Additional non-serving RL in non serving E- DCH RLS in case Additional serving RL is in the DRNS | - | |
| >New non-serving RL E- DCH FDD DL Control Channel Information C | 0 | | 9.2.2.13Dc E-DCH FDD DL Control Channel Information | E-DCH FDD DL Control Channel Information for Additional non-serving RL in case Additional | _ | |

| | serving RL is | |
|--|---------------|--|
| | not in the | |
| | DRNS | |

9.2.3 TDD Specific Parameters

This subclause contains parameters that are specific to TDD.

9.2.3.a Alpha Value

Used to support signalling of cell specific Alpha Value to SRNS.

| IE/Group Name | Presence | Range | IE Type and Reference | Semantics Description |
|---------------|----------|-------|--|-----------------------|
| Alpha Value | | | ENUMERAT ED(0, 1/8, 2/8, 3/8, 4/8, 5/8, 6/8, 7/8, 1) | |

9.2.3.A Block STTD Indicator

Void.

9.2.3.1 Burst Type

Void.

9.2.3.1a Cell Capability Container TDD

The Cell Capability Container TDD indicates which functionalities a 3.84Mcps TDD cell supports.

| IE/Group Name | Presence | Range | IE Type and | Semantics Description |
|-------------------------------|----------|-------|---------------------------|---|
| Call Canability Contains | | | | Fools hit is diopted whether a |
| Cell Capability Container TDD | | | Reference BIT STRING (32) | Each bit indicates whether a cell supports a particular functionality or not. The value 1 of a bit indicates that the corresponding functionality is supported in a cell and value 0 indicates that the corresponding functionality is not supported in a cell. Each bit is defined as follows. The first bit: Delayed Activation Support Indicator. The second bit: HS-DSCH Support Indicator. The third bit: DSCH Support Indicator. The fourth bit: Flexible MAC-d PDU Size Support Indicator. The fifth: MBMS Support Indicator. |
| | | | | Note that undefined bits are considered as a spare bit and spare bits shall be set to |
| | | | | 0 by the transmitter and shall be ignored by the receiver. |

9.2.3.1b Cell Capability Container TDD LCR

The Cell Capability Container TDD LCR indicates which functionalities a cell supports.

| IE/Group Name | Presence | Range | IE Type and Reference | Semantics Description |
|-----------------------------------|----------|-------|-----------------------|---|
| Cell Capability Container TDD LCR | | | BIT STRING (32) | Each bit indicates whether a cell supports a particular functionality or not. The value 1 of a bit indicates that the corresponding functionality is supported in a cell and value 0 indicates that the corresponding functionality is not supported in a cell. Each bit is defined as follows. The first bit: Delayed Activation Support Indicator. The second bit: HS-DSCH Support Indicator. The third bit: DSCH Support Indicator. The fourth bit: Flexible MAC-d PDU Size Support Indicator. Note that undefined bits are considered as a spare bit and spare bits shall be set to 0 by the transmitter and shall be ignored by the receiver. |

9.2.3.2 CCTrCH ID

The CCTrCH ID identifies unambiguously a CCTrCH inside a Radio Link.

| IE/Group Name | Presence | Range | IE Type and Reference | Semantics Description |
|---------------|----------|-------|-----------------------|-----------------------|
| CCTrCH ID | | | INTEGER | |
| | | | (015) | |

9.2.3.2A DCH TDD Information

The DCH TDD Information IE provides information for DCHs to be established.

| IE/Group Name | Presence | Range | IE Type and Reference | Semantics Description | Criticality | Assigned Criticality |
|-------------------------------------|---------------|-----------------------------------|-----------------------------|---|-------------|-------------------------|
| DCH Information | | 1 <maxno ofDCHs></maxno | | | _ | |
| >Payload CRC Presence Indicator | М | | 9.2.1.42 | | _ | |
| >UL FP Mode | M | | 9.2.1.67 | | _ | |
| >ToAWS | M | | 9.2.1.58 | | _ | |
| >ToAWE | M | | 9.2.1.57 | | _ | |
| >DCH Specific Info | | 1 <maxno ofDCHs></maxno | | | _ | |
| >>DCH ID | M | | 9.2.1.16 | | _ | |
| >>CCTrCH ID | M | | 9.2.3.2 | UL CCTrCH in which the DCH is mapped | _ | |
| >>CCTrCH ID | М | | 9.2.3.2 | DL CCTrCH in which the DCH is mapped | - | |
| >>TrCH Source Statistics Descriptor | М | | 9.2.1.65 | | _ | |
| >>Transport Format Set | M | | 9.2.1.64 | For the UL. | _ | |
| >>Transport Format Set | M | | 9.2.1.64 | For the DL. | _ | |
| >>BLER | M | | 9.2.1.4 | For the UL. | _ | |
| >>BLER | M | | 9.2.1.4 | For the DL. | _ | |
| >>Allocation/Retention Priority | М | | 9.2.1.1 | | _ | |
| >>Frame Handling Priority | M | | 9.2.1.29 | | _ | |
| >>QE-Selector | C- CoorDCH | | 9.2.1.46A | | _ | |
| >>Guaranteed Rate Information | 0 | | 9.2.1.30M | | YES | ignore |
| >>Traffic Class | M | | 9.2.1.58A | | YES | ignore |
| >>Unidirectional DCH Indicator | 0 | | 9.2.1.68B | | YES | reject |
| >TNL QoS | 0 | | 9.2.1.56A | | YES | ignore |

| Condition | Explanation |
|-----------|--|
| CoorDCH | The IE shall be present if this DCH is part of a set of coordinated DCHs (number of instances of the DCH Specific Info IE is greater |
| | than 1). |

| Range bound | Explanation |
|-------------|------------------------------------|
| maxnoofDCHs | Maximum number of DCHs for one UE. |

9.2.3.2B DCH TDD Information Response

Void

9.2.3.2C DL Timeslot Information

The *DL Timeslot Information* IE provides information on the time slot allocation for a DL DPCH at 3.84Mcps.

| IE/Group Name | Presence | Range | IE Type and Reference | Semantics Description | Criticality | Assigned Criticality |
|-----------------------------------|----------|---------------------------------|---|--------------------------|-------------|-------------------------|
| DL Timeslot Information | | 1 <maxno OfTS></maxno | | | _ | |
| >Time Slot | M | | 9.2.1.56 | | _ | |
| >Midamble Shift And Burst Type | М | | 9.2.3.4 | | _ | |
| >TFCI Presence | M | | 9.2.1.55 | | _ | |
| >DL Code Information | М | | TDD DL Code Information 9.2.3.8C | | - | |

| Range bound | Explanation |
|-------------|---------------------------------------|
| maxnoofTSs | Maximum number of Timeslots for a UE. |

9.2.3.2D DL Time Slot ISCP Info

The DL Time Slot ISCP Info IE gives interference level for each DL time slot within the Radio Link.

| IE/Group Name | Presence | Range | IE Type and Reference | Semantics Description | Criticality | Assigned Criticality |
|------------------------|----------|-----------------------------------|-----------------------------|--------------------------|-------------|-------------------------|
| DL Time Slot ISCP Info | | 1 <maxno ofDLts></maxno | | | _ | |
| >Time Slot | M | | 9.2.1.56 | | _ | |
| >DL Timeslot ISCP | M | | 9.2.3.12 | | _ | |

| Range bound | Explanation |
|-------------|--|
| maxnoofDLts | Maximum number of downlink time slots per Radio Link for |
| | 3.84Mcps TDD. |

9.2.3.2E DL Timeslot Information LCR

The DL Timeslot Information LCR IE provides information for DL Timeslot to be established for 1.28Mcps TDD.

| IE/Group Name | Presence | Range | IE Type and | Semantics Description | Criticality | Assigned Criticality |
|-----------------------------|----------|---|--|--|-------------|----------------------|
| | | | Reference | | | |
| DL Timeslot Information LCR | | 1 <maxnoof DLtsLCR></maxnoof | | | - | |
| >Time Slot LCR | М | | 9.2.3.12a | | 1 | |
| >Midamble Shift LCR | M | | 9.2.3.4C | | _ | |
| >TFCI Presence | М | | 9.2.1.57 | | _ | |
| >DL Code Information LCR | М | | TDD DL Code Information LCR 9.2.3.8D | | ľ | |
| >Maximum DL TX Power | 0 | | DL Power 9.2.1.21A | Maximum allowed power on DPCH | YES | ignore |
| >Minimum DL TX Power | 0 | | DL Power 9.2.1.21A | Minimum allowed power on DPCH | YES | ignore |

| Range bound | Explanation |
|----------------|--|
| maxnoofDLtSLCR | Maximum number of Downlink time slots per Radio Link for |
| | 1.28Mcps TDD. |

9.2.3.2F DL Time Slot ISCP Info LCR

The DL *Time Slot ISCP Info LCR* IE provides information for DL Interference level for each time slot within the Radio Link for 1.28Mcps TDD.

| IE/Group Name | Presence | Range | IE Type and Reference | Semantics Description | Criticality | Assigned Criticality |
|-------------------------------|----------|---|-----------------------------|--------------------------|-------------|-------------------------|
| DL Time Slot ISCP Info LCR | | 1 <maxnooful tsLCR></maxnooful | | | _ | |
| >Time Slot LCR | М | | 9.2.3.12a | | _ | |
| >DL Timeslot ISCP | M | | 9.2.3.12 | | _ | |

| Range bound | Explanation |
|----------------|---|
| maxnoofULtsLCR | Maximum number of Uplink time slots per Radio Link for 1.28Mcps |
| | TDD |

9.2.3.3 DPCH ID

The DPCH ID identifies unambiguously a DPCH inside a Radio Link.

| IE/Group Name | Presence | Range | IE Type and Reference | Semantics Description |
|---------------|----------|-------|-----------------------|-----------------------|
| DPCH ID | | | INTEGER | |
| | | | (0239) | |

9.2.3.3a DSCH TDD Information

The DSCH TDD Information IE provides information for DSCHs to be established.

| IE/Group Name | Presence | Range | IE Type and Reference | Semantics Description | Criticality | Assigned Criticality |
|------------------------------------|----------|------------------------------------|-----------------------------|---|-------------|-------------------------|
| DSCH TDD Information | | 1 <maxno ofDSCHs></maxno | | | _ | |
| >DSCH ID | M | | 9.2.3.3ae | | _ | |
| >CCTrCH ID | М | | 9.2.3.2 | DL CCTrCH in which the DSCH is mapped. | _ | |
| >TrCH Source Statistics Descriptor | М | | 9.2.1.65 | | _ | |
| >Transport Format Set | M | | 9.2.1.64 | | _ | |
| >Allocation/Retention Priority | M | | 9.2.1.1 | | _ | |
| >Scheduling Priority Indicator | M | | 9.2.1.51A | | _ | |
| >BLER | M | | 9.2.1.4 | | _ | |
| >Traffic Class | M | | 9.2.1.58A | | YES | ignore |
| >Binding ID | 0 | | 9.2.1.3 | Shall be ignored if bearer establishme nt with ALCAP. | YES | ignore |
| >Transport Layer Address | 0 | | 9.2.1.62 | Shall be ignored if bearer establishme nt with ALCAP. | YES | ignore |
| >TNL QoS | 0 | | 9.2.1.56A | Shall be ignored if bearer establishme nt with ALCAP. | YES | ignore |

| Range bound | Explanation | | |
|--------------|-------------------------------------|--|--|
| maxnoofDSCHs | Maximum number of DSCHs for one UE. | | |

9.2.3.3aa HS-DSCH TDD Information

The HS-DSCH TDD Information IE is used for initial addition of HS-DSCH information to a UE Context.

| IE/Group Name | Presence | Range | IE Type and Reference | Semantics Description | Criticality | Assigned Criticality |
|--|----------|-------|---|---|-------------|----------------------|
| HS-DSCH MAC-d Flows Information | М | | 9.2.1.30OA | • | - | |
| UE Capabilities Information | | 1 | | | | |
| >HS-DSCH Physical Layer | N/A | I | 0.24.2000 | | _ | |
| Category | M | | 9.2.1.30Oa | | _ | |
| >1.28 Mcps TDD uplink physical channel capability | 0 | | 9.2.3.10D | Applicable to 1.28Mcps TDD only | YES | ignore |
| >Number of Supported Carriers | O | | ENUMERATE D (One-one carrier, One- three carrier, Three-three carrier, One- six carrier, Tree-six carrier, Six-six carrier,) | Applicable to 1.28Mcps TDD only This IE indicates the number of carrier that UE can support at the same time,where " One-three carrier" means the number of supported carrier is one for the uplink,and three for the downlink. | YES | reject |
| >Multi-carrier HS-DSCH Physical Layer Category | 0 | | 9.2.1.30Oa | Applicable to 1.28Mcps TDD only | YES | ignore |
| >MIMO SF Mode Supported For HS-PDSCH dual stream | 0 | | Enumerated (SF1, SF1/SF16) | Applicable to 1.28Mcps TDD only | YES | ignore |
| >UE TS0 Capability LCR | 0 | | ENUMERATE D (TS0 Capable, TS0 Non-Capable) | Applicable to 1.28Mcps TDD only | YES | ignore |
| MAC-hs Reordering Buffer Size for RLC-UM | М | | 9.2.1.34Ab | | _ | |
| TDD ACK NACK Power Offset | M | | 9.2.3.71 | | _ | |
| HS-DSCH MAC-d PDU Size Format | 0 | | 9.2.1.30OC | If not present, "Indexed MAC-d PDU Size" shall be used. | YES | reject |
| HS-SICH SIR Target | 0 | | UL SIR 9.2.1.69 | Applicable to 1.28Mcps TDD only | YES | ignore |
| HS-SICH TPC step size | 0 | | 9.2.3.10a | Applicable to 1.28Mcps TDD only | YES | ignore |
| TSN-Length | 0 | | 9.2.3.3ai | Applicable for 1.28Mcps TDD when using multiple frequencies | YES | reject |
| MIMO Activation Indicator | 0 | | 9.2.1.134 | | YES | reject |

9.2.3.3ab HS-DSCH TDD Information Response

The *HS-DSCH TDD Information Response* IE provides information for HS-DSCH that have been established or modified. It also provides additional HS-DSCH information determined within the DRNS.

| IE/Group Name | Presence | Range | IE Type and Reference | Semantics Description | Criticality | Assigned Criticality |
|--|----------|---|---|---|-------------|-------------------------|
| HS-DSCH MAC-d Flow Specific Information Response | | 0 <maxno ofMACdFl ows></maxno | | | _ | |
| >HS-DSCH MAC-d Flow ID | M | 00032 | 9.2.1.300 | | _ | |
| >Binding ID | O | | 9.2.1.3 | | _ | |
| >Transport Layer Address | Ō | | 9.2.1.62 | | _ | |
| >HS-DSCH Initial Capacity | 0 | | 9.2.1.30Na | | _ | |
| Allocation | | | | | | |
| HS-SCCH Specific Information Response | | 0 <maxno ofHSSCC Hcodes></maxno | | Not applicable to 1.28 Mcps TDD or 7.68Mcps TDD | GLOBAL | reject |
| >Time Slot | M | | 9.2.1.56 | | _ | |
| >Midamble Shift And Burst | М | | 9.2.3.4 | | _ | |
| Type >TDD Channelisation Code | M | | 9.2.3.8 | | _ | |
| >HS-SICH Information | IVI | 1 | 3.2.3.0 | | | |
| >>HS SICH ID | M | ' | 9.2.3.3ad | | | |
| >>Time Slot | M | | 9.2.1.56 | | _ | |
| >>Midamble Shift And Burst Type | M | | 9.2.3.4 | | _ | |
| >>TDD Channelisation Code | М | | 9.2.3.8 | | _ | |
| HS-SCCH Specific Information Response LCR | | 0 <maxno ofHSSCC Hcodes></maxno | | Not applicable to 3.84 Mcps TDD or 7.68Mcps TDD | GLOBAL | reject |
| >Time Slot LCR | M | | 9.2.3.12a | | _ | |
| >Midamble shift LCR | M | | 9.2.3.4C | | _ | |
| >First TDD Channelisation Code | M | | TDD Channelisa tion Code 9.2.3.8 | | - | |
| >Second TDD Channelisation Code | M | | TDD Channelisa tion Code 9.2.3.8 | | _ | |
| >HS-SICH Information LCR | | 1 | | | _ | |
| >>HS SICH ID | M | | 9.2.3.3ad | | _ | |
| >>Time Slot LCR | M | | 9.2.3.12a | | _ | |
| >>Midamble shift LCR >>TDD Channelisation | M | | 9.2.3.4C 9.2.3.8 | | | |
| Code | | | 9.2.3.0 | | | |
| >Used Frequency | 0 | | UARFCN 9.2.1.66 | Applicable for 1.28Mcps TDD when using multiple frequencies. This IE indicates the frequency which is actually used by the HS-SCCH. | YES | reject |
| >UARFCN | 0 | | 9.2.1.66 | Corresponds to Nt (3GPP TS 25.105) Applicable | YES | ignore |

| IE/Group Name | Presence | Range | IE Type and | Semantics Description | Criticality | Assigned Criticality |
|--|----------|---|---|--|--------------|-------------------------|
| | | | Reference | | | |
| | | | | for 1.28Mcps TDD when | | |
| | | | | using multiple | | |
| | | | | frequencies. See note1 | | |
| | | | | below | | _ |
| HS-SCCH Specific | | 0 <maxno< td=""><td></td><td>Applicable to</td><td>YES</td><td>ignore</td></maxno<> | | Applicable to | YES | ignore |
| Information Response 7.68 Mcps | | ofHSSCC Hcodes> | | 7.68 Mcps TDD only | | |
| >Time Slot | M | 11codes> | 9.2.1.56 | TDD only | _ | |
| >Midamble Shift And Burst Type 7.68Mcps | M | | 9.2.3.23 | | _ | |
| >TDD Channelisation Code 7.68Mcps | М | | 9.2.3.25 | | _ | |
| >HS-SICH Information | | 1 | | | _ | |
| >>HS SICH ID | М | | 9.2.3.3ad | | - | |
| >>Time Slot | M | | 9.2.1.56 | | _ | |
| >>Midamble Shift And Burst Type 7.68Mcps | М | | 9.2.3.23 | | _ | |
| >>TDD Channelisation Code 7.68Mcps | М | | 9.2.3.25 | | _ | |
| HS-PDSCH Timeslot Specific Information Response | | 0 <maxno ofDLts></maxno | | Not Applicable to 1.28Mcps TDD or 7.68Mcps | GLOBAL | reject |
| Time Clat | N.4 | | 0.04.50 | TDD. | | |
| >Time Slot >Midamble Shift And Burst | M | | 9.2.1.56 9.2.3.4 | | <u> </u> | |
| Type | IVI | | 9.2.3.4 | | _ | |
| HS-PDSCH Timeslot Specific Information Response LCR | | 0 <maxno ofDLtsLCR ></maxno | | Not Applicable to 3.84Mcps TDD or 7.68Mcps TDD. | GLOBAL | reject |
| >Time Slot LCR | М | | 9.2.3.12a | | - | |
| >Midamble Shift LCR | M | | 9.2.3.4C | | _ | |
| HS-PDSCH Timeslot Specific Information Response 7.68Mcps | | 0 <maxno ofDLts></maxno | | Applicable to 7.68Mcps TDD only. | YES | Ignore |
| >Time Slot | М | | 9.2.1.56 | | | |
| >Midamble Shift And Burst Type 7.68Mcps | М | | 9.2.3.23 | | _ | |
| HARQ Memory Partitioning | 0 | | 9.2.1.116 | | _ | |
| User Plane Congestion Fields Inclusion | 0 | | 9.2.1.70C | | YES | ignore |
| HS-SCCH Specific Information Response LCR per UARFCN | | 0 <maxh SDPAFreq uency-1></maxh | | Applicable for 1.28Mcps TDD | GLOBAL | reject |
| >HS-SCCH Specific Information Response LCR | | 1 <maxno OfHSSCC</maxno | | | _ | |
| >>Time Slot LCR | M | Hcodes> | 9.2.3.12a | | | |
| >> Midamble Shift LCR | M | | 9.2.3.12a 9.2.3.4C | | - | |
| >>First TDD Channelisation Code | M | | TDD Channelisa | | | |
| Code | | | tion Code 9.2.3.8 | | | |
| >>Second TDD Channelisation Code | М | | TDD Channelisa tion Code 9.2.3.8 | | - | |

| IE/Group Name | Presence | Range | IE Type and Reference | Semantics Description | Criticality | Assigned Criticality |
|---|----------|---|---|---|-------------|-------------------------|
| >>HS-SICH Information | | 1 | 11010101100 | | _ | |
| LCR | | | | | | |
| >>>HS SICH ID | M | | 9.2.3.3ad | | | |
| >>>Time Slot LCR | M | | 9.2.3.12a | | _ | |
| >>>Midamble Shift LCR | M | | 9.2.3.4C | | _ | |
| >>>TDD Channelisation Code | M | | 9.2.3.8 | | _ | |
| >>Used Frequency | 0 | | UARFCN 9.2.1.66 | Applicable for 1.28Mcps TDD when using multiple frequencies. This IE indicates the frequency which is actually used by the HS-SCCH. | YES | reject |
| >UARFCN | O | | 9.2.1.66 | Corresponds to Nt □3GPP TS 25.105□ Applicable for 1.28Mcps TDD when using multiple frequencies. See note 1 below | YES | ignore |
| >HARQ Memory Partitioning per UARFCN | | 0 <maxh SDPAFreq uency-1></maxh | | | | |
| >>HARQ Memory Partitioning | 0 | | 9.2.1.116 | | _ | |
| >UARFCN | 0 | | 9.2.1.66 | Corresponds to Nt □3GPP TS 25.105□ Applicable for 1.28Mcps TDD when using multiple frequencies. See note 1 below | YES | ignore |
| >TS0 HS-PDSCH Indication LCR | 0 | | 9.2.3.74 | 1.28Mcps TDD only | YES | ignore |
| Multi-Carrier number | 0 | | Integer(1 maxHSDP AFrequenc y) | Applicable for 1.28Mcps TDD when using multiple frequencies. | YES | ignore |
| MIMO SF Mode for HS- PDSCH dual stream | 0 | | Enumerate d (SF1, SF1/SF16) | Applicable for 1.28Mcps TDD when MIMO is configured | YES | reject |
| MIMO Reference Signal Information | 0 | 0 <maxno OfHSSCC Hcodes></maxno | | Applicable for 1.28Mcps TDD when MIMO is configured | YES | reject |

| IE/Group Name | Presence | Range | IE Type and Reference | Semantics Description | Criticality | Assigned Criticality | |
|---------------------------------------|---|-------|---|---|-------------|-------------------------|--|
| >HS-SICH Reference Signal Information | М | | 9.2.3.72 | | YES | | |
| Out-of-sync Detection Window | 0 | | ENUMERA TED (40, 80, 160, 320, 640,) | Unit: ms Applicable to 1.28Mcps TDD. | YES | reject | |
| Note 1: This information elemen | Note 1: This information element is a simplified representation of the ASN.1 description. | | | | | | |

| Range bound | Explanation |
|--------------------|--|
| maxnoofMACdFlows | Maximum number of MAC-d flows. |
| maxnoofHSSCCHcodes | Maximum number of HS-SCCH codes. |
| maxnoofDLts | Maximum number of downlink time slots per Radio Link for 3.84Mcps TDD. |
| maxnoofDLtsLCR | Maximum number of Downlink time slots per Radio Link for 1.28Mcps TDD. |
| maxHSDPAFrequency | Maximum number of Frequency that UE can support HSDPA |

9.2.3.3ac HS-DSCH TDD Update Information

The *HS-DSCH TDD Update Information* IE provides information for HS-DSCH to be updated. At least one IE shall be presented.

| IE/Group name | Presence | Range | IE Type and Reference | Semantic Description | Criticality | Assigned Criticality |
|----------------------------------|----------|-------|-----------------------------|-------------------------|-------------|-------------------------|
| HS-SCCH Code Change Indicator | 0 | | 9.2.1.30R | | - | |
| TDD ACK NACK Power Offset | 0 | | 9.2.3.71 | | - | |

9.2.3.3ad HS-SICH ID

The HS-SICH ID identifies unambiguously a HS-SICH.

| IE/Group Name | Presence | Range | IE Type and Reference | Semantics Description |
|---------------|----------|-------|--------------------------|--|
| HS SICH ID | | | INTEGER (031) | For 1.28Mcps TDD, the IE is INTEGER (0255). In ASN.1, it is presented by another IE for the value beyond the 31. |

9.2.3.3ae DSCH ID

The DSCH ID is the identifier of an active downlink shared channel. It is unique for each active DSCH among the active DSCHs simultaneously allocated for the same UE.

| IE/Group Name | Presence | Range | IE Type and Reference | Semantics Description |
|---------------|----------|-------|-----------------------|-----------------------|
| DSCH ID | | | INTEGER | |
| | | | (0255) | |

9.2.3.3af DSCH Initial Window Size

Indicates the initial number of MAC-c/sh SDUs that may be transmitted before new credits are received from the DRNC.

| IE/Group Name | Presence | Range | IE type and reference | Semantics description |
|--------------------------|----------|-------|-----------------------|--|
| DSCH Initial Window Size | | | INTEGER (1255) | Number of MAC-c/sh SDUs: 255 = Unlimited number of |
| | | | [' | MAC-c/sh SDUs. |

9.2.3.3ag DSCH Flow Control Information

The DSCH Flow Control Information IE provides flow control information for each scheduling priority class for the DSCH FP over Iur.

| IE/Group Name | Presence | Range | IE Type and Reference | Semantics Description | Criticality | Assigned Criticality |
|-------------------------------|----------|--|--|--------------------------|-------------|-------------------------|
| DSCH Flow Control Information | | 116 | | | _ | |
| >DSCH Scheduling Priority | M | | Scheduling Priority Indicator 9.2.1.51A | | - | |
| >MAC-c/sh SDU Length | | 1 <maxnb MAC- c/shSDUL ength></maxnb | | | _ | |
| >>MAC-c/sh SDU Length | М | | 9.2.1.34 | | _ | |
| >DSCH Initial Window Size | 0 | | 9.2.3.3af | | YES | ignore |

| Range bound | Explanation |
|------------------------|---|
| maxNbMAC-c/shSDULength | Maximum number of different MAC-c/sh SDU lengths. |

9.2.3.3ah DSCH-RNTI

DSCH-RNTI is the UE identifier allocated by DRNS to be used over the radio interface by Ues having one or several DSCHs and/or USCHs. It is unique within a cell.

| IE/Group Name | Presence | Range | IE type and reference | Semantics description |
|---------------|----------|-------|-----------------------|-----------------------|
| DSCH-RNTI | | | INTEGER(0. | |
| | | | .65535) | |

9.2.3.3ai TSN-Length

The IE indicates the TSN length.

| IE/Group Name | Presence | Range | IE Type and Reference | Semantics Description |
|---------------|----------|-------|--------------------------|-----------------------|
| TSN-Length | | | ENUMERATED | |
| | | | (tsn-6bits, tsn-9bits) | |

9.2.3.3A Maximum Number of Timeslots

Defines the maximum number of timeslots the UE has the capability of receiving or transmitting. [3.84Mcps TDD and 7.68Mcps TDD – in a frame] [1.28Mcps TDD – in a subframe]

| IE/Group Name | Presence | Range | IE Type and Reference | Semantics Description |
|-------------------|----------|-------|-----------------------|-------------------------------|
| Maximum Number of | | | INTEGER | For 1.28Mcps TDD the values 7 |
| Timeslots | | | (114) | through 14 are not used. |

9.2.3.3B Maximum Number of UL Physical Channels per Timeslot

Defines the maximum number of physical channels [3.84Mcps TDD and 7.68Mcps TDD – per frame] [1.28Mcps TDD – per subframe] that the UE is capable to transmit.

| IE/Group Name | Presence | Range | IE Type and Reference | Semantics Description |
|-----------------------|----------|-------|-----------------------|-----------------------|
| Maximum Number of UL | | | INTEGER | |
| Physical Channels per | | | (12) | |
| Timeslot | | | | |

9.2.3.3C Maximum Number of DL Physical Channels

Defines the maximum number of physical channels [3.84Mcps TDD – per frame] [1.28Mcps TDD – per subframe] that the UE is capable to receive.

| IE/Group Name | Presence | Range | IE Type and Reference | Semantics Description |
|----------------------|----------|-------|--------------------------|------------------------------|
| Maximum Number of DL | | | INTEGER | For 1.28Mcps TDD the values |
| Physical Channels | | | (1224) | 97 through 224 are not used. |

9.2.3.3D Maximum Number of DL Physical Channels per Timeslot

Defines the maximum number of physical channels per timeslot that the UE is capable to receive.

| IE/Group Name | Presence | Range | IE Type and Reference | Semantics Description |
|-----------------------|----------|-------|-----------------------|-----------------------|
| Maximum Number of DL | | | INTEGER | |
| Physical Channels per | | | (116) | |
| Timeslot | | | | |

9.2.3.4 Midamble Shift And Burst Type

This information element indicates burst type and midamble allocation.

Three different midamble allocation schemes exist:

- Default midamble: the midamble is allocated by layer 1 depending on the associated channelisation code (DL and UL);
- Common midamble: the midamble is allocated by layer 1 depending on the number of channelisation codes (possible in DL only);
- UE specific midamble: a UE specific midamble is explicitly assigned (DL and UL).

| IE/Group Name | Presence | Range | IE Type and Reference | Semantics Description |
|---------------------|----------|-------|-----------------------|--------------------------|
| CHOICE Burst Type | | | | |
| >Type 1 | | | | |
| >> Midamble | M | | ENUMERATED(4, 8, | As defined in [12] |
| Configuration Burst | | | 16) | |
| Type 1 And 3 | | | | |
| >>Midamble | M | | ENUMERATED(Defa | |
| Allocation Mode | | | ult midamble, | |
| | | | Common midamble, | |
| | | | UE specific | |
| | | | midamble) | |
| >>Midamble Shift | C-UE | | INTEGER(015) | |
| Long | | | | |
| >Type 2 | N4 | | | A - defined in [40] |
| >> Midamble | M | | ENUMERATED (3, 6) | As defined in [12] |
| Configuration Burst | | | | |
| Type 2 >>Midamble | M | | ENUMERATED(Defa | |
| Allocation Mode | IVI | | ult midamble, | |
| Allocation Mode | | | Common midamble, | |
| | | | UE specific | |
| | | | midamble) | |
| >>Midamble Shift | C-UE | | INTEGER | |
| Short | | | (015) | |
| >Type 3 | | | | UL only |
| >> Midamble | M | | ENUMERATED (4, 8, | As defined in [12] |
| Configuration Burst | | | 16) | |
| Type 1 And 3 | | | | |
| >>Midamble | M | • | ENUMERATED(Defa | |
| Allocation Mode | | | ult midamble, UE | |
| | | | specific midamble) | |
| >>Midamble Shift | C-UE | | INTEGER(015) | |
| Long | | | | |

| Condition | Explanation |
|-----------|--|
| UE | The IE shall be present if the Midamble Allocation |
| | Mode IE is set to "UE-specific midamble". |

9.2.3.4A Minimum Spreading Factor

Defines the minimum spreading factor the UE has the capability of receiving or transmitting.

| IE/Group Name | Presence | Range | IE Type and Reference | Semantics Description |
|-------------------|----------|-------|-----------------------|-----------------------|
| Minimum Spreading | | | INTEGER | |
| Factor | | | (116) | |

9.2.3.4B IPDL TDD parameters

The IPDL TDD Parameters IE provides the information for the IPDL Configuration applied in 3.84Mcps TDD mode.

| IE/Group name | Presence | Range | IE Type and Reference | Semantics Description |
|-----------------------|----------|-------|--|-----------------------|
| IP Spacing TDD | М | | ENUMERAT ED(30,40,50 , 70, 100,) | See [22] |
| IP Start | М | | INTEGER(0. .4095) | See [22] |
| IP Slot | M | | INTEGER(014) | See [22] |
| IP P-CCPCH | M | | ENUMERAT ED(Switch off 1 frame, Switch off 2 frames) | See [22] |
| Burst mode parameters | 0 | | 9.2.1.4B | |

9.2.3.4Bb IPDL TDD parameters LCR

The *IPDL TDD Parameters LCR* IE provides the information for the IPDL Configuration applied in 1.28Mcps TDD mode.

| IE/Group name | Presence | Range | IE Type and Reference | Semantics Description |
|-----------------------|----------|-------|--|-----------------------|
| IP Spacing TDD | М | | ENUMERAT ED(30,40,50 , 70, 100,) | See [22] |
| IP Start | M | | INTEGER(04095) | See [22] |
| IP_Sub | М | | ENUMERAT ED(First,Sec ond,Both) | See [22] |
| Burst mode parameters | 0 | | 9.2.1.4B | |

9.2.3.4C Midamble shift LCR

This information element indicates midamble allocation in 1.28Mcps TDD.

Three different midamble allocation schemes exist:

- Default midamble: the midamble is allocated by layer 1 depending on the associated channelisation code (DL and UL);
- Common midamble: the midamble is allocated by layer 1 depending on the number of channelisation codes (possible in DL only);
 - UE specific midamble: a UE specific midamble is explicitly assigned (DL and UL).

| IE/Group name | Presence | Range | IE Type and | Semantics Description |
|----------------------------|----------|-------|----------------|-----------------------|
| | | | Reference | |
| Midamble Allocation Mode | M | | ENUMERAT | |
| | | | ED(Default | |
| | | | midamble, | |
| | | | Common | |
| | | | midamble, | |
| | | | UE specific | |
| | | | midamble,) | |
| Midamble Shift Long | C-UE | | INTEGER(0. | |
| | | | .15) | |
| Midamble Configuration LCR | M | | ENUMERAT | As defined in [12] |
| _ | | | ED (2, 4, 6, | |
| | | | 8, 10, 12, 14, | |
| | | | 16,) | |

| Condition | Explanation |
|-----------|--|
| UE | The IE shall be present if the Midamble Allocation |
| | Mode IE is set to "UE-specific midamble". |

9.2.3.4D Neighbouring TDD Cell Information LCR

Void

9.2.3.5 Primary CCPCH RSCP

Received Signal Code Power is the received power on PCCPCH of the target cell after despreading. The reference point for the RSCP is the antenna connector at the UE, see ref. [14].

| IE/Group Name | Presence | Range | IE Type and Reference | Semantics Description |
|--------------------|----------|-------|-----------------------|---|
| Primary CCPCH RSCP | | | INTEGER(091) | According to mapping of the non-negative values in ref. |
| | | | | [24]. |

9.2.3.5a Primary CCPCH RSCP Delta

Primary CCPCH RSCP Delta is the offset used to report the negative reporting range of P-CCPCH RSCP as per [24].

| IE/Group Name | Presence | Range | IE Type and Reference | Semantics Description |
|--------------------------|----------|-------|-----------------------|---|
| Primary CCPCH RSCP Delta | | | INTEGER(-51,) | If present, the actual value of Primary CCPCH RSCP = |
| | | | 0,, | Primary CCPCH RSCP Delta |

9.2.3.5A PRACH Midamble

Void.

9.2.3.5B RB Identity

The RB Identity is the identifier of a radio bearer. It is unique for each active Radio bearer among the active radio bearers simultaneously allocated for the same UE.

| IE/Group Name | Presence | Range | IE Type and Reference | Semantics Description |
|---------------|----------|-------|-----------------------|----------------------------------|
| RB Identity | | | INTEGER (031) | In line with [16], ch. 10.3.4.11 |

9.2.3.6 Repetition Length

The Repetition Length represents the number of consecutive Radio Frames inside a Repetition Period in which the same Time Slot is assigned to the same Physical Channel see ref. [16].

[1.28Mcps TDD- When applied to configure the E-DCH Non-scheduled Grant Information, the Repetition Length represents the number of consecutive Subframes, i.e. 5ms inside a Repetition Period in which the same Time Slot is assigned to the same Physical Channel see ref. [16].]

| IE/Group Name | Presence | Range | IE Type and Reference | Semantics Description |
|-------------------|----------|-------|--------------------------|-----------------------|
| Repetition Length | | | INTEGER(163 | |

9.2.3.7 Repetition Period

The Repetition Period represents the number of consecutive Radio Frames after which the same assignment scheme of Time Slots to a Physical Channel is repeated. This means that if the Time Slot K is assigned to a physical channel in the Radio Frame J, it is assigned to the same physical channel also in all the Radio Frames J+n*Repetition Period (where n is an integer) see ref. [16].

[1.28Mcps TDD- When applied to configure the E-DCH Non-scheduled Grant Information, the Repetition Period represents the number of consecutiveSubframes, i.e. 5ms after which the same assignment scheme of Time Slots to a Physical Channel is repeated see ref. [16].]

| IE/Group Name | Presence | Range | IE Type and Reference | Semantics Description |
|-------------------|----------|-------|-----------------------|-----------------------|
| Repetition Period | | | ENUMERATED | |
| · | | | (1,2,4,8,16,32,6 | |
| | | | 4) | |

9.2.3.7A Rx Timing Deviation

Measured Rx Timing Deviation as a basis for timing advance, either measured directly from a RACH burst, or calculated from the Rx Timing Deviation measurement on the USCH by adding the current Timing Advance value. For 1.28Mcps TDD this IE must be set to 0.

| IE/Group Name | Presence | Range | IE Type and Reference | Semantics Description |
|---------------------|----------|-------|--------------------------|----------------------------------|
| Rx Timing Deviation | | | INTEGER (0127) | As specified in [5], ch. 6.2.7.6 |

9.2.3.7B Secondary CCPCH Info TDD

The Secondary CCPCH Info TDD IE provides information on the Secondary CCPCH that carries the logical channel SHCCH for the UE.

| IE/Group Name | Presence | Range | IE Type | Semantics | Criticality | Assigned |
|--|----------|--------------------------------|-----------|-------------|-------------|-------------|
| | | | and | Description | | Criticality |
| | | | Reference | | | |
| TFCS | M | | 9.2.1.63 | For the DL. | _ | |
| TFCI Coding | M | | 9.2.3.11 | | _ | |
| Secondary CCPCH | | 0 <maxno ofSCCPC</maxno | | | _ | |
| | | Hs> | | | | |
| >Time Slot | M | | 9.2.1.56 | | _ | |
| >Midamble Shift And Burst Type | M | | 9.2.3.4 | | _ | |
| >TFCI Presence | M | | 9.2.1.55 | | _ | |
| >Secondary CCPCH TDD Code Information | М | | 9.2.3.7C | | _ | |
| >TDD Physical Channel Offset | М | | 9.2.3.9 | | _ | |
| >Repetition Length | M | | 9.2.3.6 | | _ | |
| >Repetition Period | M | | 9.2.3.7 | | _ | |
| FACH | | 0maxnoo fFACHs | | | _ | |
| >TFS | M | | 9.2.1.64 | For the DL. | _ | |
| PCH | | 01 | | | _ | |
| >TFS | М | | 9.2.1.64 | For the DL. | _ | |

| Range bound | Explanation |
|----------------|--|
| maxnoofSCCPCHs | Maximum number of Secondary CCPCHs per CCTrCH. |
| maxnoofFACHs | Maximum number of FACHs mapped onto a Secondary CCPCH. |

9.2.3.7C Secondary CCPCH TDD Code Information

The Secondary CCPCH TDD Code Information IE provides TDD Channelisation Code information for all SCCPCHs of one Time Slot.

| IE/Group Name | Presence | Range | IE Type and Reference | Semantics Description | Criticality | Assigned Criticality |
|--------------------------------------|----------|---|-----------------------------|--------------------------|-------------|-------------------------|
| Secondary CCPCH TDD Code Information | | 1 <maxno OfSCCPC Hs></maxno | | | _ | |
| >TDD Channelisation Code | М | | 9.2.3.8 | | _ | |

| Range bound | Explanation |
|----------------|---|
| maxnoofSCCPCHs | Maximum number of SCCPCHs for one CCTrCH. |

9.2.3.7D Special Burst Scheduling

The number of frames between special burst transmissions during DTX.

| IE/Group Name | Presence | Range | IE Type and Reference | Semantics Description |
|--------------------------|----------|-------|-----------------------|-----------------------------|
| Special Burst Scheduling | | | INTEGER(1, | Number of frames between |
| | | | 2,, 256) | special burst transmissions |
| | | | | during DTX |

9.2.3.7E Synchronisation Configuration

The Synchronisation Configuration parameters that are used by the DRNS in the Radio Link Failure/Restore procedure.

| IE/Group Name | Presence | Range | IE Type and Reference | Semantics Description |
|---------------|----------|-------|-----------------------|-----------------------|
| N_INSYNC_IND | M | | INTEGER(1, | |
| | | | 2,, 256) | |
| N_OUTSYNC_IND | M | | INTEGER(1, | |
| | | | 2,, 256) | |
| T_RLFAILURE | M | | ENUMERAT | Unit: seconds |
| | | | ED(0, 0.1, | |
| | | | 0.2 25.5) | |

9.2.3.7F Secondary CCPCH Info TDD LCR

The Secondary CCPCH Info TDD LCR IE provides information on the Secondary CCPCH that carries the logical channel SHCCH for the UE.

| IE/Group Name | Presence | Range | IE Type and Reference | Semantics Description | Criticality | Assigned Criticality |
|--|----------|---|-----------------------------|--------------------------|-------------|-------------------------|
| TFCS | M | | 9.2.1.63 | For the DL. | _ | |
| TFCI Coding | M | | 9.2.3.11 | | _ | |
| Secondary CCPCH | | 0 <maxno ofSCCPC Hs></maxno | | | _ | |
| >Time Slot LCR | M | | 9.2.3.12a | | _ | |
| >Midamble Shift LCR | M | | 9.2.3.4C | | _ | |
| >TFCI Presence | M | | 9.2.1.55 | | _ | |
| >Secondary CCPCH TDD Code Information LCR | М | | 9.2.3.7G | | _ | |
| >TDD Physical Channel Offset | М | | 9.2.3.9 | | _ | |
| >Repetition Length | M | | 9.2.3.6 | | _ | |
| >Repetition Period | М | | 9.2.3.7 | | _ | |
| FACH | | 0 <maxno ofFACHs></maxno | | | _ | |
| >TFS | M | | 9.2.1.64 | For the DL. | _ | |
| PCH | | 01 | | | _ | |
| >TFS | М | | 9.2.1.64 | For the DL. | _ | |

| Range bound | Explanation | | | |
|----------------|--|--|--|--|
| maxnoofSCCPCHs | Maximum number of Secondary CCPCHs per CCTrCH. | | | |
| maxnoofFACHs | Maximum number of FACHs mapped onto a Secondary CCPCH. | | | |

9.2.3.7G Secondary CCPCH TDD Code Information LCR

The *Secondary CCPCH TDD Code Information LCR* IE provides LCR TDD Channelisation Code information for all SCCPCHs of one Time Slot.

| IE/Group Name | Presence | Range | IE Type and Reference | Semantics Description | Criticality | Assigned Criticality |
|--------------------------------------|----------|---|--|--------------------------|-------------|-------------------------|
| Secondary CCPCH TDD Code Information | | 1 <maxno OfSCCPC Hs></maxno | | | _ | |
| >TDD Channelisation Code LCR | М | | 9.2.3.8a | | _ | |
| >SCCPCH Time Slot Format LCR | M | | TDD DL DPCH Time Slot Format LCR 9.2.3.8E | | - | |

| Range bound | Explanation |
|----------------|---|
| maxnoofSCCPCHs | Maximum number of SCCPCHs for one CCTrCH. |

9.2.3.7H Support of 8PSK

The Support of 8PSK IE indicates whether 8PSK is supported or not.

| IE/Group Name | Presence | Range | IE Type and Reference | Semantics Description |
|-----------------|----------|-------|-----------------------|-----------------------|
| Support of 8PSK | | | ENUMERAT | |
| | | | ED(supported | |
| | | |) | |

9.2.3.7I TDD ACK NACK Power Offset

The *TDD ACK NACK Power Offset* IE indicates Power offset used in the UL in the HS-SICH between transmissions carrying positive and negative acknowledgements as per [16].

| IE/Group Name | Presence | Range | IE type and reference | Semantics description |
|--------------------|----------|-------|-----------------------|-----------------------|
| TDD ACK NACK Power | | | INTEGER (- | Unit: dB |
| Offset | | | 78,) | Range: -7+8 dB |
| | | | | Step: 1 dB |

9.2.3.8 TDD Channelisation Code

The Channelisation Code Number indicates which Channelisation Code is used for a given Physical Channel. In TDD the Channelisation Code is an Orthogonal Variable Spreading Factor code that can have a spreading factor of 1, 2, 4, 8 or 16.

| IE/Group Name | Presence | Range | IE Type and Reference | Semantics Description |
|-------------------------|----------|-------|--|-----------------------|
| TDD Channelisation Code | | | ENUMERATED ((1/1), (2/1), (2/2), (4/1), (4/4), (8/1), (8/8), (16/1), (16/16),) | |

9.2.3.8a TDD Channelisation Code LCR

The Channelisation Code Number indicates which Channelisation Code is used for a given Physical Channel. In 1.28Mcps TDD the Channelisation Code is an Orthogonal Variable Spreading Factor code, that can have a spreading factor of 1, 2, 4, 8 or 16 and there is a choice between QPSK and 8PSK modulation.

| IE/Group Name | Presence | Range | IE Type and Reference | Semantics Description |
|-------------------------|----------|-------|---|---|
| TDD Channelisation Code | M | | ENUMERAT ED((1/1), (2/1), (2/2), (4/1),(4/4), (8/1), (8/8), (16/1) (16/16) ,) | |
| Modulation | М | | ENUMERAT ED(QPSK, 8PSK,) | Modulation options for 1.28Mcps TDD in contrast to 3.84Mcps TDD |

9.2.3.8A TDD DPCH Offset

The Offset represents the phase information for the allocation of a group of dedicated physical channels. The *Offset Type* IE = "No Initial Offset" is used when a starting offset is not required and the TDD Physical channel offset for each DPCH in the CCTrCH shall be directly determined from the TDD DPCH Offset. The *Offset Type* IE = "Initial Offset" is used when a starting offset is required. The TDD DPCH Offset shall map to the CFN and the TDD Physical Channel Offset for each DPCH in this CCTrCH shall calculated by TDD DPCH Offset *mod* Repetition period, see ref. [16].

| IE/Group Name | Presence | Range | IE Type and Reference | Semantics Description |
|-------------------------|----------|-------|-----------------------|-----------------------|
| | | | Reference | |
| CHOICE Offset Type | | | | |
| >Initial Offset | | | | |
| >>TDD DPCH Offset Value | M | | INTEGER | |
| | | | (0255) | |
| >No Initial Offset | | | | |
| >>TDD DPCH Offset Value | М | | INTEGER | |
| | | | (063) | |

9.2.3.8B TDD DCHs To Modify

The $TDD\ DCHs\ To\ Modify\ IE$ provides information for DCHs to be modified.

| IE/Group Name | Presence | Range | IE Type and Reference | Semantics Description | Criticality | Assigned Criticality |
|-------------------------------------|----------|-----------------------------------|-----------------------------|--|-------------|-------------------------|
| TDD DCHs To Modify | | 1 <maxno ofDCHs></maxno | | | _ | |
| >UL FP Mode | 0 | | 9.2.1.67 | | _ | |
| >ToAWS | 0 | | 9.2.1.58 | | _ | |
| >ToAWE | 0 | | 9.2.1.57 | | _ | |
| >Transport Bearer Request Indicator | M | | 9.2.1.61 | | _ | |
| >DCH Specific Info | | 1 <maxno ofDCHs></maxno | | | _ | |
| >>DCH ID | M | | 9.2.1.16 | | _ | |
| >>CCTrCH ID | 0 | | 9.2.3.2 | UL CCTrCH in which the DCH is mapped. | - | |
| >>CCTrCH ID | 0 | | 9.2.3.2 | DL CCTrCH in which the DCH is mapped | _ | |
| >>Transport Format Set | 0 | | 9.2.1.64 | For the UL. | _ | |
| >>Transport Format Set | 0 | | 9.2.1.64 | For the DL. | _ | |
| >>Allocation/Retention Priority | 0 | | 9.2.1.1 | | _ | |
| >>Frame Handling Priority | 0 | | 9.2.1.29 | | _ | |
| >>Guaranteed Rate Information | 0 | | 9.2.1.30M | | YES | ignore |
| >>Traffic Class | 0 | | 9.2.1.58A | | YES | ignore |
| >TNL QoS | 0 | | 9.2.1.56A | | YES | ignore |

| Range bound | Explanation | | |
|-------------|------------------------------------|--|--|
| maxnoofDCHs | Maximum number of DCHs for one UE. | | |

9.2.3.8C TDD DL Code Information

The TDD DL Code Information IE provides TDD DL Code information for all DPCHs of one DL Time Slot.

| IE/Group Name | Presence | Range | IE Type and Reference | Semantics Description | Criticality | Assigned Criticality |
|--------------------------|----------|--------------------------------|-----------------------------|--------------------------|-------------|-------------------------|
| TDD DL Code Information | | 1 <maxno OfDPCHs</maxno | | | _ | |
| | | > | | | | |
| >DPCH ID | М | | 9.2.3.3 | | _ | |
| >TDD Channelisation Code | M | | 9.2.3.8 | | _ | |

| Range bound | Explanation |
|--------------|---|
| maxnoofDPCHs | Maximum number of DPCHs for one CCTrCH. |

9.2.3.8D TDD DL Code Information LCR

The TDD DL Code Information LCR IE provides DL Code information for the RL for 1.28Mcps TDD.

| IE/Group Name | Presence | Range | IE Type and Reference | Semantics Description | Criticality | Assigned Criticality |
|---------------------------------------|----------|--|-----------------------------|--------------------------|-------------|-------------------------|
| TDD DL Code Information LCR | | 1 <maxnoof DPCHLCR ></maxnoof | | | - | |
| >DPCH ID | М | | 9.2.3.5 | | _ | |
| >TDD Channelisation Code LCR | M | | 9.2.3.8a | | _ | |
| > TDD DL DPCH Time Slot Format LCR | М | | 9.2.3.8E | | 1 | |

| Range bound | Explanation |
|----------------|---|
| maxnoOfDPCHLCR | Maximum number of DPCH in one CCTrCH for 1.28Mcps TDD |

9.2.3.8E TDD DL DPCH Time Slot Format LCR

TDD DL DPCH Time Slot Format LCR indicates the time slot formats used in DL DPCH for 1.28Mcps TDD (see ref. [12]).

| IE/Group Name | Presence | Range | IE type and reference | Semantics description |
|---------------------|----------|-------|-----------------------|-----------------------|
| CHOICE Modulation | | | | |
| > QPSK | | | | |
| >>QPSK TDD DL DPCH | M | | INTEGER | |
| TimeSlot Format LCR | | | (024,) | |
| > 8PSK | | | | |
| >>8PSK TDD DL DPCH | М | | INTEGER | |
| TimeSlot Format LCR | | | (024,) | |

9.2.3.9 TDD Physical Channel Offset

The TDD Physical Channel Offset represents the phase information for the allocation of a non DPCH physical channel. (CFN mod Repetition Period = TDD Physical Channel Offset) see ref. [16].

| IE/Group Name | Presence | Range | IE Type and Reference | Semantics Description |
|----------------------|----------|-------|--------------------------|-----------------------|
| TDD Physical Channel | | | INTEGER | |
| Offset | | | (063) | |

9.2.3.10 TDD TPC Downlink Step Size

This parameter indicates step size for the DL power adjustment (see ref [22]).

| IE/Group Name | Presence | Range | IE Type and Reference | Semantics Description |
|-------------------------------|----------|-------|-----------------------------|-----------------------|
| TDD TPC Downlink Step Size | | | ENUMERAT ED(1, 2, 3,) | Unit: dB |

9.2.3.10a TDD TPC Uplink Step Size

This parameter indicates step size for the UL power adjustment (see ref [22]).

| IE/Group Name | Presence | Range | IE Type and Reference | Semantics Description |
|--------------------------|----------|-------|------------------------------|-----------------------|
| TDD TPC Uplink Step Size | | | ENUMERAT ED (1, 2, 3,) | Unit: dB |

9.2.3.10A TDD UL Code Information

The TDD UL Code Information IE provides TDD UL Code information for all DPCHs of one UL Time Slot.

| IE/Group Name | Presence | Range | IE Type and Reference | Semantics Description | Criticality | Assigned Criticality |
|--------------------------|----------|--------------------------------|-----------------------------|--------------------------|-------------|-------------------------|
| TDD UL Code Information | | 1 <maxno OfDPCHs</maxno | | | _ | |
| | | > | | | | |
| >DPCH ID | M | | 9.2.3.3 | | _ | |
| >TDD Channelisation Code | M | | 9.2.3.8 | | _ | |

| Range bound | Explanation |
|--------------|---|
| maxnoofDPCHs | Maximum number of DPCHs for one CCTrCH. |

9.2.3.10B TDD UL Code Information LCR

The TDD UL Code Information LCR IE provides information for UL Code to be established for 1.28Mcps TDD.

| IE/Group Name | Presence | Range | IE Type and Reference | Semantics Description | Criticality | Assigned Criticality |
|---------------------------------------|----------|--|-----------------------------|--------------------------|-------------|-------------------------|
| TDD UL Code Information LCR | | 1 <maxno OfDPCH LCR></maxno | | | _ | |
| >DPCH ID | M | | 9.2.3.5 | | _ | |
| >TDD Channelisation Code LCR | M | | 9.2.3.8a | | _ | |
| > TDD UL DPCH Time Slot Format LCR | M | | 9.2.3.10C | | _ | |

| Range bound | Explanation |
|----------------|--|
| maxnoOfDPCHLCR | Maximum number of DPCH in one CCTrCH for 1.28Mcps TDD. |

9.2.3.10C TDD UL DPCH Time Slot Format LCR

TDD UL DPCH Time Slot Format LCR indicates the time slot formats used in UL DPCH for 1.28Mcps TDD (see ref. [12]).

| IE/Group Name | Presence | Range | IE type and | Semantics description |
|----------------------|----------|-------|-------------|-----------------------|
| | | | reference | |
| CHOICE Modulation | | | | |
| > QPSK | | | | |
| >>QPSK TDD UL DPCH | M | | INTEGER | |
| Time Slot Format LCR | | | (069,) | |
| > 8PSK | | | | |
| >>8PSK TDD UL DPCH | М | | INTEGER | |
| Time Slot Format LCR | | | (024,) | |

9.2.3.10D 1.28 Mcps TDD uplink physical channel capability

1.28 Mcps TDD uplink physical channel capability IE defines the UE uplink physical channel capability for 1.28 Mcps TDD.

| IE/Group Name | Presence | Range | IE Type and Reference | Semantics Description |
|----------------------------|----------|-------|--------------------------|-----------------------|
| Maximum Number of | М | | INTEGER | |
| timeslots per subframe | | | (16) | |
| Maximum number of physical | M | | ENUMERATED | |
| channels per timeslot | | | (1,2,3,4) | |

9.2.3.11 TFCI Coding

The TFCI Coding describes how the TFCI bits are coded. By default 1 TFCI bit is coded with 4 bits, 2 TFCI bits are coded with 8 bits, 3-5 TFCI bits are coded with 16 bits and 6-10 TFCI bits are coded with 32 bits.

| IE/Group Name | Presence | Range | IE Type and Reference | Semantics Description |
|---------------|----------|-------|-----------------------|-----------------------|
| TFCI Coding | | | ENUMERATE | |
| | | | D(4, 8, 16, | |
| | | | 32,) | |

9.2.3.12 DL Timeslot ISCP

DL Timeslot ISCP is the measured interference in a downlink timeslot at the UE, see ref. [14].

| IE/Group Name | Presence | Range | IE Type and Reference | Semantics Description |
|------------------|----------|-------|-----------------------|-------------------------------|
| DL Timeslot ISCP | | | INTEGER(| According to mapping in [24]. |
| | | | 091) | |

9.2.3.12a Time Slot LCR

The Time Slot LCR is the number of the traffic time slot within a 5 ms subframe of LCR TDD.

| IE/Group Name | Presence | Range | IE Type and Reference | Semantics Description |
|---------------|----------|-------|-----------------------|-----------------------|
| Time Slot LCR | | | INTEGER (06) | |

9.2.3.12A Timing Advance Applied

Defines the need for Timing Advance functions such as Rx Timing Deviation measurement in a particular cell.

| IE/Group Name | Presence | Range | IE Type and Reference | Semantics Description |
|------------------------|----------|-------|-----------------------|-----------------------|
| Timing Advance Applied | | | ENUMERAT | |
| | | | ED(Yes, No) | |

9.2.3.13 Transport Format Management

Defines whether the cell transmits the transport format information via broadcast or whether the transport format information is transmitted to the UE using dedicated RRC procedures

| IE/Group Name | Presence | Range | IE Type and Reference | Semantics Description |
|------------------|----------|-------|-----------------------|-----------------------|
| Transport Format | | | ENUMERAT | |
| Management | | | ED(Cell | |
| | | | Based, UE | |
| | | | Based) | |

9.2.3.13A UL Timeslot ISCP

UL Timeslot ISCP is the measured interference in a uplink timeslot at the DRNS, see ref. [14].

| IE/Group Name | Presence | Range | IE Type and Reference | Semantics Description |
|------------------|----------|-------|--------------------------|-------------------------------|
| UL Timeslot ISCP | | | INTEGER(0127) | According to mapping in [24]. |

9.2.3.13B UL PhysCH SF Variation

Indicates whether variation of SF in UL is supported by Radio Link or not.

| IE/Group Name | Presence | Range | IE Type and Reference | Semantics Description |
|------------------------|----------|-------|-----------------------|-----------------------|
| UL PhysCH SF Variation | | | ENUMERAT | |
| - | | | ED(SF_Vari | |
| | | | ation_suppor | |
| | | | ted, | |
| | | | SF_Variation | |
| | | | _NOT_supp | |
| | | | orted) | |

9.2.3.13C UL Timeslot Information

The UL Timeslot Information IE provides information on the time slot allocation for a UL DPCH.

| IE/Group Name | Presence | Range | IE Type and | Semantics Description | Criticality | Assigned Criticality |
|-----------------------------------|----------|---------------------------------|--|--------------------------|-------------|----------------------|
| | | | Reference | 2000 | | |
| UL Timeslot Information | | 1 <maxno OfTS></maxno | | | _ | |
| >Time Slot | M | | 9.2.1.56 | | _ | |
| >Midamble Shift And Burst Type | M | | 9.2.3.4 | | _ | |
| >TFCI Presence | M | | 9.2.1.55 | | _ | |
| >UL Code Information | М | | TDD UL Code Information 9.2.3.10A | | _ | |

| Range bound | Explanation |
|-------------|---------------------------------------|
| maxnoofTSs | Maximum number of Timeslots for a UE. |

9.2.3.13D UL Time Slot ISCP Info

The UL Time Slot ISCP Info IE gives interference level for each UL time slot within the Radio Link.

| IE/Group Name | Presence | Range | IE Type and Reference | Semantics Description | Criticality | Assigned Criticality |
|------------------------|----------|--|-----------------------------|--------------------------|-------------|-------------------------|
| UL Time Slot ISCP Info | | 1 <maxnoof ULts></maxnoof | | | - | |
| >Time Slot | M | | 9.2.1.56 | | _ | |
| >UL Timeslot ISCP | M | | 9.2.3.13A | | _ | |

| Range bound | Explanation |
|-------------|---|
| maxnoofULts | Maximum number of uplink time slots per Radio Link. |

9.2.3.13E TSTD Indicator

Indicates if TSTD shall be active or not for the DL DPCH.

| IE/Group Name | Presence | Range | IE Type and Reference | Semantics Description |
|----------------|----------|-------|-----------------------|-----------------------|
| TSTD Indicator | | | ENUMERAT | |
| | | | ED(active, | |
| | | | inactive) | |

9.2.3.13F TSTD Support Indicator

Indicates if UE support TSTD or not for DL DPCH.

| IE/Group Name | Presence | Range | IE Type and Reference | Semantics Description |
|------------------------|----------|-------|---|-----------------------|
| TSTD Support Indicator | | | ENUMERAT ED(TSTD supported, TSTD not supported) | |

9.2.3.13Fa UE Measurement Hysteresis Time

The UE Measurement Hysteresis Time provides the duration during which a reporting criterion has to be fulfilled for the UE Measurement Reporting procedure to be triggered, see [16]..

| IE/Group Name | Presence | Range | IE Type and Reference | Semantics Description |
|-----------------|----------|-------|-----------------------|-----------------------|
| UE Measurement | | | INTEGER(0 | Unit: dB |
| Hysteresis Time | | | 15) | Range: 07.5 dB |
| | | | | Step: 0.5 dB |

9.2.3.13Fb UE Measurement Parameter Modification Allowed

Indicates if the SRNC may modify the UE measurement parameters based on its existing measurement schedule.

| IE/Group Name | Presence | Range | IE Type and | Semantics Description |
|------------------------|----------|-------|--------------|-----------------------|
| | | | Reference | |
| UE Measurement | | | ENUMERAT | |
| Parameter Modification | | | ED | |
| Allowed | | | (Parameter | |
| | | | Modification | |
| | | | Allowed,) | |

9.2.3.13Fc UE Measurement Report Characteristics

The UE Measurement Report Characteristics, defines how the reporting shall be performed. For definition of the event criteria see [16].

| IE/Group Name | Presence | Range | IE Type and Reference | Semantics Description |
|------------------------------|----------|-------|-----------------------|-------------------------------|
| CHOICE UE Report | | | | |
| Characteristics | | | | |
| >Periodic | | | | |
| >>Amount of Reporting | M | | ENUMERAT | |
| | | | ED(1, 2, 4, 8, | |
| | | | 16, 32, 64, | |
| | | | infinity) | |
| >>Reporting Interval | M | | ENUMERAT | Indicates the interval of |
| | | | ED (250, | periodical report interval in |
| | | | 500, 1000, | milliseconds |
| | | | 2000, 3000, | |
| | | | 4000, 6000, | |
| | | | 8000, 12000, | |
| | | | 16000, | |
| | | | 20000, | |
| | | | 24000, | |
| | | | 28000, | |
| | | | 32000, | |
| | | | 64000) | |
| >Event 1h | 1 | | 0.00.405. | T. d. 1.117 |
| >>UE Measurement | M | | 9.2.3.13Fd | The threshold for which the |
| Threshold | | | | DRNS shall trigger a |
| 115.14 | 1.4 | | 0.00.405 | measurement report. |
| >>UE Measurement | M | | 9.2.3.13Fg | |
| Time to Trigger >>Hysteresis | M | | 9.2.3.13Fa | |
| >Event 1i | IVI | | 9.2.3.13Fa | |
| >>UE Measurement | M | | 9.2.3.13Fd | The threshold for which the |
| Threshold | IVI | | 9.2.3.13Fu | DRNS shall trigger a |
| Tillesiloid | | | | measurement report. |
| >>UE Measurement | M | | 9.2.3.13Fg | measurement report. |
| Time to Trigger | 141 | | 3.2.3.131 g | |
| >>Hysteresis | M | | 9.2.3.13Fa | |
| >Event 6a | 141 | | 0.2.0.101 a | |
| >>UE Measurement | М | | 9.2.3.13Fd | |
| Threshold | 141 | | 0.2.0.101 d | |
| >>UE Measurement | M | | 9.2.3.13Fg | |
| Time to Trigger | ''' | | 0.2.0.1019 | |
| >Event 6b | 1 | | | |
| >>UE Measurement | M | | 9.2.3.13Fd | |
| Threshold | ''' | | 5.2.5.10. 4 | |
| >>UE Measurement | M | | 9.2.3.13Fg | |
| Time to Trigger | | | | |
| >Event 6c | | | | |
| >>UE Measurement | M | | 9.2.3.13Fg | |
| Time to Trigger | ''' | | 0.2.0.10.9 | |
| >Event 6d | 1 | | | |
| >>UE Measurement | M | | 9.2.3.13Fg | |
| Time to Trigger | 1 | | 5.2.5.101 g | |

9.2.3.13Fd UE Measurement Threshold

The Measurement Threshold defines which threshold that shall trigger Event 1h, 1i, 6a or 6b, see [16].

| IE/Group Name | Presence | Range | IE Type and Reference | Semantics Description |
|------------------------------------|----------|-------|-----------------------|-----------------------|
| CHOICE UE Measurement Threshold | | | | |
| >Timeslot ISCP | | | | |
| >>Timeslot ISCP | М | | INTEGER (-11525) | In dBm |
| >UE Tx Power | | | | |
| >>UE Transmitted Power | М | | INTEGER(- 5033) | In dBm |

9.2.3.13Fe UE Measurement Timeslot Information HCR

The UE Measurement Time Slot Information IE provides information for DL timeslots for the UE to measure, see [16].

| IE/Group Name | Presence | Range | IE Type and Reference | Semantics Description |
|-------------------------------------|----------|---------------------------|--|-----------------------|
| UE Measurement Timeslot Information | | 1 <maxnoofts></maxnoofts> | | |
| >Time Slot | M | | 9.2.1.56 | |
| >Burst Type | М | | ENUMERAT ED(Type1, Type 2, Type 3,) | |

| Range bound | Explanation | | |
|-------------|--|--|--|
| maxnoofTSs | Maximum number of Timeslots for a UE for 3.84Mcps TDD. | | |

9.2.3.13Ff UE Measurement Timeslot Information LCR

The *UE Measurement Time Slot Information LCR* IE provides information for DL timeslots for the UE to measure, see [16].

| IE/Group Name | Presence | Range | IE Type and Reference | Semantics Description |
|---|----------|--|-----------------------|-----------------------|
| UE Measurement Time Slot Information LCR | | 1 <maxnooftslcr ></maxnooftslcr | | |
| >Time Slot LCR | M | | 9.2.3.12a | |

| Range bound | Explanation |
|--------------|---|
| maxnoOfTSLCR | Maximum number of Timeslots for a UE for 1.28Mcps TDD |

9.2.3.13Fg UE Measurement Time to Trigger

The UE time to trigger indicates the period of time between the timing of event detection and the timing of sending Measurement Report, see [16].

| IE/Group Name | Presence | Range | IE Type and Reference | Semantics Description |
|--------------------------------|----------|-------|--|-----------------------|
| UE Measurement Time to trigger | M | | ENUMERAT ED(0, 10, 20, 40, 60, 80, 100, 120, 160, 200, | Time in ms. |

| | 240, 320, | |
|--|-------------|--|
| | 640, 1280, | |
| | 2560, 5000) | |

9.2.3.13Fh UE Measurement Type

The UE Measurement Type identifies the type of measurement that shall be performed see [16].

| IE/Group Name | Presence | Range | IE Type and Reference | Semantics Description |
|---------------------|----------|-------|-----------------------|-----------------------|
| UE Measurement Type | M | | ENUMERAT | |
| • • | | | ED(Primary | |
| | | | CCPCH | |
| | | | RSCP, DL | |
| | | | Timeslot | |
| | | | ISCP, UE | |
| | | | Transmitted | |
| | | | Power,) | |

9.2.3.13Fi UE Measurement Value

The UE Measurement Value shall be the most recent value for this measurement, for which the reporting criteria were met.

| IE/Group Name | Presence | Range | IE Type and Reference | Semantics Description |
|---------------------------------------|----------|---------------------------|-----------------------|--|
| CHOICE UE Measurement Value | М | | | |
| >UE Transmitted Power | | | | |
| >>UE Transmitted Power list HCR | | 0 <maxnoofts></maxnoofts> | | Mandatory for 3.84Mcps TDD, not applicable to 1.28Mcps TDD or 7.68Mcps TDD |
| >>>Time Slot | M | | 9.2.1.56 | |
| >>>UE Transmitted Power | M | | INTEGER (0104) | According to mapping in [24] Values 020 are not used |
| >>UE Transmitted Power list LCR | | 0< maxnoOfTSLCR> | | Mandatory for 1.28Mcps TDD, not applicable to 3.84Mcps TDD or 7.68Mcps TDD |
| >>>Time Slot LCR | М | | 9.2.3.12a | |
| >>>UE Transmitted Power | M | | INTEGER (0104) | According to mapping in [24] Values 020 are not used |
| >>UE Transmitted Power list 768 | | 0 <maxnoofts></maxnoofts> | | Mandatory for 7.68Mcps TDD, not applicable to 1.28Mcps TDD or 3.84Mcps TDD |
| >>>Time Slot | М | | 9.2.1.56 | |
| >>>UE Transmitted Power >P-CCPCH RSCP | М | | INTEGER (0104) | According to mapping in [24] Values 020 are not used |
| | | | 0005 | According to recognize in [O4] |
| >>Primary CCPCH RSCP | 0 | | 9.2.3.5 | According to mapping in [24] |
| >>Primary CCPCH RSCP Delta | 0 | | 9.2.3.5a | According to mapping in [24] |
| >DL Timeslot ISCP | | | | |
| >>Timeslot list HCR | | 0 <maxnoofts></maxnoofts> | | Mandatory for 3.84Mcps TDD, not applicable to 1.28Mcps TDD or 7.68Mcps TDD |
| >>>Time Slot | M | | 9.2.1.56 | |
| >>>Timeslot ISCP | М | | 9.2.3.12 | |

| >>Timeslot list LCR | | 0 <maxnooftsl CR></maxnooftsl | | Mandatory for 1.28Mcps TDD, not applicable to 3.84Mcps TDD or 7.68Mcps TDD |
|------------------------|---|---|-----------|--|
| >>>Time Slot LCR | М | | 9.2.3.12a | |
| >>>Timeslot ISCP | M | | 9.2.3.12 | |
| >>Timeslot list 768 | | 0 <maxnoofts></maxnoofts> | | Mandatory for 7.68Mcps TDD, not applicable to 1.28Mcps TDD or 3.84Mcps TDD |
| >>>Time Slot | M | | 9.2.1.56 | |
| >>>Timeslot ISCP | М | | 9.2.3.12 | |

| Range bound | Explanation |
|--------------|--|
| maxnoOfTS | Maximum number of Timeslots for a UE for 3.84Mcps TDD or |
| | 7.68Mcps TDD. |
| maxnoofTSLCR | Maximum number of Timeslots for a UE for 1.28Mcps TDD. |

9.2.3.13Fj UE Measurement Value Information

The *UE Measurement Value Information* IE provides information both on whether or not the UE Measurement Value is provided in the message and if provided also the UE Measurement Value itself.

| IE/Group Name | Presence | Range | IE Type and Reference | Semantics Description |
|---|----------|-------|-----------------------|-----------------------|
| CHOICE Measurement Availability Indicator | М | | | |
| >Measurement Available | | | | |
| >>UE Measurement Value | М | | 9.2.3.13Fi | |
| >Measurement not Available | | | NULL | |

9.2.3.13G UL Timeslot Information LCR

The UL Timeslot Information LCR IE provides information on the timeslot allocation for an UL DPCH.

| IE/Group Name | Presence | Range | IE Type and Reference | Semantics Description | Criticality | Assigned Criticality |
|-----------------------------|----------|---|---|--------------------------|-------------|-------------------------|
| UL Timeslot Information LCR | | 1 <maxn oofULts LCR></maxn | Reference | | - | |
| >Time Slot LCR | М | | 9.2.3.12a | | _ | |
| >Midamble Shift LCR | M | | 9.2.3.4C | | _ | |
| >TFCI Presence | М | | 9.2.1.57 | | _ | |
| >UL Code Information LCR | М | | TDD UL Code Information LCR 9.2.3.10B | | | |
| >PLCCH Information | 0 | | 9.2.3.17 | | YES | ignore |

| Range bound | Explanation |
|----------------|---|
| maxnoofULtsLCR | Maximum number of Uplink time slots per Radio Link for 1.28Mcps |
| | TDD. |

9.2.3.13H UL Time Slot ISCP Info LCR

The *UL Time Slot ISCP Info LCR* IE provides information for UL Interference level for each time slot within the Radio Link for 1.28Mcps TDD.

| IE/Group Name | Presence | Range | IE Type and Reference | Semantics Description | Criticality | Assigned Criticality |
|------------------------|----------|---|-----------------------------|--------------------------|-------------|-------------------------|
| UL Time Slot ISCP Info | | 1 <maxnooful tsLCR></maxnooful | | | - | |
| >Time Slot LCR | М | | 9.2.3.12a | | _ | |
| >UL Timeslot ISCP | М | | 9.2.3.26A | | _ | |

| Range bound | Explanation | | |
|----------------|---|--|--|
| maxnoofULtsLCR | Maximum number of Uplink time slots per Radio Link for 1.28Mcps | | |
| | TDD | | |

9.2.3.13I Uplink Synchronisation Frequency

The UL Synchronisation Frequency IE specifies the frequency of the adjustment of the uplink transmission timing.

| IE/Group Name | Presence | Range | IE Type and Reference | Semantics Description |
|----------------------------------|----------|-------|--------------------------|-------------------------|
| Uplink synchronisation frequency | | | INTEGER (18) | Unit: subframe, step: 1 |

9.2.3.13J Uplink Synchronisation Step Size

The *UL Synchronisation Step Size* IE specifies the step size to be used for the adjustment of the uplink transmission timing.

| IE/Group Name | Presence | Range | IE Type and Reference | Semantics Description |
|-----------------------------|----------|-------|--------------------------|--------------------------|
| Uplink synchronisation step | | | INTEGER (18) | Unit: 1/8 chip, step: 1. |
| size | | | | |

9.2.3.13K Uplink Timing Advance Control LCR

The Uplink Timing Advance Control LCR indicates the parameters which are used to support Uplink Synchronisation for the UE in 1.28Mcps TDD.

| IE/Group Name | Presence | Range | IE Type and Reference | Semantics Description |
|---------------------------------|----------|-------|--------------------------|--|
| SYNC UL codes bitmap | М | | BITSTRING (8) | Each bit indicates the availability of a SYNC_UL code. |
| FPACH info | | 1 | | |
| >Time Slot LCR | М | | 9.2.3.12a | |
| >TDD Channelisation Code LCR | М | | 9.2.3.8a | |
| >Midamble Shift LCR | М | | 9.2.3.4C | |
| >WT | M | | INTEGER (14) | Maximum number of subframes to wait for transmission of FPACH. |
| PRXupPCHdes | M | | INTEGER (-120 – 58,) | Desired UpPCH receive power. Unit: dBm Step size: 1 |
| SYNC UL procedure parameters | | 1 | | |
| >Maximum Sync UL transmissions | М | | ENUMERATED (1,2,4,8,) | |
| >Power Ramp Step | М | | INTEGER (03,) | |
| Mmax | М | | INTEGER (132) | Maximum number of synchronisation attempts |

9.2.3.13L USCH ID

The USCH ID is the identifier of an uplink shared channel. It is unique among the USCHs simultaneously allocated for the same UE.

| IE/Group Name | Presence | Range | IE Type and Reference | Semantics Description |
|---------------|----------|-------|-----------------------|-----------------------|
| USCH ID | | | INTEGER | |
| | | | (0255) | |

9.2.3.14 USCH Information

The USCH $\mathit{Information}$ IE provides information for USCHs to be established.

| IE/Group Name | Presenc e | Range | IE Type and Reference | Semantics Description | Criticality | Assigned Criticality |
|---------------------------------------|--------------|---|-----------------------------|---|-------------|-------------------------|
| USCH Information | | 1 to <maxnoofu SCHs></maxnoofu | | | 1 | |
| >USCH ID | M | | 9.2.3.14 | | 1 | |
| >CCTrCH ID | M | | 9.2.3.2 | UL CCTrCH in which the USCH is mapped | - | |
| >TrCH Source Statistics Descriptor | М | | 9.2.1.65 | | ı | |
| >Transport Format Set | M | | 9.2.1.64 | For USCH | _ | |
| >Allocation/Retention Priority | M | | 9.2.1.1 | | _ | |
| >Scheduling Priority Indicator | М | | 9.2.1.51A | | - | |
| >RB Info | | 1 <maxnoof RB></maxnoof | | All Radio Bearers using this USCH | - | |
| >>RB Identity | M | | 9.2.3.5B | | _ | |
| >Traffic class | M | | 9.2.1.58A | | YES | ignore |
| >Binding ID | 0 | | 9.2.1.3 | Shall be ignored if bearer establishme nt with ALCAP. | YES | ignore |
| >Transport Layer Address | 0 | | 9.2.1.62 | Shall be ignored if bearer establishme nt with ALCAP. | YES | ignore |
| >TNL QoS | 0 | | 9.2.1.56A | | YES | ignore |

| Range bound | Explanation |
|--------------|---|
| maxnoofUSCHs | Maximum number of USCHs for one UE. |
| maxnoofRBs | Maximum number of Radio Bearers for one UE. |

9.2.3.16 Support of PLCCH

The Support of PLCCH IE indicates whether PLCCH is supported or not.

| IE/Group Name | Presence | Range | IE Type and Reference | Semantics Description |
|------------------|----------|-------|-----------------------|-----------------------|
| Support of PLCCH | | | ENUMERAT | |
| | | | ED(supported | |
| | | |) | |

9.2.3.17 PLCCH Information

The *PLCCH Information* IE carres a PLCCH assignment for a timeslot of an UL DCH-type CCTrCH.

| IE/Group Name | Presence | Range | IE Type and Reference | Semantics Description |
|-------------------------|----------|-------|--------------------------|---|
| TDD Channelisation Code | M | | 9.2.3.8 | Only QPSK modulation is used with PLCCH |
| Time Slot LCR | M | | 9.2.3.12a | |
| Midamble Shift LCR | M | | 9.2.3.4C | |
| PLCCH Sequence Number | M | | 9.2.3.18 | |

9.2.3.18 PLCCH Sequence Number

This sequence number represents a portion of a PLCCH used to signal TPC / SS bits to a single UE. A value of zero indicates that the PLCCH assignment has been deleted.

| IE/Group Name | Presence | Range | IE Type and Reference | Semantics Description |
|-----------------------|----------|-------|--------------------------|-----------------------|
| PLCCH Sequence Number | | | INTEGER (014) | |

9.2.3.19 Minimum Spreading Factor 7.68Mcps

Defines the minimum spreading factor the UE has the capability of receiving or transmitting for 7.68Mcps TDD.

| IE/Group Name | Presence | Range | IE Type and Reference | Semantics Description |
|------------------------------|----------|-------|--------------------------|-----------------------|
| Minimum Spreading Factor 768 | | | INTEGER (132) | |

9.2.3.20 Maximum Number of DL Physical Channels 7.68Mcps

Defines the maximum number of physical channels for 7.68Mcps TDD – per frame that the UE is capable to receive.

| IE/Group Name | Presence | Range | IE Type and Reference | Semantics Description |
|-----------------------|----------|-------|--------------------------|-----------------------|
| Maximum Number of DL | | | INTEGER | |
| Physical Channels 768 | | | (1448) | |

9.2.3.21 Maximum Number of DL Physical Channels per Timeslot 7.68Mcps

Defines the maximum number of physical channels per timeslot that the UE is capable to receive for 7.68 Mcps TDD.

| IE/Group Name | Presence | Range | IE Type and Reference | Semantics Description |
|---|----------|-------|-----------------------|-----------------------|
| Maximum Number of DL Physical Channels per Timeslot 768 | | | INTEGER (132) | |

9.2.3.22 Secondary CCPCH Info 7.68Mcps TDD

The *Secondary CCPCH Info* 7.68*Mcps TDD* IE provides information on the Secondary CCPCH that carries the logical channel SHCCH for the UE for 7.68Mcps TDD.

| IE/Group Name | Presence | Range | IE Type and Reference | Semantics Description | Criticality | Assigned Criticality |
|---|----------|--|-----------------------------|--------------------------|-------------|----------------------|
| TFCS | М | | 9.2.1.63 | For the DL. | _ | |
| TFCI Coding | M | | 9.2.3.11 | | _ | |
| Secondary CCPCH | | 0 <maxno ofSCCPC Hs768></maxno | | | - | |
| >Time Slot | М | | 9.2.1.56 | | _ | |
| >Midamble Shift And Burst Type 7.68Mcps | М | | 9.2.3.23 | | _ | |
| >TFCI Presence | М | | 9.2.1.55 | | _ | |
| >Secondary CCPCH TDD Code Information 7.68Mcps | М | | 9.2.3.24 | | _ | |
| >TDD Physical Channel Offset | М | | 9.2.3.9 | | _ | |
| >Repetition Length | М | | 9.2.3.6 | | _ | |
| >Repetition Period | М | | 9.2.3.7 | | _ | |
| FACH | | 0maxnoo fFACHs | | | - | |
| >TFS | М | | 9.2.1.64 | For the DL. | _ | |
| PCH | | 01 | | _ | _ | |
| >TFS | М | | 9.2.1.64 | For the DL. | _ | |

610

| Range bound | Explanation |
|-------------------|--|
| maxnoofSCCPCHs768 | Maximum number of Secondary CCPCHs per CCTrCH. |
| maxnoofFACHs | Maximum number of FACHs mapped onto a Secondary CCPCH. |

9.2.3.23 Midamble Shift And Burst Type 7.68Mcps

This information element indicates burst type and midamble allocation for 7.68Mcps TDD.

Three different midamble allocation schemes exist:

- Default midamble: the midamble is allocated by layer 1 depending on the associated channelisation code (DL and UL);
- Common midamble: the midamble is allocated by layer 1 depending on the number of channelisation codes (possible in DL only);
- UE specific midamble: a UE specific midamble is explicitly assigned (DL and UL).

| IE/Group Name | Presence | Range | IE Type and Reference | Semantics Description |
|------------------------|----------|-------|--------------------------|-----------------------|
| CHOICE Burst Type | | | | |
| >Type 1 | | | | |
| >> Midamble | M | | ENUMERATED(4, 8, | As defined in [12] |
| Configuration Burst | | | 16) | |
| Type 1 And 3 | | | | |
| >>Midamble | M | | ENUMERATED(Defa | |
| Allocation Mode | | | ult midamble, | |
| | | | Common midamble, | |
| | | | UE specific midamble) | |
| >>Midamble Shift | C-UE | | INTEGER(015) | |
| Long | | | | |
| >Type 2 | | | | |
| >> Midamble | M | | ENUMERATED (4, 8) | As defined in [12] |
| Configuration Burst | | | | |
| Type 2 | | | | |
| >>Midamble | М | | ENUMERATED(Defa | |
| Allocation Mode | | | ult midamble, | |
| | | | Common midamble, | |
| | | | UE specific | |
| N4: 1 11 01:6 | 0.115 | | midamble) | |
| >>Midamble Shift Short | C-UE | | INTEGER (07) | |
| >Type 3 | | | | UL only |
| >> Midamble | M | | ENUMERATED (4, 8, | As defined in [12] |
| Configuration Burst | | | 16) | |
| Type 1 And 3 | | | | |
| >>Midamble | M | • | ENUMERATED(Defa | |
| Allocation Mode | | | ult midamble, UE | |
| | | | specific midamble) | |
| >>Midamble Shift | C-UE | | INTEGER(015) | |
| Long | | | | |

| Condition | Explanation | | |
|-----------|--|--|--|
| UE | The IE shall be present if the Midamble Allocation | | |
| | Mode IE is set to "UE-specific midamble". | | |

9.2.3.24 Secondary CCPCH TDD Code Information 7.68Mcps

The Secondary CCPCH TDD Code Information 7.68Mcps IE provides TDD Channelisation Code information for all SCCPCHs of one Time Slot for 7.68Mcps TDD.

| IE/Group Name | Presence | Range | IE Type and Reference | Semantics Description | Criticality | Assigned Criticality |
|--|----------|--|-----------------------------|--------------------------|-------------|-------------------------|
| Secondary CCPCH TDD Code Information 7.68Mcps | | 1 <maxno OfSCCPC Hs768></maxno | | | _ | |
| >TDD Channelisation Code 7.68Mcps | М | | 9.2.3.25 | | _ | |

| Range bound | Explanation |
|-------------------|---|
| maxnoofSCCPCHs768 | Maximum number of SCCPCHs for one CCTrCH. |

9.2.3.25 TDD Channelisation Code 7.68Mcps

The Channelisation Code Number indicates which Channelisation Code is used for a given Physical Channel. In 7.68Mcps TDD the Channelisation Code is an Orthogonal Variable Spreading Factor code that can have a spreading factor of 1, 2, 4, 8, 16 or 32.

| IE/Group Name | Presence | Range | IE Type and | Semantics Description |
|--------------------|----------|-------|------------------------|-----------------------|
| | | | Reference | |
| TDD Channelisation | | | ENUMERATED((1/1) | |
| Code | | | , (2/1), (2/2), (4/1), | |
| | | | (4/4), (8/1), (8/8), | |
| | | | (16/1), (16/16), | |
| | | | (32/1), (32,32),) | |

9.2.3.26 UL Timeslot Information 7.68Mcps

The *UL Timeslot Information* IE provides information on the time slot allocation for a UL DPCH for 7.68Mcps TDD.

| IE/Group Name | Presence | Range | IE Type and Reference | Semantics Description | Criticality | Assigned Criticality |
|--|----------|---------------------------------|---|--------------------------|-------------|-------------------------|
| UL Timeslot Information | | 1 <maxno OfTS></maxno | | | _ | |
| >Time Slot | M | | 9.2.1.56 | | _ | |
| >Midamble Shift And Burst Type 7.68Mcps | М | | 9.2.3.23 | | _ | |
| >TFCI Presence | M | | 9.2.1.55 | | _ | |
| >UL Code Information 7.68Mcps | М | | TDD UL Code Information 7.68Mcps 9.2.3.27 | | _ | |

| Range bound | Explanation | | |
|-------------|---------------------------------------|--|--|
| maxnoofTSs | Maximum number of Timeslots for a UE. | | |

9.2.3.27 TDD UL Code Information 7.68Mcps

The *TDD UL Code Information 7.68Mcps* IE provides TDD UL Code information for all DPCHs of one UL Time Slot for 7.68Mcps TDD.

| IE/Group Name | Presence | Range | IE Type and Reference | Semantics Description | Criticality | Assigned Criticality |
|--------------------------------------|----------|--|-----------------------------|--------------------------|-------------|-------------------------|
| TDD UL Code Information | | 1 <maxno OfDPCHs 768></maxno | | | - | |
| >DPCH ID | M | | 9.2.3.3 | | _ | |
| >TDD Channelisation Code 7.68Mcps | М | | 9.2.3.25 | | _ | |

| Range bound | Explanation | | |
|-----------------|---|--|--|
| maxnoofDPCHs768 | Maximum number of DPCHs for one CCTrCH. | | |

9.2.3.28 DL Timeslot Information 7.68Mcps

The *DL Timeslot Information 7.68Mcps* IE provides information on the time slot allocation for a DL DPCH for 7.68Mcps TDD.

| IE/Group Name | Presence | Range | IE Type and Reference | Semantics Description | Criticality | Assigned Criticality |
|--|----------|---------------------------------|---|--------------------------|-------------|-------------------------|
| DL Timeslot Information | | 1 <maxno OfTS></maxno | | | _ | |
| >Time Slot | M | | 9.2.1.56 | | _ | |
| >Midamble Shift And Burst Type 7.68Mcps | M | | 9.2.3.23 | | _ | |
| >TFCI Presence | M | | 9.2.1.55 | | _ | |
| >DL Code Information 7.68Mcps | М | | TDD DL Code Information 7.68Mcps 9.2.3.29 | | _ | |

| Range bound | Explanation | | |
|-------------|---------------------------------------|--|--|
| maxnoofTSs | Maximum number of Timeslots for a UE. | | |

9.2.3.29 TDD DL Code Information 7.68Mcps

The *TDD DL Code Information* IE provides TDD DL Code information for all DPCHs of one DL Time Slot for 7.68Mpcs TDD.

| IE/Group Name | Presence | Range | IE Type and Reference | Semantics Description | Criticality | Assigned Criticality |
|-----------------------------------|----------|--|-----------------------------|--------------------------|-------------|-------------------------|
| TDD DL Code Information | | 1 <maxno OfDPCHs 768></maxno | | | I | |
| >DPCH ID | M | | 9.2.3.3 | | ı | |
| >TDD Channelisation Code 7.68Mcps | М | | 9.2.3.25 | | - | |

| Range bound | Explanation | | |
|-----------------|---|--|--|
| maxnoofDPCHs768 | Maximum number of DPCHs for one CCTrCH. | | |

9.2.3.30 Rx Timing Deviation 7.68Mcps

Measured Rx Timing Deviation as a basis for timing advance, either measured directly from a RACH burst, or calculated from the Rx Timing Deviation measurement on the USCH by adding the current Timing Advance value..

| IE/Group Name | Presence | Range | IE Type and Reference | Semantics Description |
|---------------------|----------|-------|-----------------------|-----------------------|
| Rx Timing Deviation | | | INTEGER | As specified in [5] |
| | | | (01023) | |

9.2.3.31 Cell Capability Container 7.68 Mcps TDD

The Cell Capability Container 7.68 McpsTDD indicates which functionalities a cell supports.

| IE/Group Name | Presence | Range | IE Type and Reference | Semantics Description |
|-------------------------------|----------|-------|-----------------------|---|
| Cell Capability Container TDD | | | BIT STRING (32) | Each bit indicates whether a cell supports a particular functionality or not. The value 1 of a bit indicates that the corresponding functionality is supported in a cell and value 0 indicates that the corresponding functionality is not supported in a cell. Each bit is defined as follows. The first bit: Delayed Activation Support Indicator. The second bit: HS-DSCH Support Indicator. The third bit: DSCH Support Indicator. The fourth bit: Flexible MAC-d PDU Size Support Indicator. Note that undefined bits are considered as a spare bit and spare bits shall be set to 0 by the transmitter and shall be ignored by the receiver. |

9.2.3.32 Neighbouring TDD Cell Measurement Information 7.68Mcps

This IE provides information on the 7.68Mcps TDD neighbouring cells used for the purpose of Measurements. Since the measurement can be performed on every time slot and midamble shift, the *Time slot* IE and *Midamble shift and burst type* IE shall be included if available.

| IE/Group Name | Presence | Range | IE Type and Reference | Semantics Description |
|---|----------|-------|-----------------------|------------------------|
| UTRAN Cell Identifier | M | | 9.2.1.71 | |
| UARFCN | M | | 9.2.1.66 | Corresponds to Nt [15] |
| Cell Parameter ID | M | | 9.2.1.8 | |
| Time slot | 0 | | 9.2.1.56 | |
| Midamble Shift And Burst Type 7.68Mcps | 0 | | 9.2.3.23 | |

9.2.3.33 UE Measurement Timeslot Information 7.68Mcps

The UE Measurement Time Slot Information IE provides information for DL timeslots for the UE to measure, see [16].

| IE/Group Name | Presence | Range | IE Type and Reference | Semantics Description |
|----------------------|----------|---------------------------|-----------------------|-----------------------|
| UE Measurement | | 1 <maxnoofts></maxnoofts> | | |
| Timeslot Information | | | | |
| >Time Slot | M | | 9.2.1.56 | |
| >Burst Type | M | | ENUMERATED | |
| · | | | (Type1, Type 2, | |
| | | | Type 3,) | |

| Range bound | Explanation | | |
|-------------|--|--|--|
| maxnoofTSs | Maximum number of Timeslots for a UE for 7.68Mcps TDD. | | |

9.2.3.34 DPCH ID 7.68Mcps

The DPCH ID 7.68Mcps identifies unambiguously a DPCH inside a downlink Radio Link for 7.68Mcps TDD.

| IE/Group Name | Presence | Range | IE Type and Reference | Semantics Description |
|---------------|----------|-------|-----------------------|-----------------------|
| DPCH ID | | | INTEGER | |
| | | | (0479) | |

9.2.3.35 Rx Timing Deviation 3.84Mcps Extended

Measured Rx Timing Deviation as a basis for timing advance, either measured directly from a RACH burst, or calculated from the Rx Timing Deviation measurement on the USCH by adding the current Timing Advance value. This is used when the extended timing advance is in use at 3.84 Mcps.

| IE/Group Name | Presence | Range | IE Type and Reference | Semantics Description |
|---------------------|----------|-------|--------------------------|-----------------------|
| Rx Timing Deviation | | | INTEGER (0511) | As specified in [5] |

9.2.3.36 E-PUCH Information

The *E-PUCH Information* IE provides parameters to configure the E-PUCH physical channel for 3.84Mcps TDD and 7.68 Mcps TDD.

| IE/Group Name | Presence | Range | IE Type and Reference | Semantics Description |
|---------------------|----------|-------|------------------------------|--|
| Minimum code rate | M | | INTEGER (063) | Unit: - Range: 0.0551 Step: 0.015 |
| Maximum code rate | М | | INTEGER (063) | Unit: - Range: 0.0551 Step: 0.015 |
| HARQ Info for E-DCH | M | | ENUMERATED (rv0, rvtable) | "rv0" indicates that the UE will only use E_DCH RV index 0. "rvtable" indicates that the UE will use an RSN based RV index as specified in [8] |
| N _{E-UCCH} | M | | INTEGER (112) | Number of slots that are required to carry TPC and TFCI (consecutively allocated slots beginning with the first). |

9.2.3.36a E-PUCH Information LCR

The *E-PUCH Information LCR* IE provides parameters to configure the E-PUCH physical channel for 1.28Mcps TDD.

| IE/Group Name | Presence | Range | IE Type and Reference | Semantics Description | Criticality | Assigned Criticality |
|-----------------------------|----------|-------|----------------------------------|--|-------------|----------------------|
| Minimum code rate | М | | INTEGER (063) | Unit: - Range: 0.055 1 Step: 0.015 | - | , |
| Maximum code rate | М | | INTEGER (063) | Unit: - Range: 0.0551 Step: 0.015 | - | |
| HARQ Info for E-DCH | M | | ENUMERAT ED (rv0, rvtable) | "rv0" indicates that the UE will only use E_DCH RV index 0. "rvtable" indicates that the UE will use an RSN based RV index as specified in [8] | - | |
| PRXdes_base | M | | INTEGER (-11250) | dBm. Reference Desired RX power level for E-PUCH | - | |
| E-PUCH TPC Step Size | М | | 9.2.3.10a | | - | |
| N _{E-UCCH} | М | | INTEGER (18) | Number of E-UCCH and TPC instances within an E-DCH TTI. Details are described in [12]. | - | |
| E-PUCH Power Control GAP | 0 | | INTEGER (1255) | Unit: Number of subframes. Reference to E-PUCH Power Control for 1.28Mcps TDD in [22]. If it is not present, UE shall deem it to be infinite in which case closed loop power control shall always be used. | YES | ignore |

9.2.3.37 E-TFCS Information TDD

Whereas the related E-DCH Transport Block sizes are standardised in [32] this IE gives details on the Reference Betas.

| IE/Group Name | Presence | Range | IE Type and Reference | Semantics Description |
|----------------------------------|----------|--|--------------------------|--|
| Reference Beta Information QPSK | | 1 <maxnoofrefbe tas=""></maxnoofrefbe> | | |
| >Reference Code Rate | M | | INTEGER (010) | Unit: - Range: 01 Step: 0.1 |
| >Reference Beta | М | | INTEGER(-1516) | Unit: - Range: -15+16 Step: 1 dB |
| Reference Beta Information 16QAM | | 1 <maxnoofrefbe tas=""></maxnoofrefbe> | | |
| >Reference Code Rate | М | | INTEGER (010) | Unit: - Range: 01 Step: 0.1 |
| >Reference Beta | М | | INTEGER(-1516) | Unit: - Range: -15+16 Step: 1 dB |

| Range Bound | Explanation | |
|-----------------|---|--|
| maxnoofRefbetas | Maximum number of signalled reference betas | |

9.2.3.38 E-DCH MAC-d Flows Information TDD

The *E-DCH MAC-d Flows Information TDD* IE is used for the establishment of E-DCH MAC-d flows for TDD.

| IE/Group Name | Presence | Range | IE Type and Reference | Semantics Description | Criticality | Assigned Criticality |
|--|----------|--|-----------------------|--|-------------|----------------------|
| E-DCH MAC-d Flow Specific Information | | 1 <maxno ofEDCHM ACdFlows ></maxno | | | - | , |
| >E-DCH MAC-d Flow ID | М | | 9.2.1.91 | | _ | |
| >Allocation/Retention Priority | М | | 9.2.1.1 | | - | |
| >TNL QoS | 0 | | 9.2.1.56A | | _ | |
| >Binding ID | 0 | | 9.2.1.3 | Shall be ignored if bearer establishmen t with ALCAP. | - | |
| >Transport Layer Address | 0 | | 9.2.1.62 | Shall be ignored if bearer establishmen t with ALCAP. | - | |
| >Payload CRC Presence Indicator | М | | 9.2.1.42 | | - | |
| >Maximum Number Of Retransmissions For E-DCH | М | | 9.2.1.100 | | - | |
| >E-DCH HARQ Power Offset TDD | М | | 9.2.3.49 | | _ | |
| >E-DCH MAC-d Flow Multiplexing List | 0 | | 9.2.1.89 | | - | |
| >E-DCH Grant Type | М | | 9.2.3.43 | | _ | |
| >E-DCH Logical Channel Information | М | | 9.2.1.92 | | - | |
| >E-DCH MAC-d Flow Retransmission Timer | 0 | | 9.2.3.49a | Mandatory for LCR TDD. Not applicable for 3.84Mcps TDD and 7.68Mcps TDD. | YES | YES |
| >Traffic Class | М | | 9.2.1.58A | | YES | ignore |

| Range Bound | Explanation |
|----------------------|-------------------------------------|
| maxnoofEDCHMACdFlows | Maximum number of E-DCH MAC-d flows |

9.2.3.39 E-DCH Non-scheduled Grant Information TDD

The *E-DCH Non-scheduled Grant Information TDD* IE is used to specify the details of an non-scheduled grant for 3.84Mcps and 7.68Mcps TDD.

| IE/Group Name | Presence | Range | IE Type and Reference | Semantics Description |
|---------------------------------------|----------|-------|--------------------------|-----------------------|
| Timeslot Resource Related Information | М | | 9.2.3.44 | |
| Power Resource Related Information | М | | 9.2.3.45 | |
| Repetition Period | М | | 9.2.3.6 | |
| Repetition Length | M | | 9.2.3.7 | |
| TDD E-PUCH Offset | М | | 9.2.3.46 | |
| TDD Channelisation Code | М | | 9.2.3.8 | |

9.2.3.39a E-DCH Non-scheduled Grant Information LCR TDD

The *E-DCH Non-scheduled Grant Information LCR TDD* IE is used to specify the details of an non-scheduled grant for 1.28Mcps TDD.

| IE/Group Name | Presence | Range | IE Type and Reference | Semantics Description |
|---|----------|-------|-----------------------|---|
| Timeslot Resource Related Information LCR | M | | 9.2.3.44a | |
| Power Resource Related Information | M | | 9.2.3.45 | |
| Repetition Period | M | | 9.2.3.6 | |
| Repetition Length | M | | 9.2.3.7 | |
| Subframe Number | М | | ENUMERATED (0,1) | Used to indicate from which subframe of the Radio Frame indicated by TDD E-PUCH Offset IE the physical resources are assigned to the E-DCH Non-scheduled Grant. |
| TDD E-PUCH Offset | M | | 9.2.3.46 | |
| TDD Channelisation Code | M | • | 9.2.3.8 | |

9.2.3.40 E-DCH TDD Information

The *E-DCH TDD Information* specifies the details of the maximum bit rate and processing overload level.

| IE/Group Name | Presence | Range | IE Type and Reference | Semantics Description |
|---|----------|-------|--------------------------|-----------------------|
| E-DCH TDD Maximum Bitrate | 0 | | 9.2.3.47 | |
| E-DCH Processing Overload Level | 0 | | 9.2.1.95 | |
| E-DCH Power Offset for Scheduling Info | 0 | | 9.2.1.96 | |

9.2.3.40a E-DCH TDD Information LCR

The *E-DCH TDD Information LCR* IE specifies the details of UE physical layer category, NodeB processing overload level and power offset, Maximum Number of Retransmission and E-DCH Retransmission timer for scheduling info. The *E-AGCH Inactivity Monitor Threshold* IE is used for E-AGCH channel monitoring control for scheduled transmission.

| IE/Group Name | Presenc e | Range | IE Type and Reference | Semantics Description | Criticality | Assigned Criticality |
|--|--------------|-------|--|--|-------------|----------------------|
| E-DCH Physical Layer Category LCR | 0 | | 9.2.3.54 | If the Extended E-DCH Physical Layer Category LCR IE is included in the E-DCH TDD Information LCR IE, the E-DCH Physical Layer Category LCR IE shall be ignored. | - | Ssamy |
| E-DCH Processing Overload Level | 0 | | 9.2.1.95 | J | - | |
| E-DCH Power Offset for Scheduling Info | 0 | | 9.2.1.96 | | - | |
| Extended E-DCH Physical Layer Category LCR | 0 | | 9.2.3.54A | The Extended E-DCH Physical Layer Category LCR IE shall be used if the E-DCH Physical Layer Category has a value larger than 5. | YES | reject |
| Maximum Number of Retransmission for Scheduling Info LCR | 0 | | 9.2.1.100 | | YES | ignore |
| E-DCH Retransmission timer for Scheduling Info LCR | 0 | | 9.2.3.49a | | YES | ignore |
| E-AGCH Inactivity Monitor Threshold | 0 | | Enumerated (0, 1, 2, 4, 8, 16, 32, 64, 128, 256, 512, spare5,, infinity) | Units of subframes. | YES | ignore |

9.2.3.41 E-DCH TDD Information Response

The *E-DCH TDD Information Response* IE provides information for E-DCH MAC-d flows that have been established or modified. It also provides additional E-DCH information determined within the Node B.

| IE/Group Name | Presence | Range | IE Type and Reference | Semantics Description |
|-----------------------|----------|---|-----------------------|-----------------------|
| E-DCH MAC-d Flow | | 0 <maxnoofedc< td=""><td></td><td></td></maxnoofedc<> | | |
| Specific Information | | HMACdFlows> | | |
| Response | | | | |
| >E-DCH MAC-d Flow ID | M | | 9.2.1.91 | |
| >Binding ID | 0 | | 9.2.1.3 | |
| >Transport Layer | 0 | | 9.2.1.62 | |
| Address | | | | |
| E-AGCH Specific | | 0 <maxnoofeag< td=""><td></td><td></td></maxnoofeag<> | | |
| Information Response | | CHcodes> | | |
| >Time Slot | M | | 9.2.1.56 | |
| >Midamble Shift And | M | | 9.2.3.4 | |
| Burst Type | | | | |
| >TDD Channelisation | M | | 9.2.3.8 | |
| Code | | | | |
| E-HICH Information | | 01 | | |
| Response | | | | |
| >Time Slot | M | | 9.2.1.56 | |
| >Midamble Shift And | M | | 9.2.3.4 | |
| Burst Type | | | | |
| >TDD Channelisation | M | | 9.2.3.8 | |
| Code | | | | |
| >E-HICH Time Offset | M | | 9.2.3.48 | |
| E-DCH Non-scheduled | 0 | | 9.2.3.39 | |
| Grant Information TDD | | | | |
| E-RNTI | 0 | | 9.2.1.94 | |

| Range bound | Explanation |
|----------------------|--|
| maxnoofEDCHMACdFlows | Maximum number of MAC-d flows |
| maxnoofEAGCHcodes | Maximum number of E-AGCHs assigned to one UE |

9.2.3.41a E-DCH TDD Information Response 1.28Mcps

Only for 1.28Mcps TDD. The *E-DCH TDD Information Response 1.28Mcps* IE provides information for E-DCH MAC-d flows that have been established or modified. It also provides additional E-DCH information determined within the Node B.

| IE/Group Name | Presence | Range | IE Type and Reference | Semantics Description |
|------------------------------|----------|---|-----------------------|--|
| E-DCH MAC-d Flow | | 0 <maxnoofedc< td=""><td></td><td></td></maxnoofedc<> | | |
| Specific Information | | HMACdFlows> | | |
| Response | | | | |
| >E-DCH MAC-d Flow ID | M | | 9.2.1.91 | |
| >Binding ID | 0 | | 9.2.1.3 | |
| >Transport Layer | 0 | | 9.2.1.62 | |
| Address | | | | |
| E-AGCH Specific | | 0 <maxnoofeag< td=""><td></td><td></td></maxnoofeag<> | | |
| Information Response | | CHcodes> | | |
| >Time Slot LCR | M | | 9.2.3.12a | |
| >Midamble Shift LCR | М | | 9.2.3.4C | |
| >TDD Channelisation | М | | 9.2.3.8 | |
| Code | | | | |
| E-HICH Scheduled | | 01 | | |
| specific Information | | | | |
| Response | | | | |
| >Scheduled | | 0< maxNoOfEHICHc | | |
| | N 4 | odes> | INTEGED (0.0) | E I IIOI Lia dia atiana addiata ia |
| >>EI | M | | INTEGER (03) | E-HICH indication which is used to indicate UE on which E-HICH the feedback info is carried. |
| >>Time Slot LCR | M | | 9.2.3.12a | |
| >>Midamble Shift LCR | М | | 9.2.3.4C | |
| >>TDD Channelisation Code | М | | 9.2.3.8 | |
| >Non-Scheduled | | 01 | | |
| >>Time Slot LCR | М | | 9.2.3.12a | |
| >>Midamble Shift LCR | М | | 9.2.3.4C | |
| >>TDD Channelisation | M | | 9.2.3.8 | |
| Code | | | | |
| >>Signature Sequence | М | | INTEGER | |
| Group Index | | | (019) | |
| >E-HICH time offset LCR | M | | 9.2.3.48a | |
| E-DCH Non-scheduled | 0 | | 9.2.3.39a | |
| Grant Information LCR | | | | |
| TDD | | | | |
| E-RNTI | 0 | | 9.2.1.94 | |

| Range bound | Explanation |
|----------------------|--|
| maxnoofEDCHMACdFlows | Maximum number of MAC-d flows |
| maxnoofEAGCHcodes | Maximum number of E-AGCHs assigned to one UE |
| maxnoofEHICHcodes | Maximum number of E-HICHs assigned to one UE |

9.2.3.42 E-DCH TDD Information to Modify

The *E-DCH MAC-d Flows Information TDD* IE is used for the establishment of E-DCH MAC-d flows for TDD.

| IE/Group Name | Presence | Range | IE Type and Reference | Semantics Description | Criticality | Assigned Criticality |
|--|----------|---|--|--|-------------|----------------------|
| E-DCH MAC-d Flow Specific Information | | 1 <maxno ofEDCHM ACdFlows</maxno | | | _ | , |
| >E-DCH MAC-d Flow ID | М | | 9.2.1.91 | | _ | |
| >Allocation/Retention Priority | 0 | | 9.2.1.1 | | _ | |
| >Transport Bearer Request Indicator | M | | 9.2.1.61 | | _ | |
| >Binding ID | 0 | | 9.2.1.3 | Shall be ignored if bearer establishment with ALCAP. | _ | |
| >Transport Layer Address | 0 | | 9.2.1.62 | Shall be ignored if bearer establishment with ALCAP. | _ | |
| >TNL QoS | 0 | | 9.2.1.56A | | _ | |
| >Maximum Number Of Retransmissions For E-DCH | 0 | | 9.2.1.100 | | _ | |
| >E-DCH HARQ Power Offset TDD | 0 | | 9.2.3.49 | | _ | |
| >E-DCH MAC-d Flow Multiplexing List | 0 | | 9.2.1.89 | | _ | |
| >E-DCH Grant Type | 0 | | 9.2.3.43 | | _ | |
| >E-DCH Logical Channel To Add | 0 | | E-DCH Logical Channel Information 9.2.1.92 | | _ | |
| >E-DCH Logical Channel To Modify | 0 | | 9.2.1.93 | | _ | |
| >E-DCH Logical Channel To Delete | | 0< maxnooflo gicalchann els> | | | _ | |
| >>Logical Channel ID | М | | 9.2.1.97 | | | |
| >E-DCH MAC-d Flow Retransmission Timer | 0 | | 9.2.3.49a | Applicable for 1.28Mcps TDD only | YES | ignore |
| >Traffic Class | 0 | | 9.2.1.58A | | YES | ignore |
| MAC-e Reset Indicator | 0 | | 9.2.1.99 | | _ | |
| E-DCH MAC-d PDU Size Format | 0 | | 9.2.1.91A | | YES | reject |

| Range Bound | Explanation |
|------------------------|-------------------------------------|
| maxnoofEDCHMACdFlows | Maximum number of E-DCH MAC-d flows |
| maxnooflogicalchannels | Maximum number of logical channels |

9.2.3.43 E-DCH Grant Type

The $E\text{-}DCH\ Grant\ Type$ identifies whether a MAC-d flow is scheduled or non-scheduled.

| IE/Group Name | Presence | Range | IE Type and Reference | Semantics Description |
|------------------|----------|-------|--------------------------|-----------------------|
| E-DCH Grant Type | | | ENUMERATED | |
| | | | (Scheduled, | |
| | | | Non-scheduled) | |

9.2.3.44 Timeslot Resource Related Information

The *Timeslot Resource Related Information* is a bitmap indicating which of the timeslots configured for E-DCH are allocated for non-scheduled transmissions.

| IE/Group Name | Presence | Range | IE Type and Reference | Semantics Description |
|---------------------------------------|----------|-------|--------------------------|-----------------------|
| Timeslot Resource Related Information | | | BIT STRING (13) | |

9.2.3.44a Timeslot Resource Related Information LCR

The *Timeslot Resource Related Information LCR* IE is a bitmap indicating which of the timeslots configured for E-DCH are allocated for non-scheduled transmissions.

| IE/Group Name | Presence | Range | IE Type and Reference | Semantics Description |
|---|----------|-------|--------------------------|-----------------------|
| Timeslot Resource Related Information LCR | | | BIT STRING (5) | |

9.2.3.45 Power Resource Related Information

The *Power Resource Related Information* specifies the maximum allowed E-PUCH power resource (dB relative to P_{e-base}) that the UE may use for non-scheduled transmissions.

| IE/Group Name | Presence | Range | IE Type and Reference | Semantics Description |
|------------------------|----------|-------|-----------------------|-----------------------|
| Power Resource Related | | | INTEGER | |
| Information | | | (132) | |

9.2.3.46 E-PUCH Offset

The E-PUCH Offset represents the CFN offset at which an non-scheduled E-DCH grant begins.

| IE/Group Name | Presence | Range | IE Type and Reference | Semantics Description |
|---------------|----------|-------|--------------------------|-----------------------|
| E-PUCH Offset | | | INTEGER (0255) | |

9.2.3.47 E-DCH TDD Maximum Bitrate

The E-DCH TDD Maximum Bitrate parameter indicates the Maximum Bitrate for an E-DCH in TDD mode.

| IE/Group Name | Presence | Range | IE Type and Reference | Semantics Description |
|-------------------|----------|-------|--------------------------|----------------------------|
| E-DCH TDD Maximum | | | INTEGER | Bitrate on transport block |
| Bitrate | | | (09201,) | level. Unit is kbits per |
| | | | | second. |

9.2.3.48 E-HICH Time Offset

The E-HICH Time Offset (aka n_{E-HICH} [19])is determined by the Node B.

| IE/Group Name | Presence | Range | IE Type and Reference | Semantics Description |
|--------------------|----------|-------|--------------------------|-----------------------|
| E-HICH Time Offset | | | INTEGER (444) | |

9.2.3.48a E-HICH Time Offset LCR

The *E-HICH Time Offset LCR* IE(aka n_{E-HICH} [19]) is determined by the Node B.

| IE/Group Name | Presence | Range | IE Type and Reference | Semantics Description |
|------------------------|----------|-------|-----------------------|-----------------------|
| E-HICH Time Offset LCR | | | INTEGER (415) | |

9.2.3.49 E-DCH HARQ Power Offset TDD

The *E-DCH HARQ Power Offset TDD* is the power offset measured in dB.

| IE/Group Name | Presence | Range | IE Type and Reference | Semantics Description |
|--------------------------------|----------|-------|--------------------------|-----------------------|
| E-DCH HARQ Power Offset TDD | | | INTEGER (06) | |

9.2.3.49a E-DCH MAC-d Flow Retransmission Timer

The E-DCH MAC-d Flow Retransmission Timer IE is used in the E-DCH retransmission control as defined in ref. [32].

| IE/Group Name | Presence | Range | IE Type and | Semantics Description |
|----------------------|----------|-------|---------------------|---------------------------------|
| | | | Reference | |
| E-DCH MAC-d Flow | | | ENUMERATED (10, | Unit: ms |
| Retransmission Timer | | | 15, 20, 25, 30, 35, | Node B may use this value to |
| | | | 40, 45, 50, 55, 60, | stop the re-transmission of the |
| | | | 65, 70, 75, 80, 85, | corresponding MAC-e PDU. |
| | | | 90, 95, 100, 110, | |
| | | | 120, 140, 160, 200, | |
| | | | 240, 280, 320, 400, | |
| | | | 480, 560,) | |

9.2.3.50 E-DCH Non-scheduled Grant Information 7.68Mcps TDD

The *E-DCH Non-scheduled Grant Information 7.68Mcps TDD* IE is used to specify the details of an non-scheduled grant for TDD.

| IE/Group Name | Presence | Range | IE Type and Reference | Semantics Description |
|---------------------------------------|----------|-------|--------------------------|-----------------------|
| Timeslot Resource Related Information | M | | 9.2.3.44 | |
| Power Resource Related Information | M | | 9.2.3.45 | |
| Repetition Period | M | | 9.2.3.6 | |
| Repetition Length | M | | 9.2.3.7 | |
| TDD E-PUCH Offset | M | | 9.2.3.46 | |
| TDD Channelisation Code 7.68Mcps | M | | 9.2.3.25 | |

9.2.3.51 E-DCH TDD Information 7.68Mcps

The *E-DCH TDD Information 7.68Mcps* specifies the details of the maximum bit rate and processing overload level for 7.68Mcps TDD.

| IE/Group Name | Presence | Range | IE Type and Reference | Semantics Description |
|---|----------|-------|--------------------------|-----------------------|
| E-DCH TDD Maximum Bitrate 7.68Mcps | 0 | | 9.2.3.53 | |
| E-DCH Processing Overload Level | 0 | | 9.2.1.95 | |
| E-DCH Power Offset for Scheduling Info | 0 | | 9.2.1.96 | |

9.2.3.52 E-DCH TDD Information Response 7.68Mcps

The *E-DCH TDD Information Response* 7.68Mcps IE provides information for E-DCH MAC-d flows that have been established or modified for 7.68Mcps TDD. It also provides additional E-DCH information determined within the Node B.

| IE/Group Name | Presence | Range | IE Type and Reference | Semantics Description |
|--|----------|---|-----------------------|-----------------------|
| E-DCH MAC-d Flow Specific Information Response | | 0 <maxnoofedc HMACdFlows></maxnoofedc | | |
| >E-DCH MAC-d Flow ID | М | | 9.2.1.91 | |
| >Binding ID | 0 | | 9.2.1.3 | |
| >Transport Layer Address | 0 | | 9.2.1.62 | |
| E-AGCH Specific Information Response 7.68Mcps | | 0 <maxnoofeag CHcodes></maxnoofeag | | |
| >Time Slot | М | | 9.2.1.56 | |
| >Midamble Shift And Burst Type 7.68Mcps | М | | 9.2.3.23 | |
| >TDD Channelisation Code 7.68Mcps | М | | 9.2.3.25 | |
| E-HICH Information Response 7.68Mcps | | 01 | | |
| >Time Slot | M | | 9.2.1.56 | |
| >Midamble Shift And Burst Type 7.68Mcps | М | | 9.2.3.23 | |
| >TDD Channelisation Code 7.68Mcps | М | | 9.2.3.25 | |
| >E-HICH Time Offset | М | | 9.2.3.48 | |
| E-DCH Non-scheduled Grant Information 7.68Mcps TDD | 0 | | 9.2.3.50 | |
| E-RNTI | 0 | | 9.2.1.94 | |

| Range Bound | Explanation | | |
|----------------------|--|--|--|
| maxnoofEDCHMACdFlows | Maximum number of E-DCH MAC-d flows | | |
| maxnoofEAGCHcodes | Maximum number of E-AGCHs assigned to one UE | | |

9.2.3.53 E-DCH TDD Maximum Bitrate 7.68Mcps

The *E-DCH TDD Maximum Bitrate 7.68Mcps* parameter indicates the Maximum Bitrate for an E-DCH in 7.68Mcps TDD mode.

| IE/Group Name | Presence | Range | IE Type and Reference | Semantics Description |
|---------------------------------------|----------|-------|--------------------------|---|
| E-DCH TDD Maximum Bitrate 7.68Mcps | | | INTEGER (017713,) | Bitrate on transport block level. Unit is kbits per second. |

9.2.3.54 E-DCH Physical Layer Category LCR

Only for 1.28Mcps TDD. The *E-DCH Physical Layer Category LCR* IE parameter indicates the E-DCH physical layer capability of UE in LCR TDD mode.

| IE/Group Name | Presence | Range | IE Type and Reference | Semantics Description |
|--------------------------------------|----------|-------|--------------------------|-----------------------|
| E-DCH Physical Layer Category LCR | | | INTEGER (15) | As defined in [42] |

9.2.3.54A Extended E-DCH Physical layer Category LCR

Only for 1.28Mcps TDD. The *Extended E-DCH Physical Layer Category LCR* IE parameter indicates the E-DCH physical layer capability of UE in LCR TDD mode.

| IE/Group Name | Presence | Range | IE Type and Reference | Semantics Description |
|---|----------|-------|--------------------------|-----------------------|
| Extended E-DCH Physical Layer Category LCR | | | INTEGER(6,) | As defined in [42] |

9.2.3.55 UpPCH Information LCR

Only for 1.28Mcps TDD.

| IE/Group Name | Presence | Range | IE Type and Reference | Semantics Description | Criticality | Assigned Criticality |
|------------------------|----------|---|--------------------------|--------------------------|-------------|----------------------|
| UpPCH Information LCR | | 1 <maxfr equencyin Cell></maxfr | | | EACH | ignore |
| >UARFCN | 0 | | 9.2.1.66 | | _ | |
| >UpPCH Position LCR | 0 | | 9.2.3.56 | | _ | |

| Range Bound | Explanation | | |
|--------------------|---|--|--|
| maxFrequencyinCell | Maximum number of Frequency that can be defined in a Cell | | |

9.2.3.56 UpPCH Position LCR

Only for 1.28Mcps TDD.

| IE/Group Name | Presence | Range | IE Type and Reference | Semantics Description |
|--------------------|----------|-------|--------------------------|-----------------------|
| UpPCH Position LCR | | | INTEGER (1127) | |

9.2.3.57 Common E-DCH MAC-d Flow ID

The Common E-DCH MAC-d Flow ID IE is the unique identifier for one MAC-d flow on E-DCH.

| IE/Group Name | Presence | Range | IE Type and Reference | Semantics Description |
|--------------------|----------|-------|-----------------------|-----------------------|
| Common E-DCH MAC-d | | | INTEGER | |
| Flow ID | | | (0255) | |

9.2.3.58 Common E-DCH MAC-d Flow Specific Information LCR

The *Common E-DCH MAC-d Flow Specific Information LCR* IE provides information associated to Common E-DCH MAC-d Flow used for Common E-DCH.

| IE/Group Name | Presence | Range | IE Type and Reference | Semantics Description |
|---|----------|---|---------------------------------------|-----------------------|
| Common E-DCH MAC-d Flow Specific | | 1 <maxnoofedc HMACdFlowsLCR</maxnoofedc | | |
| Information LCR | | > | | |
| >Common E-DCH MAC- d Flow ID | M | | 9.2.3.57 | |
| >Maximum Number Of Retransmissions For E- DCH | M | | 9.2.1.100 | |
| >E-DCH HARQ Power Offset TDD | M | | 9.2.3.49 | |
| >E-DCH MAC-d Flow Multiplexing List | 0 | | 9.2.1.89 | |
| >Common E-DCH Logical Channel information | M | 1 <maxnooflogica IchannelsLCR></maxnooflogica | | |
| >>Logical Channel ID | M | | 9.2.1.97 | |
| >>Maximum MAC-d PDU Size Extended | M | | MAC PDU Size Extended 9.2.1.34D | |

| Range bound | Explanation | | |
|---------------------------|--|--|--|
| maxnoofEDCHMACdFlowsLCR | Maximum number of E-DCH MAC-d Flows for 1.28Mcps TDD | | |
| maxnooflogicalchannelsLCR | Maximum number of logical channels | | |

9.2.3.59 MAC-es Maximum Bit Rate LCR

The MAC-es Maximum Bit Rate LCR IE indicates the maximum number of bits per second to be delivered over the air interface.

| IE/Group Name | Presence | Range | IE Type and Reference | Semantics Description |
|--------------------------------|----------|-------|---------------------------------|-----------------------|
| MAC-es Maximum Bit Rate LCR | | | INTEGER (0 256,000,000,) | Unit: bit/s |

9.2.3.60 Idle Interval Information

The *Idle Interval Information* IE indicates the idle interval used for E-UTRAN measurements by a multi-RAT UE in CELL_DCH state. Ref [64].

| IE/Group Name | Presence | Range | IE Type and Reference | Semantics Description |
|---------------|----------|-------|--------------------------|--|
| К | M | | INTEGER (23) | The actual idle interval period = 2 ^k . |
| Offset | M | | INTEGER (07) | The idle interval position in the period. |

9.2.3.61 Continuous Packet Connectivity DRX Information LCR

The *Continuous Packet Connectivity DRX Information LCR* IE defines the parameters used for Continuous Packet Connectivity DRX operation for 1.28 Mcps TDD (see ref. [21]).

| IE/Group Name | Presence | Range | IE Type and Reference | Semantics Description |
|--|----------|-------|--|--|
| Enabling Delay | M | | ENUMERATED (0, 1, 2, 4, 8, 16, 32, 64, 128) | Units of radio frames |
| HS-SCCH DRX Information | | 1 | | |
| >UE DRX Cycle | М | | ENUMERATED(1,2, 4,8,16,32,64,) | Units of subframes |
| >Inactivity Threshold for UE DRX Cycle | 0 | | ENUMERATED(1,2, 4,8,16,32,64,) | Units of subframes |
| >UE DRX Offset | M | | INTEGER (063) | Units of subframes. Offset of the UE DRX cycles at the given TTI |
| E-AGCH DRX Information | | 01 | | |
| CHOICE E-AGCH DRX | М | | | |
| information type | | | | |
| >Same as HS-SCCH | | | NULL | Indicate the E-AGCH DRX Cycle and Offset are the same as the HS-SCCH DRX Cycle and Offset, and the E-AGCH Inactivity Monitor Threshold is absent |
| >E-AGCH DRX | | | | |
| parameters | | | | |
| >>E-AGCH DRX cycle | M | | Enumerated (1,2,4,8,16,32,64,) | Units of subframes. |
| >>E-AGCH Inactivity Monitor Threshold | 0 | | Enumerated (0, 1, 2, 4, 8, 16, 32, 64, 128, 256, 512, infinity,) | Units of subframes. |
| >>E-AGCH DRX Offset | М | | Integer (0 63) | Units of subframes. Offset of the E-AGCH DRX cycles. |

9.2.3.62 Continuous Packet Connectivity DRX Information To Modify LCR

The Continuous Packet Connectivity DRX Information To Modify LCR IE is used for modification of Continuous Packet Connectivity DRX information in a Node B Communication Context. The Continuous Packet Connectivity DRX Information To Modify LCR IE shall include at least one of the following IE.

| IE/Group Name | Presence | Range | IE Type and Reference | Semantics Description |
|----------------------------------|----------|-------|---|-----------------------|
| Enabling Delay | 0 | | ENUMERATED (0, 1, 2, 4, 8, 16, 32, 64, 128) | Units of radio frames |
| CHOICE DRX Information To Modify | 0 | | | |

| >Modify | | | | |
|---|---|----|--|--|
| >>HS-SCCH DRX | | 01 | | |
| Information >>>UE DRX Cycle | M | | ENUMERATED(1,2, 4,8,16,32,64,) | Units of subframes |
| >>>Inactivity Threshold for UE DRX Cycle | М | | ENUMERATED(1,2, 4,8,16,32,64,) | Units of subframes |
| >>>UE DRX Offset | 0 | | INTEGER (063) | Units of subframes. Offset of the UE DRX cycles at the given TTI |
| >>E-AGCH DRX Information | | 01 | | |
| >>>CHOICE E- AGCH DRX information type | М | | | |
| >>>Same as HS-SCCH | | | NULL | Indicate the E-AGCH DRX Cycle and Offset are the same as the HS-SCCH DRX Cycle and Offset, and the E-AGCH Inactivity Monitor Threshold is absent |
| >>>E-AGCH DRX parameters | | | | |
| >>>>E-AGCH DRX cycle | М | | Enumerated (1,2,4,8,16,32,64,) | Units of subframes. |
| >>>>E-AGCH Inactivity Monitor Threshold | 0 | | Enumerated (0, 1, 2, 4, 8, 16, 32, 64, 128, 256, 512, infinity,) | Units of subframes. |
| >>>>E-AGCH DRX Offset | М | | Integer (0 63) | Units of subframes. Offset of the E-AGCH DRX cycles. |
| >Deactivate | | | NULL | |

9.2.3.63 Continuous Packet Connectivity DRX Information Response LCR

DRNS uses the *Continuous Packet Connectivity DRX Information Response LCR* IE to inform the SRNS the parameters used for Continuous Packet Connectivity DRX operation for 1.28 Mcps TDD (see ref. [21]). Continuous Packet Connectivity DRX related parameters shall be configured by SRNS. For the parameters which can be accepted by DRNS, the DRNS shall not included the related IEs in the *Continuous Packet Connectivity DRX Information Response LCR* IE. For the parameters which can be not accepted by DRNS, the DRNS shall included the related IEs in the *Continuous Packet Connectivity DRX Information Response LCR* IE.

| IE/Group Name | Presence | Range | IE Type and Reference | Semantics Description |
|--|----------|-------|---|--|
| Enabling Delay | 0 | | ENUMERATED (0, 1, 2, 4, 8, 16, 32, 64, 128) | Units of radio frames |
| HS-SCCH DRX Information | | 01 | | |
| >UE DRX Cycle | 0 | | ENUMERATED(1,2, 4,8,16,32,64,) | Units of subframes |
| >Inactivity Threshold for UE DRX Cycle | 0 | | ENUMERATED(1,2, 4,8,16,32,64,) | Units of subframes |
| >UE DRX Offset | 0 | | INTEGER (063) | Units of subframes. Offset of the UE DRX cycles at the given TTI |
| E-AGCH DRX Information | | 01 | | |
| CHOICE E-AGCH DRX information type | M | | | |
| >Same as HS-SCCH | | | NULL | Indicate the E-AGCH DRX |

| | | | Cycle and Offset are the same as the HS-SCCH DRX Cycle and Offset, and the E-AGCH Inactivity Monitor Threshold is absent |
|--|---|---|--|
| >E-AGCH DRX parameters | | | |
| >>E-AGCH DRX cycle | 0 | Enumerated (1,2,4,8,16,32,6 | Units of subframes. |
| >>E-AGCH Inactivity Monitor Threshold | 0 | Enumerated (0, 4, 8, 16, 32, 64, 256, 512, infinity | 128, |
| >>E-AGCH DRX Offset | 0 | Integer (0 63) | Units of subframes. Offset of the E-AGCH DRX cycles. |

9.2.3.64 HS-DSCH Semi-Persistent scheduling Information LCR

The *HS-DSCH Semi-Persistent scheduling Information LCR* IE defines the parameters used for HS-DSCH semi-Persistent scheduling for 1.28 Mcps TDD (see ref. [21]).

| IE/Group Name | Presence | Range | IE Type and Reference | Semantics Description |
|--|----------|--|--|---|
| Transport Block Size List | | 1< maxnoofT BSsMappi ng > | | |
| >Transport Block Size maping Index | M | | INTEGER (0 maxnoofTBSsMappi ng-1) | Corresponds to the <i>Transport-block size information</i> field carried on HS-SCCH (see ref [34]). |
| >Transport Block Size Index | M | | INTEGER (1 maxnoofHS- DSCHTBSsLCR) | Corresponds to the <i>TB index</i> in the related Transport Block Size table (see ref [32]). |
| Repetition Period list | | 1 <maxno ofRepetitio nPeriodLC R></maxno | | |
| >Repetition Period Index | M | | INTEGER (0 maxnoofRepetitionP eriodLCR-1) | Corresponds to the Resource repetition period index field carried on HS-SCCH (see ref [34]). |
| >Repetition Period | M | | ENUMERATED (1, 2, 4, 8, 16, 32, 64,) | Units of subframes |
| >Repetition Length | 0 | | INTEGER (163)) | Absence means Repetition Length equal to 1. |
| HS-DSCH Semi-Persistent Resource Reservation Indicator | 0 | | ENUMERATED(Res erve) | Reserve means the HS-DSCH Semi-Persistent Resource is required to be reserved and be informed via response message. |
| HS-DSCH Semi-Persistent scheduling operation Indicator | | 1 | | |
| >CHOICE configuration | | | | |

| >>Logical Channel level | BIT STRING (16) | Available when MAC-ehs is configured. Indicates the logical channels for which the HS-DSCH Semi-Persistent operation is intended to be used. Bit 0 is for logical channel 0, Bit 1 is for logical channel 1, Value '1' for a bit means that the HS-DSCH Semi-Persistent operation is allowed. Bit 0 is the first/leftmost bit of the bit string. |
|-------------------------|-----------------|--|
| >> Priority Queue level | BIT STRING (8) | Indicates the Priority Queues for which the HS-DSCH Semi-Persistent operation is intended to be used. Bit 0 is for priority queue 0, Bit 1 is for priority queue 1, Value '1' for a bit means that the HS-DSCH Semi-Persistent operation is allowed. Bit 0 is the first/leftmost bit of the bit string. |

| Range Bound | Explanation |
|----------------------------|--|
| maxnoofHS-DSCHTBSsLCR | Maximum number of HS-DSCH Transport Block Sizes |
| maxnoofRepetitionPeriodLCR | Maximum number of Repetition Period for 1.28Mcps TDD |
| maxnoofTBSsMapping | Maximum number of Transport Block Size mapping index on HS-SCCH. |

9.2.3.65 HS-DSCH Semi-Persistent scheduling Information to modify LCR

The *HS-PSCH Semi-Persistent scheduling Information to modify LCR* IE is used for the modification of HS-DSCH Semi-Persistent scheduling information for 1.28 Mcps TDD (see ref. [21]).

| IE/Group Name | Presence | Range | IE Type and Reference | Semantics Description |
|--|----------|--|--|---|
| Transport Block Size List | | 0< maxnoofT BSsMappi ng > | | |
| > Transport Block Size maping Index | M | | INTEGER (0 maxnoofTBSsMappi ng-1) | Corresponds to the <i>Transport-block size information</i> field carried on HS-SCCH (see ref [34]). |
| >Transport Block Size Index | M | | INTEGER (1 maxnoofHS- DSCHTBSsLCR) | Corresponds to the <i>TB index</i> in the related Transport Block Size table (see ref [32]). |
| Repetition Period list | | 0 <maxno ofRepetitio nPeriodLC R></maxno | | |
| >Repetition Period Index | M | | INTEGER (0 maxnoofRepetitionP eriodLCR) | Corresponds to the Resource repetition period index field carried on HS-SCCH (see ref [34]). |
| >Repetition Period | M | | ENUMERATED (1, 2, 4, 8, 16, 32, 64,) | Units of subframes |
| >Repetition Length | 0 | | INTEGER (163)) | Absence means Repetition Length equal to 1. |
| HS-DSCH Semi-Persistent Resource Reservation Indicator | 0 | | ENUMERATED(Res erve) | Reserve means the Semi- Persistent HS-DSCH Resource is required to be |

| | | | reserved and be informed via response message. |
|--|----|-----------------|---|
| HS-DSCH Semi-Persistent scheduling operation Indicator | 01 | | |
| >CHOICE configuration | | | |
| >>Logical Channel level | | BIT STRING (16) | Available when MAC-ehs is configured. Indicates the logical channels for which the HS-DSCH Semi-Persistent operation is intended to be used. Bit 0 is for logical channel 0, Bit1 is for logical channel 1, Value '1' for a bit means that the HS-DSCH Semi-Persistent operation is allowed. Bit 0 is the first/leftmost bit of the bit string. |
| >> Priority Queue level | | BIT STRING (8) | Indicates the Priority Queues for which the HS-DSCH Semi-Persistent operation is intended to be used. Bit 0 is for prority queue 0, Bit1 is for priority queue 1, Value '1' for a bit means that the HS-DSCH Semi-Persistent operation is allowed. Bit 0 is the first/leftmost bit of the bit string. |

| Range Bound | Explanation | | | |
|----------------------------|--|--|--|--|
| maxnoofHS-DSCHTBSsLCR | Maximum number of HS-DSCH Transport Block Sizes | | | |
| maxnoofRepetitionPeriodLCR | Maximum number of Repetition Period for 1.28Mcps TDD | | | |
| maxnoofTBSsMapping | Maximum number of Transport Block Size mapping index on HS-SCCH. | | | |

9.2.3.66 E-DCH Semi-Persistent scheduling Information LCR

The *E-DCH Semi-Persistent scheduling Information LCR* IE defines the parameters used for E-DCH semi-Persistent scheduling for 1.28 Mcps TDD (see ref. [21]).

| IE/Group Name | Presence | Range | IE Type and Reference | Semantics Description |
|--|----------|--|---|--|
| Repetition Period list | | 1 <maxno ofRepetitio nPeriodL CR></maxno | | |
| >Repetition Period Index | M | | INTEGER (0 maxnoofRepetitionP eriodLCR-1) | |
| >Repetition Period | M | | ENUMERATED (1, 2, 4, 8, 16, 32, 64,) | Units of subframes |
| >Repetition Length | 0 | | INTEGER (163)) | Absence means Repetition Length equal to 1. |
| E-DCH Semi-Persistent scheduling Indicator | M | | BIT STRING (16) | Indicates the logical channels for which the E-DCH Semi-Persistent operation is intended to be used. Bit 0 is for logical channel 0, Bit1 is for logical channel 1, Value '1' for a bit means that the HS-DSCH Semi-Persistent |

| | | | operation is allowed. Bit 0 is the first/leftmost bit of the bit string. |
|--|---|----------------------|---|
| E-DCH Semi-Persistent Resource Reservation Indicator | О | ENUMERATED(Res erve) | Reserve means the E-DCH Semi-Persistent Resource is required to be reserved and be informed via response message. |

| Range Bound | Explanation |
|----------------------------|--|
| maxnoofRepetitionPeriodLCR | Maximum number of Repetition Period for 1.28Mcps TDD |

9.2.3.67 E-DCH Semi-Persistent scheduling Information to modify LCR

The *E-DCH Semi-Persistent scheduling Information to modify LCR* IE is used for the modification of E-DCH Semi-Persistent scheduling information for 1.28 Mcps TDD (see ref. [21]).

| IE/Group Name | Presence | Range | IE Type and Reference | Semantics Description |
|--|----------|--|--|---|
| Repetition Period list | | 0 <maxno ofRepetitio nPeriodL CR></maxno | | |
| >Repetition Period Index | M | | INTEGER (0 maxnoofRepetitionP eriodLCR-1) | |
| >Repetition Period | M | | ENUMERATED (1, 2, 4, 8, 16, 32, 64,) | Units of subframes |
| >Repetition Length | 0 | | INTEGER (163)) | Absence means Repetition Length equal to 1. |
| E-DCH Semi-Persistent scheduling Indicator | 0 | | BIT STRING (16) | Indicates the logical channels for which the E-DCH Semi-Persistent operation is intended to be used. Bit 0 is for logical channel 0, Bit1 is for logical channel 1, Value '1' for a bit means that the HS-DSCH Semi-Persistent operation is allowed. Bit 0 is the first/leftmost bit of the bit string. |
| E-DCH Semi-Persistent Resource Reservation Indicator | 0 | | ENUMERATED(Res erve) | Reserve means the E-DCH Semi-Persistent Resource is required to be reserved and be informed via response message. |

| Range Bound | Explanation |
|----------------------------|--|
| maxnoofRepetitionPeriodLCR | Maximum number of Repetition Period for 1.28Mcps TDD |

9.2.3.68 HS-DSCH Semi-Persistent scheduling Information Response LCR

The *HS-DSCH Semi-Persistent scheduling Information Response LCR* IE provides information for HS-DSCH Semi-Persistent scheduling determined within the Node B (see ref. [21]).

| IE/Group Name | Presence | Range | IE Type and Reference | Semantics Description |
|-----------------------------|----------|----------|--------------------------|-----------------------|
| HS-SICH information for HS- | | 1< | | |
| DSCH Semi-Persistent | | maxnoofH | | |
| Scheduling operation | | S- | | |

| | 1 | 0/0///00 | 1 | T |
|-----------------------------|-----|-----------------|---------------------|------------------------------------|
| | | SICHforSP S> | | |
| >HS-SICH mapping index | M | 3> | INTEGER (0 | |
| >no-order mapping index | IVI | | maxnoofHS- | |
| | | | SICHforSPS-1) | |
| >CHIOCE HS-SICH type | | | Sicrilorar 3-1) | |
| >>HS-SCCH associated HS- | | | | |
| SICH | | | | |
| >>>HS-SICH ID | М | | HS SICH ID | |
| | | | 9.2.3.3ad | |
| >>Non-HS-SCCH | | | | |
| associated HS-SICH | | | | |
| >>>Time Slot LCR | М | | 9.2.3.12a | |
| >>>Midamble shift LCR | M | | 9.2.3.4C | |
| >>>TDD Channelisation | M | | 9.2.3.8 | |
| Code | | | | |
| Allcoated HS-PDSCH Semi- | | 01 | | |
| persistent resource | | | | |
| >Repetition Period Index | M | | INTEGER (0 | |
| | | | maxnoofRepetitionP | |
| Dan atitis 1 4 4 110 | 1 | | eriodLCR-1) | Absence of D |
| >Repetition Length for HS- | 0 | | INTEGER | Absence means Repetition |
| PDSCH Semi-persistent | | | (163)) | Length equal to 1. |
| Resouce >HS-PDSCH offset | M | | INTEGER | Units of subframes |
| >no-PDoCh oliset | IVI | | (063)) | Units of subframes |
| >HS-PDSCH Midamble | M | | Midamble Shift LCR | |
| Configuation | IVI | | 9.2.3.7A | |
| >Timeslot Resource Related | M | | BIT STRING(5) | Each bit indicates availability |
| Information | IVI | | DIT STRING(3) | of a timeslot, where the bit 0 |
| mornation | | | | corresponds to TS2, the bit 1 |
| | | | | is TS3, the bit 3 is TS4 bit 5 |
| | | | | corresponds to TS6. |
| | | | | The value 1 of a bit indicates |
| | | | | that the corresponding timeslot |
| | | | | is available. |
| | | | | Bit 0 is the first/leftmost bit of |
| | | | | the bit string. |
| >Start Code | M | | TDD Channelisation | |
| | | | Code 9.2.3.19 | |
| >End Code | М | | TDD Channelisation | |
| T 151 1 6: 1 1 | | | Code 9.2.3.19 | |
| >Transport Block Size Index | M | | INTEGER (0 | |
| | | | maxnoofTBSsMappi | |
| >Modulation type | M | | ng-1) ENUMERATED | |
| /www.inion type | IVI | | (QPSK, 16QAM) | |
| >HS-SICH mapping index | M | | INTEGER (0 | |
| 2110-01011 mapping muex | 141 | | maxnoofHS- | |
| | | | SICHforSPS-1) | |
| Buffer Size for HS-DSCH | 0 | | ENUMERATED | Indicats the buffer size that |
| Semi-Persistent scheduling | | | (800304000,) | shall be reserved for HS- |
| g | | | | DSCH semi-persistent |
| | | | | scheduling operation. |
| | | | | |
| | | | | 800 16000 by step of 800, |
| | | | | 17600 32000 by step of |
| | | | | 1600, 36000 80000 by step |
| | | | | of 4000, 88000 160000 by |
| | | | | step of 8000, 176000 |
| Novel and D | 1 | 1 | INITEOED (4, 40) | 304000 by step of 16000 |
| Number of Processes for HS- | 0 | | INTEGER (116) | |
| DSCH Semi-Persistent | | | | |
| scheduling | 1 | | | |
| · | | | | · |

| Range Bound | Explanation |
|----------------------|--|
| maxnoofHS-SICHforSPS | Maximum number of HS-SICH for HS-DSCH Semi-Persistent scheduling operation |
| maxnoofTBSsMapping | Maximum number of Transport Block Size mapping index on HS-SCCH. |

9.2.3.69 E-DCH Semi-Persistent scheduling Information Response LCR

The *E-DCH Semi-Persistent scheduling Information Response LCR* IE provides information for E-DCH Semi-Persistent scheduling information determined within the Node B (see ref. [21]).

| IE/Group Name | Presence | Range | IE Type and Reference | Semantics Description |
|---|----------|-------|---|---|
| Allcoated E-DCH Semi- | | 01 | | |
| persistent resource | | | | |
| >Timeslot Resource Related Information LCR | М | | 9.2.3.54a | |
| >Power Resource Related Information | М | | 9.2.3.55 | |
| >Repetition Period Index | M | | INTEGER (0 maxnoofRepetitionP eriodLCR-1) | |
| >Repetition Length | М | | INTEGER (163)) | Absence means Repetition Length equal to 1. |
| >Subframe Number | М | | ENUMERATED (0,1) | Used to indicate from which subframe of the Radio Frame indicated by TDD E-PUCH Offset IE the physical resources are assigned to the E-DCH Non-scheduled Grant. |
| >TDD E-PUCH Offset | M | | 9.2.3.56 | |
| >TDD Channelisation Code | M | | 9.2.3.19 | |
| >NE-UCCH | M | | INTEGER (18) | Number of E-UCCH and TPC instances within an E-DCH TTI. Details are described in [19]. |
| E-DCH SPS E-HICH information | | 01 | | |
| >CHOICE E-HICH configuration | М | | | |
| >>same as scheduled E- HICH | | | | |
| >>> El | | | INTEGER (03) | |
| >>explicit | | | | |
| >>>Time Slot LCR | M | | 9.2.3.12a | |
| >>>Midamble Shift LCR | М | | 9.2.3.4C | |
| >>>TDD Channelisation Code | М | | 9.2.3.8 | |
| >Signature Sequence Group Index | М | | INTEGER (019) | |

9.2.3.70 HS-DSCH Semi-Persistent scheduling Deactivate Indicator LCR

The *HS-DSCH Semi-Persistent scheduling Deactivate Indicator LCR* IE is used to deactivate HS-DSCH Semi-Persistent scheduling operation for 1.28 Mcps TDD.

| IE/Group Name | Presence | Range | IE Type and Reference | Semantics Description |
|---|----------|-------|--------------------------|-----------------------|
| HS-DSCH Semi-Persistent scheduling Deactivate | М | | NULL | |
| Indicator | | | | |

9.2.3.71 E-DCH Semi-Persistent scheduling Deactivate Indicator LCR

The *E-DCH Semi-Persistent scheduling Deactivate Indicator LCR* IE is used to deactivate E-DCH Semi-Persistent schedulung operation for 1.28 Mcps TDD.

| IE/Group Name | Presence | Range | IE Type and Reference | Semantics Description |
|-----------------------|----------|-------|--------------------------|-----------------------|
| E-DCH Semi-Persistent | M | | NULL | |
| scheduling Deactivate | | | | |
| Indicator | | | | |

9.2.3.72 HS-SICH Reference Signal Information

| IE/Group Name | Presence | Range | IE Type and Reference | Semantics Description | Criticality | Assigned Criticality |
|-------------------------------|----------|-------|---|--------------------------|-------------|----------------------|
| Midamble Configuration LCR | M | | ENUMERATE D (2, 4, 6, 8, 10, 12, 14, 16,) | As defined in [19] | | |
| Midamble Shift | M | | INTEGER (015) | | | |
| Time Slot LCR | M | | 9.2.3.12a | | | |

9.2.3.73 Cell Portion LCR ID

Cell Portion LCR ID is the unique identifier for a cell portion within a cell for 1.28 Mcps TDD. See [14].

| IE/Group Name | Presence | Range | IE Type and Reference | Semantics Description |
|---------------------|----------|-------|--------------------------|-----------------------|
| Cell Portion LCR ID | | | INTEGER (0255,) | |

9.2.3.74 TS0 HS-PDSCH Indication LCR

Only for 1.28Mcps TDD. The *TS0 HS-PDSCH Indication LCR* IE indicates the first bit of timeslot information included in the HS-SCCH can be used to allocate the HS-PDSCH resources on TS0.

| IE/Group Name | Presence | Range | IE Type and Reference | Semantics Description |
|-----------------------------|----------|-------|--------------------------|-----------------------|
| TS0 HS-PDSCH Indication LCR | | | NULL | |

9.2.3.75 DCH Measurement Occasion Information

The *DCH Measurement Occasion Information* IE indicates Measurement Occasion Information used for interfrequency/ inter-RAT measurements in CELL_DCH state for 1.28Mcps TDD.

| IE/Group Name | Presence | Range | IE Type and Reference | Semantics Description |
|-------------------------------|----------|---|--------------------------|-----------------------|
| CELL_DCH measurement occasion | | 1 to | | |
| pattern sequence | | <maxd< td=""><td></td><td></td></maxd<> | | |
| | | CHMeas | | |

| IE/Group Name | Presence | Range | IE Type and Reference | Semantics Description |
|---|----------|-------------------------------------|--|---|
| | | urement Occasio nPattern Sequenc e> | | |
| >Pattern sequence identifier | M | | Integer(1 maxDCHMeas urementOccasi onPatternSequ ence) | |
| >Status Flag | M | | Enumerated(ac tivate, deactivate) | This flag indicates whether the measurement occasion pattern sequence shall be activated or deactivated. |
| >Measurement purpose | 0 | | BIT STRING (5) | Measurement Purpose. Bit 0 is for Inter- frequency measurement. Bit 1 is for GSM carrier RSSI measurement. Bit 2 is for Initial BSIC identification. Bit 3 is for BSIC re- confirmation. Bit 4 is for E-UTRA measurement. The value 1 of a bit means that the measurement occasion pattern sequence is applicable for the corresponding type of measurement. Bit 0 is the first/leftmost bit of the bit string. |
| >Measurement occasion pattern sequence parameters | О | | | |
| >>k | M | | Integer(19) | CELL_DCH measurement occasion cycle length coefficient. The actual measurement occasion period equal to 2 ^k radio frames. Value 0 indicates continuous allocation. |
| >>Offset | M | | Integer(0511) | In frames. The measurement occasion position in the measurement period. |
| >>M_Length | M | | Integer(1512) | The measurement occasion length in frames starting from the Offset. |

| IE/Group Name | Presence | Range | IE Type and Reference | Semantics Description |
|-------------------|----------|-------|-----------------------|---|
| >>Timeslot Bitmap | M | | Bit string (7) | Bitmap indicating which of the timeslot(s) is/are allocated for measurement. Bit 0 is for timeslot 0. Bit 1 is for timeslot 1. Bit 2 is for timeslot 2. Bit 3 is for timeslot 3. Bit 4 is for timeslot 4. Bit 5 is for timeslot 5. Bit 6 is for timeslot 6. The value 0 of a bit means the corresponding timeslot is not used for measurement. The value 1 of a bit means the corresponding timeslot is used for measurement. Bit 0 is the first/leftmost bit of the bit string. |

| Condition | Explanation | | |
|---|---|--|--|
| Measurementoccasionpatternsequence parameters | The IE shall be present if <i>Measurement occasion</i> pattern sequence parameters IE is present. | | |

| Range Bound | Explanation | | |
|--|--|--|--|
| maxDCHMeasurementOccasionPatternSequence | Maximum number of measurement occasion pattern | | |
| | sequence | | |
| | | | |

9.2.3.76 DCH Measurement Type Indicator

The DCH Measurement Type Indicator IE indicates the measurement type(s) which the DRNS shall configured for the UE with TS0 enhancement capability in CELL_DCH state for 1.28Mcps TDD.

| IE/Group Name | Presence | Range | IE Type and Reference | Semantics Description |
|------------------|----------|-------|-----------------------|---|
| Measurement type | M | | BIT STRING (5) | Measurement type. Bit 0 is for Inter-frequency measurement. Bit 1 is for GSM carrier RSSI measurement. Bit 2 is for Initial BSIC identification. Bit 3 is for BSIC reconfirmation. Bit 4 is for E-UTRA measurement. |
| | | | | The value 1 of a bit means that the measurement occasion pattern sequence should be configured for the |

| IE/Group Name | Presence | Range | IE Type and Reference | Semantics Description |
|---------------|----------|-------|--------------------------|--|
| | | | | corresponding type of measurement. |
| | | | | Bit 0 is the first/leftmost bit of the bit string. |

9.3 Message and Information Element Abstract Syntax (with ASN.1)

9.3.0 General

Subclause 9.3 presents the Abstract Syntax of RNSAP protocol with ASN.1. In case there is contradiction between the ASN.1 definition in this subclause and the tabular format in subclause 9.1 and 9.2, the ASN.1 shall take precedence, except for the definition of conditions for the presence of conditional elements, in which the tabular format shall take precedence.

The ASN.1 definition specifies the structure and content of RNSAP messages. RNSAP messages can contain any IEs specified in the object set definitions for that message without the order or number of occurrence being restricted by ASN.1. However, for this version of the standard, a sending entity shall construct a RNSAP message according to the PDU definitions module and with the following additional rules (Note that in the following IE means an IE in the object set with an explicit id. If one IE needed to appear more than once in one object set, then the different occurrences have different IE ids):

- IEs shall be ordered (in an IE container) in the order they appear in object set definitions.
- Object set definitions specify how many times IEs may appear. An IE shall appear exactly once if the presence field in an object has value "mandatory". An IE may appear at most once if the presence field in an object has value "optional" or "conditional". If in a tabular format there is multiplicity specified for an IE (i.e. an IE list) then in the corresponding ASN.1 definition the list definition is separated into two parts. The first part defines an IE container list in which the list elements reside. The second part defines list elements. The IE container list appears as an IE of its own. For this version of the standard an IE container list may contain only one kind of list elements.

If a RNSAP message that is not constructed as defined above is received, this shall be considered as Abstract Syntax Error, and the message shall be handled as defined for Abstract Syntax Error in subclause 10.3.6.

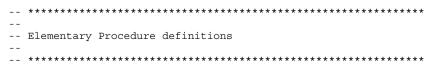
9.3.1 Usage of Private Message Mechanism for Non-standard Use

The private message mechanism for non-standard use may be used:

- for special operator (and/or vendor) specific features considered not to be part of the basic functionality, i.e. the functionality required for a complete and high-quality specification in order to guarantee multivendor inter-operability.
- by vendors for research purposes, e.g. to implement and evaluate new algorithms/features before such features are proposed for standardisation.

The private message mechanism shall not be used for basic functionality. Such functionality shall be standardised.

9.3.2 Elementary Procedure Definitions



```
RNSAP-PDU-Descriptions {
itu-t (0) identified-organization (4) etsi (0) mobileDomain (0)
umts-Access (20) modules (3) rnsap (1) version1 (1) rnsap-PDU-Descriptions (0)
DEFINITIONS AUTOMATIC TAGS ::=
BEGIN
      ******************
-- IE parameter types from other modules.
__ ********************
IMPORTS
   Criticality,
   ProcedureID,
   TransactionID
FROM RNSAP-CommonDataTypes
    CommonMeasurementFailureIndication.
    CommonMeasurementInitiationFailure,
    CommonMeasurementInitiationRequest,
    CommonMeasurementInitiationResponse,
    CommonMeasurementReport,
    CommonMeasurementTerminationRequest,
    CommonTransportChannelResourcesFailure,
    CommonTransportChannelResourcesRequest,
    CommonTransportChannelResourcesReleaseRequest,
    CommonTransportChannelResourcesResponseFDD,
    CommonTransportChannelResourcesResponseTDD,
    CompressedModeCommand,
   DedicatedMeasurementFailureIndication.
   DedicatedMeasurementInitiationFailure,
   DedicatedMeasurementInitiationRequest.
   DedicatedMeasurementInitiationResponse,
   DedicatedMeasurementReport,
   DedicatedMeasurementTerminationRequest,
   DirectInformationTransfer,
   DL-PowerControlRequest,
   DL-PowerTimeslotControlRequest,
   DownlinkSignallingTransferRequest,
    ErrorIndication,
    EnhancedRelocationCancel,
    EnhancedRelocationFailure,
    EnhancedRelocationRequest,
    EnhancedRelocationResponse,
    EnhancedRelocationSignallingTransfer,
    EnhancedRelocationRelease,
    InformationExchangeFailureIndication,
    InformationExchangeInitiationFailure,
    InformationExchangeInitiationRequest,
    InformationExchangeInitiationResponse,
    InformationExchangeTerminationRequest,
```

```
InformationReport,
IurDeactivateTrace.
IurInvokeTrace.
MBMSAttachCommand,
MBMSDetachCommand.
MBSFNMCCHInformation,
PagingRequest,
PhysicalChannelReconfigurationCommand,
PhysicalChannelReconfigurationFailure,
PhysicalChannelReconfigurationRequestFDD,
PhysicalChannelReconfigurationRequestTDD,
PrivateMessage,
RadioLinkActivationCommandFDD,
RadioLinkActivationCommandTDD,
RadioLinkAdditionFailureFDD,
RadioLinkAdditionFailureTDD,
RadioLinkAdditionRequestFDD,
RadioLinkAdditionRequestTDD,
RadioLinkAdditionResponseFDD,
RadioLinkAdditionResponseTDD,
RadioLinkCongestionIndication,
RadioLinkDeletionRequest,
RadioLinkDeletionResponse,
RadioLinkFailureIndication,
RadioLinkParameterUpdateIndicationFDD,
RadioLinkParameterUpdateIndicationTDD,
RadioLinkPreemptionRequiredIndication,
RadioLinkReconfigurationCancel,
RadioLinkReconfigurationCommit,
RadioLinkReconfigurationFailure,
RadioLinkReconfigurationPrepareFDD,
RadioLinkReconfigurationPrepareTDD,
RadioLinkReconfigurationReadyFDD,
RadioLinkReconfigurationReadyTDD,
RadioLinkReconfigurationRequestFDD,
RadioLinkReconfigurationRequestTDD,
RadioLinkReconfigurationResponseFDD,
RadioLinkReconfigurationResponseTDD,
RadioLinkRestoreIndication,
RadioLinkSetupFailureFDD,
RadioLinkSetupFailureTDD,
RadioLinkSetupRequestFDD,
RadioLinkSetupRequestTDD,
RadioLinkSetupResponseFDD,
RadioLinkSetupResponseTDD.
RelocationCommit,
ResetRequest,
ResetResponse,
UEMeasurementFailureIndication,
UEMeasurementInitiationFailure,
UEMeasurementInitiationRequest,
UEMeasurementInitiationResponse,
UEMeasurementReport,
UEMeasurementTerminationRequest,
```

```
SecondaryULFrequencyReport,
    SecondaryULFrequencyUpdateIndication,
    UplinkSignallingTransferIndicationFDD,
    UplinkSignallingTransferIndicationTDD,
    GERANUplinkSignallingTransferIndication
FROM RNSAP-PDU-Contents
    id-commonMeasurementFailure,
    id-commonMeasurementInitiation.
    id-commonMeasurementReporting,
    id-commonMeasurementTermination,
    id-commonTransportChannelResourcesInitialisation,
    id-commonTransportChannelResourcesRelease,
    id-compressedModeCommand,
    id-downlinkPowerControl,
    id-downlinkSignallingTransfer,
    id-downlinkPowerTimeslotControl,
    id-enhancedRelocation,
    id-enhancedRelocationCancel,
    id-enhancedRelocationSignallingTransfer,
    id-enhancedRelocationRelease,
    id-errorIndication,
    id-informationExchangeFailure,
    id-informationExchangeInitiation,
    id-informationReporting,
    id-informationExchangeTermination,
    id-iurDeactivateTrace,
    id-iurInvokeTrace.
    id-dedicatedMeasurementFailure,
    id-dedicatedMeasurementInitiation,
    id-dedicatedMeasurementReporting,
    id-dedicatedMeasurementTermination,
    id-directInformationTransfer.
    id-mBMSAttach,
    id-mBMSDetach.
    id-mBSFNMCCHInformation,
    id-paging,
    id-physicalChannelReconfiguration,
    id-privateMessage,
    id-radioLinkActivation,
    id-radioLinkAddition,
    id-radioLinkCongestion,
    id-radioLinkDeletion,
    id-radioLinkFailure,
    id-radioLinkParameterUpdate,
    id-radioLinkPreemption,
    id-radioLinkRestoration.
    id-radioLinkSetup,
    id-relocationCommit,
    id-reset,
    id-synchronisedRadioLinkReconfigurationCancellation,
    id-synchronisedRadioLinkReconfigurationCommit,
    id-synchronisedRadioLinkReconfigurationPreparation,
    id-uEMeasurementFailure,
```

```
id-uEMeasurementInitiation,
   id-uEMeasurementReporting,
   id-uEMeasurementTermination.
   id-secondaryULFrequencyReporting,
   id-secondaryULFrequencyUpdate,
   id-unSynchronisedRadioLinkReconfiguration,
   id-uplinkSignallingTransfer,
   id-qERANuplinkSignallingTransfer
FROM RNSAP-Constants:
  *****************
  Interface Elementary Procedure Class
  *****************
RNSAP-ELEMENTARY-PROCEDURE ::= CLASS {
   &InitiatingMessage
   &SuccessfulOutcome
                                 OPTIONAL,
   &UnsuccessfulOutcome
                                    OPTIONAL,
   &Outcome
                             OPTIONAL,
   &procedureID
                         ProcedureID
                                        UNIQUE,
   &criticality
                         Criticality
                                        DEFAULT ignore
WITH SYNTAX {
   INITIATING MESSAGE
                          &InitiatingMessage
                          &SuccessfulOutcome]
   [SUCCESSFUL OUTCOME
   [UNSUCCESSFUL OUTCOME
                             &UnsuccessfulOutcome]
   [OUTCOME
                      &Outcome]
                         &procedureID
   PROCEDURE ID
    [CRITICALITY
                         &criticality]
-- Interface PDU Definition
  *****************
RNSAP-PDU ::= CHOICE {
   initiatingMessage
                     InitiatingMessage,
                     SuccessfulOutcome,
   successfulOutcome
   unsuccessfulOutcome UnsuccessfulOutcome,
   outcome
                  Outcome,
   . . .
InitiatingMessage ::= SEQUENCE
   procedureID RNSAP-ELEMENTARY-PROCEDURE.&procedureID
                                                       ({RNSAP-ELEMENTARY-PROCEDURES}),
   criticality RNSAP-ELEMENTARY-PROCEDURE.&criticality
                                                       ({RNSAP-ELEMENTARY-PROCEDURES}{@procedureID}),
   transactionID TransactionID,
                                                           ({RNSAP-ELEMENTARY-PROCEDURES}{@procedureID})
   value
              RNSAP-ELEMENTARY-PROCEDURE.&InitiatingMessage
```

```
SuccessfulOutcome ::= SEQUENCE {
    procedureID RNSAP-ELEMENTARY-PROCEDURE.&procedureID
                                                          ({RNSAP-ELEMENTARY-PROCEDURES}),
    criticality RNSAP-ELEMENTARY-PROCEDURE.&criticality
                                                          ({RNSAP-ELEMENTARY-PROCEDURES}{@procedureID}),
    transactionID TransactionID,
    value
               RNSAP-ELEMENTARY-PROCEDURE. & Successful Outcome
                                                              ({RNSAP-ELEMENTARY-PROCEDURES}{@procedureID})
UnsuccessfulOutcome ::= SEQUENCE {
    procedureID RNSAP-ELEMENTARY-PROCEDURE.&procedureID
                                                          ({RNSAP-ELEMENTARY-PROCEDURES}),
    criticality RNSAP-ELEMENTARY-PROCEDURE.&criticality
                                                          ({RNSAP-ELEMENTARY-PROCEDURES}{@procedureID}),
    transactionID TransactionID,
               RNSAP-ELEMENTARY-PROCEDURE. &UnsuccessfulOutcome ({RNSAP-ELEMENTARY-PROCEDURES}{@procedureID})
    value
Outcome ::= SEQUENCE {
    procedureID RNSAP-ELEMENTARY-PROCEDURE.&procedureID
                                                          ({RNSAP-ELEMENTARY-PROCEDURES}),
                                                          ({RNSAP-ELEMENTARY-PROCEDURES}{@procedureID}),
    criticality RNSAP-ELEMENTARY-PROCEDURE.&criticality
    transactionID TransactionID,
               RNSAP-ELEMENTARY-PROCEDURE. &Outcome
                                                      ({RNSAP-ELEMENTARY-PROCEDURES}{@procedureID})
    value
    ******************
  Interface Elementary Procedure List
         RNSAP-ELEMENTARY-PROCEDURES RNSAP-ELEMENTARY-PROCEDURE ::= {
    RNSAP-ELEMENTARY-PROCEDURES-CLASS-1
    RNSAP-ELEMENTARY-PROCEDURES-CLASS-2
   RNSAP-ELEMENTARY-PROCEDURES-CLASS-3
RNSAP-ELEMENTARY-PROCEDURES-CLASS-1 RNSAP-ELEMENTARY-PROCEDURE ::= {
   radioLinkSetupFDD
    radioLinkSetupTDD
    radioLinkAdditionFDD
    radioLinkAdditionTDD
    radioLinkDeletion
    synchronisedRadioLinkReconfigurationPreparationFDD
    {\tt synchronisedRadioLinkReconfigurationPreparationTDD}
    unSynchronisedRadioLinkReconfigurationFDD
    unSynchronisedRadioLinkReconfigurationTDD
    physicalChannelReconfigurationFDD
    physicalChannelReconfigurationTDD
    dedicatedMeasurementInitiation
    commonTransportChannelResourcesInitialisationFDD
    commonTransportChannelResourcesInitialisationTDD
    commonMeasurementInitiation
    informationExchangeInitiation
    uEMeasurementInitiation
```

```
enhancedRelocation
RNSAP-ELEMENTARY-PROCEDURES-CLASS-2 RNSAP-ELEMENTARY-PROCEDURE ::= {
    uplinkSignallingTransferFDD
    uplinkSignallingTransferTDD
    downlinkSignallingTransfer
    relocationCommit
    paging
    synchronisedRadioLinkReconfigurationCommit
    synchronisedRadioLinkReconfigurationCancellation
    radioLinkFailure
    radioLinkPreemption
    radioLinkRestoration
    dedicatedMeasurementReporting
    dedicatedMeasurementTermination
    dedicatedMeasurementFailure
    downlinkPowerControlFDD
    downlinkPowerTimeslotControl
    compressedModeCommandFDD
    commonTransportChannelResourcesRelease
    errorIndication
    privateMessage
    . . . ,
    radioLinkCongestion
    commonMeasurementFailure
    commonMeasurementReporting
    commonMeasurementTermination
    informationExchangeFailure
    informationExchangeTermination
    informationReporting
    radioLinkActivationFDD
    radioLinkActivationTDD
    qERANuplinkSignallingTransfer
    radioLinkParameterUpdateFDD
    radioLinkParameterUpdateTDD
    uEMeasurementReporting
    uEMeasurementTermination
    uEMeasurementFailure
    iurInvokeTrace
    iurDeactivateTrace
    mBMSAttach
    mBMSDetach
    directInformationTransfer
    enhancedRelocationCancel
    enhancedRelocationSignallingTransfer
    enhancedRelocationRelease
    mBSFNMCCHInformation
    secondaryULFrequencyReportingFDD
    secondaryULFrequencyUpdateFDD
```

```
RNSAP-ELEMENTARY-PROCEDURES-CLASS-3 RNSAP-ELEMENTARY-PROCEDURE ::= {
     ****************
-- Interface Elementary Procedures
  *****************
radioLinkSetupFDD RNSAP-ELEMENTARY-PROCEDURE ::= {
    INITIATING MESSAGE RadioLinkSetupRequestFDD
   SUCCESSFUL OUTCOME RadioLinkSetupResponseFDD
   UNSUCCESSFUL OUTCOME
                         RadioLinkSetupFailureFDD
                      { procedureCode id-radioLinkSetup, ddMode fdd }
   PROCEDURE ID
   CRITICALITY
                  reject
radioLinkSetupTDD RNSAP-ELEMENTARY-PROCEDURE ::= {
   INITIATING MESSAGE RadioLinkSetupRequestTDD
    SUCCESSFUL OUTCOME RadioLinkSetupResponseTDD
                          RadioLinkSetupFailureTDD
   UNSUCCESSFUL OUTCOME
                      { procedureCode id-radioLinkSetup, ddMode tdd }
   PROCEDURE ID
    CRITICALITY
                   reject
radioLinkAdditionFDD RNSAP-ELEMENTARY-PROCEDURE ::= {
    INITIATING MESSAGE RadioLinkAdditionRequestFDD
   SUCCESSFUL OUTCOME RadioLinkAdditionResponseFDD
   UNSUCCESSFUL OUTCOME
                          RadioLinkAdditionFailureFDD
    PROCEDURE ID
                      { procedureCode id-radioLinkAddition , ddMode fdd }
   CRITICALITY
                   reject
radioLinkAdditionTDD RNSAP-ELEMENTARY-PROCEDURE ::= {
    INITIATING MESSAGE RadioLinkAdditionRequestTDD
   SUCCESSFUL OUTCOME RadioLinkAdditionResponseTDD
   UNSUCCESSFUL OUTCOME
                          RadioLinkAdditionFailureTDD
                      { procedureCode id-radioLinkAddition , ddMode tdd }
    PROCEDURE ID
    CRITICALITY
                   reject
radioLinkDeletion RNSAP-ELEMENTARY-PROCEDURE ::= {
   INITIATING MESSAGE RadioLinkDeletionRequest
   SUCCESSFUL OUTCOME RadioLinkDeletionResponse
                      { procedureCode id-radioLinkDeletion, ddMode common }
   PROCEDURE ID
   CRITICALITY
                  reject
synchronisedRadioLinkReconfigurationPreparationFDD RNSAP-ELEMENTARY-PROCEDURE ::= {
    INITIATING MESSAGE RadioLinkReconfigurationPrepareFDD
   SUCCESSFUL OUTCOME RadioLinkReconfigurationReadyFDD
```

```
RadioLinkReconfigurationFailure
    UNSUCCESSFUL OUTCOME
    PROCEDURE ID
                        { procedureCode id-synchronisedRadioLinkReconfigurationPreparation, ddMode fdd }
    CRITICALITY
                    reject
synchronisedRadioLinkReconfigurationPreparationTDD RNSAP-ELEMENTARY-PROCEDURE ::= {
    INITIATING MESSAGE RadioLinkReconfigurationPrepareTDD
    SUCCESSFUL OUTCOME RadioLinkReconfigurationReadyTDD
    UNSUCCESSFUL OUTCOME
                           RadioLinkReconfigurationFailure
                       { procedureCode id-synchronisedRadioLinkReconfigurationPreparation, ddMode tdd }
    PROCEDURE ID
    CRITICALITY
                    reject
unSynchronisedRadioLinkReconfigurationFDD RNSAP-ELEMENTARY-PROCEDURE ::=
    INITIATING MESSAGE RadioLinkReconfigurationRequestFDD
    SUCCESSFUL OUTCOME RadioLinkReconfigurationResponseFDD
                            RadioLinkReconfigurationFailure
    UNSUCCESSFUL OUTCOME
                        { procedureCode id-unSynchronisedRadioLinkReconfiguration, ddMode fdd }
    PROCEDURE ID
    CRITICALITY
                    reject
unSynchronisedRadioLinkReconfigurationTDD RNSAP-ELEMENTARY-PROCEDURE ::= {
    INITIATING MESSAGE RadioLinkReconfigurationRequestTDD
    SUCCESSFUL OUTCOME RadioLinkReconfigurationResponseTDD
    UNSUCCESSFUL OUTCOME
                           RadioLinkReconfigurationFailure
                        { procedureCode id-unSynchronisedRadioLinkReconfiguration, ddMode tdd }
    PROCEDURE ID
    CRITICALITY
                    reject
physicalChannelReconfigurationFDD RNSAP-ELEMENTARY-PROCEDURE ::=
    INITIATING MESSAGE PhysicalChannelReconfigurationRequestFDD
    SUCCESSFUL OUTCOME PhysicalChannelReconfigurationCommand
    UNSUCCESSFUL OUTCOME
                            PhysicalChannelReconfigurationFailure
                        { procedureCode id-physicalChannelReconfiguration, ddMode fdd
    PROCEDURE ID
    CRITICALITY
                    reject
physicalChannelReconfigurationTDD RNSAP-ELEMENTARY-PROCEDURE ::=
    INITIATING MESSAGE PhysicalChannelReconfigurationRequestTDD
    SUCCESSFUL OUTCOME PhysicalChannelReconfigurationCommand
                            PhysicalChannelReconfigurationFailure
    UNSUCCESSFUL OUTCOME
    PROCEDURE ID
                        { procedureCode id-physicalChannelReconfiguration, ddMode tdd
    CRITICALITY
                    reject
dedicatedMeasurementInitiation RNSAP-ELEMENTARY-PROCEDURE ::= {
    INITIATING MESSAGE DedicatedMeasurementInitiationRequest
    SUCCESSFUL OUTCOME DedicatedMeasurementInitiationResponse
    UNSUCCESSFUL OUTCOME
                           DedicatedMeasurementInitiationFailure
                        { procedureCode id-dedicatedMeasurementInitiation, ddMode common }
    PROCEDURE ID
    CRITICALITY
                    reject
commonTransportChannelResourcesInitialisationFDD RNSAP-ELEMENTARY-PROCEDURE ::= {
```

```
INITIATING MESSAGE CommonTransportChannelResourcesRequest
    SUCCESSFUL OUTCOME CommonTransportChannelResourcesResponseFDD
    UNSUCCESSFUL OUTCOME
                            CommonTransportChannelResourcesFailure
    PROCEDURE ID
                        { procedureCode id-commonTransportChannelResourcesInitialisation, ddMode fdd }
    CRITICALITY
                    reject
commonTransportChannelResourcesInitialisationTDD RNSAP-ELEMENTARY-PROCEDURE ::= {
    INITIATING MESSAGE CommonTransportChannelResourcesRequest
    SUCCESSFUL OUTCOME CommonTransportChannelResourcesResponseTDD
                           CommonTransportChannelResourcesFailure
    UNSUCCESSFUL OUTCOME
    PROCEDURE ID
                        { procedureCode id-commonTransportChannelResourcesInitialisation, ddMode tdd }
    CRITICALITY
                    reject
uplinkSignallingTransferFDD RNSAP-ELEMENTARY-PROCEDURE ::= {
    INITIATING MESSAGE UplinkSignallingTransferIndicationFDD
                        { procedureCode id-uplinkSignallingTransfer, ddMode fdd }
    PROCEDURE ID
    CRITICALITY
                    ignore
uplinkSignallingTransferTDD RNSAP-ELEMENTARY-PROCEDURE ::= {
    INITIATING MESSAGE UplinkSignallingTransferIndicationTDD
    PROCEDURE ID
                        { procedureCode id-uplinkSignallingTransfer, ddMode tdd }
    CRITICALITY
                    ignore
downlinkSignallingTransfer RNSAP-ELEMENTARY-PROCEDURE ::= {
    INITIATING MESSAGE DownlinkSignallingTransferRequest
                        { procedureCode id-downlinkSignallingTransfer, ddMode common }
    PROCEDURE ID
    CRITICALITY
                    ignore
relocationCommit RNSAP-ELEMENTARY-PROCEDURE ::= {
    INITIATING MESSAGE RelocationCommit
    PROCEDURE ID
                        { procedureCode id-relocationCommit, ddMode common }
    CRITICALITY
                    ignore
paging RNSAP-ELEMENTARY-PROCEDURE ::=
    INITIATING MESSAGE PagingRequest
    PROCEDURE ID
                        { procedureCode id-paging, ddMode common }
    CRITICALITY
                    ignore
synchronisedRadioLinkReconfigurationCommit RNSAP-ELEMENTARY-PROCEDURE ::= {
    INITIATING MESSAGE RadioLinkReconfigurationCommit
    PROCEDURE ID
                        { procedureCode id-synchronisedRadioLinkReconfigurationCommit, ddMode common }
    CRITICALITY
                    ignore
synchronisedRadioLinkReconfigurationCancellation RNSAP-ELEMENTARY-PROCEDURE ::= {
    INITIATING MESSAGE RadioLinkReconfigurationCancel
                        { procedureCode id-synchronisedRadioLinkReconfigurationCancellation, ddMode common }
    PROCEDURE ID
```

```
CRITICALITY
                    ignore
radioLinkFailure RNSAP-ELEMENTARY-PROCEDURE ::= {
    INITIATING MESSAGE RadioLinkFailureIndication
                        { procedureCode id-radioLinkFailure, ddMode common }
    PROCEDURE ID
    CRITICALITY
                    ignore
radioLinkPreemption RNSAP-ELEMENTARY-PROCEDURE ::= {
    INITIATING MESSAGE RadioLinkPreemptionRequiredIndication
    PROCEDURE ID
                        { procedureCode id-radioLinkPreemption, ddMode common }
    CRITICALITY
                    ignore
radioLinkRestoration RNSAP-ELEMENTARY-PROCEDURE ::= {
    INITIATING MESSAGE RadioLinkRestoreIndication
    PROCEDURE ID
                        { procedureCode id-radioLinkRestoration, ddMode common
    CRITICALITY
                    ignore
dedicatedMeasurementReporting RNSAP-ELEMENTARY-PROCEDURE ::= {
    INITIATING MESSAGE DedicatedMeasurementReport
                        { procedureCode id-dedicatedMeasurementReporting, ddMode common }
    PROCEDURE ID
    CRITICALITY
                    ignore
dedicatedMeasurementTermination RNSAP-ELEMENTARY-PROCEDURE ::= {
    INITIATING MESSAGE DedicatedMeasurementTerminationRequest
                        { procedureCode id-dedicatedMeasurementTermination, ddMode common }
    PROCEDURE ID
    CRITICALITY
                    ignore
dedicatedMeasurementFailure RNSAP-ELEMENTARY-PROCEDURE ::= {
    INITIATING MESSAGE DedicatedMeasurementFailureIndication
    PROCEDURE ID
                        { procedureCode id-dedicatedMeasurementFailure, ddMode common }
    CRITICALITY
                    ignore
radioLinkCongestion RNSAP-ELEMENTARY-PROCEDURE ::= {
    INITIATING MESSAGE RadioLinkCongestionIndication
    PROCEDURE ID
                        { procedureCode id-radioLinkCongestion, ddMode common }
    CRITICALITY
                    ignore
downlinkPowerControlFDD RNSAP-ELEMENTARY-PROCEDURE ::= {
    INITIATING MESSAGE DL-PowerControlRequest
    PROCEDURE ID
                        { procedureCode id-downlinkPowerControl, ddMode fdd }
    CRITICALITY
                    ignore
downlinkPowerTimeslotControl RNSAP-ELEMENTARY-PROCEDURE ::= {
    INITIATING MESSAGE DL-PowerTimeslotControlRequest
                        { procedureCode id-downlinkPowerTimeslotControl, ddMode tdd }
```

```
CRITICALITY
                    ignore
compressedModeCommandFDD RNSAP-ELEMENTARY-PROCEDURE ::= {
    INITIATING MESSAGE CompressedModeCommand
                        { procedureCode id-compressedModeCommand, ddMode fdd }
    PROCEDURE ID
                    ignore
    CRITICALITY
commonTransportChannelResourcesRelease RNSAP-ELEMENTARY-PROCEDURE ::= {
    INITIATING MESSAGE CommonTransportChannelResourcesReleaseRequest
    PROCEDURE ID
                        { procedureCode id-commonTransportChannelResourcesRelease, ddMode common }
    CRITICALITY
                    ignore
errorIndication RNSAP-ELEMENTARY-PROCEDURE ::= {
    INITIATING MESSAGE ErrorIndication
    PROCEDURE ID
                        { procedureCode id-errorIndication, ddMode common }
    CRITICALITY
                    ignore
commonMeasurementInitiation RNSAP-ELEMENTARY-PROCEDURE ::= {
                            CommonMeasurementInitiationRequest
    INITIATING MESSAGE
    SUCCESSFUL OUTCOME
                            CommonMeasurementInitiationResponse
    UNSUCCESSFUL OUTCOME
                            CommonMeasurementInitiationFailure
                            { procedureCode id-commonMeasurementInitiation, ddMode common }
    PROCEDURE ID
                            reject
    CRITICALITY
commonMeasurementReporting RNSAP-ELEMENTARY-PROCEDURE ::= {
    INITIATING MESSAGE CommonMeasurementReport
                         { procedureCode id-commonMeasurementReporting, ddMode common }
    PROCEDURE ID
    CRITICALITY
                        ignore
commonMeasurementTermination RNSAP-ELEMENTARY-PROCEDURE ::= {
    INITIATING MESSAGE CommonMeasurementTerminationRequest
                        { procedureCode id-commonMeasurementTermination, ddMode common }
    PROCEDURE ID
    CRITICALITY
                    ignore
commonMeasurementFailure RNSAP-ELEMENTARY-PROCEDURE ::= {
    INITIATING MESSAGE CommonMeasurementFailureIndication
    PROCEDURE ID
                        { procedureCode id-commonMeasurementFailure, ddMode common }
    CRITICALITY
                    ignore
informationExchangeInitiation RNSAP-ELEMENTARY-PROCEDURE ::= {
    INITIATING MESSAGE
                            InformationExchangeInitiationRequest
                            InformationExchangeInitiationResponse
    SUCCESSFUL OUTCOME
                            InformationExchangeInitiationFailure
    UNSUCCESSFUL OUTCOME
    PROCEDURE ID
                            { procedureCode id-informationExchangeInitiation, ddMode common }
    CRITICALITY
                            reject
```

```
informationReporting RNSAP-ELEMENTARY-PROCEDURE ::= {
    INITIATING MESSAGE
                            InformationReport
                            { procedureCode id-informationReporting, ddMode common }
    PROCEDURE ID
    CRITICALITY
                            ignore
informationExchangeTermination RNSAP-ELEMENTARY-PROCEDURE ::= {
    INITIATING MESSAGE
                            InformationExchangeTerminationRequest
                            { procedureCode id-informationExchangeTermination, ddMode common
    PROCEDURE ID
    CRITICALITY
informationExchangeFailure RNSAP-ELEMENTARY-PROCEDURE ::= {
    INITIATING MESSAGE
                            InformationExchangeFailureIndication
    PROCEDURE ID
                            { procedureCode id-informationExchangeFailure, ddMode common }
    CRITICALITY
privateMessage RNSAP-ELEMENTARY-PROCEDURE ::= {
    INITIATING MESSAGE PrivateMessage
    PROCEDURE ID
                        { procedureCode id-privateMessage, ddMode common }
    CRITICALITY
                    ignore
reset RNSAP-ELEMENTARY-PROCEDURE ::=
    INITIATING MESSAGE
                            ResetRequest
    SUCCESSFUL OUTCOME
                            ResetResponse
    PROCEDURE ID
                            { procedureCode id-reset, ddMode common }
                            reject
    CRITICALITY
radioLinkActivationFDD RNSAP-ELEMENTARY-PROCEDURE ::=
    INITIATING MESSAGE
                            RadioLinkActivationCommandFDD
                            { procedureCode id-radioLinkActivation, ddMode fdd }
    PROCEDURE ID
    CRITICALITY
                            ignore
radioLinkActivationTDD RNSAP-ELEMENTARY-PROCEDURE ::= {
    INITIATING MESSAGE
                            RadioLinkActivationCommandTDD
    PROCEDURE ID
                            { procedureCode id-radioLinkActivation, ddMode tdd
    CRITICALITY
                            ignore
gERANuplinkSignallingTransfer RNSAP-ELEMENTARY-PROCEDURE ::= {
    INITIATING MESSAGE GERANUplinkSignallingTransferIndication
                        { procedureCode id-gERANuplinkSignallingTransfer, ddMode common }
    PROCEDURE ID
    CRITICALITY
                    ignore
radioLinkParameterUpdateFDD RNSAP-ELEMENTARY-PROCEDURE ::=
    INITIATING MESSAGE
                            RadioLinkParameterUpdateIndicationFDD
    PROCEDURE ID
                            { procedureCode id-radioLinkParameterUpdate, ddMode fdd }
```

```
CRITICALITY
                           ignore
radioLinkParameterUpdateTDD RNSAP-ELEMENTARY-PROCEDURE ::=
    INITIATING MESSAGE
                           RadioLinkParameterUpdateIndicationTDD
                           { procedureCode id-radioLinkParameterUpdate, ddMode tdd }
    PROCEDURE ID
    CRITICALITY
                           ignore
uEMeasurementInitiation RNSAP-ELEMENTARY-PROCEDURE ::= {
    INITIATING MESSAGE UEMeasurementInitiationRequest
    SUCCESSFUL OUTCOME UEMeasurementInitiationResponse
    UNSUCCESSFUL OUTCOME
                           UEMeasurementInitiationFailure
    PROCEDURE ID
                       { procedureCode id-uEMeasurementInitiation, ddMode tdd }
    CRITICALITY
                   reject
uEMeasurementReporting RNSAP-ELEMENTARY-PROCEDURE ::= {
    INITIATING MESSAGE UEMeasurementReport
                       { procedureCode id-uEMeasurementReporting, ddMode tdd }
    PROCEDURE ID
    CRITICALITY
                   ignore
uEMeasurementTermination RNSAP-ELEMENTARY-PROCEDURE ::= {
    INITIATING MESSAGE UEMeasurementTerminationRequest
    PROCEDURE ID
                       { procedureCode id-uEMeasurementTermination, ddMode tdd }
    CRITICALITY
                   ignore
uEMeasurementFailure RNSAP-ELEMENTARY-PROCEDURE ::= {
    INITIATING MESSAGE UEMeasurementFailureIndication
    PROCEDURE ID
                       { procedureCode id-uEMeasurementFailure, ddMode tdd }
    CRITICALITY
                   ignore
iurInvokeTrace RNSAP-ELEMENTARY-PROCEDURE ::= {
    INITIATING MESSAGE IurInvokeTrace
                       { procedureCode id-iurInvokeTrace, ddMode common }
    PROCEDURE ID
    CRITICALITY
                       ignore
iurDeactivateTrace RNSAP-ELEMENTARY-PROCEDURE ::= {
    { procedureCode id-iurDeactivateTrace, ddMode common }
    PROCEDURE ID
    CRITICALITY
                       ignore
mBMSAttach RNSAP-ELEMENTARY-PROCEDURE ::= {
    INITIATING MESSAGE
                           MBMSAttachCommand
    PROCEDURE ID
                           { procedureCode id-mBMSAttach, ddMode common }
    CRITICALITY
                           ignore
mBMSDetach RNSAP-ELEMENTARY-PROCEDURE ::=
```

```
INITIATING MESSAGE
                            MBMSDetachCommand
    PROCEDURE ID
                            { procedureCode id-mBMSDetach, ddMode common }
    CRITICALITY
directInformationTransfer RNSAP-ELEMENTARY-PROCEDURE ::= {
                            DirectInformationTransfer
    INITIATING MESSAGE
    PROCEDURE ID
                            { procedureCode id-directInformationTransfer, ddMode common }
    CRITICALITY
enhancedRelocation RNSAP-ELEMENTARY-PROCEDURE ::= {
    INITIATING MESSAGE EnhancedRelocationRequest
    SUCCESSFUL OUTCOME EnhancedRelocationResponse
                            EnhancedRelocationFailure
    UNSUCCESSFUL OUTCOME
    PROCEDURE ID
                        { procedureCode id-enhancedRelocation, ddMode common }
    CRITICALITY
                    reject
enhancedRelocationCancel RNSAP-ELEMENTARY-PROCEDURE ::= {
    INITIATING MESSAGE
                            EnhancedRelocationCancel
    PROCEDURE ID
                            { procedureCode id-enhancedRelocationCancel, ddMode common }
    CRITICALITY
                            ignore
enhancedRelocationSignallingTransfer RNSAP-ELEMENTARY-PROCEDURE ::= {
                            EnhancedRelocationSignallingTransfer
    INITIATING MESSAGE
    PROCEDURE ID
                              procedureCode id-enhancedRelocationSignallingTransfer, ddMode common
    CRITICALITY
                            ignore
enhancedRelocationRelease RNSAP-ELEMENTARY-PROCEDURE ::= {
    INITIATING MESSAGE
                            EnhancedRelocationRelease
    PROCEDURE ID
                            { procedureCode id-enhancedRelocationRelease, ddMode common }
    CRITICALITY
                            ignore
mbsfnmcchinformation RNSAP-ELEMENTARY-PROCEDURE ::= {
                            MBSFNMCCHInformation
    INITIATING MESSAGE
    PROCEDURE ID
                            { procedureCode id-mBSFNMCCHInformation, ddMode common }
    CRITICALITY
                            reject
secondaryULFrequencyReportingFDD RNSAP-ELEMENTARY-PROCEDURE ::= {
    INITIATING MESSAGE
                            SecondaryULFrequencyReport
    PROCEDURE ID
                            { procedureCode id-secondaryULFrequencyReporting, ddMode fdd }
    CRITICALITY
                            ignore
secondaryULFrequencyUpdateFDD RNSAP-ELEMENTARY-PROCEDURE ::= {
    INITIATING MESSAGE
                            SecondaryULFrequencyUpdateIndication
    PROCEDURE ID
                              procedureCode id-secondaryULFrequencyUpdate, ddMode fdd }
    CRITICALITY
                            ignore
```

END

9.3.3 PDU Definitions

```
****************
-- PDU definitions for RNSAP.
__ ********************
RNSAP-PDU-Contents {
itu-t (0) identified-organization (4) etsi (0) mobileDomain (0)
umts-Access (20) modules (3) rnsap (1) version1 (1) rnsap-PDU-Contents (1) }
DEFINITIONS AUTOMATIC TAGS ::=
BEGIN
     ***************
-- IE parameter types from other modules.
__ ********************
IMPORTS
   Active-Pattern-Sequence-Information,
   Active-MBMS-Bearer-Service-ListFDD,
   Active-MBMS-Bearer-Service-ListFDD-PFL,
   Active-MBMS-Bearer-Service-ListTDD,
   Active-MBMS-Bearer-Service-ListTDD-PFL,
   AllocationRetentionPriority,
   AllowedQueuingTime,
   Allowed-Rate-Information,
   AlphaValue,
   AlternativeFormatReportingIndicator,
   AntennaColocationIndicator,
   BLER,
   SCTD-Indicator,
   BindingID,
   C-ID,
   C-RNTI,
   CCTrCH-ID.
   CFN,
   CGI,
   ClosedLoopModel-SupportIndicator,
   Closedlooptimingadjustmentmode,
   CN-CS-DomainIdentifier,
   CN-PS-DomainIdentifier,
   CNDomainType,
   Cause,
   CellCapabilityContainer-FDD,
   CellCapabilityContainerExtension-FDD,
```

```
CellCapabilityContainer-TDD,
CellCapabilityContainer-TDD-LCR,
CellCapabilityContainer-TDD768,
CellParameterID,
CellPortionID.
ChipOffset,
CommonMeasurementAccuracy,
CommonMeasurementType,
CommonMeasurementValue,
CommonMeasurementValueInformation,
CommonTransportChannelResourcesInitialisationNotRequired,
Common-EDCH-MAC-d-Flow-Specific-InformationFDD,
Common-EDCH-Support-Indicator,
CongestionCause,
Continuous-Packet-Connectivity-DTX-DRX-Information,
Continuous-Packet-Connectivity-HS-SCCH-Less-Information,
Continuous-Packet-Connectivity-HS-SCCH-Less-Information-Response,
CPC-Information,
CoverageIndicator,
CriticalityDiagnostics,
CellPortionLCRID,
D-RNTI,
D-RNTI-ReleaseIndication,
DCH-FDD-Information,
DCH-ID.
DCH-Indicator-For-E-DCH-HSDPA-Operation,
DPCH-ID768,
DCH-InformationResponse,
DCH-TDD-Information,
DL-DPCH-SlotFormat,
DL-TimeslotISCP,
DL-Power,
DL-PowerBalancing-Information,
DL-PowerBalancing-ActivationIndicator,
DL-PowerBalancing-UpdatedIndicator,
DL-ReferencePowerInformation,
DL-ScramblingCode,
DL-Timeslot-Information,
DL-Timeslot-Information768,
DL-TimeslotLCR-Information,
DL-TimeSlot-ISCP-Info,
DL-TimeSlot-ISCP-LCR-Information,
DPC-Mode,
DPC-Mode-Change-SupportIndicator,
DPCH-ID.
DL-DPCH-TimingAdjustment,
DRXCycleLengthCoefficient,
DedicatedMeasurementType,
DedicatedMeasurementValue,
DedicatedMeasurementValueInformation,
DelayedActivation,
DelayedActivationUpdate,
DiversityControlField,
DiversityMode,
```

```
DSCH-FlowControlInformation,
DSCH-FlowControlItem.
DSCH-TDD-Information.
DSCH-ID,
DSCH-RNTI.
EDCH-FDD-Information,
EDCH-FDD-InformationResponse,
EDCH-FDD-Information-To-Modify,
EDCH-FDD-DL-ControlChannelInformation,
EDCH-DDI-Value,
EDCH-MACdFlow-ID,
EDCH-MACdFlow-Specific-InfoList,
EDCH-MACdFlows-To-Delete,
EDCH-MACdFlows-Information.
EDCH-RL-Indication,
EDCH-Serving-RL,
E-DCH-Serving-cell-change-informationResponse,
EDPCH-Information-FDD,
EDPCH-Information-RLReconfPrepare-FDD,
EDPCH-Information-RLReconfRequest-FDD,
E-DCH-FDD-Update-Information,
E-DPCCH-PO,
E-RGCH-2-IndexStepThreshold,
E-RGCH-3-IndexStepThreshold,
E-RNTI,
E-TFCS-Information,
E-TTI,
Enhanced-FACH-Support-Indicator,
Enhanced-FACH-Information-ResponseFDD,
Enhanced-PCH-Capability,
ExtendedPropagationDelay,
Extended-RNC-ID,
SchedulingPriorityIndicator,
Enhanced-PrimaryCPICH-EcNo,
F-DPCH-SlotFormat,
F-DPCH-SlotFormatSupportRequest,
FACH-FlowControlInformation,
Fast-Reconfiguration-Mode,
Fast-Reconfiguration-Permission,
FDD-DCHs-to-Modify,
FDD-DL-ChannelisationCodeNumber,
FDD-DL-CodeInformation,
FDD-TPC-DownlinkStepSize,
FirstRLS-Indicator,
FNReportingIndicator,
FrameHandlingPriority,
FrameOffset,
GA-AccessPointPosition,
GA-Cell,
GA-CellAdditionalShapes,
HARQ-Info-for-E-DCH,
HCS-Prio,
HSDSCH-Configured-Indicator,
HSDSCH-FDD-Information,
```

```
HSDSCH-FDD-Information-Response,
HSDSCH-FDD-Update-Information,
HSDSCH-TDD-Update-Information,
HSDSCH-Information-to-Modify,
HSDSCH-Information-to-Modify-Unsynchronised,
HSDSCH-MACdFlow-ID,
HSDSCH-MACdFlows-Information,
HSDSCH-MACdFlows-to-Delete,
HSDSCH-Physical-Layer-Category,
HSDSCH-RNTI,
HS-DSCH-serving-cell-change-information,
HS-DSCH-serving-cell-change-informationResponse,
HSDSCH-TDD-Information,
HSDSCH-TDD-Information-Response,
HS-SICH-ID,
IMSI,
InformationExchangeID,
InformationReportCharacteristics,
InformationType,
Initial-DL-DPCH-TimingAdjustment-Allowed,
InnerLoopDLPCStatus,
Inter-Frequency-Cell-List,
L3-Information,
LimitedPowerIncrease,
MaximumAllowedULTxPower,
MaxNrDLPhysicalchannels,
MaxNrDLPhysicalchannelsTS,
MaxNrDLPhysicalchannels768,
MaxNrDLPhysicalchannelsTS768,
MaxNrOfUL-DPCHs,
MaxNrTimeslots,
MaxNrULPhysicalchannels,
MACes-Guaranteed-Bitrate,
MaxNr-Retransmissions-EDCH,
Max-Set-E-DPDCHs,
Max-UE-DTX-Cycle,
MeasurementFilterCoefficient,
MeasurementID,
MeasurementRecoveryBehavior,
MeasurementRecoveryReportingIndicator,
MeasurementRecoverySupportIndicator,
MBMS-Bearer-Service-List,
MBSFN-Cluster-Identity,
MCCH-Configuration-Info,
MCCH-Message-List,
MBSFN-Scheduling-Transmission-Time-Interval-Info-List,
MidambleAllocationMode,
MidambleShiftAndBurstType,
MidambleShiftAndBurstType768,
MidambleShiftLCR,
MinimumSpreadingFactor,
MinimumSpreadingFactor768,
MinUL-ChannelisationCodeLength,
Multiple-PLMN-List,
```

```
MultiplexingPosition,
NeighbouringFDDCellMeasurementInformation,
NeighbouringTDDCellMeasurementInformation.
NeighbouringTDDCellMeasurementInformation768,
Neighbouring-GSM-CellInformation,
Neighbouring-UMTS-CellInformation,
NeighbouringTDDCellMeasurementInformationLCR,
Neighbouring-E-UTRA-CellInformation,
NrOfDLchannelisationcodes,
PagingCause,
PagingRecordType,
PartialReportingIndicator,
PayloadCRC-PresenceIndicator,
PCCPCH-Power,
PC-Preamble,
Permanent-NAS-UE-Identity,
Phase-Reference-Update-Indicator,
PowerAdjustmentType,
PowerOffset,
PrimaryCCPCH-RSCP,
PrimaryCPICH-EcNo,
PrimaryCPICH-Power,
Primary-CPICH-Usage-For-Channel-Estimation,
PrimaryScramblingCode,
PropagationDelay,
ProvidedInformation,
PunctureLimit,
OE-Selector,
RANAP-EnhancedRelocationInformationRequest,
RANAP-EnhancedRelocationInformationResponse,
RANAP-RelocationInformation,
RB-Info,
Released-CN-Domain,
RL-ID,
RL-Set-ID,
RL-Specific-EDCH-Information,
RNC-ID,
RepetitionLength,
RepetitionPeriod,
ReportCharacteristics,
Received-total-wide-band-power,
RequestedDataValue,
RequestedDataValueInformation,
RL-Specific-DCH-Info,
RxTimingDeviationForTA,
RxTimingDeviationForTA768,
S-RNTI,
S-RNTI-Group,
SCH-TimeSlot,
SAI,
SFN.
Secondary-CCPCH-Info-TDD,
Secondary-CCPCH-Info-TDD768,
Secondary-CCPCH-System-Information-MBMS,
```

```
Secondary-CPICH-Information,
Secondary-CPICH-Information-Change,
Secondary-LCR-CCPCH-Info-TDD,
Secondary-Serving-Cell-List,
SNA-Information,
SpecialBurstScheduling,
SSDT-SupportIndicator,
STTD-SupportIndicator,
AdjustmentPeriod,
ScaledAdjustmentRatio,
MaxAdjustmentStep,
SRB-Delay,
Support-8PSK,
SyncCase,
SynchronisationConfiguration,
SixtyfourOAM-DL-SupportIndicator,
TDD-ChannelisationCode,
TDD-ChannelisationCode768,
TDD-DCHs-to-Modify,
TDD-DL-Code-Information,
TDD-DPCHOffset,
TDD-PhysicalChannelOffset,
TDD-TPC-DownlinkStepSize,
TDD-ChannelisationCodeLCR.
TDD-DL-Code-LCR-Information,
TDD-DL-Code-Information768,
TDD-UL-Code-Information,
TDD-UL-Code-LCR-Information,
TDD-UL-Code-Information768,
TFCI-Coding,
TFCI-Presence,
TFCI-SignallingMode,
TimeSlot,
TimeSlotLCR,
TimingAdvanceApplied,
TMGI,
TnlQos,
TOAWE,
ToAWS,
TraceDepth,
TraceRecordingSessionReference,
TraceReference,
TrafficClass,
TransmitDiversityIndicator,
TransportBearerID,
TransportBearerRequestIndicator,
Transmission-Gap-Pattern-Sequence-Information,
TransportFormatManagement,
TransportFormatSet,
TransportLayerAddress,
TrCH-SrcStatisticsDescr,
TSTD-Indicator,
TSTD-Support-Indicator,
```

```
UARFCN,
UC-ID.
UE-AggregateMaximumBitRate,
UEIdentity,
UEMeasurementType,
UEMeasurementTimeslotInfoHCR,
UEMeasurementTimeslotInfoLCR,
UEMeasurementTimeslotInfo768.
UEMeasurementReportCharacteristics,
UEMeasurementParameterModAllow,
UEMeasurementValueInformation,
UE-State,
UL-DPCCH-SlotFormat,
UL-DPDCHIndicatorEDCH.
UL-SIR,
UL-FP-Mode,
UL-PhysCH-SF-Variation,
UL-ScramblingCode,
UL-Timeslot-Information,
UL-Timeslot-Information768,
UL-TimeslotLCR-Information,
UL-TimeSlot-ISCP-Info,
UL-TimeSlot-ISCP-LCR-Info,
URA-ID,
URA-Information,
USCH-ID.
USCH-Information,
UL-Synchronisation-Parameters-LCR,
TDD-DL-DPCH-TimeSlotFormat-LCR,
TDD-UL-DPCH-TimeSlotFormat-LCR,
MAChs-ResetIndicator,
UL-TimingAdvanceCtrl-LCR,
TDD-TPC-UplinkStepSize-LCR,
PrimaryCCPCH-RSCP-Delta,
SynchronisationIndicator,
Support-PLCCH,
PLCCHinformation,
RxTimingDeviationForTAext,
E-DCH-Information,
E-DCH-Information-Reconfig,
E-DCH-Information-Response,
E-DCH-768-Information,
E-DCH-768-Information-Reconfig,
E-DCH-768-Information-Response,
E-DCH-LCR-Information,
E-DCH-LCR-Information-Reconfig,
E-DCH-LCR-Information-Response,
ControlGAP,
IdleIntervalInformation,
NeedforIdleInterval,
HS-SICH-ID-Extension,
TSN-Length,
UPPCHPositionLCR,
Common-EDCH-MAC-d-Flow-Specific-InformationLCR,
```

Enhanced-FACH-Information-ResponseLCR,

```
HSDSCH-PreconfigurationSetup,
    HSDSCH-PreconfigurationInfo.
    NoOfTargetCellHS-SCCH-Order,
    EnhancedHSServingCC-Abort,
    GANSS-Time-ID,
    HS-DSCH-FDD-Secondary-Serving-Update-Information,
    HS-DSCH-Secondary-Serving-Remove,
    HS-DSCH-FDD-Secondary-Serving-Information-To-Modify-Unsynchronised,
    HS-DSCH-Secondary-Serving-Information-To-Modify,
    HS-DSCH-Secondary-Serving-Cell-Change-Information-Response,
    HS-DSCH-FDD-Secondary-Serving-Information-Response,
    HS-DSCH-FDD-Secondary-Serving-Information,
    MinimumReducedE-DPDCH-GainFactor,
    ContinuousPacketConnectivity-DRX-InformationLCR,
    ContinuousPacketConnectivity-DRX-Information-ResponseLCR,
    CPC-InformationLCR,
    E-DCH-Semi-PersistentScheduling-Information-LCR,
    HS-DSCH-Semi-PersistentScheduling-Information-LCR,
    HS-DSCH-Semi-PersistentScheduling-Information-ResponseLCR,
    E-DCH-Semi-PersistentScheduling-Information-ResponseLCR,
    RNTI-Allocation-Indicator,
    ActivationInformation,
    Additional-EDCH-Setup-Info.
    Additional-EDCH-Cell-Information-Response-List,
    Additional-EDCH-FDD-Update-Information,
    Additional-EDCH-Cell-Information-To-Add-List,
    Additional-EDCH-Cell-Information-Response-RLReconf-List,
    DCH-MeasurementOccasion-Information,
    DCH-MeasurementType-Indicator,
    Setup-Or-ConfigurationChange-Or-Removal-Of-EDCH-On-secondary-UL-Frequency,
    Additional-EDCH-Cell-Information-Response-RLAddList,
    Non-Serving-RL-Preconfig-Setup,
    Non-Serving-RL-Preconfig-Info
FROM RNSAP-IEs
    PrivateIE-Container{},
    ProtocolExtensionContainer{},
    ProtocolIE-ContainerList{},
    ProtocolIE-ContainerPair{},
    ProtocolIE-ContainerPairList{}.
    ProtocolIE-Container{},
    ProtocolIE-Single-Container{}.
    RNSAP-PRIVATE-IES,
    RNSAP-PROTOCOL-EXTENSION,
    RNSAP-PROTOCOL-IES,
    RNSAP-PROTOCOL-IES-PAIR
FROM RNSAP-Containers
    maxCellsMeas,
```

```
maxNoOfDSCHs,
maxNoOfUSCHs.
maxNrOfCCTrCHs.
maxNrOfDCHs,
maxNrOfTS.
maxNrOfDPCHs,
maxNrOfDPCHs768.
maxNrOfDPCHsPerRL-1,
maxNrOfDPCHs768PerRL-1,
maxNrOfInterfaces,
maxNrOfRLs,
maxNrOfRLSets.
maxNrOfRLSets-1,
maxNrOfRLs-1,
maxNrOfRLs-2,
maxNrOfULTs,
maxNrOfDLTs,
maxResetContext,
maxResetContextGroup,
maxNoOfDSCHsLCR,
maxNoOfUSCHsLCR,
maxNrOfCCTrCHsLCR,
maxNrOfTsLCR,
maxNrOfDLTsLCR,
maxNrOfULTsLCR,
maxNrOfDPCHsLCR,
maxNrOfDPCHsLCRPerRL-1,
maxNrOfLCRTDDNeighboursPerRNC,
maxNrOfMeasNCell,
maxNrOfMACdFlows,
maxNrOfMACdPDUSize,
maxNrOfMCCHMessages,
maxNrOfMBMSL3,
maxNrOfEDCHMACdFlows,
maxNrOfHSSICHs,
maxNrOfHSSICHs-1,
maxNrOfActiveMBMSServices.
maxNrOfMBMSServices,
maxNrofSigSeqERGHICH-1,
maxNrOfCells.
maxNrOfHSDSCH-1,
maxNrOfEDCH-1,
id-Active-MBMS-Bearer-ServiceFDD,
id-Active-MBMS-Bearer-ServiceFDD-PFL,
id-Active-MBMS-Bearer-ServiceTDD,
id-Active-MBMS-Bearer-ServiceTDD-PFL,
id-Active-Pattern-Sequence-Information,
id-AdjustmentRatio,
id-AllowedQueuingTime,
id-AlternativeFormatReportingIndicator,
id-AntennaColocationIndicator,
id-BindingID,
id-C-ID,
id-C-RNTI,
```

```
id-CFN,
id-CFNReportingIndicator,
id-CN-CS-DomainIdentifier.
id-CN-PS-DomainIdentifier.
id-Cause.
id-CauseLevel-RL-AdditionFailureFDD,
id-CauseLevel-RL-AdditionFailureTDD,
id-CauseLevel-RL-ReconfFailure,
id-CauseLevel-RL-SetupFailureFDD,
id-CauseLevel-RL-SetupFailureTDD.
id-CCTrCH-InformationItem-RL-FailureInd,
id-CCTrCH-InformationItem-RL-RestoreInd,
id-CellCapabilityContainer-FDD,
id-CellCapabilityContainerExtension-FDD,
id-CellCapabilityContainer-TDD,
id-CellCapabilityContainer-TDD-LCR,
id-CellPortionID,
id-ChipOffset,
id-ClosedLoopModel-SupportIndicator,
id-CNOriginatedPage-PagingRgst,
id-CommonMeasurementAccuracy,
id-CommonMeasurementObjectType-CM-Rprt,
id-CommonMeasurementObjectType-CM-Rqst,
id-CommonMeasurementObjectTvpe-CM-Rsp.
id-CommonMeasurementType,
id-CommonTransportChannelResourcesInitialisationNotRequired,
id-Common-EDCH-MAC-d-Flow-Specific-InformationFDD,
id-Common-EDCH-Support-Indicator,
id-CongestionCause,
id-Continuous-Packet-Connectivity-DTX-DRX-Information,
id-Continuous-Packet-Connectivity-HS-SCCH-Less-Information,
id-Continuous-Packet-Connectivity-HS-SCCH-Less-Information-Response,
id-CPC-Information,
id-CoverageIndicator,
id-CriticalityDiagnostics.
id-CellPortionLCRID,
id-D-RNTI,
id-D-RNTI-ReleaseIndication,
id-DCHs-to-Add-FDD,
id-DCHs-to-Add-TDD,
id-DCH-DeleteList-RL-ReconfPrepFDD,
id-DCH-DeleteList-RL-ReconfPrepTDD,
id-DCH-DeleteList-RL-ReconfRqstFDD,
id-DCH-DeleteList-RL-ReconfRqstTDD,
id-DCH-FDD-Information,
id-DCH-TDD-Information,
id-DCH-Indicator-For-E-DCH-HSDPA-Operation,
id-FDD-DCHs-to-Modify,
id-TDD-DCHs-to-Modify,
id-DCH-InformationResponse,
id-DCH-Rate-InformationItem-RL-CongestInd,
id-DL-CCTrCH-InformationAddItem-RL-ReconfPrepTDD,
id-DL-CCTrCH-InformationDeleteItem-RL-ReconfPrepTDD,
id-DL-CCTrCH-InformationModifyItem-RL-ReconfPrepTDD,
```

```
id-DL-CCTrCH-InformationListIE-RL-ReconfReadyTDD,
id-DL-CCTrCH-InformationModifyItem-RL-ReconfRgstTDD.
id-DL-CCTrCH-InformationDeleteItem-RL-ReconfRqstTDD.
id-DL-CCTrCH-InformationItem-RL-SetupRgstTDD,
id-DL-CCTrCH-InformationListIE-PhyChReconfRqstTDD,
id-DL-CCTrCH-InformationListIE-RL-AdditionRspTDD,
id-DL-CCTrCH-InformationListIE-RL-SetupRspTDD.
id-DL-CCTrCH-InformationAddList-RL-ReconfPrepTDD.
id-DL-CCTrCH-InformationDeleteList-RL-ReconfPrepTDD,
id-DL-CCTrCH-InformationModifyList-RL-ReconfPrepTDD,
id-DL-CCTrCH-InformationDeleteList-RL-ReconfRqstTDD,
id-DL-CCTrCH-InformationModifyList-RL-ReconfRqstTDD,
id-DL-CCTrCH-InformationList-RL-SetupRgstTDD.
id-FDD-DL-CodeInformation.
id-DL-DPCH-Information-RL-ReconfPrepFDD,
id-DL-DPCH-Information-RL-SetupRgstFDD,
id-DL-DPCH-Information-RL-ReconfRgstFDD,
id-DL-DPCH-InformationItem-PhyChReconfRgstTDD,
id-DL-DPCH-InformationItem-RL-AdditionRspTDD,
id-DL-DPCH-InformationItem-RL-SetupRspTDD,
id-DL-DPCH-InformationAddListIE-RL-ReconfReadvTDD.
id-DL-DPCH-InformationDeleteListIE-RL-ReconfReadyTDD,
id-DL-DPCH-InformationModifyListIE-RL-ReconfReadyTDD,
id-DL-DPCH-TimingAdjustment,
id-DL-DPCH-Power-Information-RL-ReconfPrepFDD,
id-DL-Physical-Channel-Information-RL-SetupRgstTDD,
id-DL-PowerBalancing-Information,
id-DL-PowerBalancing-ActivationIndicator,
id-DL-PowerBalancing-UpdatedIndicator,
id-DL-ReferencePowerInformation,
id-DLReferencePower.
id-DLReferencePowerList-DL-PC-Rqst,
id-DL-ReferencePowerInformation-DL-PC-Rqst,
id-DRXCycleLengthCoefficient,
id-DedicatedMeasurementObjectType-DM-Fail.
id-DedicatedMeasurementObjectType-DM-Fail-Ind,
id-DedicatedMeasurementObjectType-DM-Rprt,
id-DedicatedMeasurementObjectType-DM-Rgst,
id-DedicatedMeasurementObjectType-DM-Rsp,
id-DedicatedMeasurementType,
id-DelayedActivation,
id-DelayedActivationList-RL-ActivationCmdFDD,
id-DelayedActivationList-RL-ActivationCmdTDD,
id-DelayedActivationInformation-RL-ActivationCmdFDD,
id-DelayedActivationInformation-RL-ActivationCmdTDD.
id-DPC-Mode,
id-DPC-Mode-Change-SupportIndicator,
id-DSCHs-to-Add-TDD,
id-DSCH-DeleteList-RL-ReconfPrepTDD,
id-DSCH-InformationListIE-RL-AdditionRspTDD,
id-DSCH-InformationListIEs-RL-SetupRspTDD,
id-DSCH-TDD-Information,
id-DSCH-ModifyList-RL-ReconfPrepTDD,
id-DSCH-RNTI,
```

```
id-DSCHToBeAddedOrModifiedList-RL-ReconfReadyTDD,
id-Dual-Band-Secondary-Serving-Cell-List,
id-EDPCH-Information.
id-EDCH-RL-Indication.
id-EDCH-FDD-Information.
id-Serving-EDCHRL-Id,
id-EDCH-FDD-DL-ControlChannelInformation.
id-EDCH-FDD-InformationResponse,
id-E-DCH-FDD-Update-Information,
id-EDCH-MACdFlows-To-Add,
id-EDCH-FDD-Information-To-Modify,
id-EDCH-MACdFlows-To-Delete,
id-EDPCH-Information-RLReconfRequest-FDD,
id-EDPCH-Information-RLAdditionReg-FDD,
id-EDCH-MacdFlowSpecificInformationList-RL-PreemptRequiredInd,
id-EDCH-MacdFlowSpecificInformationItem-RL-PreemptRequiredInd,
id-EDCH-MacdFlowSpecificInformationList-RL-CongestInd,
id-EDCH-MacdFlowSpecificInformationItem-RL-CongestInd,
id-Enhanced-FACH-Support-Indicator,
id-Enhanced-FACH-Information-ResponseFDD,
id-Enhanced-PCH-Capability,
id-ExtendedPropagationDelay,
id-Extended-SRNC-ID,
id-Extended-RNC-ID,
id-Serving-cell-change-CFN,
id-E-DCH-Serving-cell-change-informationResponse,
id-E-RNTI-For-FACH,
id-H-RNTI-For-FACH,
id-RNTI-Allocation-Indicator,
id-Enhanced-PrimaryCPICH-EcNo,
id-E-RNTI,
id-F-DPCH-SlotFormat,
id-F-DPCH-SlotFormatSupportRequest,
id-FACH-InfoForUESelectedS-CCPCH-CTCH-ResourceRspFDD,
id-FACH-InfoForUESelectedS-CCPCH-CTCH-ResourceRspTDD.
id-Fast-Reconfiguration-Mode,
id-Fast-Reconfiguration-Permission,
id-FrameOffset,
id-F-DPCH-Information-RL-ReconfPrepFDD,
id-F-DPCH-Information-RL-SetupRgstFDD,
id-GA-Cell,
id-GA-CellAdditionalShapes,
id-GSM-Cell-InfEx-Rgst,
id-HCS-Prio.
id-HSDSCH-Configured-Indicator,
id-HSDSCH-FDD-Information,
id-HSDSCH-FDD-Information-Response,
id-HSDSCH-FDD-Update-Information,
id-HSDSCH-TDD-Update-Information,
id-HSDSCH-Information-to-Modify,
id-HSDSCH-Information-to-Modify-Unsynchronised,
id-HSDSCH-MACdFlows-to-Add,
id-HSDSCH-MACdFlows-to-Delete,
id-HSDSCHMacdFlowSpecificInformationList-RL-PreemptRequiredInd,
```

```
id-HSDSCHMacdFlowSpecificInformationItem-RL-PreemptRequiredInd,
id-HSDSCH-Physical-Layer-Category,
id-HSDSCH-RNTI.
id-HS-DSCH-serving-cell-change-information,
id-HS-DSCH-serving-cell-change-informationResponse,
id-HSDSCH-TDD-Information,
id-HSDSCH-TDD-Information-Response,
id-HSPDSCH-RL-ID.
id-HSPDSCH-Timeslot-InformationList-PhyChReconfRqstTDD,
id-HSPDSCH-Timeslot-InformationListLCR-PhyChReconfRgstTDD,
id-HSSICH-Info-DM-Rprt,
id-HSSICH-Info-DM-Rqst,
id-HSSICH-Info-DM,
id-IMSI.
id-InformationExchangeID,
id-InformationExchangeObjectType-InfEx-Rprt,
id-InformationExchangeObjectType-InfEx-Rgst,
id-InformationExchangeObjectType-InfEx-Rsp,
id-InformationReportCharacteristics,
id-InformationType,
id-Initial-DL-DPCH-TimingAdjustment,
id-Initial-DL-DPCH-TimingAdjustment-Allowed,
id-InnerLoopDLPCStatus,
id-InterfacesToTraceItem,
id-Inter-Frequency-Cell-List,
id-L3-Information,
id-AdjustmentPeriod,
id-ListOfInterfacesToTrace,
id-MaxAdjustmentStep,
id-Max-UE-DTX-Cycle,
id-MBMS-Bearer-Service-List,
id-MBMS-Bearer-Service-List-InfEx-Rsp,
id-MBMS-Bearer-Service-in-MBMS-Cell-InfEx-Rgst,
id-MBMS-Bearer-Service-in-MBMS-Cell-InfEx-Rsp,
id-MBMS-Bearer-Service-in-MBMS-Cell-InfEx-Rprt,
id-MBMS-Cell-InfEx-Rqst,
id-MBMS-Cell-InfEx-Rsp,
id-MBMS-Cell-InfEx-Rprt,
id-MBSFN-Cluster-Identity,
id-MBSFN-Scheduling-Transmission-Time-Interval-Info-List,
id-MCCH-Configuration-Info,
id-MCCH-Message-List,
id-MeasurementFilterCoefficient,
id-MeasurementID,
id-MeasurementRecovervBehavior,
id-MeasurementRecoveryReportingIndicator,
id-MeasurementRecovervSupportIndicator,
id-Multiple-PLMN-List,
id-Multiple-RL-InformationResponse-RL-ReconfReadyTDD,
id-NACC-Related-Data,
id-Neighbouring-E-UTRA-CellInformation,
id-Old-URA-ID,
id-PagingArea-PagingRqst,
id-PartialReportingIndicator,
```

```
id-PDSCH-RL-ID.
id-Permanent-NAS-UE-Identity,
id-Phase-Reference-Update-Indicator.
id-FACH-FlowControlInformation,
id-PLCCH-Information-PhyChReconfRgstTDD,
id-PowerAdjustmentType,
id-PrimCCPCH-RSCP-DL-PC-RastTDD,
id-Primary-CPICH-Usage-For-Channel-Estimation,
id-PropagationDelay,
id-ProvidedInformation,
id-RANAP-EnhancedRelocationInformationRequest,
id-RANAP-EnhancedRelocationInformationResponse,
id-RANAP-RelocationInformation.
id-ResetIndicator.
id-Released-CN-Domain.
id-EDCH-RLSet-Id,
id-RL-Information-PhyChReconfRgstFDD,
id-RL-Information-PhyChReconfRgstTDD,
id-RL-Information-RL-AdditionRgstFDD,
id-RL-Information-RL-AdditionRgstTDD,
id-RL-Information-RL-DeletionRgst,
id-RL-Information-RL-FailureInd,
id-RL-Information-RL-ReconfPrepFDD,
id-RL-Information-RL-ReconfPrepTDD,
id-RL-Information-RL-RestoreInd,
id-RL-Information-RL-SetupRgstFDD,
id-RL-Information-RL-SetupRgstTDD,
id-RL-InformationItem-RL-CongestInd,
id-RL-InformationItem-DM-Rprt,
id-RL-InformationItem-DM-Rgst,
id-RL-InformationItem-DM-Rsp,
id-RL-InformationItem-RL-PreemptRequiredInd,
id-RL-InformationItem-RL-SetupRqstFDD,
id-RL-InformationList-RL-CongestInd,
id-RL-InformationList-RL-AdditionRgstFDD.
id-RL-InformationList-RL-DeletionRqst,
id-RL-InformationList-RL-PreemptRequiredInd,
id-RL-InformationList-RL-ReconfPrepFDD,
id-RL-InformationResponse-RL-AdditionRspTDD,
id-RL-InformationResponse-RL-ReconfReadyTDD,
id-RL-InformationResponse-RL-ReconfRspTDD,
id-RL-InformationResponse-RL-SetupRspTDD,
id-RL-InformationResponseItem-RL-AdditionRspFDD,
id-RL-InformationResponseItem-RL-ReconfReadyFDD,
id-RL-InformationResponseItem-RL-ReconfRspFDD,
id-RL-InformationResponseItem-RL-SetupRspFDD,
id-RL-InformationResponseList-RL-AdditionRspFDD,
id-RL-InformationResponseList-RL-ReconfReadyFDD,
id-RL-InformationResponseList-RL-ReconfRspFDD,
id-RL-InformationResponseList-RL-SetupRspFDD,
id-RL-ParameterUpdateIndicationFDD-RL-Information-Item,
id-RL-ParameterUpdateIndicationFDD-RL-InformationList,
id-RL-ReconfigurationFailure-RL-ReconfFail,
id-RL-ReconfigurationRequestFDD-RL-InformationList,
```

```
id-RL-ReconfigurationRequestFDD-RL-Information-IEs,
id-RL-ReconfigurationRequestTDD-RL-Information,
id-RL-ReconfigurationResponseTDD-RL-Information,
id-RL-Specific-DCH-Info,
id-RL-Specific-EDCH-Information,
id-RL-Set-InformationItem-DM-Rprt,
id-RL-Set-InformationItem-DM-Rgst,
id-RL-Set-InformationItem-DM-Rsp,
id-RL-Set-Information-RL-FailureInd,
id-RL-Set-Information-RL-RestoreInd,
id-RL-Set-Successful-InformationItem-DM-Fail,
id-RL-Set-Unsuccessful-InformationItem-DM-Fail,
id-RL-Set-Unsuccessful-InformationItem-DM-Fail-Ind.
id-RL-Successful-InformationItem-DM-Fail,
id-RL-Unsuccessful-InformationItem-DM-Fail.
id-RL-Unsuccessful-InformationItem-DM-Fail-Ind.
id-ReportCharacteristics,
id-Reporting-Object-RL-FailureInd,
id-Reporing-Object-RL-RestoreInd,
id-RNC-ID,
id-RxTimingDeviationForTA,
id-S-RNTI,
id-SAI,
id-Secondary-CPICH-Information,
id-Secondary-CPICH-Information-Change,
id-Secondary-Serving-Cell-List,
id-Dual-Band-Secondary-Serving-Cell-List,
id-SixtyfourQAM-DL-SupportIndicator,
id-SFN.
id-SFNReportingIndicator,
id-SNA-Information,
id-SRNC-ID,
id-STTD-SupportIndicator,
id-SuccessfulRL-InformationResponse-RL-AdditionFailureFDD,
id-SuccessfulRL-InformationResponse-RL-SetupFailureFDD,
id-TDD-maxNrDLPhysicalchannels,
id-TDD-Support-8PSK,
id-TDD-Support-PLCCH,
id-timeSlot-ISCP.
id-TimeSlot-RL-SetupRspTDD,
id-TnlOos,
id-TraceDepth,
id-TraceRecordingSessionReference,
id-TraceReference,
id-TransportBearerID,
id-TransportBearerRequestIndicator,
id-TransportLayerAddress,
id-UC-ID,
id-ContextInfoItem-Reset,
id-ContextGroupInfoItem-Reset,
id-Transmission-Gap-Pattern-Sequence-Information,
id-UE-AggregateMaximumBitRate,
id-UEIdentity,
id-UEMeasurementType,
```

```
id-UEMeasurementTimeslotInfoHCR.
id-UEMeasurementTimeslotInfoLCR.
id-UEMeasurementReportCharacteristics.
id-UEMeasurementParameterModAllow,
id-UEMeasurementValueInformation.
id-UE-State.
id-UE-with-enhanced-HS-SCCH-support-indicator,
id-UL-CCTrCH-AddInformation-RL-ReconfPrepTDD.
id-UL-CCTrCH-DeleteInformation-RL-ReconfPrepTDD,
id-UL-CCTrCH-ModifyInformation-RL-ReconfPrepTDD,
id-UL-CCTrCH-InformationDeleteItem-RL-ReconfRqstTDD,
id-UL-CCTrCH-InformationModifyItem-RL-ReconfRqstTDD,
id-UL-CCTrCH-InformationAddList-RL-ReconfPrepTDD,
id-UL-CCTrCH-InformationDeleteList-RL-ReconfPrepTDD,
id-UL-CCTrCH-InformationModifyList-RL-ReconfPrepTDD,
id-UL-CCTrCH-InformationDeleteList-RL-ReconfRgstTDD,
id-UL-CCTrCH-InformationModifyList-RL-ReconfRgstTDD,
id-UL-CCTrCH-InformationItem-RL-SetupRgstTDD,
id-UL-CCTrCH-InformationList-RL-SetupRgstTDD,
id-UL-CCTrCH-InformationListIE-PhyChReconfRgstTDD,
id-UL-CCTrCH-InformationListIE-RL-AdditionRspTDD,
id-UL-CCTrCH-InformationListIE-RL-ReconfReadyTDD,
id-UL-CCTrCH-InformationListIE-RL-SetupRspTDD,
id-UL-DPCH-Information-RL-ReconfPrepFDD.
id-UL-DPCH-Information-RL-ReconfRqstFDD,
id-UL-DPCH-Information-RL-SetupRgstFDD,
id-UL-DPDCHIndicatorEDCH,
id-UL-DPCH-InformationItem-PhyChReconfRgstTDD,
id-UL-DPCH-InformationItem-RL-AdditionRspTDD,
id-UL-DPCH-InformationItem-RL-SetupRspTDD,
id-UL-DPCH-InformationAddListIE-RL-ReconfReadyTDD,
id-UL-DPCH-InformationDeleteListIE-RL-ReconfReadyTDD,
id-UL-DPCH-InformationModifyListIE-RL-ReconfReadyTDD,
id-UL-Physical-Channel-Information-RL-SetupRqstTDD,
id-UL-SIRTarget,
id-URA-ID,
id-URA-Information,
id-UnsuccessfulRL-InformationResponse-RL-AdditionFailureFDD,
id-UnsuccessfulRL-InformationResponse-RL-AdditionFailureTDD,
id-UnsuccessfulRL-InformationResponse-RL-SetupFailureFDD,
id-UnsuccessfulRL-InformationResponse-RL-SetupFailureTDD,
id-USCHs-to-Add.
id-USCH-DeleteList-RL-ReconfPrepTDD,
id-USCH-InformationListIE-RL-AdditionRspTDD,
id-USCH-InformationListIEs-RL-SetupRspTDD,
id-USCH-Information,
id-USCH-ModifvList-RL-ReconfPrepTDD,
id-USCHToBeAddedOrModifiedList-RL-ReconfReadyTDD,
id-DL-Timeslot-ISCP-LCR-Information-RL-SetupRqstTDD,
id-RL-LCR-InformationResponse-RL-SetupRspTDD,
id-UL-CCTrCH-LCR-InformationListIE-RL-SetupRspTDD,
id-UL-DPCH-LCR-InformationItem-RL-SetupRspTDD,
id-DL-CCTrCH-LCR-InformationListIE-RL-SetupRspTDD,
id-DL-DPCH-LCR-InformationItem-RL-SetupRspTDD,
```

```
id-DSCH-LCR-InformationListIEs-RL-SetupRspTDD,
id-USCH-LCR-InformationListIEs-RL-SetupRspTDD.
id-DL-Timeslot-ISCP-LCR-Information-RL-AdditionRgstTDD.
id-RL-LCR-InformationResponse-RL-AdditionRspTDD,
id-UL-CCTrCH-LCR-InformationListIE-RL-AdditionRspTDD,
id-UL-DPCH-LCR-InformationItem-RL-AdditionRspTDD,
id-DL-CCTrCH-LCR-InformationListIE-RL-AdditionRspTDD.
id-DL-DPCH-LCR-InformationItem-RL-AdditionRspTDD,
id-DSCH-LCR-InformationListIEs-RL-AdditionRspTDD,
id-USCH-LCR-InformationListIEs-RL-AdditionRspTDD.
id-UL-DPCH-LCR-InformationAddListIE-RL-ReconfReadyTDD,
id-UL-Timeslot-LCR-InformationModifyList-RL-ReconfReadyTDD,
id-DL-DPCH-LCR-InformationAddListIE-RL-ReconfReadyTDD,
id-DL-Timeslot-LCR-InformationModifyList-RL-ReconfReadyTDD,
id-UL-Timeslot-LCR-InformationList-PhyChReconfRgstTDD,
id-DL-Timeslot-LCR-InformationList-PhyChReconfRgstTDD,
id-timeSlot-ISCP-LCR-List-DL-PC-Rgst-TDD,
id-TSTD-Support-Indicator-RL-SetupRgstTDD,
id-PrimaryCCPCH-RSCP-RL-ReconfPrepTDD,
id-DL-TimeSlot-ISCP-Info-RL-ReconfPrepTDD,
id-DL-Timeslot-ISCP-LCR-Information-RL-ReconfPrepTDD,
id-neighbouringTDDCellMeasurementInformationLCR,
id-UL-SIR-Target-CCTrCH-InformationItem-RL-SetupRspTDD,
id-UL-SIR-Target-CCTrCH-LCR-InformationItem-RL-SetupRspTDD,
id-TrafficClass.
id-UL-Synchronisation-Parameters-LCR,
id-TDD-DL-DPCH-TimeSlotFormatModifyItem-LCR-RL-ReconfReadyTDD,
id-TDD-UL-DPCH-TimeSlotFormatModifyItem-LCR-RL-ReconfReadyTDD,
id-MAChs-ResetIndicator,
id-UL-TimingAdvanceCtrl-LCR,
id-CCTrCH-Maximum-DL-Power-RL-SetupRspTDD,
id-CCTrCH-Minimum-DL-Power-RL-SetupRspTDD,
id-CCTrCH-Maximum-DL-Power-RL-AdditionRspTDD,
id-CCTrCH-Minimum-DL-Power-RL-AdditionRspTDD,
id-CCTrCH-Maximum-DL-Power-RL-ReconfReadvTDD,
id-CCTrCH-Minimum-DL-Power-RL-ReconfReadvTDD,
id-Maximum-DL-Power-TimeslotLCR-InformationModifyItem-RL-ReconfReadyTDD.
id-Minimum-DL-Power-TimeslotLCR-InformationModifyItem-RL-ReconfReadyTDD,
id-DL-CCTrCH-InformationList-RL-ReconfRspTDD,
id-DL-DPCH-InformationModifyItem-LCR-RL-ReconfRspTDD,
id-TDD-TPC-UplinkStepSize-LCR-RL-SetupRqstTDD,
id-UL-CCTrCH-InformationList-RL-AdditionRgstTDD,
id-UL-CCTrCH-InformationItem-RL-AdditionRqstTDD,
id-DL-CCTrCH-InformationList-RL-AdditionRgstTDD,
id-DL-CCTrCH-InformationItem-RL-AdditionRgstTDD,
id-TDD-TPC-UplinkStepSize-InformationAdd-LCR-RL-ReconfPrepTDD,
id-TDD-TPC-UplinkStepSize-InformationModify-LCR-RL-ReconfPrepTDD,
id-TDD-TPC-DownlinkStepSize-InformationAdd-RL-ReconfPrepTDD,
id-TDD-TPC-DownlinkStepSize-InformationModify-RL-ReconfPrepTDD,
id-PrimaryCCPCH-RSCP-Delta,
id-multiple-DedicatedMeasurementValueList-TDD-DM-Rsp,
id-multiple-DedicatedMeasurementValueList-LCR-TDD-DM-Rsp,
id-SynchronisationIndicator,
id-secondary-LCR-CCPCH-Info-TDD,
```

```
id-multiple-HSSICHMeasurementValueList-TDD-DM-Rsp,
id-CellCapabilityContainer-TDD768,
id-neighbouringTDDCellMeasurementInformation768.
id-RL-InformationResponse-RL-SetupRspTDD768,
id-UL-CCTrCH-InformationListIE-RL-SetupRspTDD768,
id-DL-CCTrCH-InformationListIE-RL-SetupRspTDD768,
id-UL-DPCH-InformationItem-RL-SetupRspTDD768.
id-DL-DPCH-InformationItem-RL-SetupRspTDD768,
id-TDD768-minimumSpreadingFactor-UL,
id-TDD768-minimumSpreadingFactor-DL,
id-TDD768-maxNrDLPhysicalchannels,
id-TDD768-maxNrDLPhysicalchannelsTS,
id-RL-InformationResponse-RL-AdditionRspTDD768,
id-UL-CCTrCH-InformationListIE-RL-AdditionRspTDD768,
id-DL-CCTrCH-InformationListIE-RL-AdditionRspTDD768,
id-UL-DPCH-InformationItem-RL-AdditionRspTDD768,
id-DL-DPCH-InformationItem-RL-AdditionRspTDD768,
id-UL-DPCH-InformationAddListIE-RL-ReconfReadyTDD768,
id-UL-Timeslot-InformationModifyList-RL-ReconfReadyTDD768,
id-DL-DPCH-InformationAddListIE-RL-ReconfReadyTDD768,
id-DL-Timeslot-InformationModifyList-RL-ReconfReadyTDD768,
id-secondary-CCPCH-Info-RL-ReconfReadyTDD768,
id-HSPDSCH-Timeslot-InformationList-PhyChReconfRgstTDD768,
id-UL-Timeslot-InformationList-PhyChReconfRgstTDD768.
id-DL-Timeslot-InformationList-PhyChReconfRgstTDD768,
id-multiple-DedicatedMeasurementValueList-TDD768-DM-Rsp.
id-UEMeasurementTimeslotInfo768,
id-DL-DPCH-InformationDeleteList768-RL-ReconfReadyTDD,
id-DPCH-ID768-DM-Rsp,
id-DPCH-ID768-DM-Rgst,
id-DPCH-ID768-DM-Rprt,
id-RxTimingDeviationForTAext,
id-RxTimingDeviationForTA768,
id-E-DCH-Information,
id-E-DCH-Information-Reconfig,
id-E-DCH-Serving-RL-ID,
id-E-DCH-Information-Response,
id-E-DCH-768-Information,
id-E-DCH-768-Information-Reconfig,
id-E-DCH-768-Information-Response,
id-E-DCH-LCR-Information,
id-E-DCH-LCR-Information-Reconfig,
id-E-DCH-LCR-Information-Response,
id-PowerControlGAP,
id-IdleIntervalInformation,
id-NeedforIdleInterval,
id-IdleIntervalConfigurationIndicator.
id-UARFCNforNt,
id-HS-SICH-ID-Extension,
id-HSSICH-Info-DM-Rgst-Extension,
id-UPPCHPositionLCR,
id-Common-EDCH-MAC-d-Flow-Specific-InformationLCR,
id-Enhanced-FACH-Information-ResponseLCR,
id-HSDSCH-PreconfigurationSetup,
```

```
id-HSDSCH-PreconfigurationInfo,
    id-NoOfTargetCellHS-SCCH-Order,
    id-EnhancedHSServingCC-Abort,
    id-GANSS-Time-ID,
    id-Additional-HS-Cell-Information-RL-Setup,
    id-Additional-HS-Cell-Information-Response,
    id-Additional-HS-Cell-Information-RL-Addition,
    id-Additional-HS-Cell-Change-Information-Response,
    id-Additional-HS-Cell-Information-RL-Reconf-Prep,
    id-Additional-HS-Cell-Information-RL-Reconf-Req,
    id-Additional-HS-Cell-RL-Reconf-Response,
    id-Additional-HS-Cell-Information-RL-Param-Upd,
    id-MinimumReducedE-DPDCH-GainFactor,
    id-ContinuousPacketConnectivity-DRX-InformationLCR,
    id-ContinuousPacketConnectivity-DRX-Information-ResponseLCR,
    id-CPC-InformationLCR,
    id-E-DCH-Semi-PersistentScheduling-Information-LCR,
    id-HS-DSCH-Semi-PersistentScheduling-Information-LCR,
    id-HS-DSCH-Semi-PersistentScheduling-Information-ResponseLCR,
    id-E-DCH-Semi-PersistentScheduling-Information-ResponseLCR,
    id-ActivationInformation,
    id-Additional-EDCH-Cell-Information-RL-Setup-Reg,
    id-Additional-EDCH-Cell-Information-Response,
    id-Additional-EDCH-Cell-Information-RL-Add-Reg,
    id-Additional-EDCH-Cell-Information-Response-RLAdd,
    id-Additional-EDCH-Cell-Information-RL-Reconf-Prep,
    id-Additional-EDCH-Cell-Information-RL-Reconf-Reg,
    id-Additional-EDCH-Cell-Information-RL-Param-Upd,
    id-Additional-EDCH-Cell-Information-ResponseRLReconf,
    id-DCH-MeasurementOccasion-Information,
    id-DCH-MeasurementType-Indicator,
    id-Non-Serving-RL-Preconfig-Info,
    id-Non-Serving-RL-Preconfig-Setup,
    id-Non-Serving-RL-Preconfig-Removal
FROM RNSAP-Constants;
-- RADIO LINK SETUP REQUEST FDD
       ***************
RadioLinkSetupRequestFDD ::= SEQUENCE {
    protocolIEs
                                   ProtocolIE-Container
                                                               {{RadioLinkSetupRequestFDD-IEs}},
                                   ProtocolExtensionContainer {{RadioLinkSetupRequestFDD-Extensions}}
    protocolExtensions
                                                                                                                        OPTIONAL.
RadioLinkSetupRequestFDD-IEs RNSAP-PROTOCOL-IES ::= {
    { ID id-SRNC-ID
                                                                                       PRESENCE mandatory }
                                   CRITICALITY reject TYPE RNC-ID
```

```
ID id-S-RNTI
                                                                                        PRESENCE mandatory } |
                                    CRITICALITY reject TYPE S-RNTI
                                                                                    PRESENCE optional } |
     ID id-D-RNTI
                                    CRITICALITY reject TYPE D-RNTI
     ID id-AllowedOueuingTime
                                        CRITICALITY reject TYPE AllowedOueuingTime
                                                                                                PRESENCE optional
     ID id-UL-DPCH-Information-RL-SetupRgstFDD CRITICALITY reject TYPE UL-DPCH-Information-RL-SetupRgstFDD
                                                                                                                 PRESENCE mandatory }
     ID id-DL-DPCH-Information-RL-SetupRgstFDD CRITICALITY reject TYPE DL-DPCH-Information-RL-SetupRgstFDD
                                                                                                                 PRESENCE optional } |
     ID id-DCH-FDD-Information
                                    CRITICALITY reject TYPE DCH-FDD-Information
                                                                                        PRESENCE mandatory } |
     ID id-RL-Information-RL-SetupRgstFDD
                                                CRITICALITY notify TYPE RL-InformationList-RL-SetupRqstFDD
                                                                                                                 PRESENCE mandatory } |
     ID id-Transmission-Gap-Pattern-Sequence-Information
                                                                CRITICALITY reject TYPE Transmission-Gap-Pattern-Sequence-Information
    optional }
    { ID id-Active-Pattern-Sequence-Information CRITICALITY reject TYPE Active-Pattern-Sequence-Information PRESENCE optional },
UL-DPCH-Information-RL-SetupRgstFDD ::= SEQUENCE
    ul-ScramblingCode
                                    UL-ScramblingCode.
    minUL-ChannelisationCodeLength
                                            MinUL-ChannelisationCodeLength,
    maxNrOfUL-DPCHs
                                    MaxNrOfUL-DPCHs
                                                            OPTIONAL
    -- This IE shall be present if minUL-ChannelisationCodeLength equals to 4 -- ,
    ul-PunctureLimit
                                    PunctureLimit,
    ul-TFCS
                                    TFCS,
    ul-DPCCH-SlotFormat
                                    UL-DPCCH-SlotFormat,
    ul-SIRTarget
                                    UL-SIR
                                                    OPTIONAL,
    diversityMode
                                    DiversityMode,
    not-Used-sSDT-CellIdLength
                                    NULL
                                                    OPTIONAL,
    not-Used-s-FieldLength
                                    NULL
                                                    OPTIONAL,
    iE-Extensions
                                    ProtocolExtensionContainer { {UL-DPCH-Information-RL-SetupRgstFDD-ExtIEs} } OPTIONAL,
UL-DPCH-Information-RL-SetupRgstFDD-ExtIEs RNSAP-PROTOCOL-EXTENSION ::= {
                                    CRITICALITY reject
     ID id-DPC-Mode
                                                            EXTENSION DPC-Mode
                                                                                            PRESENCE optional } |
     ID id-UL-DPDCHIndicatorEDCH
                                  CRITICALITY reject
                                                            EXTENSION UL-DPDCHIndicatorEDCH PRESENCE optional },
    . . .
DL-DPCH-Information-RL-SetupRqstFDD ::= SEQUENCE {
    dl-DPCH-SlotFormat
                                    DL-DPCH-SlotFormat,
    nrOfDLchannelisationcodes
                                    NrOfDLchannelisationcodes,
    tFCI-SignallingMode
                                    TFCI-SignallingMode,
    tFCI-Presence
                                    TFCI-Presence
                                                            OPTIONAL
    -- This IE shall be present if DL DPCH Slot Format IE is equal to any of the values from 12 to 16 --,
    multiplexingPosition
                                        MultiplexingPosition,
    powerOffsetInformation
                                        PowerOffsetInformation-RL-SetupRgstFDD,
    fdd-dl-TPC-DownlinkStepSize
                                    FDD-TPC-DownlinkStepSize,
                                    LimitedPowerIncrease,
    limitedPowerIncrease
    innerLoopDLPCStatus
                                    InnerLoopDLPCStatus,
                                    ProtocolExtensionContainer { {DL-DPCH-Information-RL-SetupRqstFDD-ExtIEs} } OPTIONAL,
    iE-Extensions
DL-DPCH-Information-RL-SetupRgstFDD-ExtIEs RNSAP-PROTOCOL-EXTENSION ::= {
```

```
PowerOffsetInformation-RL-SetupRgstFDD ::= SEQUENCE
       pol-ForTFCI-Bits
                                      PowerOffset.
                                      PowerOffset.
       po2-ForTPC-Bits
       po3-ForPilotBits
                                      PowerOffset.
       iE-Extensions
                                      ProtocolExtensionContainer { { PowerOffsetInformation-RL-SetupRgstFDD-ExtIEs} } OPTIONAL,
PowerOffsetInformation-RL-SetupRqstFDD-ExtIEs RNSAP-PROTOCOL-EXTENSION ::= {
RL-InformationList-RL-SetupRqstFDD
                                          ::= SEQUENCE (SIZE (1..maxNrOfRLs)) OF ProtocolIE-Single-Container { {RL-InformationItemIEs-RL-
SetupRqstFDD} }
RL-InformationItemIEs-RL-SetupRqstFDD RNSAP-PROTOCOL-IES ::= {
    PRESENCE mandatory
RL-InformationItem-RL-SetupRqstFDD ::= SEQUENCE {
   rI.-ID
                                  RL-ID,
    c-TD
                                  C-ID.
   firstRLS-indicator
                                  FirstRLS-Indicator.
    frameOffset
                                  FrameOffset,
    chipOffset
                                   ChipOffset,
   propagationDelay
                                  PropagationDelay
                                                          OPTIONAL,
    diversityControlField
                                  DiversityControlField
                                                             OPTIONAL
    -- This IE shall be present if the RL is not the first one in the RL-InformationList-RL-SetupRqstFDD --,
    dl-InitialTX-Power
                                  DL-Power
                                                      OPTIONAL,
   primaryCPICH-EcNo
                                  PrimaryCPICH-EcNo
                                                             OPTIONAL,
   not-Used-sSDT-CellID
                                  NULL
                                                  OPTIONAL,
    transmitDiversityIndicator
                                  TransmitDiversityIndicator
                                                                 OPTIONAL,
    -- This IE shall be present unless Diversity Mode IE in UL DPCH Information group is "none"
                                   ProtocolExtensionContainer { {RL-InformationItem-RL-SetupRgstFDD-ExtIEs} } OPTIONAL.
    iE-Extensions
RL-InformationItem-RL-SetupRqstFDD-ExtIEs RNSAP-PROTOCOL-EXTENSION ::= {
     ID id-Enhanced-PrimaryCPICH-EcNo
                                              CRITICALITY ignore
                                                                      EXTENSION Enhanced-PrimaryCPICH-EcNo
                                                                                                              PRESENCE optional
     ID id-RL-Specific-DCH-Info
                                              CRITICALITY ignore
                                                                      EXTENSION RL-Specific-DCH-Info
                                                                                                              PRESENCE optional
     ID id-DelayedActivation
                                              CRITICALITY reject
                                                                      EXTENSION DelayedActivation
                                                                                                              PRESENCE optional
     ID id-CellPortionID
                                              CRITICALITY ignore
                                                                      EXTENSION CellPortionID
                                                                                                              PRESENCE optional
     ID id-RL-Specific-EDCH-Information
                                              CRITICALITY reject
                                                                      EXTENSION RL-Specific-EDCH-Information
                                                                                                              PRESENCE optional
     ID id-EDCH-RL-Indication
                                              CRITICALITY reject
                                                                      EXTENSION EDCH-RL-Indication
                                                                                                              PRESENCE optional
     ID id-ExtendedPropagationDelay
                                              CRITICALITY ignore
                                                                      EXTENSION ExtendedPropagationDelay
                                                                                                              PRESENCE optional
                                              CRITICALITY reject
                                                                      EXTENSION SynchronisationIndicator
     ID id-SynchronisationIndicator
                                                                                                              PRESENCE optional
     ID id-HSDSCH-PreconfigurationSetup
                                                                      EXTENSION HSDSCH-PreconfigurationSetup
                                              CRITICALITY ignore
                                                                                                              PRESENCE optional }
     ID id-Non-Serving-RL-Preconfig-Setup
                                              CRITICALITY ignore
                                                                      EXTENSION Non-Serving-RL-Preconfig-Setup PRESENCE optional },
RadioLinkSetupRequestFDD-Extensions RNSAP-PROTOCOL-EXTENSION ::= {
```

```
{ ID id-Permanent-NAS-UE-Identity
                                                       CRITICALITY ignore EXTENSION Permanent-NAS-UE-Identity
                                                                                                                                 PRESENCE optional
} |
     ID id-DL-PowerBalancing-Information
                                                       CRITICALITY ignore
                                                                            EXTENSION DL-PowerBalancing-Information
                                                                                                                                 PRESENCE optional | |
     ID id-HSDSCH-FDD-Information
                                                       CRITICALITY reject
                                                                            EXTENSION HSDSCH-FDD-Information
                                                                                                                                 PRESENCE optional
} |
     ID id-HSPDSCH-RL-ID
                                                       CRITICALITY reject EXTENSION RL-ID
                                                                                                                                 PRESENCE
conditional }
    -- This IE shall be present if HS-DSCH Information IE is present.
    { ID id-MBMS-Bearer-Service-List
                                                       CRITICALITY notify
                                                                            EXTENSION MBMS-Bearer-Service-List
                                                                                                                                 PRESENCE
optional }|
    { ID id-EDPCH-Information
                                                                            EXTENSION EDPCH-Information-FDD
                                                       CRITICALITY reject
                                                                                                                                 PRESENCE
optional }|
    { ID id-EDCH-FDD-Information
                                                       CRITICALITY reject
                                                                            EXTENSION EDCH-FDD-Information
                                                                                                                                 PRESENCE
conditional }|
    -- This IE is present if E-DPCH Information IE is present.
    { ID id-Serving-EDCHRL-Id
                                                       CRITICALITY reject EXTENSION EDCH-Serving-RL
                                                                                                                                 PRESENCE
optional }
    -- This IE is present if E-DCHInformation IE is present.
    { ID id-F-DPCH-Information-RL-SetupRgstFDD
                                                       CRITICALITY reject
                                                                            EXTENSION F-DPCH-Information-RL-SetupRgstFDD
                                                                                                                                 PRESENCE optional
    { ID id-Initial-DL-DPCH-TimingAdjustment-Allowed
                                                       CRITICALITY ignore
                                                                            EXTENSION Initial-DL-DPCH-TimingAdjustment-Allowed
                                                                                                                                 PRESENCE optional
} |
    { ID id-DCH-Indicator-For-E-DCH-HSDPA-Operation
                                                       CRITICALITY reject EXTENSION DCH-Indicator-For-E-DCH-HSDPA-Operation
                                                                                                                                 PRESENCE optional
    { ID id-Serving-cell-change-CFN
                                                       CRITICALITY reject
                                                                           EXTENSION CFN
                                                                                                                                 PRESENCE optional
} |
    { ID id-Continuous-Packet-Connectivity-DTX-DRX-Information
                                                                     CRITICALITY reject EXTENSION Continuous-Packet-Connectivity-DTX-DRX-
Information
                                                                                                                                      PRESENCE
optional }
    { ID id-Continuous-Packet-Connectivity-HS-SCCH-Less-Information CRITICALITY reject EXTENSION Continuous-Packet-Connectivity-HS-SCCH-Less-
Information
                                                                                                                                 PRESENCE optional
     ID id-Extended-SRNC-ID
                                                       CRITICALITY reject EXTENSION Extended-RNC-ID
                                                                                                                                 PRESENCE optional
} |
    { ID id-Additional-HS-Cell-Information-RL-Setup
                                                       CRITICALITY reject EXTENSION Additional-HS-Cell-Information-RL-Setup-List
                                                                                                                                      PRESENCE
optional }|
     ID id-UE-AggregateMaximumBitRate CRITICALITY ignore EXTENSION UE-AggregateMaximumBitRate
                                                                                                                                 PRESENCE optional
    { ID id-Additional-EDCH-Cell-Information-RL-Setup-Req
                                                                     CRITICALITY reject EXTENSION Additional-EDCH-Setup-Info
                                                                                                                                      PRESENCE
optional },
    . . .
Additional-HS-Cell-Information-RL-Setup-List ::= SEOUENCE (SIZE (1..maxNrOfHSDSCH-1)) OF Additional-HS-Cell-Information-RL-Setup-ItemIEs
Additional-HS-Cell-Information-RL-Setup-ItemIEs ::=SEQUENCE{
    hSPDSCH-RL-ID
                                                    RL-ID,
    c-ID
                                                    C-ID,
    hS-DSCH-FDD-Secondary-Serving-Information
                                                    HS-DSCH-FDD-Secondary-Serving-Information,
                                    ProtocolExtensionContainer { { Additional-HS-Cell-Information-RL-Setup-ItemIEs-ExtIEs} } OPTIONAL,
    iE-Extensions
    . . .
```

```
Additional-HS-Cell-Information-RL-Setup-ItemIEs-ExtIEs RNSAP-PROTOCOL-EXTENSION ::= {
F-DPCH-Information-RL-SetupRqstFDD ::= SEQUENCE {
   powerOffsetInformation
                                  PowerOffsetInformation-F-DPCH-RL-SetupRqstFDD,
    fdd-dl-TPC-DownlinkStepSize
                                  FDD-TPC-DownlinkStepSize,
   limitedPowerIncrease
                                  LimitedPowerIncrease,
   innerLoopDLPCStatus
                                  InnerLoopDLPCStatus,
                                  ProtocolExtensionContainer { { F-DPCH-Information-RL-SetupRqstFDD-ExtIEs} }
   iE-Extensions
                                                                                                                           OPTIONAL,
F-DPCH-Information-RL-SetupRqstFDD-ExtIEs RNSAP-PROTOCOL-EXTENSION ::= {
     ID id-F-DPCH-SlotFormatSupportRequest
                                              CRITICALITY reject
                                                                                                                     PRESENCE optional } |
                                                                         EXTENSION F-DPCH-SlotFormatSupportRequest
     ID id-F-DPCH-SlotFormat
                                          CRITICALITY ignore EXTENSION F-DPCH-SlotFormat
                                                                                            PRESENCE optional },
   . . .
PowerOffsetInformation-F-DPCH-RL-SetupRqstFDD ::= SEQUENCE {
   po2-ForTPC-Bits
                                  PowerOffset,
   -- This IE shall be ignored by DRNS
                                  ProtocolExtensionContainer { { PowerOffsetInformation-F-DPCH-RL-SetupRqstFDD-ExtIEs} }
   iE-Extensions
                                                                                                                           OPTIONAL,
    . . .
PowerOffsetInformation-F-DPCH-RL-SetupRgstFDD-ExtIEs RNSAP-PROTOCOL-EXTENSION ::= {
      ******************
-- RADIO LINK SETUP REOUEST TDD
         *****************
RadioLinkSetupRequestTDD ::= SEQUENCE {
   protocolIEs
                                  ProtocolIE-Container
                                                             {{RadioLinkSetupRequestTDD-IEs}},
                                  ProtocolExtensionContainer {{RadioLinkSetupRequestTDD-Extensions}}
   protocolExtensions
                                                                                                                     OPTIONAL
RadioLinkSetupRequestTDD-IEs RNSAP-PROTOCOL-IES ::= {
     ID id-SRNC-ID
                                                          CRITICALITY reject TYPE RNC-ID
                                                                                                           PRESENCE mandatory
     ID id-S-RNTI
                                                          CRITICALITY reject TYPE S-RNTI
                                                                                                           PRESENCE mandatory }
     ID id-D-RNTI
                                                          CRITICALITY reject TYPE D-RNTI
                                                                                                           PRESENCE optional }
     ID id-UL-Physical-Channel-Information-RL-SetupRgstTDD CRITICALITY reject TYPE UL-Physical-Channel-Information-RL-SetupRgstTDD
                                                                                                                                               PRESENCE mand
     ID id-DL-Physical-Channel-Information-RL-SetupRgstTDD CRITICALITY reject TYPE DL-Physical-Channel-Information-RL-SetupRgstTDD
                                                                                                                                               PRESENCE mand
     ID id-AllowedQueuingTime
                                                          CRITICALITY reject TYPE AllowedQueuingTime
                                                                                                           PRESENCE optional } |
     ID id-UL-CCTrCH-InformationList-RL-SetupRqstTDD
                                                         CRITICALITY notify TYPE UL-CCTrCH-InformationList-RL-SetupRqstTDD PRESENCE optional
}
```

```
{ ID id-DL-CCTrCH-InformationList-RL-SetupRqstTDD
                                                         CRITICALITY notify TYPE DL-CCTrCH-InformationList-RL-SetupRqstTDD
                                                                                                                            PRESENCE optional
}
     ID id-DCH-TDD-Information
                                                         CRITICALITY reject TYPE DCH-TDD-Information
                                                                                                           PRESENCE optional
     ID id-DSCH-TDD-Information
                                                         CRITICALITY reject TYPE DSCH-TDD-Information
                                                                                                           PRESENCE optional
     ID id-USCH-Information
                                                         CRITICALITY reject TYPE USCH-Information
                                                                                                           PRESENCE optional
     ID id-RL-Information-RL-SetupRgstTDD
                                                         CRITICALITY reject TYPE RL-Information-RL-SetupRgstTDD
                                                                                                                            PRESENCE mandatory
},
    . . .
UL-Physical-Channel-Information-RL-SetupRqstTDD ::= SEQUENCE {
   maxNrTimeslots-UL
                                  MaxNrTimeslots,
   minimumSpreadingFactor-UL
                                  MinimumSpreadingFactor,
   maxNrULPhysicalchannels
                                  MaxNrULPhysicalchannels,
   iE-Extensions
                                  ProtocolExtensionContainer { {UL-Physical-Channel-InformationItem-RL-SetupRgstTDD-ExtIEs} } OPTIONAL,
UL-Physical-Channel-InformationItem-RL-SetupRgstTDD-ExtIEs RNSAP-PROTOCOL-EXTENSION ::= {
    { ID id-TDD-Support-8PSK
                                  CRITICALITY ignore
                                                                                    PRESENCE optional } |
                                                         EXTENSION Support-8PSK
    -- Applicable to 1.28Mcps TDD only
   { ID id-TDD768-minimumSpreadingFactor-UL
                                                  CRITICALITY ignore
                                                                             EXTENSION MinimumSpreadingFactor768
                                                                                                                 PRESENCE optional },
DL-Physical-Channel-Information-RL-SetupRqstTDD ::= SEQUENCE {
   maxNrTimeslots-DL
                                  MaxNrTimeslots,
   minimumSpreadingFactor-DL
                                  MinimumSpreadingFactor,
   maxNrDLPhysicalchannels
                                  MaxNrDLPhysicalchannels,
    iE-Extensions
                                  ProtocolExtensionContainer { {DL-Physical-Channel-InformationItem-RL-SetupRgstTDD-ExtIEs} } OPTIONAL,
    . . .
DL-Physical-Channel-InformationItem-RL-SetupRqstTDD-ExtIEs RNSAP-PROTOCOL-EXTENSION ::= {
     ID id-TDD-maxNrDLPhysicalchannels
                                                  CRITICALITY ignore
                                                                             EXTENSION MaxNrDLPhysicalchannelsTS
                                                                                                                    PRESENCE optional }
    ID id-TDD-Support-8PSK
                                                  CRITICALITY ignore
                                                                             EXTENSION Support-8PSK
                                                                                                                    PRESENCE optional }
    -- Applicable to 1.28Mcps TDD only
     ID id-TDD-Support-PLCCH
                                                                             EXTENSION Support-PLCCH
                                                  CRITICALITY ignore
                                                                                                                    PRESENCE optional
     ID id-TDD768-minimumSpreadingFactor-DL
                                                  CRITICALITY ignore
                                                                             EXTENSION MinimumSpreadingFactor768
                                                                                                                    PRESENCE optional
     ID id-TDD768-maxNrDLPhysicalchannels
                                                  CRITICALITY ignore
                                                                             EXTENSION MaxNrDLPhysicalchannels768
                                                                                                                    PRESENCE optional }
     ID id-TDD768-maxNrDLPhysicalchannelsTS
                                                  CRITICALITY ignore
                                                                             EXTENSION MaxNrDLPhysicalchannelsTS768
                                                                                                                    PRESENCE optional },
    . . .
UL-CCTrCH-InformationList-RL-SetupRgstTDD
                                                  ::= SEOUENCE (SIZE (1..maxNrOfCCTrCHs)) OF ProtocolIE-Single-Container { {UL-CCTrCH-
InformationItemIEs-RL-SetupRqstTDD} }
UL-CCTrCH-InformationItemIEs-RL-SetupRqstTDD RNSAP-PROTOCOL-IES ::= {
    UL-CCTrCH-InformationItem-RL-SetupRqstTDD ::= SEQUENCE {
                                  CCTrCH-ID,
    cCTrCH-ID
    ul-TFCS
                                  TFCS,
```

```
tFCI-Coding
                                 TFCI-Coding,
   ul-PunctureLimit
                                 PunctureLimit.
   iE-Extensions
                                 ProtocolExtensionContainer { {UL-CCTrCH-InformationItem-RL-SetupRgstTDD-ExtIEs} } OPTIONAL,
UL-CCTrCH-InformationItem-RL-SetupRqstTDD-ExtIEs RNSAP-PROTOCOL-EXTENSION ::= {
   { ID id-TDD-TPC-UplinkStepSize-LCR-RL-SetupRqstTDD
                                                       CRITICALITY reject
                                                                              EXTENSION TDD-TPC-UplinkStepSize-LCR
                                                                                                                       PRESENCE optional },
   -- Mandatory for 1.28Mcps TDD, not applicable to 3.84Mcps TDD or 7.68Mcps TDD
   . . .
DL-CCTrCH-InformationList-RL-SetupRgstTDD
                                                ::= SEQUENCE (SIZE (1..maxNrOfCCTrCHs)) OF ProtocolIE-Single-Container { {DL-CCTrCH-
InformationItemIEs-RL-SetupRgstTDD} }
DL-CCTrCH-InformationItemIEs-RL-SetupRgstTDD RNSAP-PROTOCOL-IES ::= {
   DL-CCTrCH-InformationItem-RL-SetupRqstTDD ::= SEQUENCE {
   cCTrCH-ID
                                 CCTrCH-ID,
   dl-TFCS
                                 TFCS,
   tFCI-Coding
                                 TFCI-Coding,
   dl-PunctureLimit
                                 PunctureLimit,
   tdd-TPC-DownlinkStepSize
                                 TDD-TPC-DownlinkStepSize,
   cCTrCH-TPCList
                                 CCTrCH-TPCList-RL-SetupRgstTDD OPTIONAL,
                                 ProtocolExtensionContainer { {DL-CCTrCH-InformationItem-RL-SetupRgstTDD-ExtIEs} } OPTIONAL,
   iE-Extensions
DL-CCTrCH-InformationItem-RL-SetupRqstTDD-ExtIEs RNSAP-PROTOCOL-EXTENSION ::= {
CCTrCH-TPCList-RL-SetupRqstTDD ::= SEQUENCE (SIZE (1..maxNrOfCCTrCHs)) OF CCTrCH-TPCItem-RL-SetupRqstTDD
CCTrCH-TPCItem-RL-SetupRqstTDD
                             ::= SEOUENCE {
   cCTrCH-ID
   iE-Extensions
                                     ProtocolExtensionContainer { { CCTrCH-TPCItem-RL-SetupRgstTDD-ExtIEs} } OPTIONAL,
   . . .
CCTrCH-TPCItem-RL-SetupRqstTDD-ExtIEs RNSAP-PROTOCOL-EXTENSION ::= {
RL-Information-RL-SetupRqstTDD ::= SEQUENCE
   rL-ID
                                 RL-ID,
   c-ID
                                 C-ID,
   frameOffset
                                 FrameOffset,
   specialBurstScheduling
                                 SpecialBurstScheduling,
   primaryCCPCH-RSCP
                                 PrimaryCCPCH-RSCP
                                                        OPTIONAL,
   dL-TimeSlot-ISCP
                                 DL-TimeSlot-ISCP-Info OPTIONAL,
   --for 3.84Mcps TDD and 7.68Mcps TDD only
```

```
ProtocolExtensionContainer { {RL-Information-RL-SetupRqstTDD-ExtIEs} } OPTIONAL,
   iE-Extensions
RL-Information-RL-SetupRqstTDD-ExtIEs RNSAP-PROTOCOL-EXTENSION ::= {
   { ID id-DL-Timeslot-ISCP-LCR-Information-RL-SetupRgstTDD
                                                                                           DL-TimeSlot-ISCP-LCR-Information PRESENCE
                                                          CRITICALITY reject
                                                                                EXTENSION
optional }|
   { ID id-TSTD-Support-Indicator-RL-SetupRgstTDD
                                                          CRITICALITY ignore
                                                                                EXTENSION
                                                                                           TSTD-Support-Indicator
                                                                                                                         PRESENCE
optional }|
   --for 1.28Mcps TDD only
     ID id-RL-Specific-DCH-Info
                                CRITICALITY ignore
                                                      EXTENSION RL-Specific-DCH-Info
                                                                                       PRESENCE optional } |
     ID id-DelayedActivation CRITICALITY reject EXTENSION DelayedActivation PRESENCE optional }
     ID id-UL-Synchronisation-Parameters-LCR
                                                  CRITICALITY reject
                                                                        EXTENSION UL-Synchronisation-Parameters-LCR
                                                                                                                       PRESENCE
   optional | -- Mandatory for 1.28Mcps TDD, Not Applicable to 3.84Mcps TDD or 7.68Mcps TDD
     ID id-PrimaryCCPCH-RSCP-Delta
                                    CRITICALITY ignore
                                                          EXTENSION PrimaryCCPCH-RSCP-Delta
                                                                                              PRESENCE
                                                                                                         optional }|
     ID id-IdleIntervalConfigurationIndicator
                                                                 CRITICALITY ignore EXTENSION NULL
                                                                                                            PRESENCE optional } |
     RadioLinkSetupRequestTDD-Extensions RNSAP-PROTOCOL-EXTENSION ::=
     ID id-Permanent-NAS-UE-Identity
                                                          CRITICALITY ignore
                                                                             EXTENSION Permanent-NAS-UE-Identity
                                                                                                                    PRESENCE optional }
     ID id-HSDSCH-TDD-Information
                                                          CRITICALITY reject
                                                                                                                    PRESENCE optional }
                                                                             EXTENSION HSDSCH-TDD-Information
     ID id-HSPDSCH-RL-ID
                                                          CRITICALITY reject
                                                                                                                    PRESENCE conditional
                                                                             EXTENSION RL-ID
   -- This IE shall be present if HS-DSCH Information IE is present.
     ID id-PDSCH-RL-ID
                                                          CRITICALITY ignore
                                                                                                                    PRESENCE optional } |
                                                                             EXTENSION RL-ID
                                                                                                                    PRESENCE optional }
     ID id-MBMS-Bearer-Service-List
                                                          CRITICALITY notify
                                                                             EXTENSION MBMS-Bearer-Service-List
                                                                                                                    PRESENCE optional }
                                                          CRITICALITY reject
     ID id-E-DCH-Information
                                                                             EXTENSION E-DCH-Information
                                                          CRITICALITY reject
                                                                                                                    PRESENCE optional
     ID id-E-DCH-Serving-RL-ID
                                                                             EXTENSION RL-ID
                                                                                                                    PRESENCE optional
     ID id-E-DCH-768-Information
                                                          CRITICALITY reject
                                                                             EXTENSION E-DCH-768-Information
     ID id-E-DCH-LCR-Information
                                                          CRITICALITY reject
                                                                             EXTENSION E-DCH-LCR-Information
                                                                                                                    PRESENCE optional }
     ID id-Extended-SRNC-ID
                                                          CRITICALITY reject
                                                                             EXTENSION Extended-RNC-ID
                                                                                                                    PRESENCE optional }
     ID id-ContinuousPacketConnectivity-DRX-InformationLCR
                                                          CRITICALITY reject EXTENSION ContinuousPacketConnectivity-DRX-InformationLCR
                                    PRESENCE optional } |
   EXTENSION HS-DSCH-Semi-PersistentScheduling-Information-LCR
   PRESENCE optional }
   { ID id-E-DCH-Semi-PersistentScheduling-Information-LCR CRITICALITY reject EXTENSION E-DCH-Semi-PersistentScheduling-Information-LCR
   PRESENCE optional }
     ID id-RNTI-Allocation-Indicator
                                                          CRITICALITY ignore EXTENSION RNTI-Allocation-Indicator
                                                                                                                    PRESENCE optional }
    { ID id-DCH-MeasurementType-Indicator
                                                          CRITICALITY reject EXTENSION DCH-MeasurementType-Indicator PRESENCE optional },
    **********************
-- RADIO LINK SETUP RESPONSE FDD
     *******************
RadioLinkSetupResponseFDD ::= SEQUENCE {
   protocolIEs
                                ProtocolIE-Container
                                                         {{RadioLinkSetupResponseFDD-IEs}},
                                ProtocolExtensionContainer {{RadioLinkSetupResponseFDD-Extensions}}
   protocolExtensions
                                                                                                               OPTIONAL,
```

```
RadioLinkSetupResponseFDD-IEs RNSAP-PROTOCOL-IES ::= {
    ID id-D-RNTI
                                                         CRITICALITY ignore
                                                                              TYPE D-RNTI
                                                                                                                                PRESENCE optional
     ID id-CN-PS-DomainIdentifier
                                                                              TYPE CN-PS-DomainIdentifier
                                                                                                                                PRESENCE optional
                                                         CRITICALITY ignore
    { ID id-CN-CS-DomainIdentifier
                                                         CRITICALITY ignore
                                                                              TYPE CN-CS-DomainIdentifier
                                                                                                                                PRESENCE optional
    { ID id-RL-InformationResponseList-RL-SetupRspFDD
                                                                              TYPE RL-InformationResponseList-RL-SetupRspFDD
                                                         CRITICALITY ignore
                                                                                                                               PRESENCE mandatory
    { ID id-UL-SIRTarget
                                                         CRITICALITY ignore
                                                                              TYPE UL-SIR
                                                                                                                                PRESENCE optional
    { ID id-CriticalityDiagnostics
                                                         CRITICALITY ignore
                                                                              TYPE CriticalityDiagnostics
                                                                                                                                PRESENCE optional
RL-InformationResponseList-RL-SetupRspFDD
                                                 ::= SEQUENCE (SIZE (1..maxNrOfRLs)) OF ProtocolIE-Single-Container { {RL-
InformationResponseItemIEs-RL-SetupRspFDD} }
RL-InformationResponseItemIEs-RL-SetupRspFDD RNSAP-PROTOCOL-IES ::= {
    { ID id-RL-InformationResponseItem-RL-SetupRspFDD CRITICALITY ignore TYPE RL-InformationResponseItem-RL-SetupRspFDD PRESENCE mandatory
RL-InformationResponseItem-RL-SetupRspFDD ::= SEQUENCE {
    rL-ID
                                     RL-ID,
    rL-Set-ID
                                     RL-Set-ID,
    uRA-Information
                                    URA-Information
                                                         OPTIONAL,
    sAI
                                    SAI,
    qA-Cell
                                     GA-Cell
                                                OPTIONAL,
    qA-AccessPointPosition
                                    GA-AccessPointPosition
    received-total-wide-band-power
                                    Received-total-wide-band-power,
    not-Used-secondary-CCPCH-Info
                                            NULL
                                                         OPTIONAL,
    dl-CodeInformation
                                     FDD-DL-CodeInformation,
    diversitvIndication
                                    DiversityIndication-RL-SetupRspFDD,
    sSDT-SupportIndicator
                                    SSDT-SupportIndicator,
    maxUL-SIR
                                    UL-SIR,
    minUL-SIR
                                    UL-SIR,
    closedlooptimingadjustmentmode
                                    Closedlooptimingadjustmentmode
                                                                             OPTIONAL,
    maximumAllowedULTxPower
                                    MaximumAllowedULTxPower,
    maximumDLTxPower
                                    DL-Power,
    minimumDLTxPower
                                    DL-Power,
    primaryScramblingCode
                                    PrimaryScramblingCode
                                                                             OPTIONAL,
    uL-UARFCN
                                    UARFCN
                                                                             OPTIONAL,
    dL-UARFCN
                                    UARFCN
                                                                             OPTIONAL.
    primaryCPICH-Power
                                     PrimaryCPICH-Power,
    not-Used-dSCHInformationResponse
                                                                             OPTIONAL,
    neighbouring-UMTS-CellInformation
                                        Neighbouring-UMTS-CellInformation
                                                                             OPTIONAL,
    neighbouring-GSM-CellInformation
                                        Neighbouring-GSM-CellInformation
                                                                             OPTIONAL,
                                     PC-Preamble,
    pC-Preamble
    sRB-Delay
                                     SRB-Delay,
    iE-Extensions
                                    ProtocolExtensionContainer { {RL-InformationResponseItem-RL-SetupRspFDD-ExtIEs} } OPTIONAL,
```

```
RL-InformationResponseItem-RL-SetupRspFDD-ExtIEs RNSAP-PROTOCOL-EXTENSION ::= {
     ID id-GA-CellAdditionalShapes
                                                        CRITICALITY ignore EXTENSION GA-CellAdditionalShapes
                                                                                                                                   PRESENCE optional
     ID id-DL-PowerBalancing-ActivationIndicator
                                                        CRITICALITY ignore EXTENSION DL-PowerBalancing-ActivationIndicator
                                                                                                                                   PRESENCE optional
     ID id-HCS-Prio
                                                        CRITICALITY ignore EXTENSION HCS-Prio
                                                                                                                                   PRESENCE optional
} |
     ID id-Primary-CPICH-Usage-For-Channel-Estimation CRITICALITY ignore EXTENSION Primary-CPICH-Usage-For-Channel-Estimation
                                                                                                                                  PRESENCE
optional }
    { ID id-Secondary-CPICH-Information
                                                                                                                                   PRESENCE
                                                        CRITICALITY ignore EXTENSION Secondary-CPICH-Information
optional }
    { ID id-Active-MBMS-Bearer-ServiceFDD-PFL
                                                        CRITICALITY ignore EXTENSION Active-MBMS-Bearer-Service-ListFDD-PFL
                                                                                                                                   PRESENCE
optional }
     ID id-EDCH-RLSet-Id
                                                        CRITICALITY ignore EXTENSION RL-Set-ID
                                                                                                                                   PRESENCE
optional }
    { ID id-EDCH-FDD-DL-ControlChannelInformation
                                                        CRITICALITY ignore EXTENSION EDCH-FDD-DL-ControlChannelInformation
                                                                                                                                   PRESENCE
optional }
     ID id-Initial-DL-DPCH-TimingAdjustment
                                                        CRITICALITY ignore EXTENSION DL-DPCH-TimingAdjustment
                                                                                                                                   PRESENCE optional
} |
     ID id-F-DPCH-SlotFormat
                                                        CRITICALITY ignore EXTENSION F-DPCH-SlotFormat
                                                                                                                                   PRESENCE optional
} |
     ID id-FrameOffset
                                                        CRITICALITY ignore EXTENSION FrameOffset
                                                                                                                                   PRESENCE optional
    { ID id-ChipOffset
                                                        CRITICALITY ignore EXTENSION ChipOffset
                                                                                                                                   PRESENCE optional
} |
     ID id-Neighbouring-E-UTRA-CellInformation
                                                        CRITICALITY ignore EXTENSION Neighbouring-E-UTRA-CellInformation
                                                                                                                                   PRESENCE optional
     ID id-HSDSCH-PreconfigurationInfo
                                                        CRITICALITY ignore EXTENSION HSDSCH-PreconfigurationInfo
                                                                                                                                   PRESENCE optional
     ID id-Non-Serving-RL-Preconfig-Info
                                                        CRITICALITY ignore EXTENSION Non-Serving-RL-Preconfig-Info
                                                                                                                                   PRESENCE optional
DiversityIndication-RL-SetupRspFDD ::= CHOICE {
    combining
                                    Combining-RL-SetupRspFDD,
    nonCombiningOrFirstRL
                                    NonCombiningOrFirstRL-RL-SetupRspFDD
Combining-RL-SetupRspFDD ::= SEQUENCE {
    rL-ID
    iE-Extensions
                                ProtocolExtensionContainer { CombiningItem-RL-SetupRspFDD-ExtIEs} } OPTIONAL,
CombiningItem-RL-SetupRspFDD-ExtIEs RNSAP-PROTOCOL-EXTENSION ::=
     ID id-DCH-InformationResponse
                                            CRITICALITY ignore EXTENSION DCH-InformationResponse
                                                                                                              PRESENCE optional } |
     ID id-EDCH-FDD-InformationResponse
                                            CRITICALITY ignore EXTENSION EDCH-FDD-InformationResponse
                                                                                                              PRESENCE optional },
    . . .
NonCombiningOrFirstRL-RL-SetupRspFDD ::= SEQUENCE {
    dCH-InformationResponse
                                DCH-InformationResponse,
```

```
ProtocolExtensionContainer { { NonCombiningOrFirstRLItem-RL-SetupRspFDD-ExtIEs} } OPTIONAL,
    iE-Extensions
NonCombiningOrFirstRLItem-RL-SetupRspFDD-ExtIEs RNSAP-PROTOCOL-EXTENSION ::=
    {ID id-EDCH-FDD-InformationResponse
                                          CRITICALITY ignore EXTENSION EDCH-FDD-InformationResponse
                                                                                                        PRESENCE optional },
RadioLinkSetupResponseFDD-Extensions RNSAP-PROTOCOL-EXTENSION ::= {
     ID id-HSDSCH-RNTI
                                                                     EXTENSION HSDSCH-RNTI
                                                                                                                 PRESENCE optional }
                                             CRITICALITY ignore
                                                                                                                 PRESENCE optional }
     ID id-HSDSCH-FDD-Information-Response
                                             CRITICALITY ignore
                                                                     EXTENSION HSDSCH-FDD-Information-Response
     ID id-Continuous-Packet-Connectivity-HS-SCCH-Less-Information-Response
                                                                                CRITICALITY ignore
                                                                                                     EXTENSION Continuous-Packet-Connectivity-
HS-SCCH-Less-Information-Response
                                      PRESENCE optional }
     ID id-SixtyfourOAM-DL-SupportIndicator CRITICALITY ignore
                                                                     EXTENSION SixtyfourOAM-DL-SupportIndicator
                                                                                                                 PRESENCE optional } |
     ID id-Additional-HS-Cell-Information-Response CRITICALITY ignore
                                                                        EXTENSION Additional-HS-Cell-Information-Response-List PRESENCE
optional }|
    { ID id-Additional-EDCH-Cell-Information-Response
                                                         CRITICALITY ignore EXTENSION Additional-EDCH-Cell-Information-Response-List
    PRESENCE optional },
Additional-HS-Cell-Information-Response-List ::= SEQUENCE (SIZE (1..maxNrOfHSDSCH-1)) OF Additional-HS-Cell-Information-Response-ItemIEs
Additional-HS-Cell-Information-Response-ItemIEs ::=SEQUENCE{
    hSPDSCH-RL-ID
                                                     RL-ID,
    hSDSCH-RNTI
                                                     HSDSCH-RNTI,
    hS-DSCH-FDD-Secondary-Serving-Information-Response HS-DSCH-FDD-Secondary-Serving-Information-Response,
    sixtyfourOAM-DL-SupportIndicator
                                                     SixtyfourOAM-DL-SupportIndicator
                                                                                       OPTIONAL,
    iE-Extensions
                                  ProtocolExtensionContainer { { Additional-HS-Cell-Information-Response-ItemIEs-ExtIEs} } OPTIONAL,
    . . .
Additional-HS-Cell-Information-Response-ItemIEs-ExtIEs RNSAP-PROTOCOL-EXTENSION ::= {
   -- RADIO LINK SETUP RESPONSE TDD
         ****************
RadioLinkSetupResponseTDD ::= SEQUENCE {
    protocolIEs
                                  ProtocolIE-Container
                                                             {{RadioLinkSetupResponseTDD-IEs}},
    protocolExtensions
                                  ProtocolExtensionContainer {{RadioLinkSetupResponseTDD-Extensions}}
                                                                                                                    OPTIONAL,
RadioLinkSetupResponseTDD-IEs RNSAP-PROTOCOL-IES ::= {
     ID id-D-RNTI
                                                  CRITICALITY ignore TYPE D-RNTI
                                                                                                               PRESENCE optional
     ID id-CN-PS-DomainIdentifier
                                                                                                               PRESENCE optional }
                                                  CRITICALITY ignore TYPE CN-PS-DomainIdentifier
```

ETSI TS 125 423 V9.4.0 (2010-10)

```
ID id-CN-CS-DomainIdentifier
                                                     CRITICALITY ignore TYPE CN-CS-DomainIdentifier
                                                                                                                      PRESENCE optional }
     ID id-RL-InformationResponse-RL-SetupRspTDD
                                                    CRITICALITY ignore TYPE RL-InformationResponse-RL-SetupRspTDD
                                                                                                                     PRESENCE optional }
    --Mandatory for 3.84Mcps TDD only
     ID id-UL-SIRTarget
                                                     CRITICALITY ignore TYPE UL-SIR
                                                                                                                      PRESENCE mandatory }
    ID id-CriticalityDiagnostics
                                                     CRITICALITY ignore TYPE CriticalityDiagnostics
                                                                                                                      PRESENCE optional },
RL-InformationResponse-RL-SetupRspTDD ::= SEQUENCE {
    rI.-ID
                                RL-ID.
    uRA-Information
                                URA-Information
                                                    OPTIONAL,
    SAT
                                SAI,
    gA-Cell
                                GA-Cell
                                            OPTIONAL.
    qA-AccessPointPosition
                                GA-AccessPointPosition OPTIONAL.
    ul-TimeSlot-ISCP-Info
                                UL-TimeSlot-ISCP-Info,
    maxUL-SIR
                                UL-SIR,
    minUL-SIR
                                UL-SIR,
    maximumAllowedULTxPower
                                MaximumAllowedULTxPower,
    maximumDLTxPower
                                DL-Power,
    minimumDLTxPower
                                DL-Power,
    11ARFCNforNt
                                HARFON
                                                     OPTIONAL,
                                                    OPTIONAL,
    cellParameterID
                                CellParameterID
    syncCase
                                SvncCase
                                                    OPTIONAL,
    sCH-TimeSlot
                                SCH-TimeSlot
                                                    OPTIONAL,
    -- This IE shall be present if Sync Case IE is equal to "Case2". --
    sCTD-Indicator
                                SCTD-Indicator OPTIONAL,
    pCCPCH-Power
                                PCCPCH-Power,
    timingAdvanceApplied
                                TimingAdvanceApplied,
    alphaValue
                                AlphaValue,
    ul-PhysCH-SF-Variation
                                UL-PhysCH-SF-Variation,
                                        SynchronisationConfiguration,
    synchronisationConfiguration
    secondary-CCPCH-Info-TDD
                                        Secondary-CCPCH-Info-TDD
                                                                     OPTIONAL,
    ul-CCTrCHInformation
                                        UL-CCTrCHInformationList-RL-SetupRspTDD
                                                                                     OPTIONAL,
    dl-CCTrCHInformation
                                        DL-CCTrCHInformationList-RL-SetupRspTDD
                                                                                     OPTIONAL,
                                        DCH-InformationResponseList-RL-SetupRspTDD OPTIONAL.
    dCH-InformationResponse
                                        DSCH-InformationResponse-RL-SetupRspTDD OPTIONAL,
    dsch-InformationResponse
    usch-InformationResponse
                                        USCH-InformationResponse-RL-SetupRspTDD OPTIONAL,
    neighbouring-UMTS-CellInformation
                                                Neighbouring-UMTS-CellInformation OPTIONAL,
                                                Neighbouring-GSM-CellInformation OPTIONAL,
    neighbouring-GSM-CellInformation
    iE-Extensions
                                    ProtocolExtensionContainer { {RL-InformationResponse-RL-SetupRspTDD-ExtIEs} } OPTIONAL,
RL-InformationResponse-RL-SetupRspTDD-ExtIEs RNSAP-PROTOCOL-EXTENSION ::= {
      ID id-GA-CellAdditionalShapes
                                                     CRITICALITY ignore EXTENSION
                                                                                     GA-CellAdditionalShapes
                                                                                                                           PRESENCE optional
      ID id-HCS-Prio
                                                     CRITICALITY ignore EXTENSION
                                                                                     HCS-Prio
                                                                                                                           PRESENCE optional }
    { ID id-TimeSlot-RL-SetupRspTDD
                                                     CRITICALITY ignore EXTENSION
                                                                                     TimeSlot
                                                                                                                           PRESENCE conditional }
    -- This IE shall be present if Sync Case IE is Case1. --
    { ID id-Neighbouring-E-UTRA-CellInformation
                                                     CRITICALITY ignore EXTENSION Neighbouring-E-UTRA-CellInformation
                                                                                                                           PRESENCE optional },
    . . .
UL-CCTrCHInformationList-RL-SetupRspTDD ::= ProtocolIE-Single-Container {{UL-CCTrCHInformationListIEs-RL-SetupRspTDD}}
```

```
UL-CCTrCHInformationListIEs-RL-SetupRspTDD RNSAP-PROTOCOL-IES ::= {
    { ID id-UL-CCTrCH-InformationListIE-RL-SetupRspTDD CRITICALITY ignore TYPE UL-CCTrCHInformationListIE-RL-SetupRspTDD
                                                                                                                                PRESENCE mandatory }
UL-CCTrCHInformationListIE-RL-SetupRspTDD ::= SEQUENCE (SIZE (1..maxNrOfCCTrCHs)) OF UL-CCTrCHInformationItem-RL-SetupRspTDD
UL-CCTrCHInformationItem-RL-SetupRspTDD ::= SEQUENCE {
    cCTrCH-ID
                               CCTrCH-ID,
    ul-DPCH-Information
                                   UL-DPCH-InformationList-RL-SetupRspTDD
                                                                                OPTIONAL,
                                    ProtocolExtensionContainer { {UL-CCTrCHInformationItem-RL-SetupRspTDD-ExtIEs} } OPTIONAL,
    iE-Extensions
UL-CCTrCHInformationItem-RL-SetupRspTDD-ExtIEs RNSAP-PROTOCOL-EXTENSION ::= {
    {ID id-UL-SIR-Target-CCTrCH-InformationItem-RL-SetupRspTDD
                                                                    CRITICALITY ignore
                                                                                            EXTENSION UL-SIR
                                                                                                                PRESENCE optional },
UL-DPCH-InformationList-RL-SetupRspTDD ::= ProtocolIE-Single-Container { (UL-DPCH-InformationListIEs-RL-SetupRspTDD) }
UL-DPCH-InformationListIEs-RL-SetupRspTDD RNSAP-PROTOCOL-IES ::= {
    { ID id-UL-DPCH-InformationItem-RL-SetupRspTDD
                                                        CRITICALITY ignore TYPE UL-DPCH-InformationItem-RL-SetupRspTDD PRESENCE mandatory
UL-DPCH-InformationItem-RL-SetupRspTDD ::= SEQUENCE
    repetitionPeriod
                                    RepetitionPeriod,
    repetitionLength
                                   RepetitionLength,
    tDD-DPCHOffset
                                   TDD-DPCHOffset,
    uL-Timeslot-Information
                                   UL-Timeslot-Information,
    iE-Extensions
                                   ProtocolExtensionContainer { {UL-DPCH-InformationItem-RL-SetupRspTDD-ExtIEs} } OPTIONAL,
UL-DPCH-InformationItem-RL-SetupRspTDD-ExtIEs RNSAP-PROTOCOL-EXTENSION ::= {
DL-CCTrCHInformationList-RL-SetupRspTDD ::= ProtocolIE-Single-Container {{DL-CCTrCHInformationListIEs-RL-SetupRspTDD}}
DL-CCTrCHInformationListIEs-RL-SetupRspTDD RNSAP-PROTOCOL-IES ::= {
    { ID id-DL-CCTrCH-InformationListIE-RL-SetupRspTDD CRITICALITY ignore TYPE DL-CCTrCHInformationListIE-RL-SetupRspTDD PRESENCE mandatory }
DL-CCTrCHInformationListIE-RL-SetupRspTDD ::= SEQUENCE (SIZE (1..maxNrOfCCTrCHs)) OF DL-CCTrCHInformationItem-RL-SetupRspTDD
DL-CCTrCHInformationItem-RL-SetupRspTDD ::= SEQUENCE {
    cCTrCH-ID
                                    CCTrCH-ID.
    dl-DPCH-Information
                                   DL-DPCH-InformationList-RL-SetupRspTDD
                                                                                OPTIONAL,
    iE-Extensions
                                   ProtocolExtensionContainer { {DL-CCTrCHInformationItem-RL-SetupRspTDD-ExtIEs} } OPTIONAL,
DL-CCTrCHInformationItem-RL-SetupRspTDD-ExtIEs RNSAP-PROTOCOL-EXTENSION ::= {
```

```
ID id-CCTrCH-Maximum-DL-Power-RL-SetupRspTDD CRITICALITY ignore EXTENSION DL-Power PRESENCE optional } | -- this is a DCH type CCTrCH power
     ID id-CCTrCH-Minimum-DL-Power-RL-SetupRspTDD CRITICALITY ignore EXTENSION DL-Power PRESENCE optional }, -- this is a DCH type CCTrCH power
    . . .
DL-DPCH-InformationList-RL-SetupRspTDD ::= ProtocolIE-Single-Container { {DL-DPCH-InformationListIEs-RL-SetupRspTDD} }
DL-DPCH-InformationListIEs-RL-SetupRspTDD RNSAP-PROTOCOL-IES ::= {
    { ID id-DL-DPCH-InformationItem-RL-SetupRspTDD
                                                      CRITICALITY ignore TYPE DL-DPCH-InformationItem-RL-SetupRspTDD PRESENCE mandatory
DL-DPCH-InformationItem-RL-SetupRspTDD ::= SEQUENCE {
    repetitionPeriod
                                   RepetitionPeriod,
   repetitionLength
                                   RepetitionLength,
    tDD-DPCHOffset
                                   TDD-DPCHOffset,
    dL-Timeslot-Information
                                   DL-Timeslot-Information,
                                   ProtocolExtensionContainer { {DL-DPCH-InformationItem-RL-SetupRspTDD-ExtIEs} } OPTIONAL,
   iE-Extensions
DL-DPCH-InformationItem-RL-SetupRspTDD-ExtIEs RNSAP-PROTOCOL-EXTENSION ::= {
DCH-InformationResponseList-RL-SetupRspTDD ::= ProtocolIE-Single-Container {{DCH-InformationResponseListIEs-RL-SetupRspTDD}}
DCH-InformationResponseListIEs-RL-SetupRspTDD RNSAP-PROTOCOL-IES ::= {
    TYPE DCH-InformationResponse PRESENCE mandatory }
DSCH-InformationResponse-RL-SetupRspTDD ::= ProtocolIE-Single-Container {{DSCH-InformationList-RL-SetupRspTDD}}
DSCH-InformationList-RL-SetupRspTDD RNSAP-PROTOCOL-IES ::= {
    { ID id-DSCH-InformationListIEs-RL-SetupRspTDD
                                                      CRITICALITY ignore TYPE DSCH-InformationListIEs-RL-SetupRspTDD PRESENCE mandatory }
DSCH-InformationListIEs-RL-SetupRspTDD ::= SEQUENCE (SIZE(0..maxNoOfDSCHs)) OF DSCHInformationItem-RL-SetupRspTDD
DSCHInformationItem-RL-SetupRspTDD ::= SEQUENCE {
   dsch-ID
                           DSCH-ID,
                                   DSCH-FlowControlInformation,
    dSCH-FlowControlInformation
                           BindingID OPTIONAL,
   bindingID
    transportLayerAddress TransportLayerAddress OPTIONAL,
    transportFormatManagement TransportFormatManagement,
   iE-Extensions
                           ProtocolExtensionContainer { {DSCHInformationItem-RL-SetupRspTDD-ExtIEs} } OPTIONAL.
DSCHInformationItem-RL-SetupRspTDD-ExtIEs RNSAP-PROTOCOL-EXTENSION ::= {
    . . .
USCH-InformationResponse-RL-SetupRspTDD ::= ProtocolIE-Single-Container {{USCH-InformationList-RL-SetupRspTDD}}
```

```
USCH-InformationList-RL-SetupRspTDD RNSAP-PROTOCOL-IES ::= {
     ID id-USCH-InformationListIEs-RL-SetupRspTDD
                                                        CRITICALITY ignore TYPE USCH-InformationListIEs-RL-SetupRspTDD PRESENCE mandatory }
USCH-InformationListIEs-RL-SetupRspTDD ::= SEQUENCE (SIZE(0..maxNoOfUSCHs)) OF USCHInformationItem-RL-SetupRspTDD
USCHInformationItem-RL-SetupRspTDD ::= SEQUENCE {
    usch-ID
                                USCH-ID.
    bindingID
                                BindingID OPTIONAL,
    transportLayerAddress
                                TransportLayerAddress
                                                       OPTIONAL,
    transportFormatManagement
                               TransportFormatManagement,
                                ProtocolExtensionContainer { {USCHInformationItem-RL-SetupRspTDD-ExtIEs} } OPTIONAL,
    iE-Extensions
USCHInformationItem-RL-SetupRspTDD-ExtIEs RNSAP-PROTOCOL-EXTENSION ::= {
RadioLinkSetupResponseTDD-Extensions RNSAP-PROTOCOL-EXTENSION ::= {
    { ID id-RL-LCR-InformationResponse-RL-SetupRspTDD CRITICALITY ignore EXTENSION RL-LCR-InformationResponse-RL-SetupRspTDD
                                                                                                                                     PRESENCE
optional}|
    -- Mandatory for 1.28Mcps TDD only
    { ID id-HSDSCH-RNTI
                                                        CRITICALITY ignore EXTENSION HSDSCH-RNTI
                                                                                                                                  PRESENCE optional
     ID id-HSDSCH-TDD-Information-Response
                                                                                                                                  PRESENCE optional
                                                        CRITICALITY ignore EXTENSION HSDSCH-TDD-Information-Response
} |
    { ID id-DSCH-RNTI
                                                        CRITICALITY ignore EXTENSION DSCH-RNTI
                                                                                                                                  PRESENCE optional
} |
    ID id-Active-MBMS-Bearer-ServiceTDD-PFL
                                                        CRITICALITY ignore EXTENSION Active-MBMS-Bearer-Service-ListTDD-PFL
                                                                                                                                  PRESENCE optional
    { ID id-RL-InformationResponse-RL-SetupRspTDD768
                                                        CRITICALITY ignore EXTENSION RL-InformationResponse-RL-SetupRspTDD768
                                                                                                                                  PRESENCE
optional }
     ID id-E-DCH-Information-Response
                                                                                                                                  PRESENCE optional
                                                        CRITICALITY ignore EXTENSION E-DCH-Information-Response
     ID id-E-DCH-768-Information-Response
                                                        CRITICALITY ignore EXTENSION E-DCH-768-Information-Response
                                                                                                                                  PRESENCE optional
     ID id-E-DCH-LCR-Information-Response
                                                        CRITICALITY ignore EXTENSION E-DCH-LCR-Information-Response
                                                                                                                                  PRESENCE optional
     ID id-ContinuousPacketConnectivity-DRX-Information-ResponseLCR
                                                                        CRITICALITY ignore EXTENSION ContinuousPacketConnectivity-DRX-Information-
ResponseLCR
                    PRESENCE optional }
    { ID id-HS-DSCH-Semi-PersistentScheduling-Information-ResponseLCR
                                                                        CRITICALITY ignore EXTENSION HS-DSCH-Semi-PersistentScheduling-
Information-ResponseLCR
                                PRESENCE optional }
    { ID id-E-DCH-Semi-PersistentScheduling-Information-ResponseLCR
                                                                        CRITICALITY ignore EXTENSION E-DCH-Semi-PersistentScheduling-Information-
                   PRESENCE optional | |
ResponseLCR
    { ID id-E-RNTI-For-FACH
                                                        CRITICALITY ignore EXTENSION E-RNTI
                                                                                                                                  PRESENCE
optional }|
    { ID id-H-RNTI-For-FACH
                                                        CRITICALITY ignore EXTENSION HSDSCH-RNTI
                                                                                                                                  PRESENCE
optional }|
    { ID id-DCH-MeasurementOccasion-Information
                                                        CRITICALITY reject EXTENSION DCH-MeasurementOccasion-Information
                                                                                                                                  PRESENCE
optional },
    . . .
```

```
RL-LCR-InformationResponse-RL-SetupRspTDD ::= SEQUENCE {
    rI.-ID
                               RL-ID.
   uRA-Information
                               URA-Information.
    αNT
                               SAI.
    gA-Cell
                               GA-Cell
                                          OPTIONAL.
   qA-AccessPointPosition
                               GA-AccessPointPosition OPTIONAL,
                              UL-TimeSlot-ISCP-LCR-Info,
    ul-TimeSlot-ISCP-LCR-Info
   maxUL-SIR
                               UL-SIR,
   minUL-STR
                               UL-SIR,
   maximumAllowedULTxPower
                               MaximumAllowedULTxPower,
    maximumDLTxPower
                              DL-Power,
   minimumDLTxPower
                              DL-Power,
    uARFCNforNt
                              UARFCN
                                                      OPTIONAL.
    cellParameterID
                               CellParameterID
                                                      OPTIONAL.
    sCTD-Indicator
                       SCTD-Indicator OPTIONAL,
    pCCPCH-Power
                               PCCPCH-Power,
                               AlphaValue,
    alphaValue
    ul-PhysCH-SF-Variation
                               UL-PhysCH-SF-Variation,
                                          SynchronisationConfiguration,
    synchronisationConfiguration
    secondary-LCR-CCPCH-Info-TDD
                                          Secondary-LCR-CCPCH-Info-TDD
                                                                                         OPTIONAL.
    ul-LCR-CCTrCHInformation
                                          UL-LCR-CCTrCHInformationList-RL-SetupRspTDD
                                                                                         OPTIONAL,
    dl-LCR-CCTrCHInformation
                                          DL-LCR-CCTrCHInformationList-RL-SetupRspTDD
                                                                                         OPTIONAL,
                                          DCH-InformationResponseList-RL-SetupRspTDD
                                                                                         OPTIONAL,
    dCH-InformationResponse
                                          DSCH-LCR-InformationResponse-RL-SetupRspTDD
    dsch-LCR-InformationResponse
                                                                                         OPTIONAL,
                                          USCH-LCR-InformationResponse-RL-SetupRspTDD
    usch-LCR-InformationResponse
                                                                                         OPTIONAL,
    neighbouring-UMTS-CellInformation
                                          Neighbouring-UMTS-CellInformation
                                                                                         OPTIONAL.
   neighbouring-GSM-CellInformation
                                          Neighbouring-GSM-CellInformation
                                                                                         OPTIONAL,
                                          ProtocolExtensionContainer { { RL-LCR-InformationResponseList-RL-SetupRspTDD-ExtIEs} }
    iE-Extensions
                                                                                                                                 OPTIONAL,
RL-LCR-InformationResponseList-RL-SetupRspTDD-ExtIEs RNSAP-PROTOCOL-EXTENSION ::= {
     ID id-GA-CellAdditionalShapes
                                                  CRITICALITY ignore EXTENSION
                                                                                 GA-CellAdditionalShapes
                                                                                                                  PRESENCE optional }
     ID id-HCS-Prio
                                                  CRITICALITY ignore EXTENSION
                                                                                 HCS-Prio
                                                                                                                  PRESENCE optional
     ID id-UL-TimingAdvanceCtrl-LCR
                                                  CRITICALITY ignore EXTENSION
                                                                                 UL-TimingAdvanceCtrl-LCR
                                                                                                                  PRESENCE optional }
    -- Mandatory for 1.28Mcps TDD only
    { ID id-PowerControlGAP
                                                  CRITICALITY ignore EXTENSION
                                                                                 ControlGAP
                                                                                                                  PRESENCE optional } |
    -- Applicable to 1.28Mcps TDD only
    { ID id-SixtyfourQAM-DL-SupportIndicator
                                                  CRITICALITY ignore EXTENSION
                                                                                 SixtyfourQAM-DL-SupportIndicator
                                                                                                                  PRESENCE optional } |
    -- Applicable to 1.28Mcps TDD only
     ID id-Neighbouring-E-UTRA-CellInformation
                                                  CRITICALITY ignore EXTENSION Neighbouring-E-UTRA-CellInformation PRESENCE optional }
    { ID id-IdleIntervalInformation
                                                                                 IdleIntervalInformation
                                                                                                                  PRESENCE optional },
                                                  CRITICALITY ignore EXTENSION
UL-LCR-CCTrCHInformationList-RL-SetupRspTDD ::= ProtocolIE-Single-Container {{UL-LCR-CCTrCHInformationListIEs-RL-SetupRspTDD}}
UL-LCR-CCTrCHInformationListIEs-RL-SetupRspTDD RNSAP-PROTOCOL-IES ::= {
    PRESENCE
mandatory }
UL-LCR-CCTrCHInformationListIE-RL-SetupRspTDD ::= SEQUENCE (SIZE (1..maxNrOfCCTrCHsLCR)) OF UL-LCR-CCTrCHInformationItem-RL-SetupRspTDD
```

```
UL-LCR-CCTrCHInformationItem-RL-SetupRspTDD ::= SEQUENCE {
    cCTrCH-ID
                                CCTrCH-ID.
    ul-DPCH-LCR-Information
                                UL-DPCH-LCR-InformationList-RL-SetupRspTDD
                                                                                OPTIONAL.
    iE-Extensions
                                ProtocolExtensionContainer { {UL-LCR-CCTrCHInformationItem-RL-SetupRspTDD-ExtIEs} } OPTIONAL,
UL-LCR-CCTrCHInformationItem-RL-SetupRspTDD-ExtIEs RNSAP-PROTOCOL-EXTENSION ::= {
    {ID id-UL-SIR-Target-CCTrCH-LCR-InformationItem-RL-SetupRspTDD
                                                                        CRITICALITY ignore
                                                                                                EXTENSION UL-SIR PRESENCE optional },
    . . .
UL-DPCH-LCR-InformationList-RL-SetupRspTDD ::= ProtocolIE-Single-Container { (UL-DPCH-LCR-InformationListIEs-RL-SetupRspTDD) }
UL-DPCH-LCR-InformationListIEs-RL-SetupRspTDD RNSAP-PROTOCOL-IES ::= {
     ID id-UL-DPCH-LCR-InformationItem-RL-SetupRspTDD
                                                            CRITICALITY ignore TYPE UL-DPCH-LCR-InformationItem-RL-SetupRspTDD PRESENCE mandatory
UL-DPCH-LCR-InformationItem-RL-SetupRspTDD ::= SEQUENCE {
    repetitionPeriod
                                    RepetitionPeriod,
    repetitionLength
                                    RepetitionLength,
                                    TDD-DPCHOffset,
    tDD-DPCHOffset
    uL-TimeslotLCR-Information
                                    UL-TimeslotLCR-Information,
    iE-Extensions
                                    ProtocolExtensionContainer { {UL-DPCH-LCR-InformationItem-RL-SetupRspTDD-ExtIEs} } OPTIONAL,
    . . .
UL-DPCH-LCR-InformationItem-RL-SetupRspTDD-ExtIEs RNSAP-PROTOCOL-EXTENSION ::= {
DL-LCR-CCTrCHInformationList-RL-SetupRspTDD ::= ProtocolIE-Single-Container {{DL-LCR-CCTrCHInformationListIEs-RL-SetupRspTDD}}
DL-LCR-CCTrCHInformationListIEs-RL-SetupRspTDD RNSAP-PROTOCOL-IES ::= {
    { ID id-DL-CCTrCH-LCR-InformationListIE-RL-SetupRspTDD CRITICALITY ignore TYPE DL-CCTrCH-LCR-InformationListIE-RL-SetupRspTDD PRESENCE
mandatory }
DL-CCTrCH-LCR-InformationListIE-RL-SetupRspTDD ::= SEQUENCE (SIZE (1..maxNrOfCCTrCHsLCR)) OF DL-CCTrCH-LCR-InformationItem-RL-SetupRspTDD
DL-CCTrCH-LCR-InformationItem-RL-SetupRspTDD ::= SEQUENCE {
    cCTrCH-ID
                                CCTrCH-ID.
    dl-DPCH-LCR-Information
                                DL-DPCH-LCR-InformationList-RL-SetupRspTDD
                                                                                OPTIONAL,
                                ProtocolExtensionContainer { {DL-CCTrCH-LCR-InformationItem-RL-SetupRspTDD-ExtIEs} } OPTIONAL,
    iE-Extensions
    . . .
DL-CCTrCH-LCR-InformationItem-RL-SetupRspTDD-ExtIEs RNSAP-PROTOCOL-EXTENSION ::= {
DL-DPCH-LCR-InformationList-RL-SetupRspTDD ::= ProtocolIE-Single-Container { {DL-DPCH-LCR-InformationListIEs-RL-SetupRspTDD} }
DL-DPCH-LCR-InformationListIEs-RL-SetupRspTDD RNSAP-PROTOCOL-IES ::= {
```

```
ID id-DL-DPCH-LCR-InformationItem-RL-SetupRspTDD
                                                            CRITICALITY ignore TYPE DL-DPCH-LCR-InformationItem-RL-SetupRspTDD PRESENCE mandatory
DL-DPCH-LCR-InformationItem-RL-SetupRspTDD ::= SEQUENCE {
    repetitionPeriod
                                    RepetitionPeriod,
                                    RepetitionLength,
    repetitionLength
    tDD-DPCHOffset
                                    TDD-DPCHOffset,
    dL-Timeslot-LCR-Information
                                    DL-TimeslotLCR-Information,
    tSTD-Indicator
                                    TSTD-Indicator,
                                    ProtocolExtensionContainer { {DL-DPCH-LCR-InformationItem-RL-SetupRspTDD-ExtIEs} } OPTIONAL,
    iE-Extensions
    . . .
DL-DPCH-LCR-InformationItem-RL-SetupRspTDD-ExtIEs RNSAP-PROTOCOL-EXTENSION ::= {
DSCH-LCR-InformationResponse-RL-SetupRspTDD ::= ProtocolIE-Single-Container {{DSCH-LCR-InformationList-RL-SetupRspTDD}}
DSCH-LCR-InformationList-RL-SetupRspTDD RNSAP-PROTOCOL-IES ::= {
    { ID id-DSCH-LCR-InformationListIEs-RL-SetupRspTDD
                                                            CRITICALITY ignore TYPE DSCH-LCR-InformationListIEs-RL-SetupRspTDD PRESENCE mandatory
DSCH-LCR-InformationListIEs-RL-SetupRspTDD ::= SEQUENCE (SIZE(0..maxNoOfDSCHsLCR)) OF DSCH-LCR-InformationItem-RL-SetupRspTDD
DSCH-LCR-InformationItem-RL-SetupRspTDD ::= SEQUENCE {
    dsch-ID
                                        DSCH-ID,
    dSCH-FlowControlInformation
                                        DSCH-FlowControlInformation,
    bindingID
                                        BindingID OPTIONAL,
    transportLayerAddress
                                        TransportLayerAddress OPTIONAL,
    transportFormatManagement
                                        TransportFormatManagement,
                                        ProtocolExtensionContainer { {DSCH-LCR-InformationItem-RL-SetupRspTDD-ExtIEs} } OPTIONAL,
    iE-Extensions
    . . .
DSCH-LCR-InformationItem-RL-SetupRspTDD-ExtIEs RNSAP-PROTOCOL-EXTENSION ::= {
USCH-LCR-InformationResponse-RL-SetupRspTDD ::= ProtocolIE-Single-Container {{USCH-LCR-InformationList-RL-SetupRspTDD}}
USCH-LCR-InformationList-RL-SetupRspTDD RNSAP-PROTOCOL-IES ::= {
    { ID id-USCH-LCR-InformationListIEs-RL-SetupRspTDD
                                                            CRITICALITY ignore TYPE USCH-LCR-InformationListIEs-RL-SetupRspTDD PRESENCE mandatory
USCH-LCR-InformationListIEs-RL-SetupRspTDD ::= SEQUENCE (SIZE(0..maxNoOfUSCHsLCR)) OF USCH-LCR-InformationItem-RL-SetupRspTDD
USCH-LCR-InformationItem-RL-SetupRspTDD ::= SEQUENCE {
    usch-ID
                                USCH-ID,
    bindingID
                                BindingID OPTIONAL,
    transportLayerAddress
                                TransportLayerAddress
                                                       OPTIONAL,
```

```
TransportFormatManagement,
    transportFormatManagement
    iE-Extensions
                                ProtocolExtensionContainer { {USCH-LCR-InformationItem-RL-SetupRspTDD-ExtIEs} } OPTIONAL,
    . . .
USCH-LCR-InformationItem-RL-SetupRspTDD-ExtIEs RNSAP-PROTOCOL-EXTENSION ::= {
RL-InformationResponse-RL-SetupRspTDD768 ::= SEQUENCE {
    rL-ID
                                RL-ID.
    uRA-Information
                                URA-Information
                                                     OPTIONAL,
    sAI
                                SAI.
    qA-Cell
                                GA-Cell
                                            OPTIONAL,
                                GA-AccessPointPosition OPTIONAL,
    qA-AccessPointPosition
    ul-TimeSlot-ISCP-Info
                                UL-TimeSlot-ISCP-Info,
    maxUL-SIR
                                UL-SIR,
    minUL-SIR
                                UL-SIR,
                                MaximumAllowedULTxPower,
    maximumAllowedULTxPower
    maximumDLTxPower
                                DL-Power,
    minimumDLTxPower
                                DL-Power,
    uARFCNforNt
                                UARFCN
                                                     OPTIONAL,
    cellParameterID
                                CellParameterID
                                                     OPTIONAL,
    svncCase
                                SvncCase
                                                     OPTIONAL,
    sCH-TimeSlot
                                SCH-TimeSlot
                                                     OPTIONAL,
    -- This IE shall be present if Sync Case IE is equal to "Case2". --
    sCTD-Indicator
                                SCTD-Indicator OPTIONAL,
    pCCPCH-Power
                                PCCPCH-Power,
    timingAdvanceApplied
                                TimingAdvanceApplied,
                                AlphaValue,
    alphaValue
    ul-PhysCH-SF-Variation
                                UL-PhysCH-SF-Variation,
    synchronisationConfiguration
                                        SynchronisationConfiguration,
    secondary-CCPCH-Info-TDD768
                                         Secondary-CCPCH-Info-TDD768
                                                                         OPTIONAL,
    ul-CCTrCHInformation768
                                        UL-CCTrCHInformationList-RL-SetupRspTDD768
                                                                                         OPTIONAL,
                                        DL-CCTrCHInformationList-RL-SetupRspTDD768
    dl-CCTrCHInformation768
                                                                                         OPTIONAL,
                                        DCH-InformationResponseList-RL-SetupRspTDD OPTIONAL,
    dCH-InformationResponse
    dsch-InformationResponse
                                        DSCH-InformationResponse-RL-SetupRspTDD OPTIONAL,
    usch-InformationResponse
                                        USCH-InformationResponse-RL-SetupRspTDD OPTIONAL,
                                                 Neighbouring-UMTS-CellInformation OPTIONAL,
    neighbouring-UMTS-CellInformation
    neighbouring-GSM-CellInformation
                                                 Neighbouring-GSM-CellInformation OPTIONAL,
    gA-CellAdditionalShapes
                                                 GA-CellAdditionalShapes
                                                                             OPTIONAL,
    hCS-Prio
                                        HCS-Prio
                                                         OPTIONAL.
                                        TimeSlot
    timeSlot-RL-SetupRspTDD
                                                     OPTIONAL,
    -- This IE shall be present if Sync Case IE is Case1. --
                                     ProtocolExtensionContainer { {RL-InformationResponse-RL-SetupRspTDD768-ExtIEs} } OPTIONAL,
    iE-Extensions
RL-InformationResponse-RL-SetupRspTDD768-ExtIEs RNSAP-PROTOCOL-EXTENSION ::=
     ID id-Neighbouring-E-UTRA-CellInformation
                                                         CRITICALITY ignore EXTENSION Neighbouring-E-UTRA-CellInformation
                                                                                                                                     PRESENCE optional
```

```
UL-CCTrCHInformationList-RL-SetupRspTDD768 ::= ProtocolIE-Single-Container {{UL-CCTrCHInformationListIEs-RL-SetupRspTDD768}}
UL-CCTrCHInformationListIEs-RL-SetupRspTDD768 RNSAP-PROTOCOL-IES ::= {
   PRESENCE
mandatory }
UL-CCTrCHInformationListIE-RL-SetupRspTDD768 ::= SEQUENCE (SIZE (1..maxNrOfCCTrCHs)) OF UL-CCTrCHInformationItem-RL-SetupRspTDD768
UL-CCTrCHInformationItem-RL-SetupRspTDD768 ::= SEQUENCE
   cCTrCH-ID
                            CCTrCH-ID,
   ul-DPCH-Information768
                                   UL-DPCH-InformationList-RL-SetupRspTDD768
                                                                             OPTIONAL.
   uL-SIR-Target-CCTrCH-InformationItem-RL-SetupRspTDD768
                                                        UL-SIR
                                                                  OPTIONAL.
                     ProtocolExtensionContainer { {UL-CCTrCHInformationItem-RL-SetupRspTDD768-ExtIEs} } OPTIONAL,
   iE-Extensions
UL-CCTrCHInformationItem-RL-SetupRspTDD768-ExtIEs RNSAP-PROTOCOL-EXTENSION ::= {
UL-DPCH-InformationList-RL-SetupRspTDD768 ::= ProtocolIE-Single-Container { {UL-DPCH-InformationListIEs-RL-SetupRspTDD768} }
UL-DPCH-InformationListIEs-RL-SetupRspTDD768 RNSAP-PROTOCOL-IES ::= {
     ID id-UL-DPCH-InformationItem-RL-SetupRspTDD768
                                                    CRITICALITY ignore TYPE UL-DPCH-InformationItem-RL-SetupRspTDD768 PRESENCE mandatory
UL-DPCH-InformationItem-RL-SetupRspTDD768 ::= SEQUENCE {
   repetitionPeriod
                              RepetitionPeriod,
   repetitionLength
                               RepetitionLength,
   tDD-DPCHOffset
                               TDD-DPCHOffset,
   uL-Timeslot-Information768
                                   UL-Timeslot-Information768,
                               ProtocolExtensionContainer { {UL-DPCH-InformationItem-RL-SetupRspTDD768-ExtIEs} } OPTIONAL,
   iE-Extensions
UL-DPCH-InformationItem-RL-SetupRspTDD768-ExtIEs RNSAP-PROTOCOL-EXTENSION ::= {
DL-CCTrCHInformationList-RL-SetupRspTDD768 ::= ProtocolIE-Single-Container {{DL-CCTrCHInformationListIEs-RL-SetupRspTDD768}}
DL-CCTrCHInformationListIEs-RL-SetupRspTDD768 RNSAP-PROTOCOL-IES ::= {
   mandatory }
DL-CCTrCHInformationListIE-RL-SetupRspTDD768 ::= SEQUENCE (SIZE (1..maxNrOfCCTrCHs)) OF DL-CCTrCHInformationItem-RL-SetupRspTDD768
DL-CCTrCHInformationItem-RL-SetupRspTDD768 ::= SEQUENCE
   cCTrCH-ID
                           CCTrCH-ID,
   dl-DPCH-Information768
                                   DL-DPCH-InformationList-RL-SetupRspTDD768
                                                                             OPTIONAL,
```

```
cCTrCH-Maximum-DL-Power
                                       DL-Power
                                                       OPTIONAL, -- this is a DCH type CCTrCH power
    cCTrCH-Minimum-DL-Power
                                       DL-Power
                                                       OPTIONAL, -- this is a DCH type CCTrCH power
    iE-Extensions
                                   ProtocolExtensionContainer { {DL-CCTrCHInformationItem-RL-SetupRspTDD768-ExtIEs} } OPTIONAL,
DL-CCTrCHInformationItem-RL-SetupRspTDD768-ExtIEs RNSAP-PROTOCOL-EXTENSION ::= {
DL-DPCH-InformationList-RL-SetupRspTDD768 ::= ProtocolIE-Single-Container { {DL-DPCH-InformationListIEs-RL-SetupRspTDD768} }
DL-DPCH-InformationListIEs-RL-SetupRspTDD768 RNSAP-PROTOCOL-IES ::= {
     ID id-DL-DPCH-InformationItem-RL-SetupRspTDD768
                                                           CRITICALITY ignore TYPE DL-DPCH-InformationItem-RL-SetupRspTDD768 PRESENCE mandatory
}
DL-DPCH-InformationItem-RL-SetupRspTDD768 ::= SEQUENCE {
    repetitionPeriod
                                   RepetitionPeriod,
    repetitionLength
                                   RepetitionLength,
    tDD-DPCHOffset
                                   TDD-DPCHOffset,
    dL-Timeslot-Information768
                                   DL-Timeslot-Information768,
                                   ProtocolExtensionContainer { {DL-DPCH-InformationItem-RL-SetupRspTDD768-ExtIEs} } OPTIONAL,
    iE-Extensions
    . . .
DL-DPCH-InformationItem-RL-SetupRspTDD768-ExtIEs RNSAP-PROTOCOL-EXTENSION ::= {
-- RADIO LINK SETUP FAILURE FDD
   ******************
RadioLinkSetupFailureFDD ::= SEQUENCE {
                                   ProtocolIE-Container
                                                              {{RadioLinkSetupFailureFDD-IEs}},
    protocolIEs
                                   ProtocolExtensionContainer {{RadioLinkSetupFailureFDD-Extensions}}
    protocolExtensions
                                                                                                                       OPTIONAL,
    . . .
RadioLinkSetupFailureFDD-IEs RNSAP-PROTOCOL-IES ::= {
     ID id-D-RNTI
                                           CRITICALITY ignore TYPE D-RNTI
                                                                                                    PRESENCE optional }
     ID id-CN-PS-DomainIdentifier
                                           CRITICALITY ignore TYPE CN-PS-DomainIdentifier
                                                                                                    PRESENCE optional
     ID id-CN-CS-DomainIdentifier
                                           CRITICALITY ignore TYPE CN-CS-DomainIdentifier
                                                                                                    PRESENCE optional }
     ID id-CauseLevel-RL-SetupFailureFDD
                                           CRITICALITY ignore TYPE CauseLevel-RL-SetupFailureFDD
                                                                                                   PRESENCE mandatory }
     ID id-UL-SIRTarget
                                           CRITICALITY ignore TYPE UL-SIR
                                                                                                    PRESENCE optional }
     ID id-CriticalityDiagnostics
                                           CRITICALITY ignore TYPE CriticalityDiagnostics
                                                                                                    PRESENCE optional },
    . . .
CauseLevel-RL-SetupFailureFDD ::= CHOICE {
                       GeneralCauseList-RL-SetupFailureFDD,
    generalCause
```

```
rLSpecificCause
                        RLSpecificCauseList-RL-SetupFailureFDD,
GeneralCauseList-RL-SetupFailureFDD ::= SEQUENCE
                                                ProtocolExtensionContainer { { GeneralCauseItem-RL-SetupFailureFDD-ExtIEs} }
    iE-Extensions
                                                                                                                                OPTIONAL,
    . . .
GeneralCauseItem-RL-SetupFailureFDD-ExtIEs RNSAP-PROTOCOL-EXTENSION ::=
RLSpecificCauseList-RL-SetupFailureFDD ::= SEQUENCE {
    unsuccessful-RL-InformationRespList-RL-SetupFailureFDD
                                                                UnsuccessfulRL-InformationResponseList-RL-SetupFailureFDD,
    successful-RL-InformationRespList-RL-SetupFailureFDD
                                                                Successful RL-Information Response List-RL-Setup Failure FDD OPTIONAL,
                                                ProtocolExtensionContainer { { RLSpecificCauseItem-RL-SetupFailureFDD-ExtIEs} } OPTIONAL,
    iE-Extensions
    . . .
RLSpecificCauseItem-RL-SetupFailureFDD-ExtIEs RNSAP-PROTOCOL-EXTENSION ::= {
      ID id-HSDSCH-RNTI
                                                CRITICALITY ignore
                                                                        EXTENSION HSDSCH-RNTI
                                                                                                                       PRESENCE optional }
      ID id-HSDSCH-FDD-Information-Response
                                                CRITICALITY ignore
                                                                        EXTENSION HSDSCH-FDD-Information-Response
                                                                                                                       PRESENCE optional }
                                                                                                           EXTENSION Continuous-Packet-Connectivity-
     ID id-Continuous-Packet-Connectivity-HS-SCCH-Less-Information-Response
                                                                                     CRITICALITY ignore
HS-SCCH-Less-Information-Response
                                        PRESENCE optional } |
      ID id-SixtyfourQAM-DL-SupportIndicator
                                              CRITICALITY ignore
                                                                        EXTENSION SixtyfourOAM-DL-SupportIndicator
                                                                                                                       PRESENCE optional } |
     ID id-Additional-HS-Cell-Information-Response CRITICALITY ignore
                                                                            EXTENSION Additional-HS-Cell-Information-Response-List
optional }|
    { ID id-Additional-EDCH-Cell-Information-Response
                                                            CRITICALITY ignore EXTENSION Additional-EDCH-Cell-Information-Response-List
    PRESENCE optional },
UnsuccessfulRL-InformationResponseList-RL-SetupFailureFDD ::= SEOUENCE (SIZE (1..maxNrOfRLs)) OF ProtocolIE-Single-Container { {UnsuccessfulRL-
InformationResponse-RL-SetupFailureFDD-IEs} }
UnsuccessfulRL-InformationResponse-RL-SetupFailureFDD-IEs RNSAP-PROTOCOL-IES ::= {
    { ID id-UnsuccessfulRL-InformationResponse-RL-SetupFailureFDD
                                                                        CRITICALITY ignore TYPE UnsuccessfulRL-InformationResponse-RL-
SetupFailureFDD
                    PRESENCE mandatory
UnsuccessfulRL-InformationResponse-RL-SetupFailureFDD ::= SEQUENCE {
    rI.-ID
                                RL-ID,
    cause
                                Cause,
    iE-Extensions
                                    ProtocolExtensionContainer { {UnsuccessfulRL-InformationResponse-RL-SetupFailureFDD-ExtIEs} } OPTIONAL,
UnsuccessfulRL-InformationResponse-RL-SetupFailureFDD-ExtIEs RNSAP-PROTOCOL-EXTENSION ::= {
    { ID id-Max-UE-DTX-Cycle
                                    CRITICALITY ignore
                                                            EXTENSION Max-UE-DTX-Cycle
                                                                                                  PRESENCE conditional },
    -- This IE shall be present if the Cause IE is set to "Continuous Packet Connectivity UE DTX Cycle not Available".
```

```
SuccessfulRL-InformationResponseList-RL-SetupFailureFDD ::= SEOUENCE (SIZE (0..maxNrOfRLs-1)) OF ProtocolIE-Single-Container { {SuccessfulRL-
InformationResponse-RL-SetupFailureFDD-IEs}
SuccessfulRL-InformationResponse-RL-SetupFailureFDD-IEs RNSAP-PROTOCOL-IES ::= {
    { ID id-SuccessfulRL-InformationResponse-RL-SetupFailureFDD
                                                                 CRITICALITY ignore TYPE SuccessfulRL-InformationResponse-RL-SetupFailureFDD
    PRESENCE mandatory
SuccessfulRL-InformationResponse-RL-SetupFailureFDD ::= SEQUENCE
    rI.-ID
                                          RL-ID,
    rL-Set-ID
                                          RL-Set-ID,
   uRA-Information
                                          URA-Information
                                                                             OPTIONAL.
    sAI
                                          SAI.
    gA-Cell
                                          GA-Cell
                                                     OPTIONAL.
    qA-AccessPointPosition
                                          GA-AccessPointPosition
                                                                             OPTIONAL,
    received-total-wide-band-power
                                          Received-total-wide-band-power,
    not-Used-secondary-CCPCH-Info
                                                                     OPTIONAL,
                                                 NULL
    dl-CodeInformation
                                          FDD-DL-CodeInformation,
    diversityIndication
                                          DiversityIndication-RL-SetupFailureFDD,
    sSDT-SupportIndicator
                                          SSDT-SupportIndicator,
   maxUL-SIR
                                          UL-SIR,
   minUL-STR
                                          UL-SIR,
    closedlooptimingadiustmentmode
                                          Closedlooptimingadjustmentmode
                                                                             OPTIONAL,
   maximumAllowedULTxPower
                                          MaximumAllowedULTxPower,
    maximumDLTxPower
                                          DL-Power.
    minimumDLTxPower
                                          DL-Power,
    primaryCPICH-Power
                                          PrimaryCPICH-Power,
    primaryScramblingCode
                                          PrimaryScramblingCode
                                                                             OPTIONAL,
    uL-UARFCN
                                          UARFCN
                                                                             OPTIONAL,
    dL-UARFCN
                                          UARECN
                                                                             OPTIONAL,
   not-Used-dSCH-InformationResponse-RL-SetupFailureFDD
                                                                             OPTIONAL,
                                                         NULL
    neighbouring-UMTS-CellInformation
                                          Neighbouring-UMTS-CellInformation
                                                                            OPTIONAL,
    neighbouring-GSM-CellInformation
                                          Neighbouring-GSM-CellInformation
                                                                             OPTIONAL,
   pC-Preamble
                                          PC-Preamble,
    sRB-Delav
                                          SRB-Delav.
    iE-Extensions
                                          ProtocolExtensionContainer { SuccessfulRL-InformationResponse-RL-SetupFailureFDD-ExtIEs} } OPTIONAL,
SuccessfulRL-InformationResponse-RL-SetupFailureFDD-ExtIEs RNSAP-PROTOCOL-EXTENSION ::= {
    { ID id-GA-CellAdditionalShapes
                                                      CRITICALITY ignore EXTENSION GA-CellAdditionalShapes
                                                                                                                             PRESENCE optional
} |
     ID id-DL-PowerBalancing-ActivationIndicator
                                                      CRITICALITY ignore EXTENSION DL-PowerBalancing-ActivationIndicator
                                                                                                                             PRESENCE optional
    { ID id-HCS-Prio
                                                      CRITICALITY ignore EXTENSION HCS-Prio
                                                                                                                             PRESENCE optional
} |
    PRESENCE
optional }
    { ID id-Secondary-CPICH-Information
                                                      CRITICALITY ignore EXTENSION Secondary-CPICH-Information
                                                                                                                             PRESENCE
optional }
    { ID id-Active-MBMS-Bearer-ServiceFDD-PFL
                                                      CRITICALITY ignore EXTENSION Active-MBMS-Bearer-Service-ListFDD-PFL
                                                                                                                             PRESENCE
optional }|
```

```
{ ID id-EDCH-RLSet-Id
                                                      CRITICALITY ignore EXTENSION RL-Set-ID
                                                                                                                              PRESENCE
optional }
    { ID id-EDCH-FDD-DL-ControlChannelInformation
                                                      CRITICALITY ignore EXTENSION EDCH-FDD-DL-ControlChannelInformation
                                                                                                                              PRESENCE
optional }
     ID id-Initial-DL-DPCH-TimingAdjustment
                                                      CRITICALITY ignore EXTENSION DL-DPCH-TimingAdjustment
                                                                                                                              PRESENCE optional
} |
     ID id-Neighbouring-E-UTRA-CellInformation
                                                      CRITICALITY ignore EXTENSION Neighbouring-E-UTRA-CellInformation
                                                                                                                              PRESENCE optional
} |
     ID id-HSDSCH-PreconfigurationInfo
                                                      CRITICALITY ignore EXTENSION HSDSCH-PreconfigurationInfo
                                                                                                                              PRESENCE optional
    { ID id-F-DPCH-SlotFormat
                                                      CRITICALITY ignore EXTENSION F-DPCH-SlotFormat
                                                                                                                              PRESENCE optional
     ID id-Non-Serving-RL-Preconfig-Info
                                                      CRITICALITY ignore EXTENSION Non-Serving-RL-Preconfig-Info
                                                                                                                              PRESENCE optional
DiversityIndication-RL-SetupFailureFDD ::= CHOICE {
    combining
                                  Combining-RL-SetupFailureFDD,
   nonCombiningOrFirstRL
                              NonCombiningOrFirstRL-RL-SetupFailureFDD
Combining-RL-SetupFailureFDD ::= SEQUENCE {
   rL-ID
                              ProtocolExtensionContainer { { CombiningItem-RL-SetupFailureFDD-ExtIEs} } OPTIONAL,
   iE-Extensions
CombiningItem-RL-SetupFailureFDD-ExtIEs RNSAP-PROTOCOL-EXTENSION ::= {
     ID id-DCH-InformationResponse
                                          CRITICALITY ignore EXTENSION DCH-InformationResponse
                                                                                                    PRESENCE optional } |
     ID id-EDCH-FDD-InformationResponse
                                          CRITICALITY ignore EXTENSION EDCH-FDD-InformationResponse
                                                                                                         PRESENCE optional },
NonCombiningOrFirstRL-RL-SetupFailureFDD ::= SEQUENCE {
   dCH-InformationResponse
                                          DCH-InformationResponse,
   iE-Extensions
                                          ProtocolExtensionContainer { { NonCombiningOrFirstRLItem-RL-SetupFailureFDD-ExtIEs} } OPTIONAL,
NonCombiningOrFirstRLItem-RL-SetupFailureFDD-ExtIEs RNSAP-PROTOCOL-EXTENSION ::= {
    { ID id-EDCH-FDD-InformationResponse
                                        CRITICALITY ignore EXTENSION EDCH-FDD-InformationResponse
                                                                                                         PRESENCE optional },
    . . .
RadioLinkSetupFailureFDD-Extensions RNSAP-PROTOCOL-EXTENSION ::= {
     *****************
-- RADIO LINK SETUP FAILURE TDD
__ **********************
```

. . .

```
RadioLinkSetupFailureTDD ::= SEQUENCE {
    protocolIEs
                                    ProtocolIE-Container
                                                               {{RadioLinkSetupFailureTDD-IEs}},
    protocolExtensions
                                    ProtocolExtensionContainer {{RadioLinkSetupFailureTDD-Extensions}}
                                                                                                                         OPTIONAL
RadioLinkSetupFailureTDD-IEs RNSAP-PROTOCOL-IES ::= {
     ID id-CauseLevel-RL-SetupFailureTDD CRITICALITY ignore TYPE CauseLevel-RL-SetupFailureTDD
                                                                                                       PRESENCE mandatory } |
     ID id-CriticalityDiagnostics
                                            CRITICALITY ignore TYPE CriticalityDiagnostics
                                                                                                       PRESENCE optional },
CauseLevel-RL-SetupFailureTDD ::= CHOICE {
                       GeneralCauseList-RL-SetupFailureTDD,
    generalCause
    rLSpecificCause
                       RLSpecificCauseList-RL-SetupFailureTDD,
GeneralCauseList-RL-SetupFailureTDD ::= SEQUENCE {
    cause
                                ProtocolExtensionContainer { { GeneralCauseItem-RL-SetupFailureTDD-ExtIEs} }
    iE-Extensions
                                                                                                                OPTIONAL,
GeneralCauseItem-RL-SetupFailureTDD-ExtIEs RNSAP-PROTOCOL-EXTENSION ::=
RLSpecificCauseList-RL-SetupFailureTDD ::= SEQUENCE {
    unsuccessful-RL-InformationRespItem-RL-SetupFailureTDD
                                                            Unsuccessful-RL-InformationRespItem-RL-SetupFailureTDD,
                                                            ProtocolExtensionContainer { RLSpecificCauseItem-RL-SetupFailureTDD-ExtIEs}
    iE-Extensions
    OPTIONAL,
    . . .
RLSpecificCauseItem-RL-SetupFailureTDD-ExtIEs RNSAP-PROTOCOL-EXTENSION ::= {
    { ID id-SixtyfourOAM-DL-SupportIndicator CRITICALITY ignore
                                                                        EXTENSION SixtyfourOAM-DL-SupportIndicator
                                                                                                                      PRESENCE optional },
Unsuccessful-RL-InformationRespItem-RL-SetupFailureTDD ::= ProtocolIE-Single-Container { {Unsuccessful-RL-InformationRespItemIE-RL-SetupFailureTDD}
Unsuccessful-RL-InformationRespItemIE-RL-SetupFailureTDD RNSAP-PROTOCOL-IES ::=
                                                                            CRITICALITY ignore
    { ID
          id-UnsuccessfulRL-InformationResponse-RL-SetupFailureTDD
                                                                                                TYPE UnsuccessfulRL-InformationResponse-RL-
SetupFailureTDD
                   PRESENCE
                               mandatorv
UnsuccessfulRL-InformationResponse-RL-SetupFailureTDD ::= SEQUENCE {
    rL-ID
                               RL-ID,
    cause
    iE-Extensions
                                ProtocolExtensionContainer { {UnsuccessfulRL-InformationResponse-RL-SetupFailureTDD-ExtIEs} } OPTIONAL,
```

```
UnsuccessfulRL-InformationResponse-RL-SetupFailureTDD-ExtIEs RNSAP-PROTOCOL-EXTENSION ::= {
RadioLinkSetupFailureTDD-Extensions RNSAP-PROTOCOL-EXTENSION ::= {
     ****************
-- RADIO LINK ADDITION REQUEST FDD
  *****************
RadioLinkAdditionRequestFDD ::= SEQUENCE {
   protocolIEs
                          ProtocolIE-Container
                                                           {{RadioLinkAdditionRequestFDD-IEs}},
                                 ProtocolExtensionContainer {{RadioLinkAdditionRequestFDD-Extensions}}
   protocolExtensions
                                                                                                                    OPTIONAL,
RadioLinkAdditionRequestFDD-IEs RNSAP-PROTOCOL-IES ::= {
                                     CRITICALITY reject TYPE UL-SIR
     ID id-UL-SIRTarget
                                                                                  PRESENCE mandatory }
     ID id-RL-InformationList-RL-AdditionRqstFDD CRITICALITY notify TYPE RL-InformationList-RL-AdditionRqstFDD PRESENCE mandatory
    { ID id-Active-Pattern-Sequence-Information CRITICALITY reject TYPE Active-Pattern-Sequence-Information PRESENCE optional },
RL-InformationList-RL-AdditionRqstFDD
                                           ::= SEQUENCE (SIZE (1..maxNrOfRLs-1)) OF ProtocolIE-Single-Container { {RL-Information-RL-
AdditionRqstFDD-IEs} }
RL-Information-RL-AdditionRqstFDD-IEs RNSAP-PROTOCOL-IES ::= {
    { ID id-RL-Information-RL-AdditionRqstFDD CRITICALITY notify TYPE RL-Information-RL-AdditionRqstFDD
                                                                                                      PRESENCE mandatory }
RL-Information-RL-AdditionRgstFDD ::= SEQUENCE {
   rL-ID
                                 RL-ID,
   c-ID
                                 C-ID,
   frameOffset
                                 FrameOffset,
   chipOffset
                                  ChipOffset,
   diversityControlField
                                 DiversityControlField,
                                 PrimaryCPICH-EcNo
   primaryCPICH-EcNo
                                                        OPTIONAL,
   not-Used-sSDT-CellID
                                 NULL
                                                OPTIONAL,
                                 TransmitDiversitvIndicator
   transmitDiversitvIndicator
                                                                OPTIONAL,
   iE-Extensions
                                 ProtocolExtensionContainer { {RL-Information-RL-AdditionRqstFDD-ExtIEs} } OPTIONAL,
RL-Information-RL-AdditionRgstFDD-ExtIEs RNSAP-PROTOCOL-EXTENSION ::= {
     ID id-DLReferencePower CRITICALITY ignore
                                                    EXTENSION DL-Power
                                                                               PRESENCE optional |
     ID id-Enhanced-PrimaryCPICH-EcNo
                                                CRITICALITY ignore EXTENSION Enhanced-PrimaryCPICH-EcNo
                                                                                                               PRESENCE optional }
     ID id-RL-Specific-DCH-Info
                                                CRITICALITY ignore EXTENSION RL-Specific-DCH-Info
                                                                                                               PRESENCE optional }
     ID id-DelayedActivation
                                                CRITICALITY reject EXTENSION DelayedActivation
                                                                                                               PRESENCE optional }
```

```
ID id-RL-Specific-EDCH-Information
                                                 CRITICALITY reject EXTENSION RL-Specific-EDCH-Information
                                                                                                                PRESENCE optional } |
     ID id-EDCH-RL-Indication
                                                 CRITICALITY reject EXTENSION EDCH-RL-Indication
                                                                                                              PRESENCE optional } |
                                                                                                              PRESENCE optional }
     ID id-SynchronisationIndicator
                                                 CRITICALITY ignore EXTENSION SynchronisationIndicator
     ID id-HSDSCH-PreconfigurationSetup
                                                 CRITICALITY ignore EXTENSION HSDSCH-PreconfigurationSetup
                                                                                                                PRESENCE optional } |
     ID id-Non-Serving-RL-Preconfig-Setup
                                                 CRITICALITY ignore EXTENSION Non-Serving-RL-Preconfig-Setup
                                                                                                                PRESENCE optional },
RadioLinkAdditionRequestFDD-Extensions RNSAP-PROTOCOL-EXTENSION ::= {
    ID id-DPC-Mode
                                                     CRITICALITY reject EXTENSION DPC-Mode
                                                                                                                            PRESENCE optional
    ID id-Permanent-NAS-UE-Identity
                                                     CRITICALITY ignore EXTENSION Permanent-NAS-UE-Identity
                                                                                                                            PRESENCE optional
} |
        { ID id-Serving-EDCHRL-Id
                                                     CRITICALITY reject EXTENSION EDCH-Serving-RL
                                                                                                                            PRESENCE
optional }
     ID id-Initial-DL-DPCH-TimingAdjustment-Allowed
                                                     CRITICALITY ignore EXTENSION Initial-DL-DPCH-TimingAdjustment-Allowed
                                                                                                                            PRESENCE optional
    { ID id-HS-DSCH-serving-cell-change-information
                                                     CRITICALITY reject EXTENSION HS-DSCH-serving-cell-change-information
                                                                                                                            PRESENCE optional
} |
     ID id-Serving-cell-change-CFN
                                                     CRITICALITY reject EXTENSION CFN
                                                                                                                            PRESENCE optional
    { ID id-EDPCH-Information
                                                     CRITICALITY reject EXTENSION EDPCH-Information-RLAdditionReg-FDD
                                                                                                                            PRESENCE
optional }
    { ID id-EDCH-FDD-Information
                                                     CRITICALITY reject EXTENSION EDCH-FDD-Information
                                                                                                                            PRESENCE
optional }
    optional }|
    -- This IE shall be present if E-DPCH Information is present
     ID id-UE-AggregateMaximumBitRate
                                                     CRITICALITY ignore EXTENSION UE-AggregateMaximumBitRate
                                                                                                                            PRESENCE optional
    ID id-Additional-EDCH-Cell-Information-RL-Add-Req
                                                         CRITICALITY reject EXTENSION Additional-EDCH-Cell-Information-RL-Add-Req
                                                                                                                                    PRESENCE
optional },
    . . .
Additional-HS-Cell-Information-RL-Addition-List ::= SEQUENCE (SIZE (1..maxNrOfHSDSCH-1)) OF Additional-HS-Cell-Information-RL-Addition-ItemIEs
Additional-HS-Cell-Information-RL-Addition-ItemIEs ::=SEQUENCE{
   hSPDSCH-RL-ID
                                             RL-ID,
   c-ID
                                             C-ID.
   hS-DSCH-FDD-Secondary-Serving-Information HS-DSCH-FDD-Secondary-Serving-Information,
                                  ProtocolExtensionContainer { { Additional-HS-Cell-Information-RL-Addition-ItemIEs-ExtIEs} } OPTIONAL,
   iE-Extensions
    . . .
Additional-HS-Cell-Information-RL-Addition-ItemIEs-ExtIES RNSAP-PROTOCOL-EXTENSION ::= {
Additional-EDCH-Cell-Information-RL-Add-Reg ::=SEQUENCE{
    setup-Or-Addition-Of-EDCH-On-secondary-UL-Frequency
                                                                            Setup-Or-Addition-Of-EDCH-On-secondary-UL-Frequency,
    iE-Extensions
                                  ProtocolExtensionContainer { { Additional-EDCH-Cell-Information-RL-Add-Req-ExtIEs} } OPTIONAL,
```

```
Additional-EDCH-Cell-Information-RL-Add-Req-ExtIEs RNSAP-PROTOCOL-EXTENSION ::= {
Setup-Or-Addition-Of-EDCH-On-secondary-UL-Frequency::= CHOICE {
                  Additional-EDCH-Setup-Info,
   addition
                  Additional-EDCH-Cell-Information-To-Add-List,
EDPCH-Information-RLAdditionReq-FDD::= SEQUENCE {
   maxSet-E-DPDCHs
                                             Max-Set-E-DPDCHs,
   ul-PunctureLimit
                                             PunctureLimit,
   e-TFCS-Information
                                             E-TFCS-Information,
   e-TTI
                                             E-TTI,
   e-DPCCH-PO
                                             E-DPCCH-PO,
   e-RGCH-2-IndexStepThreshold
                                             E-RGCH-2-IndexStepThreshold,
   e-RGCH-3-IndexStepThreshold
                                             E-RGCH-3-IndexStepThreshold,
   hARQ-Info-for-E-DCH
                                             HARQ-Info-for-E-DCH,
                                             ProtocolExtensionContainer { { EDPCH-Information-RLAdditionReq-FDD-ExtIEs} }
   iE-Extensions
                                                                                                                         OPTIONAL,
    . . .
EDPCH-Information-RLAdditionReg-FDD-ExtIES RNSAP-PROTOCOL-EXTENSION ::= {
{ ID id-HSDSCH-Configured-Indicator
                                      CRITICALITY reject EXTENSION HSDSCH-Configured-Indicator
                                                                                                              PRESENCE mandatory \
-- This shall be present for EDPCH configuration with HSDCH
{ ID id-MinimumReducedE-DPDCH-GainFactor
                                                                                                              PRESENCE optional },
                                             CRITICALITY ignore EXTENSION MinimumReducedE-DPDCH-GainFactor
    . . .
__ *******************************
-- RADIO LINK ADDITION REQUEST TDD
  RadioLinkAdditionRequestTDD ::= SEQUENCE {
                                                            {{RadioLinkAdditionRequestTDD-IEs}},
   protocolIEs
                                  ProtocolIE-Container
   protocolExtensions
                                  ProtocolExtensionContainer {{RadioLinkAdditionRequestTDD-Extensions}}
                                                                                                                      OPTIONAL,
RadioLinkAdditionRequestTDD-IES RNSAP-PROTOCOL-IES ::= {
    { ID id-RL-Information-RL-AdditionRgstTDD CRITICALITY reject TYPE RL-Information-RL-AdditionRgstTDD PRESENCE mandatory
    . . .
RL-Information-RL-AdditionRqstTDD ::= SEQUENCE {
   rL-ID
                                  RL-ID,
   c-ID
                                  C-ID,
    frameOffset
                                  FrameOffset,
```

```
diversityControlField
                                  DiversityControlField,
    primaryCCPCH-RSCP
                                  PrimaryCCPCH-RSCP
                                                          OPTIONAL,
    dL-TimeSlot-ISCP-Info
                                   DL-TimeSlot-ISCP-Info
                                                         OPTIONAL.
    --for 3.84Mcps TDD only
    iE-Extensions
                                   ProtocolExtensionContainer { {RL-Information-RL-AdditionRgstTDD-ExtIEs} } OPTIONAL,
RL-Information-RL-AdditionRqstTDD-ExtIEs RNSAP-PROTOCOL-EXTENSION ::= {
    { ID id-DL-Timeslot-ISCP-LCR-Information-RL-AdditionRqstTDD CRITICALITY reject
                                                                                       EXTENSION DL-TimeSlot-ISCP-LCR-Information
                                                                                                                                   PRESENCE
optional }
    --for 1.28Mcps TDD only
    { ID id-RL-Specific-DCH-Info
                                                   CRITICALITY ignore
                                                                           EXTENSION RL-Specific-DCH-Info
                                                                                                                           PRESENCE optional }
     ID id-DelayedActivation
                                                   CRITICALITY reject
                                                                           EXTENSION DelayedActivation
                                                                                                                          PRESENCE optional }
    ID id-UL-Synchronisation-Parameters-LCR
                                                   CRITICALITY reject
                                                                           EXTENSION UL-Synchronisation-Parameters-LCR
                                                                                                                          PRESENCE optional }
    -- Mandatory for 1.28Mcps TDD, Not Applicable to 3.84Mcps TDD or 7.68Mcps TDD
     ID id-PrimaryCCPCH-RSCP-Delta
                                                   CRITICALITY ignore
                                                                           EXTENSION PrimaryCCPCH-RSCP-Delta
                                                                                                                          PRESENCE optional } |
     ID id-IdleIntervalConfigurationIndicator
                                                   CRITICALITY ignore
                                                                           EXTENSION NULL
                                                                                                                          PRESENCE optional },
    . . .
RadioLinkAdditionRequestTDD-Extensions RNSAP-PROTOCOL-EXTENSION ::= {
     ID id-Permanent-NAS-UE-Identity
                                                  CRITICALITY ignore
                                                                             EXTENSION Permanent-NAS-UE-Identity PRESENCE optional }
     ID id-UL-CCTrCH-InformationList-RL-AdditionRqstTDD
                                                         CRITICALITY notify EXTENSION UL-CCTrCH-InformationList-RL-AdditionRqstTDD PRESENCE
optional } |
    { ID id-DL-CCTrCH-InformationList-RL-AdditionRqstTDD
                                                         CRITICALITY notify EXTENSION DL-CCTrCH-InformationList-RL-AdditionRqstTDD PRESENCE
optional }|
     ID id-HSDSCH-TDD-Information
                                                          CRITICALITY reject
                                                                                 EXTENSION HSDSCH-TDD-Information
                                                                                                                        PRESENCE optional
     ID id-HSPDSCH-RL-ID
                                                                                                                        PRESENCE optional
                                                          CRITICALITY reject
                                                                                 EXTENSION RL-ID
     ID id-E-DCH-Information
                                                                                                                        PRESENCE optional
                                                          CRITICALITY reject
                                                                                 EXTENSION E-DCH-Information
                                                                                                                        PRESENCE optional
     ID id-E-DCH-Serving-RL-ID
                                                         CRITICALITY reject
                                                                                 EXTENSION RL-ID
     ID id-E-DCH-768-Information
                                                         CRITICALITY reject
                                                                                                                        PRESENCE optional
                                                                                 EXTENSION E-DCH-768-Information
     ID id-E-DCH-LCR-Information
                                                         CRITICALITY reject
                                                                                 EXTENSION E-DCH-LCR-Information
                                                                                                                        PRESENCE optional
     ID id-ContinuousPacketConnectivity-DRX-InformationLCR
                                                             CRITICALITY reject
                                                                                     EXTENSION ContinuousPacketConnectivity-DRX-InformationLCR
           PRESENCE optional } |
    { ID id-HS-DSCH-Semi-PersistentScheduling-Information-LCR
                                                             CRITICALITY reject
                                                                                     EXTENSION HS-DSCH-Semi-PersistentScheduling-Information-LCR
       PRESENCE optional }
     ID id-E-DCH-Semi-PersistentScheduling-Information-LCR
                                                              CRITICALITY reject
                                                                                     EXTENSION E-DCH-Semi-PersistentScheduling-Information-LCR
       PRESENCE optional }
    { ID id-DCH-MeasurementType-Indicator
                                                          CRITICALITY reject
                                                                                 EXTENSION DCH-MeasurementType-Indicator PRESENCE optional },
                                              ::= SEQUENCE (SIZE (1..maxNrOfCCTrCHs)) OF ProtocolIE-Single-Container { {UL-CCTrCH-
UL-CCTrCH-InformationList-RL-AdditionRqstTDD
InformationItemIEs-RL-AdditionRgstTDD} }
UL-CCTrCH-InformationItemIEs-RL-AdditionRqstTDD RNSAP-PROTOCOL-IES ::= {
    optional},
    . . .
UL-CCTrCH-InformationItem-RL-AdditionRqstTDD ::= SEQUENCE {
                              CCTrCH-ID,
    cCTrCH-ID
```

```
uplinkStepSizeLCR
                            TDD-TPC-UplinkStepSize-LCR
                                                       OPTIONAL,
   -- Applicable to 1.28Mcps TDD only
   iE-Extensions
                            ProtocolExtensionContainer { {UL-CCTrCH-InformationItem-RL-AdditionRgstTDD-ExtIEs} } OPTIONAL,
UL-CCTrCH-InformationItem-RL-AdditionRqstTDD-ExtIEs RNSAP-PROTOCOL-EXTENSION ::= {
                                          ::= SEQUENCE (SIZE (1..maxNrOfCCTrCHs)) OF ProtocolIE-Single-Container { {DL-CCTrCH-
DL-CCTrCH-InformationList-RL-AdditionRqstTDD
InformationItemIEs-RL-AdditionRqstTDD} }
DL-CCTrCH-InformationItemIEs-RL-AdditionRqstTDD RNSAP-PROTOCOL-IES ::= {
   optional},
   . . .
DL-CCTrCH-InformationItem-RL-AdditionRqstTDD ::= SEQUENCE {
   cCTrCH-ID
                            CCTrCH-ID,
   downlinkStepSize
                            TDD-TPC-DownlinkStepSize OPTIONAL,
                            ProtocolExtensionContainer { {DL-CCTrCH-InformationItem-RL-AdditionRgstTDD-ExtIEs} } OPTIONAL,
   iE-Extensions
   . . .
DL-CCTrCH-InformationItem-RL-AdditionRqstTDD-ExtIEs RNSAP-PROTOCOL-EXTENSION ::= {
  ****************
-- RADIO LINK ADDITION RESPONSE FDD
  **********************
RadioLinkAdditionResponseFDD ::= SEQUENCE {
                                                        {{RadioLinkAdditionResponseFDD-IEs}},
   protocolIEs
                                ProtocolIE-Container
                                ProtocolExtensionContainer {{RadioLinkAdditionResponseFDD-Extensions}}
   protocolExtensions
                                                                                                                OPTIONAL,
   . . .
RadioLinkAdditionResponseFDD-IEs RNSAP-PROTOCOL-IES ::= {
   { ID id-RL-InformationResponseList-RL-AdditionRspFDD
                                                     CRITICALITY ignore TYPE RL-InformationResponseList-RL-AdditionRspFDD
                                                                                                                       PRESENCE
mandatory }
   { ID id-CriticalityDiagnostics
                                       CRITICALITY ignore TYPE CriticalityDiagnostics
                                                                                       PRESENCE optional },
   . . .
RL-InformationResponseList-RL-AdditionRspFDD
                                              ::= SEQUENCE (SIZE (1..maxNrOfRLs-1)) OF ProtocolIE-Single-Container { {RL-
InformationResponseItemIEs-RL-AdditionRspFDD} }
RL-InformationResponseItemIEs-RL-AdditionRspFDD RNSAP-PROTOCOL-IES ::= {
```

```
{ ID id-RL-InformationResponseItem-RL-AdditionRspFDD
                                                                CRITICALITY ignore TYPE RL-InformationResponseItem-RL-AdditionRspFDD
mandatory }
RL-InformationResponseItem-RL-AdditionRspFDD ::= SEOUENCE
                                    RL-ID,
    rL-Set-ID
                                    RL-Set-ID,
    uRA-Information
                                    URA-Information
                                                        OPTIONAL,
    SAT
                                    SAT.
    qA-Cell
                                    GA-Cell
                                                OPTIONAL,
    qA-AccessPointPosition
                                    GA-AccessPointPosition OPTIONAL,
    received-total-wide-band-power Received-total-wide-band-power,
    not-Used-secondary-CCPCH-Info
                                            NULL
                                                        OPTIONAL.
    dl-CodeInformation
                                    DL-CodeInformationList-RL-AdditionRspFDD,
    diversityIndication
                                    DiversityIndication-RL-AdditionRspFDD,
    sSDT-SupportIndicator
                                        SSDT-SupportIndicator,
    minUL-SIR
                                        UL-SIR,
                                        UL-SIR,
    maxUL-SIR
    closedlooptimingadjustmentmode
                                        Closedlooptimingadjustmentmode OPTIONAL,
    maximumAllowedULTxPower
                                        MaximumAllowedULTxPower,
    maximumDLTxPower
                                        DL-Power,
    minimumDLTxPower
                                        DL-Power,
                                        Neighbouring-UMTS-CellInformation OPTIONAL,
    neighbouring-UMTS-CellInformation
                                        Neighbouring-GSM-CellInformation OPTIONAL,
    neighbouring-GSM-CellInformation
    pC-Preamble
                                        PC-Preamble.
    sRB-Delay
                                        SRB-Delay,
    primaryCPICH-Power
                                        PrimaryCPICH-Power,
    iE-Extensions
                                        ProtocolExtensionContainer { {RL-InformationResponseItem-RL-AdditionRspFDD-ExtIEs} } OPTIONAL,
RL-InformationResponseItem-RL-AdditionRspFDD-ExtIEs RNSAP-PROTOCOL-EXTENSION ::= {
     ID id-GA-CellAdditionalShapes
                                                    CRITICALITY ignore EXTENSION GA-CellAdditionalShapes
                                                                                                                             PRESENCE optional
     ID id-DL-PowerBalancing-ActivationIndicator
                                                                                                                             PRESENCE optional
                                                    CRITICALITY ignore EXTENSION DL-PowerBalancing-ActivationIndicator
                                                                                                                             PRESENCE optional
     ID id-HCS-Prio
                                                    CRITICALITY ignore EXTENSION HCS-Prio
     ID id-Active-MBMS-Bearer-ServiceFDD-PFL
                                                    CRITICALITY ignore EXTENSION Active-MBMS-Bearer-Service-ListFDD-PFL
                                                                                                                             PRESENCE optional
     ID id-EDCH-RLSet-Id
                                                    CRITICALITY ignore EXTENSION RL-Set-ID
                                                                                                                             PRESENCE optional
     ID id-EDCH-FDD-DL-ControlChannelInformation
                                                    CRITICALITY ignore EXTENSION EDCH-FDD-DL-ControlChannelInformation
                                                                                                                             PRESENCE optional
      ID id-Initial-DL-DPCH-TimingAdjustment
                                                    CRITICALITY ignore EXTENSION DL-DPCH-TimingAdjustment
                                                                                                                             PRESENCE optional
                                                    CRITICALITY ignore EXTENSION F-DPCH-SlotFormat
     ID id-F-DPCH-SlotFormat
                                                                                                                             PRESENCE optional
     ID id-Neighbouring-E-UTRA-CellInformation
                                                    CRITICALITY ignore EXTENSION Neighbouring-E-UTRA-CellInformation
                                                                                                                             PRESENCE optional
     ID id-HSDSCH-PreconfigurationInfo
                                                    CRITICALITY ignore EXTENSION HSDSCH-PreconfigurationInfo
                                                                                                                             PRESENCE optional
     ID id-Non-Serving-RL-Preconfig-Info
                                                    CRITICALITY ignore EXTENSION Non-Serving-RL-Preconfig-Info
                                                                                                                             PRESENCE optional },
    . . .
DL-CodeInformationList-RL-AdditionRspFDD ::= ProtocolIE-Single-Container {{ DL-CodeInformationListIEs-RL-AdditionRspFDD }}
DL-CodeInformationListIEs-RL-AdditionRspFDD RNSAP-PROTOCOL-IES ::= {
     ID id-FDD-DL-CodeInformation CRITICALITY ignore TYPE FDD-DL-CodeInformation
                                                                                        PRESENCE mandatory }
DiversityIndication-RL-AdditionRspFDD ::= CHOICE {
```

```
combining
                                  Combining-RL-AdditionRspFDD,
   nonCombining
                                  NonCombining-RL-AdditionRspFDD
Combining-RL-AdditionRspFDD ::= SEQUENCE {
   rL-ID
                              ProtocolExtensionContainer { { CombiningItem-RL-AdditionRspFDD-ExtIEs} } OPTIONAL,
   iE-Extensions
CombiningItem-RL-AdditionRspFDD-ExtIEs RNSAP-PROTOCOL-EXTENSION ::= {
     ID id-DCH-InformationResponse
                                         CRITICALITY ignore EXTENSION DCH-InformationResponse
                                                                                                  PRESENCE optional }
    ID id-EDCH-FDD-InformationResponse
                                         CRITICALITY ignore EXTENSION EDCH-FDD-InformationResponse
                                                                                                       PRESENCE optional },
NonCombining-RL-AdditionRspFDD ::= SEQUENCE
   dCH-InformationResponse
                                         DCH-InformationResponse,
   iE-Extensions
                                             ProtocolExtensionContainer { NonCombiningItem-RL-AdditionRspFDD-ExtIEs} } OPTIONAL,
NonCombiningItem-RL-AdditionRspFDD-ExtIEs RNSAP-PROTOCOL-EXTENSION ::= {
    { ID id-EDCH-FDD-InformationResponse
                                         CRITICALITY ignore EXTENSION EDCH-FDD-InformationResponse
                                                                                                       PRESENCE optional },
RadioLinkAdditionResponseFDD-Extensions RNSAP-PROTOCOL-EXTENSION ::= {
    { ID id-HS-DSCH-serving-cell-change-informationResponse CRITICALITY ignore EXTENSION HS-DSCH-serving-cell-change-informationResponse
   PRESENCE optional }
    PRESENCE optional } |
   { ID id-MAChs-ResetIndicator
                                                        CRITICALITY ignore EXTENSION MAChs-ResetIndicator
   PRESENCE optional }
    { ID id-Additional-HS-Cell-Change-Information-Response CRITICALITY ignore EXTENSION Additional-HS-Cell-Change-Information-Response-List
   PRESENCE optional }
   { ID id-Additional-EDCH-Cell-Information-Response-RLAdd CRITICALITY ignore EXTENSION Additional-EDCH-Cell-Information-Response-RLAddList
   PRESENCE optional },
Additional-HS-Cell-Change-Information-Response-List ::= SEQUENCE (SIZE (1..maxNrOfHSDSCH-1)) OF Additional-HS-Cell-Change-Information-Response-
ItemIEs
Additional-HS-Cell-Change-Information-Response-ItemIEs ::=SEQUENCE{
   hSPDSCH-RL-ID
                                                            RL-ID.
   hSDSCH-RNTI
                                                            HSDSCH-RNTI,
   hS-DSCH-Secondary-Serving-Cell-Change-Information-Response HS-DSCH-Secondary-Serving-Cell-Change-Information-Response,
   iE-Extensions
                                  ProtocolExtensionContainer { Additional-HS-Cell-Change-Information-Response-ItemIEs-ExtIEs} } OPTIONAL,
   . . .
```

```
Additional-HS-Cell-Change-Information-Response-ItemIEs-ExtIEs
                                                              RNSAP-PROTOCOL-EXTENSION ::= {
__ *********************
-- RADIO LINK ADDITION RESPONSE TDD
  *****************
RadioLinkAdditionResponseTDD ::= SEQUENCE {
   protocolIEs
                                   ProtocolIE-Container
                                                              {{RadioLinkAdditionResponseTDD-IEs}},
   protocolExtensions
                                   ProtocolExtensionContainer {{RadioLinkAdditionResponseTDD-Extensions}}
                                                                                                                          OPTIONAL,
RadioLinkAdditionResponseTDD-IEs RNSAP-PROTOCOL-IES ::= {
    { ID id-RL-InformationResponse-RL-AdditionRspTDD
                                                          CRITICALITY ignore TYPE RL-InformationResponse-RL-AdditionRspTDD PRESENCE optional
    --Mandatory for 3.84Mcps TDD only
    { ID id-CriticalityDiagnostics
                                          CRITICALITY ignore TYPE CriticalityDiagnostics
                                                                                               PRESENCE optional },
RL-InformationResponse-RL-AdditionRspTDD ::= SEQUENCE {
    rL-ID
                                       RL-ID,
    uRA-Information
                                       URA-Information
                                                          OPTIONAL,
    sAI
                                       SAI,
   qA-Cell
                                       GA-Cell
                                                  OPTIONAL,
    gA-AccessPointPosition
                                      GA-AccessPointPosition OPTIONAL,
   ul-TimeSlot-ISCP-Info
                                      UL-TimeSlot-ISCP-Info,
   minUL-SIR
                                      UL-SIR,
   maxUL-SIR
                                      UL-SIR,
   maximumAllowedULTxPower
                                      MaximumAllowedULTxPower,
   maximumDLTxPower
                                      DL-Power,
   minimumDLTxPower
                                      DL-Power,
    pCCPCH-Power
                                       PCCPCH-Power,
    timingAdvanceApplied
                                       TimingAdvanceApplied,
    alphaValue
                                       AlphaValue,
                                       UL-PhysCH-SF-Variation,
    ul-PhysCH-SF-Variation
    synchronisationConfiguration
                                       SynchronisationConfiguration,
    secondary-CCPCH-Info-TDD
                                       Secondary-CCPCH-Info-TDD
                                                                                     OPTIONAL,
    ul-CCTrCHInformation
                                       UL-CCTrCHInformationList-RL-AdditionRspTDD
                                                                                     OPTIONAL,
    dl-CCTrCHInformation
                                       DL-CCTrCHInformationList-RL-AdditionRspTDD
                                                                                     OPTIONAL,
    dCH-Information
                                      DCH-Information-RL-AdditionRspTDD
                                                                                     OPTIONAL,
    dSCH-InformationResponse
                                       DSCH-InformationResponse-RL-AdditionRspTDD
                                                                                     OPTIONAL,
    uSCH-InformationResponse
                                       USCH-InformationResponse-RL-AdditionRspTDD
                                                                                     OPTIONAL,
    neighbouring-UMTS-CellInformation
                                      Neighbouring-UMTS-CellInformation OPTIONAL,
    neighbouring-GSM-CellInformation
                                      Neighbouring-GSM-CellInformation OPTIONAL,
    iE-Extensions
                                       ProtocolExtensionContainer { {RL-InformationResponse-RL-AdditionRspTDD-ExtIEs} } OPTIONAL,
    . . .
```

```
RL-InformationResponse-RL-AdditionRspTDD-ExtIEs RNSAP-PROTOCOL-EXTENSION ::= {
     ID id-GA-CellAdditionalShapes
                                                CRITICALITY ignore EXTENSION GA-CellAdditionalShapes
                                                                                                                     PRESENCE optional }
     ID id-HCS-Prio
                                                 CRITICALITY ignore EXTENSION
                                                                               HCS-Prio
                                                                                                                     PRESENCE optional
     ID id-Neighbouring-E-UTRA-CellInformation
                                                CRITICALITY ignore EXTENSION Neighbouring-E-UTRA-CellInformation
                                                                                                                     PRESENCE optional },
UL-CCTrCHInformationList-RL-AdditionRspTDD ::= ProtocolIE-Single-Container {{UL-CCTrCHInformationListIEs-RL-AdditionRspTDD}}
UL-CCTrCHInformationListIEs-RL-AdditionRspTDD RNSAP-PROTOCOL-IES ::= {
    { ID id-UL-CCTrCH-InformationListIE-RL-AdditionRspTDD CRITICALITY ignore TYPE UL-CCTrCHInformationListIE-RL-AdditionRspTDD
                                                                                                                              PRESENCE
mandatory }
UL-CCTrCHInformationListIE-RL-AdditionRspTDD ::= SEQUENCE (SIZE (1..maxNrOfCCTrCHs)) OF UL-CCTrCHInformationItem-RL-AdditionRspTDD
UL-CCTrCHInformationItem-RL-AdditionRspTDD ::= SEQUENCE {
   cCTrCH-ID
                              CCTrCH-ID,
   ul-DPCH-Information
                                  UL-DPCH-InformationList-RL-AdditionRspTDD
                                  ProtocolExtensionContainer { {UL-CCTrCHInformationItem-RL-AdditionRspTDD-ExtIEs} } OPTIONAL,
   iE-Extensions
   . . .
UL-CCTrCHInformationItem-RL-AdditionRspTDD-ExtIEs RNSAP-PROTOCOL-EXTENSION ::= {
UL-DPCH-InformationList-RL-AdditionRspTDD ::= ProtocolIE-Single-Container { {UL-DPCH-InformationListIEs-RL-AdditionRspTDD} }
UL-DPCH-InformationListIEs-RL-AdditionRspTDD RNSAP-PROTOCOL-IES ::= {
     ID id-UL-DPCH-InformationItem-RL-AdditionRspTDD
                                                     CRITICALITY ignore TYPE UL-DPCH-InformationItem-RL-AdditionRspTDD PRESENCE mandatory
UL-DPCH-InformationItem-RL-AdditionRspTDD ::= SEQUENCE {
   repetitionPeriod
                                 RepetitionPeriod,
   repetitionLength
                                 RepetitionLength,
                                 TDD-DPCHOffset,
   tDD-DPCHOffset
   uL-Timeslot-Information
                                 UL-Timeslot-Information,
   iE-Extensions
                                 ProtocolExtensionContainer { {UL-DPCH-InformationItem-RL-AdditionRspTDD-ExtIEs} } OPTIONAL,
UL-DPCH-InformationItem-RL-AdditionRspTDD-ExtIEs RNSAP-PROTOCOL-EXTENSION ::= {
    . . .
DL-CCTrCHInformationList-RL-AdditionRspTDD ::= ProtocolIE-Single-Container {{DL-CCTrCHInformationListIEs-RL-AdditionRspTDD}}
DL-CCTrCHInformationListIEs-RL-AdditionRspTDD RNSAP-PROTOCOL-IES ::= {
    PRESENCE
mandatory }
```

```
DL-CCTrCHInformationListIE-RL-AdditionRspTDD ::= SEQUENCE (SIZE (1..maxNrOfCCTrCHs)) OF DL-CCTrCHInformationItem-RL-AdditionRspTDD
DL-CCTrCHInformationItem-RL-AdditionRspTDD ::= SEQUENCE {
    cCTrCH-ID
                                CCTrCH-ID.
    dl-DPCH-Information
                                    DL-DPCH-InformationList-RL-AdditionRspTDD
                                                                                     OPTIONAL.
                                    ProtocolExtensionContainer { {DL-CCTrCHInformationItem-RL-AdditionRspTDD-ExtIEs} } OPTIONAL,
    iE-Extensions
DL-CCTrCHInformationItem-RL-AdditionRspTDD-ExtIEs RNSAP-PROTOCOL-EXTENSION ::=
    { ID id-CCTrCH-Maximum-DL-Power-RL-AdditionRspTDD
                                                            CRITICALITY ignore
                                                                                                            PRESENCE optional \ | -- this is a DCH
                                                                                     EXTENSION DL-Power
type CCTrCH power
    { ID id-CCTrCH-Minimum-DL-Power-RL-AdditionRspTDD
                                                            CRITICALITY ignore
                                                                                                            PRESENCE optional }, -- this is a DCH
                                                                                     EXTENSION DL-Power
type CCTrCH power
DL-DPCH-InformationList-RL-AdditionRspTDD ::= ProtocolIE-Single-Container { {DL-DPCH-InformationListIEs-RL-AdditionRspTDD} }
DL-DPCH-InformationListIEs-RL-AdditionRspTDD RNSAP-PROTOCOL-IES ::= {
      ID id-DL-DPCH-InformationItem-RL-AdditionRspTDD
                                                            CRITICALITY ignore TYPE DL-DPCH-InformationItem-RL-AdditionRspTDD PRESENCE mandatory
DL-DPCH-InformationItem-RL-AdditionRspTDD ::= SEQUENCE {
    repetitionPeriod
                                    RepetitionPeriod,
    repetitionLength
                                    RepetitionLength,
    tDD-DPCHOffset
                                    TDD-DPCHOffset,
    dL-Timeslot-Information
                                    DL-Timeslot-Information,
                                    ProtocolExtensionContainer { {DL-DPCH-InformationItem-RL-AdditionRspTDD-ExtIEs} } OPTIONAL,
    iE-Extensions
    . . .
DL-DPCH-InformationItem-RL-AdditionRspTDD-ExtIEs RNSAP-PROTOCOL-EXTENSION ::= {
DCH-Information-RL-AdditionRspTDD ::= SEQUENCE {
    diversityIndication
                                        DiversityIndication-RL-AdditionRspTDD,
                                    ProtocolExtensionContainer { { DCH-Information-RL-AdditionRspTDD-ExtIEs} } OPTIONAL,
    iE-Extensions
DCH-Information-RL-AdditionRspTDD-ExtIEs RNSAP-PROTOCOL-EXTENSION ::= {
DiversityIndication-RL-AdditionRspTDD ::= CHOICE {
                    Combining-RL-AdditionRspTDD,
    combining
                   NonCombining-RL-AdditionRspTDD
    nonCombining
Combining-RL-AdditionRspTDD ::= SEQUENCE {
```

```
rL-ID
   iE-Extensions
                              ProtocolExtensionContainer { { CombiningItem-RL-AdditionRspTDD-ExtIEs} } OPTIONAL,
CombiningItem-RL-AdditionRspTDD-ExtIEs RNSAP-PROTOCOL-EXTENSION ::= {
   { ID id-DCH-InformationResponse
                                         CRITICALITY ignore EXTENSION DCH-InformationResponse
                                                                                                 PRESENCE optional },
   . . .
NonCombining-RL-AdditionRspTDD ::= SEQUENCE
   dCH-InformationResponse
                             DCH-InformationResponse,
   iE-Extensions
                                  ProtocolExtensionContainer { { NonCombiningItem-RL-AdditionRspTDD-ExtIEs} } OPTIONAL,
NonCombiningItem-RL-AdditionRspTDD-ExtIEs RNSAP-PROTOCOL-EXTENSION ::= {
DSCH-InformationResponse-RL-AdditionRspTDD ::= ProtocolIE-Single-Container {{DSCH-InformationListIEs-RL-AdditionRspTDD}}
DSCH-InformationListIEs-RL-AdditionRspTDD RNSAP-PROTOCOL-IES ::= {
    PRESENCE mandatory
DSCH-InformationListIE-RL-AdditionRspTDD ::= SEQUENCE (SIZE(0..maxNoOfDSCHs)) OF DSCHInformationItem-RL-AdditionRspTDD
DSCHInformationItem-RL-AdditionRspTDD ::= SEQUENCE {
   dsch-ID
                         DSCH-ID,
   transportFormatManagement TransportFormatManagement,
   dSCH-FlowControlInformation
                                 DSCH-FlowControlInformation,
   diversityIndication
                         DiversityIndication-RL-AdditionRspTDD2 OPTIONAL,
   -- diversityIndication present, if CHOICE = nonCombining
                         ProtocolExtensionContainer { {DSCHInformationItem-RL-AdditionRspTDD-ExtIEs} } OPTIONAL,
   iE-Extensions
DSCHInformationItem-RL-AdditionRspTDD-ExtIEs RNSAP-PROTOCOL-EXTENSION ::= {
DiversityIndication-RL-AdditionRspTDD2 ::= SEQUENCE {
                         BindingID OPTIONAL,
   bindingID
   transportLayerAddress TransportLayerAddress OPTIONAL,
                         ProtocolExtensionContainer { {DiversityIndication-RL-AdditionRspTDD2-ExtIEs} } OPTIONAL,
   iE-Extensions
   . . .
DiversityIndication-RL-AdditionRspTDD2-ExtIEs RNSAP-PROTOCOL-EXTENSION ::= {
   . . .
USCH-InformationResponse-RL-AdditionRspTDD ::= ProtocolIE-Single-Container {{USCH-InformationListIEs-RL-AdditionRspTDD}}
```

```
USCH-InformationListIEs-RL-AdditionRspTDD RNSAP-PROTOCOL-IES ::= {
     ID id-USCH-InformationListIE-RL-AdditionRspTDD
                                                       CRITICALITY ignore TYPE USCH-InformationListIE-RL-AdditionRspTDD
                                                                                                                             PRESENCE mandatory }
USCH-InformationListIE-RL-AdditionRspTDD ::= SEQUENCE (SIZE(0..maxNoOfUSCHs)) OF USCHInformationItem-RL-AdditionRspTDD
USCHInformationItem-RL-AdditionRspTDD ::= SEQUENCE {
    uSCH-ID
                           USCH-ID,
    transportFormatManagement TransportFormatManagement,
                           DiversityIndication-RL-AdditionRspTDD2 OPTIONAL,
    diversityIndication
    -- diversityIndication present, if CHOICE = nonCombining
                            ProtocolExtensionContainer { {USCHInformationItem-RL-AdditionRspTDD-ExtIEs} } OPTIONAL,
    iE-Extensions
USCHInformationItem-RL-AdditionRspTDD-ExtIEs RNSAP-PROTOCOL-EXTENSION ::= {
RadioLinkAdditionResponseTDD-Extensions RNSAP-PROTOCOL-EXTENSION ::= {
    { ID id-RL-LCR-InformationResponse-RL-AdditionRspTDD
                                                            CRITICALITY ignore
                                                                                    EXTENSION
                                                                                                RL-LCR-InformationResponse-RL-AdditionRspTDD
    PRESENCE optional }
    --Mandatory for 1.28Mcps TDD only
    { ID id-Active-MBMS-Bearer-ServiceTDD-PFL
                                                            CRITICALITY ignore
                                                                                    EXTENSION Active-MBMS-Bearer-Service-ListTDD-PFL
    PRESENCE optional } |
    { ID id-HSDSCH-TDD-Information-Response
                                                            CRITICALITY ignore
                                                                                    EXTENSION HSDSCH-TDD-Information-Response
    PRESENCE optional } |
    { ID id-DSCH-RNTI
                                                            CRITICALITY ignore
                                                                                    EXTENSION DSCH-RNTI
    PRESENCE optional } |
    { ID id-RL-InformationResponse-RL-AdditionRspTDD768
                                                            CRITICALITY ignore
                                                                                    EXTENSION RL-InformationResponse-RL-AdditionRspTDD768
        PRESENCE optional |
    { ID id-E-DCH-Information-Response
                                                            CRITICALITY ignore
                                                                                    EXTENSION E-DCH-Information-Response
    PRESENCE optional }
    { ID id-E-DCH-768-Information-Response
                                                            CRITICALITY ignore
                                                                                    EXTENSION E-DCH-768-Information-Response
    PRESENCE optional }
    { ID id-E-DCH-LCR-Information-Response
                                                            CRITICALITY ignore
                                                                                    EXTENSION E-DCH-LCR-Information-Response
    PRESENCE optional }
    { ID id-ContinuousPacketConnectivity-DRX-Information-ResponseLCR
                                                                                    CRITICALITY ignore
                                                                                                                       EXTENSION
ContinuousPacketConnectivity-DRX-Information-ResponseLCR
                                                                    PRESENCE optional }|
     ID id-HS-DSCH-Semi-PersistentScheduling-Information-ResponseLCR
                                                                            CRITICALITY ignore
                                                                                                                    EXTENSION HS-DSCH-Semi-
PersistentScheduling-Information-ResponseLCR
                                                        PRESENCE optional
    { ID id-E-DCH-Semi-PersistentScheduling-Information-ResponseLCR
                                                                        CRITICALITY ignore
                                                                                                  EXTENSION E-DCH-Semi-PersistentScheduling-
Information-ResponseLCR
                               PRESENCE optional |
    { ID id-DCH-MeasurementOccasion-Information
                                                            CRITICALITY reject
                                                                                    EXTENSION DCH-MeasurementOccasion-Information
    PRESENCE optional }.
RL-LCR-InformationResponse-RL-AdditionRspTDD ::= SEQUENCE
    rL-ID
                                RL-ID,
    uRA-Information
                                URA-Information,
    sAI
                                SAI,
    qA-Cell
                                GA-Cell
                                            OPTIONAL,
    gA-AccessPointPosition
                                GA-AccessPointPosition OPTIONAL,
```

```
ul-TimeSlot-ISCP-LCR-Info
                             UL-TimeSlot-ISCP-LCR-Info,
   maxUL-SIR
                             UL-SIR.
   minUL-SIR
                             UL-SIR.
   pCCPCH-Power
                             PCCPCH-Power,
   maximumAllowedULTxPower
                             MaximumAllowedULTxPower.
   maximumDLTxPower
                             DL-Power,
   minimumDLTxPower
                             DL-Power,
   alphaValue
                             AlphaValue,
   ul-PhysCH-SF-Variation
                             UL-PhysCH-SF-Variation,
                                     SynchronisationConfiguration,
   synchronisationConfiguration
   secondary-LCR-CCPCH-Info-TDD
                                     Secondary-LCR-CCPCH-Info-TDD
                                                                                     OPTIONAL,
   ul-CCTrCH-LCR-Information
                                     UL-CCTrCH-LCR-InformationList-RL-AdditionRspTDD
                                                                                     OPTIONAL,
   dl-CCTrCH-LCR-Information
                                     DL-CCTrCH-LCR-InformationList-RL-AdditionRspTDD
                                                                                     OPTIONAL.
   dCH-InformationResponse
                                     DCH-InformationResponseList-RL-AdditionRspTDD
                                                                                     OPTIONAL.
   dsch-LCR-InformationResponse
                                     DSCH-LCR-InformationResponse-RL-AdditionRspTDD OPTIONAL,
   usch-LCR-InformationResponse
                                         USCH-LCR-InformationResponse-RL-AdditionRspTDD OPTIONAL,
   neighbouring-UMTS-CellInformation
                                            Neighbouring-UMTS-CellInformation OPTIONAL,
   neighbouring-GSM-CellInformation
                                            Neighbouring-GSM-CellInformation
                                                                                      OPTIONAL,
                                            iE-Extensions
   OPTIONAL,
    . . .
RL-LCR-InformationResponseList-RL-AdditionRspTDD-ExtIEs RNSAP-PROTOCOL-EXTENSION ::=
     ID id-GA-CellAdditionalShapes
                                                CRITICALITY ignore EXTENSION GA-CellAdditionalShapes
                                                                                                                    PRESENCE optional }
     ID id-HCS-Prio
                                                CRITICALITY ignore EXTENSION
                                                                              HCS-Prio
                                                                                                                    PRESENCE optional
     ID id-UL-TimingAdvanceCtrl-LCR
                                                CRITICALITY ignore EXTENSION
                                                                             UL-TimingAdvanceCtrl-LCR
                                                                                                                    PRESENCE optional }
   -- Mandatory for 1.28Mcps TDD only
   { ID id-PowerControlGAP
                                                                                                                    PRESENCE optional }
                                                CRITICALITY ignore EXTENSION ControlGAP
   -- Applicable to 1.28Mcps TDD only
   { ID id-UARFCNforNt
                                                CRITICALITY ignore
                                                                  EXTENSION UARFON
                                                                                                                    PRESENCE optional } |
   -- Applicable to 1.28Mcps TDD only
     ID id-Neighbouring-E-UTRA-CellInformation
                                                CRITICALITY ignore EXTENSION Neighbouring-E-UTRA-CellInformation
                                                                                                                    PRESENCE optional } |
                                                                                                                    PRESENCE optional },
    ID id-IdleIntervalInformation
                                                        CRITICALITY ignore EXTENSION IdleIntervalInformation
   . . .
UL-CCTrCH-LCR-InformationList-RL-AdditionRspTDD ::= ProtocolIE-Single-Container {{UL-CCTrCH-LCR-InformationListIEs-RL-AdditionRspTDD }}
UL-CCTrCH-LCR-InformationListIEs-RL-AdditionRspTDD RNSAP-PROTOCOL-IES ::= {
    PRESENCE mandatory }
UL-CCTrCH-LCR-InformationListIE-RL-AdditionRspTDD ::= SEOUENCE (SIZE (1..maxNrOfCCTrCHsLCR)) OF UL-CCTrCH-LCR-InformationItem-RL-AdditionRspTDD
UL-CCTrCH-LCR-InformationItem-RL-AdditionRspTDD ::= SEOUENCE {
   cCTrCH-ID
                             CCTrCH-ID.
   ul-DPCH-LCR-Information
                                     UL-DPCH-LCR-InformationList-RL-AdditionRspTDD
                                                                                     OPTIONAL.
                                 ProtocolExtensionContainer { {UL-CCTrCH-LCR-InformationItem-RL-AdditionRspTDD-ExtIEs} } OPTIONAL,
   iE-Extensions
UL-CCTrCH-LCR-InformationItem-RL-AdditionRspTDD-ExtIEs RNSAP-PROTOCOL-EXTENSION ::= {
```

```
UL-DPCH-LCR-InformationList-RL-AdditionRspTDD ::= ProtocolIE-Single-Container { {UL-DPCH-LCR-InformationListIEs-RL-AdditionRspTDD} }
UL-DPCH-LCR-InformationListIEs-RL-AdditionRspTDD RNSAP-PROTOCOL-IES ::= {
   { ID id-UL-DPCH-LCR-InformationItem-RL-AdditionRspTDD
                                                           CRITICALITY ignore TYPE UL-DPCH-LCR-InformationItem-RL-AdditionRspTDD PRESENCE
mandatory }
UL-DPCH-LCR-InformationItem-RL-AdditionRspTDD ::= SEQUENCE {
   repetitionPeriod
                                 RepetitionPeriod,
   repetitionLength
                                 RepetitionLength,
   tDD-DPCHOffset
                                 TDD-DPCHOffset.
   uL-TimeslotLCR-Information
                                 UL-TimeslotLCR-Information,
                                 ProtocolExtensionContainer { {UL-DPCH-LCR-InformationItem-RL-AdditionRspTDD-ExtIEs} } OPTIONAL,
   iE-Extensions
   . . .
UL-DPCH-LCR-InformationItem-RL-AdditionRspTDD-ExtIEs RNSAP-PROTOCOL-EXTENSION ::= {
DL-CCTrCH-LCR-InformationList-RL-AdditionRspTDD ::= ProtocolIE-Single-Container {{DL-CCTrCH-LCR-InformationListIEs-RL-AdditionRspTDD}}
DL-CCTrCH-LCR-InformationListIEs-RL-AdditionRspTDD RNSAP-PROTOCOL-IES ::= {
    PRESENCE mandatory }
DL-CCTrCH-LCR-InformationListIE-RL-AdditionRspTDD ::= SEQUENCE (SIZE (1..maxNrOfCCTrCHsLCR)) OF DL-CCTrCH-LCR-InformationItem-RL-AdditionRspTDD
DL-CCTrCH-LCR-InformationItem-RL-AdditionRspTDD ::= SEQUENCE {
   cCTrCH-ID
                             CCTrCH-ID.
   dl-DPCH-LCR-Information DL-DPCH-LCR-InformationList-RL-AdditionRspTDD
                                                                              OPTIONAL,
                             ProtocolExtensionContainer { {DL-CCTrCH-LCR-InformationItem-RL-AdditionRspTDD-ExtIEs} } OPTIONAL,
   iE-Extensions
DL-CCTrCH-LCR-InformationItem-RL-AdditionRspTDD-ExtIEs RNSAP-PROTOCOL-EXTENSION ::= {
DL-DPCH-LCR-InformationList-RL-AdditionRspTDD ::= ProtocolIE-Single-Container { {DL-DPCH-LCR-InformationListIEs-RL-AdditionRspTDD} }
DL-DPCH-LCR-InformationListIEs-RL-AdditionRspTDD RNSAP-PROTOCOL-IES ::= {
   { ID id-DL-DPCH-LCR-InformationItem-RL-AdditionRspTDD
                                                           CRITICALITY ignore TYPE DL-DPCH-LCR-InformationItem-RL-AdditionRspTDD PRESENCE
mandatory }
DL-DPCH-LCR-InformationItem-RL-AdditionRspTDD ::= SEQUENCE {
   repetitionPeriod
                                 RepetitionPeriod,
   repetitionLength
                                 RepetitionLength,
   tDD-DPCHOffset
                                 TDD-DPCHOffset,
```

. . .

```
dL-TimeslotLCR-Information
                                   DL-TimeslotLCR-Information,
    tSTD-Indicator
                                   TSTD-Indicator.
   iE-Extensions
                                   ProtocolExtensionContainer { {DL-DPCH-LCR-InformationItem-RL-AdditionRspTDD-ExtIEs} } OPTIONAL,
DL-DPCH-LCR-InformationItem-RL-AdditionRspTDD-ExtIEs RNSAP-PROTOCOL-EXTENSION ::= {
DCH-InformationResponseList-RL-AdditionRspTDD ::= ProtocolIE-Single-Container {{DCH-InformationResponseListIEs-RL-AdditionRspTDD}}
DCH-InformationResponseListIEs-RL-AdditionRspTDD RNSAP-PROTOCOL-IES ::= {
    TYPE DCH-InformationResponse PRESENCE mandatory }
DSCH-LCR-InformationResponse-RL-AdditionRspTDD ::= ProtocolIE-Single-Container {{DSCH-LCR-InformationList-RL-AdditionRspTDD}}
DSCH-LCR-InformationList-RL-AdditionRspTDD RNSAP-PROTOCOL-IES ::= {
    { ID id-DSCH-LCR-InformationListIEs-RL-AdditionRspTDD
                                                              CRITICALITY ignore TYPE DSCH-LCR-InformationListIEs-RL-AdditionRspTDD PRESENCE
mandatory }
DSCH-LCR-InformationListIEs-RL-AdditionRspTDD ::= SEQUENCE (SIZE(0..maxNoOfDSCHsLCR)) OF DSCH-LCR-InformationItem-RL-AdditionRspTDD
DSCH-LCR-InformationItem-RL-AdditionRspTDD ::= SEQUENCE {
    dsch-ID
                           DSCH-ID,
    dSCH-FlowControlInformation
                                   DSCH-FlowControlInformation,
   bindingID
                           BindingID OPTIONAL,
    transportLayerAddress
                          TransportLayerAddress
                                                  OPTIONAL,
    transportFormatManagement TransportFormatManagement,
                           ProtocolExtensionContainer { {DSCH-LCR-InformationItem-RL-AdditionRspTDD-ExtIEs} } OPTIONAL,
    iE-Extensions
    . . .
DSCH-LCR-InformationItem-RL-AdditionRspTDD-ExtIEs RNSAP-PROTOCOL-EXTENSION ::= {
USCH-LCR-InformationResponse-RL-AdditionRspTDD ::= ProtocolIE-Single-Container {{USCH-LCR-InformationList-RL-AdditionRspTDD}}
USCH-LCR-InformationList-RL-AdditionRspTDD RNSAP-PROTOCOL-IES ::= {
    { ID id-USCH-LCR-InformationListIEs-RL-AdditionRspTDD
                                                              CRITICALITY ignore TYPE USCH-LCR-InformationListIEs-RL-AdditionRspTDD PRESENCE
mandatory }
USCH-LCR-InformationListIEs-RL-AdditionRspTDD ::= SEQUENCE (SIZE(0..maxNoOfUSCHsLCR)) OF USCH-LCR-InformationItem-RL-AdditionRspTDD
USCH-LCR-InformationItem-RL-AdditionRspTDD ::= SEQUENCE {
    usch-ID
                               USCH-ID,
    transportFormatManagement
                               TransportFormatManagement,
    diversityIndication
                               DiversityIndication-RL-AdditionRspTDD2
                                                                          OPTIONAL,
    iE-Extensions
                               ProtocolExtensionContainer { {USCH-LCR-InformationItem-RL-AdditionRspTDD-ExtIEs} } OPTIONAL,
```

```
USCH-LCR-InformationItem-RL-AdditionRspTDD-ExtIEs RNSAP-PROTOCOL-EXTENSION ::= {
RL-InformationResponse-RL-AdditionRspTDD768 ::= SEQUENCE {
                                      RL-ID,
    uRA-Information
                                      URA-Information
                                                         OPTIONAL,
    SAT
                                      SAI.
                                      GA-Cell
                                                 OPTIONAL,
   qA-Cell
    qA-AccessPointPosition
                                      GA-AccessPointPosition OPTIONAL,
   ul-TimeSlot-ISCP-Info
                                      UL-TimeSlot-ISCP-Info,
   minUL-SIR
                                      UL-SIR,
   maxUL-SIR
                                      UL-SIR,
   maximumAllowedULTxPower
                                      MaximumAllowedULTxPower,
   maximumDLTxPower
                                      DL-Power,
   minimumDLTxPower
                                      DL-Power,
    pCCPCH-Power
                                      PCCPCH-Power,
    timingAdvanceApplied
                                      TimingAdvanceApplied,
    alphaValue
                                      AlphaValue,
    ul-PhysCH-SF-Variation
                                      UL-PhysCH-SF-Variation,
    synchronisationConfiguration
                                      SynchronisationConfiguration,
    secondary-CCPCH-Info-TDD768
                                      Secondary-CCPCH-Info-TDD768
                                                                                    OPTIONAL,
    ul-CCTrCHInformation768
                                      UL-CCTrCHInformationList-RL-AdditionRspTDD768
                                                                                        OPTIONAL,
    dl-CCTrCHInformation768
                                      DL-CCTrCHInformationList-RL-AdditionRspTDD768
                                                                                        OPTIONAL,
    dCH-Information
                                      DCH-Information-RL-AdditionRspTDD
                                                                                    OPTIONAL,
    dSCH-InformationResponse
                                      DSCH-InformationResponse-RL-AdditionRspTDD
                                                                                    OPTIONAL,
                                      USCH-InformationResponse-RL-AdditionRspTDD
    uSCH-InformationResponse
                                                                                    OPTIONAL,
    neighbouring-UMTS-CellInformation
                                      Neighbouring-UMTS-CellInformation OPTIONAL,
                                      Neighbouring-GSM-CellInformation OPTIONAL,
    neighbouring-GSM-CellInformation
    qA-CellAdditionalShapes
                                      GA-CellAdditionalShapes
                                                                     OPTIONAL,
   hCS-Prio
                                      HCS-Prio
                                                                     OPTIONAL,
   iE-Extensions
                                      ProtocolExtensionContainer { {RL-InformationResponse-RL-AdditionRspTDD768-ExtIEs} } OPTIONAL,
RL-InformationResponse-RL-AdditionRspTDD768-ExtIEs RNSAP-PROTOCOL-EXTENSION ::= {
    { ID id-Neighbouring-E-UTRA-CellInformation
                                                 CRITICALITY ignore EXTENSION Neighbouring-E-UTRA-CellInformation
                                                                                                                          PRESENCE optional },
    . . .
UL-CCTrCHInformationList-RL-AdditionRspTDD768 ::= ProtocolIE-Single-Container {{UL-CCTrCHInformationListIEs-RL-AdditionRspTDD768}}
UL-CCTrCHInformationListIEs-RL-AdditionRspTDD768 RNSAP-PROTOCOL-IES ::= {
    PRESENCE
mandatory }
UL-CCTrCHInformationListIE-RL-AdditionRspTDD768 ::= SEQUENCE (SIZE (1..maxNrOfCCTrCHs)) OF UL-CCTrCHInformationItem-RL-AdditionRspTDD768
UL-CCTrCHInformationItem-RL-AdditionRspTDD768 ::= SEQUENCE {
   cCTrCH-ID
                              CCTrCH-ID,
   ul-DPCH-Information768
                                      UL-DPCH-InformationList-RL-AdditionRspTDD768
                                                                                        OPTIONAL,
```

```
ProtocolExtensionContainer { {UL-CCTrCHInformationItem-RL-AdditionRspTDD768-ExtIEs} } OPTIONAL,
   iE-Extensions
UL-CCTrCHInformationItem-RL-AdditionRspTDD768-ExtIEs RNSAP-PROTOCOL-EXTENSION ::= {
UL-DPCH-InformationList-RL-AdditionRspTDD768 ::= ProtocolIE-Single-Container { {UL-DPCH-InformationListIEs-RL-AdditionRspTDD768} }
UL-DPCH-InformationListIEs-RL-AdditionRspTDD768 RNSAP-PROTOCOL-IES ::= {
   { ID id-UL-DPCH-InformationItem-RL-AdditionRspTDD
                                                        CRITICALITY ignore TYPE UL-DPCH-InformationItem-RL-AdditionRspTDD768 PRESENCE
mandatory }
UL-DPCH-InformationItem-RL-AdditionRspTDD768 ::= SEQUENCE
   repetitionPeriod
                                     RepetitionPeriod,
   repetitionLength
                                     RepetitionLength,
   tDD-DPCHOffset
                                     TDD-DPCHOffset,
   uL-Timeslot-Information768
                                     UL-Timeslot-Information768,
   iE-Extensions
                                     ProtocolExtensionContainer { {UL-DPCH-InformationItem-RL-AdditionRspTDD768-ExtIEs} } OPTIONAL,
UL-DPCH-InformationItem-RL-AdditionRspTDD768-ExtIEs RNSAP-PROTOCOL-EXTENSION ::= {
DL-CCTrCHInformationList-RL-AdditionRspTDD768 ::= ProtocolIE-Single-Container {{DL-CCTrCHInformationListIEs-RL-AdditionRspTDD768}}
DL-CCTrCHInformationListIEs-RL-AdditionRspTDD768 RNSAP-PROTOCOL-IES ::= {
    PRESENCE
mandatory }
DL-CCTrCHInformationListIE-RL-AdditionRspTDD768 ::= SEQUENCE (SIZE (1..maxNrOfCCTrCHs)) OF DL-CCTrCHInformationItem-RL-AdditionRspTDD768
DL-CCTrCHInformationItem-RL-AdditionRspTDD768 ::= SEQUENCE {
   cCTrCH-ID
                                     CCTrCH-ID,
   dl-DPCH-Information768
                                     DL-DPCH-InformationList-RL-AdditionRspTDD768
                                                                                      OPTIONAL,
                                                OPTIONAL, -- this is a DCH type CCTrCH power
   cCTrCH-Maximum-DL-Power
                                     DL-Power
   cCTrCH-Minimum-DL-Power
                                     DL-Power
                                                OPTIONAL, -- this is a DCH type CCTrCH power
   iE-Extensions
                                     ProtocolExtensionContainer { {DL-CCTrCHInformationItem-RL-AdditionRspTDD768-ExtIEs} } OPTIONAL,
DL-CCTrCHInformationItem-RL-AdditionRspTDD768-ExtIEs RNSAP-PROTOCOL-EXTENSION ::= {
DL-DPCH-InformationList-RL-AdditionRspTDD768 ::= ProtocolIE-Single-Container { {DL-DPCH-InformationListIEs-RL-AdditionRspTDD768} }
DL-DPCH-InformationListIEs-RL-AdditionRspTDD768 RNSAP-PROTOCOL-IES ::= {
```

3GPP TS 25.423 version 9.4.0 Release 9

```
{ ID id-DL-DPCH-InformationItem-RL-AdditionRspTDD768
                                                             CRITICALITY ignore TYPE DL-DPCH-InformationItem-RL-AdditionRspTDD768 PRESENCE
mandatory }
DL-DPCH-InformationItem-RL-AdditionRspTDD768 ::= SEQUENCE
   repetitionPeriod
                                  RepetitionPeriod,
                                  RepetitionLength,
   repetitionLength
   tDD-DPCHOffset
                                  TDD-DPCHOffset,
    dL-Timeslot-Information768
                                  DL-Timeslot-Information768,
                                  ProtocolExtensionContainer { {DL-DPCH-InformationItem-RL-AdditionRspTDD768-ExtIEs} } OPTIONAL,
   iE-Extensions
DL-DPCH-InformationItem-RL-AdditionRspTDD768-ExtIEs RNSAP-PROTOCOL-EXTENSION ::= {
      **************
-- RADIO LINK ADDITION FAILURE FDD
  *****************
RadioLinkAdditionFailureFDD ::= SEOUENCE {
   protocolIEs
                                  ProtocolIE-Container
                                                            {{RadioLinkAdditionFailureFDD-IEs}},
                                  ProtocolExtensionContainer {{RadioLinkAdditionFailureFDD-Extensions}}
   protocolExtensions
                                                                                                                       OPTIONAL,
RadioLinkAdditionFailureFDD-IEs RNSAP-PROTOCOL-IES ::= {
    { ID id-CauseLevel-RL-AdditionFailureFDD
                                                             CRITICALITY
                                                                            ignore
                                                                                             TYPE CauseLevel-RL-AdditionFailureFDD
           PRESENCE
                    mandatory }
    { ID id-CriticalityDiagnostics
                                          CRITICALITY ignore TYPE CriticalityDiagnostics
                                                                                             PRESENCE optional },
    . . .
CauseLevel-RL-AdditionFailureFDD ::= CHOICE {
                      GeneralCauseList-RL-AdditionFailureFDD,
    generalCause
                      RLSpecificCauseList-RL-AdditionFailureFDD,
    rLSpecificCause
    . . .
GeneralCauseList-RL-AdditionFailureFDD ::= SEQUENCE {
   cause
                                              ProtocolExtensionContainer { { GeneralCauseItem-RL-AdditionFailureFDD-ExtIEs} }
   iE-Extensions
                                                                                                                               OPTIONAL,
GeneralCauseItem-RL-AdditionFailureFDD-ExtIEs RNSAP-PROTOCOL-EXTENSION ::= {
RLSpecificCauseList-RL-AdditionFailureFDD ::= SEQUENCE {
    unsuccessful-RL-InformationRespList-RL-AdditionFailureFDD
                                                                 UnsuccessfulRL-InformationResponseList-RL-AdditionFailureFDD,
```

```
successful-RL-InformationRespList-RL-AdditionFailureFDD
                                                                    SuccessfulRL-InformationResponseList-RL-AdditionFailureFDD OPTIONAL,
    iE-Extensions
                                                ProtocolExtensionContainer { { RLSpecificCauseItem-RL-AdditionFailureFDD-ExtIEs} }
                                                                                                                                          OPTIONAL.
RLSpecificCauseItem-RL-AdditionFailureFDD-ExtIEs RNSAP-PROTOCOL-EXTENSION ::= {
UnsuccessfulRL-InformationResponseList-RL-AdditionFailureFDD ::= SEQUENCE (SIZE (1..maxNrOfRLs-1)) OF ProtocolIE-Single-Container {
{UnsuccessfulRL-InformationResponse-RL-AdditionFailureFDD-IEs} }
UnsuccessfulRL-InformationResponse-RL-AdditionFailureFDD-IES RNSAP-PROTOCOL-IES ::= {
    { ID id-UnsuccessfulRL-InformationResponse-RL-AdditionFailureFDD
                                                                        CRITICALITY ignore TYPE UnsuccessfulRL-InformationResponse-RL-
AdditionFailureFDD
                        PRESENCE mandatory }
UnsuccessfulRL-InformationResponse-RL-AdditionFailureFDD ::= SEQUENCE
    rL-ID
                                    RL-ID,
    cause
                                    Cause.
    iE-Extensions
                                    ProtocolExtensionContainer { {UnsuccessfulRL-InformationResponse-RL-AdditionFailureFDD-ExtIEs} } OPTIONAL,
    . . .
UnsuccessfulRL-InformationResponse-RL-AdditionFailureFDD-ExtIEs RNSAP-PROTOCOL-EXTENSION ::= {
Successful RL-Information Response List-RL-Addition Failure FDD: = SEQUENCE (SIZE (0...maxNrOfRLs-2)) OF Protocol IE-Single-Container { Successful RL-
InformationResponse-RL-AdditionFailureFDD-IEs} }
SuccessfulRL-InformationResponse-RL-AdditionFailureFDD-IES RNSAP-PROTOCOL-IES ::= {
    { ID id-SuccessfulRL-InformationResponse-RL-AdditionFailureFDD
                                                                        CRITICALITY ignore TYPE SuccessfulRL-InformationResponse-RL-
AdditionFailureFDD
                        PRESENCE mandatory }
SuccessfulRL-InformationResponse-RL-AdditionFailureFDD ::= SEQUENCE {
    rL-ID
                                        RL-ID,
    rL-Set-ID
                                        RL-Set-ID,
    uRA-Information
                                        URA-Information
                                                            OPTIONAL,
    sAI
                                        SAI,
    qA-Cell
                                        GA-Cell
                                                    OPTIONAL.
    qA-AccessPointPosition
                                        GA-AccessPointPosition
                                                                    OPTIONAL,
    received-total-wide-band-power
                                        Received-total-wide-band-power,
    not-Used-secondary-CCPCH-Info
                                                NULL
                                                            OPTIONAL,
    dl-CodeInformation
                                        DL-CodeInformationList-RL-AdditionFailureFDD,
    diversitvIndication
                                        DiversityIndication-RL-AdditionFailureFDD.
    -- This IE represents both the Diversity Indication IE and the choice based on the diversity indication as described in
    -- the tabular message format in subclause 9.1.
    sSDT-SupportIndicator
                                        SSDT-SupportIndicator,
    minUL-SIR
                                        UL-SIR,
    maxUL-SIR
                                        UL-SIR,
    closedlooptimingadjustmentmode
                                        Closedlooptimingadjustmentmode OPTIONAL,
    maximumAllowedULTxPower
                                        MaximumAllowedULTxPower,
```

```
maximumDLTxPower
                                        DL-Power,
    minimumDLTxPower
                                        DL-Power.
    neighbouring-UMTS-CellInformation
                                        Neighbouring-UMTS-CellInformation OPTIONAL,
    neighbouring-GSM-CellInformation
                                        Neighbouring-GSM-CellInformation OPTIONAL,
    primaryCPICH-Power
                                        PrimaryCPICH-Power,
                                        PC-Preamble,
    pC-Preamble
    sRB-Delay
                                        SRB-Delav.
                                        ProtocolExtensionContainer { {SuccessfulRL-InformationResponse-RL-AdditionFailureFDD-ExtIEs} } OPTIONAL,
    iE-Extensions
SuccessfulRL-InformationResponse-RL-AdditionFailureFDD-ExtIEs RNSAP-PROTOCOL-EXTENSION ::= {
     ID id-GA-CellAdditionalShapes
                                                        CRITICALITY ignore EXTENSION GA-CellAdditionalShapes
                                                                                                                                PRESENCE optional }
     ID id-DL-PowerBalancing-ActivationIndicator
                                                        CRITICALITY ignore EXTENSION DL-PowerBalancing-ActivationIndicator
                                                                                                                                PRESENCE optional
     ID id-HCS-Prio
                                                        CRITICALITY ignore EXTENSION HCS-Prio
                                                                                                                                PRESENCE optional
     ID id-Active-MBMS-Bearer-ServiceFDD-PFL
                                                        CRITICALITY ignore EXTENSION Active-MBMS-Bearer-Service-ListFDD-PFL
                                                                                                                                PRESENCE optional
     ID id-EDCH-RLSet-Id
                                                        CRITICALITY ignore EXTENSION RL-Set-ID
                                                                                                                                PRESENCE optional
     ID id-EDCH-FDD-DL-ControlChannelInformation
                                                        CRITICALITY ignore EXTENSION EDCH-FDD-DL-ControlChannelInformation
                                                                                                                                PRESENCE optional
      ID id-Initial-DL-DPCH-TimingAdjustment
                                                        CRITICALITY ignore EXTENSION DL-DPCH-TimingAdjustment
                                                                                                                                PRESENCE optional
     ID id-Neighbouring-E-UTRA-CellInformation
                                                        CRITICALITY ignore EXTENSION Neighbouring-E-UTRA-CellInformation
                                                                                                                                PRESENCE optional
     ID id-HSDSCH-PreconfigurationInfo
                                                        CRITICALITY ignore EXTENSION HSDSCH-PreconfigurationInfo
                                                                                                                                PRESENCE optional
     ID id-F-DPCH-SlotFormat
                                                        CRITICALITY ignore EXTENSION F-DPCH-SlotFormat
                                                                                                                                PRESENCE optional } |
     ID id-Non-Serving-RL-Preconfig-Info
                                                        CRITICALITY ignore EXTENSION Non-Serving-RL-Preconfig-Info
                                                                                                                                PRESENCE optional },
    . . .
DL-CodeInformationList-RL-AdditionFailureFDD ::= ProtocolIE-Single-Container {{ DL-CodeInformationListIEs-RL-AdditionFailureFDD }}
DL-CodeInformationListIEs-RL-AdditionFailureFDD RNSAP-PROTOCOL-IES ::= {
    { ID id-FDD-DL-CodeInformation CRITICALITY ignore TYPE FDD-DL-CodeInformation
                                                                                        PRESENCE mandatory }
DiversityIndication-RL-AdditionFailureFDD ::= CHOICE {
                                    Combining-RL-AdditionFailureFDD,
    combining
    nonCombining
                                    NonCombining-RL-AdditionFailureFDD
Combining-RL-AdditionFailureFDD ::= SEQUENCE {
    rL-ID
    iE-Extensions
                                ProtocolExtensionContainer { { CombiningItem-RL-AdditionFailureFDD-ExtIEs} } OPTIONAL,
CombiningItem-RL-AdditionFailureFDD-ExtIEs RNSAP-PROTOCOL-EXTENSION ::= {
     ID id-DCH-InformationResponse
                                            CRITICALITY ignore EXTENSION DCH-InformationResponse
                                                                                                        PRESENCE optional }
     ID id-EDCH-FDD-InformationResponse
                                            CRITICALITY ignore EXTENSION EDCH-FDD-InformationResponse
                                                                                                              PRESENCE optional \}.
NonCombining-RL-AdditionFailureFDD ::= SEQUENCE {
    dCH-InformationResponse
                                DCH-InformationResponse,
    iE-Extensions
                                                ProtocolExtensionContainer { { NonCombiningItem-RL-AdditionFailureFDD-ExtIEs} } OPTIONAL,
```

```
NonCombiningItem-RL-AdditionFailureFDD-ExtIEs RNSAP-PROTOCOL-EXTENSION ::= {
   PRESENCE optional },
RadioLinkAdditionFailureFDD-Extensions RNSAP-PROTOCOL-EXTENSION ::= {
   { ID id-HS-DSCH-serving-cell-change-informationResponse CRITICALITY ignore EXTENSION HS-DSCH-serving-cell-change-informationResponse
   PRESENCE optional }
   PRESENCE optional } |
   { ID id-Additional-HS-Cell-Change-Information-Response CRITICALITY ignore EXTENSION Additional-HS-Cell-Change-Information-Response-List
      PRESENCE optional } |
   { ID id-MAChs-ResetIndicator
                                               CRITICALITY ignore EXTENSION MAChs-ResetIndicator
   PRESENCE optional }
   { ID id-Additional-EDCH-Cell-Information-Response-RLAdd CRITICALITY ignore EXTENSION Additional-EDCH-Cell-Information-Response-RLAddList
   PRESENCE optional },
   -- RADIO LINK ADDITION FAILURE TDD
__ *********************
RadioLinkAdditionFailureTDD ::= SEQUENCE {
   protocolIEs
                            ProtocolIE-Container
                                                  {{RadioLinkAdditionFailureTDD-IEs}},
                            ProtocolExtensionContainer {{RadioLinkAdditionFailureTDD-Extensions}}
   protocolExtensions
                                                                                                 OPTIONAL,
RadioLinkAdditionFailureTDD-IES RNSAP-PROTOCOL-IES ::= {
    { ID id-CriticalityDiagnostics
                                  CRITICALITY ignore TYPE CriticalityDiagnostics
                                                                            PRESENCE optional }.
   . . .
CauseLevel-RL-AdditionFailureTDD ::= CHOICE
   generalCause
                  GeneralCauseList-RL-AdditionFailureTDD,
                  RLSpecificCauseList-RL-AdditionFailureTDD,
   rLSpecificCause
GeneralCauseList-RL-AdditionFailureTDD ::= SEOUENCE {
   cause
   iE-Extensions
                         ProtocolExtensionContainer { { GeneralCauseItem-RL-AdditionFailureTDD-ExtIEs} }
                                                                                          OPTIONAL,
GeneralCauseItem-RL-AdditionFailureTDD-ExtIEs RNSAP-PROTOCOL-EXTENSION ::= {
```

```
RLSpecificCauseList-RL-AdditionFailureTDD ::= SEQUENCE {
   unsuccessful-RL-InformationRespItem-RL-AdditionFailureTDD
                                                         Unsuccessful-RL-InformationRespItem-RL-AdditionFailureTDD,
   iE-Extensions
                                                         ProtocolExtensionContainer { { RLSpecificCauseItem-RL-AdditionFailureTDD-ExtIEs} }
       OPTIONAL,
   . . .
RLSpecificCauseItem-RL-AdditionFailureTDD-ExtIEs RNSAP-PROTOCOL-EXTENSION ::= {
Unsuccessful-RL-InformationRespItem-RL-AdditionFailureTDD ::= ProtocolIE-Single-Container { {Unsuccessful-RL-InformationRespItemIE-RL-
AdditionFailureTDD } }
Unsuccessful-RL-InformationRespItemIE-RL-AdditionFailureTDD RNSAP-PROTOCOL-IES ::= {
          id-UnsuccessfulRL-InformationResponse-RL-AdditionFailureTDD
                                                                    CRITICALITY ignore TYPE UnsuccessfulRL-InformationResponse-RL-
AdditionFailureTDD PRESENCE mandatory}
UnsuccessfulRL-InformationResponse-RL-AdditionFailureTDD ::= SEQUENCE {
   rI.-ID
                            RL-ID,
   cause
                            ProtocolExtensionContainer { {UnsuccessfulRL-InformationResponse-RL-AdditionFailureTDD-ExtIEs} } OPTIONAL,
   iE-Extensions
   . . .
UnsuccessfulrL-InformationResponse-RL-AdditionFailureTDD-ExtIEs RNSAP-PROTOCOL-EXTENSION ::= {
RadioLinkAdditionFailureTDD-Extensions RNSAP-PROTOCOL-EXTENSION ::= {
   -- RADIO LINK DELETION REOUEST
__ *********************
RadioLinkDeletionRequest ::= SEQUENCE {
   protocolIEs
                                ProtocolIE-Container
                                                         {RadioLinkDeletionRequest-IEs}},
                                ProtocolExtensionContainer {{RadioLinkDeletionRequest-Extensions}}
   protocolExtensions
                                                                                                            OPTIONAL.
RadioLinkDeletionRequest-IEs RNSAP-PROTOCOL-IES ::=
   PRESENCE mandatory },
   . . .
RL-InformationList-RL-DeletionRqst
                                      ::= SEQUENCE (SIZE (1..maxNrOfRLs)) OF ProtocolIE-Single-Container { {RL-Information-RL-DeletionRqst-
IEs} }
```

```
RL-Information-RL-DeletionRqst-IEs RNSAP-PROTOCOL-IES ::=
    { ID id-RL-Information-RL-DeletionRgst
                                            CRITICALITY notify TYPE RL-Information-RL-DeletionRgst
                                                                                                 PRESENCE mandatory
RL-Information-RL-DeletionRqst ::= SEQUENCE {
                             ProtocolExtensionContainer { {RL-Information-RL-DeletionRqst-ExtIEs} } OPTIONAL,
   iE-Extensions
RL-Information-RL-DeletionRqst-ExtIEs RNSAP-PROTOCOL-EXTENSION ::= {
RadioLinkDeletionRequest-Extensions RNSAP-PROTOCOL-EXTENSION ::= {
  *****************
-- RADIO LINK DELETION RESPONSE
RadioLinkDeletionResponse ::= SEQUENCE {
                                 ProtocolIE-Container
                                                           {{RadioLinkDeletionResponse-IEs}},
   protocolIEs
                                 ProtocolExtensionContainer {{RadioLinkDeletionResponse-Extensions}}
   protocolExtensions
                                                                                                                 OPTIONAL,
RadioLinkDeletionResponse-IEs RNSAP-PROTOCOL-IES ::= {
   { ID id-CriticalityDiagnostics
                                        CRITICALITY ignore TYPE CriticalityDiagnostics
                                                                                           PRESENCE optional },
   . . .
RadioLinkDeletionResponse-Extensions RNSAP-PROTOCOL-EXTENSION ::= {
  -- RADIO LINK RECONFIGURATION PREPARE FDD
RadioLinkReconfigurationPrepareFDD ::= SEQUENCE {
   protocolIEs
                                 ProtocolIE-Container
                                                           {{RadioLinkReconfigurationPrepareFDD-IEs}},
                                 ProtocolExtensionContainer {{RadioLinkReconfigurationPrepareFDD-Extensions}}
   protocolExtensions
                                                                                                                          OPTIONAL,
RadioLinkReconfigurationPrepareFDD-IEs RNSAP-PROTOCOL-IES ::= {
   { ID id-AllowedQueuingTime
                                     CRITICALITY reject TYPE AllowedQueuingTime
                                                                                         PRESENCE optional } |
```

```
{ ID id-UL-DPCH-Information-RL-ReconfPrepFDD
                                                           CRITICALITY reject TYPE UL-DPCH-Information-RL-ReconfPrepFDD
                                                                                                                             PRESENCE optional
     ID id-DL-DPCH-Information-RL-ReconfPrepFDD
                                                           CRITICALITY reject TYPE DL-DPCH-Information-RL-ReconfPrepFDD
                                                                                                                             PRESENCE optional
     ID id-FDD-DCHs-to-Modify
                                   CRITICALITY reject TYPE FDD-DCHs-to-Modify
                                                                                   PRESENCE optional
                               CRITICALITY reject TYPE DCH-FDD-Information
     ID id-DCHs-to-Add-FDD
                                                                                  PRESENCE optional
                                               CRITICALITY reject TYPE DCH-DeleteList-RL-ReconfPrepFDD
     ID id-DCH-DeleteList-RL-ReconfPrepFDD
                                                                                                           PRESENCE optional }
     ID id-RL-InformationList-RL-ReconfPrepFDD CRITICALITY reject TYPE RL-InformationList-RL-ReconfPrepFDD PRESENCE optional }
     ID id-Transmission-Gap-Pattern-Sequence-Information CRITICALITY reject TYPE Transmission-Gap-Pattern-Sequence-Information PRESENCE
optional },
UL-DPCH-Information-RL-ReconfPrepFDD ::= SEQUENCE {
    ul-ScramblingCode
                                   UL-ScramblingCode
                                                           OPTIONAL,
    ul-SIRTarget
                                   UL-SIR
                                                           OPTIONAL,
    minUL-ChannelisationCodeLength MinUL-ChannelisationCodeLength OPTIONAL,
    maxNrOfUL-DPDCHs
                                   MaxNrOfUL-DPCHs
                                                           OPTIONAL
    -- This IE shall be present if minUL-ChannelisationCodeLength equals to 4 --,
    ul-PunctureLimit
                                                           OPTIONAL,
                                   PunctureLimit
    t FCS
                                   TFCS
                                          OPTIONAL,
    ul-DPCCH-SlotFormat
                                   UL-DPCCH-SlotFormat
                                                           OPTIONAL,
    diversityMode
                                   DiversityMode
                                                           OPTIONAL,
    not-Used-sSDT-CellIDLength
                                   NULL
                                               OPTIONAL,
    not-Used-s-FieldLength
                                   NULL
                                                   OPTIONAL,
    iE-Extensions
                                   ProtocolExtensionContainer { {UL-DPCH-Information-RL-ReconfPrepFDD-ExtIEs} } OPTIONAL,
    . . .
UL-DPCH-Information-RL-ReconfPrepFDD-ExtIEs RNSAP-PROTOCOL-EXTENSION ::= {
    EXTENSION UL-DPDCHIndicatorEDCH PRESENCE optional },
DL-DPCH-Information-RL-ReconfPrepFDD ::= SEOUENCE
                                          OPTIONAL,
    t FCS
                                   TFCS
    dl-DPCH-SlotFormat
                                   DL-DPCH-SlotFormat
                                                           OPTIONAL,
    nrOfDLchannelisationcodes
                                   NrOfDLchannelisationcodes OPTIONAL,
    tFCI-SignallingMode
                                   TFCI-SignallingMode
                                                           OPTIONAL,
    tFCI-Presence
                                   TFCI-Presence
                                                           OPTIONAL
    -- This IE shall be present if DL DPCH Slot Format IE is from 12 to 16 --,
    multiplexingPosition
                                   MultiplexingPosition
                                                               OPTIONAL,
    limitedPowerIncrease
                                   LimitedPowerIncrease
                                                               OPTIONAL,
                                   ProtocolExtensionContainer { {DL-DPCH-Information-RL-ReconfPrepFDD-ExtIEs} } OPTIONAL,
    iE-Extensions
    . . .
DL-DPCH-Information-RL-ReconfPrepFDD-ExtIEs RNSAP-PROTOCOL-EXTENSION ::= {
     ID id-DL-DPCH-Power-Information-RL-ReconfPrepFDD CRITICALITY reject EXTENSION DL-DPCH-Power-Information-RL-ReconfPrepFDD PRESENCE optional
DL-DPCH-Power-Information-RL-ReconfPrepFDD ::= SEQUENCE
```

722

```
powerOffsetInformation
                                            PowerOffsetInformation-RL-ReconfPrepFDD,
    fdd-TPC-DownlinkStepSize
                                            FDD-TPC-DownlinkStepSize,
    innerLoopDLPCStatus
                                            InnerLoopDLPCStatus,
    iE-Extensions
                                            ProtocolExtensionContainer {    DL-DPCH-Power-Information-RL-ReconfPrepFDD-ExtIEs } } OPTIONAL,
DL-DPCH-Power-Information-RL-ReconfPrepFDD-ExtIEs RNSAP-PROTOCOL-EXTENSION ::= {
PowerOffsetInformation-RL-ReconfPrepFDD ::= SEQUENCE
    pO1-ForTFCI-Bits
                                            PowerOffset.
   pO2-ForTPC-Bits
                                            PowerOffset.
                                            PowerOffset,
    pO3-ForPilotBits
    iE-Extensions
                                            ProtocolExtensionContainer { { PowerOffsetInformation-RL-ReconfPrepFDD-ExtIEs} } OPTIONAL,
PowerOffsetInformation-RL-ReconfPrepFDD-ExtIEs RNSAP-PROTOCOL-EXTENSION ::= {
DCH-DeleteList-RL-ReconfPrepFDD
                                            ::= SEOUENCE (SIZE (0..maxNrOfDCHs)) OF DCH-DeleteItem-RL-ReconfPrepFDD
DCH-DeleteItem-RL-ReconfPrepFDD ::= SEQUENCE {
    dCH-ID
    iE-Extensions
                                    ProtocolExtensionContainer { {DCH-DeleteItem-RL-ReconfPrepFDD-ExtIEs} } OPTIONAL,
DCH-DeleteItem-RL-ReconfPrepFDD-ExtIEs RNSAP-PROTOCOL-EXTENSION ::= {
RL-InformationList-RL-ReconfPrepFDD
                                            ::= SEQUENCE (SIZE (0..maxNrOfRLs)) OF ProtocolIE-Single-Container { {RL-Information-RL-ReconfPrepFDD-
IEs} }
RL-Information-RL-ReconfPrepFDD-IEs RNSAP-PROTOCOL-IES ::= {
     ID id-RL-Information-RL-ReconfPrepFDD
                                               CRITICALITY reject TYPE RL-Information-RL-ReconfPrepFDD
                                                                                                              PRESENCE mandatory
RL-Information-RL-ReconfPrepFDD ::= SEQUENCE {
                                RL-ID,
                                        NULL
                                                    OPTIONAL,
    not-Used-sSDT-Indication
   not-Used-sSDT-CellIdentity
                                        NULL
                                                    OPTIONAL,
    transmitDiversityIndicator
                                   TransmitDiversityIndicator
                                                                    OPTIONAL,
    -- This IE shall be present if Diversity Mode IE is present in UL DPCH Information IE and is not equal to "none"
    iE-Extensions
                                    ProtocolExtensionContainer { {RL-Information-RL-ReconfPrepFDD-ExtIEs} } OPTIONAL,
    . . .
RL-Information-RL-ReconfPrepFDD-ExtIEs RNSAP-PROTOCOL-EXTENSION ::= {
    { ID id-DLReferencePower
                                                CRITICALITY ignore EXTENSION DL-Power
                                                                                                                 PRESENCE optional }
```

```
ID id-RL-Specific-DCH-Info
                                                CRITICALITY ignore EXTENSION RL-Specific-DCH-Info
                                                                                                                 PRESENCE optional }
     ID id-DL-DPCH-TimingAdjustment
                                                CRITICALITY reject EXTENSION DL-DPCH-TimingAdjustment
                                                                                                                 PRESENCE optional
                                                                                                                 PRESENCE optional
     ID id-Phase-Reference-Update-Indicator
                                                CRITICALITY ignore EXTENSION Phase-Reference-Update-Indicator
     ID id-RL-Specific-EDCH-Information
                                                CRITICALITY reject EXTENSION RL-Specific-EDCH-Information
                                                                                                                 PRESENCE optional
                                                CRITICALITY reject EXTENSION EDCH-RL-Indication
      ID id-EDCH-RL-Indication
                                                                                                                 PRESENCE optional
     ID id-HSDSCH-PreconfigurationSetup
                                                CRITICALITY ignore EXTENSION HSDSCH-PreconfigurationSetup
                                                                                                                 PRESENCE optional
     ID id-Non-Serving-RL-Preconfig-Setup
                                                CRITICALITY ignore EXTENSION Non-Serving-RL-Preconfig-Setup
                                                                                                                 PRESENCE optional }
     ID id-Non-Serving-RL-Preconfig-Removal
                                                CRITICALITY ignore EXTENSION Non-Serving-RL-Preconfig-Setup
                                                                                                                 PRESENCE optional }.
RadioLinkReconfigurationPrepareFDD-Extensions RNSAP-PROTOCOL-EXTENSION ::= {
     ID id-HSDSCH-FDD-Information
                                                            CRITICALITY reject EXTENSION HSDSCH-FDD-Information
                                                                                                                                PRESENCE optional }
     ID id-HSDSCH-Information-to-Modify
                                                            CRITICALITY reject EXTENSION HSDSCH-Information-to-Modify
                                                                                                                                PRESENCE optional }
     ID id-HSDSCH-MACdFlows-to-Add
                                                            CRITICALITY reject EXTENSION HSDSCH-MACdFlows-Information
                                                                                                                                PRESENCE optional }
     ID id-HSDSCH-MACdFlows-to-Delete
                                                            CRITICALITY reject EXTENSION HSDSCH-MACdFlows-to-Delete
                                                                                                                                PRESENCE optional }
     ID id-HSPDSCH-RL-ID
                                                            CRITICALITY reject EXTENSION RL-ID
                                                                                                                                PRESENCE optional }
     ID id-EDPCH-Information
                                                            CRITICALITY reject EXTENSION EDPCH-Information-RLReconfPrepare-FDD
    PRESENCE optional | |
                                                                                                                                PRESENCE optional }
     ID id-EDCH-FDD-Information
                                                            CRITICALITY reject EXTENSION EDCH-FDD-Information
     ID id-EDCH-FDD-Information-To-Modify
                                                            CRITICALITY reject EXTENSION EDCH-FDD-Information-To-Modify
                                                                                                                                PRESENCE optional }
                                                            CRITICALITY reject EXTENSION EDCH-MACdFlows-Information
                                                                                                                                PRESENCE optional }
     ID id-EDCH-MACdFlows-To-Add
     ID id-EDCH-MACdFlows-To-Delete
                                                            CRITICALITY reject EXTENSION EDCH-MACdFlows-To-Delete
                                                                                                                                PRESENCE optional }
     ID id-Serving-EDCHRL-Id
                                                            CRITICALITY reject EXTENSION EDCH-Serving-RL
                                                                                                                                PRESENCE optional }
     ID id-F-DPCH-Information-RL-ReconfPrepFDD
                                                            CRITICALITY reject EXTENSION F-DPCH-Information-RL-ReconfPrepFDD
                                                                                                                               PRESENCE optional | |
     ID id-Fast-Reconfiguration-Mode
                                                            CRITICALITY ignore EXTENSION Fast-Reconfiguration-Mode
                                                                                                                                PRESENCE optional } |
     ID id-CPC-Information
                                                            CRITICALITY reject EXTENSION CPC-Information
                                                                                                                                PRESENCE optional } |
     ID id-Additional-HS-Cell-Information-RL-Reconf-Prep
                                                            CRITICALITY reject EXTENSION Additional-HS-Cell-Information-RL-Reconf-Prep
                                                                                                                                           PRESENCE
optional}|
                                                                                                                                PRESENCE optional } |
     ID id-UE-AggregateMaximumBitRate
                                                            CRITICALITY ignore EXTENSION UE-AggregateMaximumBitRate
     ID id-Additional-EDCH-Cell-Information-RL-Reconf-Prep CRITICALITY reject EXTENSION Additional-EDCH-Cell-Information-RL-Reconf-Prep
    PRESENCE optional },
    . . .
Additional-HS-Cell-Information-RL-Reconf-Prep ::= SEQUENCE (SIZE (1..maxNrOfHSDSCH-1)) OF Additional-HS-Cell-Information-RL-Reconf-Prep-ItemIEs
Additional-HS-Cell-Information-RL-Reconf-Prep-ItemIEs
                                                       ::=SEOUENCE{
    hSPDSCH-RL-ID
                                                    RL-ID,
    c-ID
                                                    C-ID
                                                                                                     OPTIONAL,
    hS-DSCH-FDD-Secondary-Serving-Information
                                                    HS-DSCH-FDD-Secondary-Serving-Information
                                                                                                     OPTIONAL,
    hs-Dsch-secondary-serving-Information-To-Modify Hs-Dsch-secondary-serving-Information-To-Modify OPTIONAL,
    hS-HS-DSCH-Secondary-Serving-Remove
                                                    HS-DSCH-Secondary-Serving-Remove
                                                                                       OPTIONAL,
                                    ProtocolExtensionContainer { { Additional-HS-Cell-Information-RL-Reconf-Prep-ItemIEs-ExtIEs} } OPTIONAL,
    iE-Extensions
    . . .
Additional-HS-Cell-Information-RL-Reconf-Prep-ItemIEs-ExtIEs
                                                                RNSAP-PROTOCOL-EXTENSION ::= {
Additional-EDCH-Cell-Information-RL-Reconf-Prep ::=SEQUENCE{
    setup-Or-ConfigurationChange-Or-Removal-Of-EDCH-On-secondary-UL-Frequency
                                                                                                     Setup-Or-ConfigurationChange-Or-Removal-Of-
EDCH-On-secondary-UL-Frequency,
```

```
ProtocolExtensionContainer { { Additional-EDCH-Cell-Information-RL-Reconf-Prep-ExtIEs} } OPTIONAL,
   iE-Extensions
Additional-EDCH-Cell-Information-RL-Reconf-Prep-ExtIEs RNSAP-PROTOCOL-EXTENSION ::= {
F-DPCH-Information-RL-ReconfPrepFDD ::= SEQUENCE
    powerOffsetInformation
                                  PowerOffsetInformation-F-DPCH-RL-ReconfPrepFDD,
    fdd-dl-TPC-DownlinkStepSize
                                  FDD-TPC-DownlinkStepSize,
   limitedPowerIncrease
                                  LimitedPowerIncrease,
   innerLoopDLPCStatus
                                  InnerLoopDLPCStatus,
   iE-Extensions
                                  ProtocolExtensionContainer { { F-DPCH-Information-RL-ReconfPrepFDD-ExtIEs} }
                                                                                                                         OPTIONAL,
F-DPCH-Information-RL-ReconfPrepFDD-ExtIEs RNSAP-PROTOCOL-EXTENSION ::=
     ID id-F-DPCH-SlotFormatSupportRequest
                                                                                                                   PRESENCE optional } |
                                             CRITICALITY reject
                                                                        EXTENSION F-DPCH-SlotFormatSupportReguest
    ID id-F-DPCH-SlotFormat
                                         CRITICALITY ignore EXTENSION F-DPCH-SlotFormat
                                                                                           PRESENCE optional },
    . . .
PowerOffsetInformation-F-DPCH-RL-ReconfPrepFDD ::= SEOUENCE {
   po2-ForTPC-Bits
                                  PowerOffset,
    -- This IE shall be ignored by DRNS
   iE-Extensions
                                  ProtocolExtensionContainer { { PowerOffsetInformation-F-DPCH-RL-ReconfPrepFDD-ExtIEs} }
                                                                                                                         OPTIONAL,
    . . .
PowerOffsetInformation-F-DPCH-RL-ReconfPrepFDD-ExtIEs RNSAP-PROTOCOL-EXTENSION ::= {
  *****************
-- RADIO LINK RECONFIGURATION PREPARE TDD
        RadioLinkReconfigurationPrepareTDD ::= SEQUENCE {
   protocolIEs
                                 ProtocolIE-Container
                                                            {{RadioLinkReconfigurationPrepareTDD-IEs}},
                                  ProtocolExtensionContainer {{RadioLinkReconfigurationPrepareTDD-Extensions}}
   protocolExtensions
                                                                                                                            OPTIONAL,
    . . .
RadioLinkReconfigurationPrepareTDD-IES RNSAP-PROTOCOL-IES ::= {
     ID id-AllowedQueuingTime
                                     CRITICALITY reject TYPE AllowedQueuingTime
                                                                                           PRESENCE optional } |
     ID id-UL-CCTrCH-InformationAddList-RL-ReconfPrepTDD CRITICALITY notify TYPE UL-CCTrCH-InformationAddList-RL-ReconfPrepTDDPRESENCE optional
     ID id-UL-CCTrCH-InformationModifyList-RL-ReconfPrepTDD
                                                            CRITICALITY notify TYPE UL-CCTrCH-InformationModifyList-RL-ReconfPrepTDD PRESENCE
optional } |
```

```
{ ID id-UL-CCTrCH-InformationDeleteList-RL-ReconfPrepTDD
                                                          CRITICALITY notify TYPE UL-CCTrCH-InformationDeleteList-RL-ReconfPrepTDD PRESENCE
optional } |
     ID id-DL-CCTrCH-InformationAddList-RL-ReconfPrepTDD CRITICALITY notify TYPE DL-CCTrCH-InformationAddList-RL-ReconfPrepTDDPRESENCE optional
    ID id-DL-CCTrCH-InformationModifyList-RL-ReconfPrepTDD
                                                          CRITICALITY notify TYPE DL-CCTrCH-InformationModifyList-RL-ReconfPrepTDD PRESENCE
optional } |
   { ID id-DL-CCTrCH-InformationDeleteList-RL-ReconfPrepTDD
                                                          CRITICALITY notify TYPE DL-CCTrCH-InformationDeleteList-RL-ReconfPrepTDD PRESENCE
optional } |
     ID id-TDD-DCHs-to-Modify
                                CRITICALITY reject TYPE TDD-DCHs-to-Modify
                                                                            PRESENCE optional
     ID id-DCHs-to-Add-TDD CRITICALITY reject TYPE DCH-TDD-Information
                                                                            PRESENCE optional
     ID id-DCH-DeleteList-RL-ReconfPrepTDD
                                           CRITICALITY reject TYPE DCH-DeleteList-RL-ReconfPrepTDD
                                                                                                   PRESENCE optional } |
                                                                                                   PRESENCE optional }
     ID id-DSCH-ModifyList-RL-ReconfPrepTDD
                                           CRITICALITY reject TYPE DSCH-ModifyList-RL-ReconfPrepTDD
     ID id-DSCHs-to-Add-TDD
                                CRITICALITY reject TYPE DSCH-TDD-Information
                                                                                   PRESENCE optional } |
     ID id-DSCH-DeleteList-RL-ReconfPrepTDD CRITICALITY reject TYPE DSCH-DeleteList-RL-ReconfPrepTDD
                                                                                                   PRESENCE optional
     ID id-USCH-ModifyList-RL-ReconfPrepTDD
                                           CRITICALITY reject TYPE USCH-ModifyList-RL-ReconfPrepTDD
                                                                                                   PRESENCE optional }
     ID id-USCHs-to-Add
                             CRITICALITY reject TYPE USCH-Information
                                                                            PRESENCE optional } |
     PRESENCE optional },
UL-CCTrCH-InformationAddList-RL-ReconfPrepTDD
                                              ::= SEQUENCE (SIZE (0..maxNrOfCCTrCHs)) OF ProtocolIE-Single-Container { {UL-CCTrCH-
AddInformation-RL-ReconfPrepTDD-IEs} }
UL-CCTrCH-AddInformation-RL-ReconfPrepTDD-IEs RNSAP-PROTOCOL-IES ::= {
   UL-CCTrCH-AddInformation-RL-ReconfPrepTDD ::= SEQUENCE {
                             CCTrCH-ID,
   cCTrCH-ID
   t.FCS
                             TFCS,
   tFCI-Coding
                            TFCI-Coding,
                                PunctureLimit,
   punctureLimit
   iE-Extensions
                                ProtocolExtensionContainer { {UL-CCTrCH-AddInformation-RL-ReconfPrepTDD-ExtIEs} } OPTIONAL,
UL-CCTrCH-AddInformation-RL-ReconfPrepTDD-ExtIES RNSAP-PROTOCOL-EXTENSION ::= {
                             CRITICALITY reject
   { ID id-UL-SIRTarget
                                                  EXTENSION
                                                                 UL-SIR
                                                                            PRESENCE optional } |
   -- This IE shall be mandatory for 1.28Mcps TDD, not applicable for 3.84Mcps TDD or 7.68Mcps TDD.
   { ID id-TDD-TPC-UplinkStepSize-InformationAdd-LCR-RL-ReconfPrepTDD CRITICALITY reject EXTENSION TDD-TPC-UplinkStepSize-LCR PRESENCE optional
   -- Mandatory for 1.28Mcps TDD, not applicable to 3.84Mcps TDD or 7.68Mcps TDD
UL-CCTrCH-InformationModifyList-RL-ReconfPrepTDD
                                                  ::= SEOUENCE (SIZE (0..maxNrOfCCTrCHs)) OF ProtocolIE-Single-Container { {UL-CCTrCH-
ModifyInformation-RL-ReconfPrepTDD-IEs} }
UL-CCTrCH-ModifyInformation-RL-ReconfPrepTDD-IEs RNSAP-PROTOCOL-IES ::= {
   { ID id-UL-CCTrCH-ModifyInformation-RL-ReconfPrepTDD CRITICALITY notify TYPE UL-CCTrCH-ModifyInformation-RL-ReconfPrepTDD PRESENCE
mandatory }
UL-CCTrCH-ModifyInformation-RL-ReconfPrepTDD ::= SEQUENCE
```

```
cCTrCH-ID
                         CCTrCH-ID.
   t FCS
                       TFCS
                                  OPTIONAL.
                       TFCI-Coding
   t.FCI-Coding
                                            OPTIONAL.
                         PunctureLimit
   punctureLimit
                                                  OPTIONAL.
   iE-Extensions
                          ProtocolExtensionContainer { {UL-CCTrCH-ModifyInformation-RL-ReconfPrepTDD-ExtIEs} } OPTIONAL,
UL-CCTrCH-ModifyInformation-RL-ReconfPrepTDD-ExtIEs RNSAP-PROTOCOL-EXTENSION ::= {
                         CRITICALITY reject
   { ID id-UL-SIRTarget
                                            EXTENSION
                                                                   PRESENCE optional } |
   -- This IE shall be applicable for 1.28Mcps TDD only.
   optional },
   -- Applicable to 1.28Mcps TDD only
UL-CCTrCH-InformationDeleteList-RL-ReconfPrepTDD
                                           ::= SEOUENCE (SIZE (0..maxNrOfCCTrCHs)) OF ProtocolIE-Single-Container { {UL-CCTrCH-
DeleteInformation-RL-ReconfPrepTDD-IEs} }
UL-CCTrCH-DeleteInformation-RL-ReconfPrepTDD-IES RNSAP-PROTOCOL-IES ::=
   mandatory }
UL-CCTrCH-DeleteInformation-RL-ReconfPrepTDD ::= SEQUENCE
                         CCTrCH-ID,
   cCTrCH-ID
   iE-Extensions
                            ProtocolExtensionContainer { {UL-CCTrCH-DeleteInformation-RL-ReconfPrepTDD-ExtIEs} } OPTIONAL,
UL-CCTrCH-DeleteInformation-RL-ReconfPrepTDD-ExtIEs RNSAP-PROTOCOL-EXTENSION ::= {
DL-CCTrCH-InformationAddList-RL-ReconfPrepTDD
                                        ::= SEQUENCE (SIZE (0..maxNrOfCCTrCHs)) OF ProtocolIE-Single-Container { {DL-CCTrCH-
AddInformation-RL-ReconfPrepTDD-IEs} }
DL-CCTrCH-AddInformation-RL-ReconfPrepTDD-IEs RNSAP-PROTOCOL-IES ::= {
   mandatory }
DL-CCTrCH-InformationAddItem-RL-ReconfPrepTDD ::= SEQUENCE {
                         CCTrCH-ID,
   cCTrCH-ID
   tFCS
                         TFCS.
   tFCI-Coding
                         TFCI-Coding,
   punctureLimit
                            PunctureLimit,
   cCTrCH-TPCList
                            CCTrCH-TPCAddList-RL-ReconfPrepTDD OPTIONAL.
                            ProtocolExtensionContainer { {DL-CCTrCH-InformationAddItem-RL-ReconfPrepTDD-ExtIEs} } OPTIONAL,
   iE-Extensions
DL-CCTrCH-InformationAddItem-RL-ReconfPrepTDD-ExtIEs RNSAP-PROTOCOL-EXTENSION ::= {
```

```
{ ID id-TDD-TPC-DownlinkStepSize-InformationAdd-RL-ReconfPrepTDD
                                                             CRITICALITY reject EXTENSION TDD-TPC-DownlinkStepSize PRESENCE optional
   . . .
CCTrCH-TPCAddList-RL-ReconfPrepTDD ::= SEQUENCE (SIZE (1..maxNrOfCCTrCHs)) OF CCTrCH-TPCAddItem-RL-ReconfPrepTDD
CCTrCH-TPCAddItem-RL-ReconfPrepTDD ::= SEOUENCE {
   cCTrCH-ID
                              CCTrCH-ID,
                              ProtocolExtensionContainer { { CCTrCH-TPCAddItem-RL-ReconfPrepTDD-ExtIEs} } OPTIONAL,
   iE-Extensions
CCTrCH-TPCAddItem-RL-ReconfPrepTDD-ExtIEs RNSAP-PROTOCOL-EXTENSION ::= {
DL-CCTrCH-InformationModifyList-RL-ReconfPrepTDD
                                             ::= SEQUENCE (SIZE (0..maxNrOfCCTrCHs)) OF ProtocolIE-Single-Container { {DL-CCTrCH-
ModifyInformation-RL-ReconfPrepTDD-IEs} }
DL-CCTrCH-ModifyInformation-RL-ReconfPrepTDD-IES RNSAP-PROTOCOL-IES ::=
   mandatory }
DL-CCTrCH-InformationModifyItem-RL-ReconfPrepTDD ::= SEQUENCE {
   cCTrCH-ID
                          CCTrCH-ID,
   t.FCS
                          TFCS
                                     OPTIONAL,
                          TFCI-Coding
   tFCI-Coding
                                               OPTIONAL,
   punctureLimit
                              PunctureLimit
                                                      OPTIONAL,
                              CCTrCH-TPCModifyList-RL-ReconfPrepTDD
   cCTrCH-TPCList
                              ProtocolExtensionContainer { {DL-CCTrCH-InformationModifyItem-RL-ReconfPrepTDD-ExtIEs} } OPTIONAL,
   iE-Extensions
   . . .
DL-CCTrCH-InformationModifyItem-RL-ReconfPrepTDD-ExtIEs RNSAP-PROTOCOL-EXTENSION ::= {
   optional},
CCTrCH-TPCModifyList-RL-ReconfPrepTDD ::= SEQUENCE (SIZE (1..maxNrOfCCTrCHs)) OF CCTrCH-TPCModifyItem-RL-ReconfPrepTDD
CCTrCH-TPCModifyItem-RL-ReconfPrepTDD
                                 ::= SEQUENCE {
   cCTrCH-ID
                              CCTrCH-ID.
                              ProtocolExtensionContainer { { CCTrCH-TPCModifyItem-RL-ReconfPrepTDD-ExtIEs} } OPTIONAL,
   iE-Extensions
CCTrCH-TPCModifyItem-RL-ReconfPrepTDD-ExtIEs RNSAP-PROTOCOL-EXTENSION ::= {
```

```
::= SEQUENCE (SIZE (0..maxNrOfCCTrCHs)) OF ProtocolIE-Single-Container { {DL-CCTrCH-
DL-CCTrCH-InformationDeleteList-RL-ReconfPrepTDD
DeleteInformation-RL-ReconfPrepTDD-IEs} }
DL-CCTrCH-DeleteInformation-RL-ReconfPrepTDD-IES RNSAP-PROTOCOL-IES ::=
   mandatory }
DL-CCTrCH-InformationDeleteItem-RL-ReconfPrepTDD ::= SEQUENCE {
                              CCTrCH-ID,
   cCTrCH-ID
   iE-Extensions
                                  ProtocolExtensionContainer { {DL-CCTrCH-InformationDeleteItem-RL-ReconfPrepTDD-ExtIEs} } OPTIONAL,
DL-CCTrCH-InformationDeleteItem-RL-ReconfPrepTDD-ExtIEs RNSAP-PROTOCOL-EXTENSION ::= {
DCH-DeleteList-RL-ReconfPrepTDD
                                         ::= SEQUENCE (SIZE (0..maxNrOfDCHs)) OF DCH-DeleteItem-RL-ReconfPrepTDD
DCH-DeleteItem-RL-ReconfPrepTDD ::= SEQUENCE {
   dCH-ID
   iE-Extensions
                              ProtocolExtensionContainer { {DCH-DeleteItem-RL-ReconfPrepTDD-ExtIEs} } OPTIONAL,
   . . .
DCH-DeleteItem-RL-ReconfPrepTDD-ExtIEs RNSAP-PROTOCOL-EXTENSION ::= {
DSCH-ModifyList-RL-ReconfPrepTDD ::= SEQUENCE (SIZE(0..maxNoOfDSCHs)) OF DSCH-ModifyItem-RL-ReconfPrepTDD
DSCH-ModifyItem-RL-ReconfPrepTDD ::= SEQUENCE {
   dscH-TD
                                     DSCH-ID,
   dl-ccTrCHID
                                     CCTrCH-ID
                                                                    OPTIONAL,
   trChSourceStatisticsDescriptor
                                     TrCH-SrcStatisticsDescr OPTIONAL,
   transportFormatSet
                                     TransportFormatSet
                                                                   OPTIONAL,
   allocationRetentionPriority
                                     AllocationRetentionPriority
                                                                    OPTIONAL,
                                     SchedulingPriorityIndicator
   schedulingPriorityIndicator
                                                                    OPTIONAL,
                                     BLER
                                                                    OPTIONAL,
   transportBearerRequestIndicator
                                     TransportBearerRequestIndicator,
                                  ProtocolExtensionContainer { {DSCH-ModifyItem-RL-ReconfPrepTDD-ExtIEs} } OPTIONAL,
   iE-Extensions
DSCH-ModifyItem-RL-ReconfPrepTDD-ExtIEs RNSAP-PROTOCOL-EXTENSION ::= {
     ID id-TrafficClass
                                         CRITICALITY ignore EXTENSION TrafficClass
                                                                                                    PRESENCE optional }
    { ID id-BindingID
                                                                                                    PRESENCE optional } |
                                         CRITICALITY ignore
                                                                EXTENSION
                                                                          BindingID
   -- Shall be ignored if bearer establishment with ALCAP.
   { ID id-TransportLayerAddress
                                         CRITICALITY ignore
                                                                EXTENSION
                                                                           TransportLayerAddress
                                                                                                    PRESENCE optional } |
   -- Shall be ignored if bearer establishment with ALCAP.
   { ID id-TnlOos
                                         CRITICALITY ignore
                                                                EXTENSION
                                                                           Tn10os
                                                                                                    PRESENCE optional },
   -- Shall be ignored if bearer establishment with ALCAP.
```

```
DSCH-DeleteList-RL-ReconfPrepTDD ::= SEQUENCE (SIZE(0..maxNoOfDSCHs)) OF DSCH-DeleteItem-RL-ReconfPrepTDD
DSCH-DeleteItem-RL-ReconfPrepTDD ::= SEQUENCE {
    dscH-ID
                                    ProtocolExtensionContainer { {DSCH-DeleteItem-RL-ReconfPrepTDD-ExtIEs} } OPTIONAL,
    iE-Extensions
DSCH-DeleteItem-RL-ReconfPrepTDD-ExtIEs RNSAP-PROTOCOL-EXTENSION ::= {
USCH-ModifyList-RL-ReconfPrepTDD ::= SEQUENCE (SIZE(0..maxNoOfUSCHs)) OF USCH-ModifyItem-RL-ReconfPrepTDD
USCH-ModifyItem-RL-ReconfPrepTDD ::= SEQUENCE {
    uSCH-ID
                                        USCH-ID,
    ul-ccTrCHID
                                        CCTrCH-ID
                                                                         OPTIONAL,
    trChSourceStatisticsDescriptor
                                        TrCH-SrcStatisticsDescr OPTIONAL,
    transportFormatSet
                                        TransportFormatSet
                                                                         OPTIONAL,
    allocationRetentionPriority
                                        AllocationRetentionPriority
                                                                         OPTIONAL,
    schedulingPriorityIndicator
                                        SchedulingPriorityIndicator
                                                                         OPTIONAL,
                                                                         OPTIONAL,
    transportBearerRequestIndicator
                                        TransportBearerRequestIndicator,
    rb-Info
                                        RB-Info
                                                                         OPTIONAL,
    iE-Extensions
                                        ProtocolExtensionContainer { {USCH-ModifyItem-RL-ReconfPrepTDD-ExtIEs} } OPTIONAL,
USCH-ModifyItem-RL-ReconfPrepTDD-ExtIEs RNSAP-PROTOCOL-EXTENSION ::= {
     ID id-TrafficClass
                                    CRITICALITY ignore EXTENSION TrafficClass
                                                                                             PRESENCE optional } |
    { ID id-BindingID
                                    CRITICALITY ignore EXTENSION
                                                                    BindingID
                                                                                PRESENCE
                                                                                                 optional
                                                                                                                     } |
    -- Shall be ignored if bearer establishment with ALCAP.
    { ID id-TransportLayerAddress
                                            CRITICALITY ignore
                                                                     EXTENSION
                                                                                TransportLaverAddress
                                                                                                            PRESENCE
                                                                                                                       optional }|
    -- Shall be ignored if bearer establishment with ALCAP.
    { ID id-TnlOos
                                        CRITICALITY
                                                        ignore
                                                                     EXTENSION
                                                                                Tnl0os
                                                                                             PRESENCE
                                                                                                            optional },
    . . .
USCH-DeleteList-RL-ReconfPrepTDD ::= SEQUENCE (SIZE(0..maxNoOfUSCHs)) OF USCH-DeleteItem-RL-ReconfPrepTDD
USCH-DeleteItem-RL-ReconfPrepTDD ::= SEQUENCE {
    11SCH-TD
    iE-Extensions
                                    ProtocolExtensionContainer { {USCH-DeleteItem-RL-ReconfPrepTDD-ExtIEs} } OPTIONAL,
USCH-DeleteItem-RL-ReconfPrepTDD-ExtIEs RNSAP-PROTOCOL-EXTENSION ::= {
RadioLinkReconfigurationPrepareTDD-Extensions RNSAP-PROTOCOL-EXTENSION ::= {
    { ID id-PrimaryCCPCH-RSCP-RL-ReconfPrepTDD
                                                                CRITICALITY ignore EXTENSION PrimaryCCPCH-RSCP
                                                                                                                        PRESENCE optional } |
```

```
ID id-DL-TimeSlot-ISCP-Info-RL-ReconfPrepTDD
                                                              CRITICALITY ignore EXTENSION DL-TimeSlot-ISCP-Info
                                                                                                                   PRESENCE optional }
     ID id-DL-Timeslot-ISCP-LCR-Information-RL-ReconfPrepTDD
                                                             CRITICALITY ignore EXTENSION DL-TimeSlot-ISCP-LCR-Information PRESENCE optional }
     ID id-HSDSCH-TDD-Information
                                                              CRITICALITY reject EXTENSION HSDSCH-TDD-Information
                                                                                                                  PRESENCE optional } |
                                                              CRITICALITY reject EXTENSION HSDSCH-Information-to-Modify
     ID id-HSDSCH-Information-to-Modify
                                                                                                                           PRESENCE optional } |
     ID id-HSDSCH-MACdFlows-to-Add
                                                                      EXTENSION HSDSCH-MACdFlows-Information
                                                                                                                   PRESENCE optional }
                                              CRITICALITY reject
                                                                                                                   PRESENCE optional
     ID id-HSDSCH-MACdFlows-to-Delete
                                                                      EXTENSION HSDSCH-MACdFlows-to-Delete
                                              CRITICALITY reject
                                                                                                                  PRESENCE optional
     ID id-HSPDSCH-RL-ID
                                              CRITICALITY reject
                                                                      EXTENSION RL-ID
     ID id-PDSCH-RL-ID
                                              CRITICALITY ignore
                                                                      EXTENSION RL-ID
                                                                                                                   PRESENCE optional }
     ID id-UL-Synchronisation-Parameters-LCR
                                              CRITICALITY ignore
                                                                      EXTENSION UL-Synchronisation-Parameters-LCR
                                                                                                                   PRESENCE optional } |
-- Mandatory for 1.28Mcps TDD, Not Applicable to 3.84Mcps TDD or 7.68Mcps TDD
     ID id-RL-Information-RL-ReconfPrepTDD
                                                                                                                   PRESENCE optional }
                                              CRITICALITY ignore
                                                                      EXTENSION RL-Information-RL-ReconfPrepTDD
                                                                                                                   PRESENCE optional }
     ID id-PrimaryCCPCH-RSCP-Delta
                                              CRITICALITY ignore
                                                                      EXTENSION PrimaryCCPCH-RSCP-Delta
                                                                                                                   PRESENCE optional }
     ID id-E-DCH-Information-Reconfig
                                              CRITICALITY reject
                                                                      EXTENSION E-DCH-Information-Reconfig
     ID id-E-DCH-Serving-RL-ID
                                              CRITICALITY reject
                                                                      EXTENSION RL-ID
                                                                                                                   PRESENCE optional
     ID id-E-DCH-768-Information-Reconfig
                                                                      EXTENSION E-DCH-768-Information-Reconfig
                                                                                                                   PRESENCE optional
                                              CRITICALITY reject
     ID id-E-DCH-LCR-Information-Reconfig
                                              CRITICALITY reject
                                                                      EXTENSION E-DCH-LCR-Information-Reconfig
                                                                                                                   PRESENCE optional
                                                                      EXTENSION NeedforIdleInterval
                                                                                                                   PRESENCE optional
     ID id-NeedforIdleInterval
                                              CRITICALITY ignore
     ID id-CPC-InformationLCR
                                              CRITICALITY reject
                                                                      EXTENSION CPC-InformationLCR
                                                                                                                   PRESENCE optional
     ID id-RNTI-Allocation-Indicator
                                              CRITICALITY ignore
                                                                      EXTENSION RNTI-Allocation-Indicator
                                                                                                                   PRESENCE optional }
     ID id-DCH-MeasurementType-Indicator
                                                                                                                   PRESENCE optional },
                                              CRITICALITY reject
                                                                      EXTENSION DCH-MeasurementType-Indicator
RL-Information-RL-ReconfPrepTDD ::= SEQUENCE (SIZE (1..maxNrOfRLs)) OF RL-InformationIE-RL-ReconfPrepTDD
RL-InformationIE-RL-ReconfPrepTDD ::= SEQUENCE {
    rL-ID
                                      RL-ID,
    rL-Specific-DCH-Info
                                      RL-Specific-DCH-Info
    iE-Extensions
                                      ProtocolExtensionContainer { { RL-InformationIE-RL-ReconfPrepTDD-ExtIEs} }
                                                                                                                  OPTIONAL,
    . . .
RL-InformationIE-RL-ReconfPrepTDD-ExtIEs RNSAP-PROTOCOL-EXTENSION ::= {
      RADIO LINK RECONFIGURATION READY FDD
         RadioLinkReconfigurationReadyFDD ::= SEQUENCE {
                                   ProtocolIE-Container
                                                             {{RadioLinkReconfigurationReadvFDD-IEs}},
    protocolIEs
                                  ProtocolExtensionContainer {{RadioLinkReconfigurationReadyFDD-Extensions}}
   protocolExtensions
                                                                                                                             OPTIONAL,
RadioLinkReconfigurationReadyFDD-IES RNSAP-PROTOCOL-IES ::= {
                                                         CRITICALITY ignore TYPE RL-InformationResponseList-RL-ReconfReadyFDD
    { ID id-RL-InformationResponseList-RL-ReconfReadyFDD
                                                                                                                                 PRESENCE
optional
    { ID id-CriticalityDiagnostics
                                          CRITICALITY ignore TYPE CriticalityDiagnostics
                                                                                               PRESENCE optional },
```

```
RL-InformationResponseList-RL-ReconfReadyFDD
                                                 ::= SEQUENCE (SIZE (0..maxNrOfRLs)) OF ProtocolIE-Single-Container { {RL-InformationResponse-
RL-ReconfReadyFDD-IEs}
RL-InformationResponse-RL-ReconfReadyFDD-IES RNSAP-PROTOCOL-IES ::= {
    PRESENCE
mandatory }
RL-InformationResponseItem-RL-ReconfReadyFDD ::= SEQUENCE
                                      RL-ID.
   max-UL-SIR
                                      UL-SIR
                                                                                                                          OPTIONAL,
   min-UL-SIR
                                      UL-SIR
                                                                                                                          OPTIONAL,
                                      DL-Power
   maximumDLTxPower
                                                                                                                          OPTIONAL,
   minimumDLTxPower
                                      DL-Power
                                                                                                                          OPTIONAL,
    not-Used-secondary-CCPCH-Info
                                                                                                                          OPTIONAL,
    dl-CodeInformationList
                                      DL-CodeInformationList-RL-ReconfReadyFDD
                                                                                                                          OPTIONAL,
    dCHInformationResponse
                                      DCH-InformationResponseList-RL-ReconfReadyFDD
                                                                                                                          OPTIONAL,
   not-Used-dSCHsToBeAddedOrModified
                                                                                                                          OPTIONAL,
    iE-Extensions
                                      ProtocolExtensionContainer { {RL-InformationResponseItem-RL-ReconfReadyFDD-ExtIEs} }
                                                                                                                          OPTIONAL,
RL-InformationResponseItem-RL-ReconfReadyFDD-ExtIEs RNSAP-PROTOCOL-EXTENSION ::= {
     ID id-DL-PowerBalancing-UpdatedIndicator
                                                     CRITICALITY ignore EXTENSION DL-PowerBalancing-UpdatedIndicator
                                                                                                                            PRESENCE optional
} |
    { ID id-Primary-CPICH-Usage-For-Channel-Estimation CRITICALITY ignore EXTENSION Primary-CPICH-Usage-For-Channel-Estimation
                                                                                                                            PRESENCE
optional }
    { ID id-Secondary-CPICH-Information-Change
                                                     CRITICALITY ignore EXTENSION Secondary-CPICH-Information-Change
                                                                                                                            PRESENCE
optional }
    { ID id-EDCH-FDD-InformationResponse
                                                     CRITICALITY ignore EXTENSION EDCH-FDD-InformationResponse
                                                                                                                            PRESENCE optional
} |
    ID id-EDCH-RLSet-Id
                                                                                                                            PRESENCE
                                                     CRITICALITY ignore EXTENSION RL-Set-ID
optional }
    { ID id-EDCH-FDD-DL-ControlChannelInformation
                                                     CRITICALITY ignore EXTENSION EDCH-FDD-DL-ControlChannelInformation
                                                                                                                            PRESENCE
optional }|
     ID id-F-DPCH-SlotFormat
                                                     CRITICALITY ignore EXTENSION F-DPCH-SlotFormat
                                                                                                                            PRESENCE optional
    ID id-HSDSCH-PreconfigurationInfo
                                                     CRITICALITY ignore EXTENSION HSDSCH-PreconfigurationInfo
                                                                                                                            PRESENCE optional
    { ID id-Non-Serving-RL-Preconfig-Info
                                                     CRITICALITY ignore EXTENSION Non-Serving-RL-Preconfig-Info
                                                                                                                            PRESENCE optional
},
DL-CodeInformationList-RL-ReconfReadyFDD ::= ProtocolIE-Single-Container {{ DL-CodeInformationListIEs-RL-ReconfReadyFDD }}
DL-CodeInformationListIEs-RL-ReconfReadyFDD RNSAP-PROTOCOL-IES ::= {
    { ID id-FDD-DL-CodeInformation CRITICALITY ignore TYPE FDD-DL-CodeInformation
                                                                                    PRESENCE mandatory }
DCH-InformationResponseList-RL-ReconfReadyFDD
                                                         ::= ProtocolIE-Single-Container { {DCH-InformationResponseListIEs-RL-ReconfReadyFDD} }
```

```
DCH-InformationResponseListIEs-RL-ReconfReadyFDD RNSAP-PROTOCOL-IES ::= {
     ID id-DCH-InformationResponse
                                      CRITICALITY ignore TYPE DCH-InformationResponse
                                                                                            PRESENCE mandatory
RadioLinkReconfigurationReadyFDD-Extensions RNSAP-PROTOCOL-EXTENSION ::= {
     ID id-HSDSCH-RNTI
                                              CRITICALITY ignore
                                                                                                                  PRESENCE optional }
                                                                     EXTENSION HSDSCH-RNTI
                                              CRITICALITY ignore
                                                                                                                  PRESENCE optional
     ID id-HSDSCH-FDD-Information-Response
                                                                     EXTENSION HSDSCH-FDD-Information-Response
     ID id-MAChs-ResetIndicator
                                              CRITICALITY ignore
                                                                     EXTENSION MAChs-ResetIndicator
                                                                                                                  PRESENCE optional
     ID id-Fast-Reconfiguration-Permission
                                              CRITICALITY ignore
                                                                     EXTENSION Fast-Reconfiguration-Permission
                                                                                                                  PRESENCE optional } |
     ID id-Continuous-Packet-Connectivity-HS-SCCH-Less-Information-Response
                                                                                 CRITICALITY ignore
                                                                                                      EXTENSION Continuous-Packet-Connectivity-
HS-SCCH-Less-Information-Response
                                     PRESENCE optional }
     ID id-Additional-HS-Cell-RL-Reconf-Response CRITICALITY ignore
                                                                         EXTENSION Additional-HS-Cell-RL-Reconf-Response
                                                                                                                          PRESENCE optional } |
     ID id-Additional-EDCH-Cell-Information-ResponseRLReconf
                                                                 CRITICALITY ignore EXTENSION Additional-EDCH-Cell-Information-Response-
RLReconf-List
                      PRESENCE optional },
Additional-HS-Cell-RL-Reconf-Response
                                     ::= SEQUENCE (SIZE (1..maxNrOfHSDSCH-1)) OF Additional-HS-Cell-RL-Reconf-Response-ItemIEs
Additional-HS-Cell-RL-Reconf-Response-ItemIEs ::=SEQUENCE{
   hSPDSCH-RL-ID
                                                      RL-ID.
   hSDSCH-RNTI
                                                     HSDSCH-RNTI,
   hs-DscH-FDD-secondary-serving-Information-Response Hs-DscH-FDD-secondary-serving-Information-Response.
                                  ProtocolExtensionContainer { { Additional-HS-Cell-RL-Reconf-Response-ItemIEs-ExtIEs} } OPTIONAL,
    . . .
Additional-HS-Cell-RL-Reconf-Response-ItemIEs-ExtIEs
                                                   RNSAP-PROTOCOL-EXTENSION ::= {
     ****************
-- RADIO LINK RECONFIGURATION READY TDD
         ***************
RadioLinkReconfigurationReadyTDD ::= SEQUENCE {
   protocolIEs
                                  ProtocolIE-Container
                                                             {{RadioLinkReconfigurationReadyTDD-IEs}},
                                  ProtocolExtensionContainer {{RadioLinkReconfigurationReadyTDD-Extensions}}
   protocolExtensions
                                                                                                                            OPTIONAL,
RadioLinkReconfigurationReadyTDD-IES RNSAP-PROTOCOL-IES ::= {
    { ID id-RL-InformationResponse-RL-ReconfReadyTDD
                          CRITICALITY ignore TYPE RL-InformationResponse-RL-ReconfReadyTDD
                                                                                            PRESENCE optional
    --This RL-InformationResponse-RL-ReconfReadyTDD is for the first RL repetition in the list.
    --Repetitions 2 and on are defined in Multiple-RL-InformationResponse-RL-ReconfReadyTDD.
    { ID id-CriticalityDiagnostics
                                         CRITICALITY ignore TYPE CriticalityDiagnostics
                                                                                              PRESENCE optional },
RL-InformationResponse-RL-ReconfReadyTDD ::= SEQUENCE {
```

```
rL-ID
                                  RL-ID.
   max-UL-SIR
                                  UL-SIR
                                                  OPTIONAL,
   min-UL-SIR
                                  UL-SIR
                                                  OPTIONAL.
   maximumDLTxPower
                                  DL-Power
                                                  OPTIONAL,
   minimumDLTxPower
                                  DL-Power
                                                  OPTIONAL.
                                  Secondary-CCPCH-Info-TDD
    secondary-CCPCH-Info-TDD
                                                             OPTIONAL,
                                  UL-CCTrCH-InformationList-RL-ReconfReadyTDD
    ul-CCTrCH-Information
                                                                                 OPTIONAL,
                                  DL-CCTrCH-InformationList-RL-ReconfReadyTDD OPTIONAL.
    dl-CCTrCH-Information
    dCHInformationResponse
                                  DCH-InformationResponseList-RL-ReconfReadyTDD
                                                                                OPTIONAL,
                                  DSCHToBeAddedOrModified-RL-ReconfReadyTDD OPTIONAL,
    dSCHsToBeAddedOrModified
    uSCHsToBeAddedOrModified
                                  USCHToBeAddedOrModified-RL-ReconfReadyTDD OPTIONAL,
                                  ProtocolExtensionContainer { {RL-InformationResponse-RL-ReconfReadyTDD-ExtIEs} }
   iE-Extensions
    . . .
RL-InformationResponse-RL-ReconfReadyTDD-ExtIES RNSAP-PROTOCOL-EXTENSION ::= {
    { ID id-UL-TimingAdvanceCtrl-LCR
                                                          CRITICALITY ignore EXTENSION UL-TimingAdvanceCtrl-LCR
                                                                                                                        PRESENCE optional } |
    --For 1.28Mcps TDD only
   { ID id-secondary-LCR-CCPCH-Info-TDD
                                                          CRITICALITY ignore EXTENSION Secondary-LCR-CCPCH-Info-TDD
                                                                                                                        PRESENCE optional } |
    --For 1.28Mcps TDD only
     ID id-secondary-CCPCH-Info-RL-ReconfReadyTDD768
                                                          CRITICALITY ignore EXTENSION Secondary-CCPCH-Info-TDD768
                                                                                                                        PRESENCE optional } |
    { ID id-UARFCNforNt
                                                          CRITICALITY ignore EXTENSION UARFON
                                                                                                                        PRESENCE optional },
    -- Applicable to 1.28Mcps TDD only
    . . .
UL-CCTrCH-InformationList-RL-ReconfReadyTDD
                                                  ::= ProtocolIE-Single-Container {{UL-CCTrCHInformationListIEs-RL-ReconfReadyTDD}}}
UL-CCTrCHInformationListIEs-RL-ReconfReadyTDD RNSAP-PROTOCOL-IES ::= {
    PRESENCE
mandatory }
UL-CCTrCHInformationListIE-RL-ReconfReadyTDD ::= SEQUENCE (SIZE (0..maxNrOfCCTrCHs)) OF UL-CCTrCH-InformationItem-RL-ReconfReadyTDD
UL-CCTrCH-InformationItem-RL-ReconfReadyTDD ::= SEQUENCE {
    cCTrCH-ID
                                  CCTrCH-ID,
                                  UL-DPCH-InformationAddList-RL-ReconfReadyTDD
   ul-DPCH-AddInformation
                                                                                         OPTIONAL,
    --For 3.84Mcps TDD only
    ul-DPCH-ModifyInformation
                                  UL-DPCH-InformationModifyList-RL-ReconfReadyTDD
                                                                                            OPTIONAL,
    ul-DPCH-DeleteInformation
                                  UL-DPCH-InformationDeleteList-RL-ReconfReadyTDD
                                                                                            OPTIONAL,
                                   ProtocolExtensionContainer { { UL-CCTrCH-InformationItem-RL-ReconfReadyTDD-ExtIEs} } OPTIONAL,
   iE-Extensions
UL-CCTrCH-InformationItem-RL-ReconfReadyTDD-ExtIES RNSAP-PROTOCOL-EXTENSION ::= {
    { ID id-UL-DPCH-LCR-InformationAddListIE-RL-ReconfReadvTDD
                                                                 CRITICALITY ignore
                                                                                         EXTENSION UL-DPCH-LCR-InformationAddList-RL-
ReconfReadyTDD
                   PRESENCE optional }
    -- For 1.28Mcps TDD only
    { ID id-UL-DPCH-InformationAddListIE-RL-ReconfReadyTDD768
                                                                 CRITICALITY ignore
                                                                                         EXTENSION UL-DPCH-InformationAddList-RL-
ReconfReadyTDD768
                       PRESENCE optional },
    -- For 7.68Mcps TDD only
```

```
UL-DPCH-LCR-InformationAddList-RL-ReconfReadyTDD ::= SEQUENCE {
    repetitionPeriod
                                    RepetitionPeriod,
    repetitionLength
                                    RepetitionLength,
    tDD-DPCHOffset
                                    TDD-DPCHOffset,
    uL-TimeslotLCR-Info
                                    UL-TimeslotLCR-Information,
                                    ProtocolExtensionContainer { {UL-DPCH-LCR-InformationAddItem-RL-ReconfReadyTDD-ExtIEs} } OPTIONAL,
    iE-Extensions
UL-DPCH-LCR-InformationAddItem-RL-ReconfReadyTDD-ExtIEs RNSAP-PROTOCOL-EXTENSION ::= {
UL-DPCH-InformationAddList-RL-ReconfReadyTDD ::= ProtocolIE-Single-Container {{UL-DPCH-InformationAddListIEs-RL-ReconfReadyTDD}}
UL-DPCH-InformationAddListIEs-RL-ReconfReadyTDD RNSAP-PROTOCOL-IES ::= {
    { ID id-UL-DPCH-InformationAddListIE-RL-ReconfReadyTDD CRITICALITY ignore TYPE UL-DPCH-InformationAddListIE-RL-ReconfReadyTDD
                                                                                                                                          PRESENCE
optional }
UL-DPCH-InformationAddListIE-RL-ReconfReadyTDD ::= SEQUENCE {
    repetitionPeriod
                                    RepetitionPeriod,
    repetitionLength
                                    RepetitionLength,
    tDD-DPCHOffset
                                    TDD-DPCHOffset,
    rxTimingDeviationForTA
                                    RxTimingDeviationForTA
                                                                    OPTIONAL,
    uL-Timeslot-Information
                                    UL-Timeslot-Information,
    iE-Extensions
                                    ProtocolExtensionContainer { {UL-DPCH-InformationAddItem-RL-ReconfReadyTDD-ExtIEs} } OPTIONAL,
UL-DPCH-InformationAddItem-RL-ReconfReadyTDD-ExtIEs RNSAP-PROTOCOL-EXTENSION ::= {
    { ID id-RxTimingDeviationForTAext
                                            CRITICALITY ignore
                                                                    EXTENSION RxTimingDeviationForTAext
                                                                                                          PRESENCE optional },
    . . .
UL-DPCH-InformationAddList-RL-ReconfReadyTDD768 ::= SEQUENCE {
    repetitionPeriod
                                    RepetitionPeriod,
    repetitionLength
                                    RepetitionLength,
    tDD-DPCHOffset
                                    TDD-DPCHOffset,
    rxTimingDeviationForTA768
                                        RxTimingDeviationForTA768
                                                                            OPTIONAL,
    uL-Timeslot-Information768
                                        UL-Timeslot-Information768,
    iE-Extensions
                                    ProtocolExtensionContainer { {UL-DPCH-InformationAddItem-RL-ReconfReadyTDD768-ExtIEs} } OPTIONAL,
UL-DPCH-InformationAddItem-RL-ReconfReadyTDD768-ExtIEs RNSAP-PROTOCOL-EXTENSION ::= {
UL-DPCH-InformationModifyList-RL-ReconfReadyTDD ::= ProtocolIE-Single-Container {{UL-DPCH-InformationModifyListIEs-RL-ReconfReadyTDD}}
UL-DPCH-InformationModifyListIEs-RL-ReconfReadyTDD RNSAP-PROTOCOL-IES ::= {
```

```
{ ID id-UL-DPCH-InformationModifyListIE-RL-ReconfReadyTDD
                                                         CRITICALITY ignore TYPE UL-DPCH-InformationModifyListIE-RL-ReconfReadyTDD
   PRESENCE mandatory }
UL-DPCH-InformationModifyListIE-RL-ReconfReadyTDD::= SEQUENCE {
   repetitionPeriod
                                RepetitionPeriod
                                                         OPTIONAL,
   repetitionLength
                                RepetitionLength
                                                         OPTIONAL.
   tDD-DPCHOffset
                                TDD-DPCHOffset
                                                         OPTIONAL,
   uL-Timeslot-InformationModifyList-RL-ReconfReadyTDD
                                                         UL-Timeslot-InformationModifyList-RL-ReconfReadyTDD
                                                                                                             OPTIONAL,
   --For 3.84Mcps TDD only
   iE-Extensions
                                ProtocolExtensionContainer { {UL-DPCH-InformationModifyItem-RL-ReconfReadyTDD-ExtIEs} } OPTIONAL,
   . . .
UL-DPCH-InformationModifyItem-RL-ReconfReadyTDD-ExtIEs RNSAP-PROTOCOL-EXTENSION ::= {
   { ID id-UL-Timeslot-LCR-InformationModifyList-RL-ReconfReadyTDD CRITICALITY ignore
                                                                                  EXTENSION UL-TimeslotLCR-InformationModifyList-RL-
ReconfReadyTDD
                  PRESENCE optional }
   --For 1.28Mcps TDD only
   PRESENCE optional },
ReconfReadyTDD768
   --For 7.68Mcps TDD only
UL-TimeslotLCR-InformationModifyList-RL-ReconfReadyTDD::= SEQUENCE ( SIZE (1..maxNrOfTsLCR)) OF UL-TimeslotLCR-InformationModifyItem-RL-
ReconfReadyTDD
UL-TimeslotLCR-InformationModifyItem-RL-ReconfReadyTDD ::= SEQUENCE {
   timeSlotLCR
                                TimeSlotLCR,
   midambleShiftLCR
                                MidambleShiftLCR
                                                         OPTIONAL,
   tFCI-Presence
                                TFCI-Presence
                                                     OPTIONAL,
                                   TDD-UL-Code-LCR-InformationModifyList-RL-ReconfReadyTDD
   tDD-uL-Code-LCR-Information
                                                                                          OPTIONAL,
   iE-Extensions
                                ProtocolExtensionContainer { { UL-TimeslotLCR-InformationModifyItem-RL-ReconfReadyTDD-ExtIEs} } OPTIONAL,
TDD-UL-Code-LCR-InformationModifyList-RL-ReconfReadyTDD::= SEQUENCE ( SIZE (1..maxNrOfDPCHsLCR)) OF TDD-UL-Code-LCR-InformationModifyItem-RL-
ReconfReadyTDD
TDD-UL-Code-LCR-InformationModifyItem-RL-ReconfReadyTDD ::= SEQUENCE {
   dPCH-ID
                                DPCH-ID,
   tDD-ChannelisationCodeLCR
                                    TDD-ChannelisationCodeLCR
                                                                OPTIONAL,
   iE-Extensions
                                ProtocolExtensionContainer { {TDD-UL-Code-LCR-InformationModifyItem-RL-ReconfReadyTDD-ExtIEs} } OPTIONAL,
TDD-UL-Code-LCR-InformationModifyItem-RL-ReconfReadyTDD-ExtIEs RNSAP-PROTOCOL-EXTENSION ::=
    PRESENCE optional },
   . . .
UL-TimeslotLCR-InformationModifyItem-RL-ReconfReadyTDD-ExtIEs RNSAP-PROTOCOL-EXTENSION ::= {
   . . .
```

```
UL-Timeslot-InformationModifyList-RL-ReconfReadyTDD::= SEQUENCE ( SIZE (1..maxNrOfTS)) OF UL-Timeslot-InformationModifyList-RL-ReconfReadyTDD
UL-Timeslot-InformationModifyItem-RL-ReconfReadyTDD ::= SEQUENCE {
                                    TimeSlot,
    timeSlot
    midambleShiftAndBurstType
                                                MidambleShiftAndBurstType
                                                                                     OPTIONAL.
    tFCI-Presence
                                    TFCI-Presence
                                                            OPTIONAL,
    uL-Code-Information
                                TDD-UL-Code-InformationModifyList-RL-ReconfReadyTDD
                                                                                            OPTIONAL,
                                    ProtocolExtensionContainer { {UL-Timeslot-InformationModifyItem-RL-ReconfReadyTDD-ExtIEs} } OPTIONAL,
    iE-Extensions
UL-Timeslot-InformationModifyItem-RL-ReconfReadyTDD-ExtIEs RNSAP-PROTOCOL-EXTENSION ::= {
TDD-UL-Code-InformationModifyList-RL-ReconfReadyTDD::= SEOUENCE ( SIZE (1..maxNrOfDPCHs)) OF TDD-UL-Code-InformationModifyItem-RL-ReconfReadyTDD
TDD-UL-Code-InformationModifyItem-RL-ReconfReadyTDD ::= SEQUENCE {
    dPCH-TD
                                    DPCH-ID,
    tDD-ChannelisationCode
                                    TDD-ChannelisationCode
                                    ProtocolExtensionContainer { {TDD-UL-Code-InformationModifyItem-RL-ReconfReadyTDD-ExtIEs} } OPTIONAL,
    iE-Extensions
    . . .
TDD-UL-Code-InformationModifyItem-RL-ReconfReadyTDD-ExtIEs RNSAP-PROTOCOL-EXTENSION ::= {
UL-Timeslot-InformationModifyList-RL-ReconfReadyTDD768::= SEOUENCE ( SIZE (1..maxNrOfTS)) OF UL-Timeslot-InformationModifyItem-RL-ReconfReadyTDD768
UL-Timeslot-InformationModifyItem-RL-ReconfReadyTDD768 ::= SEQUENCE {
    timeSlot
                                    TimeSlot,
    midambleShiftAndBurstType768
                                   MidambleShiftAndBurstType768
                                                                            OPTIONAL,
    tFCI-Presence
                                    TFCI-Presence
                                                            OPTIONAL,
    uL-Code-Information768
                                    TDD-UL-Code-InformationModifyList-RL-ReconfReadyTDD768
                                                                                                OPTIONAL,
                                    ProtocolExtensionContainer { {UL-Timeslot-InformationModifyItem-RL-ReconfReadyTDD768-ExtIEs} } OPTIONAL,
    iE-Extensions
UL-Timeslot-InformationModifyItem-RL-ReconfReadyTDD768-ExtIEs RNSAP-PROTOCOL-EXTENSION ::= {
TDD-UL-Code-InformationModifyList-RL-ReconfReadyTDD768::= SEQUENCE ( SIZE (1..maxNrOfDPCHs768)) OF TDD-UL-Code-InformationModifyItem-RL-
ReconfReadvTDD768
TDD-UL-Code-InformationModifyItem-RL-ReconfReadyTDD768 ::= SEQUENCE {
    dPCH-ID
                                    DPCH-ID,
    tDD-ChannelisationCode768
                                    TDD-ChannelisationCode768
                                                                    OPTIONAL,
    iE-Extensions
                                    ProtocolExtensionContainer { {TDD-UL-Code-InformationModifyItem-RL-ReconfReadyTDD768-ExtIEs} } OPTIONAL,
```

```
TDD-UL-Code-InformationModifyItem-RL-ReconfReadyTDD768-ExtIEs RNSAP-PROTOCOL-EXTENSION ::= {
UL-DPCH-InformationDeleteList-RL-ReconfReadyTDD ::= ProtocolIE-Single-Container {{UL-DPCH-InformationDeleteListIEs-RL-ReconfReadyTDD}}
UL-DPCH-InformationDeleteListIEs-RL-ReconfReadyTDD RNSAP-PROTOCOL-IES ::= {
   PRESENCE mandatory
UL-DPCH-InformationDeleteListIE-RL-ReconfReadyTDD ::= SEQUENCE (SIZE (0..maxNrOfDPCHs)) OF UL-DPCH-InformationDeleteItem-RL-ReconfReadyTDD
UL-DPCH-InformationDeleteItem-RL-ReconfReadyTDD ::= SEQUENCE {
   dPCH-ID
                           DPCH-ID,
   iE-Extensions
                               ProtocolExtensionContainer { {UL-DPCH-InformationDeleteList-RL-ReconfReadyTDD-ExtIEs} } OPTIONAL,
UL-DPCH-InformationDeleteList-RL-ReconfReadyTDD-ExtIEs RNSAP-PROTOCOL-EXTENSION ::= {
                                             ::= ProtocolIE-Single-Container {{DL-CCTrCHInformationListIEs-RL-ReconfReadyTDD}}}
DL-CCTrCH-InformationList-RL-ReconfReadyTDD
DL-CCTrCHInformationListIEs-RL-ReconfReadyTDD RNSAP-PROTOCOL-IES ::= {
   PRESENCE
mandatory }
DL-CCTrCHInformationListIE-RL-ReconfReadyTDD ::= SEQUENCE (SIZE (0..maxNrOfCCTrCHs)) OF DL-CCTrCH-InformationItem-RL-ReconfReadyTDD
DL-CCTrCH-InformationItem-RL-ReconfReadvTDD ::= SEOUENCE {
   cCTrCH-ID
                               CCTrCH-ID.
   dl-DPCH-AddInformation
                               DL-DPCH-InformationAddList-RL-ReconfReadyTDD
                                                                               OPTIONAL.
   --For 3.84Mcps TDD only
   dl-DPCH-ModifyInformation
                               DL-DPCH-InformationModifyList-RL-ReconfReadyTDD
                                                                               OPTIONAL,
   dl-DPCH-DeleteInformation
                               DL-DPCH-InformationDeleteList-RL-ReconfReadyTDD
                                                                               OPTIONAL,
                               ProtocolExtensionContainer { {DL-CCTrCH-InformationItem-RL-ReconfReadyTDD-ExtIEs} } OPTIONAL,
   iE-Extensions
   . . .
DL-CCTrCH-InformationItem-RL-ReconfReadyTDD-ExtIES RNSAP-PROTOCOL-EXTENSION ::= {
   EXTENSION DL-DPCH-LCR-InformationAddList-RL-
ReconfReadvTDD
                 PRESENCE optional |
   -- For 1.28Mcps TDD only
    ID id-CCTrCH-Maximum-DL-Power-RL-ReconfReadyTDD
                                                           CRITICALITY ignore
                                                                               EXTENSION DL-Power
                                                                                                                 PRESENCE optional
   -- Applicable to 3.84Mcps TDD and 7.68Mcps TDD only, this is a DCH type CCTrCH power
     ID id-CCTrCH-Minimum-DL-Power-RL-ReconfReadyTDD
                                                          CRITICALITY ignore
                                                                               EXTENSION DL-Power
                                                                                                                 PRESENCE optional
   -- Applicable to 3.84Mcps TDD and 7.68Mcps TDD only, this is a DCH type CCTrCH power
```

739

```
{ ID id-DL-DPCH-InformationAddListIE-RL-ReconfReadyTDD768
                                                                    CRITICALITY ignore
                                                                                             EXTENSION DL-DPCH-InformationAddList-RL-
ReconfReadyTDD768
                                        PRESENCE optional |
    --For 7.68Mcps TDD only
    { ID id-DL-DPCH-InformationDeleteList768-RL-ReconfReadyTDD
                                                                    CRITICALITY ignore
                                                                                             EXTENSION DL-DPCH-InformationDeleteList768-RL-
ReconfReadyTDD
                   PRESENCE optional },
DL-DPCH-LCR-InformationAddList-RL-ReconfReadyTDD ::= SEQUENCE {
                                    RepetitionPeriod,
    repetitionPeriod
    repetitionLength
                                    RepetitionLength,
    tDD-DPCHOffset
                                    TDD-DPCHOffset,
    dL-TimeslotLCR-Info
                                    DL-TimeslotLCR-Information,
    iE-Extensions
                                    ProtocolExtensionContainer { {DL-DPCH-LCR-InformationAddItem-RL-ReconfReadyTDD-ExtIEs} } OPTIONAL,
DL-DPCH-LCR-InformationAddItem-RL-ReconfReadyTDD-ExtIEs RNSAP-PROTOCOL-EXTENSION ::= {
DL-DPCH-InformationAddList-RL-ReconfReadyTDD ::= ProtocolIE-Single-Container {{DL-DPCH-InformationAddListIEs-RL-ReconfReadyTDD}}
DL-DPCH-InformationAddListIEs-RL-ReconfReadvTDD RNSAP-PROTOCOL-IES ::= {
    { ID id-DL-DPCH-InformationAddListIE-RL-ReconfReadyTDD CRITICALITY ignore TYPE DL-DPCH-InformationAddListIE-RL-ReconfReadyTDD
                                                                                                                                         PRESENCE
mandatory }
DL-DPCH-InformationAddListIE-RL-ReconfReadyTDD ::= SEQUENCE {
    repetitionPeriod
                                    RepetitionPeriod,
                                    RepetitionLength,
    repetitionLength
    tDD-DPCHOffset
                                    TDD-DPCHOffset,
    dL-Timeslot-Information
                                    DL-Timeslot-Information,
                                    ProtocolExtensionContainer { {DL-DPCH-InformationAddItem-RL-ReconfReadyTDD-ExtIEs} } OPTIONAL,
    iE-Extensions
    . . .
DL-DPCH-InformationAddItem-RL-ReconfReadyTDD-ExtIEs RNSAP-PROTOCOL-EXTENSION ::= {
DL-DPCH-InformationAddList-RL-ReconfReadyTDD768 ::= SEQUENCE {
    repetitionPeriod
                                    RepetitionPeriod,
    repetitionLength
                                    RepetitionLength,
    tDD-DPCHOffset
                                    TDD-DPCHOffset,
    dL-Timeslot-Information768
                                    DL-Timeslot-Information768,
   iE-Extensions
                                    ProtocolExtensionContainer { {DL-DPCH-InformationAddItem-RL-ReconfReadvTDD768-ExtIEs} } OPTIONAL.
DL-DPCH-InformationAddItem-RL-ReconfReadyTDD768-ExtIEs RNSAP-PROTOCOL-EXTENSION ::= {
    . . .
```

```
DL-DPCH-InformationModifyList-RL-ReconfReadyTDD ::= ProtocolIE-Single-Container {{DL-DPCH-InformationModifyListIEs-RL-ReconfReadyTDD}}
DL-DPCH-InformationModifyListIEs-RL-ReconfReadyTDD RNSAP-PROTOCOL-IES ::= {
   PRESENCE mandatory }
DL-DPCH-InformationModifyListIE-RL-ReconfReadyTDD ::= SEOUENCE
   repetitionPeriod
                               RepetitionPeriod
                                                       OPTIONAL,
   repetitionLength
                               RepetitionLength
                                                       OPTIONAL.
   tDD-DPCHOffset
                               TDD-DPCHOffset
                                                       OPTIONAL,
   dL-Timeslot-InformationModifyList-RL-ReconfReadyTDD
                                                       DL-Timeslot-InformationModifyList-RL-ReconfReadyTDD
                                                                                                         OPTIONAL,
   --For 3.84Mcps TDD only
   iE-Extensions
                               ProtocolExtensionContainer { {DL-DPCH-InformationModifyItem-RL-ReconfReadyTDD-ExtIEs} } OPTIONAL,
DL-DPCH-InformationModifyItem-RL-ReconfReadyTDD-ExtIEs RNSAP-PROTOCOL-EXTENSION ::= {
   EXTENSION DL-TimeslotLCR-InformationModifyList-RL-
ReconfReadyTDD
                 PRESENCE optional }
   --For 1.28Mcps TDD only
   ReconfReadyTDD768
                    PRESENCE optional },
   --For 7.68Mcps TDD only
DL-TimeslotLCR-InformationModifyList-RL-ReconfReadyTDD::= SEQUENCE ( SIZE (1..maxNrOfTsLCR)) OF DL-TimeslotLCR-InformationModifyItem-RL-
ReconfReadyTDD
DL-TimeslotLCR-InformationModifyItem-RL-ReconfReadyTDD ::= SEQUENCE {
   timeSlotLCR
                               TimeSlotLCR,
   midambleShiftLCR
                               MidambleShiftLCR
                                                       OPTIONAL.
   tFCT-Presence
                               TFCI-Presence
                                                    OPTIONAL,
                               TDD-DL-Code-LCR-InformationModifvList-RL-ReconfReadvTDD
   tDD-dL-Code-LCR-Information
                                                                                    OPTIONAL,
                               ProtocolExtensionContainer { {DL-TimeslotLCR-InformationModifyItem-RL-ReconfReadyTDD-ExtIEs} } OPTIONAL,
   iE-Extensions
TDD-DL-Code-LCR-InformationModifyList-RL-ReconfReadyTDD::= SEQUENCE ( SIZE (1..maxNrOfDPCHsLCR)) OF TDD-DL-Code-LCR-InformationModifyItem-RL-
ReconfReadyTDD
TDD-DL-Code-LCR-InformationModifyItem-RL-ReconfReadyTDD ::= SEQUENCE {
   dPCH-ID
                               DPCH-ID.
   tDD-ChannelisationCodeLCR
                               TDD-ChannelisationCodeLCR
                                                           OPTIONAL,
   iE-Extensions
                               ProtocolExtensionContainer { TDD-DL-Code-LCR-InformationModifyItem-RL-ReconfReadyTDD-ExtIEs} } OPTIONAL.
   . . .
TDD-DL-Code-LCR-InformationModifyItem-RL-ReconfReadyTDD-ExtIEs RNSAP-PROTOCOL-EXTENSION ::= {
   { ID id-TDD-DL-DPCH-TimeSlotFormatModifyItem-LCR-RL-ReconfReadyTDD
                                                                 CRITICALITY reject
                                                                                       EXTENSION TDD-DL-DPCH-TimeSlotFormat-LCR
   PRESENCE optional },
```

```
DL-TimeslotLCR-InformationModifyItem-RL-ReconfReadyTDD-ExtIEs RNSAP-PROTOCOL-EXTENSION ::= {
     ID id-Maximum-DL-Power-TimeslotLCR-InformationModifyItem-RL-ReconfReadyTDD CRITICALITY ignore EXTENSION
                                                                                                             DL-Power
                                                                                                                        PRESENCE optional }|
     ID id-Minimum-DL-Power-TimeslotLCR-InformationModifyItem-RL-ReconfReadyTDD CRITICALITY ignore EXTENSION
                                                                                                             DL-Power
                                                                                                                        PRESENCE optional },
DL-Timeslot-InformationModifyList-RL-ReconfReadyTDD::= SEQUENCE ( SIZE (1..maxNrOfTS)) OF DL-Timeslot-InformationModifyItem-RL-ReconfReadyTDD
DL-Timeslot-InformationModifyItem-RL-ReconfReadyTDD ::= SEQUENCE
    timeSlot
                                 TimeSlot,
   midambleShiftAndBurstType
                                 MidambleShiftAndBurstType
                                                                    OPTIONAL,
                                  TFCI-Presence
                                                        OPTIONAL.
   tFCI-Presence
    dL-Code-Information
                                  TDD-DL-Code-InformationModifyList-RL-ReconfReadyTDD
                                                                                          OPTIONAL.
                                  ProtocolExtensionContainer { {DL-Timeslot-InformationModifyItem-RL-ReconfReadyTDD-ExtIEs} } OPTIONAL,
   iE-Extensions
DL-Timeslot-InformationModifyItem-RL-ReconfReadyTDD-ExtIES RNSAP-PROTOCOL-EXTENSION ::= {
TDD-DL-Code-InformationModifyList-RL-ReconfReadyTDD::= SEQUENCE ( SIZE (1..maxNrOfDPCHs)) OF TDD-DL-Code-InformationModifyItem-RL-ReconfReadyTDD
TDD-DL-Code-InformationModifyItem-RL-ReconfReadyTDD ::= SEQUENCE
    dPCH-ID
                                  DPCH-ID.
    tDD-ChannelisationCode
                                  TDD-ChannelisationCode
                                                            OPTIONAL,
   iE-Extensions
                                  ProtocolExtensionContainer { {TDD-DL-Code-InformationModifyItem-RL-ReconfReadyTDD-ExtIEs} } OPTIONAL,
TDD-DL-Code-InformationModifyItem-RL-ReconfReadyTDD-ExtIEs RNSAP-PROTOCOL-EXTENSION ::= {
    PRESENCE optional },
    -- This IE shall not be used
    . . .
DL-Timeslot-InformationModifyList-RL-ReconfReadyTDD768::= SEOUENCE ( SIZE (1..maxNrOfTS)) OF DL-Timeslot-InformationModifyItem-RL-ReconfReadyTDD768
DL-Timeslot-InformationModifyItem-RL-ReconfReadyTDD768 ::= SEQUENCE {
   timeSlot
                                  TimeSlot,
   midambleShiftAndBurstType768
                                 MidambleShiftAndBurstType768
                                                                        OPTIONAL,
    tFCI-Presence
                                  TFCI-Presence
                                                        OPTIONAL,
                                  TDD-DL-Code-InformationModifyList-RL-ReconfReadyTDD768
    dL-Code-Information768
                                  ProtocolExtensionContainer { {DL-Timeslot-InformationModifyItem-RL-ReconfReadyTDD768-ExtIEs} } OPTIONAL,
   iE-Extensions
    . . .
DL-Timeslot-InformationModifyItem-RL-ReconfReadyTDD768-ExtIEs RNSAP-PROTOCOL-EXTENSION ::= {
```

```
TDD-DL-Code-InformationModifyList-RL-ReconfReadyTDD768::= SEQUENCE ( SIZE (1..maxNrOfDPCHs768)) OF TDD-DL-Code-InformationModifyItem-RL-
ReconfReadyTDD768
TDD-DL-Code-InformationModifyItem-RL-ReconfReadyTDD768 ::= SEQUENCE {
                                DPCH-ID768.
   tDD-ChannelisationCode768
                                TDD-ChannelisationCode768
                                                             OPTIONAL,
   iE-Extensions
                                ProtocolExtensionContainer { {TDD-DL-Code-InformationModifyItem-RL-ReconfReadyTDD768-ExtIEs} } OPTIONAL,
TDD-DL-Code-InformationModifyItem-RL-ReconfReadyTDD768-ExtIEs RNSAP-PROTOCOL-EXTENSION ::= {
DL-DPCH-InformationDeleteList-RL-ReconfReadyTDD ::= ProtocolIE-Single-Container {{DL-DPCH-InformationDeleteListIEs-RL-ReconfReadyTDD}}
DL-DPCH-InformationDeleteListIEs-RL-ReconfReadyTDD RNSAP-PROTOCOL-IES ::= {
    PRESENCE mandatory }
DL-DPCH-InformationDeleteListIE-RL-ReconfReadyTDD ::= SEQUENCE (SIZE (0..maxNrOfDPCHs)) OF DL-DPCH-InformationDeleteItem-RL-ReconfReadyTDD
DL-DPCH-InformationDeleteItem-RL-ReconfReadvTDD ::= SEOUENCE {
   dPCH-ID
                            DPCH-ID,
   iE-Extensions
                                ProtocolExtensionContainer { {DL-DPCH-InformationDeleteList-RL-ReconfReadyTDD-ExtIEs} } OPTIONAL,
DL-DPCH-InformationDeleteList-RL-ReconfReadyTDD-ExtIEs RNSAP-PROTOCOL-EXTENSION ::= {
DL-DPCH-InformationDeleteList768-RL-ReconfReadyTDD ::= SEQUENCE (SIZE (0..maxNrOfDPCHs768)) OF DL-DPCH-InformationDeleteItem768-RL-ReconfReadyTDD
DL-DPCH-InformationDeleteItem768-RL-ReconfReadyTDD ::= SEQUENCE {
   dPCH-ID768
                                DPCH-ID768,
                                ProtocolExtensionContainer { {DL-DPCH-InformationDeleteList768-RL-ReconfReadyTDD-ExtIEs} } OPTIONAL,
   iE-Extensions
DL-DPCH-InformationDeleteList768-RL-ReconfReadyTDD-ExtIEs RNSAP-PROTOCOL-EXTENSION ::= {
DCH-InformationResponseList-RL-ReconfReadyTDD
                                                      ::= ProtocolIE-Single-Container { {DCH-InformationResponseListIEs-RL-ReconfReadyTDD} }
DCH-InformationResponseListIEs-RL-ReconfReadyTDD RNSAP-PROTOCOL-IES ::= {
                                    CRITICALITY ignore TYPE DCH-InformationResponse
   { ID id-DCH-InformationResponse
                                                                                       PRESENCE mandatory
DSCHToBeAddedOrModified-RL-ReconfReadyTDD
                                               DSCHToBeAddedOrModifiedIEs-RL-ReconfReadyTDD RNSAP-PROTOCOL-IES ::= {
```

```
mandatory }
DSCHTOBeAddedOrModifiedList-RL-ReconfReadyTDD ::= SEQUENCE (SIZE (0..maxNoOfDSCHs)) OF DSCHTOBeAddedOrModifiedItem-RL-ReconfReadyTDD
DSCHToBeAddedOrModifiedItem-RL-ReconfReadyTDD ::= SEQUENCE {
   dsch-ID
                       DSCH-ID.
   transportFormatManagement TransportFormatManagement,
   dSCH-FlowControlInformation DSCH-FlowControlInformation,
   bindingID
                       BindingID OPTIONAL,
   transportLayerAddress TransportLayerAddress OPTIONAL,
   iE-Extensions
                       . . .
DSCHTOBeAddedOrModifiedItem-RL-ReconfReadyTDD-ExtIEs RNSAP-PROTOCOL-EXTENSION ::= {
USCHToBeAddedOrModified-RL-ReconfReadyTDD
                                           }USCHTOBeAddedOrModifiedIEs-RL-ReconfReadyTDD RNSAP-PROTOCOL-IES ::= {
   PRESENCE
mandatory }
USCHTOBeAddedOrModifiedList-RL-ReconfReadyTDD ::= SEQUENCE (SIZE (0..maxNoOfUSCHs)) OF USCHTOBeAddedOrModifiedItem-RL-ReconfReadyTDD
USCHTOBeAddedOrModifiedItem-RL-ReconfReadyTDD ::= SEQUENCE {
   uSCH-ID
                       USCH-ID,
   transportFormatManagement TransportFormatManagement,
   bindingID
                       BindingID OPTIONAL,
   transportLayerAddress TransportLayerAddress OPTIONAL,
   iE-Extensions
                       ProtocolExtensionContainer { {USCHToBeAddedOrModifiedItem-RL-ReconfReadyTDD-ExtIEs} } OPTIONAL,
USCHTOBeAddedOrModifiedItem-RL-ReconfReadyTDD-ExtIEs RNSAP-PROTOCOL-EXTENSION ::= {
RadioLinkReconfigurationReadyTDD-Extensions RNSAP-PROTOCOL-EXTENSION ::= {
    ID id-HSDSCH-RNTI
                                        CRITICALITY ignore
                                                                                                   PRESENCE optional }
                                                            EXTENSION HSDSCH-RNTI
    ID id-DSCH-RNTI
                                        CRITICALITY ignore
                                                                                                   PRESENCE optional
                                                            EXTENSION DSCH-RNTI
    ID id-HSDSCH-TDD-Information-Response
                                        CRITICALITY ignore
                                                            EXTENSION HSDSCH-TDD-Information-Response
                                                                                                   PRESENCE optional
    ID id-MAChs-ResetIndicator
                                        CRITICALITY ignore
                                                                                                   PRESENCE optional }
                                                            EXTENSION MAChs-ResetIndicator
    ID id-Multiple-RL-InformationResponse-RL-ReconfReadyTDD CRITICALITY ignore
                                                                         EXTENSION Multiple-RL-InformationResponse-RL-
                PRESENCE
                          optional}
ReconfReadvTDD
-- This is for RL repetitions 2 and on in RL list.
    ID id-E-DCH-Information-Response
                                        CRITICALITY ignore
                                                            EXTENSION E-DCH-Information-Response
                                                                                                   PRESENCE optional }
    ID id-E-DCH-768-Information-Response
                                                            EXTENSION E-DCH-768-Information-Response
                                                                                                   PRESENCE optional }
                                        CRITICALITY ignore
    ID id-E-DCH-LCR-Information-Response
                                        CRITICALITY ignore
                                                            EXTENSION E-DCH-LCR-Information-Response
                                                                                                   PRESENCE optional }
    ID id-PowerControlGAP
                                        CRITICALITY ignore
                                                            EXTENSION ControlGAP
                                                                                                   PRESENCE optional }
   -- Applicable to 1.28Mcps TDD only
```

```
ID id-IdleIntervalInformation
                                      CRITICALITY ignore
                                                          EXTENSION IdleIntervalInformation
                                                                                                PRESENCE optional } |
    ID id-ContinuousPacketConnectivity-DRX-Information-ResponseLCR
                                                          CRITICALITY ignore EXTENSION ContinuousPacketConnectivity-DRX-Information-
                PRESENCE optional }|
ResponseLCR
   { ID id-HS-DSCH-Semi-PersistentScheduling-Information-ResponseLCR
                                                          CRITICALITY ignore EXTENSION HS-DSCH-Semi-PersistentScheduling-
Information-ResponseLCR
                         PRESENCE optional | |
   { ID id-E-DCH-Semi-PersistentScheduling-Information-ResponseLCR
                                                          CRITICALITY ignore EXTENSION E-DCH-Semi-PersistentScheduling-Information-
ResponseLCR
                PRESENCE optional |
                                      CRITICALITY ignore
    ID id-E-RNTI-For-FACH
                                                          EXTENSION E-RNTI
                                                                                                PRESENCE optional }
    ID id-H-RNTI-For-FACH
                                      CRITICALITY ignore
                                                          EXTENSION HSDSCH-RNTI
                                                                                                PRESENCE optional } |
    ID id-DCH-MeasurementOccasion-Information
                                         CRITICALITY reject EXTENSION DCH-MeasurementOccasion-Information PRESENCE optional },
Multiple-RL-InformationResponse-RL-ReconfReadyTDD ::= SEQUENCE (SIZE (1..maxNrOfRLs-1)) OF RL-InformationResponse-RL-ReconfReadyTDD
  RADIO LINK RECONFIGURATION COMMIT
     *************
RadioLinkReconfigurationCommit ::= SEQUENCE {
   protocolIEs
                ProtocolIE-Container
                                                   {{RadioLinkReconfigurationCommit-IEs}},
                            ProtocolExtensionContainer {{RadioLinkReconfigurationCommit-Extensions}}
   protocolExtensions
                                                                                                       OPTIONAL,
RadioLinkReconfigurationCommit-IEs RNSAP-PROTOCOL-IES ::= {
    ID id-CFN
                                                                PRESENCE mandatory }
                CRITICALITY ignore TYPE CFN
    ID id-Active-Pattern-Sequence-Information CRITICALITY ignore TYPE Active-Pattern-Sequence-Information PRESENCE optional \, . - FDD only
RadioLinkReconfigurationCommit-Extensions RNSAP-PROTOCOL-EXTENSION ::= {
   -- RADIO LINK RECONFIGURATION FAILURE
       ****************
RadioLinkReconfigurationFailure ::= SEQUENCE {
   protocolIEs
                            ProtocolIE-Container
                                                   {{RadioLinkReconfigurationFailure-IEs}},
   protocolExtensions
                           ProtocolExtensionContainer {{RadioLinkReconfigurationFailure-Extensions}}
                                                                                                        OPTIONAL,
RadioLinkReconfigurationFailure-IEs RNSAP-PROTOCOL-IES ::= {
    ID id-CriticalityDiagnostics
                                   CRITICALITY ignore TYPE CriticalityDiagnostics
                                                                               PRESENCE optional },
```

```
CauseLevel-RL-ReconfFailure ::= CHOICE {
   generalCause
                      GeneralCauseList-RL-ReconfFailure,
                      RLSpecificCauseList-RL-ReconfFailure,
   rLSpecificCause
GeneralCauseList-RL-ReconfFailure ::= SEOUENCE
   cause
                                              Cause,
                                              ProtocolExtensionContainer { { GeneralCauseItem-RL-ReconfFailure-ExtIEs} }
   iE-Extensions
                                                                                                                            OPTIONAL,
GeneralCauseItem-RL-ReconfFailure-ExtIEs RNSAP-PROTOCOL-EXTENSION ::= {
RLSpecificCauseList-RL-ReconfFailure ::= SEQUENCE {
   rL-ReconfigurationFailureList-RL-ReconfFailure
                                                     RL-ReconfigurationFailureList-RL-ReconfFailure
                                                                                                      OPTIONAL,
                                                     iE-Extensions
   OPTIONAL,
    . . .
RLSpecificCauseItem-RL-ReconfFailure-ExtIEs RNSAP-PROTOCOL-EXTENSION ::= {
RL-ReconfigurationFailureList-RL-Reconffailure ::= SEQUENCE (SIZE (0..maxNrOfRLs)) OF ProtocolIE-Single-Container { {RL-ReconfigurationFailure-RL-
ReconfFailure-IEs} }
RL-ReconfigurationFailure-RL-ReconfFailure-IES RNSAP-PROTOCOL-IES ::= {
    { ID id-RL-ReconfigurationFailure-RL-ReconfFail CRITICALITY ignore TYPE RL-ReconfigurationFailure-RL-ReconfFail PRESENCE mandatory
RL-ReconfigurationFailure-RL-ReconfFail ::= SEQUENCE {
   rL-ID
                              RL-ID,
    cause
                              ProtocolExtensionContainer { {RL-ReconfigurationFailure-RL-ReconfFailure-ExtIEs} } OPTIONAL,
   iE-Extensions
RL-ReconfigurationFailure-RL-ReconfFailure-ExtIEs RNSAP-PROTOCOL-EXTENSION ::=
   { ID id-Max-UE-DTX-Cycle
                             CRITICALITY ignore
                                                        EXTENSION Max-UE-DTX-Cycle
                                                                                             PRESENCE conditional },
   -- This IE shall be present if the Cause IE is set to "Continuous Packet Connectivity UE DTX Cycle not Available".
RadioLinkReconfigurationFailure-Extensions RNSAP-PROTOCOL-EXTENSION ::= {
    . . .
```

```
__ **********************
  RADIO LINK RECONFIGURATION CANCEL
      RadioLinkReconfigurationCancel ::= SEQUENCE {
   protocolIEs
                                 ProtocolIE-Container
                                                           {RadioLinkReconfigurationCancel-IEs}},
   protocolExtensions
                                 ProtocolExtensionContainer {{RadioLinkReconfigurationCancel-Extensions}}
                                                                                                                      OPTIONAL,
RadioLinkReconfigurationCancel-IEs RNSAP-PROTOCOL-IES ::= {
RadioLinkReconfigurationCancel-Extensions RNSAP-PROTOCOL-EXTENSION ::= {
-- RADIO LINK RECONFIGURATION REQUEST FDD
__ ********************
RadioLinkReconfigurationRequestFDD ::= SEQUENCE {
   protocolIEs
                                 ProtocolIE-Container
                                                           {RadioLinkReconfigurationRequestFDD-IEs}},
                                 ProtocolExtensionContainer {{RadioLinkReconfigurationRequestFDD-Extensions}}
   protocolExtensions
                                                                                                                         OPTIONAL,
RadioLinkReconfigurationRequestFDD-IEs RNSAP-PROTOCOL-IES ::= {
     ID id-AllowedQueuingTime
                                                      CRITICALITY reject TYPE AllowedQueuingTime
                                                                                                                         PRESENCE optional
     ID id-UL-DPCH-Information-RL-ReconfRqstFDD
                                                      CRITICALITY reject TYPE UL-DPCH-Information-RL-ReconfRqstFDD
                                                                                                                         PRESENCE optional
     ID id-DL-DPCH-Information-RL-ReconfRgstFDD
                                                      CRITICALITY reject TYPE DL-DPCH-Information-RL-ReconfRgstFDD
                                                                                                                         PRESENCE optional
     ID id-FDD-DCHs-to-Modify
                                                      CRITICALITY reject TYPE FDD-DCHs-to-Modify
                                                                                                                         PRESENCE optional
     ID id-DCHs-to-Add-FDD
                                                      CRITICALITY reject TYPE DCH-FDD-Information
                                                                                                                         PRESENCE optional
     ID id-DCH-DeleteList-RL-ReconfRqstFDD
                                                      CRITICALITY reject TYPE DCH-DeleteList-RL-ReconfRqstFDD
                                                                                                                         PRESENCE optional
     ID id-Transmission-Gap-Pattern-Sequence-Information CRITICALITY reject TYPE Transmission-Gap-Pattern-Sequence-Information PRESENCE optional
UL-DPCH-Information-RL-ReconfRqstFDD ::= SEQUENCE {
   tFCS
                                        OPTIONAL,
   iE-Extensions
                                 ProtocolExtensionContainer { {UL-DPCH-Information-RL-ReconfRqstFDD-ExtIEs} } OPTIONAL,
```

```
UL-DPCH-Information-RL-ReconfRqstFDD-ExtIEs RNSAP-PROTOCOL-EXTENSION ::= {
    PRESENCE optional },
    . . .
DL-DPCH-Information-RL-ReconfRqstFDD ::= SEQUENCE {
                      TFCS OPTIONAL,
    tFCI-SignallingMode
                                   TFCI-SignallingMode OPTIONAL,
   limitedPowerIncrease
                                   LimitedPowerIncrease OPTIONAL,
   iE-Extensions
                                   ProtocolExtensionContainer { {DL-DPCH-Information-RL-ReconfRqstFDD-ExtIEs} } OPTIONAL,
DL-DPCH-Information-RL-ReconfRgstFDD-ExtIEs RNSAP-PROTOCOL-EXTENSION ::= {
DCH-DeleteList-RL-ReconfRqstFDD
                                         ::= SEOUENCE (SIZE (0..maxNrOfDCHs)) OF DCH-DeleteItem-RL-ReconfRqstFDD
DCH-DeleteItem-RL-ReconfRqstFDD ::= SEQUENCE {
                                   ProtocolExtensionContainer { {DCH-DeleteItem-RL-ReconfRgstFDD-ExtIEs} } OPTIONAL.
   iE-Extensions
DCH-DeleteItem-RL-ReconfRqstFDD-ExtIEs RNSAP-PROTOCOL-EXTENSION ::= {
RadioLinkReconfigurationRequestFDD-Extensions RNSAP-PROTOCOL-EXTENSION ::= {
    { ID id-RL-ReconfigurationRequestFDD-RL-InformationList CRITICALITY ignore EXTENSION RL-ReconfigurationRequestFDD-RL-InformationList
    PRESENCE optional |
    { ID id-DL-ReferencePowerInformation
                                                           CRITICALITY ignore EXTENSION DL-ReferencePowerInformation
                                                                                                                              PRESENCE optional } |
     ID id-HSDSCH-FDD-Information
                                                   CRITICALITY reject EXTENSION HSDSCH-FDD-Information
                                                                                                                        PRESENCE optional}
                                                                               EXTENSION HSDSCH-Information-to-Modify-Unsynchronised PRESENCE
    ID id-HSDSCH-Information-to-Modify-Unsynchronised CRITICALITY reject
optional}|
     ID id-HSDSCH-MACdFlows-to-Add
                                                   CRITICALITY reject
                                                                           EXTENSION HSDSCH-MACdFlows-Information
                                                                                                                        PRESENCE optional } |
                                                                                                                        PRESENCE optional)
      ID id-HSDSCH-MACdFlows-to-Delete
                                                   CRITICALITY reject
                                                                           EXTENSION HSDSCH-MACdFlows-to-Delete
     ID id-HSPDSCH-RL-ID CRITICALITY reject EXTENSION RL-ID PRE ID id-EDPCH-Information-RLReconfRequest-FDD CRITICALITY reject EXTENSION EDPCH-Information-RLReconfRequest-FDD
                                                                                                                        PRESENCE optional |
                                                                                                                              PRESENCE optional } |
     ID id-EDCH-FDD-Information
                                                   CRITICALITY reject EXTENSION EDCH-FDD-Information
                                                                                                                        PRESENCE optional } |
     ID id-EDCH-FDD-Information-To-Modify
                                                   CRITICALITY reject EXTENSION EDCH-FDD-Information-To-Modify
                                                                                                                        PRESENCE optional}
                                                   CRITICALITY reject EXTENSION EDCH-MACdFlows-Information
CRITICALITY reject EXTENSION EDCH-MACdFlows-To-Delete
     ID id-EDCH-MACdFlows-To-Add
                                                                                                                        PRESENCE optional }
     ID id-EDCH-MACdFlows-To-Delete
                                                                                                                        PRESENCE optional}
                                                                                                                        PRESENCE optional }
     ID id-Serving-EDCHRL-Id
                                                   CRITICALITY reject EXTENSION EDCH-Serving-RL
                                                   CRITICALITY reject EXTENSION CPC-Information CRITICALITY ignore EXTENSION NOOfTargetCellHS
                                                                                                                        PRESENCE optional }
     ID id-CPC-Information
     ID id-NoOfTargetCellHS-SCCH-Order
                                                                           EXTENSION NoOfTargetCellHS-SCCH-Order
                                                                                                                        PRESENCE optional |
     ID id-Additional-HS-Cell-Information-RL-Reconf-Req CRITICALITY reject
                                                                                   EXTENSION Additional-HS-Cell-Information-RL-Reconf-Reg
    PRESENCE optional } |
     ID id-UE-AggregateMaximumBitRate
                                                   CRITICALITY ignore
                                                                           EXTENSION UE-AggregateMaximumBitRate
                                                                                                                        PRESENCE optional } |
    { ID id-Additional-EDCH-Cell-Information-RL-Reconf-Req CRITICALITY reject EXTENSION Additional-EDCH-Cell-Information-RL-Reconf-Req PRESENCE
optional },
```

```
Additional-HS-Cell-Information-RL-Reconf-Reg
                                               ::= SEQUENCE (SIZE (1..maxNrOfHSDSCH-1)) OF Additional-HS-Cell-Information-RL-Reconf-Reg-ItemIEs
                                                      ::=SEQUENCE{
Additional-HS-Cell-Information-RL-Reconf-Reg-ItemIEs
                                                    RL-ID,
    hSPDSCH-RL-ID
    c-ID
                                                    C-ID
                                                                                                OPTIONAL,
    hS-DSCH-FDD-Secondary-Serving-Information
                                                    HS-DSCH-FDD-Secondary-Serving-Information OPTIONAL,
    hS-DSCH-FDD-Secondary-Serving-Information-To-Modify-Unsynchronised
                                                                           HS-DSCH-FDD-Secondary-Serving-Information-To-Modify-Unsynchronised
    OPTIONAL,
    hS-DSCH-Secondary-Serving-Remove
                                                    HS-DSCH-Secondary-Serving-Remove
                                                                                        OPTIONAL,
    iE-Extensions
                                    ProtocolExtensionContainer { { Additional-HS-Cell-Information-RL-Reconf-Reg-ExtIEs} } OPTIONAL,
Additional-HS-Cell-Information-RL-Reconf-Reg-ExtIEs RNSAP-PROTOCOL-EXTENSION ::= {
Additional-EDCH-Cell-Information-RL-Reconf-Req ::=SEQUENCE{
    setup-Or-ConfigurationChange-Or-Removal-Of-EDCH-On-secondary-UL-Frequency
                                                                                    Setup-Or-ConfigurationChange-Or-Removal-Of-EDCH-On-secondary-
UL-Frequency,
   iE-Extensions
                                    ProtocolExtensionContainer { Additional-EDCH-Cell-Information-RL-Reconf-Reg-ExtIEs} } OPTIONAL.
Additional-EDCH-Cell-Information-RL-Reconf-Reg-ExtIES RNSAP-PROTOCOL-EXTENSION ::= {
RL-ReconfigurationRequestFDD-RL-InformationList ::= SEQUENCE (SIZE (0..maxNrOfRLs)) OF ProtocolIE-Single-Container {
    {RL-ReconfigurationRequestFDD-RL-Information-ListItem} }
RL-ReconfigurationRequestFDD-RL-Information-ListItem RNSAP-PROTOCOL-IES ::= {
    { ID id-RL-ReconfigurationRequestFDD-RL-Information-IEs CRITICALITY ignore TYPE RL-ReconfigurationRequestFDD-RL-Information-IEs PRESENCE
optional
RL-ReconfigurationRequestFDD-RL-Information-IEs ::= SEQUENCE {
                            RL-ID,
    rL-Specific-DCH-Info
                           RL-Specific-DCH-Info OPTIONAL,
    iE-Extensions
                            ProtocolExtensionContainer { { RL-ReconfigurationRequestFDD-RL-Information-ExtIEs} } OPTIONAL,
RL-ReconfigurationRequestFDD-RL-Information-ExtIEs RNSAP-PROTOCOL-EXTENSION ::= {
     ID id-RL-Specific-EDCH-Information
                                                CRITICALITY reject EXTENSION RL-Specific-EDCH-Information
                                                                                                                PRESENCE optional }
     ID id-EDCH-RL-Indication
                                                CRITICALITY reject EXTENSION EDCH-RL-Indication
                                                                                                                PRESENCE optional
     ID id-HSDSCH-PreconfigurationSetup
                                                CRITICALITY ignore EXTENSION HSDSCH-PreconfigurationSetup
                                                                                                                PRESENCE optional
     ID id-Non-Serving-RL-Preconfig-Setup
                                                CRITICALITY ignore EXTENSION Non-Serving-RL-Preconfig-Setup
                                                                                                                PRESENCE optional
     ID id-Non-Serving-RL-Preconfig-Removal
                                                CRITICALITY ignore EXTENSION Non-Serving-RL-Preconfig-Setup
                                                                                                                PRESENCE optional },
```

```
-- RADIO LINK RECONFIGURATION REQUEST TDD
__ *********************
RadioLinkReconfigurationRequestTDD ::= SEQUENCE {
   protocolIEs
                                ProtocolIE-Container
                                                          {{RadioLinkReconfigurationRequestTDD-IEs}},
                                ProtocolExtensionContainer {{RadioLinkReconfigurationRequestTDD-Extensions}}
   protocolExtensions
                                                                                                                        OPTIONAL,
RadioLinkReconfigurationRequestTDD-IEs RNSAP-PROTOCOL-IES ::= {
     ID id-AllowedQueuingTime
                                    CRITICALITY reject TYPE AllowedQueuingTime
                                                                                        PRESENCE optional } |
     ID id-UL-CCTrCH-InformationModifyList-RL-ReconfRqstTDD
                                                          CRITICALITY notify TYPE UL-CCTrCH-InformationModifyList-RL-ReconfRqstTDD
                                                                                                                               PRESENCE
optional } |
   { ID id-UL-CCTrCH-InformationDeleteList-RL-ReconfRqstTDD
                                                          CRITICALITY notify TYPE UL-CCTrCH-InformationDeleteList-RL-ReconfRgstTDD
                                                                                                                               PRESENCE
optional } |
    { ID id-DL-CCTrCH-InformationModifyList-RL-ReconfRqstTDD
                                                          CRITICALITY notify TYPE DL-CCTrCH-InformationModifyList-RL-ReconfRqstTDD
                                                                                                                               PRESENCE
optional } |
   { ID id-DL-CCTrCH-InformationDeleteList-RL-ReconfRqstTDD
                                                          CRITICALITY notify TYPE DL-CCTrCH-InformationDeleteList-RL-ReconfRqstTDD PRESENCE
optional } |
     ID id-TDD-DCHs-to-Modify
                                CRITICALITY reject TYPE TDD-DCHs-to-Modify
                                                                             PRESENCE optional
     ID id-DCHs-to-Add-TDD
                            CRITICALITY reject TYPE DCH-TDD-Information
                                                                             PRESENCE optional
    { ID id-DCH-DeleteList-RL-ReconfRqstTDD
                                            CRITICALITY reject TYPE DCH-DeleteList-RL-ReconfRqstTDD
                                                                                                    PRESENCE optional },
                                                   ::= SEQUENCE (SIZE (0..maxNrOfCCTrCHs)) OF ProtocolIE-Single-Container { {UL-CCTrCH-
UL-CCTrCH-InformationModifyList-RL-ReconfRqstTDD
InformationModifyList-RL-ReconfRqstTDD-IEs} }
UL-CCTrCH-InformationModifyList-RL-ReconfRqstTDD-IEs RNSAP-PROTOCOL-IES ::= {
   mandatory }
UL-CCTrCH-InformationModifyItem-RL-ReconfRgstTDD ::= SEQUENCE {
   cCTrCH-ID
                             CCTrCH-ID,
   t.FCS
                                        OPTIONAL,
   iE-Extensions
                                 ProtocolExtensionContainer { {UL-CCTrCH-InformationModifyItem-RL-ReconfRqstTDD-ExtIEs} } OPTIONAL,
UL-CCTrCH-InformationModifyItem-RL-ReconfRqstTDD-ExtIEs RNSAP-PROTOCOL-EXTENSION ::=
   { ID id-UL-SIRTarget
                          CRITICALITY reject
                                                EXTENSION
                                                               UL-SIR
                                                                          PRESENCE optional \}.
   -- Applicable to 1.28Mcps TDD only
UL-CCTrCH-InformationDeleteList-RL-ReconfRqstTDD
                                                   ::= SEQUENCE (SIZE (0..maxNrOfCCTrCHs)) OF ProtocolIE-Single-Container { {UL-CCTrCH-
InformationDeleteList-RL-ReconfRqstTDD-IEs} }
UL-CCTrCH-InformationDeleteList-RL-ReconfRqstTDD-IEs RNSAP-PROTOCOL-IES ::= {
```

```
{ ID id-UL-CCTrCH-InformationDeleteItem-RL-ReconfRqstTDD
                                                      CRITICALITY notify TYPE UL-CCTrCH-InformationDeleteItem-RL-ReconfRqstTDD PRESENCE
mandatory }
UL-CCTrCH-InformationDeleteItem-RL-ReconfRqstTDD ::= SEQUENCE {
                           CCTrCH-ID,
                              ProtocolExtensionContainer { {UL-CCTrCH-InformationDeleteItem-RL-ReconfRgstTDD-ExtIEs} } OPTIONAL.
   iE-Extensions
UL-CCTrCH-InformationDeleteItem-RL-ReconfRqstTDD-ExtIEs RNSAP-PROTOCOL-EXTENSION ::= {
DL-CCTrCH-InformationModifyList-RL-ReconfRgstTDD
                                               ::= SEQUENCE (SIZE (0..maxNrOfCCTrCHs)) OF ProtocolIE-Single-Container { {DL-CCTrCH-
InformationModifyList-RL-ReconfRqstTDD-IEs} }
DL-CCTrCH-InformationModifyList-RL-ReconfRqstTDD-IES RNSAP-PROTOCOL-IES ::= {
   mandatory }
DL-CCTrCH-InformationModifyItem-RL-ReconfRqstTDD ::= SEQUENCE {
   cCTrCH-ID
                           CCTrCH-ID,
   tFCS
                                     OPTIONAL,
                              ProtocolExtensionContainer { {DL-CCTrCH-InformationModifyItem-RL-ReconfRgstTDD-ExtIEs} } OPTIONAL,
   iE-Extensions
DL-CCTrCH-InformationModifyItem-RL-ReconfRgstTDD-ExtIEs RNSAP-PROTOCOL-EXTENSION ::= {
   . . .
DL-CCTrCH-InformationDeleteList-RL-ReconfRgstTDD
                                              ::= SEQUENCE (SIZE (0..maxNrOfCCTrCHs)) OF ProtocolIE-Single-Container { {DL-CCTrCH-
InformationDeleteList-RL-ReconfRgstTDD-IEs} }
DL-CCTrCH-InformationDeleteList-RL-ReconfRqstTDD-IEs RNSAP-PROTOCOL-IES ::= {
   mandatory }
DL-CCTrCH-InformationDeleteItem-RL-ReconfRgstTDD ::= SEQUENCE {
   cCTrCH-ID
                           CCTrCH-ID,
                              ProtocolExtensionContainer { {DL-CCTrCH-InformationDeleteItem-RL-ReconfRqstTDD-ExtIEs} } OPTIONAL,
   iE-Extensions
DL-CCTrCH-InformationDeleteItem-RL-ReconfRqstTDD-ExtIEs RNSAP-PROTOCOL-EXTENSION ::= {
DCH-DeleteList-RL-ReconfRqstTDD
                                    ::= SEQUENCE (SIZE(0..maxNrOfDCHs)) OF DCH-DeleteItem-RL-ReconfRqstTDD
DCH-DeleteItem-RL-ReconfRqstTDD ::= SEQUENCE {
```

```
dCH-ID
   iE-Extensions
                                 ProtocolExtensionContainer { {DCH-DeleteItem-RL-ReconfRqstTDD-ExtIEs} } OPTIONAL,
DCH-DeleteItem-RL-ReconfRqstTDD-ExtIEs RNSAP-PROTOCOL-EXTENSION ::= {
RadioLinkReconfigurationRequestTDD-Extensions RNSAP-PROTOCOL-EXTENSION ::= {
  optional}|
   PRESENCE
     ID id-HSDSCH-TDD-Information
                                             CRITICALITY reject
                                                                   EXTENSION HSDSCH-TDD-Information
                                                                                                               PRESENCE optional }
     ID id-HSDSCH-Information-to-Modify-Unsynchronised CRITICALITY reject
                                                                           EXTENSION HSDSCH-Information-to-Modify-UnsynchronisedPRESENCE
optional}
     ID id-HSDSCH-MACdFlows-to-Add
                                             CRITICALITY reject
                                                                   EXTENSION HSDSCH-MACdFlows-Information
                                                                                                               PRESENCE optional }
     ID id-HSDSCH-MACdFlows-to-Delete
                                                                                                               PRESENCE optional }
                                             CRITICALITY reject
                                                                   EXTENSION HSDSCH-MACdFlows-to-Delete
     ID id-HSPDSCH-RL-ID
                                             CRITICALITY reject
                                                                                                               PRESENCE optional }
                                                                   EXTENSION RL-ID
                                                                                                               PRESENCE optional }
     ID id-E-DCH-Information-Reconfig
                                             CRITICALITY reject
                                                                   EXTENSION E-DCH-Information-Reconfig
                                             CRITICALITY reject
                                                                                                               PRESENCE optional
     ID id-E-DCH-Serving-RL-ID
                                                                   EXTENSION RL-ID
     ID id-E-DCH-768-Information-Reconfig
                                             CRITICALITY reject
                                                                   EXTENSION E-DCH-768-Information-Reconfig
                                                                                                               PRESENCE optional
                                                                                                               PRESENCE optional }
     ID id-E-DCH-LCR-Information-Reconfig
                                             CRITICALITY reject
                                                                   EXTENSION E-DCH-LCR-Information-Reconfig
     ID id-CPC-InformationLCR
                                             CRITICALITY reject
                                                                   EXTENSION CPC-InformationLCR
                                                                                                               PRESENCE optional
                                             CRITICALITY ignore
     ID id-RNTI-Allocation-Indicator
                                                                   EXTENSION RNTI-Allocation-Indicator
                                                                                                               PRESENCE optional }
     ID id-DCH-MeasurementType-Indicator
                                             CRITICALITY reject
                                                                   EXTENSION DCH-MeasurementType-Indicator
                                                                                                               PRESENCE optional },
Multiple-RL-ReconfigurationRequestTDD-RL-Information ::= SEQUENCE (SIZE (1..maxNrOfRLs)) OF RL-ReconfigurationRequestTDD-RL-Information
RL-ReconfigurationRequestTDD-RL-Information ::= SEQUENCE {
   rI.-ID
                          RL-ID,
   rL-Specific-DCH-Info
                          RL-Specific-DCH-Info OPTIONAL,
                          ProtocolExtensionContainer { { RL-ReconfigurationRequestTDD-RL-Information-ExtIEs} } OPTIONAL,
   iE-Extensions
RL-ReconfigurationRequestTDD-RL-Information-ExtIEs RNSAP-PROTOCOL-EXTENSION ::= {
          id-UL-Synchronisation-Parameters-LCR
                                                        CRITICALITY ignore
                                                                               EXTENSION UL-Synchronisation-Parameters-LCR
                                                                                                                             PRESENCE
             } -- Mandatory for 1.28Mcps TDD, Not Applicable to 3.84Mcps TDD or 7.68Mcps TDD
    { ID id-NeedforIdleInterval
                                                    CRITICALITY ignore EXTENSION NeedforIdleInterval
                                                                                                               PRESENCE optional },
     ******************
  RADIO LINK RECONFIGURATION RESPONSE FDD
RadioLinkReconfigurationResponseFDD ::= SEQUENCE {
   protocolIEs
                                 ProtocolIE-Container
                                                           {{RadioLinkReconfigurationResponseFDD-IEs}},
   protocolExtensions
                                 ProtocolExtensionContainer {{RadioLinkReconfigurationResponseFDD-Extensions}}
                                                                                                                            OPTIONAL,
   . . .
```

```
RadioLinkReconfigurationResponseFDD-IEs RNSAP-PROTOCOL-IES ::= {
   { ID id-RL-InformationResponseList-RL-ReconfRspFDD
                                                       CRITICALITY ignore TYPE RL-InformationResponseList-RL-ReconfRspFDD
                                                                                                                            PRESENCE
optional
   { ID id-CriticalityDiagnostics
                                        CRITICALITY ignore TYPE CriticalityDiagnostics
                                                                                          PRESENCE optional },
                                            ::= SEQUENCE (SIZE (0..maxNrOfRLs)) OF ProtocolIE-Single-Container { {RL-InformationResponse-RL-
RL-InformationResponseList-RL-ReconfRspFDD
ReconfRspFDD-IEs} }
RL-InformationResponse-RL-ReconfRspFDD-IEs RNSAP-PROTOCOL-IES ::= {
   { ID id-RL-InformationResponseItem-RL-ReconfRspFDD
                                                       CRITICALITY ignore TYPE RL-InformationResponseItem-RL-ReconfRspFDD
                                                                                                                        PRESENCE
mandatory }
RL-InformationResponseItem-RL-ReconfRspFDD ::= SEQUENCE {
   rL-ID
                                 RL-ID,
   max-UL-SIR
                                 UL-SIR
                                                OPTIONAL,
   min-III.-STR
                                 UL-SIR
                                                OPTIONAL,
   maximumDLTxPower
                                 DL-Power
                                                OPTIONAL,
   minimumDLTxPower
                                                OPTIONAL,
                                 DL-Power
   not-Used-secondary-CCPCH-Info
                                        NULL
                                                    OPTIONAL,
   dCHsInformationResponseList
                                 DCH-InformationResponseList-RL-ReconfRspFDD OPTIONAL,
   dL-CodeInformationList-RL-ReconfResp
                                        DL-CodeInformationList-RL-ReconfRspFDD OPTIONAL,
   iE-Extensions
                                 ProtocolExtensionContainer { {RL-InformationResponseItem-RL-ReconfRspFDD-ExtIEs} } OPTIONAL,
RL-InformationResponseItem-RL-ReconfRspFDD-ExtIEs RNSAP-PROTOCOL-EXTENSION ::= {
     ID id-DL-PowerBalancing-UpdatedIndicator
                                                CRITICALITY ignore EXTENSION DL-PowerBalancing-UpdatedIndicator
                                                                                                                   PRESENCE optional
     ID id-EDCH-FDD-InformationResponse
                                                CRITICALITY ignore EXTENSION EDCH-FDD-InformationResponse
                                                                                                                   PRESENCE optional
     ID id-EDCH-RLSet-Id
                                                CRITICALITY ignore EXTENSION RL-Set-ID
                                                                                                                   PRESENCE optional
     PRESENCE optional
     ID id-F-DPCH-SlotFormat
                                                                                                                   PRESENCE optional
                                                CRITICALITY ignore EXTENSION F-DPCH-SlotFormat
     ID id-HSDSCH-PreconfigurationInfo
                                                CRITICALITY ignore EXTENSION HSDSCH-PreconfigurationInfo
                                                                                                                   PRESENCE optional
     ID id-Non-Serving-RL-Preconfig-Info
                                                CRITICALITY ignore EXTENSION Non-Serving-RL-Preconfig-Info
                                                                                                                   PRESENCE optional }
                                                    ::= ProtocolIE-Single-Container { {DCH-InformationResponseListIEs-RL-ReconfRspFDD} }
DCH-InformationResponseList-RL-ReconfRspFDD
DCH-InformationResponseListIEs-RL-ReconfRspFDD RNSAP-PROTOCOL-IES ::= {
    { ID id-DCH-InformationResponse
                                    CRITICALITY ignore TYPE DCH-InformationResponse
                                                                                         PRESENCE mandatory
DL-CodeInformationList-RL-ReconfRspFDD ::= ProtocolIE-Single-Container {{ DL-CodeInformationListIEs-RL-ReconfRspFDD }}
DL-CodeInformationListIEs-RL-ReconfRspFDD RNSAP-PROTOCOL-IES ::= {
    PRESENCE optional }
RadioLinkReconfigurationResponseFDD-Extensions RNSAP-PROTOCOL-EXTENSION ::= {
```

753

```
ID id-HSDSCH-RNTI
                                              CRITICALITY ignore
                                                                      EXTENSION HSDSCH-RNTI
                                                                                                                   PRESENCE optional } |
     ID id-HSDSCH-FDD-Information-Response
                                              CRITICALITY ignore
                                                                      EXTENSION HSDSCH-FDD-Information-Response
                                                                                                                   PRESENCE optional }
     ID id-MAChs-ResetIndicator
                                              CRITICALITY ignore
                                                                      EXTENSION MAChs-ResetIndicator
                                                                                                                   PRESENCE optional }
     ID id-Continuous-Packet-Connectivity-HS-SCCH-Less-Information-Response
                                                                                         CRITICALITY ignore
                                                                                                                EXTENSION Continuous-Packet-
Connectivity-HS-SCCH-Less-Information-Response
                                                                  PRESENCE optional } |
    { ID id-Additional-HS-Cell-Information-Response CRITICALITY ignore
                                                                          EXTENSION Additional-HS-Cell-Information-Response-List PRESENCE
optional }|
    { ID id-Additional-EDCH-Cell-Information-ResponseRLReconf
                                                                  CRITICALITY ignore EXTENSION Additional-EDCH-Cell-Information-Response-
RLReconf-List
                      PRESENCE optional },
   *****************
-- RADIO LINK RECONFIGURATION RESPONSE TDD
  *****************
RadioLinkReconfigurationResponseTDD ::= SEQUENCE {
                                                              {{RadioLinkReconfigurationResponseTDD-IEs}},
   protocolIEs
                                   ProtocolIE-Container
   protocolExtensions
                                   ProtocolExtensionContainer {{RadioLinkReconfigurationResponseTDD-Extensions}}
                                                                                                                                 OPTIONAL,
RadioLinkReconfigurationResponseTDD-IEs RNSAP-PROTOCOL-IES ::= {
    { ID id-RL-InformationResponse-RL-ReconfRspTDD
                                                      CRITICALITY ignore TYPE RL-InformationResponse-RL-ReconfRspTDD
                                                                                                                            PRESENCE optional
    -- This RL-InformationResponse-RL-ReconfRspTDD is for the first RL repetition in the list.
    --Repetitions 2 and on are defined in Multiple-RL-InformationResponse-RL-ReconfRspTDD.
    { ID id-CriticalityDiagnostics
                                          CRITICALITY ignore TYPE CriticalityDiagnostics
                                                                                               PRESENCE optional },
    . . .
RL-InformationResponse-RL-ReconfRspTDD ::= SEQUENCE {
   rL-ID
                                   RL-ID,
   max-UL-SIR
                                  UL-SIR
                                                  OPTIONAL,
   min-UL-SIR
                                   UL-SIR
                                                  OPTIONAL,
   maximumDLTxPower
                                   DL-Power
                                                  OPTIONAL,
   minimumDLTxPower
                                                  OPTIONAL,
                                   DL-Power
    dCHsInformationResponseList
                                   DCH-InformationResponseList-RL-ReconfRspTDD OPTIONAL,
                                   ProtocolExtensionContainer { {RL-InformationResponse-RL-ReconfRspTDD-ExtIEs} } OPTIONAL,
    iE-Extensions
RL-InformationResponse-RL-ReconfRspTDD-ExtIEs RNSAP-PROTOCOL-EXTENSION ::= {
    { ID id-DL-CCTrCH-InformationList-RL-ReconfRspTDD CRITICALITY ignore EXTENSION DL-CCTrCH-InformationList-RL-ReconfRspTDD
                                                                                                                              PRESENCE optional
} |
    { ID id-UL-TimingAdvanceCtrl-LCR
                                                      CRITICALITY ignore EXTENSION UL-TimingAdvanceCtrl-LCR
                                                                                                                PRESENCE optional },
    -- For 1.28Mcps TDD only
    . . .
DL-CCTrCH-InformationList-RL-ReconfRspTDD ::= SEQUENCE (SIZE (1..maxNrOfCCTrCHs)) OF DL-CCTrCH-InformationItem-RL-ReconfRspTDD
```

```
DL-CCTrCH-InformationItem-RL-ReconfRspTDD ::= SEQUENCE {
    cCTrCH-ID
                                                CCTrCH-ID,
    dl-DPCH-ModifyInformation-LCR
                                                DL-DPCH-InformationModifyList-LCR-RL-ReconfRspTDD
                                                                                                        OPTIONAL.
    --For 1.28Mcps TDD only
    cCTrCH-Maximum-DL-Power
                                                DL-Power
                                                                        OPTIONAL.
    --For 3.84Mcps TDD and 7.68Mcps TDD only, this is a DCH type CCTrCH power
    cCTrCH-Minimum-DL-Power
                                                DL-Power
                                                                        OPTIONAL,
    --For 3.84Mcps TDD and 7.68Mcps TDD only, this is a DCH type CCTrCH power
    iE-Extensions
                                                ProtocolExtensionContainer { { DL-CCTrCH-InformationItem-RL-ReconfRspTDD-ExtIEs} }
                                                                                                                                     OPTIONAL,
DL-CCTrCH-InformationItem-RL-ReconfRspTDD-ExtIEs
                                                 RNSAP-PROTOCOL-EXTENSION ::= {
DL-DPCH-InformationModifyList-LCR-RL-ReconfRspTDD ::= ProtocolIE-Single-Container {{ DL-DPCH-InformationModifyListIEs-LCR-RL-ReconfRspTDD }}
DL-DPCH-InformationModifyListIEs-LCR-RL-ReconfRspTDD RNSAP-PROTOCOL-IES ::= {
    {ID id-DL-DPCH-InformationModifyItem-LCR-RL-ReconfRspTDD CRITICALITY ignore TYPE DL-DPCH-InformationModifyItem-LCR-RL-ReconfRspTDD
    PRESENCE optional },
    . . .
DL-DPCH-InformationModifyItem-LCR-RL-ReconfRspTDD ::= SEQUENCE {
  dL-Timeslot-LCR-InformationModifyList-RL-ReconfRqstTDD
                                                                DL-Timeslot-LCR-InformationModifyList-RL-ReconfRspTDD
                                                                                                                             OPTIONAL,
  iE-ExtensionsProtocolExtensionContainer { { DL-DPCH-InformationModifyItem-LCR-RL-ReconfRspTDD-ExtIEs} }
                                                                                                                       OPTIONAL,
DL-DPCH-InformationModifyItem-LCR-RL-ReconfRspTDD-ExtIEs RNSAP-PROTOCOL-EXTENSION ::= {
DL-Timeslot-LCR-InformationModifyList-RL-ReconfRspTDD ::= SEQUENCE (SIZE (1..maxNrOfDLTsLCR)) OF DL-Timeslot-LCR-InformationModifyItem-RL-
ReconfRspTDD
DL-Timeslot-LCR-InformationModifyItem-RL-ReconfRspTDD
                                                         ::= SEQUENCE
    timeSlotLCR
                                            TimeSlotLCR,
    maxPowerLCR
                                            DL-Power
                                                        OPTIONAL,
    minPowerLCR
                                            DL-Power
                                                        OPTIONAL,
    iE-Extensions
                                            ProtocolExtensionContainer { { DL-Timeslot-LCR-InformationModifyItem-RL-ReconfRspTDD-ExtIEs} }
    OPTIONAL,
DL-Timeslot-LCR-InformationModifyItem-RL-ReconfRspTDD-ExtIEs RNSAP-PROTOCOL-EXTENSION ::= {
DCH-InformationResponseList-RL-ReconfRspTDD
                                                        ::= ProtocolIE-Single-Container { { DCH-InformationResponseListIEs-RL-ReconfRspTDD} }
DCH-InformationResponseListIEs-RL-ReconfRspTDD RNSAP-PROTOCOL-IES ::= {
    { ID id-DCH-InformationResponse CRITICALITY ignore TYPE DCH-InformationResponse
                                                                                        PRESENCE optional
```

```
RadioLinkReconfigurationResponseTDD-Extensions RNSAP-PROTOCOL-EXTENSION ::= {
                                                                      EXTENSION HSDSCH-RNTI
     ID id-HSDSCH-RNTI
                                              CRITICALITY ignore
                                                                                                                    PRESENCE optional }
     ID id-HSDSCH-TDD-Information-Response
                                              CRITICALITY ignore
                                                                      EXTENSION HSDSCH-TDD-Information-Response
                                                                                                                    PRESENCE optional }
     ID id-MAChs-ResetIndicator
                                              CRITICALITY ignore
                                                                                                                    PRESENCE optional }
                                                                      EXTENSION MAChs-ResetIndicator
     ID id-RL-ReconfigurationResponseTDD-RL-Information CRITICALITY ignore
                                                                                  EXTENSION Multiple-RL-InformationResponse-RL-ReconfRspTDD
    PRESENCE
              optional}|
     ID id-E-DCH-Information-Response
                                               CRITICALITY ignore
                                                                      EXTENSION E-DCH-Information-Response
                                                                                                                    PRESENCE optional }
     ID id-E-DCH-768-Information-Response
                                               CRITICALITY ignore
                                                                                                                    PRESENCE optional
                                                                      EXTENSION E-DCH-768-Information-Response
     ID id-E-DCH-LCR-Information-Response
                                               CRITICALITY ignore
                                                                      EXTENSION E-DCH-LCR-Information-Response
                                                                                                                    PRESENCE optional }
                                                                                                                    PRESENCE optional }
    { ID id-PowerControlGAP
                                               CRITICALITY ignore
                                                                      EXTENSION ControlGAP
    -- Applicable to 1.28Mcps TDD only
     ID id-IdleIntervalInformation
                                               CRITICALITY ignore
                                                                      EXTENSION IdleIntervalInformation
                                                                                                                         PRESENCE optional } |
     ID id-ContinuousPacketConnectivity-DRX-Information-ResponseLCR
                                                                      CRITICALITY ignore EXTENSION ContinuousPacketConnectivity-DRX-Information-
ResponseLCR
                   PRESENCE optional }
    { ID id-HS-DSCH-Semi-PersistentScheduling-Information-ResponseLCR
                                                                      CRITICALITY ignore EXTENSION HS-DSCH-Semi-PersistentScheduling-
                               PRESENCE optional } |
Information-ResponseLCR
    { ID id-E-DCH-Semi-PersistentScheduling-Information-ResponseLCR
                                                                      CRITICALITY ignore
                                                                                              EXTENSION E-DCH-Semi-PersistentScheduling-
                               PRESENCE optional | |
Information-ResponseLCR
     ID id-E-RNTI-For-FACH
                                              CRITICALITY ignore EXTENSION E-RNTI
                                                                                                                    PRESENCE optional }
                                              CRITICALITY ignore EXTENSION HSDSCH-RNTI
                                                                                                                    PRESENCE optional }
     ID id-H-RNTI-For-FACH
     ID id-DCH-MeasurementOccasion-Information CRITICALITY reject EXTENSION DCH-MeasurementOccasion-Information
                                                                                                                    PRESENCE optional },
    . . .
Multiple-RL-InformationResponse-RL-ReconfRspTDD ::= SEQUENCE (SIZE (1..maxNrOfRLs-1)) OF RL-InformationResponse-RL-ReconfRspTDD
--Includes the 2<sup>nd</sup> through the max number of radio link information repetitions.
     *****************
-- RADIO LINK FAILURE INDICATION
__ **********************
RadioLinkFailureIndication ::= SEQUENCE {
   protocolIEs
                                   ProtocolIE-Container
                                                              {{RadioLinkFailureIndication-IEs}},
                                   ProtocolExtensionContainer {{RadioLinkFailureIndication-Extensions}}
   protocolExtensions
                                                                                                                        OPTIONAL,
RadioLinkFailureIndication-IEs RNSAP-PROTOCOL-IES ::= {
    { ID id-Reporting-Object-RL-FailureInd CRITICALITY ignore TYPE Reporting-Object-RL-FailureInd
                                                                                                     PRESENCE mandatory
Reporting-Object-RL-FailureInd ::= CHOICE {
   rL
                           RL-RL-FailureInd,
   rL-Set
                           RL-Set-RL-FailureInd, --FDD only
    . . . ,
    cCTrCH
                           CCTrCH-RL-FailureInd --TDD only
RL-RL-FailureInd
                           ::= SEQUENCE {
```

```
rL-InformationList-RL-FailureInd
                                            RL-InformationList-RL-FailureInd,
    iE-Extensions
                                            ProtocolExtensionContainer { { RLItem-RL-FailureInd-ExtIEs} } OPTIONAL,
RLItem-RL-FailureInd-ExtIEs RNSAP-PROTOCOL-EXTENSION ::= {
                                            ::= SEQUENCE (SIZE (1..maxNrOfRLs)) OF ProtocolIE-Single-Container { {RL-Information-RL-FailureInd-IEs}
RL-InformationList-RL-FailureInd
RL-Information-RL-FailureInd-IEs RNSAP-PROTOCOL-IES ::= {
    { ID id-RL-Information-RL-FailureInd
                                                CRITICALITY ignore TYPE RL-Information-RL-FailureInd
                                                                                                           PRESENCE mandatory
RL-Information-RL-FailureInd ::= SEQUENCE {
                               RL-ID,
    cause
                                Cause,
    iE-Extensions
                                    ProtocolExtensionContainer { {RL-Information-RL-FailureInd-ExtIEs} } OPTIONAL,
RL-Information-RL-FailureInd-ExtIEs RNSAP-PROTOCOL-EXTENSION ::=
RL-Set-RL-FailureInd
                                ::= SEQUENCE
    rL-Set-InformationList-RL-FailureInd
                                            RL-Set-InformationList-RL-FailureInd,
                                            ProtocolExtensionContainer { { RL-SetItem-RL-FailureInd-ExtIEs} } OPTIONAL,
    iE-Extensions
    . . .
RL-SetItem-RL-FailureInd-ExtIEs RNSAP-PROTOCOL-EXTENSION ::= {
                                                ::= SEOUENCE (SIZE (1..maxNrOfRLSets)) OF ProtocolIE-Single-Container { {RL-Set-Information-RL-
RL-Set-InformationList-RL-FailureInd
FailureInd-IEs} }
RL-Set-Information-RL-FailureInd-IEs RNSAP-PROTOCOL-IES ::= {
    { ID id-RL-Set-Information-RL-FailureInd
                                                    CRITICALITY ignore TYPE RL-Set-Information-RL-FailureInd PRESENCE mandatory }
RL-Set-Information-RL-FailureInd ::= SEOUENCE {
   rL-Set-ID
                                    RL-Set-ID,
    cause
                                    Cause,
                                    ProtocolExtensionContainer { {RL-Set-Information-RL-FailureInd-ExtIEs} } OPTIONAL,
    iE-Extensions
RL-Set-Information-RL-FailureInd-ExtIEs RNSAP-PROTOCOL-EXTENSION ::= {
```

```
RadioLinkFailureIndication-Extensions RNSAP-PROTOCOL-EXTENSION ::= {
CCTrCH-RL-FailureInd ::= SEQUENCE {
                                          RL-ID,
                                          CCTrCH-InformationList-RL-FailureInd,
   cCTrCH-InformationList-RL-FailureInd
   iE-Extensions
                                      ProtocolExtensionContainer { { CCTrCHItem-RL-FailureInd-ExtIEs } }
                                                                                                      OPTIONAL,
CCTrCHItem-RL-FailureInd-ExtIEs RNSAP-PROTOCOL-EXTENSION ::= {
CCTrCH-InformationList-RL-FailureInd ::= SEOUENCE (SIZE (1..maxNrOfCCTrCHs)) OF ProtocolIE-Single-Container {{ CCTrCH-InformationItemIE-RL-
FailureInd}}
CCTrCH-InformationItemIE-RL-FailureInd RNSAP-PROTOCOL-IES ::= {
         id-CCTrCH-InformationItem-RL-FailureInd
                                                     CRITICALITY
                                                                   ignore
                                                                                 TYPE CCTrCH-InformationItem-RL-FailureInd
   PRESENCE
             mandatory}
CCTrCH-InformationItem-RL-FailureInd ::= SEOUENCE {
   cCTrCH-ID
                                          CCTrCH-ID,
   cause
   iE-Extensions
                                          OPTIONAL,
CCTrCH-InformationItem-RL-FailureInd-ExtIEs RNSAP-PROTOCOL-EXTENSION ::= {
    -- RADIO LINK PREEMPTION REQUIRED INDICATION
  RadioLinkPreemptionRequiredIndication ::= SEQUENCE {
                                                        {{RadioLinkPreemptionRequiredIndication-IEs}},
   protocolIEs
                               ProtocolIE-Container
                               ProtocolExtensionContainer {{RadioLinkPreemptionRequiredIndication-Extensions}}
   protocolExtensions
                                                                                                                      OPTIONAL,
RadioLinkPreemptionRequiredIndication-IEs RNSAP-PROTOCOL-IES ::= {
   { ID id-RL-InformationList-RL-PreemptRequiredInd
                                               CRITICALITY ignore TYPE RL-InformationList-RL-PreemptRequiredInd PRESENCE optional },
   . . .
RL-InformationList-RL-PreemptRequiredInd
                                             ::= SEQUENCE (SIZE (1..maxNrOfRLs)) OF ProtocolIE-Single-Container { {RL-InformationItemIEs-RL-
PreemptRequiredInd} }
```

```
RL-InformationItemIEs-RL-PreemptRequiredInd RNSAP-PROTOCOL-IES ::= {
   { ID id-RL-InformationItem-RL-PreemptRequiredInd
                                             CRITICALITY ignore TYPE RL-InformationItem-RL-PreemptRequiredInd
                                                                                                    PRESENCE
mandatory
RL-InformationItem-RL-PreemptRequiredInd::= SEQUENCE {
   iE-Extensions
                        ProtocolExtensionContainer { {RL-Information-RL-PreemptRequiredInd-ExtIEs} } OPTIONAL,
RL-Information-RL-PreemptRequiredInd-ExtIEs RNSAP-PROTOCOL-EXTENSION ::= {
   PreemptRequiredInd PRESENCE optional },
RadioLinkPreemptionRequiredIndication-Extensions RNSAP-PROTOCOL-EXTENSION ::= {
   PreemptRequiredInd PRESENCE optional },
HSDSCHMacdFlowSpecificInformationList-RL-PreemptRequiredInd ::= SEQUENCE (SIZE (1.. maxNrOfMACdFlows)) OF ProtocolIE-Single-Container
{HSDSCHMacdFlowSpecificInformationItemIEs-RL-PreemptRequiredInd}
HSDSCHMacdFlowSpecificInformationItemIEs-RL-PreemptRequiredInd RNSAP-PROTOCOL-IES ::= {
   PreemptRequiredInd PRESENCE mandatory }
HSDSCHMacdFlowSpecificInformationItem-RL-PreemptRequiredInd ::= SEQUENCE {
   hSDSCH-MACdFlow-ID
                                 HSDSCH-MACdFlow-ID,
   iE-Extensions
                        ProtocolExtensionContainer { { HSDSCHMacdFlowSpecificInformation-RL-PreemptRequiredInd-ExtIEs} } OPTIONAL.
HSDSCHMacdFlowSpecificInformation-RL-PreemptRequiredInd-ExtIEs RNSAP-PROTOCOL-EXTENSION ::= {
EDCH-MacdFlowSpecificInformationList-RL-PreemptRequiredInd ::= SEQUENCE (SIZE (1.. maxNrOfEDCHMACdFlows)) OF ProtocolIE-Single-Container { {EDCH-
MacdFlowSpecificInformationItemIEs-RL-PreemptRequiredInd} }
EDCH-MacdFlowSpecificInformationItemIEs-RL-PreemptRequiredInd RNSAP-PROTOCOL-IES ::= {
   PreemptRequiredInd PRESENCE mandatory }
EDCH-MacdFlowSpecificInformationItem-RL-PreemptRequiredInd ::= SEQUENCE {
   eDCH-MACdFlow-ID
                        EDCH-MACdFlow-ID,
   iE-Extensions
                        ProtocolExtensionContainer { { EDCH-MacdFlowSpecificInformation-RL-PreemptRequiredInd-ExtIEs} } OPTIONAL,
```

```
EDCH-MacdFlowSpecificInformation-RL-PreemptRequiredInd-ExtIEs RNSAP-PROTOCOL-EXTENSION ::= {
  *****************
-- RADIO LINK RESTORE INDICATION
  ********************
RadioLinkRestoreIndication ::= SEQUENCE {
   protocolIEs
                               ProtocolIE-Container
                                                        {{RadioLinkRestoreIndication-IEs}},
   protocolExtensions
                               ProtocolExtensionContainer {{RadioLinkRestoreIndication-Extensions}}
                                                                                                            OPTIONAL,
RadioLinkRestoreIndication-IES RNSAP-PROTOCOL-IES ::= {
   PRESENCE mandatory },
   . . .
Reporting-Object-RL-RestoreInd ::= CHOICE {
                        RL-RL-RestoreInd, --TDD only
   rL
                        RL-Set-RL-RestoreInd, --FDD only
   rL-Set
   . . . ,
   cCTrCH
                        CCTrCH-RL-RestoreInd --TDD only
RL-RL-RestoreInd ::= SEQUENCE {
   rL-InformationList-RL-RestoreInd
                                      RL-InformationList-RL-RestoreInd,
                                      ProtocolExtensionContainer { { RLItem-RL-RestoreInd-ExtIEs} } OPTIONAL,
   iE-Extensions
RLItem-RL-RestoreInd-ExtIEs RNSAP-PROTOCOL-EXTENSION ::= {
RL-InformationList-RL-RestoreInd
                                      ::= SEQUENCE (SIZE (1..maxNrOfRLs)) OF ProtocolIE-Single-Container { {RL-Information-RL-RestoreInd-IEs}
RL-Information-RL-RestoreInd-IES RNSAP-PROTOCOL-IES ::= {
   { ID id-RL-Information-RL-RestoreInd
                                     CRITICALITY ignore TYPE RL-Information-RL-RestoreInd
                                                                                             PRESENCE mandatory
RL-Information-RL-RestoreInd ::= SEQUENCE {
   rL-ID
                               ProtocolExtensionContainer { {RL-Information-RL-RestoreInd-ExtIEs} } OPTIONAL,
   iE-Extensions
   . . .
```

```
RL-Information-RL-RestoreInd-ExtIEs RNSAP-PROTOCOL-EXTENSION ::= {
RL-Set-RL-RestoreInd ::= SEQUENCE {
    rL-Set-InformationList-RL-RestoreInd
                                           RL-Set-InformationList-RL-RestoreInd,
                                           ProtocolExtensionContainer { { RL-SetItem-RL-RestoreInd-ExtIEs} } OPTIONAL,
   iE-Extensions
RL-SetItem-RL-RestoreInd-ExtIEs RNSAP-PROTOCOL-EXTENSION ::= {
RL-Set-InformationList-RL-RestoreInd
                                            ::= SEQUENCE (SIZE (1..maxNrOfRLSets)) OF ProtocolIE-Single-Container { {RL-Set-Information-RL-
RestoreInd-IEs} }
RL-Set-Information-RL-RestoreInd-IES RNSAP-PROTOCOL-IES ::= {
    { ID id-RL-Set-Information-RL-RestoreInd
                                              CRITICALITY ignore TYPE RL-Set-Information-RL-RestoreInd PRESENCE mandatory }
RL-Set-Information-RL-RestoreInd ::= SEQUENCE {
   rL-Set-ID
                                   RL-Set-ID,
                                   ProtocolExtensionContainer { {RL-Set-Information-RL-RestoreInd-ExtIEs} } OPTIONAL.
   iE-Extensions
RL-Set-Information-RL-RestoreInd-ExtIEs RNSAP-PROTOCOL-EXTENSION ::= {
RadioLinkRestoreIndication-Extensions RNSAP-PROTOCOL-EXTENSION ::= {
CCTrCH-RL-RestoreInd ::= SEQUENCE {
                                               RL-ID,
                                               CCTrCH-InformationList-RL-RestoreInd,
    cCTrCH-InformationList-RL-RestoreInd
                                           ProtocolExtensionContainer { { CCTrCHItem-RL-RestoreInd-ExtIEs } }
    iE-Extensions
                                                                                                                  OPTIONAL,
    . . .
CCTrCHItem-RL-RestoreInd-ExtIEs RNSAP-PROTOCOL-EXTENSION ::= {
CCTrCH-InformationList-RL-RestoreInd ::= SEQUENCE (SIZE (1..maxNrOfCCTrCHs)) OF ProtocolIE-Single-Container {{ CCTrCH-InformationItemIE-RL-
RestoreInd}}
CCTrCH-InformationItemIE-RL-RestoreInd RNSAP-PROTOCOL-IES ::= {
    { ID id-CCTrCH-InformationItem-RL-RestoreInd
                                                           CRITICALITY
                                                                           ignore
                                                                                           TYPE CCTrCH-InformationItem-RL-RestoreInd
    PRESENCE mandatory
```

```
CCTrCH-InformationItem-RL-RestoreInd ::= SEQUENCE {
   CCTrCH-ID
                                                CCTrCH-ID.
   iE-Extensions
                                            OPTIONAL.
CCTrCH-InformationItem-RL-RestoreInd-ExtIEs RNSAP-PROTOCOL-EXTENSION ::= {
      -- DOWNLINK POWER CONTROL REQUEST
  ******************
DL-PowerControlRequest ::= SEQUENCE {
   protocolIEs
                                 ProtocolIE-Container
                                                          {{DL-PowerControlRequest-IEs}},
                                 ProtocolExtensionContainer {{DL-PowerControlRequest-Extensions}}
   protocolExtensions
                                                                                                             OPTIONAL,
DL-PowerControlRequest-IEs RNSAP-PROTOCOL-IES ::= {
     ID id-PowerAdjustmentType
                                         CRITICALITY ignore
                                                                    TYPE PowerAdiustmentType
                                                                                                                   PRESENCE mandatory }
     ID id-DLReferencePower
                                         CRITICALITY ignore
                                                                    TYPE DL-Power
                                                                                                                   PRESENCE conditional
    -- This IE shall be present if Power Adjustment Type IE equals to 'Common'
     ID id-InnerLoopDLPCStatus
                                         CRITICALITY ignore
                                                                   TYPE InnerLoopDLPCStatus
                                                                                                                   PRESENCE optional }
    ID id-DLReferencePowerList-DL-PC-Rgst CRITICALITY ignore
                                                                                                                   PRESENCE conditional
                                                                   TYPE DL-ReferencePowerInformationList-DL-PC-Rgst
   -- This IE shall be present if Power Adjustment Type IE equals to 'Individual'
   { ID id-MaxAdjustmentStep
                                         CRITICALITY ignore
                                                                                                                   PRESENCE conditional }
                                                                    TYPE MaxAdjustmentStep
    -- This IE shall be present if Power Adjustment Type IE equals to 'Common' or 'Individual'
   { ID id-AdjustmentPeriod
                                         CRITICALITY ignore
                                                                    TYPE AdjustmentPeriod
                                                                                                                   PRESENCE conditional
    -- This IE shall be present if Power Adjustment Type IE equals to 'Common' or 'Individual'
   { ID id-AdjustmentRatio
                                        CRITICALITY ignore
                                                                    TYPE ScaledAdjustmentRatio
                                                                                                                   PRESENCE conditional
    -- This IE shall be present if Power Adjustment Type IE equals to 'Common' or 'Individual'
   . . .
DL-ReferencePowerInformationList-DL-PC-Rqst
                                               ::= SEQUENCE (SIZE (1..maxNrOfRLs)) OF ProtocolIE-Single-Container { {DL-
ReferencePowerInformation-DL-PC-Rqst-IEs} }
DL-ReferencePowerInformation-DL-PC-Rqst-IEs RNSAP-PROTOCOL-IES ::= {
    { ID id-DL-ReferencePowerInformation-DL-PC-Rqst CRITICALITY iqnore TYPE DL-ReferencePowerInformation-DL-PC-Rqst PRESENCE mandatory }
DL-ReferencePowerInformation-DL-PC-Rqst ::= SEQUENCE {
   rL-ID
                             RL-ID,
   dl-Reference-Power
                             DL-Power,
                             ProtocolExtensionContainer { {DL-ReferencePowerInformation-DL-PC-Rqst-ExtIEs} } OPTIONAL,
   iE-Extensions
```

```
DL-ReferencePowerInformation-DL-PC-Rqst-ExtIEs RNSAP-PROTOCOL-EXTENSION ::= {
DL-PowerControlRequest-Extensions RNSAP-PROTOCOL-EXTENSION ::= {
  ****************
-- DOWNLINK POWER TIMESLOT CONTROL REQUEST TDD
       ******************
DL-PowerTimeslotControlRequest ::= SEQUENCE {
                          ProtocolIE-Container
                                              {{DL-PowerTimeslotControlRequest-IEs}},
  protocolIEs
                         ProtocolExtensionContainer {{DL-PowerTimeslotControlRequest-Extensions}}
  protocolExtensions
                                                                                             OPTIONAL,
DL-PowerTimeslotControlRequest-IEs RNSAP-PROTOCOL-IES ::= {
   --Mandatory for 3.84Mcps TDD and 7.68 Mcps TDD only
DL-PowerTimeslotControlRequest-Extensions RNSAP-PROTOCOL-EXTENSION ::= {
   EXTENSION DL-TimeSlot-ISCP-LCR-Information PRESENCE optional |
   --Mandatory for 1.28Mcps TDD only
   { ID id-PrimCCPCH-RSCP-DL-PC-RqstTDD
                                      CRITICALITY ignore
                                                       EXTENSION PrimaryCCPCH-RSCP
                                                                                         PRESENCE optional } |
   ID id-PrimaryCCPCH-RSCP-Delta
                                      CRITICALITY ignore
                                                       EXTENSION PrimaryCCPCH-RSCP-Delta
                                                                                         PRESENCE optional },
  -- PHYSICAL CHANNEL RECONFIGURATION REQUEST FDD
  ******************
PhysicalChannelReconfigurationRequestFDD ::= SEQUENCE {
             ProtocolIE-Container
                                              {{PhysicalChannelReconfigurationRequestFDD-IEs}},
  protocolIEs
                          ProtocolExtensionContainer {{PhysicalChannelReconfigurationRequestFDD-Extensions}}
  protocolExtensions
                                                                                                    OPTIONAL.
PhysicalChannelReconfigurationRequestFDD-IEs RNSAP-PROTOCOL-IES ::= {
   . . .
```

```
RL-Information-PhyChReconfRqstFDD ::= SEQUENCE {
   rL-ID
                             RL-ID.
   dl-CodeInformation
                                 DL-CodeInformationList-PhyChReconfRgstFDD,
   iE-Extensions
                                 ProtocolExtensionContainer { {RL-Information-PhyChReconfRgstFDD-ExtIEs} } OPTIONAL,
RL-Information-PhyChReconfRqstFDD-ExtIEs RNSAP-PROTOCOL-EXTENSION ::= {
   { ID id-F-DPCH-SlotFormat
                                         CRITICALITY ignore EXTENSION F-DPCH-SlotFormat
                                                                                          PRESENCE optional },
DL-CodeInformationList-PhyChReconfRqstFDD
                                            ::= ProtocolIE-Single-Container { {DL-CodeInformationListIEs-PhyChReconfRgstFDD} }
DL-CodeInformationListIEs-PhyChReconfRqstFDD RNSAP-PROTOCOL-IES ::= {
    { ID id-FDD-DL-CodeInformation CRITICALITY notify TYPE FDD-DL-CodeInformation PRESENCE mandatory }
PhysicalChannelReconfigurationRequestFDD-Extensions RNSAP-PROTOCOL-EXTENSION ::= {
-- PHYSICAL CHANNEL RECONFIGURATION REQUEST TDD
__ *********************
PhysicalChannelReconfigurationRequestTDD ::= SEQUENCE {
                                                           {{PhysicalChannelReconfigurationRequestTDD-IEs}},
   protocolIEs
                                 ProtocolIE-Container
   protocolExtensions
                                 ProtocolExtensionContainer {{PhysicalChannelReconfigurationRequestTDD-Extensions}}
                                                                                                                                OPTIONAL,
PhysicalChannelReconfigurationRequestTDD-IEs RNSAP-PROTOCOL-IES ::= {
   PRESENCE mandatory \,
RL-Information-PhyChReconfRqstTDD ::= SEQUENCE {
   ul-CCTrCH-Information
                             UL-CCTrCH-InformationList-PhyChReconfRqstTDD
                                                                           OPTIONAL.
   dl-CCTrCH-Information
                             DL-CCTrCH-InformationList-PhyChReconfRqstTDD
                                                                          OPTIONAL,
                              ProtocolExtensionContainer { {RL-Information-PhyChReconfRqstTDD-ExtIEs} } OPTIONAL,
   iE-Extensions
   . . .
RL-Information-PhyChReconfRqstTDD-ExtIEs RNSAP-PROTOCOL-EXTENSION ::= {
    { ID id-HSPDSCH-Timeslot-InformationList-PhyChReconfRqstTDD
                                                                   CRITICALITY reject EXTENSION HSPDSCH-Timeslot-InformationList-
PhyChReconfRgstTDD
                      PRESENCE optional } |
   --For 3.84Mcps TDD only
    { ID id-HSPDSCH-Timeslot-InformationListLCR-PhyChReconfRqstTDD
                                                                   CRITICALITY reject EXTENSION HSPDSCH-Timeslot-InformationListLCR-
PhyChReconfRqstTDD PRESENCE optional } |
   --For 1.28Mcps TDD only
```

```
{ ID id-HSPDSCH-Timeslot-InformationList-PhyChReconfRqstTDD768
                                                             CRITICALITY reject EXTENSION HSPDSCH-Timeslot-InformationList-
PhyChReconfRqstTDD768
                       PRESENCE optional } |
   --For 7.68Mcps TDD only
   { ID id-UARFCNforNt
                                                             CRITICALITY ignore EXTENSION UARFON
                                                                                                     PRESENCE optional },
   -- Applicable to 1.28Mcps TDD only
UL-CCTrCH-InformationList-PhyChReconfRqstTDD
                                            UL-CCTrCH-InformationListIEs-PhyChReconfRqstTDD RNSAP-PROTOCOL-IES ::= {
   { ID id-UL-CCTrCH-InformationListIE-PhyChReconfRqstTDD
                                                      CRITICALITY reject TYPE UL-CCTrCH-InformationListIE-PhyChReconfRqstTDD
                                                                                                                      PRESENCE
mandatory }
UL-CCTrCH-InformationListIE-PhyChReconfRqstTDD ::= SEOUENCE (SIZE (1..maxNrOfCCTrCHs)) OF UL-CCTrCH-InformationItem-PhyChReconfRqstTDD
UL-CCTrCH-InformationItem-PhyChReconfRqstTDD ::= SEQUENCE
   cCTrCH-ID
                              CCTrCH-ID,
   ul-DPCH-Information
                              UL-DPCH-InformationList-PhyChReconfRqstTDD,
   iE-Extensions
                              ProtocolExtensionContainer { {UL-CCTrCH-InformationItem-PhyChReconfRqstTDD-ExtIEs} } OPTIONAL,
   . . .
UL-CCTrCH-InformationItem-PhyChReconfRqstTDD-ExtIEs RNSAP-PROTOCOL-EXTENSION ::= {
UL-DPCH-InformationList-PhyChReconfRgstTDD ::= ProtocolIE-Single-Container {{UL-DPCH-InformationListIEs-PhyChReconfRgstTDD}}
UL-DPCH-InformationListIEs-PhyChReconfRgstTDD RNSAP-PROTOCOL-IES ::= {
   PRESENCE mandatory
UL-DPCH-InformationItem-PhyChReconfRqstTDD ::= SEQUENCE
   repetitionPeriod
                              RepetitionPeriod
                                                   OPTIONAL.
   repetitionLength
                              RepetitionLength
                                                   OPTIONAL,
                              TDD-DPCHOffset
   tDD-DPCHOffset
                                                   OPTIONAL,
   uL-Timeslot-InformationList-PhyChReconfRgstTDD
                                                   UL-Timeslot-InformationList-PhyChReconfRgstTDD
                                                                                             OPTIONAL,
   --For 3.84Mcps TDD only
                              ProtocolExtensionContainer { {UL-DPCH-InformationItem-PhyChReconfRqstTDD-ExtIEs} } OPTIONAL,
   iE-Extensions
   . . .
UL-DPCH-InformationItem-PhyChReconfRgstTDD-ExtIEs RNSAP-PROTOCOL-EXTENSION ::=
   EXTENSION UL-TimeslotLCR-InformationList-
PhyChReconfRastTDD
                    PRESENCE optional }
   --For 1.28Mcps TDD only
   EXTENSION UL-Timeslot-InformationList-
PhyChReconfRgstTDD768
                       PRESENCE optional },
   --For 7.68Mcps TDD only
   . . .
```

```
UL-TimeslotLCR-InformationList-PhyChReconfRgstTDD::= SEQUENCE ( SIZE (1..maxNrOfTsLCR)) OF UL-TimeslotLCR-InformationItem-PhyChReconfRgstTDD
UL-TimeslotLCR-InformationItem-PhyChReconfRgstTDD ::= SEQUENCE {
    timeSlotLCR
                                   TimeSlotLCR,
    midambleShiftLCR
                                   MidambleShiftLCR
                                                            OPTIONAL.
    tFCI-Presence
                                   TFCI-Presence
                                                        OPTIONAL,
    uL-Code-LCR-Information
                                   TDD-UL-Code-LCR-Information
                                                                    OPTIONAL,
    iE-Extensions
                                   ProtocolExtensionContainer { {UL-TimeslotLCR-InformationItem-PhyChReconfRqstTDD-ExtIEs} } OPTIONAL,
UL-TimeslotLCR-InformationItem-PhyChReconfRqstTDD-ExtIEs RNSAP-PROTOCOL-EXTENSION ::= {
    { ID id-PLCCH-Information-PhyChReconfRqstTDD
                                                        CRITICALITY reject
                                                                               EXTENSION PLCCHinformation
                                                                                                             PRESENCE optional },
UL-Timeslot-InformationList-PhyChReconfRgstTDD::= SEQUENCE ( SIZE (1..maxNrOfTS)) OF UL-Timeslot-InformationItem-PhyChReconfRgstTDD
UL-Timeslot-InformationItem-PhyChReconfRgstTDD ::= SEQUENCE {
    timeSlot
                                   TimeSlot.
    midambleShiftAndBurstType
                                               MidambleShiftAndBurstType
                                                                                OPTIONAL,
                                   TFCI-Presence
                                                       OPTIONAL,
    tFCI-Presence
    uL-Code-Information
                               TDD-UL-Code-Information
                                                           OPTIONAL,
    iE-Extensions
                                   ProtocolExtensionContainer { {UL-Timeslot-InformationItem-PhyChReconfRqstTDD-ExtIEs} } OPTIONAL,
UL-Timeslot-InformationItem-PhyChReconfRqstTDD-ExtIEs RNSAP-PROTOCOL-EXTENSION ::= {
UL-Timeslot-InformationList-PhyChReconfRqstTDD768::= SEQUENCE ( SIZE (1..maxNrOfTS)) OF UL-Timeslot-InformationItem-PhyChReconfRqstTDD768
UL-Timeslot-InformationItem-PhyChReconfRqstTDD768 ::= SEQUENCE {
    timeSlot
                                   TimeSlot,
    midambleShiftAndBurstType768 MidambleShiftAndBurstType768
                                                                        OPTIONAL.
    tFCI-Presence
                                   TFCI-Presence
                                                       OPTIONAL,
    uL-Code-Information768
                                   TDD-UL-Code-Information768
                                                                    OPTIONAL,
                                   ProtocolExtensionContainer { {UL-Timeslot-InformationItem-PhyChReconfRqstTDD768-ExtIEs} } OPTIONAL,
    iE-Extensions
    . . .
UL-Timeslot-InformationItem-PhyChReconfRqstTDD768-ExtIEs RNSAP-PROTOCOL-EXTENSION ::= {
DL-CCTrCH-InformationList-PhyChReconfRqstTDD
                                                   ::= ProtocolIE-Single-Container { {DL-CCTrCH-InformationListIEs-PhyChReconfRqstTDD} }
DL-CCTrCH-InformationListIEs-PhyChReconfRqstTDD RNSAP-PROTOCOL-IES ::= {
    { ID id-DL-CCTrCH-InformationListIE-PhyChReconfRgstTDD
                                                               CRITICALITY reject TYPE DL-CCTrCH-InformationListIE-PhyChReconfRqstTDD
                                                                                                                                           PRESENCE
mandatory }
DL-CCTrCH-InformationListIE-PhyChReconfRqstTDD ::= SEQUENCE (SIZE (1..maxNrOfCCTrCHs)) OF DL-CCTrCH-InformationItem-PhyChReconfRqstTDD
```

```
DL-CCTrCH-InformationItem-PhyChReconfRqstTDD ::= SEQUENCE {
    cCTrCH-ID
                                    CCTrCH-ID.
    dl-DPCH-Information
                                    DL-DPCH-InformationList-PhyChReconfRgstTDD,
    iE-Extensions
                                    ProtocolExtensionContainer { {DL-CCTrCH-InformationItem-PhyChReconfRqstTDD-ExtIEs} } OPTIONAL,
DL-CCTrCH-InformationItem-PhyChReconfRqstTDD-ExtIEs RNSAP-PROTOCOL-EXTENSION ::= {
DL-DPCH-InformationList-PhyChReconfRgstTDD ::= ProtocolIE-Single-Container {{DL-DPCH-InformationListIEs-PhyChReconfRgstTDD}}
DL-DPCH-InformationListIEs-PhyChReconfRgstTDD RNSAP-PROTOCOL-IES ::= {
    { ID id-DL-DPCH-InformationItem-PhyChReconfRgstTDD CRITICALITY notify TYPE DL-DPCH-InformationItem-PhyChReconfRgstTDD
                                                                                                                                PRESENCE mandatory }
DL-DPCH-InformationItem-PhyChReconfRqstTDD ::= SEQUENCE
    repetitionPeriod
                                                    RepetitionPeriod
                                                                                                                                          OPTIONAL,
    repetitionLength
                                                    RepetitionLength
                                                                                                                                          OPTIONAL,
                                                    TDD-DPCHOffset
    tDD-DPCHOffset
                                                                                                                                          OPTIONAL,
    dL-Timeslot-InformationList-PhyChReconfRqstTDD DL-Timeslot-InformationList-PhyChReconfRqstTDD
                                                                                                                                          OPTIONAL,
                                                    ProtocolExtensionContainer { {DL-DPCH-InformationItem-PhyChReconfRqstTDD-ExtIEs} }
    iE-Extensions
                                                                                                                                          OPTIONAL,
DL-DPCH-InformationItem-PhyChReconfRqstTDD-ExtIEs RNSAP-PROTOCOL-EXTENSION ::= {
    { ID id-DL-Timeslot-LCR-InformationList-PhyChReconfRqstTDD
                                                                    CRITICALITY reject
                                                                                            EXTENSION DL-TimeslotLCR-InformationList-
PhyChReconfRgstTDD
                        PRESENCE optional }
    --For 1.28Mcps TDD only
    { ID id-DL-Timeslot-InformationList-PhyChReconfRqstTDD768
                                                                    CRITICALITY reject
                                                                                            EXTENSION DL-Timeslot-InformationList-
PhyChReconfRqstTDD768
                            PRESENCE optional },
    -- For 7.68Mcps TDD only
DL-TimeslotLCR-InformationList-PhyChReconfRgstTDD::= SEOUENCE ( SIZE (1..maxNrOfTsLCR)) OF DL-TimeslotLCR-InformationItem-PhyChReconfRgstTDD
DL-TimeslotLCR-InformationItem-PhyChReconfRqstTDD ::= SEQUENCE
    timeSlotLCR
                                    TimeSlotLCR,
    midambleShiftLCR
                                    MidambleShiftLCR
                                                            OPTIONAL.
    tFCI-Presence
                                                        OPTIONAL,
                                    TFCI-Presence
    dL-Code-LCR-Information
                                    TDD-DL-Code-LCR-Information
                                                                    OPTIONAL,
                                    ProtocolExtensionContainer { {DL-TimeslotLCR-InformationItem-PhyChReconfRgstTDD-ExtIEs} } OPTIONAL.
    iE-Extensions
DL-TimeslotLCR-InformationItem-PhyChReconfRqstTDD-ExtIEs RNSAP-PROTOCOL-EXTENSION ::=
DL-Timeslot-InformationList-PhyChReconfRqstTDD::= SEQUENCE ( SIZE (1..maxNrOfTS)) OF DL-Timeslot-InformationItem-PhyChReconfRqstTDD
```

```
DL-Timeslot-InformationItem-PhyChReconfRqstTDD ::= SEQUENCE {
    timeSlot
                                    TimeSlot.
    midambleShiftAndBurstType
                                                MidambleShiftAndBurstType
                                                                                OPTIONAL.
    tFCI-Presence
                                    TFCI-Presence
                                                        OPTIONAL,
    dL-Code-Information
                                TDD-DL-Code-Information
                                                            OPTIONAL.
                                    ProtocolExtensionContainer { {DL-Timeslot-InformationItem-PhyChReconfRgstTDD-ExtIEs} } OPTIONAL,
    iE-Extensions
DL-Timeslot-InformationItem-PhyChreconfrqstTDD-ExtIEs RNSAP-PROTOCOL-EXTENSION ::= {
DL-Timeslot-InformationList-PhyChReconfRqstTDD768::= SEQUENCE ( SIZE (1..maxNrOfTS)) OF DL-Timeslot-InformationItem-PhyChReconfRqstTDD768
DL-Timeslot-InformationItem-PhyChReconfRgstTDD768 ::= SEQUENCE
                                    TimeSlot,
   midambleShiftAndBurstType768
                                   MidambleShiftAndBurstType768
                                                                        OPTIONAL,
    tFCI-Presence
                                   TFCI-Presence
                                                        OPTIONAL,
    dL-Code-Information768
                                   TDD-DL-Code-Information768
                                                                    OPTIONAL,
    iE-Extensions
                                   ProtocolExtensionContainer { {DL-Timeslot-InformationItem-PhyChReconfRqstTDD768-ExtIEs} } OPTIONAL,
DL-Timeslot-InformationItem-PhyChReconfRgstTDD768-ExtIEs RNSAP-PROTOCOL-EXTENSION ::= {
HSPDSCH-Timeslot-InformationList-PhyChReconfRgstTDD ::= SEQUENCE (SIZE (1..maxNrOfDLTs)) OF HSPDSCH-Timeslot-InformationItem-PhyChReconfRgstTDD
HSPDSCH-Timeslot-InformationItem-PhyChReconfRqstTDD::= SEQUENCE {
   timeslot
                                                    TimeSlot,
   midambleShiftAndBurstType
                                                    MidambleShiftAndBurstType,
                                                    ProtocolExtensionContainer { { HSPDSCH-Timeslot-InformationItem-PhyChReconfRqstTDD-ExtIEs } }
   iE-Extensions
           OPTIONAL,
    . . .
HSPDSCH-Timeslot-InformationItem-PhyChReconfRqstTDD-ExtIEs RNSAP-PROTOCOL-EXTENSION ::= {
HSPDSCH-Timeslot-InformationListLCR-PhyChReconfRqstTDD::= SEQUENCE (SIZE (1..maxNrOfDLTsLCR)) OF HSPDSCH-Timeslot-InformationItemLCR-
PhyChReconfRqstTDD
HSPDSCH-Timeslot-InformationItemLCR-PhyChReconfRqstTDD::= SEQUENCE {
    timeslotLCR
                                                TimeSlotLCR.
   midambleShiftLCR
                                                MidambleShiftLCR,
    iE-Extensions
                                                ProtocolExtensionContainer { { HSPDSCH-Timeslot-InformationItemLCR-PhyChReconfRqstTDD-ExtIEs } }
        OPTIONAL,
HSPDSCH-Timeslot-InformationItemLCR-PhyChReconfRqstTDD-ExtIEs RNSAP-PROTOCOL-EXTENSION ::= {
```

```
HSPDSCH-Timeslot-InformationList-PhyChReconfRqstTDD768 ::= SEQUENCE (SIZE (1..maxNrOfDLTs)) OF HSPDSCH-Timeslot-InformationItem-
PhyChReconfRqstTDD768
HSPDSCH-Timeslot-InformationItem-PhyChReconfRqstTDD768::= SEQUENCE {
   midambleShiftAndBurstType768
                                               MidambleShiftAndBurstType768,
                                               ProtocolExtensionContainer { { HSPDSCH-Timeslot-InformationItem-PhyChReconfRqstTDD768-ExtIEs }
   iE-Extensions
          OPTIONAL,
   . . .
HSPDSCH-Timeslot-InformationItem-PhyChReconfRqstTDD768-ExtIEs RNSAP-PROTOCOL-EXTENSION ::= {
PhysicalChannelReconfigurationRequestTDD-Extensions RNSAP-PROTOCOL-EXTENSION ::= {
-- PHYSICAL CHANNEL RECONFIGURATION COMMAND
__ **********************
PhysicalChannelReconfigurationCommand ::= SEQUENCE {
                                                          {{PhysicalChannelReconfigurationCommand-IEs}},
   protocolIEs
                                ProtocolIE-Container
                                ProtocolExtensionContainer {{PhysicalChannelReconfigurationCommand-Extensions}}
   protocolExtensions
                                                                                                                           OPTIONAL,
PhysicalChannelReconfigurationCommand-IEs RNSAP-PROTOCOL-IES ::= {
     ID id-CFN
                            CRITICALITY ignore TYPE CFN
                                                                         PRESENCE mandatory } |
    ID id-CriticalityDiagnostics
                                    CRITICALITY ignore TYPE CriticalityDiagnostics
                                                                                          PRESENCE optional },
   . . .
PhysicalChannelReconfigurationCommand-Extensions RNSAP-PROTOCOL-EXTENSION ::= {
    -- PHYSICAL CHANNEL RECONFIGURATION FAILURE
  ***********************
PhysicalChannelReconfigurationFailure ::= SEQUENCE {
   protocolIEs
                                ProtocolIE-Container
                                                          {{PhysicalChannelReconfigurationFailure-IEs}},
   protocolExtensions
                                ProtocolExtensionContainer {{PhysicalChannelReconfigurationFailure-Extensions}}
                                                                                                                           OPTIONAL,
   . . .
```

```
PhysicalChannelReconfigurationFailure-IEs RNSAP-PROTOCOL-IES ::= {
                 CRITICALITY ignore TYPE Cause
     ID id-Cause
                                                                           PRESENCE mandatory } |
   ID id-CriticalityDiagnostics
                                       CRITICALITY ignore TYPE CriticalityDiagnostics
                                                                                        PRESENCE optional },
PhysicalChannelReconfigurationFailure-Extensions RNSAP-PROTOCOL-EXTENSION ::= {
-- RADIO LINK CONGESTION INDICATION
  RadioLinkCongestionIndication ::= SEQUENCE {
                                                         {{RadioLinkCongestionIndication-IEs}},
   protocolIEs
                                ProtocolIE-Container
   protocolExtensions
                              ProtocolExtensionContainer {{RadioLinkConqestionIndication-Extensions}}
                                                                                                                 OPTIONAL,
RadioLinkCongestionIndication-IEs RNSAP-PROTOCOL-IES ::= {
     ID id-CongestionCause
                                           CRITICALITY ignore TYPE CongestionCause
                                                                                                  PRESENCE optional } |
   PRESENCE mandatory },
RL-InformationList-RL-CongestInd
                                     ::= SEQUENCE (SIZE (1..maxNrOfRLs)) OF ProtocolIE-Single-Container { {RL-InformationItemIEs-RL-
CongestInd }
RL-InformationItemIEs-RL-CongestInd RNSAP-PROTOCOL-IES ::= {
                                              CRITICALITY ignore TYPE RL-InformationItem-RL-CongestInd PRESENCE mandatory
   { ID id-RL-InformationItem-RL-CongestInd
RL-InformationItem-RL-CongestInd ::= SEQUENCE {
   rL-ID
                                   RL-ID,
   dCH-Rate-Information
                            DCH-Rate-Information-RL-CongestInd,
                            ProtocolExtensionContainer { {RL-Information-RL-CongestInd-ExtIEs} } OPTIONAL,
   iE-Extensions
DCH-Rate-Information-RL-CongestInd ::= SEQUENCE (SIZE (1..maxNrOfDCHs)) OF ProtocolIE-Single-Container { {DCH-Rate-InformationItemIEs-RL-
CongestInd }
DCH-Rate-InformationItemIEs-RL-CongestInd RNSAP-PROTOCOL-IES ::= {
   { ID id-DCH-Rate-InformationItem-RL-CongestInd
                                                CRITICALITY ignore TYPE DCH-Rate-InformationItem-RL-CongestInd
                                                                                                                PRESENCE mandatory
DCH-Rate-InformationItem-RL-CongestInd ::= SEQUENCE {
                            DCH-ID,
   allowed-Rate-Information
                            Allowed-Rate-Information OPTIONAL,
```

```
ProtocolExtensionContainer { {DCH-Rate-InformationItem-RL-CongestInd-ExtIEs} } OPTIONAL,
   iE-Extensions
DCH-Rate-InformationItem-RL-CongestInd-ExtIEs RNSAP-PROTOCOL-EXTENSION ::= {
RL-Information-RL-CongestInd-ExtIEs RNSAP-PROTOCOL-EXTENSION ::= {
   PRESENCE optional } |
   PRESENCE optional },
RadioLinkCongestionIndication-Extensions RNSAP-PROTOCOL-EXTENSION ::= {
EDCH-MacdFlowSpecificInformationList-RL-CongestInd ::= SEQUENCE (SIZE (1.. maxNrOfEDCHMACdFlows)) OF ProtocolIE-Single-Container { {EDCH-
MacdFlowSpecificInformationItemIEs-RL-CongestInd} }
EDCH-MacdFlowSpecificInformationItemIEs-RL-CongestInd RNSAP-PROTOCOL-IES ::= {
   { ID id-EDCH-MacdFlowSpecificInformationItem-RL-CongestInd
                                                       CRITICALITY ignore TYPE EDCH-MacdFlowSpecificInformationItem-RL-CongestInd
   PRESENCE mandatory }
EDCH-MacdFlowSpecificInformationItem-RL-CongestInd ::= SEQUENCE {
   eDCH-MACdFlow-ID
                         EDCH-MACdFlow-ID,
   iE-Extensions
                          ProtocolExtensionContainer { { EDCH-MacdFlowSpecificInformation-RL-CongestInd-ExtIEs} } OPTIONAL,
EDCH-MacdFlowSpecificInformation-RL-CongestInd-ExtIEs RNSAP-PROTOCOL-EXTENSION ::= {
    ****************
-- UPLINK SIGNALLING TRANSFER INDICATION FDD
  ******************
UplinkSignallingTransferIndicationFDD ::= SEOUENCE {
   protocolIEs
                           ProtocolIE-Container
                                                   {{UplinkSignallingTransferIndicationFDD-IEs}},
   protocolExtensions
                             ProtocolExtensionContainer {{UplinkSignallingTransferIndicationFDD-Extensions}}
                                                                                                             OPTIONAL,
UplinkSignallingTransferIndicationFDD-IEs RNSAP-PROTOCOL-IES ::= {
   { ID id-UC-ID
                                                CRITICALITY ignore TYPE UC-ID
                                                                                                       PRESENCE mandatory
```

```
{ ID id-SAI
                                                          CRITICALITY ignore TYPE SAI
                                                                                                                           PRESENCE mandatory }
     ID id-GA-Cell
                                                          CRITICALITY ignore
                                                                              TYPE GA-Cell
                                                                                                                           PRESENCE optional
    { ID id-C-RNTI
                                                          CRITICALITY ignore
                                                                              TYPE C-RNTI
                                                                                                                           PRESENCE mandatory
    { ID id-S-RNTI
                                                                                                                           PRESENCE mandatory }
                                                          CRITICALITY ignore
                                                                              TYPE S-RNTI
    { ID id-D-RNTI
                                                          CRITICALITY ignore
                                                                              TYPE D-RNTT
                                                                                                                           PRESENCE optional }
    { ID id-PropagationDelay
                                                          CRITICALITY ignore
                                                                              TYPE PropagationDelay
                                                                                                                           PRESENCE mandatory }
                                                                                                                           PRESENCE mandatory }
    { ID id-STTD-SupportIndicator
                                                          CRITICALITY ignore
                                                                              TYPE STTD-SupportIndicator
    { ID id-ClosedLoopMode1-SupportIndicator
                                                          CRITICALITY ignore
                                                                              TYPE ClosedLoopModel-SupportIndicator
                                                                                                                           PRESENCE mandatory }
                                                                                                                           PRESENCE mandatory }
    { ID id-L3-Information
                                                          CRITICALITY ignore
                                                                              TYPE L3-Information
    { ID id-CN-PS-DomainIdentifier
                                                                              TYPE CN-PS-DomainIdentifier
                                                                                                                           PRESENCE optional
                                                          CRITICALITY ignore
    { ID id-CN-CS-DomainIdentifier
                                                          CRITICALITY ignore
                                                                              TYPE CN-CS-DomainIdentifier
                                                                                                                           PRESENCE optional
    { ID id-URA-Information
                                                          CRITICALITY ignore
                                                                             TYPE URA-Information
                                                                                                                           PRESENCE optional },
    . . .
UplinkSignallingTransferIndicationFDD-Extensions RNSAP-PROTOCOL-EXTENSION ::= {
     ID id-GA-CellAdditionalShapes
                                                          CRITICALITY ignore EXTENSION GA-CellAdditionalShapes
                                                                                                                           PRESENCE optional }
     ID id-DPC-Mode-Change-SupportIndicator
                                                                                                                           PRESENCE optional }
                                                          CRITICALITY ignore EXTENSION DPC-Mode-Change-SupportIndicator
     ID id-CommonTransportChannelResourcesInitialisationNotRequired CRITICALITY ignore
                                                                                                                           EXTENSION
CommonTransportChannelResourcesInitialisationNotRequired
                                                          PRESENCE optional }
     ID id-CellCapabilityContainer-FDD
                                                          CRITICALITY ignore
                                                                              EXTENSION CellCapabilityContainer-FDD
                                                                                                                           PRESENCE optional
     ID id-SNA-Information
                                                          CRITICALITY ignore
                                                                              EXTENSION SNA-Information
                                                                                                                           PRESENCE optional
     TD id-CellPortionID
                                                          CRITICALITY ignore
                                                                              EXTENSION CellPortionID
                                                                                                                           PRESENCE optional
     ID id-Active-MBMS-Bearer-ServiceFDD
                                                          CRITICALITY ignore
                                                                              EXTENSION Active-MBMS-Bearer-Service-ListFDD
                                                                                                                           PRESENCE optional }
     ID id-Inter-Frequency-Cell-List
                                                          CRITICALITY ignore
                                                                              EXTENSION Inter-Frequency-Cell-List
                                                                                                                           PRESENCE optional
     ID id-ExtendedPropagationDelay
                                                                              EXTENSION ExtendedPropagationDelay
                                                                                                                           PRESENCE optional
                                                          CRITICALITY ignore
     ID id-HSDSCH-RNTI
                                                          CRITICALITY ignore
                                                                              EXTENSION HSDSCH-RNTI
                                                                                                                           PRESENCE optional
     ID id-Multiple-PLMN-List
                                                                              EXTENSION Multiple-PLMN-List
                                                                                                                           PRESENCE optional
                                                          CRITICALITY ignore
                                                                                                                           PRESENCE optional }
     ID id-E-RNTI
                                                          CRITICALITY ignore
                                                                              EXTENSION E-RNTI
     ID id-Max-UE-DTX-Cycle
                                                          CRITICALITY ignore
                                                                              EXTENSION Max-UE-DTX-Cycle
                                                                                                                           PRESENCE
conditional }|
    -- This IE shall be present if the Continuous Packet Connectivity DTX-DRX Support Indicator IE in Cell Capability Container FDD IE is set to 1.
     ID id-CellCapabilityContainerExtension-FDD
                                                  CRITICALITY ignore EXTENSION CellCapabilityContainerExtension-FDD PRESENCE optional }
     ID id-Secondary-Serving-Cell-List CRITICALITY ignore EXTENSION Secondary-Serving-Cell-List PRESENCE optional }
     ID id-Dual-Band-Secondary-Serving-Cell-List CRITICALITY ignore EXTENSION Secondary-Serving-Cell-List PRESENCE optional },
-- UPLINK SIGNALLING TRANSFER INDICATION TDD
   *****************
```

```
UplinkSignallingTransferIndicationTDD ::= SEQUENCE {
    protocolIEs
                                    ProtocolIE-Container
                                                                 {{UplinkSignallingTransferIndicationTDD-IEs}},
                                    ProtocolExtensionContainer {{UplinkSignallingTransferIndicationTDD-Extensions}}
    protocolExtensions
                                                                                                                                         OPTIONAL,
UplinkSignallingTransferIndicationTDD-IEs RNSAP-PROTOCOL-IES ::= {
     TD id-UC-TD
                                                 CRITICALITY ignore
                                                                        TYPE UC-ID
                                                                                                                                  PRESENCE mandatory }
    { ID id-SAI
                                                                        TYPE SAT
                                                                                                                                  PRESENCE mandatory }
                                                 CRITICALITY ignore
                                                                                                                                  PRESENCE optional }
    { ID id-GA-Cell
                                                 CRITICALITY ignore
                                                                        TYPE GA-Cell
    { ID id-C-RNTI
                                                 CRITICALITY ignore
                                                                                                                                  PRESENCE mandatory }
                                                                        TYPE C-RNTI
    { ID id-S-RNTI
                                                                                                                                  PRESENCE mandatory }
                                                 CRITICALITY ignore
                                                                        TYPE S-RNTI
                                                                                                                                  PRESENCE optional }
    { ID id-D-RNTI
                                                 CRITICALITY ignore
                                                                        TYPE D-RNTI
    { ID id-RxTimingDeviationForTA
                                                 CRITICALITY ignore
                                                                        TYPE RxTimingDeviationForTA
                                                                                                                                  PRESENCE mandatory }
    { ID id-L3-Information
                                                                        TYPE L3-Information
                                                                                                                                  PRESENCE mandatory }
                                                 CRITICALITY ignore
    { ID id-CN-PS-DomainIdentifier
                                                                        TYPE CN-PS-DomainIdentifier
                                                                                                                                  PRESENCE optional }
                                                 CRITICALITY ignore
    { ID id-CN-CS-DomainIdentifier
                                                 CRITICALITY ignore
                                                                        TYPE CN-CS-DomainIdentifier
                                                                                                                                  PRESENCE optional }
                                                                                                                                  PRESENCE optional },
    { ID id-URA-Information
                                                 CRITICALITY ignore
                                                                        TYPE URA-Information
UplinkSignallingTransferIndicationTDD-Extensions RNSAP-PROTOCOL-EXTENSION ::=
      ID id-GA-CellAdditionalShapes
                                                                        EXTENSION GA-CellAdditionalShapes
                                                                                                                                  PRESENCE optional } |
                                                 CRITICALITY ignore
      ID id-CommonTransportChannelResourcesInitialisationNotRequired
                                                                        CRITICALITY ignore
EXTENSION CommonTransportChannelResourcesInitialisationNotRequired
                                                                                                                                  PRESENCE optional } |
    { ID id-CellCapabilityContainer-TDD
                                                 CRITICALITY ignore
                                                                        EXTENSION CellCapabilityContainer-TDD
                                                                                                                                  PRESENCE optional } |
    -- Applicable to 3.84Mcps TDD only
    { ID id-CellCapabilityContainer-TDD-LCR
                                                                        EXTENSION CellCapabilityContainer-TDD-LCR
                                                                                                                                  PRESENCE optional } |
                                                 CRITICALITY ignore
    -- Applicable to 1.28Mcps TDD only
                                                                                                                                  PRESENCE optional }
     ID id-SNA-Information
                                                 CRITICALITY ignore
                                                                        EXTENSION SNA-Information
                                                                                                                                  PRESENCE optional
      ID id-Active-MBMS-Bearer-ServiceTDD
                                                 CRITICALITY ignore
                                                                        EXTENSION Active-MBMS-Bearer-Service-ListTDD
     ID id-CellCapabilityContainer-TDD768
                                                 CRITICALITY ignore
                                                                        EXTENSION CellCapabilityContainer-TDD768
                                                                                                                                  PRESENCE optional }
    -- Applicable to 7.68Mcps TDD only
      ID id-RxTimingDeviationForTA768
                                                 CRITICALITY ignore
                                                                        EXTENSION RxTimingDeviationForTA768
                                                                                                                                  PRESENCE optional
      ID id-RxTimingDeviationForTAext
                                                                        EXTENSION RxTimingDeviationForTAext
                                                                                                                                  PRESENCE optional
                                                 CRITICALITY ignore
      ID id-Multiple-PLMN-List
                                                 CRITICALITY ignore
                                                                        EXTENSION Multiple-PLMN-List
                                                                                                                                  PRESENCE optional
      ID id-HSDSCH-RNTI
                                                 CRITICALITY ignore
                                                                        EXTENSION HSDSCH-RNTI
                                                                                                                                  PRESENCE optional }
      ID id-E-RNTI
                                                 CRITICALITY ignore
                                                                        EXTENSION E-RNTI
                                                                                                                                  PRESENCE optional }
     ID id-CellPortionLCRID
                                                 CRITICALITY ignore
                                                                                                                                  PRESENCE optional },
                                                                        EXTENSION CellPortionLCRID
```

```
__ ******************
-- DOWNLINK SIGNALLING TRANSFER REQUEST
    *************
DownlinkSignallingTransferRequest ::= SEQUENCE {
   protocolIEs
                                                           {DownlinkSignallingTransferRequest-IEs}},
   protocolExtensions
                                 ProtocolExtensionContainer {{DownlinkSignallingTransferRequest-Extensions}}
                                                                                                                        OPTIONAL,
DownlinkSignallingTransferRequest-IEs RNSAP-PROTOCOL-IES ::= {
   { ID id-C-ID
                                     CRITICALITY ignore TYPE C-ID
                                                                                        PRESENCE mandatory }
   -- May be a GERAN cell identifier
   { ID id-D-RNTI
                                    CRITICALITY ignore TYPE D-RNTI
                                                                                        PRESENCE mandatory }
     ID id-L3-Information
                                    CRITICALITY ignore TYPE L3-Information
                                                                                        PRESENCE mandatory
                                                                                         PRESENCE mandatory },
    ID id-D-RNTI-ReleaseIndication
                                    CRITICALITY ignore TYPE D-RNTI-ReleaseIndication
   . . .
DownlinkSignallingTransferRequest-Extensions RNSAP-PROTOCOL-EXTENSION ::= {
     ID id-URA-ID
                                    CRITICALITY ignore
                                                                                                  PRESENCE optional }
                                                          EXTENSION URA-ID
                                    CRITICALITY ignore
                                                                                                  PRESENCE optional }
     ID id-MBMS-Bearer-Service-List
                                                          EXTENSION MBMS-Bearer-Service-List
                                                                                                  PRESENCE optional
     ID id-Old-URA-ID
                                    CRITICALITY ignore
                                                          EXTENSION URA-ID
   { ID id-SRNC-ID
                                    CRITICALITY ignore
                                                          EXTENSION RNC-ID
                                                                                                  PRESENCE conditional | |
   -- This IE shall be present if the URA-ID IE or Old URA-ID IE is present.
     ID id-Extended-SRNC-ID
                                    CRITICALITY reject
                                                          EXTENSION Extended-RNC-ID
                                                                                                  PRESENCE optional }
   { ID id-Enhanced-PCH-Capability
                                    CRITICALITY ignore
                                                                                                  PRESENCE optional },
                                                          EXTENSION Enhanced-PCH-Capability
   -- FDD and 1.28Mcps TDD only
-- RELOCATION COMMIT
__ ********************
RelocationCommit ::= SEQUENCE {
                                                          {{RelocationCommit-IEs}},
   protocolIEs
                                 ProtocolIE-Container
                                 ProtocolExtensionContainer {{RelocationCommit-Extensions}}
   protocolExtensions
                                                                                                        OPTIONAL,
RelocationCommit-IEs RNSAP-PROTOCOL-IES ::= {
     ID id-D-RNTI
                                CRITICALITY ignore TYPE D-RNTI
                                                                             PRESENCE optional } |
    ID id-RANAP-RelocationInformation
                                        CRITICALITY ignore TYPE RANAP-RelocationInformation
                                                                                            PRESENCE optional },
   . . .
RelocationCommit-Extensions RNSAP-PROTOCOL-EXTENSION ::= {
```

```
-- PAGING REQUEST
  ******************
PagingRequest ::= SEQUENCE {
                                 ProtocolIE-Container
                                                           {{PagingRequest-IEs}},
   protocolIEs
   protocolExtensions
                                 ProtocolExtensionContainer {{PagingRequest-Extensions}}
                                                                                                       OPTIONAL,
   . . .
PagingRequest-IEs RNSAP-PROTOCOL-IES ::= {
     ID id-PagingArea-PagingRqst
                                         CRITICALITY ignore TYPE PagingArea-PagingRqst
                                                                                              PRESENCE mandatory
     ID id-SRNC-ID
                                         CRITICALITY ignore TYPE RNC-ID
                                                                                              PRESENCE mandatory
                                                                                                                      -- May be a BSC-Id.
     ID id-S-RNTI
                                         CRITICALITY ignore TYPE S-RNTI
                                                                                              PRESENCE mandatory
     ID id-IMSI
                                         CRITICALITY ignore TYPE IMSI
                                                                                              PRESENCE mandatory
     ID id-DRXCycleLengthCoefficient
                                         CRITICALITY ignore TYPE DRXCycleLengthCoefficient
                                                                                              PRESENCE mandatory
    { ID id-CNOriginatedPage-PagingRgst
                                         CRITICALITY ignore TYPE CNOriginatedPage-PagingRgst
                                                                                              PRESENCE optional
   . . .
PagingArea-PagingRqst ::= CHOICE {
   uRΑ
                          URA-PagingRqst, -- May be a GRA-ID.
   cell
                          Cell-PagingRgst, -- UTRAN only
   . . .
URA-PagingRqst ::= SEQUENCE {
   uRA-ID
                              URA-ID,
   iE-Extensions
                              ProtocolExtensionContainer { { URAItem-PagingRqst-ExtIEs} } OPTIONAL,
URAItem-PagingRqst-ExtIEs RNSAP-PROTOCOL-EXTENSION ::= {
Cell-PagingRqst ::= SEQUENCE {
   c-ID
                              C-ID.
   iE-Extensions
                              ProtocolExtensionContainer { { CellItem-PagingRqst-ExtIEs} } OPTIONAL,
CellItem-PagingRgst-ExtIEs RNSAP-PROTOCOL-EXTENSION ::= {
CNOriginatedPage-PagingRqst::= SEQUENCE {
   pagingCause
                              PagingCause,
   cNDomainType
                              CNDomainType,
                              PagingRecordType,
   pagingRecordType
```

```
ProtocolExtensionContainer { { CNOriginatedPage-PagingRgst-ExtIEs} } OPTIONAL,
   iE-Extensions
CNOriginatedPage-PagingRgst-ExtlEs RNSAP-PROTOCOL-EXTENSION ::= {
PagingRequest-Extensions RNSAP-PROTOCOL-EXTENSION ::= {
     ID id-Extended-SRNC-ID
                                      CRITICALITY reject
                                                                                                  PRESENCE optional } |
                                                              EXTENSION
                                                                         Extended-RNC-ID
    ID id-Enhanced-PCH-Capability
                                       CRITICALITY ignore
                                                              EXTENSION Enhanced-PCH-Capability PRESENCE optional },
    -- FDD and 1.28Mcps TDD only
-- DEDICATED MEASUREMENT INITIATION REQUEST
__ **********************
DedicatedMeasurementInitiationRequest ::= SEQUENCE {
                                  ProtocolIE-Container
                                                              {{DedicatedMeasurementInitiationRequest-IEs}},
   protocolIEs
                                   ProtocolExtensionContainer {{DedicatedMeasurementInitiationRequest-Extensions}}
   protocolExtensions
                                                                                                                                   OPTIONAL.
DedicatedMeasurementInitiationRequest-IEs RNSAP-PROTOCOL-IES ::= {
     ID id-MeasurementID
                                      CRITICALITY reject TYPE MeasurementID
                                                                                         PRESENCE mandatory }
     ID id-DedicatedMeasurementObjectType-DM-Rgst CRITICALITY reject TYPE DedicatedMeasurementObjectType-DM-Rgst PRESENCE mandatory }
     ID id-DedicatedMeasurementType
                                           CRITICALITY reject TYPE DedicatedMeasurementType
                                                                                                  PRESENCE mandatory }
     ID id-MeasurementFilterCoefficient
                                           CRITICALITY reject TYPE MeasurementFilterCoefficient
                                                                                                  PRESENCE optional }
     ID id-ReportCharacteristics
                                           CRITICALITY reject TYPE ReportCharacteristics
                                                                                                  PRESENCE mandatory }
     ID id-CFNReportingIndicator
                                           CRITICALITY reject TYPE FNReportingIndicator
                                                                                                  PRESENCE mandatory }
    ID id-CFN
                                           CRITICALITY reject TYPE CFN
                                                                                                  PRESENCE optional },
DedicatedMeasurementObjectType-DM-Rgst ::= CHOICE {
   rL
                           RL-DM-Rast,
   rLS
                           RL-Set-DM-Rgst,
   allRL
                           All-RL-DM-Rqst,
                           All-RL-Set-DM-Rgst,
   allRLS
    . . .
RL-DM-Rqst ::= SEQUENCE {
   rL-InformationList-DM-Rgst
                                   RL-InformationList-DM-Rqst,
   iE-Extensions
                                   ProtocolExtensionContainer { { RLItem-DM-Rqst-ExtIEs} } OPTIONAL,
RLItem-DM-Rqst-ExtIEs RNSAP-PROTOCOL-EXTENSION ::=
```

```
RL-InformationList-DM-Rqst
                                            ::= SEQUENCE (SIZE (1..maxNrOfRLs)) OF ProtocolIE-Single-Container { {RL-Information-DM-Rgst-IEs} }
RL-Information-DM-Rgst-IEs RNSAP-PROTOCOL-IES ::= {
    { ID id-RL-InformationItem-DM-Rqst
                                            CRITICALITY reject TYPE RL-InformationItem-DM-Rqst
                                                                                                     PRESENCE mandatory }
RL-InformationItem-DM-Rqst ::= SEQUENCE {
    rL-ID
                               RL-ID,
                                DPCH-ID
    dPCH-ID
                                            OPTIONAL,
    iE-Extensions
                                    ProtocolExtensionContainer { {RL-InformationItem-DM-Rqst-ExtIEs} } OPTIONAL,
RL-InformationItem-DM-Rqst-ExtIEs RNSAP-PROTOCOL-EXTENSION ::= {
    { ID id-HSSICH-Info-DM-Rgst
                                                CRITICALITY reject
                                                                                                                                PRESENCE optional } |
                                                                                EXTENSION HSSICH-Info-DM-Rgst
    -- TDD only
                                                CRITICALITY reject
                                                                                                                                PRESENCE optional } |
    { ID id-DPCH-ID768-DM-Rqst
                                                                                EXTENSION DPCH-ID768
    { ID id-HSSICH-Info-DM-Rgst-Extension
                                                CRITICALITY reject
                                                                                EXTENSION HSSICH-Info-DM-Rqst-Extension
                                                                                                                                PRESENCE optional },
    -- Applicable for 1.28Mcps TDD only when the HS-SICH ID IE is more than 31
HSSICH-Info-DM-Rqst ::= SEQUENCE (SIZE (1..maxNrOfHSSICHs)) OF HS-SICH-ID
HSSICH-Info-DM-Rgst-Extension ::= SEQUENCE (SIZE (1..maxNrOfHSSICHs)) OF HS-SICH-ID-Extension
RL-Set-DM-Rqst ::= SEQUENCE {
    rL-Set-InformationList-DM-Rqst RL-Set-InformationList-DM-Rqst,
                                    ProtocolExtensionContainer { { RL-SetItem-DM-Rqst-ExtIEs} } OPTIONAL,
   iE-Extensions
    . . .
RL-SetItem-DM-Rqst-ExtIEs RNSAP-PROTOCOL-EXTENSION ::= {
RL-Set-InformationList-DM-Rgst
                                             ::= SEQUENCE (SIZE (1..maxNrOfRLSets)) OF ProtocolIE-Single-Container { {RL-Set-Information-DM-
Rqst-IEs} }
RL-Set-Information-DM-Rqst-IEs RNSAP-PROTOCOL-IES ::= {
    { ID id-RL-Set-InformationItem-DM-Rqst
                                                CRITICALITY reject TYPE RL-Set-InformationItem-DM-Rqst
                                                                                                              PRESENCE mandatory
RL-Set-InformationItem-DM-Rqst ::= SEQUENCE {
   rL-Set-ID
   iE-Extensions
                                    ProtocolExtensionContainer { {RL-Set-InformationItem-DM-Rqst-ExtIEs} } OPTIONAL,
    . . .
RL-Set-InformationItem-DM-Rqst-ExtIEs RNSAP-PROTOCOL-EXTENSION ::= {
```

```
All-RL-DM-Rgst ::= NULL
All-RL-Set-DM-Rgst ::= NULL
DedicatedMeasurementInitiationRequest-Extensions RNSAP-PROTOCOL-EXTENSION ::= {
     ID id-PartialReportingIndicator
                                               CRITICALITY ignore EXTENSION
                                                                             PartialReportingIndicator
                                                                                                               PRESENCE optional }
     ID id-MeasurementRecoveryBehavior
                                               CRITICALITY ignore EXTENSION
                                                                             MeasurementRecoveryBehavior
                                                                                                               PRESENCE optional } |
     ID id-AlternativeFormatReportingIndicator
                                               CRITICALITY ignore EXTENSION
                                                                             AlternativeFormatReportingIndicator PRESENCE optional },
-- DEDICATED MEASUREMENT INITIATION RESPONSE
  *****************
DedicatedMeasurementInitiationResponse ::= SEQUENCE {
   protocolIEs
                                 ProtocolIE-Container
                                                          {{DedicatedMeasurementInitiationResponse-IEs}},
                                ProtocolExtensionContainer {{DedicatedMeasurementInitiationResponse-Extensions}}
   protocolExtensions
                                                                                                                            OPTIONAL,
DedicatedMeasurementInitiationResponse-IEs RNSAP-PROTOCOL-IES ::= {
     ID id-MeasurementID
                                                CRITICALITY ignore TYPE MeasurementID
                                                                                                            PRESENCE mandatory } |
     PRESENCE optional } |
     ID id-CriticalityDiagnostics
                                               CRITICALITY ignore TYPE CriticalityDiagnostics
                                                                                                            PRESENCE optional },
DedicatedMeasurementObjectType-DM-Rsp ::= CHOICE {
   rLs
                         RL-DM-Rsp,
   rLS
                         RL-Set-DM-Rsp.
   allRL
                         RL-DM-Rsp,
   allRLS
                         RL-Set-DM-Rsp,
RL-DM-Rsp ::= SEQUENCE {
   rL-InformationList-DM-Rsp
                                                RL-InformationList-DM-Rsp,
   iE-Extensions
                                 ProtocolExtensionContainer { { RLItem-DM-Rsp-ExtIEs} } OPTIONAL,
RLItem-DM-Rsp-ExtIEs RNSAP-PROTOCOL-EXTENSION ::= {
RL-Set-DM-Rsp ::= SEQUENCE {
   rL-Set-InformationList-DM-Rsp
                                 RL-Set-InformationList-DM-Rsp,
   iE-Extensions
                                 ProtocolExtensionContainer { RL-SetItem-DM-Rsp-ExtIEs} } OPTIONAL,
    . . .
```

```
RL-SetItem-DM-Rsp-ExtIEs RNSAP-PROTOCOL-EXTENSION ::= {
                                       ::= SEOUENCE (SIZE (1..maxNrOfRLs)) OF ProtocolIE-Single-Container { {RL-Information-DM-Rsp-IEs} }
RL-InformationList-DM-Rsp
RL-Information-DM-Rsp-IEs RNSAP-PROTOCOL-IES ::= {
   RL-InformationItem-DM-Rsp ::= SEQUENCE {
   rL-ID
                            RL-ID.
   dPCH-ID
                            DPCH-ID
                                              OPTIONAL.
   dedicatedMeasurementValue DedicatedMeasurementValue,
                                              OPTIONAL.
                            ProtocolExtensionContainer { {RL-InformationItem-DM-Rsp-ExtIEs} } OPTIONAL,
   iE-Extensions
RL-InformationItem-DM-Rsp-ExtIEs RNSAP-PROTOCOL-EXTENSION ::= {
   {ID id-HSSICH-Info-DM
                            CRITICALITY reject
                                                         EXTENSION HS-SICH-ID
                                                                                  PRESENCE optional |
   -- TDD only
   { ID id-multiple-DedicatedMeasurementValueList-TDD-DM-Rsp CRITICALITY ignore EXTENSION Multiple-DedicatedMeasurementValueList-TDD-DM-Rsp
   PRESENCE optional }
   -- Applicable to 3.84Mcps TDD only. This list of dedicated measurement values is used for the 2<sup>nd</sup> and beyond measurements of a RL when multiple
dedicated measurement values need to be reported.
   { ID id-multiple-DedicatedMeasurementValueList-LCR-TDD-DM-Rsp CRITICALITY ignore EXTENSION Multiple-DedicatedMeasurementValueList-LCR-
TDD-DM-Rsp PRESENCE optional }
   -- Applicable to 1.28Mcps TDD only. This list of dedicated measurement values is used for the 2nd and beyond measurements of a RL when multiple
dedicated measurement values need to be reported.
   { ID id-multiple-HSSICHMeasurementValueList-TDD-DM-Rsp
                                                         CRITICALITY ignore EXTENSION Multiple-HSSICHMeasurementValueList-TDD-DM-
Rsp PRESENCE optional } |
   -- TDD only. This list of HS-SICH measurement values is used for the 2nd and beyond measurements of a RL when multiple HS-SICH measurement
values need to be reported.
   { ID id-multiple-DedicatedMeasurementValueList-TDD768-DM-Rsp
                                                                CRITICALITY ignore EXTENSION Multiple-DedicatedMeasurementValueList-
TDD768-DM-Rsp PRESENCE optional }|
   -- Applicable to 7.68Mcps TDD only. This list of dedicated measurement values is used for the 2nd and beyond measurements of a RL when multiple
dedicated measurement values need to be reported.
   { ID id-DPCH-ID768-DM-Rsp
                                                                 CRITICALITY ignore EXTENSION DPCH-ID768
   PRESENCE optional } |
   { ID id-HS-SICH-ID-Extension
                                                                 CRITICALITY ignore EXTENSION HS-SICH-ID-Extension
   PRESENCE optional },
   -- Applicable for 1.28Mcps TDD only when the HS-SICH ID IE is more than 31
RL-Set-InformationList-DM-Rsp ::= SEQUENCE (SIZE (1..maxNrOfRLSets)) OF ProtocolIE-Single-Container { {RL-Set-Information-DM-Rsp-IEs} }
RL-Set-Information-DM-Rsp-IEs RNSAP-PROTOCOL-IES ::= {
```

```
RL-Set-InformationItem-DM-Rsp ::= SEQUENCE {
    rL-Set-ID
                                    RL-Set-ID.
    dedicatedMeasurementValue
                                    DedicatedMeasurementValue.
    cFN
                                    CFN
                                                OPTIONAL,
    iE-Extensions
                                    ProtocolExtensionContainer { {RL-Set-InformationItem-DM-Rspns-ExtIEs} }
RL-Set-InformationItem-DM-Rspns-ExtIEs RNSAP-PROTOCOL-EXTENSION ::= {
DedicatedMeasurementInitiationResponse-Extensions RNSAP-PROTOCOL-EXTENSION ::= {
           id-MeasurementRecoverySupportIndicator
                                                        CRITICALITY ignore
                                                                                EXTENSION MeasurementRecoverySupportIndicator PRESENCE optional
    },
Multiple-DedicatedMeasurementValueList-TDD-DM-Rsp ::= SEQUENCE (SIZE (1.. maxNrOfDPCHsPerRL-1)) OF Multiple-DedicatedMeasurementValueItem-TDD-DM-
Multiple-DedicatedMeasurementValueItem-TDD-DM-Rsp ::= SEQUENCE
    dPCH-TD
                                        DPCH-ID,
    dedicatedMeasurementValue
                                        DedicatedMeasurementValue.
    iE-Extensions
                                        ProtocolExtensionContainer { { Multiple-DedicatedMeasurementValueItem-TDD-DM-Rsp-ExtIEs} }
                                                                                                                                      OPTIONAL,
    . . .
Multiple-DedicatedMeasurementValueItem-TDD-DM-Rsp-ExtIEs RNSAP-PROTOCOL-EXTENSION ::= {
    . . .
Multiple-DedicatedMeasurementValueList-LCR-TDD-DM-Rsp ::= SEQUENCE (SIZE (1.. maxNrOfDPCHsLCRPerRL-1)) OF Multiple-DedicatedMeasurementValueItem-
LCR-TDD-DM-Rsp
Multiple-DedicatedMeasurementValueItem-LCR-TDD-DM-Rsp ::= SEQUENCE {
    dPCH-ID
                                        DPCH-ID,
    dedicatedMeasurementValue
                                        DedicatedMeasurementValue,
    iE-Extensions
                                        ProtocolExtensionContainer { { Multiple-DedicatedMeasurementValueItem-LCR-TDD-DM-Rsp-ExtIEs} }
    OPTIONAL,
    . . .
Multiple-DedicatedMeasurementValueItem-LCR-TDD-DM-Rsp-ExtIEs RNSAP-PROTOCOL-EXTENSION ::= {
Multiple-HSSICHMeasurementValueList-TDD-DM-Rsp ::= SEQUENCE (SIZE (1.. maxNrOfHSSICHs-1)) OF Multiple-HSSICHMeasurementValueItem-TDD-DM-Rsp
Multiple-HSSICHMeasurementValueItem-TDD-DM-Rsp ::= SEQUENCE {
    hsSICH-ID
                                        HS-SICH-ID,
    dedicatedMeasurementValue
                                        DedicatedMeasurementValue,
    iE-Extensions
                                        ProtocolExtensionContainer { { Multiple-HSSICHMeasurementValueItem-TDD-DM-Rsp-ExtIEs} }
```

```
Multiple-HSSICHMeasurementValueItem-TDD-DM-Rsp-ExtIEs RNSAP-PROTOCOL-EXTENSION ::= {
   { ID id-HS-SICH-ID-Extension
                                        CRITICALITY ignore
                                                                                                 PRESENCE optional },
                                                               EXTENSION HS-SICH-ID-Extension
   -- Applicable for 1.28Mcps TDD only when the HS-SICH ID IE is more than 31
Multiple-DedicatedMeasurementValueList-TDD768-DM-Rsp ::= SEQUENCE (SIZE (1.. maxNrOfDPCHs768PerRL-1)) OF Multiple-DedicatedMeasurementValueItem-
TDD768-DM-Rsp
Multiple-DedicatedMeasurementValueItem-TDD768-DM-Rsp ::= SEQUENCE {
   dPCH-ID768
                                     DPCH-ID768,
   dedicatedMeasurementValue
                                     DedicatedMeasurementValue,
   iE-Extensions
                                     ProtocolExtensionContainer { { Multiple-DedicatedMeasurementValueItem-TDD768-DM-Rsp-ExtIEs} }
Multiple-DedicatedMeasurementValueItem-TDD768-DM-Rsp-ExtIEs RNSAP-PROTOCOL-EXTENSION ::= {
  *****************
-- DEDICATED MEASUREMENT INITIATION FAILURE
        DedicatedMeasurementInitiationFailure ::= SEQUENCE {
   protocolIEs
                                 ProtocolIE-Container
                                                           {{DedicatedMeasurementInitiationFailure-IEs}},
                                 ProtocolExtensionContainer {{DedicatedMeasurementInitiationFailure-Extensions}}
   protocolExtensions
                                                                                                                              OPTIONAL,
DedicatedMeasurementInitiationFailure-IEs RNSAP-PROTOCOL-IES ::= {
     ID id-MeasurementID
                          CRITICALITY ignore TYPE MeasurementID
                                                                                      PRESENCE mandatory } |
     ID id-Cause
                                 CRITICALITY ignore TYPE Cause
                                                                               PRESENCE mandatory } |
                                                                                           PRESENCE optional },
    ID id-CriticalityDiagnostics
                                         CRITICALITY ignore TYPE CriticalityDiagnostics
DedicatedMeasurementInitiationFailure-Extensions RNSAP-PROTOCOL-EXTENSION ::= {
   { ID id-DedicatedMeasurementObjectType-DM-Fail CRITICALITY ignore EXTENSION DedicatedMeasurementObjectType-DM-Fail PRESENCE optional },
   . . .
DedicatedMeasurementObjectType-DM-Fail ::= CHOICE {
   rL
                         RL-DM-Fail,
   rLS
                          RL-Set-DM-Fail,
   allRL
                          RL-DM-Fail,
                         RL-Set-DM-Fail,
   allRLS
```

```
RL-DM-Fail ::= SEQUENCE {
    rL-unsuccessful-InformationRespList-DM-Fail
                                                    RL-Unsuccessful-InformationRespList-DM-Fail,
    rL-successful-InformationRespList-DM-Fail
                                                    RL-Successful-InformationRespList-DM-Fail
                                                                                                    OPTIONAL,
                                   ProtocolExtensionContainer { { RLItem-DM-Fail-ExtIEs} } OPTIONAL,
   iE-Extensions
RLItem-DM-Fail-ExtIEs RNSAP-PROTOCOL-EXTENSION ::= {
RL-Set-DM-Fail ::= SEQUENCE {
    rL-Set-unsuccessful-InformationRespList-DM-Fail RL-Set-Unsuccessful-InformationRespList-DM-Fail,
    rL-Set-successful-InformationRespList-DM-Fail RL-Set-Successful-InformationRespList-DM-Fail
                                   ProtocolExtensionContainer { { RL-SetItem-DM-Fail-ExtIEs} } OPTIONAL,
    . . .
RL-SetItem-DM-Fail-ExtIEs RNSAP-PROTOCOL-EXTENSION ::= {
RL-Unsuccessful-InformationRespList-DM-Fail
                                                   ::= SEQUENCE (SIZE (1..maxNrOfRLs)) OF ProtocolIE-Single-Container { {RL-Unsuccessful-
InformationResp-DM-Fail-IEs} }
RL-Unsuccessful-InformationResp-DM-Fail-IES RNSAP-PROTOCOL-IES ::= {
    { ID id-RL-Unsuccessful-InformationItem-DM-Fail
                                                       CRITICALITY ignore TYPE RL-Unsuccessful-InformationItem-DM-Fail
                                                                                                                            PRESENCE mandatory
RL-Unsuccessful-InformationItem-DM-Fail ::= SEQUENCE {
                                RL-ID,
    individualcause
                                Cause OPTIONAL,
                                ProtocolExtensionContainer { {RL-Unsuccessful-InformationItem-DM-Fail-ExtIEs} } OPTIONAL,
   iE-Extensions
RL-Unsuccessful-InformationItem-DM-Fail-ExtIEs RNSAP-PROTOCOL-EXTENSION ::= {
                                                    ::= SEQUENCE (SIZE (1..maxNrOfRLs-1)) OF ProtocolIE-Single-Container { {RL-Successful-
RL-Successful-InformationRespList-DM-Fail
InformationResp-DM-Fail-IEs} }
RL-Successful-InformationResp-DM-Fail-IES RNSAP-PROTOCOL-IES ::=
    { ID id-RL-Successful-InformationItem-DM-Fail
                                                        CRITICALITY ignore TYPE RL-Successful-InformationItem-DM-Fail PRESENCE mandatory }
RL-Successful-InformationItem-DM-Fail ::= SEQUENCE {
   rL-ID
                                RL-ID,
    dPCH-ID
                                DPCH-ID
                                                    OPTIONAL.
    dedicatedMeasurementValue DedicatedMeasurementValue,
```

```
cFN
                                                   OPTIONAL,
   iE-Extensions
                               ProtocolExtensionContainer { {RL-Successful-InformationItem-DM-Fail-ExtIEs} } OPTIONAL,
RL-Successful-InformationItem-DM-Fail-ExtIEs RNSAP-PROTOCOL-EXTENSION ::= {
    {ID id-HSSICH-Info-DM
                                           CRITICALITY reject
                                                                          EXTENSION HS-SICH-ID
                                                                                                              PRESENCE optional } |
    -- TDD only
   { ID id-HS-SICH-ID-Extension
                                           CRITICALITY ignore
                                                                          EXTENSION HS-SICH-ID-Extension
                                                                                                              PRESENCE optional },
    -- Applicable for 1.28Mcps TDD only when the HS-SICH ID IE is more than 31
RL-Set-Unsuccessful-InformationRespList-DM-Fail
                                                          ::= SEQUENCE (SIZE (1..maxNrOfRLSets)) OF ProtocolIE-Single-Container { {RL-Set-
Unsuccessful-InformationResp-DM-Fail-IEs} }
RL-Set-Unsuccessful-InformationResp-DM-Fail-IEs RNSAP-PROTOCOL-IES ::= {
    { ID id-RL-Set-Unsuccessful-InformationItem-DM-Fail
                                                          CRITICALITY ignore TYPE RL-Set-Unsuccessful-InformationItem-DM-Fail
                                                                                                                                  PRESENCE
mandatory }
RL-Set-Unsuccessful-InformationItem-DM-Fail ::= SEQUENCE {
   rL-Set-ID
                                   RL-Set-ID,
   individualcause
                                   Cause
                                               OPTIONAL,
                                   ProtocolExtensionContainer { {RL-Set-Unsuccessful-InformationItem-DM-Failns-ExtIEs} } OPTIONAL,
   iE-Extensions
RL-Set-Unsuccessful-InformationItem-DM-Failns-ExtIEs RNSAP-PROTOCOL-EXTENSION ::= {
RL-Set-Successful-InformationRespList-DM-Fail
                                                          ::= SEQUENCE (SIZE (1..maxNrOfRLSets-1)) OF ProtocolIE-Single-Container { {RL-Set-
Successful-InformationResp-DM-Fail-IEs} }
RL-Set-Successful-InformationResp-DM-Fail-IEs RNSAP-PROTOCOL-IES ::= {
    { ID id-RL-Set-Successful-InformationItem-DM-Fail
                                                          CRITICALITY ignore TYPE RL-Set-Successful-InformationItem-DM-Fail
                                                                                                                               PRESENCE
mandatory }
RL-Set-Successful-InformationItem-DM-Fail ::= SEQUENCE {
   rL-Set-ID
                                   RL-Set-ID.
   dedicatedMeasurementValue
                                   DedicatedMeasurementValue,
                                                      OPTIONAL,
                                   ProtocolExtensionContainer { {RL-Set-Successful-InformationItem-DM-Failns-ExtIEs} } OPTIONAL.
   iE-Extensions
RL-Set-Successful-InformationItem-DM-Failns-ExtIEs RNSAP-PROTOCOL-EXTENSION ::= {
  ******************
```

```
-- DEDICATED MEASUREMENT REPORT
  ******************
DedicatedMeasurementReport ::= SEQUENCE {
                                                             {{DedicatedMeasurementReport-IEs}},
   protocolIEs
                                  ProtocolIE-Container
                                  ProtocolExtensionContainer {{DedicatedMeasurementReport-Extensions}}
   protocolExtensions
                                                                                                                       OPTIONAL,
DedicatedMeasurementReport-IEs RNSAP-PROTOCOL-IES ::= {
     ID id-MeasurementID
                                      CRITICALITY ignore TYPE MeasurementID
                                                                                         PRESENCE mandatory }
    ID id-DedicatedMeasurementObjectType-DM-Rprt CRITICALITY ignore TYPE DedicatedMeasurementObjectType-DM-Rprt PRESENCE mandatory
DedicatedMeasurementObjectType-DM-Rprt ::= CHOICE {
                          RL-DM-Rprt,
   rLS
                          RL-Set-DM-Rprt,
   allRL
                          RL-DM-Rprt,
   allRLS
                          RL-Set-DM-Rprt,
    . . .
RL-DM-Rprt ::= SEQUENCE {
   rL-InformationList-DM-Rprt
                                  RL-InformationList-DM-Rprt,
   iE-Extensions
                                  ProtocolExtensionContainer { { RLItem-DM-Rprt-ExtIEs} } OPTIONAL,
RLItem-DM-Rprt-ExtIEs RNSAP-PROTOCOL-EXTENSION ::= {
RL-Set-DM-Rprt ::= SEQUENCE {
   rL-Set-InformationList-DM-Rprt RL-Set-InformationList-DM-Rprt,
                                  ProtocolExtensionContainer { { RL-SetItem-DM-Rprt-ExtIEs} } OPTIONAL,
RL-SetItem-DM-Rprt-ExtIEs RNSAP-PROTOCOL-EXTENSION ::= {
RL-InformationList-DM-Rprt
                                        ::= SEQUENCE (SIZE (1..maxNrOfRLs)) OF ProtocolIE-Single-Container { {RL-Information-DM-Rprt-IEs} }
RL-Information-DM-Rprt-IEs RNSAP-PROTOCOL-IES ::= {
    { ID id-RL-InformationItem-DM-Rprt
                                          CRITICALITY ignore TYPE RL-InformationItem-DM-Rprt
                                                                                                 PRESENCE mandatory }
RL-InformationItem-DM-Rprt ::= SEQUENCE {
   rL-ID
                              RL-ID,
   dPCH-ID
                              DPCH-ID
                                                  OPTIONAL,
   dedicatedMeasurementValueInformation
                                          DedicatedMeasurementValueInformation,
```

```
ProtocolExtensionContainer { {RL-InformationItem-DM-Rprt-ExtIEs} } OPTIONAL,
   iE-Extensions
RL-InformationItem-DM-Rprt-ExtIEs RNSAP-PROTOCOL-EXTENSION ::= {
   {ID id-HSSICH-Info-DM-Rprt
                                 CRITICALITY ignore
                                                                                          PRESENCE optional } |
                                                               EXTENSION
                                                                          HS-SICH-ID
   -- TDD only
   { ID id-DPCH-ID768-DM-Rprt
                                     CRITICALITY ignore
                                                                   EXTENSION DPCH-ID768
                                                                                                            PRESENCE optional } |
   { ID id-HS-SICH-ID-Extension
                                     CRITICALITY ignore
                                                                   EXTENSION HS-SICH-ID-Extension
                                                                                                            PRESENCE optional },
   -- Applicable for 1.28Mcps TDD only when the HS-SICH ID IE is more than 31
RL-Set-InformationList-DM-Rprt
                                          ::= SEQUENCE (SIZE (1..maxNrOfRLSets)) OF ProtocolIE-Single-Container { {RL-Set-Information-DM-
Rprt-IEs} }
RL-Set-Information-DM-Rprt-IEs RNSAP-PROTOCOL-IES ::= {
   { ID id-RL-Set-InformationItem-DM-Rprt
                                            CRITICALITY ignore TYPE RL-Set-InformationItem-DM-Rprt
                                                                                                      PRESENCE mandatory
RL-Set-InformationItem-DM-Rprt ::= SEQUENCE {
                                 RL-Set-ID,
                                       DedicatedMeasurementValueInformation,
   dedicatedMeasurementValueInformation
                                 ProtocolExtensionContainer { {RL-Set-InformationItem-DM-Rprt-ExtIEs} } OPTIONAL,
   iE-Extensions
RL-Set-InformationItem-DM-Rprt-ExtIEs RNSAP-PROTOCOL-EXTENSION ::= {
DedicatedMeasurementReport-Extensions RNSAP-PROTOCOL-EXTENSION ::= {
           id-MeasurementRecoveryReportingIndicator
                                                        CRITICALITY ignore
                                                                              EXTENSION MeasurementRecoveryReportingIndicator PRESENCE
optional },
   DEDICATED MEASUREMENT TERMINATION REQUEST
      DedicatedMeasurementTerminationRequest ::= SEQUENCE {
                                 ProtocolIE-Container
                                                           {{DedicatedMeasurementTerminationRequest-IEs}},
   protocolIEs
                                 ProtocolExtensionContainer {{DedicatedMeasurementTerminationRequest-Extensions}}
   protocolExtensions
                                                                                                                              OPTIONAL,
   . . .
DedicatedMeasurementTerminationRequest-IEs RNSAP-PROTOCOL-IES ::= {
   { ID id-MeasurementID
                                     CRITICALITY ignore TYPE MeasurementID
                                                                                      PRESENCE mandatory },
   . . .
```

```
DedicatedMeasurementTerminationRequest-Extensions RNSAP-PROTOCOL-EXTENSION ::= {
  *****************
-- DEDICATED MEASUREMENT FAILURE INDICATION
        *****************
DedicatedMeasurementFailureIndication ::= SEQUENCE {
                                                            {{DedicatedMeasurementFailureIndication-IEs}},
   protocolIEs
                                 ProtocolIE-Container
                                 ProtocolExtensionContainer {{DedicatedMeasurementFailureIndication-Extensions}}
   protocolExtensions
                                                                                                                               OPTIONAL,
DedicatedMeasurementFailureIndication-IEs RNSAP-PROTOCOL-IES ::=
     ID id-MeasurementID
                          CRITICALITY ignore TYPE MeasurementID
                                                                                     PRESENCE mandatory }
    { ID id-Cause
                                 CRITICALITY ignore TYPE Cause
                                                                               PRESENCE mandatory \},
DedicatedMeasurementFailureIndication-Extensions RNSAP-PROTOCOL-EXTENSION ::= {
     ID id-DedicatedMeasurementObjectType-DM-Fail-Ind CRITICALITY ignore EXTENSION DedicatedMeasurementObjectType-DM-Fail-Ind PRESENCE optional
DedicatedMeasurementObjectType-DM-Fail-Ind ::= CHOICE {
   rL
                         RL-DM-Fail-Ind,
   rLS
                          RL-Set-DM-Fail-Ind,
   allRL
                          RL-DM-Fail-Ind,
   allRLS
                          RL-Set-DM-Fail-Ind,
RL-DM-Fail-Ind ::= SEQUENCE {
   rL-unsuccessful-InformationRespList-DM-Fail-Ind
                                                     RL-Unsuccessful-InformationRespList-DM-Fail-Ind,
                                                     ProtocolExtensionContainer { RLItem-DM-Fail-Ind-ExtIEs} } OPTIONAL,
   iE-Extensions
    . . .
RLItem-DM-Fail-Ind-ExtIEs RNSAP-PROTOCOL-EXTENSION ::= {
RL-Set-DM-Fail-Ind ::= SEOUENCE
   rL-Set-unsuccessful-InformationRespList-DM-Fail-Ind
                                                        RL-Set-Unsuccessful-InformationRespList-DM-Fail-Ind,
                                                        ProtocolExtensionContainer { { RL-SetItem-DM-Fail-Ind-ExtIEs} } OPTIONAL,
   iE-Extensions
    . . .
RL-SetItem-DM-Fail-Ind-ExtIEs RNSAP-PROTOCOL-EXTENSION ::= {
   . . .
```

```
RL-Unsuccessful-InformationRespList-DM-Fail-Ind
                                                       ::= SEOUENCE (SIZE (1..maxNrOfRLs)) OF ProtocolIE-Single-Container { {RL-Unsuccessful-
InformationResp-DM-Fail-Ind-IEs} }
RL-Unsuccessful-InformationResp-DM-Fail-Ind-IEs RNSAP-PROTOCOL-IES ::= {
    { ID id-RL-Unsuccessful-InformationItem-DM-Fail-Ind
                                                           CRITICALITY ignore TYPE RL-Unsuccessful-InformationItem-DM-Fail-Ind
                                                                                                                                     PRESENCE
mandatory }
RL-Unsuccessful-InformationItem-DM-Fail-Ind ::= SEQUENCE {
                               RL-ID,
    individualcause
                               Cause
                                            OPTIONAL,
    iE-Extensions
                               ProtocolExtensionContainer { {RL-Unsuccessful-InformationItem-DM-Fail-Ind-ExtIEs} } OPTIONAL,
RL-Unsuccessful-InformationItem-DM-Fail-Ind-ExtIEs RNSAP-PROTOCOL-EXTENSION ::= {
RL-Set-Unsuccessful-InformationRespList-DM-Fail-Ind
                                                               ::= SEQUENCE (SIZE (1..maxNrOfRLSets)) OF ProtocolIE-Single-Container { {RL-Set-
Unsuccessful-InformationResp-DM-Fail-Ind-IEs} }
RL-Set-Unsuccessful-InformationResp-DM-Fail-Ind-IES RNSAP-PROTOCOL-IES ::= {
    { ID id-RL-Set-Unsuccessful-InformationItem-DM-Fail-Ind CRITICALITY ignore TYPE RL-Set-Unsuccessful-InformationItem-DM-Fail-Ind PRESENCE
mandatory }
RL-Set-Unsuccessful-InformationItem-DM-Fail-Ind ::= SEQUENCE {
    rL-Set-ID
                                   RL-Set-ID,
    individualcause
                                    Cause
                                               OPTIONAL,
    iE-Extensions
                                    ProtocolExtensionContainer { {RL-Set-Unsuccessful-InformationItem-DM-Fail-Indns-ExtIEs} } OPTIONAL,
RL-Set-Unsuccessful-InformationItem-DM-Fail-Indns-ExtIEs RNSAP-PROTOCOL-EXTENSION ::= {
  COMMON TRANSPORT CHANNEL RESOURCES RELEASE REQUEST
CommonTransportChannelResourcesReleaseRequest ::= SEQUENCE {
   protocolIEs
                                   ProtocolIE-Container
                                                               {{CommonTransportChannelResourcesReleaseRequest-IEs}},
    protocolExtensions
                                   ProtocolExtensionContainer {{CommonTransportChannelResourcesReleaseRequest-Extensions}}
OPTIONAL,
CommonTransportChannelResourcesReleaseRequest-IEs RNSAP-PROTOCOL-IES ::= {
```

```
{ ID id-D-RNTI
                                  CRITICALITY ignore TYPE D-RNTI
                                                                               PRESENCE mandatory },
CommonTransportChannelResourcesReleaseRequest-Extensions RNSAP-PROTOCOL-EXTENSION ::=
  COMMON TRANSPORT CHANNEL RESOURCES REQUEST
  ******************
CommonTransportChannelResourcesRequest ::= SEQUENCE
   protocolIEs
                                 ProtocolIE-Container
                                                            {{CommonTransportChannelResourcesRequest-IEs}},
                                 ProtocolExtensionContainer {{CommonTransportChannelResourcesRequest-Extensions}}
   protocolExtensions
                                                                                                                     OPTIONAL,
CommonTransportChannelResourcesRequest-IEs RNSAP-PROTOCOL-IES ::= {
     ID id-D-RNTI
                                             CRITICALITY reject TYPE D-RNTI
                                                                                                             PRESENCE mandatory }
     ID id-C-ID
                                                                                                             PRESENCE optional }
                                             CRITICALITY reject TYPE C-ID
                                                                                                             PRESENCE mandatory }
     ID id-TransportBearerRequestIndicator
                                             CRITICALITY reject TYPE TransportBearerRequestIndicator
                                                                                                             PRESENCE mandatory },
     ID id-TransportBearerID
                                             CRITICALITY reject TYPE TransportBearerID
CommonTransportChannelResourcesRequest-Extensions RNSAP-PROTOCOL-EXTENSION ::= {
     ID id-Permanent-NAS-UE-Identity
                                                                                                             PRESENCE optional }
                                             CRITICALITY ignore EXTENSION Permanent-NAS-UE-Identity
                                                                                                             PRESENCE optional }
     ID id-BindingID
                                             CRITICALITY ignore EXTENSION BindingID
    -- Shall be ignored if bearer establishment with ALCAP.
    { ID id-TransportLayerAddress
                                             CRITICALITY ignore EXTENSION TransportLayerAddress
                                                                                                              PRESENCE optional } |
    -- Shall be ignored if bearer establishment with ALCAP.
     ID id-MBMS-Bearer-Service-List
                                             CRITICALITY notify EXTENSION MBMS-Bearer-Service-List
                                                                                                              PRESENCE optional }
     ID id-TnlOos
                                             CRITICALITY ignore EXTENSION TnlQos
                                                                                                              PRESENCE optional } |
    { ID id-Enhanced-FACH-Support-Indicator
                                             CRITICALITY ignore EXTENSION Enhanced-FACH-Support-Indicator
                                                                                                              PRESENCE optional } |
    -- FDD and 1.28Mcps TDD only
    { ID id-Common-EDCH-Support-Indicator
                                                                                                              PRESENCE optional } |
                                             CRITICALITY ignore EXTENSION Common-EDCH-Support-Indicator
    -- FDD only
    { ID id-HSDSCH-Physical-Layer-Category
                                                                                                              PRESENCE optional } |
                                             CRITICALITY ignore EXTENSION HSDSCH-Physical-Layer-Category
    { ID id-UE-with-enhanced-HS-SCCH-support-indicator CRITICALITY ignore EXTENSION NULL
                                                                                                              PRESENCE optional },
    . . .
     COMMON TRANSPORT CHANNEL RESOURCES RESPONSE FDD
     *****************
CommonTransportChannelResourcesResponseFDD ::= SEQUENCE {
   protocolIEs
                                 ProtocolIE-Container
                                                            {{CommonTransportChannelResourcesResponseFDD-IEs}},
   protocolExtensions
                                  ProtocolExtensionContainer {{CommonTransportChannelResourcesResponseFDD-Extensions}}
                                                                                                                        OPTIONAL,
```

```
CommonTransportChannelResourcesResponseFDD-IEs RNSAP-PROTOCOL-IES ::= {
     ID id-S-RNTI
                                   CRITICALITY ignore TYPE S-RNTI
                                                                                    PRESENCE mandatory
     ID id-C-RNTI
                                   CRITICALITY ignore TYPE C-RNTI
                                                                                   PRESENCE optional
     ID id-FACH-InfoForUESelectedS-CCPCH-CTCH-ResourceRspFDD CRITICALITY ignore TYPE FACH-InfoForUESelectedS-CCPCH-CTCH-ResourceRspFDD
    PRESENCE mandatory } |
     ID id-TransportLayerAddress
                                           CRITICALITY ignore TYPE TransportLayerAddress
                                                                                                 PRESENCE optional } |
     ID id-BindingID
                                   CRITICALITY ignore TYPE BindingID
                                                                                       PRESENCE optional }
                                           CRITICALITY ignore TYPE CriticalityDiagnostics
    ID id-CriticalityDiagnostics
                                                                                                 PRESENCE optional },
    . . .
FACH-InfoForUESelectedS-CCPCH-CTCH-ResourceRspFDD ::= SEQUENCE
    fACH-FlowControlInformation
                                   FACH-FlowControlInformation-CTCH-ResourceRspFDD,
-- If the Enhanced FACH Information Response IE is included in the message, the FACH Flow Control Information IE shall be ignored.
                                   ProtocolExtensionContainer { {FACH-InfoForUESelectedS-CCPCH-CTCH-ResourceRspFDD-ExtIES} } OPTIONAL,
    iE-Extensions
    . . .
FACH-InfoForUESelectedS-CCPCH-CTCH-ResourceRspFDD-ExtlEs RNSAP-PROTOCOL-EXTENSION ::= {
FACH-FlowControlInformation-CTCH-ResourceRspFDD ::= ProtocolIE-Single-Container {{ FACH-FlowControlInformationIEs-CTCH-ResourceRspFDD }}
FACH-FlowControlInformationIEs-CTCH-ResourceRspFDD RNSAP-PROTOCOL-IES ::= {
    { ID id-FACH-FlowControlInformation CRITICALITY ignore TYPE FACH-FlowControlInformation PRESENCE mandatory }
CommonTransportChannelResourcesResponseFDD-Extensions RNSAP-PROTOCOL-EXTENSION ::= {
    { ID id-C-ID
                                                               CRITICALITY ignore
                                                                                        EXTENSION C-ID
    PRESENCE mandatory }
    { ID id-Active-MBMS-Bearer-ServiceFDD
                                                               CRITICALITY ignore
                                                                                        EXTENSION Active-MBMS-Bearer-Service-ListFDD
    PRESENCE optional } |
    { ID id-Enhanced-FACH-Information-ResponseFDD
                                                               CRITICALITY ignore
                                                                                        EXTENSION Enhanced-FACH-Information-ResponseFDD
    PRESENCE optional } |
    { ID id-Common-EDCH-MAC-d-Flow-Specific-InformationFDD
                                                                                        EXTENSION Common-EDCH-MAC-d-Flow-Specific-InformationFDD
                                                               CRITICALITY ignore
    PRESENCE optional } |
    { ID id-E-RNTI CRITICALITY ignore EXTENSION E-RNTI
                                                           PRESENCE optional },
  COMMON TRANSPORT CHANNEL RESOURCES RESPONSE TDD
CommonTransportChannelResourcesResponseTDD ::= SEQUENCE {
    protocolIEs
                                   ProtocolIE-Container
                                                               {{CommonTransportChannelResourcesResponseTDD-IEs}},
    protocolExtensions
                                   ProtocolExtensionContainer {{CommonTransportChannelResourcesResponseTDD-Extensions}}
                                                                                                                               OPTIONAL,
    . . .
```

```
CommonTransportChannelResourcesResponseTDD-IEs RNSAP-PROTOCOL-IES ::= {
     ID id-S-RNTI
                                 CRITICALITY ignore TYPE S-RNTI
                                                                                PRESENCE mandatory
     ID id-C-RNTI
                                  CRITICALITY ignore TYPE C-RNTI
                                                                                PRESENCE optional
     ID id-FACH-InfoForUESelectedS-CCPCH-CTCH-ResourceRspTDD CRITICALITY ignore TYPE FACH-InfoForUESelectedS-CCPCH-CTCH-ResourceRspTDD
    PRESENCE mandatory } |
     ID id-TransportLayerAddress
                                         CRITICALITY ignore TYPE TransportLayerAddress
                                                                                             PRESENCE optional } |
     ID id-BindingID
                                  CRITICALITY ignore TYPE BindingID
                                                                                   PRESENCE optional }
     ID id-CriticalityDiagnostics
                                         CRITICALITY ignore TYPE CriticalityDiagnostics
                                                                                             PRESENCE optional },
FACH-InfoForUESelectedS-CCPCH-CTCH-ResourceRspTDD ::= SEQUENCE
    fACH-FlowControlInformation
                                  FACH-FlowControlInformation-CTCH-ResourceRspTDD,
   iE-Extensions
                                  ProtocolExtensionContainer { {FACH-InfoForUESelectedS-CCPCH-CTCH-ResourceRspTDD-ExtIEs} } OPTIONAL,
FACH-InfoForUESelectedS-CCPCH-CTCH-ResourceRspTDD-ExtIES RNSAP-PROTOCOL-EXTENSION ::= {
FACH-FlowControlInformation-CTCH-ResourceRspTDD ::= ProtocolIE-Single-Container {{ FACH-FlowControlInformationIEs-CTCH-ResourceRspTDD }}
FACH-FlowControlInformationIEs-CTCH-ResourceRspTDD RNSAP-PROTOCOL-IES ::= {
    { ID id-FACH-FlowControlInformation CRITICALITY ignore TYPE FACH-FlowControlInformation PRESENCE mandatory }
CommonTransportChannelResourcesResponseTDD-Extensions RNSAP-PROTOCOL-EXTENSION ::= {
    { ID id-C-ID
                                                            CRITICALITY ignore
                                                                                    EXTENSION
    PRESENCE mandatory } |
    { ID id-Active-MBMS-Bearer-ServiceTDD
                                                            CRITICALITY ignore
                                                                                    EXTENSION Active-MBMS-Bearer-Service-ListTDD
    PRESENCE optional }
    { ID id-Enhanced-FACH-Information-ResponseLCR
                                                            CRITICALITY ignore
                                                                                   EXTENSION Enhanced-FACH-Information-ResponseLCR
    PRESENCE optional }
    { ID id-Common-EDCH-MAC-d-Flow-Specific-InformationLCR
                                                            CRITICALITY ignore
                                                                                   EXTENSION Common-EDCH-MAC-d-Flow-Specific-InformationLCR
    PRESENCE optional },
   -- COMMON TRANSPORT CHANNEL RESOURCES FAILURE
__ *********************
CommonTransportChannelResourcesFailure ::= SEQUENCE
   protocolIEs
                                  ProtocolIE-Container
                                                            {{CommonTransportChannelResourcesFailure-IEs}},
                                  ProtocolExtensionContainer {{CommonTransportChannelResourcesFailure-Extensions}}
   protocolExtensions
                                                                                                                      OPTIONAL,
CommonTransportChannelResourcesFailure-IEs RNSAP-PROTOCOL-IES ::= {
```

```
ID id-S-RNTI
                                      CRITICALITY ignore TYPE S-RNTI
                                                                                     PRESENCE mandatory }
     ID id-Cause
                                      CRITICALITY ignore TYPE Cause
                                                                                     PRESENCE mandatory }
     ID id-CriticalityDiagnostics
                                      CRITICALITY ignore TYPE CriticalityDiagnostics
                                                                                     PRESENCE optional },
CommonTransportChannelResourcesFailure-Extensions RNSAP-PROTOCOL-EXTENSION ::= {
    ****************
  COMPRESSED MODE COMMAND
__ *********************
CompressedModeCommand ::= SEQUENCE {
   protocolIEs
                               ProtocolIE-Container
                                                       {{CompressedModeCommand-IEs}},
                               ProtocolExtensionContainer {{CompressedModeCommand-Extensions}}
   protocolExtensions
                                                                                                       OPTIONAL,
CompressedModeCommand-IEs RNSAP-PROTOCOL-IES ::= {
   { ID id-Active-Pattern-Sequence-Information
                                             CRITICALITY ignore TYPE Active-Pattern-Sequence-Information
                                                                                                    PRESENCE mandatory },
CompressedModeCommand-Extensions RNSAP-PROTOCOL-EXTENSION ::= {
  *****************
-- ERROR INDICATION
  *****************
ErrorIndication ::= SEQUENCE {
   protocolIEs
                               ProtocolIE-Container
                                                       {{ErrorIndication-IEs}},
   protocolExtensions
                               ProtocolExtensionContainer {{ErrorIndication-Extensions}}
                                                                                                  OPTIONAL,
ErrorIndication-IEs RNSAP-PROTOCOL-IES ::= {
     ID id-Cause
                               CRITICALITY ignore TYPE Cause
                                                                       PRESENCE optional }
                                      CRITICALITY ignore TYPE CriticalityDiagnostics PRESENCE optional },
    ID id-CriticalityDiagnostics
   . . .
ErrorIndication-Extensions RNSAP-PROTOCOL-EXTENSION ::= {
     ID id-S-RNTI
                              CRITICALITY ignore EXTENSION S-RNTI
                                                                                PRESENCE optional } |
    ID id-D-RNTI
                               CRITICALITY ignore EXTENSION D-RNTI
                                                                                PRESENCE optional },
```

```
COMMON MEASUREMENT INITIATION REQUEST
__ ********************
CommonMeasurementInitiationRequest ::= SEOUENCE {
    protocolIEs
                           ProtocolIE-Container
                                                   {{CommonMeasurementInitiationRequest-IEs}},
                           ProtocolExtensionContainer {{CommonMeasurementInitiationRequest-Extensions}}
    protocolExtensions
                                                                                                            OPTIONAL,
CommonMeasurementInitiationRequest-IEs RNSAP-PROTOCOL-IES ::= {
      ID id-MeasurementID
                                           CRITICALITY reject TYPE
                                                                                                                  PRESENCE mandatory }
                                                                       MeasurementID
     ID id-CommonMeasurementObjectType-CM-Rgst CRITICALITY reject TYPE
                                                                           CommonMeasurementObjectType-CM-Rgst
                                                                                                                  PRESENCE mandatory
     ID id-CommonMeasurementType
                                                                                                                  PRESENCE mandatory }
                                           CRITICALITY reject TYPE
                                                                       CommonMeasurementType
     ID id-MeasurementFilterCoefficient
                                                                       MeasurementFilterCoefficient
                                           CRITICALITY reject TYPE
                                                                                                                  PRESENCE optional } |
    -- UTRAN only
     ID id-ReportCharacteristics
                                                                       ReportCharacteristics
                                           CRITICALITY reject TYPE
                                                                                                                  PRESENCE mandatory } |
     ID id-SFNReportingIndicator
                                           CRITICALITY reject TYPE
                                                                       FNReportingIndicator
                                                                                                                  PRESENCE mandatory }
                                                                                                                  PRESENCE optional } |
    { ID id-SFN
                                           CRITICALITY reject TYPE
    -- UTRAN only
                                                                                                                  PRESENCE optional },
    { ID id-CommonMeasurementAccuracy
                                           CRITICALITY reject TYPE
                                                                       CommonMeasurementAccuracy
    -- UTRAN only
    . . .
CommonMeasurementInitiationRequest-Extensions RNSAP-PROTOCOL-EXTENSION ::= {
    ID id-MeasurementRecoveryBehavior
                                                   CRITICALITY ignore
                                                                                   EXTENSION
                                                                                               MeasurementRecoveryBehavior
                                                                                                                              PRESENCE optional
    -- UTRAN only
    { ID id-GANSS-Time-ID
                                                   CRITICALITY ignore
                                                                                   EXTENSION
                                                                                               GANSS-Time-ID
                                                                                                                              PRESENCE optional },
    . . .
CommonMeasurementObjectType-CM-Rqst ::= CHOICE {
    cell
                                   Cell-CM-Rast,
    . . .
Cell-CM-Rqst ::= SEQUENCE {
    uC-ID
                                   UC-ID,
    -- May be a GERAN cell identifier
    timeSlot
                                   TimeSlot
                                                               --3.84Mcps TDD and 7.68Mcps TDD only
                                                   OPTIONAL,
    timeSlotLCR
                                   TimeSlotLCR
                                                   OPTIONAL,
                                                               --1.28Mcps TDD only
    neighbouringCellMeasurementInformation
                                                   NeighbouringCellMeasurementInfo
                                                                                       OPTIONAL,
    -- UTRAN only
    iE-Extensions
                                   ProtocolExtensionContainer { CellItem-CM-Rqst-ExtIEs} }
                                                                                                 OPTIONAL,
NeighbouringCellMeasurementInfo ::= SEQUENCE (SIZE (1..maxNrOfMeasNCell)) OF
       CHOICE {
```

```
neighbouringFDDCellMeasurementInformation
                                                             NeighbouringFDDCellMeasurementInformation,
               neighbouringTDDCellMeasurementInformation
                                                             NeighbouringTDDCellMeasurementInformation,
               extension-neighbouringCellMeasurementInformation
                                                                 Extension-neighbouringCellMeasurementInformation,
               extension-neighbouringCellMeasurementInformation768 Extension-neighbouringCellMeasurementInformation768
Extension-neighbouringCellMeasurementInformation
                                                ::= ProtocolIE-Single-Container {{ Extension-neighbouringCellMeasurementInformationIE }}
Extension-neighbouringCellMeasurementInformationIE RNSAP-PROTOCOL-IES ::= {
    { ID id-neighbouringTDDCellMeasurementInformationLCR
                                                         CRITICALITY reject TYPE NeighbouringTDDCellMeasurementInformationLCR PRESENCE
mandatory },
    . . .
Extension-neighbouringCellMeasurementInformation768 ::= ProtocolIE-Single-Container {{ Extension-neighbouringCellMeasurementInformation768IE }}
Extension-neighbouringCellMeasurementInformation768IE RNSAP-PROTOCOL-IES ::= {
    { ID id-neighbouringTDDCellMeasurementInformation768
                                                        CRITICALITY reject TYPE NeighbouringTDDCellMeasurementInformation768 PRESENCE
mandatory },
   . . .
CellItem-CM-Rgst-ExtIEs RNSAP-PROTOCOL-EXTENSION ::= {
    { ID id-UARFCNforNt
                                      CRITICALITY ignore EXTENSION UARFON
                                                                                        PRESENCE optional }
    -- Applicable to 1.28Mcps TDD only
    { ID id-UPPCHPositionLCR
                                      CRITICALITY reject EXTENSION UPPCHPositionLCR
                                                                                        PRESENCE optional },
    -- Applicable to 1.28Mcps TDD only
    *****************
  COMMON MEASUREMENT INITIATION RESPONSE
         ******************
CommonMeasurementInitiationResponse ::= SEQUENCE {
   protocolIEs
                           ProtocolIE-Container
                                                  {{CommonMeasurementInitiationResponse-IEs}},
                           ProtocolExtensionContainer {{CommonMeasurementInitiationResponse-Extensions}}
   protocolExtensions
                                                                                                         OPTIONAL,
CommonMeasurementInitiationResponse-IEs RNSAP-PROTOCOL-IES ::=
     ID
           id-MeasurementID
                                                  CRITICALITY ignore TYPE
                                                                             MeasurementID
                                                                                                                     PRESENCE mandatory } |
           id-CommonMeasurementObjectType-CM-Rsp CRITICALITY ignore TYPE
                                                                             CommonMeasurementObjectType-CM-Rsp
                                                                                                                     PRESENCE optional } |
     ID
          id-SFN
                                                  CRITICALITY ignore TYPE
                                                                                                                     PRESENCE optional }
    -- UTRAN only
     ID
          id-CriticalityDiagnostics
                                                  CRITICALITY ignore TYPE
                                                                             CriticalityDiagnostics
                                                                                                                     PRESENCE optional }
                                                                                                                     PRESENCE optional },
    { ID
         id-CommonMeasurementAccuracy
                                                  CRITICALITY reject TYPE
                                                                             CommonMeasurementAccuracy
    -- UTRAN only
```

```
CommonMeasurementInitiationResponse-Extensions RNSAP-PROTOCOL-EXTENSION ::= {
         id-MeasurementRecoverySupportIndicator
                                                  CRITICALITY ignore
                                                                         EXTENSION MeasurementRecoverySupportIndicator PRESENCE optional
   -- UTRAN only
CommonMeasurementObjectType-CM-Rsp ::= CHOICE {
   cell
                             Cell-CM-Rsp,
   . . .
Cell-CM-Rsp ::= SEQUENCE {
   commonMeasurementValue
                                           CommonMeasurementValue,
   iE-Extensions
                                           ProtocolExtensionContainer { { CellItem-CM-Rsp-ExtIEs} }
                                                                                                   OPTIONAL,
CellItem-CM-Rsp-ExtIEs RNSAP-PROTOCOL-EXTENSION ::= {
  COMMON MEASUREMENT INITIATION FAILURE
        CommonMeasurementInitiationFailure ::= SEQUENCE {
                                               {{CommonMeasurementInitiationFailure-IEs}},
   protocolIEs
                         ProtocolIE-Container
   protocolExtensions
                         ProtocolExtensionContainer {{CommonMeasurementInitiationFailure-Extensions}}
                                                                                                   OPTIONAL,
   . . .
CommonMeasurementInitiationFailure-IEs RNSAP-PROTOCOL-IES ::= {
          id-MeasurementID
                                       CRITICALITY
                                                      ignore
                                                                     TYPE
                                                                            MeasurementID
                                                                                                   PRESENCE mandatory }
     ID
                                                                     TYPE
                                                                                                   PRESENCE mandatory }
          id-Cause
                                       CRITICALITY
                                                      ignore
                                                                            Cause
     ID
          id-CriticalityDiagnostics
                                                                     TYPE
                                                                            CriticalityDiagnostics
                                                                                                   PRESENCE optional },
                                       CRITICALITY
                                                      ignore
   . . .
CommonMeasurementInitiationFailure-Extensions RNSAP-PROTOCOL-EXTENSION ::= {
    *******************
  COMMON MEASUREMENT REPORT
  *****************
CommonMeasurementReport ::= SEQUENCE {
                                               {{CommonMeasurementReport-IEs}},
   protocolIEs
                         ProtocolIE-Container
```

794

```
ProtocolExtensionContainer {{CommonMeasurementReport-Extensions}}
   protocolExtensions
                                                                                          OPTIONAL,
CommonMeasurementReport-IEs RNSAP-PROTOCOL-IES ::= {
          id-MeasurementID
                                                CRITICALITY ignore TYPE
                                                                                                        PRESENCE mandatory } |
                                                                          MeasurementID
          id-CommonMeasurementObjectType-CM-Rprt CRITICALITY ignore TYPE
     TD
                                                                          CommonMeasurementObjectType-CM-Rprt PRESENCE mandatory
    { ID
                                                CRITICALITY ignore TYPE
                                                                                                        PRESENCE optional },
   -- UTRAN only
   . . .
CommonMeasurementReport-Extensions RNSAP-PROTOCOL-EXTENSION ::= {
        id-MeasurementRecoveryReportingIndicator
                                                       CRITICALITY ignore
                                                                             EXTENSION MeasurementRecoveryReportingIndicator PRESENCE
optional },
   -- UTRAN only
   . . .
CommonMeasurementObjectType-CM-Rprt ::= CHOICE {
   cell
                                 Cell-CM-Rprt,
   . . .
Cell-CM-Rprt ::= SEQUENCE {
   commonMeasurementValueInformation CommonMeasurementValueInformation,
                                 ProtocolExtensionContainer {{ CellItem-CM-Rprt-ExtIEs }}
   iE-Extensions
                                                                                          OPTIONAL,
   . . .
CellItem-CM-Rprt-ExtIEs RNSAP-PROTOCOL-EXTENSION ::= {
    COMMON MEASUREMENT TERMINATION REQUEST
  CommonMeasurementTerminationRequest ::= SEQUENCE {
                                                {{CommonMeasurementTerminationRequest-IEs}},
   protocolIEs
                         ProtocolIE-Container
                         ProtocolExtensionContainer {{CommonMeasurementTerminationRequest-Extensions}}
   protocolExtensions
                                                                                                     OPTIONAL,
CommonMeasurementTerminationRequest-IEs RNSAP-PROTOCOL-IES ::= {
   { ID
          id-MeasurementID
                                    CRITICALITY
                                                   ignore
                                                                      TYPE
                                                                             MeasurementID
                                                                                                PRESENCE mandatory },
   . . .
CommonMeasurementTerminationRequest-Extensions RNSAP-PROTOCOL-EXTENSION ::= {
   . . .
```

```
COMMON MEASUREMENT FAILURE INDICATION
      CommonMeasurementFailureIndication ::= SEQUENCE {
                                             {{CommonMeasurementFailureIndication-IEs}},
   protocolIEs
                       ProtocolIE-Container
   protocolExtensions
                           ProtocolExtensionContainer {{CommonMeasurementFailureIndication-Extensions}}
                                                                                                       OPTIONAL,
   . . .
CommonMeasurementFailureIndication-IEs RNSAP-PROTOCOL-IES ::= {
     ID
          id-MeasurementID
                                  CRITICALITY ignore
                                                           TYPE
                                                                  MeasurementID
                                                                                     PRESENCE mandatory
     ID
                                  CRITICALITY ignore
                                                           TYPE
                                                                                     PRESENCE mandatory
          id-Cause
                                                                  Cause
CommonMeasurementFailureIndication-Extensions RNSAP-PROTOCOL-EXTENSION ::= {
     -- INFORMATION EXCHANGE INITIATION REQUEST
  *****************
InformationExchangeInitiationRequest ::= SEQUENCE {
   protocolIEs
                        ProtocolIE-Container
                                             {{InformationExchangeInitiationRequest-IEs}},
   protocolExtensions
                        ProtocolExtensionContainer {{InformationExchangeInitiationRequest-Extensions}}
                                                                                                  OPTIONAL,
InformationExchangeInitiationRequest-IEs RNSAP-PROTOCOL-IES ::= {
          id-InformationExchangeID
     ID
                                                    CRITICALITY reject
                                                                         TYPE
                                                                                InformationExchangeID
                                                                                                               PRESENCE mandatory
          id-InformationExchangeObjectType-InfEx-Rqst
                                                    CRITICALITY reject
                                                                         TYPE
                                                                                InformationExchangeObjectType-InfEx-Rqst
                                                                                                                       PRESENCE
   mandatory } |
          id-InformationType
    ID
                                                    CRITICALITY reject
                                                                         TYPE
                                                                                InformationType
                                                                                                               PRESENCE mandatory
          id-InformationReportCharacteristics
                                                                                InformationReportCharacteristics
     ID
                                                    CRITICALITY reject
                                                                         TYPE
                                                                                                               PRESENCE mandatory
InformationExchangeInitiationRequest-Extensions RNSAP-PROTOCOL-EXTENSION ::= {
InformationExchangeObjectType-InfEx-Rqst ::= CHOICE {
```

```
cell
                                                            Cell-InfEx-Rqst,
    extension-InformationExchangeObjectType-InfEx-Rgst
                                                            Extension-InformationExchangeObjectType-InfEx-Rgst
Cell-InfEx-Rqst ::= SEQUENCE {
    c-ID
                                    C-ID, --May be a GERAN cell identifier
    iE-Extensions
                                    ProtocolExtensionContainer { { CellItem-InfEx-Rqst-ExtIEs} }
                                                                                                    OPTIONAL,
CellItem-InfEx-Rgst-ExtIEs RNSAP-PROTOCOL-EXTENSION ::= {
Extension-InformationExchangeObjectType-InfEx-Rgst ::= ProtocolIE-Single-Container {{ Extension-InformationExchangeObjectType-InfEx-RgstIE }}
Extension-InformationExchangeObjectType-InfEx-RgstIE RNSAP-PROTOCOL-IES ::= {
    { ID id-GSM-Cell-InfEx-Rqst
                                                            CRITICALITY reject
                                                                                        TYPE GSM-Cell-InfEx-Rqst
    PRESENCE mandatory } |
    { ID id-MBMS-Bearer-Service-List
                                                            CRITICALITY
                                                                                                MBMS-Bearer-Service-List
                                                                            reject
                                                                                        TYPE
    PRESENCE mandatory |
    { ID id-MBMS-Bearer-Service-in-MBMS-Cell-InfEx-Rqst
                                                            CRITICALITY
                                                                           reiect
                                                                                        TYPE
                                                                                                MBMS-Bearer-Service-in-MBMS-Cell-InfEx-Rqst
    PRESENCE mandatory |
    { ID id-MBMS-Cell-InfEx-Rqst
                                                            CRITICALITY
                                                                            reject
                                                                                                MBMS-Cell-InfEx-Rgst
                                                                                                                                        PRESENCE
                                                                                        TYPE
    mandatory}
GSM-Cell-InfEx-Rgst ::= SEQUENCE {
    cGI
    iE-Extensions
                                    ProtocolExtensionContainer { GSMCellItem-InfEx-Rqst-ExtIEs} } OPTIONAL,
GSMCellItem-InfEx-Rqst-ExtIEs RNSAP-PROTOCOL-EXTENSION ::= {
MBMS-Bearer-Service-in-MBMS-Cell-InfEx-Rqst ::= SEQUENCE (SIZE (1..maxNrOfCells)) OF MBMS-Bearer-Service-in-MBMS-Cell-Item-InfEx-Rqst
MBMS-Bearer-Service-in-MBMS-Cell-Item-InfEx-Rqst
                                                   ::= SEQUENCE
                                    C-ID,
    mBMS-Bearer-Service-List-InfEx-Rqst
                                                               MBMS-Bearer-Service-List-InfEx-Rgst,
                                    ProtocolExtensionContainer { { MBMS-Bearer-Service-in-MBMS-Cell-Item-InfEx-Rqst-ExtIEs} }
   iE-Extensions
                                                                                                                                  OPTIONAL,
MBMS-Bearer-Service-in-MBMS-Cell-Item-InfEx-Rqst-ExtIEs RNSAP-PROTOCOL-EXTENSION ::= {
```

```
MBMS-Bearer-Service-List-InfEx-Rqst ::= SEQUENCE (SIZE (1..maxNrOfMBMSServices)) OF TMGI
MBMS-Cell-InfEx-Rgst
                      ::= SEQUENCE (SIZE (1..maxNrOfCells)) OF C-ID
  *****************
-- INFORMATION EXCHANGE INITIATION RESPONSE
  *****************
InformationExchangeInitiationResponse ::= SEQUENCE {
   protocolIEs
                          ProtocolIE-Container
                                                 {{InformationExchangeInitiationResponse-IEs}},
   protocolExtensions
                          ProtocolExtensionContainer {{InformationExchangeInitiationResponse-Extensions}}
                                                                                                           OPTIONAL.
InformationExchangeInitiationResponse-IEs RNSAP-PROTOCOL-IES ::= {
           id-InformationExchangeID
                                                     CRITICALITY ignore TYPE
                                                                                InformationExchangeID
                                                                                                                 PRESENCE mandatory } |
           id-InformationExchangeObjectType-InfEx-Rsp CRITICALITY ignore TYPE
                                                                                InformationExchangeObjectType-InfEx-Rsp
                                                                                                                         PRESENCE optional }
     ID
    { ID
           id-CriticalityDiagnostics
                                                     CRITICALITY ignore TYPE
                                                                                CriticalityDiagnostics
                                                                                                                 PRESENCE optional },
    . . .
InformationExchangeInitiationResponse-Extensions RNSAP-PROTOCOL-EXTENSION ::= {
InformationExchangeObjectType-InfEx-Rsp ::= CHOICE {
                              Cell-InfEx-Rsp,
    extension-InformationExchangeObjectType-InfEx-Rsp
                                                         Extension-InformationExchangeObjectType-InfEx-Rsp
Cell-InfEx-Rsp ::= SEQUENCE {
   requestedDataValue
                                  RequestedDataValue,
   iE-Extensions
                                  ProtocolExtensionContainer { { CellItem-InfEx-Rsp-ExtIEs} }
                                                                                                OPTIONAL,
CellItem-InfEx-Rsp-ExtIEs RNSAP-PROTOCOL-EXTENSION ::= {
Extension-InformationExchangeObjectType-InfEx-Rsp ::= ProtocolIE-Single-Container {{ Extension-InformationExchangeObjectType-InfEx-RspIE }}
Extension-InformationExchangeObjectType-InfEx-RspIE RNSAP-PROTOCOL-IES ::= {
    { ID id-MBMS-Bearer-Service-List-InfEx-Rsp
                                                         CRITICALITY
                                                                                    TYPE
                                                                                           MBMS-Bearer-Service-List-InfEx-Rsp
                                                                        ignore
    PRESENCE
             mandatory} |
    { ID id-MBMS-Bearer-Service-in-MBMS-Cell-InfEx-Rsp
                                                         CRITICALITY
                                                                        ignore
                                                                                    TYPE
                                                                                           MBMS-Bearer-Service-in-MBMS-Cell-InfEx-Rsp
    PRESENCE mandatory |
    { ID id-MBMS-Cell-InfEx-Rsp
                                                         CRITICALITY
                                                                                    TYPE
                                                                        ignore
                                                                                           MBMS-Cell-InfEx-Rsp
    PRESENCE
               mandatory}
```

```
MBMS-Bearer-Service-List-InfEx-Rsp ::= SEOUENCE (SIZE (1..maxNrOfMBMSServices)) OF MBMS-Bearer-ServiceItemIEs-InfEx-Rsp
MBMS-Bearer-ServiceItemIEs-InfEx-Rsp
   tmqi
         TMGI,
   requestedDataValue
                         RequestedDataValue,
   iE-Extensions
                                 ProtocolExtensionContainer { { MBMS-Bearer-ServiceItem-InfEx-Rsp-ExtIEs} } OPTIONAL,
   . . .
MBMS-Bearer-ServiceItem-InfEx-Rsp-ExtIEs RNSAP-PROTOCOL-EXTENSION ::= {
MBMS-Bearer-Service-in-MBMS-Cell-InfEx-Rsp ::= SEQUENCE (SIZE (1..maxNrOfCells)) OF MBMS-Bearer-Service-in-MBMS-Cell-Item-InfEx-Rsp
MBMS-Bearer-Service-in-MBMS-Cell-Item-InfEx-Rsp ::= SEQUENCE {
   mBMS-Bearer-Service-List-InfEx-Rsp
                                                           MBMS-Bearer-Service-List-InfEx-Rsp,
                                 ProtocolExtensionContainer { { MBMS-Bearer-Service-in-MBMS-Cell-Item-InfEx-Rsp-ExtIEs} }
   iE-Extensions
                                                                                                                         OPTIONAL,
MBMS-Bearer-Service-in-MBMS-Cell-Item-InfEx-Rsp-ExtIEs RNSAP-PROTOCOL-EXTENSION ::= {
MBMS-Cell-InfEx-Rsp ::= SEQUENCE (SIZE (1..maxNrOfCells)) OF MBMS-Cell-Item-InfEx-Rsp
MBMS-Cell-Item-InfEx-Rsp ::= SEQUENCE {
   c-ID
                                 C-ID,
   requestedDataValue
                                 RequestedDataValue,
   iE-Extensions
                                 ProtocolExtensionContainer { MBMS-Cell-Item-InfEx-Rsp-ExtIEs} }
                                                                                                   OPTIONAL,
MBMS-Cell-Item-InfEx-Rsp-ExtIEs RNSAP-PROTOCOL-EXTENSION ::= {
    INFORMATION EXCHANGE INITIATION FAILURE
  *****************
InformationExchangeInitiationFailure ::= SEQUENCE {
   protocolIEs
                         ProtocolIE-Container
                                                {{InformationExchangeInitiationFailure-IEs}},
   protocolExtensions
                         ProtocolExtensionContainer {{InformationExchangeInitiationFailure-Extensions}}
                                                                                                        OPTIONAL,
   . . .
```

```
InformationExchangeInitiationFailure-IEs RNSAP-PROTOCOL-IES ::= {
           id-InformationExchangeID
                                                 CRITICALITY
                                                                ignore
                                                                                TYPE
                                                                                       InformationExchangeID
                                                                                                                      PRESENCE mandatory
           id-Cause
                                                 CRITICALITY
                                                                 ignore
                                                                                TYPE
                                                                                       Cause
                                                                                                                      PRESENCE mandatory
           id-CriticalityDiagnostics
                                                                                       CriticalityDiagnostics
                                                                                                                      PRESENCE optional },
     ID
                                                 CRITICALITY
                                                                ignore
                                                                                TYPE
InformationExchangeInitiationFailure-Extensions RNSAP-PROTOCOL-EXTENSION ::= {
     -- INFORMATION REPORT
__ ********************
InformationReport ::= SEQUENCE {
   protocolIEs
                          ProtocolIE-Container
                                                 {{InformationReport-IEs}},
                          ProtocolExtensionContainer {{InformationReport-Extensions}}
   protocolExtensions
                                                                                           OPTIONAL,
InformationReport-IEs RNSAP-PROTOCOL-IES ::= {
           id-InformationExchangeID
                                                                                   TYPE
                                                                                           InformationExchangeID
    { ID
                                                         CRITICALITY ignore
                                                                                                                                    PRESENCE
   mandatory }|
           id-InformationExchangeObjectType-InfEx-Rprt
                                                                                           InformationExchangeObjectType-InfEx-Rprt
   { ID
                                                         CRITICALITY ignore
                                                                                   TYPE
                                                                                                                                    PRESENCE
   mandatory },
    . . .
InformationReport-Extensions RNSAP-PROTOCOL-EXTENSION ::= {
InformationExchangeObjectType-InfEx-Rprt ::= CHOICE {
   cell
                                  Cell-InfEx-Rprt,
    . . . ,
    extension-InformationExchangeObjectType-InfEx-Rprt
                                                         Extension-InformationExchangeObjectType-InfEx-Rprt
Extension-InformationExchangeObjectType-InfEx-Rprt ::= ProtocolIE-Single-Container {{ Extension-InformationExchangeObjectType-InfEx-RprtIE }}
Extension-InformationExchangeObjectType-InfEx-RprtIE RNSAP-PROTOCOL-IES ::=
    { ID id-MBMS-Bearer-Service-in-MBMS-Cell-InfEx-Rprt
                                                         CRITICALITY
                                                                        ignore
                                                                                   TYPE
                                                                                           MBMS-Bearer-Service-in-MBMS-Cell-InfEx-Rprt
    PRESENCE
               mandatory}
    { ID id-MBMS-Cell-InfEx-Rprt
                                                         CRITICALITY
                                                                        ignore
                                                                                   TYPE
                                                                                           MBMS-Cell-InfEx-Rprt
    PRESENCE
               mandatory}
```

```
Cell-InfEx-Rprt ::= SEQUENCE {
   requestedDataValueInformation
                               RequestedDataValueInformation,
   iE-Extensions
                               ProtocolExtensionContainer {{ CellItem-InfEx-Rprt-ExtIEs }}
                                                                                       OPTIONAL,
   . . .
CellItem-InfEx-Rprt-ExtIEs RNSAP-PROTOCOL-EXTENSION ::= {
MBMS-Bearer-Service-in-MBMS-Cell-InfEx-Rprt ::= SEQUENCE (SIZE (1..maxNrOfCells)) OF MBMS-Bearer-Service-in-MBMS-Cell-Item-InfEx-Rprt
MBMS-Bearer-Service-in-MBMS-Cell-Item-InfEx-Rprt
                                           ::= SEQUENCE
   mBMS-Bearer-Service-List-InfEx-Rprt
                                                       MBMS-Bearer-Service-List-InfEx-Rprt,
                               ProtocolExtensionContainer { MBMS-Bearer-Service-in-MBMS-Cell-Item-InfEx-Rprt-ExtIEs} }
   iE-Extensions
                                                                                                                 OPTIONAL,
MBMS-Bearer-Service-in-MBMS-Cell-Item-InfEx-Rprt-ExtIEs RNSAP-PROTOCOL-EXTENSION ::= {
MBMS-Bearer-Service-List-InfEx-Rprt ::= SEOUENCE (SIZE (1..maxNrOfMBMSServices)) OF MBMS-Bearer-Service-List-Item-InfEx-Rprt
MBMS-Bearer-Service-List-Item-InfEx-Rprt
                                     ::= SEQUENCE {
   tmqi
   requestedDataValueInformation
                               RequestedDataValueInformation,
                               iE-Extensions
                                                                                                         OPTIONAL,
   . . .
MBMS-Bearer-Service-List-Item-InfEx-Rprt-ExtIEs RNSAP-PROTOCOL-EXTENSION ::= {
MBMS-Cell-InfEx-Rprt ::= SEQUENCE (SIZE (1..maxNrOfCells)) OF MBMS-Cell-Item-InfEx-Rprt
MBMS-Cell-Item-InfEx-Rprt ::= SEQUENCE {
                               C-ID,
   requestedDataValueInformation RequestedDataValueInformation,
   iE-Extensions
                               MBMS-Cell-Item-InfEx-Rprt-ExtIEs RNSAP-PROTOCOL-EXTENSION ::= {
  ******************
```

```
-- INFORMATION EXCHANGE TERMINATION REQUEST
  ******************
InformationExchangeTerminationRequest ::= SEQUENCE
                                              {{InformationExchangeTerminationRequest-IEs}},
   protocolIEs
                         ProtocolIE-Container
                         ProtocolExtensionContainer {{InformationExchangeTerminationRequest-Extensions}}
   protocolExtensions
                                                                                                    OPTIONAL.
InformationExchangeTerminationRequest-IEs RNSAP-PROTOCOL-IES ::=
   { ID
          id-InformationExchangeID
                                           CRITICALITY
                                                         ignore
                                                                           TYPE
                                                                                  InformationExchangeID
                                                                                                             PRESENCE mandatory },
   . . .
InformationExchangeTerminationRequest-Extensions RNSAP-PROTOCOL-EXTENSION ::= {
-- INFORMATION EXCHANGE FAILURE INDICATION
__ *********************
InformationExchangeFailureIndication ::= SEQUENCE {
   protocolIEs
                        ProtocolIE-Container
                                              {{InformationExchangeFailureIndication-IEs}},
                            ProtocolExtensionContainer {{InformationExchangeFailureIndication-Extensions}}
   protocolExtensions
                                                                                                            OPTIONAL,
InformationExchangeFailureIndication-IEs RNSAP-PROTOCOL-IES ::= {
          id-InformationExchangeID
                                           CRITICALITY ignore
                                                                    TYPE
                                                                           InformationExchangeID
                                                                                                     PRESENCE mandatory
    ID
          id-Cause
                                           CRITICALITY ignore
                                                                    TYPE
                                                                                                     PRESENCE mandatory
   . . .
InformationExchangeFailureIndication-Extensions RNSAP-PROTOCOL-EXTENSION ::= {
    ******************
-- RESET REOUEST
    ******************
ResetRequest ::= SEQUENCE {
                                              {{ResetRequest-IEs}},
   protocolIEs
                         ProtocolIE-Container
                         ProtocolExtensionContainer {{ResetRequest-Extensions}}
   protocolExtensions
                                                                               OPTIONAL,
```

```
ResetRequest-IEs RNSAP-PROTOCOL-IES ::= {
     ID id-RNC-ID
                              CRITICALITY reject TYPE RNC-ID
                                                                 PRESENCE mandatory |
     ID id-ResetIndicator
                              CRITICALITY reject
                                                     TYPE ResetIndicator
                                                                                            mandatory},
ResetRequest-Extensions RNSAP-PROTOCOL-EXTENSION ::= {
    { ID id-Extended-RNC-ID
                                      CRITICALITY reject EXTENSION Extended-RNC-ID
                                                                                        PRESENCE optional },
ResetIndicator ::= CHOICE {
                   ContextList-Reset,
   context
   all-contexts
                      NULL,
   contextGroup
                   ContextGroupList-Reset
ContextList-Reset ::= SEQUENCE
   contextInfoList-Reset
                              ContextInfoList-Reset,
   iE-Extensions
                                          ProtocolExtensionContainer { (ContextItem-Reset-ExtIEs) }
                                                                                                      OPTIONAL,
    . . .
ContextItem-Reset-ExtIEs RNSAP-PROTOCOL-EXTENSION ::= {
ContextInfoList-Reset ::= SEQUENCE (SIZE (1.. maxResetContext)) OF ProtocolIE-Single-Container {{ ContextInfoItemIE-Reset }}
ContextInfoItemIE-Reset RNSAP-PROTOCOL-IES ::= {
    {ID id-ContextInfoItem-Reset
                                      CRITICALITY reject
                                                                                            PRESENCE mandatory }
                                                             TYPE ContextInfoItem-Reset
ContextInfoItem-Reset ::= SEQUENCE {
   contextType-Reset
                              ContextType-Reset,
   iE-Extensions
                              ProtocolExtensionContainer { { ContextInfoItem-Reset-ExtIEs} } OPTIONAL,
ContextInfoItem-Reset-ExtIEs RNSAP-PROTOCOL-EXTENSION ::= {
ContextType-Reset ::= CHOICE {
   sRNTI
                  S-RNTI,
   dRNTI
                   D-RNTI,
ContextGroupList-Reset ::= SEQUENCE
    contextGroupInfoList-Reset
                                  ContextGroupInfoList-Reset,
   iE-Extensions
                                  OPTIONAL,
    . . .
```

```
ContextGroupItem-Reset-ExtIEs RNSAP-PROTOCOL-EXTENSION ::= {
ContextGroupInfoList-Reset ::= SEQUENCE (SIZE (1.. maxResetContextGroup)) OF ProtocolIE-Single-Container {{ ContextGroupInfoItemIE-Reset }}
ContextGroupInfoItemIE-Reset RNSAP-PROTOCOL-IES ::= {
    {ID id-ContextGroupInfoItem-Reset
                                          CRITICALITY reject
                                                                 TYPE ContextGroupInfoItem-Reset
                                                                                                    PRESENCE mandatory }
ContextGroupInfoItem-Reset ::= SEQUENCE {
   s-RNTI-Group
                              S-RNTI-Group,
   iE-Extensions
                              ProtocolExtensionContainer { { ContextGroupInfoItem-Reset-ExtIEs} }
                                                                                                    OPTIONAL,
ContextGroupInfoItem-Reset-ExtIEs RNSAP-PROTOCOL-EXTENSION ::=
-- RESET RESPONSE
ResetResponse ::= SEQUENCE {
                          ProtocolIE-Container {{ResetResponse-IEs}},
   protocolIEs
                          ProtocolExtensionContainer {{ResetResponse-Extensions}}
   protocolExtensions
                                                                                            OPTIONAL,
ResetResponse-IEs RNSAP-PROTOCOL-IES ::= {
     ID id-RNC-ID
                              CRITICALITY ignore TYPE RNC-ID
                                                                 PRESENCE mandatory |
    { ID id-CriticalityDiagnostics
                                      CRITICALITY
                                                     ignore
                                                                       CriticalityDiagnostics
                                                                                                    PRESENCE optional },
    . . .
ResetResponse-Extensions RNSAP-PROTOCOL-EXTENSION ::= {
    { ID id-Extended-RNC-ID
                                      CRITICALITY reject EXTENSION Extended-RNC-ID
                                                                                         PRESENCE optional },
    . . .
-- RADIO LINK ACTIVATION COMMAND FDD
  *****************
RadioLinkActivationCommandFDD ::= SEQUENCE
   protocolIEs
                          ProtocolIE-Container
                                                  {{RadioLinkActivationCommandFDD-IEs}},
                          ProtocolExtensionContainer {{RadioLinkActivationCommandFDD-Extensions}}
   protocolExtensions
                                                                                                       OPTIONAL,
```

```
RadioLinkActivationCommandFDD-IEs RNSAP-PROTOCOL-IES ::= {
   { ID id-DelayedActivationList-RL-ActivationCmdFDD
                                                   CRITICALITY ignore TYPE
                                                                           DelayedActivationInformationList-RL-ActivationCmdFDD
             mandatory },
   PRESENCE
RadioLinkActivationCommandFDD-Extensions RNSAP-PROTOCOL-EXTENSION ::= {
DelayedActivationInformationList-RL-ActivationCmdFDD ::= SEQUENCE (SIZE (1..maxNrOfRLs)) OF ProtocolIE-Single-Container
    DelayedActivationInformation-RL-ActivationCmdFDD-IEs} }
DelayedActivationInformation-RL-ActivationCmdFDD-IES RNSAP-PROTOCOL-IES ::= {
   optional
DelayedActivationInformation-RL-ActivationCmdFDD ::= SEQUENCE {
   delayed-activation-update DelayedActivationUpdate,
   iE-Extensions
                           ProtocolExtensionContainer { { DelayedActivationInformation-RL-ActivationCmdFDD-ExtIEs} } OPTIONAL,
DelayedActivationInformation-RL-ActivationCmdFDD-ExtIES RNSAP-PROTOCOL-EXTENSION ::= {
  *********************
-- RADIO LINK ACTIVATION COMMAND TDD
     ****************
RadioLinkActivationCommandTDD ::= SEQUENCE {
   protocolIEs
                       ProtocolIE-Container
                                            {{RadioLinkActivationCommandTDD-IEs}},
                       ProtocolExtensionContainer {{RadioLinkActivationCommandTDD-Extensions}}
   protocolExtensions
                                                                                            OPTIONAL,
RadioLinkActivationCommandTDD-IEs RNSAP-PROTOCOL-IES ::= {
   { ID id-DelayedActivationList-RL-ActivationCmdTDD
                                                   CRITICALITY ignore TYPE
                                                                           DelayedActivationInformationList-RL-ActivationCmdTDD
             mandatory },
   PRESENCE
RadioLinkActivationCommandTDD-Extensions RNSAP-PROTOCOL-EXTENSION ::= {
```

```
DelayedActivationInformationList-RL-ActivationCmdTDD ::= SEQUENCE (SIZE (1..maxNrOfRLs)) OF ProtocolIE-Single-Container {
     DelayedActivationInformation-RL-ActivationCmdTDD-IEs} }
DelayedActivationInformation-RL-ActivationCmdTDD-IES RNSAP-PROTOCOL-IES ::= {
   optional }
DelayedActivationInformation-RL-ActivationCmdTDD ::= SEQUENCE {
                            RL-ID,
   delayed-activation-update DelayedActivationUpdate,
                            ProtocolExtensionContainer { { DelayedActivationInformation-RL-ActivationCmdTDD-ExtIEs} } OPTIONAL,
   iE-Extensions
DelayedActivationInformation-RL-ActivationCmdTDD-ExtIEs RNSAP-PROTOCOL-EXTENSION ::= {
  GERAN UPLINK SIGNALLING TRANSFER INDICATION
  *********************
GERANUplinkSignallingTransferIndication ::= SEQUENCE {
                                                        {{GERANUplinkSignallingTransferIndication-IEs}},
   protocolIEs
                               ProtocolIE-Container
   protocolExtensions
                               ProtocolExtensionContainer {{GERANUplinkSignallingTransferIndication-Extensions}} OPTIONAL,
GERANUplinkSignallingTransferIndication-IEs RNSAP-PROTOCOL-IES ::= {
   { ID id-UC-ID
                                   CRITICALITY ignore TYPE UC-ID
                                                                                     PRESENCE mandatory
   -- UC-Id may be GERAN cell identifier.
     ID id-SAI
                                   CRITICALITY ignore TYPE SAI
                                                                                     PRESENCE mandatory
                                   CRITICALITY ignore TYPE S-RNTI
     ID id-S-RNTI
                                                                                     PRESENCE mandatory
     ID id-D-RNTI
                                   CRITICALITY ignore TYPE D-RNTI
                                                                                     PRESENCE optional
     ID id-L3-Information
                                   CRITICALITY ignore TYPE L3-Information
                                                                                     PRESENCE mandatory
     ID id-CN-PS-DomainIdentifier
                                   CRITICALITY ignore TYPE CN-PS-DomainIdentifier
                                                                                     PRESENCE optional
     ID id-CN-CS-DomainIdentifier
                                   CRITICALITY ignore TYPE CN-CS-DomainIdentifier
                                                                                     PRESENCE optional
                                   CRITICALITY ignore TYPE URA-Information
   { ID id-URA-Information
                                                                                     PRESENCE optional
   -- URA information may be GRA information
   . . .
GERANUplinkSignallingTransferIndication-Extensions RNSAP-PROTOCOL-EXTENSION ::= {
-- RADIO LINK PARAMETER UPDATE INDICATION FDD
__ **********************
```

```
RadioLinkParameterUpdateIndicationFDD ::= SEQUENCE {
    protocolIEs
                           ProtocolIE-Container
                                                  {{RadioLinkParameterUpdateIndicationFDD-IEs}},
    protocolExtensions
                           ProtocolExtensionContainer {{RadioLinkParameterUpdateIndicationFDD-Extensions}}
                                                                                                                 OPTIONAL,
RadioLinkParameterUpdateIndicationFDD-IEs RNSAP-PROTOCOL-IES ::= {
           id-HSDSCH-FDD-Update-Information
                                                                 CRITICALITY ignore TYPE
                                                                                            HSDSCH-FDD-Update-Information
                                                                                                                                PRESENCE
    optional}|
    { ID
          id-RL-ParameterUpdateIndicationFDD-RL-InformationList CRITICALITY ignore TYPE
                                                                                            RL-ParameterUpdateIndicationFDD-RL-InformationList
       PRESENCE optional
RL-ParameterUpdateIndicationFDD-RL-InformationList ::= SEQUENCE (SIZE (1..maxNrOfRLs)) OF ProtocolIE-Single-Container { RL-
ParameterUpdateIndicationFDD-RL-InformationList-IEs} }
RL-ParameterUpdateIndicationFDD-RL-InformationList-IES RNSAP-PROTOCOL-IES ::= {
    { ID id-RL-ParameterUpdateIndicationFDD-RL-Information-Item
                                                                 CRITICALITY ignore TYPE RL-ParameterUpdateIndicationFDD-RL-Information-Item
    PRESENCE mandatory }
RL-ParameterUpdateIndicationFDD-RL-Information-Item::= SEOUENCE {
                                      RL-ID.
    phase-Reference-Update-Indicator
                                      Phase-Reference-Update-Indicator
    iE-Extensions
                                      RL-ParameterUpdateIndicationFDD-RL-Information-ExtIEs RNSAP-PROTOCOL-EXTENSION ::= {
RadioLinkParameterUpdateIndicationFDD-Extensions RNSAP-PROTOCOL-EXTENSION ::= {
     ID id-E-DCH-FDD-Update-Information
                                        CRITICALITY ignore
                                                                 EXTENSION E-DCH-FDD-Update-Information PRESENCE optional }
     ID id-Additional-HS-Cell-Information-RL-Param-Upd CRITICALITY ignore
                                                                            EXTENSION Additional-HS-Cell-Information-RL-Param-Upd
                                                                                                                                  PRESENCE
optional }
    { ID id-Additional-EDCH-Cell-Information-RL-Param-Upd CRITICALITY ignore
                                                                                EXTENSION Additional-EDCH-Cell-Information-RL-Param-Upd
    PRESENCE optional },
Additional-HS-Cell-Information-RL-Param-Upd ::= SEQUENCE (SIZE (1..maxNrOfHSDSCH-1)) OF Additional-HS-Cell-Information-RL-Param-Upd-ItemIEs
Additional-HS-Cell-Information-RL-Param-Upd-ItemIEs ::=SEQUENCE{
    hSPDSCH-RL-ID
                                                      RL-ID.
    hS-DSCH-FDD-Secondary-Serving-Update-Information
                                                     HS-DSCH-FDD-Secondary-Serving-Update-Information,
                                  ProtocolExtensionContainer { { Additional-HS-Cell-Information-RL-Setup-ExtIEs} } OPTIONAL,
    iE-Extensions
    . . .
```

806

```
Additional-HS-Cell-Information-RL-Setup-ExtIES RNSAP-PROTOCOL-EXTENSION ::= {
Additional-EDCH-Cell-Information-RL-Param-Upd ::= SEQUENCE (SIZE (1..maxNrOfEDCH-1)) OF Additional-EDCH-Cell-Information-RL-Param-Upd-ItemIEs
Additional-EDCH-Cell-Information-RL-Param-Upd-ItemIEs ::=SEQUENCE{
   additional-EDCH-FDD-Update-Information
                                                                        Additional-EDCH-FDD-Update-Information,
   iE-Extensions
                                ProtocolExtensionContainer { Additional-EDCH-FDD-Update-Information-ExtIEs} } OPTIONAL,
Additional-EDCH-FDD-Update-Information-ExtIEs RNSAP-PROTOCOL-EXTENSION ::= {
    *****************
-- RADIO LINK PARAMETER UPDATE INDICATION TDD
    **********************
RadioLinkParameterUpdateIndicationTDD ::= SEQUENCE {
                                               {{RadioLinkParameterUpdateIndicationTDD-IEs}},
   protocolIEs
                         ProtocolIE-Container
                         ProtocolExtensionContainer {{RadioLinkParameterUpdateIndicationTDD-Extensions}}
   protocolExtensions
                                                                                                           OPTIONAL,
RadioLinkParameterUpdateIndicationTDD-IEs RNSAP-PROTOCOL-IES ::= {
          id-HSDSCH-TDD-Update-Information
                                               CRITICALITY
                                                             ignore
                                                                        TYPE
                                                                               HSDSCH-TDD-Update-Information
                                                                                                                PRESENCE optional },
   . . .
RadioLinkParameterUpdateIndicationTDD-Extensions RNSAP-PROTOCOL-EXTENSION ::= {
    -- UE MEASUREMENT INITIATION REQUEST
        UEMeasurementInitiationRequest ::= SEQUENCE {
                                ProtocolIE-Container
                                                         {{UEMeasurementInitiationRequest-IEs}},
   protocolIEs
   protocolExtensions
                                ProtocolExtensionContainer {{UEMeasurementInitiationRequest-Extensions}}
                                                                                                                   OPTIONAL,
   . . .
UEMeasurementInitiationRequest-IES RNSAP-PROTOCOL-IES ::= 
     ID id-AllowedQueuingTime
                                           CRITICALITY reject TYPE AllowedQueuingTime
                                                                                                   PRESENCE optional
     ID id-MeasurementID
                                           CRITICALITY reject TYPE MeasurementID
                                                                                                   PRESENCE mandatory
     ID id-UEMeasurementType
                                           CRITICALITY reject TYPE UEMeasurementType
                                                                                                   PRESENCE mandatory
     ID id-UEMeasurementTimeslotInfoHCR
                                           CRITICALITY reject TYPE UEMeasurementTimeslotInfoHCR
                                                                                                   PRESENCE optional
```

```
ID id-UEMeasurementTimeslotInfoLCR
                                        CRITICALITY reject TYPE UEMeasurementTimeslotInfoLCR
                                                                                           PRESENCE optional
    ID id-MeasurementFilterCoefficient
                                        CRITICALITY reject TYPE MeasurementFilterCoefficient
                                                                                           PRESENCE optional
    PRESENCE mandatory
    ID id-UEMeasurementParameterModAllow
                                        CRITICALITY reject TYPE UEMeasurementParameterModAllow
                                                                                           PRESENCE mandatory
UEMeasurementInitiationRequest-Extensions RNSAP-PROTOCOL-EXTENSION ::= {
   { ID id-UEMeasurementTimeslotInfo768
                                              CRITICALITY reject EXTENSION UEMeasurementTimeslotInfo768 PRESENCE optional },
  *****************
  UE MEASUREMENT INITIATION RESPONSE
  UEMeasurementInitiationResponse ::= SEQUENCE {
                              ProtocolIE-Container
                                                     {{UEMeasurementInitiationResponse-IEs}},
   protocolIEs
   protocolExtensions
                              ProtocolExtensionContainer {{UEMeasurementInitiationResponse-Extensions}}
                                                                                                           OPTIONAL,
   . . .
UEMeasurementInitiationResponse-IEs RNSAP-PROTOCOL-IES ::= {
    ID id-MeasurementID
                                        CRITICALITY ignore TYPE MeasurementID
                                                                                            PRESENCE mandatory
    ID id-MeasurementFilterCoefficient
                                                                                           PRESENCE optional
                                        CRITICALITY reject TYPE MeasurementFilterCoefficient
    PRESENCE optional
    ID id-CriticalityDiagnostics
                                                                                           PRESENCE optional },
                                        CRITICALITY ignore TYPE CriticalityDiagnostics
UEMeasurementInitiationResponse-Extensions RNSAP-PROTOCOL-EXTENSION ::=
-- UE MEASUREMENT INITIATION FAILURE
__ ******************
UEMeasurementInitiationFailure ::= SEQUENCE {
                                                     {{UEMeasurementInitiationFailure-IEs}},
   protocolIEs
                              ProtocolIE-Container
                              ProtocolExtensionContainer {{UEMeasurementInitiationFailure-Extensions}}
   protocolExtensions
                                                                                                          OPTIONAL,
UEMeasurementInitiationFailure-IES RNSAP-PROTOCOL-IES ::= {
    ID id-MeasurementID
                                    CRITICALITY ignore TYPE MeasurementID
                                                                                    PRESENCE mandatory
    ID id-Cause
                                    CRITICALITY ignore TYPE Cause
                                                                                    PRESENCE mandatory
    ID id-CriticalityDiagnostics
                                    CRITICALITY ignore TYPE CriticalityDiagnostics
                                                                                    PRESENCE optional },
```

```
UEMeasurementInitiationFailure-Extensions RNSAP-PROTOCOL-EXTENSION ::= {
  *****************
-- UE MEASUREMENT REPORT
__ *********************
UEMeasurementReport ::= SEQUENCE {
   protocolIEs
                             ProtocolIE-Container
                                                   {{UEMeasurementReport-IEs}},
   protocolExtensions
                             ProtocolExtensionContainer {{UEMeasurementReport-Extensions}}
                                                                                              OPTIONAL,
UEMeasurementReport-IEs RNSAP-PROTOCOL-IES ::= {
    ID id-MeasurementID
                                   CRITICALITY ignore TYPE MeasurementID
                                                                                    PRESENCE mandatory
   PRESENCE mandatory
UEMeasurementReport-Extensions RNSAP-PROTOCOL-EXTENSION ::= {
-- UE MEASUREMENT TERMINATION REQUEST
__ *******************************
UEMeasurementTerminationRequest ::= SEQUENCE {
                                                   {{UEMeasurementTerminationRequest-IEs}},
   protocolIEs
                             ProtocolIE-Container
   protocolExtensions
                           ProtocolExtensionContainer {{UEMeasurementTerminationRequest-Extensions}}
                                                                                                        OPTIONAL.
UEMeasurementTerminationRequest-IES RNSAP-PROTOCOL-IES ::= {
   { ID id-MeasurementID
                                CRITICALITY ignore TYPE MeasurementID
                                                                          PRESENCE mandatory },
UEMeasurementTerminationRequest-Extensions RNSAP-PROTOCOL-EXTENSION ::= {
-- UE MEASUREMENT FAILURE INDICATION
__ *********************
```

```
UEMeasurementFailureIndication ::= SEQUENCE {
   protocolIEs
                                 ProtocolIE-Container
                                                            {{UEMeasurementFailureIndication-IEs}},
                                 ProtocolExtensionContainer {{UEMeasurementFailureIndication-Extensions}}
   protocolExtensions
                                                                                                                        OPTIONAL.
UEMeasurementFailureIndication-IEs RNSAP-PROTOCOL-IES ::=
     ID id-MeasurementID
                                     CRITICALITY ignore TYPE MeasurementID
                                                                                       PRESENCE mandatory
    { ID id-Cause
                                     CRITICALITY ignore TYPE Cause
                                                                                       PRESENCE mandatory
    . . .
UEMeasurementFailureIndication-Extensions RNSAP-PROTOCOL-EXTENSION ::= {
  -- IUR INVOKE TRACE
  *********************
IurInvokeTrace ::= SEQUENCE {
   protocolIEs
                                             ProtocolIE-Container
                                                                        {{IurInvokeTrace-IEs}},
                                             ProtocolExtensionContainer {{IurInvokeTrace-Extensions}}
   protocolExtensions
                                                                                                       OPTIONAL,
IurInvokeTrace-IEs RNSAP-PROTOCOL-IES ::= {
                                                                                                       PRESENCE optional
     ID id-D-RNTI
                                             CRITICALITY ignore TYPE D-RNTI
     ID id-TraceReference
                                             CRITICALITY ignore TYPE TraceReference
                                                                                                       PRESENCE mandatory
     ID id-UEIdentity
                                             CRITICALITY ignore TYPE UEIdentity
                                                                                                       PRESENCE mandatory
     ID id-TraceRecordingSessionReference
                                             CRITICALITY ignore TYPE TraceRecordingSessionReference
                                                                                                       PRESENCE mandatory
     ID id-ListOfInterfacesToTrace
                                             CRITICALITY ignore TYPE ListOfInterfacesToTrace
                                                                                                       PRESENCE optional
                                             CRITICALITY ignore TYPE TraceDepth
    ID id-TraceDepth
                                                                                                       PRESENCE mandatory
    . . .
ListOfInterfacesToTrace ::= SEQUENCE (SIZE (1..maxNrOfInterfaces)) OF ProtocolIE-Single-Container {{ InterfacesToBeTracedItemIE }}
InterfacesToBeTracedItemIE RNSAP-PROTOCOL-IES ::= {
    { ID id-InterfacesToTraceItem
                                             CRITICALITY ignore TYPE InterfacesToTraceItem
                                                                                                       PRESENCE mandatory }
InterfacesToTraceItem ::= SEOUENCE {
                          ENUMERATED {iub, iur, ...},
   interface
   iE-Extensions
                         ProtocolExtensionContainer { {InterfacesToTraceItem-ExtIEs} }
InterfacesToTraceItem-ExtIEs RNSAP-PROTOCOL-EXTENSION ::= {
    . . .
```

```
IurInvokeTrace-Extensions RNSAP-PROTOCOL-EXTENSION ::= {
__ ********************
-- IUR DEACTIVATE TRACE
__ ***********************************
IurDeactivateTrace ::= SEQUENCE {
   protocolIEs
                                        ProtocolIE-Container
                                                                {{IurDeactivateTrace-IEs}},
   protocolExtensions
                                        ProtocolExtensionContainer {{IurDeactivateTrace-Extensions}} OPTIONAL,
IurDeactivateTrace-IEs RNSAP-PROTOCOL-IES ::= {
     ID id-D-RNTI
                                        CRITICALITY ignore TYPE D-RNTI
                                                                                             PRESENCE optional
   { ID id-TraceReference
                                        CRITICALITY ignore TYPE TraceReference
                                                                                             PRESENCE mandatory },
IurDeactivateTrace-Extensions RNSAP-PROTOCOL-EXTENSION ::= {
-- MBMS ATTACH COMMAND
__ *********************
MBMSAttachCommand ::= SEQUENCE {
                                           {{MBMSAttachCommand-IEs}},
   protocolIEs
               ProtocolIE-Container
   protocolExtensions ProtocolExtensionContainer {{MBMSAttachCommand-Extensions}}
                                                                                 OPTIONAL,
MBMSAttachCommand-IEs RNSAP-PROTOCOL-IES ::= {
    ID id-MBMS-Bearer-Service-List
                                     CRITICALITY
                                                   ignore
                                                             TYPE MBMS-Bearer-Service-List PRESENCE mandatory}
   { ID id-UE-State
                                     CRITICALITY
                                                   ignore
                                                                 UE-State
                                                                                     PRESENCE optional },
   . . .
MBMSAttachCommand-Extensions RNSAP-PROTOCOL-EXTENSION ::= {
  *****************
-- MBMS DETACH COMMAND
__ **********************
```

```
MBMSDetachCommand ::= SEQUENCE {
   protocolIEs ProtocolIE-Container
                                           {{MBMSDetachCommand-IEs}},
                        ProtocolExtensionContainer {{MBMSDetachCommand-Extensions}}
   protocolExtensions
                                                                                   OPTIONAL,
MBMSDetachCommand-IEs RNSAP-PROTOCOL-IES ::= {
     ID id-MBMS-Bearer-Service-List CRITICALITY
                                                ignore
                                                           TYPE MBMS-Bearer-Service-List PRESENCE mandatory }
                                                ignore
                                                                                     PRESENCE optional },
    ID id-UE-State
                                  CRITICALITY
                                                           TYPE UE-State
MBMSDetachCommand-Extensions RNSAP-PROTOCOL-EXTENSION ::= {
    *****************
-- DIRECT INFORMATION TRANSFER
__ ******************
DirectInformationTransfer ::= SEOUENCE {
                                                 {{DirectInformationTransfer-IEs}},
   protocolIEs ProtocolIE-Container
   protocolExtensions ProtocolExtensionContainer {{DirectInformationTransfer-Extensions}}
                                                                                                       OPTIONAL,
DirectInformationTransfer-IEs RNSAP-PROTOCOL-IES ::= {
    ID id-RNC-ID
                                         CRITICALITY ignore TYPE RNC-ID
                                                                                             PRESENCE mandatory
   { ID id-ProvidedInformation
                                         CRITICALITY ignore TYPE ProvidedInformation
                                                                                            PRESENCE mandatory },
   . . .
DirectInformationTransfer-Extensions RNSAP-PROTOCOL-EXTENSION ::= {
   { ID id-Extended-RNC-ID
                                         CRITICALITY reject EXTENSION Extended-RNC-ID PRESENCE optional },
  *****************
-- ENHANCED RELOCATION REQUEST
  *********************
EnhancedRelocationRequest ::= SEQUENCE {
   protocolIEs
                               ProtocolIE-Container
                                                       {{EnhancedRelocationRequest-IEs}},
   protocolExtensions
                               ProtocolExtensionContainer {{EnhancedRelocationRequest-Extensions}}
                                                                                                          OPTIONAL,
EnhancedRelocationRequest-IEs RNSAP-PROTOCOL-IES ::= {
   { ID id-Cause
                                                                     PRESENCE mandatory }
                 CRITICALITY reject TYPE Cause
```

```
{ ID id-SRNC-ID
                 CRITICALITY reject TYPE RNC-ID PRESENCE optional
   -- This IE shall be present if the Relocation type IE is set to "UE involved in relocation of SRNS" --
    ID id-Extended-SRNC-ID CRITICALITY reject TYPE Extended-RNC-ID
                                                               PRESENCE optional } |
                   CRITICALITY reject TYPE S-RNTI PRESENCE mandatory } |
    ID id-RANAP-EnhancedRelocationInformationRequest
                                                 CRITICALITY reject TYPE RANAP-EnhancedRelocationInformationRequest PRESENCE
mandatory },
   . . .
EnhancedRelocationRequest-Extensions RNSAP-PROTOCOL-EXTENSION ::= {
  *****************
  ENHANCED RELOCATION RESPONSE
  *****************
EnhancedRelocationResponse ::= SEQUENCE {
   protocolIEs
                             ProtocolIE-Container
                                                    {{EnhancedRelocationResponse-IEs}},
                             ProtocolExtensionContainer {{EnhancedRelocationResponse-Extensions}}
   protocolExtensions
                                                                                                     OPTIONAL,
EnhancedRelocationResponse-IEs RNSAP-PROTOCOL-IES ::= {
   { ID id-RANAP-EnhancedRelocationInformationResponse
                                                 CRITICALITY ignore TYPE RANAP-EnhancedRelocationInformationResponse
                                                                                                              PRESENCE
mandatory },
EnhancedRelocationResponse-Extensions RNSAP-PROTOCOL-EXTENSION ::= {
     -- ENHANCED RELOCATION FAILURE
__ *********************
EnhancedRelocationFailure ::= SEQUENCE {
                                                    {{EnhancedRelocationFailure-IEs}},
   protocolIEs
                  ProtocolIE-Container
                           ProtocolExtensionContainer {{EnhancedRelocationFailure-Extensions}}
   protocolExtensions
                                                                                                    OPTIONAL,
EnhancedRelocationFailure-IEs RNSAP-PROTOCOL-IES ::= {
    ID id-Cause
                   CRITICALITY ignore TYPE Cause
                                                           PRESENCE mandatory }
                                    CRITICALITY ignore TYPE CriticalityDiagnostics
   { ID id-CriticalityDiagnostics
                                                                                PRESENCE optional },
   . . .
```

```
EnhancedRelocationFailure-Extensions RNSAP-PROTOCOL-EXTENSION ::= {
  *****************
-- ENHANCED RELOCATION CANCEL
EnhancedRelocationCancel ::= SEQUENCE {
                                                    {{EnhancedRelocationCancel-IEs}},
   protocolIEs
                             ProtocolIE-Container
   protocolExtensions
                            ProtocolExtensionContainer {{EnhancedRelocationCancel-Extensions}}
                                                                                                   OPTIONAL,
EnhancedRelocationCancel-IEs RNSAP-PROTOCOL-IES ::= {
   PRESENCE mandatory },
   . . .
EnhancedRelocationCancel-Extensions RNSAP-PROTOCOL-EXTENSION ::=
    ****************
-- ENHANCED RELOCATION SIGNALLING TRANSFER
       ****************
EnhancedRelocationSignallingTransfer ::= SEQUENCE {
   protocolIEs
                             ProtocolIE-Container
                                                    {{EnhancedRelocationSignallingTransfer-IEs}},
                            ProtocolExtensionContainer {{EnhancedRelocationSignallingTransfer-Extensions}}
   protocolExtensions
                                                                                                             OPTIONAL,
EnhancedRelocationSignallingTransfer-IEs RNSAP-PROTOCOL-IES ::= {
   { ID id-L3-Information
                          CRITICALITY ignore TYPE L3-Information
                                                                        PRESENCE mandatory },
   . . .
EnhancedRelocationSignallingTransfer-Extensions RNSAP-PROTOCOL-EXTENSION ::= {
    ******************
-- ENHANCED RELOCATION RELEASE
  *****************
EnhancedRelocationRelease ::= SEQUENCE {
                                                    {{EnhancedRelocationRelease-IEs}},
   protocolIEs
                             ProtocolIE-Container
```

```
ProtocolExtensionContainer {{EnhancedRelocationRelease-Extensions}}
   protocolExtensions
                                                                                                                  OPTIONAL,
EnhancedRelocationRelease-IEs RNSAP-PROTOCOL-IES ::= {
                                 CRITICALITY ignore TYPE Released-CN-Domain
   { ID id-Released-CN-Domain
                                                                                          PRESENCE mandatory },
EnhancedRelocationRelease-Extensions RNSAP-PROTOCOL-EXTENSION ::= {
-- MBSFN MCCH INFORMATION
__ ********************
MBSFNMCCHInformation ::= SEQUENCE {
   protocolIEs
                         ProtocolIE-Container
                                                {{MBSFNMCCHInformation-IEs}},
                      ProtocolExtensionContainer {{MBSFNMCCHInformation-Extensions}}
   protocolExtensions
                                                                                          OPTIONAL,
MBSFNMCCHInformation-IEs RNSAP-PROTOCOL-IES ::= {
     ID id-MBSFN-Cluster-Identity CRITICALITY
                                                           TYPE MBSFN-Cluster-Identity PRESENCE mandatory \
                                                ignore
     ID id-MCCH-Message-List CRITICALITY reject
                                                        TYPE MCCH-Message-List PRESENCE mandatory }
   { ID id-CFN CRITICALITY
                                        TYPE CFN PRESENCE mandatory \
                             reject
     ID id-MCCH-Configuration-Info
                                                                        MCCH-Configuration-Info
                                         CRITICALITY
                                                        ignore
                                                                   TYPE
                                                                                                         PRESENCE optional } |
    ID id-MBSFN-Scheduling-Transmission-Time-Interval-Info-List CRITICALITY
                                                                              ignore
                                                                                          TYPE MBSFN-Scheduling-Transmission-Time-Interval-
Info-List PRESENCE optional },
   . . .
MBSFNMCCHInformation-Extensions RNSAP-PROTOCOL-EXTENSION ::= {
-- SECONDARY UL FREQUENCY REPORT
__ ********************
SecondaryULFrequencyReport ::= SEQUENCE {
   protocolIEs
                         ProtocolIE-Container
                                                {{SecondaryULFrequencyReport-IEs}},
                       ProtocolExtensionContainer {{SecondaryULFrequencyReport-Extensions}}
   protocolExtensions
                                                                                                 OPTIONAL,
SecondaryULFrequencyReport-IEs RNSAP-PROTOCOL-IES ::= {
   { ID id-ActivationInformation CRITICALITY
                                                           TYPE ActivationInformation
                                                                                          PRESENCE mandatory },
                                                ignore
```

```
SecondaryULFrequencyReport-Extensions RNSAP-PROTOCOL-EXTENSION ::= {
-- SECONDARY UL FREQUENCY UPDATE INDICATION
__ *********************
SecondaryULFrequencyUpdateIndication ::= SEQUENCE {
   protocolIEs
                         ProtocolIE-Container
                                                {{SecondaryULFrequencyUpdateIndication-IEs}},
                         ProtocolExtensionContainer {{SecondaryULFrequencyUpdateIndication-Extensions}}
   protocolExtensions
                                                                                                            OPTIONAL,
SecondaryULFrequencyUpdateIndication-IEs RNSAP-PROTOCOL-IES ::= {
    { ID id-ActivationInformation CRITICALITY
                                             ignore
                                                          TYPE ActivationInformation
                                                                                        PRESENCE mandatory },
   . . .
SecondaryULFrequencyUpdateIndication-Extensions RNSAP-PROTOCOL-EXTENSION ::= {
-- PRIVATE MESSAGE
__ *******************************
PrivateMessage ::= SEQUENCE {
   privateIEs
                  PrivateIE-Container {{PrivateMessage-IEs}},
PrivateMessage-IEs RNSAP-PRIVATE-IES ::= {
END
```

9.3.4 Information Element Definitions

```
RNSAP-IEs {
itu-t (0) identified-organization (4) etsi (0) mobileDomain (0)
umts-Access (20) modules (3) rnsap (1) version1 (1) rnsap-IEs (2) }
DEFINITIONS AUTOMATIC TAGS ::=
BEGIN
IMPORTS
    maxCellSIB11OrSIB12,
    maxNrOfFACHs.
    maxIBSEG,
    maxCellsMeas.
    maxNoOfDSCHs,
    maxNoOfUSCHs,
    maxNrOfDCHs,
    maxNrOfDL-Codes,
    maxNrOfDLTs,
    maxNrOfDLTsLCR,
    maxNrOfDPCHs.
    maxNrOfDPCHs768,
    maxNrOfDPCHsLCR,
    maxNrOfEDCH-HARO-PO-OUANTSTEPs.
    maxNrOfEDCHHAROProcesses2msEDCH,
    maxNrOfBits-MACe-PDU-non-scheduled,
    maxNrOfEDPCCH-PO-OUANTSTEPs,
    maxNrOfRefETFCI-PO-QUANTSTEPs,
    maxNrOfRefETFCIs.
    maxNrOfErrors,
    maxNrOfFDDNeighboursPerRNC,
    maxNrOfMACcshSDU-Length,
    maxNrOfNeighbouringRNCs,
    maxNrOfTDDNeighboursPerRNC,
    maxNrOfLCRTDDNeighboursPerRNC,
    maxNrOfTS,
    maxNrOfTsLCR,
    maxNrOfULTs,
    maxNrOfULTsLCR,
    maxNrOfGSMNeighboursPerRNC,
    maxRateMatching,
    maxNrOfPoints,
    maxNoOfRB,
    maxNrOfRLs,
    maxNrOfTFCs,
    maxNrOfTFs,
    maxCTFC,
    maxRNCinURA-1,
    maxNrOfSCCPCHs,
    maxNrOfSCCPCHs768,
    maxTGPS,
    maxTTI-Count,
    maxNoGPSTypes,
    maxNoSat,
```

```
maxNrOfActiveMBMSServices,
maxNrOfCells.
maxNrOfSNAs.
maxNrOfHAROProc,
maxNrOfHSSCCHCodes,
maxNrOfMACdFlows,
maxNrOfMACdFlows-1,
maxNrOfMACdPDUSize,
maxNrOfMBMSL3,
maxNrOfMCCHMessages,
maxNrOfEDCHMACdFlows,
maxNrOfEDCHMACdFlows-1,
maxNrOfEDCHMACdFlowsLCR,
maxNrOfEDCHMACdFlowsLCR-1,
maxNrOfMBMSServices,
maxNrOfPDUIndexes,
maxNrOfPDUIndexes-1,
maxNrOfPrioQueues,
maxNrOfPrioOueues-1,
maxNrOfSatAlmanac-maxNoSat,
maxNrOfGERANSI,
maxNrofSigSegERGHICH-1,
maxNrOfUEs,
maxNrOfAddFreq,
maxNrOfCellsPerFreq,
maxNoOfLogicalChannels,
maxNrOfRefBetas,
maxNrOfEAGCHCodes.
maxNrOfHS-DSCHTBSs.
maxNrOfHS-DSCHTBSs-HS-SCCHless,
maxHS-PDSCHCodeNrComp-1,
maxNrOfEHICHCodes,
maxGANSSSat,
maxNoGANSS,
maxSgnType,
maxNrOfBroadcastPLMNs,
maxHSDPAFrequency,
maxHSDPAFrequency-1,
maxFrequencyinCell,
maxFrequencyinCell-1,
maxGANSSSatAlmanac,
maxGANSSClockMod,
maxNrOfEDCHRLs,
maxNrOfEUTRANeighboursPerRNC,
maxEARFCN,
maxNrOfPreconfiguredNeighbours,
maxNrOfHSDSCH-1,
maxNrOfHSDSCH,
maxGANSS-1.
maxlengthMBMSconcatservlists.
maxNoOfTBSs-Mapping-HS-DSCH-SPS,
maxNoOfTBSs-Mapping-HS-DSCH-SPS-1,
maxNoOfHS-DSCH-TBSsLCR,
maxNoOfRepetition-Period-LCR,
```

```
maxNoOfRepetitionPeriod-SPS-LCR-1,
maxNoOf-HS-SICH-SPS.
maxNoOf-HS-SICH-SPS-1.
maxNoOfNon-HS-SCCH-Assosiated-HS-SICH,
maxNrOfEDCH-1.
maxNrOfDCHMeasurementOccasionPatternSequence,
id-Allowed-Rate-Information.
id-AntennaColocationIndicator,
id-BindingID,
id-Cell-Capacity-Class-Value,
id-CellCapabilityContainer-FDD,
id-CellCapabilityContainer-TDD,
id-CellCapabilityContainer-TDD-LCR,
id-Continuous-Packet-Connectivity-HS-SCCH-Less-Information.
id-Continuous-Packet-Connectivity-HS-SCCH-Less-Information-Response,
id-Counting-Information,
id-CoverageIndicator,
id-DPC-Mode-Change-SupportIndicator,
id-E-DCH-Minimum-Set-E-TFCIValidityIndicator,
id-E-RGCH-E-HICH-ChannelisationCodeValidityIndicator,
id-Extended-Round-Trip-Time-Value,
id-ExtendedPropagationDelay,
id-Extended-SRNC-ID,
id-Extended-RNC-ID,
id-GERAN-Cell-Capability,
id-GERAN-Classmark,
id-Guaranteed-Rate-Information,
id-HARO-Preamble-Mode-Activation-Indicator,
id-HCS-Prio,
id-Inter-Frequency-Cell-Information,
id-Load-Value,
id-Load-Value-IncrDecrThres,
id-Neighbouring-GSM-CellInformation,
id-Neighbouring-UMTS-CellInformationItem,
id-neighbouring-LCR-TDD-CellInformation,
id-NRT-Load-Information-Value,
id-NRT-Load-Information-Value-IncrDecrThres,
id-OnModification,
id-Received-Total-Wideband-Power-Value,
id-Received-Total-Wideband-Power-Value-IncrDecrThres,
id-RT-Load-Value,
id-RT-Load-Value-IncrDecrThres,
id-SFNSFNMeasurementThresholdInformation,
id-SNA-Information,
id-TrafficClass.
id-Transmitted-Carrier-Power-Value,
id-Transmitted-Carrier-Power-Value-IncrDecrThres,
id-TUTRANGPSMeasurementThresholdInformation.
id-UL-Timeslot-ISCP-Value,
id-UL-Timeslot-ISCP-Value-IncrDecrThres.
maxNrOfLevels,
maxNrOfMeasNCell,
```

```
maxNrOfMeasNCell-1,
id-MessageStructure.
id-RestrictionStateIndicator.
id-Rx-Timing-Deviation-Value-LCR,
id-TransportLaverAddress,
id-Transmission-Mode-Information,
id-TypeOfError,
id-Angle-Of-Arrival-Value-LCR,
id-IPDL-TDD-ParametersLCR,
id-DSCH-InitialWindowSize,
id-Maximum-DL-Power-TimeslotLCR-InformationItem,
id-MBMS-Bearer-Service-Full-Address,
id-MBMS-Neighbouring-Cell-Information,
id-MBMS-RLC-Sequence-Number-Information,
id-MBSFN-Cluster-Identity,
id-MBSFN-Scheduling-Transmission-Time-Interval-Info-List,
id-MCCH-Configuration-Info,
id-MCCH-Message-List,
id-Minimum-DL-Power-TimeslotLCR-InformationItem,
id-HS-SICH-Reception-Quality,
id-HS-SICH-Reception-Quality-Measurement-Value,
id-HS-PDSCH-Code-Change-Grant,
id-HS-PDSCH-Code-Change-Indicator,
id-ExtendedGSMCellIndividualOffset,
id-Unidirectional-DCH-Indicator,
id-RTLoadValue,
id-RLC-Sequence-Number,
id-NRTLoadInformationValue,
id-Satellite-Almanac-Information-ExtItem,
id-TnlOos.
id-UpPTSInterferenceValue,
id-NACC-Related-Data,
id-HARO-Preamble-Mode,
id-User-Plane-Congestion-Fields-Inclusion,
id-FrequencyBandIndicator,
id-PLCCH-Information-UL-TimeslotLCR-Info,
id-CellCapabilityContainer-TDD768,
id-hSSCCH-TDD-Specific-InfoList-Response768,
id-hSPDSCH-TDD-Specific-InfoList-Response768,
id-Rx-Timing-Deviation-Value-768,
id-UEMeasurementValueTransmittedPowerList768.
id-UEMeasurementValueTimeslotISCPList768,
id-E-DCH-PowerOffset-for-SchedulingInfo,
id-Rx-Timing-Deviation-Value-ext,
id-TrCH-SrcStatisticsDescr,
id-eDCH-MACdFlow-Retransmission-Timer-LCR,
id-MIMO-ActivationIndicator,
id-MIMO-InformationResponse,
id-MIMO-Mode-Indicator,
id-MIMO-N-M-Ratio,
id-SixteenQAM-UL-Operation-Indicator,
id-E-AGCH-Table-Choice,
id-E-TFCI-Boost-Information,
id-E-DPDCH-PowerInterpolation,
```

```
id-HSDSCH-MACdPDUSizeFormat,
id-MaximumMACdPDU-SizeExtended.
id-GANSS-Common-Data.
id-GANSS-Information,
id-GANSS-Generic-Data.
id-TUTRANGANSSMeasurementThresholdInformation,
id-TUTRANGANSSMeasurementValueInformation,
id-HARO-MemoryPartitioningInfoExtForMIMO,
id-Ext-Reference-E-TFCI-PO,
id-Ext-Max-Bits-MACe-PDU-non-scheduled,
id-Multiple-PLMN-List,
id-TransportBearerNotSetupIndicator,
id-TransportBearerNotRequestedIndicator,
id-UARFCNforNt.
id-LCRTDD-uplink-Physical-Channel-Capability,
id-number-Of-Supported-Carriers,
id-HSSICH-SIRTarget,
id-HSSICH-TPC-StepSize,
id-tSN-Length,
id-HS-SICH-ID-Extension,
id-multipleFreq-HSPDSCH-InformationList-ResponseTDDLCR,
id-multicarrier-number,
id-UpPCH-InformationList-LCRTDD,
id-UpPCH-InformationItem-LCRTDD,
id-Max-UE-DTX-Cycle,
id-Default-Serving-Grant-in-DTX-Cycle2,
id-SixtyfourOAM-UsageAllowedIndicator,
id-SixtyfourOAM-DL-UsageIndicator,
id-UE-Capabilities-Info,
id-Extended-E-DCH-LCRTDD-PhysicalLayerCategory,
id-Continuous-Packet-Connectivity-HS-SCCH-Less-Deactivate-Indicator,
id-E-DCH-MACdPDUSizeFormat,
id-E-PUCH-PowerControlGAP,
id-MaximumNumber-Of-Retransmission-For-SchedulingInfo-LCRTDD,
id-E-DCH-RetransmissionTimer-For-SchedulingInfo-LCRTDD,
id-HSDSCH-TBSizeTableIndicator.
id-E-DCH-DL-Control-Channel-Change-Information,
id-E-DCH-DL-Control-Channel-Grant-Information,
id-DGANSS-Corrections-Reg,
id-UE-with-enhanced-HS-SCCH-support-indicator,
id-EnhancedHSServingCC-Abort,
id-GANSS-Time-ID,
id-GANSS-AddIonoModelReq,
id-GANSS-EarthOrientParaReq,
id-GANSS-AddNavigationModelsReg.
id-GANSS-AddUTCModelsReg,
id-GANSS-AuxInfoReg,
id-GANSS-SBAS-ID,
id-GANSS-ID,
id-GANSS-Additional-Ionospheric-Model,
id-GANSS-Earth-Orientation-Parameters,
id-GANSS-Additional-Time-Models.
id-GANSS-Additional-Navigation-Models,
```

```
id-GANSS-Additional-UTC-Models,
    id-GANSS-Auxiliary-Information,
    id-GANSS-alm-keplerianNAVAlmanac.
    id-GANSS-alm-keplerianReducedAlmanac,
    id-GANSS-alm-keplerianMidiAlmanac,
    id-GANSS-alm-keplerianGLONASS,
    id-GANSS-alm-ecefSBASAlmanac,
    id-Secondary-Serving-Cell-List,
    id-MinimumReducedE-DPDCH-GainFactor,
    id-E-AGCH-UE-Inactivity-Monitor-Threshold,
    id-MACes-Maximum-Bitrate-LCR,
    id-MultiCarrier-HSDSCH-Physical-Layer-Category,
    id-MIMO-SFMode-For-HSPDSCHDualStream,
    id-MIMO-SFMode-Supported-For-HSPDSCHDualStream,
    id-MIMO-ReferenceSignal-InformationListLCR,
    id-DL-RLC-PDU-Size-Format,
    id-UE-SupportIndicatorExtension,
    id-power-offset-for-S-CPICH-for-MIMO,
    id-power-offset-for-S-CPICH-for-MIMO-Request-Indicator,
    id-Dual-Band-Secondary-Serving-Cell-List,
    id-Single-Stream-MIMO-ActivationIndicator,
    id-Single-Stream-MIMO-Mode-Indicator,
    id-Additional-EDCH-Preconfiguration-Information,
    id-MulticellEDCH-Information,
    id-EDCH-Indicator,
    id-DiversityMode,
    id-TransmitDiversityIndicator,
    id-NonCellSpecificTxDiversity,
    id-CellCapabilityContainerExtension-FDD,
    id-HSDSCH-Physical-Layer-Category,
    id-TS0-HS-PDSCH-Indication-LCR,
    id-UE-TS0-CapabilityLCR,
    id-DGNSS-ValidityPeriod,
    id-UE-AggregateMaximumBitRate-Enforcement-Indicator,
    id-Out-of-Sychronization-Window,
    id-MulticellEDCH-RL-SpecificInformation,
    id-Continuous-Packet-Connectivity-DTX-DRX-Information,
    id-Additional-E-DCH-Non-Serving-RL-Preconfiguration-Setup,
    id-Additional-E-DCH-New-non-serving-RL-E-DCH-FDD-DL-Control-Channel-InfoList,
    id-CellListValidityIndicator
FROM RNSAP-Constants
    Criticality,
    ProcedureID,
    ProtocolIE-ID,
    TransactionID,
    TriggeringMessage
FROM RNSAP-CommonDataTypes
    ProtocolIE-Single-Container{},
    ProtocolExtensionContainer{},
```

```
RNSAP-PROTOCOL-IES,
    RNSAP-PROTOCOL-EXTENSION
FROM RNSAP-Containers;
-- A
AccessPointName
                    ::= OCTET STRING (SIZE (1..255))
AckNack-RepetitionFactor ::= INTEGER (1..4,...)
-- Step: 1
Ack-Power-Offset ::= INTEGER (0..8,...)
-- According to mapping in ref. [21] subclause 4.2.1
ActivationInformation ::= SEQUENCE (SIZE (1..maxNrOfEDCH-1)) OF ActivationInformationItem
ActivationInformationItem ::= SEQUENCE {
    uU-ActivationState Uu-ActivationState,
                                                    ProtocolExtensionContainer { { ActivationInformationItem-ExtIEs} }
    iE-Extensions
                                                                                                                               OPTIONAL,
ActivationInformationItem-ExtIEs RNSAP-PROTOCOL-EXTENSION ::= {
Active-MBMS-Bearer-Service-ListFDD ::= SEQUENCE (SIZE (1..maxNrOfActiveMBMSServices)) OF MBMS-Bearer-ServiceItemFDD
Active-MBMS-Bearer-Service-ListFDD-PFL ::= SEQUENCE (SIZE (1..maxNrOfActiveMBMSServices)) OF MBMS-Bearer-ServiceItemFDD-PFL
Active-MBMS-Bearer-Service-ListTDD ::= SEQUENCE (SIZE (1..maxNrOfActiveMBMSServices)) OF MBMS-Bearer-ServiceItemTDD
Active-MBMS-Bearer-Service-ListTDD-PFL ::= SEQUENCE (SIZE (1..maxNrOfActiveMBMSServices)) OF MBMS-Bearer-ServiceItemTDD-PFL
Active-Pattern-Sequence-Information ::= SEQUENCE {
    cMConfigurationChangeCFN
    transmission-Gap-Pattern-Sequence-Status Transmission-Gap-Pattern-Sequence-Status-List
                                                                                                  OPTIONAL,
                       ProtocolExtensionContainer { {Active-Pattern-Sequence-Information-ExtIEs} } OPTIONAL,
    iE-Extensions
Active-Pattern-Sequence-Information-ExtIEs RNSAP-PROTOCOL-EXTENSION ::= {
Additional-EDCH-Cell-Information-Response-RLAddList ::= SEQUENCE (SIZE (1..maxNrOfEDCH-1)) OF Additional-EDCH-Cell-Information-Response-RLAdd-
ItemIEs
Additional-EDCH-Cell-Information-Response-RLAdd-ItemIEs ::=SEQUENCE{
    additional-EDCH-FDD-Information-Response
                                                                    Additional-EDCH-FDD-Information-Response-ItemIEs OPTIONAL,
    additional-EDCH-Serving-Cell-Change-Information-Response-RLAdd
                                                                        E-DCH-Serving-cell-change-informationResponse
    iE-Extensions
                                    ProtocolExtensionContainer { Additional-EDCH-Cell-Information-Response-RLAdd-ItemIEs-ExtIEs} } OPTIONAL,
```

```
Additional-EDCH-Cell-Information-Response-RLAdd-ItemIEs-ExtIEs RNSAP-PROTOCOL-EXTENSION ::= {
Additional-EDCH-Setup-Info ::=SEQUENCE{
    multicell-EDCH-Transport-Bearer-Mode
                                                                            Multicell-EDCH-Transport-Bearer-Mode,
    additional-EDCH-Cell-Information-Setup
                                                                            Additional-EDCH-Cell-Information-Setup,
   iE-Extensions
                                   ProtocolExtensionContainer { { Additional-EDCH-Setup-Info-ExtIEs} } OPTIONAL,
Additional-EDCH-Setup-Info-ExtIEs RNSAP-PROTOCOL-EXTENSION ::= {
Multicell-EDCH-Transport-Bearer-Mode ::= ENUMERATED {
    separate-Iur-Transport-Bearer-Mode,
    uL-Flow-Multiplexing-Mode
Additional-EDCH-Cell-Information-Setup ::= SEQUENCE (SIZE (1..maxNrOfEDCH-1)) OF Additional-EDCH-FDD-Setup-Cell-Information
Additional-EDCH-FDD-Setup-Cell-Information ::=SEQUENCE{
    additional-EDCH-UL-DPCH-Information-Setup
                                                                            Additional-EDCH-UL-DPCH-Information-Setup,
    additional-EDCH-RL-Specific-Information-To-Setup
                                                                            Additional-EDCH-RL-Specific-Information-To-Setup-List,
                                                                            Additional-EDCH-FDD-Information OPTIONAL,
    additional-EDCH-FDD-Information
    additional-EDCH-F-DPCH-Information-Setup
                                                                            Additional-EDCH-F-DPCH-Information,
    multicellEDCH-Information
                                                                            MulticellEDCH-Information OPTIONAL,
                                    ProtocolExtensionContainer { Additional-EDCH-FDD-Setup-Cell-Information-ExtIEs} } OPTIONAL,
    iE-Extensions
    . . .
Additional-EDCH-FDD-Setup-Cell-Information-ExtIEs RNSAP-PROTOCOL-EXTENSION ::= {
Additional-EDCH-UL-DPCH-Information-Setup ::=SEQUENCE{
    ul-ScramblingCode
                                           UL-ScramblingCode
    ul-SIR-Target
                                            UL-SIR
                                                        OPTIONAL,
                                    ProtocolExtensionContainer { { Additional-EDCH-UL-DPCH-Information-Setup-ExtIEs} } OPTIONAL,
    iE-Extensions
Additional-EDCH-UL-DPCH-Information-Setup-ExtIES RNSAP-PROTOCOL-EXTENSION ::= {
Additional-EDCH-F-DPCH-Information ::=SEQUENCE{
    fdd-TPC-DownlinkStepSize
                                       FDD-TPC-DownlinkStepSize,
    limitedPowerIncrease
                                       LimitedPowerIncrease,
    innerLoopDLPCStatus
                                       InnerLoopDLPCStatus,
    f-DPCH-SlotFormatSupportRequest
                                       F-DPCH-SlotFormatSupportRequest
                                                                               OPTIONAL,
                                    ProtocolExtensionContainer { { Additional-EDCH-F-DPCH-Information-ExtIEs} } OPTIONAL,
    iE-Extensions
```

```
Additional-EDCH-F-DPCH-Information-ExtIES RNSAP-PROTOCOL-EXTENSION ::= {
Additional-EDCH-RL-Specific-Information-To-Setup-List ::= SEQUENCE (SIZE (1.. maxNrOfEDCHRLs)) OF Additional-EDCH-RL-Specific-Information-To-
Setup-ItemIEs
Additional-EDCH-RL-Specific-Information-To-Setup-ItemIEs
                                                           ::=SEQUENCE{
    eDCH-Additional-RL-ID
                                       RL-ID,
    C-TD
                                       C-ID
                                                           OPTIONAL.
    firstRLS-indicator
                                       FirstRLS-Indicator.
    propagationDelay
                                       PropagationDelay
                                                                       OPTIONAL.
    initialDL-transmissionPower
                                       DL-Power
                                                               OPTIONAL,
    primaryCPICH-EcNo
                                       PrimaryCPICH-EcNo
                                                                   OPTIONAL,
    e-AGCH-PowerOffset
                                       E-AGCH-PowerOffset
                                                                                    OPTIONAL,
    e-RGCH-PowerOffset
                                       E-RGCH-PowerOffset
                                                                                    OPTIONAL,
                                       E-HICH-PowerOffset
    e-HICH-PowerOffset
                                                                                   OPTIONAL,
    additional-EDCH-MAC-d-Flows-Specific-Info-List
                                                       Additional-EDCH-MAC-d-Flows-Specific-Info-List
                                                                                                          OPTIONAL,
    multicellEDCH-RL-SpecificInformation
                                               MulticellEDCH-RL-SpecificInformation OPTIONAL,
                                       ProtocolExtensionContainer { { Additional-EDCH-RL-Specific-Information-To-Setup-ItemIEs-ExtIEs} } OPTIONAL,
    iE-Extensions
    . . .
Additional-EDCH-RL-Specific-Information-To-Setup-ItemIEs-ExtIEs RNSAP-PROTOCOL-EXTENSION ::= {
Additional-EDCH-Cell-Information-To-Add-List ::= SEQUENCE (SIZE (1.. maxNrOfEDCH-1)) OF Additional-EDCH-Cell-Information-To-Add-ItemIEs
Additional-EDCH-Cell-Information-To-Add-ItemIEs::=SEOUENCE{
    additional-EDCH-UL-DPCH-Information-Setup
                                                           Additional-EDCH-UL-DPCH-Information-Addition,
    additional-EDCH-RL-Specific-Information-To-Add-List
                                                           Additional-EDCH-RL-Specific-Information-To-Add-List,
    additional-EDCH-FDD-Information
                                                   Additional-EDCH-FDD-Information
                                                                                       OPTIONAL,
    multicellEDCH-Information
                                                   MulticellEDCH-Information
                                                                                   OPTIONAL,
                                       ProtocolExtensionContainer { { Additional-EDCH-Cell-Information-To-Add-ItemIEs-ExtIEs} } OPTIONAL,
    iE-Extensions
Additional-EDCH-Cell-Information-To-Add-ItemIEs-ExtIEs RNSAP-PROTOCOL-EXTENSION ::= {
Additional-EDCH-UL-DPCH-Information-Addition ::=SEOUENCE{
    ul-SIR-Target
                                           UL-SIR,
                                   ProtocolExtensionContainer { { Additional-EDCH-UL-DPCH-Information-Addition-ExtIEs} } OPTIONAL,
    iE-Extensions
Additional-EDCH-UL-DPCH-Information-Addition-ExtIEs RNSAP-PROTOCOL-EXTENSION ::= {
```

```
Additional-EDCH-RL-Specific-Information-To-Add-List
                                                      ::= SEQUENCE (SIZE (1.. maxNrOfEDCHRLs)) OF Additional-EDCH-RL-Specific-Information-To-Add-
ItemIEs
Additional-EDCH-RL-Specific-Information-To-Add-ItemIEs ::=SEQUENCE{
    eDCH-Additional-RL-ID
                                        RL-ID,
    C-TD
                                        C-ID,
    primaryCPICH-EcNo
                                        PrimaryCPICH-EcNo
                                                                    OPTIONAL,
    e-AGCH-PowerOffset
                                        E-AGCH-PowerOffset
                                                                                     OPTIONAL.
                                        E-RGCH-PowerOffset
    e-RGCH-PowerOffset
                                                                                     OPTIONAL,
    e-HICH-PowerOffset
                                        E-HICH-PowerOffset
                                                                                    OPTIONAL,
    additional-EDCH-MAC-d-Flows-Specific-Info-List
                                                        Additional-EDCH-MAC-d-Flows-Specific-Info-List
                                                                                                           OPTIONAL,
    multicellEDCH-RL-SpecificInformation
                                                MulticellEDCH-RL-SpecificInformation
                                                                                            OPTIONAL.
    iE-Extensions
                                        ProtocolExtensionContainer { { Additional-EDCH-RL-Specific-Information-To-Add-ItemIEs-ExtIEs} } OPTIONAL,
Additional-EDCH-RL-Specific-Information-To-Add-ItemIEs-ExtIEs RNSAP-PROTOCOL-EXTENSION ::=
Additional-EDCH-RL-Specific-Information-To-Modify-List ::= SEQUENCE (SIZE (1..maxNrOfEDCHRLs)) OF Additional-EDCH-RL-Specific-Information-To-
Modify-ItemIEs
Additional-EDCH-RL-Specific-Information-To-Modify-ItemIEs ::=SEQUENCE{
    eDCH-Additional-RL-ID
                                        RL-ID.
    e-AGCH-PowerOffset
                                        E-AGCH-PowerOffset
                                                                                     OPTIONAL,
    e-RGCH-PowerOffset
                                        E-RGCH-PowerOffset
                                                                                     OPTIONAL,
    e-HICH-PowerOffset
                                        E-HICH-PowerOffset
                                                                                    OPTIONAL,
                                                        Additional-EDCH-MAC-d-Flows-Specific-Info-List
    additional-EDCH-MAC-d-Flows-Specific-Info-List
                                                                                                           OPTIONAL,
    multicellEDCH-RL-SpecificInformation
                                                MulticellEDCH-RL-SpecificInformation
                                                                                            OPTIONAL,
                                        ProtocolExtensionContainer { { Additional-EDCH-RL-Specific-Information-To-Modify-ItemIEs-ExtIEs} }
    iE-Extensions
OPTIONAL,
    . . .
Additional-EDCH-RL-Specific-Information-To-Modify-ItemIEs-ExtIES RNSAP-PROTOCOL-EXTENSION ::= {
Additional-EDCH-FDD-Information ::=SEQUENCE{
    hARO-Process-Allocation-Scheduled-2ms-EDCH
                                                    HARO-Process-Allocation-2ms-EDCH
                                                                                                                       OPTIONAL,
    e-DCH-Maximum-Bitrate
                                                    E-DCH-Maximum-Bitrate
                                                                                                                       OPTIONAL,
    e-DCH-Processing-Overload-Level
                                                    E-DCH-Processing-Overload-Level
                                                                                                                       OPTIONAL,
    e-DCH-Min-Set-E-TFCI
                                                    E-TFCI
                                                                                                                       OPTIONAL.
    iE-Extensions
                                        ProtocolExtensionContainer { { Additional-EDCH-FDD-Information-ExtIEs} } OPTIONAL,
    . . .
Additional-EDCH-FDD-Information-ExtIEs RNSAP-PROTOCOL-EXTENSION ::= {
Additional-EDCH-MAC-d-Flows-Specific-Info-List ::= SEQUENCE (SIZE (1..maxNrOfEDCHMACdFlows)) OF Additional-EDCH-MAC-d-Flows-Specific-Info
```

```
Additional-EDCH-MAC-d-Flows-Specific-Info ::= SEQUENCE
    e-DCH-MACdFlow-ID
                                                    EDCH-MACdFlow-ID.
   bindingID
                                                    BindingID
                                                                                                                       OPTIONAL.
    transportLayerAddress
                                                    TransportLayerAddress
                                                                                                                       OPTIONAL.
                                                    ProtocolExtensionContainer { { Additional-EDCH-MAC-d-Flows-Specific-Info-ExtIEs} }
    iE-Extensions
    OPTIONAL,
    . . .
Additional-EDCH-MAC-d-Flows-Specific-Info-ExtIEs
                                                    RNSAP-PROTOCOL-EXTENSION ::= {
Additional-EDCH-MAC-d-Flow-Specific-Information-Response-List::= SEQUENCE (SIZE (1..maxNrOfEDCHMACdFlows)) OF Additional-EDCH-MAC-d-Flows-Specific-
Info-Response
Additional-EDCH-MAC-d-Flows-Specific-Info-Response ::= SEOUENCE {
    e-DCH-MACdFlow-ID
                                            EDCH-MACdFlow-ID,
    bindingID
                                            BindingID
                                                                                                                 OPTIONAL,
    transportLayerAddress
                                            TransportLayerAddress
                                                                                                                 OPTIONAL,
                                            ProtocolExtensionContainer { Additional-EDCH-MAC-d-Flows-Specific-Info-Response-ExtIEs}
    iE-Extensions
    OPTIONAL,
    . . .
Additional-EDCH-MAC-d-Flows-Specific-Info-Response-ExtIEs RNSAP-PROTOCOL-EXTENSION ::= {
Additional-EDCH-Cell-Information-Response-List ::= SEQUENCE (SIZE (1..maxNrOfEDCH-1)) OF Additional-EDCH-FDD-Information-Response-ItemIEs
Additional-EDCH-FDD-Information-Response-ItemIEs
                                                    ::=SEOUENCE{
                                                                             EDCH-Additional-RL-Specific-Information-Response-List,
    eDCH-Additional-RL-Specific-Information-Response
   iE-Extensions
                                    ProtocolExtensionContainer { Additional-EDCH-FDD-Information-Response-ItemIEs-ExtIEs} } OPTIONAL,
Additional-EDCH-FDD-Information-Response-ItemIEs-ExtIEs RNSAP-PROTOCOL-EXTENSION ::= {
EDCH-Additional-RL-Specific-Information-Response-List ::= SEQUENCE (SIZE (1..maxNrOfEDCHRLs)) OF EDCH-Additional-RL-Specific-Information-
Response-ItemIEs
EDCH-Additional-RL-Specific-Information-Response-ItemIEs
                                                            ::=SEQUENCE{
    eDCH-Additional-RL-ID
    received-total-wide-band-power
                                                    Received-total-wide-band-power,
    dL-PowerBalancing-ActivationIndicator
                                                    DL-PowerBalancing-ActivationIndicator OPTIONAL,
    rL-Set-ID
                                                    RL-Set-ID,
    e-DCH-RL-Set-ID
                                                    RL-Set-ID,
    eDCH-FDD-DL-ControlChannelInformation
                                                    EDCH-FDD-DL-ControlChannelInformation,
    dl-CodeInformation
                                                    FDD-DL-CodeInformation,
```

```
additional-EDCH-MAC-d-Flow-Specific-Information-Response-List
                                                                             Additional-EDCH-MAC-d-Flow-Specific-Information-Response-List
    OPTIONAL.
    hARO-Process-Allocation-Scheduled-2ms-EDCH
                                                     HARO-Process-Allocation-2ms-EDCH
                                                                                             OPTIONAL, maxUL-SIR
                                                                                                                                    UL-SIR.
    minUL-SIR
    maximumAllowedULTxPower
                                    MaximumAllowedULTxPower.
    maximumDL-power
                                        DL-Power,
    minimumDL-power
                                        DL-Power,
    primaryScramblingCode
                                    PrimaryScramblingCode
                                                                             OPTIONAL.
    uL-UARFCN
                                    UARFCN
                                                                             OPTIONAL,
    dL-UARFCN
                                    UARFCN
                                                                             OPTIONAL,
    primaryCPICH-Power
                                    PrimaryCPICH-Power,
    pC-Preamble
                                    PC-Preamble,
    primary-CPICH-Usage-For-Channel-Estimation
                                                                 Primary-CPICH-Usage-For-Channel-Estimation
                                                                                                                     OPTIONAL,
    secondary-CPICH-Information
                                        Secondary-CPICH-Information
                                                                                         OPTIONAL.
    f-DPCH-SlotFormat
                                        F-DPCH-SlotFormat
                                                                                     OPTIONAL.
    iE-Extensions
                                    ProtocolExtensionContainer { { EDCH-Additional-RL-Specific-Information-Response-ItemIEs-ExtIEs} } OPTIONAL,
    . . .
EDCH-Additional-RL-Specific-Information-Response-ItemIEs-ExtIEs RNSAP-PROTOCOL-EXTENSION ::= {
Additional-EDCH-Cell-Information-Response-RLReconf-List::= SEQUENCE (SIZE (1..maxNrOfEDCH-1)) OF Additional-EDCH-FDD-Information-Response-RLReconf-
Items
Additional-EDCH-FDD-Information-Response-RLReconf-Items::=SEQUENCE{
    eDCH-Additional-RL-Specific-Information-Response
                                                                             EDCH-Additional-RL-Specific-Information-Response-List
                                                                                                                                       OPTIONAL,
    eDCH-Additional-RL-Specific-Modified-Information-Response
                                                                     EDCH-Additional-RL-Specific-Modified-Information-Response-List
                                                                                                                                       OPTIONAL,
                                                                   Additional-EDCH-FDD-Information-Response-RLReconf-Items-ExtIEs } }
    iE-Extensions
                                    ProtocolExtensionContainer { {
                                                                                                                                       OPTIONAL,
    . . .
Additional-EDCH-FDD-Information-Response-RLReconf-Items-ExtIES RNSAP-PROTOCOL-EXTENSION ::= {
EDCH-Additional-RL-Specific-Modified-Information-Response-List ::= SEQUENCE (SIZE (1..maxNrOfEDCHRLs)) OF EDCH-Additional-RL-Specific-Modified-
Information-Response-ItemIEs
EDCH-Additional-RL-Specific-Modified-Information-Response-ItemIEs
    eDCH-Additional-RL-ID
                                        RL-ID.
    dL-PowerBalancing-UpdatedIndicator
                                                     DL-PowerBalancing-UpdatedIndicator
                                                                                             OPTIONAL,
    eDCH-FDD-DL-ControlChannelInformation
                                                     EDCH-FDD-DL-ControlChannelInformation
                                                                                                 OPTIONAL,
    additional-EDCH-MAC-d-Flow-Specific-Information-Response-List
                                                                             Additional-EDCH-MAC-d-Flow-Specific-Information-Response-List
    OPTIONAL,
    hARO-Process-Allocation-Scheduled-2ms-EDCH
                                                     HARO-Process-Allocation-2ms-EDCH
                                                                                             OPTIONAL.
    maxUL-SIR
                                    UL-SIR
                                                OPTIONAL,
    minUL-SIR
                                    UL-SIR
                                                OPTIONAL,
    maximumDL-power
                                        DL-Power
                                                         OPTIONAL,
    minimumDL-power
                                        DL-Power
                                                         OPTIONAL.
    primary-CPICH-Usage-For-Channel-Estimation
                                                                 Primary-CPICH-Usage-For-Channel-Estimation
                                                                                                                     OPTIONAL,
    secondary-CPICH-Information-Change
                                            Secondary-CPICH-Information-Change
                                                                                         OPTIONAL,
    f-DPCH-SlotFormat
                                        F-DPCH-SlotFormat
                                                                                     OPTIONAL,
```

```
ProtocolExtensionContainer { { EDCH-Additional-RL-Specific-Modified-Information-Response-ItemIEs-ExtIEs} }
    iE-Extensions
OPTIONAL.
    . . .
EDCH-Additional-RL-Specific-Modified-Information-Response-ItemIEs-ExtIEs RNSAP-PROTOCOL-EXTENSION ::= {
Additional-EDCH-Cell-Information-ConfigurationChange-List ::= SEQUENCE (SIZE (1..maxNrOfEDCH-1)) OF Additional-EDCH-ConfigurationChange-Info-
Additional-EDCH-ConfigurationChange-Info-ItemIEs
                                                    ::=SEOUENCE{
    additional-EDCH-UL-DPCH-Information-Modify
                                                                        Additional-EDCH-UL-DPCH-Information-Modify
                                                                                                                       OPTIONAL,
    additional-EDCH-RL-Specific-Information-To-Add
                                                                        Additional-EDCH-RL-Specific-Information-To-Add-List
                                                                                                                                OPTIONAL.
    additional-EDCH-RL-Specific-Information-To-Modify
                                                                        Additional-EDCH-RL-Specific-Information-To-Modify-List OPTIONAL,
                                                                        Additional-EDCH-FDD-Information OPTIONAL,
    additional-EDCH-FDD-Information-To-Modify
    additional-EDCH-F-DPCH-Information-Modify
                                                                        Additional-EDCH-F-DPCH-Information OPTIONAL,
    multicellEDCH-Information
                                                                        MulticellEDCH-Information OPTIONAL,
    iE-Extensions
                                    ProtocolExtensionContainer { Additional-EDCH-ConfigurationChange-Info-ItemIEs-ExtIEs} } OPTIONAL,
Additional-EDCH-ConfigurationChange-Info-ItemIEs-ExtIEs RNSAP-PROTOCOL-EXTENSION ::= {
    . . .
Additional-EDCH-UL-DPCH-Information-Modify
                                                ::=SEQUENCE{
    ul-ScramblingCode
                                            UL-ScramblingCode
                                                                OPTIONAL,
    ul-SIR-Target
                                                                OPTIONAL,
                                            ProtocolExtensionContainer { { Additional-EDCH-UL-DPCH-Information-Modify-ExtIEs} } OPTIONAL,
    iE-Extensions
    . . .
Additional-EDCH-UL-DPCH-Information-Modify-ExtIEs RNSAP-PROTOCOL-EXTENSION ::= {
Additional-EDCH-Cell-Information-Removal-List ::= SEQUENCE (SIZE (1..maxNrOfEDCH-1)) OF Additional-EDCH-Cell-Information-Removal-Info-ItemIEs
Additional-EDCH-Cell-Information-Removal-Info-ItemIEs
                                                        ::=SEOUENCE{
    rL-on-Secondary-UL-Frequency
                                                            RL-on-Secondary-UL-Frequency,
                                    ProtocolExtensionContainer { { Additional-EDCH-Cell-Information-Removal-Info-ItemIEs-ExtIEs} } OPTIONAL,
    iE-Extensions
    . . .
Additional-EDCH-Cell-Information-Removal-Info-ItemIEs-ExtIEs
                                                                RNSAP-PROTOCOL-EXTENSION ::=
RL-on-Secondary-UL-Frequency ::= ENUMERATED {
    remove,
    . . .
```

```
Additional-EDCH-FDD-Update-Information ::=SEQUENCE{
        hARO-Process-Allocation-Scheduled-2ms-EDCH
                                                                                                                                               HARO-Process-Allocation-2ms-EDCH
                                                                                                                                                                                                                                            OPTIONAL.
         additional-EDCH-DL-Control-Channel-Change-Information
                                                                                                                                               Additional-EDCH-DL-Control-Channel-Change-Information-List
                                                                                                                                                                                                                                                                                        OPTIONAL.
        iE-Extensions
                                                                           ProtocolExtensionContainer { Additional-EDCH-FDD-Update-Information-ExtIEs} } OPTIONAL,
         . . .
Additional-EDCH-FDD-Update-Information-ExtIEs RNSAP-PROTOCOL-EXTENSION ::= {
Additional-EDCH-DL-Control-Channel-Channel-Channel-Channel-Channel-Channel-Channel-Channel-Channel-Channel-Channel-Channel-Channel-Channel-Channel-Channel-Channel-Channel-Channel-Channel-Channel-Channel-Channel-Channel-Channel-Channel-Channel-Channel-Channel-Channel-Channel-Channel-Channel-Channel-Channel-Channel-Channel-Channel-Channel-Channel-Channel-Channel-Channel-Channel-Channel-Channel-Channel-Channel-Channel-Channel-Channel-Channel-Channel-Channel-Channel-Channel-Channel-Channel-Channel-Channel-Channel-Channel-Channel-Channel-Channel-Channel-Channel-Channel-Channel-Channel-Channel-Channel-Channel-Channel-Channel-Channel-Channel-Channel-Channel-Channel-Channel-Channel-Channel-Channel-Channel-Channel-Channel-Channel-Channel-Channel-Channel-Channel-Channel-Channel-Channel-Channel-Channel-Channel-Channel-Channel-Channel-Channel-Channel-Channel-Channel-Channel-Channel-Channel-Channel-Channel-Channel-Channel-Channel-Channel-Channel-Channel-Channel-Channel-Channel-Channel-Channel-Channel-Channel-Channel-Channel-Channel-Channel-Channel-Channel-Channel-Channel-Channel-Channel-Channel-Channel-Channel-Channel-Channel-Channel-Channel-Channel-Channel-Channel-Channel-Channel-Channel-Channel-Channel-Channel-Channel-Channel-Channel-Channel-Channel-Channel-Channel-Channel-Channel-Channel-Channel-Channel-Channel-Channel-Channel-Channel-Channel-Channel-Channel-Channel-Channel-Channel-Channel-Channel-Channel-Channel-Channel-Channel-Channel-Channel-Channel-Channel-Channel-Channel-Channel-Channel-Channel-Channel-Channel-Channel-Channel-Channel-Channel-Channel-Channel-Channel-Channel-Channel-Channel-Channel-Channel-Channel-Channel-Channel-Channel-Channel-Channel-Channel-Channel-Channel-Channel-Channel-Channel-Channel-Channel-Channel-Channel-Channel-Channel-Channel-Channel-Channel-Channel-Channel-Channel-Channel-Channel-Channel-Channel-Channel-Channel-Channel-Channel-Channel-Channel-Channel-Channel-Channel-Channel-Channel-Channel-Channel-Channel-Channel-Channel-Channel-Channel-Channel-Channel-Channel-Channel-Channel-Channel-Cha
Info-ItemIEs
Additional-EDCH-DL-Control-Channel-Change-Info-ItemIEs ::=SEQUENCE{
         eDCH-Additional-RL-ID
                                                                                    RL-ID,
                                                                                    ProtocolExtensionContainer { { Additional-EDCH-DL-Control-Channel-Channel-Info-ItemIEs-ExtIEs} } OPTIONAL,
        iE-Extensions
         . . .
Additional-EDCH-DL-Control-Channel-Change-Info-ItemIEs-ExtIES RNSAP-PROTOCOL-EXTENSION ::= {
AdditionalPreferredFrequency ::= SEOUENCE (SIZE (1..maxNrOfAddFreq)) OF AdditionalPreferredFrequencyItem
AdditionalPreferredFrequencyItem ::= SEQUENCE {
        dL-UARFCN
         correspondingCells
                                                                            CorrespondingCells,
        iE-Extensions
                                                                           ProtocolExtensionContainer { { AdditionalPreferredFrequencyItem-ExtIEs} } OPTIONAL,
AdditionalPreferredFrequencyItem-ExtIEs RNSAP-PROTOCOL-EXTENSION ::= {
AdjustmentPeriod
                                                          ::= INTEGER (1..256)
-- Unit Frame
AffectedUEInformationForMBMS
                                                                   ::= SEQUENCE (SIZE (1..maxNrOfUEs)) OF S-RNTI
AllocationRetentionPriority ::= SEQUENCE {
                                                                   PriorityLevel,
        priorityLevel
        pre-emptionCapability
                                                                   Pre-emptionCapability,
                                                                  Pre-emptionVulnerability,
        pre-emptionVulnerability
                                                          ProtocolExtensionContainer { {AllocationRetentionPriority-ExtIEs} } OPTIONAL,
        iE-Extensions
AllocationRetentionPriority-ExtIEs RNSAP-PROTOCOL-EXTENSION ::= {
```

```
Allowed-Rate-Information ::= SEQUENCE {
    allowed-UL-Rate Allowed-Rate OPTIONAL,
                   Allowed-Rate OPTIONAL,
   allowed-DL-Rate
                        ProtocolExtensionContainer { {Allowed-Rate-Information-ExtIEs} } OPTIONAL,
   iE-Extensions
Allowed-Rate-Information-ExtIEs RNSAP-PROTOCOL-EXTENSION ::= {
                     ::= INTEGER (1..maxNrOfTFs)
Allowed-Rate
-- "1": TFI 0, "2": TFI 1, "3": TFI 2, ...
AllowedQueuingTime
                         ::= INTEGER (1..60)
-- seconds
AlphaValue
                         ::= INTEGER (0..8)
-- Actual value = Alpha / 8
AlternativeFormatReportingIndicator ::= ENUMERATED {
  alternativeFormatAllowed,...
Angle-Of-Arrival-Value-LCR ::= SEQUENCE {
                         AOA-LCR,
    aOA-LCR-Accuracy-Class AOA-LCR-Accuracy-Class,
   iE-Extensions ProtocolExtensionContainer { {Angle-Of-Arrival-Value-LCR-ExtIEs} } OPTIONAL,
Angle-Of-Arrival-Value-LCR-ExtIEs RNSAP-PROTOCOL-EXTENSION ::= {
AOA-LCR ::= INTEGER (0..719)
-- Angle Of Arrival for 1.28Mcps TDD
AOA-LCR-Accuracy-Class ::= ENUMERATED {a,b,c,d,e,f,g,h,...}
AntennaColocationIndicator ::= ENUMERATED {
   co-located.
BadSatellites ::= SEQUENCE {
    badSatelliteInformation
                               SEQUENCE (SIZE (1..maxNoSat)) OF
       SEQUENCE {
           badSAT-ID
                                      SAT-ID,
```

```
ProtocolExtensionContainer { { BadSatelliteInformation-ExtIEs} }
            iE-Extensions
                                                                                                              OPTIONAL,
                                ProtocolExtensionContainer { { BadSatellites-ExtIEs} }
    iE-Extensions
                                                                                             OPTIONAL,
BadSatelliteInformation-ExtIEs RNSAP-PROTOCOL-EXTENSION ::= {
BadSatellites-ExtIEs RNSAP-PROTOCOL-EXTENSION ::= {
Band-Indicator ::= ENUMERATED {
    dcs1800Band,
    pcs1900Band,
    . . .
BCC ::= BIT STRING (SIZE (3))
BCCH-ARFCN ::= INTEGER (0..1023)
BetaCD ::= INTEGER (0..15)
BindingID
                        ::= OCTET STRING (SIZE (1..4,...))
-- If the Binding ID includes an UDP port, the UDP port is included in octet 1 and 2.
                       ::= INTEGER (-63..0)
-- Step 0.1 (Range -6.3..0). It is the Log10 of the BLER
SCTD-Indicator ::= ENUMERATED {
    active,
    inactive
BSIC ::= SEQUENCE
    nCC
                NCC,
                BCC
    bCC
BundlingModeIndicator ::= ENUMERATED {
    bundling,
    no-bundling
BurstModeParameters ::= SEQUENCE {
    burstStart
                 INTEGER (0..15),
    burstLength
                    INTEGER (10..25),
    burstFreq
                    INTEGER (1..16),
    iE-Extensions
                                ProtocolExtensionContainer { { BurstModeParameters-ExtIEs} }
                                                                                                   OPTIONAL,
    . . .
```

```
BurstModeParameters-ExtIEs RNSAP-PROTOCOL-EXTENSION ::= {
-- C
Cause ::= CHOICE {
    radioNetwork
                        CauseRadioNetwork,
    transport
                        CauseTransport,
                        CauseProtocol,
    protocol
    misc
                        CauseMisc,
CauseMisc ::= ENUMERATED {
    control-processing-overload,
    hardware-failure,
    om-intervention,
    not-enough-user-plane-processing-resources,
    unspecified,
    . . .
CauseProtocol ::= ENUMERATED {
    transfer-syntax-error,
    abstract-syntax-error-reject,
    abstract-syntax-error-ignore-and-notify,
    message-not-compatible-with-receiver-state,
    semantic-error,
    unspecified,
    abstract-syntax-error-falsely-constructed-message,
CauseRadioNetwork ::= ENUMERATED {
    unknown-C-ID,
    cell-not-available,
    power-level-not-supported,
    ul-scrambling-code-already-in-use,
    dl-radio-resources-not-available,
    ul-radio-resources-not-available,
    measurement-not-supported-for-the-object,
    combining-resources-not-available,
    combining-not-supported,
    reconfiguration-not-allowed,
    requested-configuration-not-supported,
    synchronisation-failure,
    requested-tx-diversity-mode-not-supported,
    measurement-temporaily-not-available,
    unspecified,
    invalid-CM-settings,
    reconfiguration-CFN-not-elapsed,
```

```
number-of-DL-codes-not-supported,
dedicated-transport-channel-type-not-supported,
dl-shared-channel-type-not-supported,
ul-shared-channel-type-not-supported,
common-transport-channel-type-not-supported,
ul-spreading-factor-not-supported,
dl-spreading-factor-not-supported,
cm-not-supported,
transaction-not-supported-by-destination-node-b,
rl-already-activated-or-alocated,
number-of-UL-codes-not-supported,
cell-reserved-for-operator-use,
dpc-mode-change-not-supported,
information-temporarily-not-available,
information-provision-not-supported-for-the-object,
power-balancing-status-not-compatible,
delayed-activation-not-supported,
rl-timing-adjustment-not-supported,
unknown-RNTI,
measurement-repetition-rate-not-compatible,
ue-not-capable-of-support,
f-dpch-not-supported,
e-dch-not-supported,
continuous-packet-connectivity-dtx-drx-operation-not-supported,
continuous-packet-connectivity-hs-scch-less-operation-not-supported,
mimo-not-supported,
e-dch-tti2ms-not-supported,
continuous-packet-connectivity-DTX-DRX-operation-not-available,
continuous-packet-connectivity-UE-DTX-Cycle-not-available,
mimo-not-available,
sixteenQAM-UL-not-Supported,
hSDSCH-MACdPDU-SizeFormatNotSupported,
f-dpch-slot-format-operation-not-supported,
e-DCH-MACdPDU-SizeFormat-not-available,
e-DPCCH-Power-Boosting-not-supported,
trelocprep-expiry,
directed-retry,
no-Iu-CS-UP-relocation,
reduce-load-in-serving-cell,
relocation-cancelled,
relocation-desirable-for-radio-reasons.
resource-optimisation-relocation,
time-critical-relocation,
traffic-load-in-the-target-cell-higher-than-in-the-source-cell,
sixtvfourOAM-DL-and-MIMO-Combined-not-available,
multi-Cell-operation-not-available.
multi-Cell-operation-not-supported,
semi-Persistent-scheduling-not-supported,
continuous-Packet-Connectivity-DRX-not-supported,
continuous-Packet-Connectivity-DRX-not-available,
enhanced-relocation-not-supported,
relocation-not-supported-due-to-PUESBINE-feature,
relocation-failure-in-target-RNC,
```

```
relocation-target-not-allowed,
    requested-ciphering-and-or-integrity-protection-algorithms-not-supported,
    sixtyfourOAM-DL-and-MIMO-Combined-not-supported.
    tx-diversity-for-mimo-on-DL-control-channels-not-available,
    single-Stream-MIMO-not-supported,
    single-Stream-MIMO-not-available,
    multi-Cell-operation-with-MIMO-not-supported,
    multi-Cell-operation-with-MIMO-not-available,
    multi-Cell-EDCH-operation-not-supported,
    multi-Cell-EDCH-operation-not-available,
    multi-Cell-operation-with-Single-Stream-MIMO-not-supported,
    multi-Cell-operation-with-Single-Stream-MIMO-not-available,
    cellSpecificTxDiversityHandlingForMultiCellOperationNotAvailable,
    cellSpecificTxDiversityHandlingForMultiCellOperationNotSupported
CauseTransport ::= ENUMERATED
    transport-resource-unavailable,
    unspecified,
    . . .
CellCapabilityContainer-FDD ::= BIT STRING (SIZE (32))
-- First bit: Flexible Hard Split Support Indicator
-- Second bit: Delayed Activation Support Indicator
-- Third bit: HS-DSCH Support Indicator
-- Fourth bit: DSCH Support Indicator
-- Fifth bit: F-DPCH Support Indicator
-- sixth bit: E-DCH Support Indicator
-- Seventh bit: E-DCH TTI2ms Support Indicator
-- Eighth bit: E-DCH 2sf2and2sf4 and all inferior SFs Support Indicator
-- Ninth bit: E-DCH 2sf2 and all inferior SFs Support Indicator
-- Tenth bit: E-DCH 2sf4 and all inferior SFs Support Indicator
-- Eleventh bit: E-DCH sf4 and all inferior SFs Support Indicator
-- Twelveth bit: E-DCH sf8 and all inferior SFs Support Indicator
-- Thirteenth bit: E-DCH HARQ IR Combining Support Indicator
-- Fourteenth bit: E-DCH HARO Chase Combining Support Indicator
-- Fifteenth bit: Continuous Packet Connectivity DTX-DRX Support Indicator
-- Sixteenth bit: Continuous Packet Connectivity HS-SCCH less Support Indicator
-- Seventeenth bit: MIMO Support Indicator
-- Eighteenth bit: SixteenQAM UL Support Indicator
-- Nineteenth bit: Flexible MAC-d PDU Size Support Indicator
-- Twentieth bit: F-DPCH Slot Format Support Indicator
-- Twentvfirst bit: SixtvfourOAM DL Support Indicator
-- Twentysecond bit: Flexible E-DCH MAC-d PDU Size Support Indicator
-- Twentythird bit: E-DPCCH Power Boosting Support Indicator
-- Twentyfourth bit: SixtyfourQAM DL and MIMO Combined Support Indicator
-- Twentyfifth bit: Multi Cell Support Indicator Support Indicator
-- Twentysixth bit: MBMS Support Indicator
-- Twentyseventh bit: DRNS Support STTD on DL ctrl ch when the RL is in MIMO P-CPICH + S-CPICH cell
-- Twentyeighth bit: Dual Band Support Indicator
-- Twentyninth bit: Single Stream MIMO Support Indicator
-- Thirtieth bit: Preferred Precoding Weight Set Restriction Support Indicator
```

```
-- Note that undefined bits are considered as a spare bit and spare bits shall be set to 0 by the transmitter and shall be ignored by the receiver.
CellCapabilityContainerExtension-FDD ::= BIT STRING (SIZE (128))
-- First bit: Cell Specific Tx Diversity Handling For Multi Cell Operation Support Indicator
-- Second bit: Multi Cell and MIMO Support Indicator
-- Third bit: Multi Cell and Single Stream MIMO Support Indicator
-- Fourth bit: Multi Cell E-DCH Support Indicator
-- Fifth bit: Separate Jub Transport Bearer Support Indicator
-- Sixth bit: E-DCH UL Flow Multiplexing Support Indicator
-- Note that undefined bits are considered as a spare bit and spare bits shall be set to 0 by the transmitter and shall be ignored by the receiver.
CellCapabilityContainer-TDD ::= BIT STRING (SIZE (32))
-- First bit: Delayed Activation Support Indicator
-- Second bit: HS-DSCH Support Indicator
-- Third bit: DSCH Support Indicator
-- The fourth bit: Flexible MAC-d PDU Size Support Indicator
-- Fifth bit: MBMS Support Indicator
-- Note that undefined bits are considered as a spare bit and spare bits shall be set to 0 by the transmitter and shall be ignored by the receiver.
CellCapabilityContainer-TDD-LCR ::= BIT STRING (SIZE (32))
-- First bit: Delayed Activation Support Indicator
-- Second bit: HS-DSCH Support Indicator
-- Third bit: DSCH Support Indicator
-- The fourth bit: Flexible MAC-d PDU Size Support Indicator
-- Note that undefined bits are considered as a spare bit and spare bits shall be set to 0 by the transmitter and shall be ignored by the receiver.
CellCapabilityContainer-TDD768 ::= BIT STRING (SIZE (32))
-- First bit: Delayed Activation Support Indicator
-- Second bit: HS-DSCH Support Indicator
-- Third bit: DSCH Support Indicator
-- The fourth bit: Flexible MAC-d PDU Size Support Indicator
-- Note that undefined bits are considered as a spare bit and spare bits shall be set to 0 by the transmitter and shall be ignored by the receiver.
C-ID
                      ::= INTEGER (0..65535)
CCTrCH-ID
                      ::= INTEGER (0..15)
Cell-Capacity-Class-Value ::= SEQUENCE {
       uplinkCellCapacityClassValue
                                            INTEGER (1..100,...),
       downlinkCellCapacityClassValue
                                            INTEGER (1..100,...)
CellIndividualOffset ::= INTEGER (-20..20)
CellListValiditvIndicator ::= ENUMERATED {
    ignoreSecondaryServingCellList,
    ignoreDualBandSecondaryServingCellList,
    ignoreBoth
CellParameterID
                          ::= INTEGER (0..127,...)
```

```
CellPortionID ::= INTEGER (0..63,...)
CellPortionLCRID ::= INTEGER (0..255,...)
CFN
                 ::= INTEGER (0..255)
CGI ::= SEQUENCE {
   lai
               SEQUENCE {
       pLMN-Identity PLMN-Identity,
       1AC
                       LAC,
       iE-Extensions
                               ProtocolExtensionContainer { {LAI-ExtIEs} } OPTIONAL,
        . . .
    сI
                   CI,
                           ProtocolExtensionContainer { {CGI-ExtIEs} } OPTIONAL
    iE-Extensions
LAI-ExtIEs RNSAP-PROTOCOL-EXTENSION ::= {
CGI-ExtIEs RNSAP-PROTOCOL-EXTENSION ::= {
ChannelCodingType ::= ENUMERATED {
    no-codingTDD,
    convolutional-coding,
    turbo-coding,
ChipOffset
                     ::= INTEGER (0..38399)
CI
                 ::= OCTET STRING (SIZE (2))
ClosedLoopMode1-SupportIndicator
                                 ::= ENUMERATED {
    closedLoop-Mode1-Supported,
    closedLoop-Model-not-Supported
Closedlooptimingadjustmentmode ::= ENUMERATED {
    adj-1-slot,
    adj-2-slot,
CodingRate ::= ENUMERATED {
    half,
    third,
    . . .
```

```
CommonMeasurementAccuracy ::= CHOICE {
    tUTRANGPSMeasurementAccuracyClass
                                            TUTRANGPSAccuracyClass,
    tUTRANGANSSMeasurementAccuracyClass
                                            TUTRANGANSSAccuracyClass
CommonMeasurementType ::= ENUMERATED {
    uTRAN-GPS-timing-of-cell-frames-for-UE-Positioning,
    sFN-SFN-observerd-time-difference,
    transmitted-carrier-power,
    received-total-wide-band-power,
    uplink-timeslot-iscp,
    . . . ,
    rT-load,
    nRT-load-Information,
    upPTSInterference,
    uTRAN-GANSS-timing-of-cell-frames-for-UE-Positioning
-- For measurements on the Iur-g interface, only load, RT Load and NRT Load information are requested.
CommonMeasurementValue ::= CHOICE {
    tUTRANGPSMeasurementValueInformation
                                            TUTRANGPSMeasurementValueInformation,
    sFNSFNMeasurementValueInformation
                                            SFNSFNMeasurementValueInformation.
    loadValue
                                            LoadValue,
    transmittedCarrierPowerValue
                                            INTEGER (0..100),
    receivedTotalWideBandPowerValue
                                            INTEGER (0..621),
    uplinkTimeslotISCPValue
                                            UL-TimeslotISCP,
                                            Extension-CommonMeasurementValue
    extension-CommonMeasurementValue
Extension-CommonMeasurementValue
                                    ::= ProtocolIE-Single-Container {{ Extension-CommonMeasurementValueIE }}
Extension-CommonMeasurementValueIE RNSAP-PROTOCOL-IES ::= {
      ID id-RTLoadValue
                                                         CRITICALITY ignore TYPE RTLoadValue
                                                                                                                           PRESENCE mandatory
      ID id-NRTLoadInformationValue
                                                         CRITICALITY ignore TYPE NRTLoadInformationValue
                                                                                                                           PRESENCE mandatory
      ID id-UpPTSInterferenceValue
                                                         CRITICALITY reject TYPE UppTSInterferenceValue
                                                                                                                           PRESENCE mandatory } |
     ID id-TUTRANGANSSMeasurementValueInformation
                                                         CRITICALITY reject TYPE TUTRANGANSSMeasurementValueInformation PRESENCE mandatory
-- For measurements on the Iur-g interface, only load, RT Load and NRT Load values are reported.
CommonMeasurementValueInformation ::= CHOICE {
    measurementAvailable
                                CommonMeasurementAvailable,
    measurementnotAvailable
CommonMeasurementAvailable::= SEQUENCE {
    commonMeasurementValue
                                CommonMeasurementValue,
                                    ProtocolExtensionContainer { { CommonMeasurementAvailableItem-ExtIEs} }
    iE-Extensions
                                                                                                                  OPTIONAL,
    . . .
```

```
CommonMeasurementAvailableItem-ExtIEs RNSAP-PROTOCOL-EXTENSION ::= {
CongestionCause ::= ENUMERATED {
    uTRAN-dynamic-resources,
    uTRAN-semistatic-resources.
CommonTransportChannelResourcesInitialisationNotRequired ::= ENUMERATED
    not-Required
Common-EDCH-MAC-d-Flow-Specific-InformationFDD ::= SEOUENCE (SIZE (1..maxNrOfEDCHMACdFlows)) OF Common-EDCH-MAC-d-Flow-Specific-InformationFDDItem
Common-EDCH-MAC-d-Flow-Specific-InformationFDDItem ::= SEQUENCE {
    common-EDCH-MACdFlow-ID
                                                    EDCH-MACdFlow-ID,
    maximum-Number-of-Retransmissions-For-E-DCH
                                                    MaxNr-Retransmissions-EDCH,
    eDCH-HARQ-PO-FDD
                                                    E-DCH-HARQ-PO-FDD,
    eDCH-MACdFlow-Multiplexing-List
                                                    E-DCH-MACdFlow-Multiplexing-List
                                                                                                            OPTIONAL,
    common-E-DCHLogicalChannelInformation
                                                    Common-E-DCH-LogicalChannelInformation,
                                                    ProtocolExtensionContainer { { Common-EDCH-MAC-d-Flow-Specific-InformationFDDItem-ExtIEs} }
    iE-Extensions
           OPTIONAL,
Common-EDCH-MAC-d-Flow-Specific-InformationFDDItem-ExtIEs RNSAP-PROTOCOL-EXTENSION ::= {
Common-EDCH-MAC-d-Flow-Specific-InformationLCR ::= SEQUENCE (SIZE (1..maxNrOfEDCHMACdFlowsLCR)) OF Common-EDCH-MAC-d-Flow-Specific-
InformationItemLCR
Common-EDCH-MAC-d-Flow-Specific-InformationItemLCR ::= SEQUENCE {
    common-EDCH-MACdFlow-ID-LCR
                                                    EDCH-MACdFlow-ID-LCR,
    maximum-Number-of-Retransmissions-For-E-DCH
                                                    MaxNr-Retransmissions-EDCH,
    eDCH-HARO-PO-TDD
                                                    E-DCH-HARO-PO-TDD,
    eDCH-MACdFlow-Multiplexing-List
                                                    E-DCH-MACdFlow-Multiplexing-List
                                                                                                            OPTIONAL,
    common-E-DCHLogicalChannelInformation
                                                    Common-E-DCH-LogicalChannelInformation,
                                                    ProtocolExtensionContainer { { Common-EDCH-MAC-d-Flow-Specific-InformationItemLCR-ExtIEs} }
    iE-Extensions
           OPTIONAL,
    . . .
Common-EDCH-MAC-d-Flow-Specific-InformationItemLCR-ExtIEs RNSAP-PROTOCOL-EXTENSION ::= {
Common-E-DCH-LogicalChannelInformation ::= SEQUENCE (SIZE (1..maxNoOfLogicalChannels)) OF Common-E-DCH-LogicalChannelInformationItem
Common-E-DCH-LogicalChannelInformationItem ::= SEQUENCE {
```

```
logicalChannelId
                                    LogicalChannelID,
    maximumMACdPDU-SizeExtended
                                    MAC-PDU-SizeExtended
    iE-Extensions
                                    ProtocolExtensionContainer { { Common-E-DCH-LogicalChannelInformationItem-ExtIEs } }
                                                                                                                                 OPTIONAL.
Common-E-DCH-LogicalChannelInformationItem-ExtIEs RNSAP-PROTOCOL-EXTENSION ::= {
Common-EDCH-Support-Indicator ::= NULL
Continuous-Packet-Connectivity-DTX-DRX-Information ::= SEQUENCE {
                                                UE-DTX-DRX-Offset,
    uE-DTX-DRX-Offset
    enabling-Delay
                                                Enabling-Delay,
    dTX-Information
                                                DTX-Information,
    dRX-Information
                                                DRX-Information
                                                                                         OPTIONAL,
    iE-Extensions
                                                ProtocolExtensionContainer { { Continuous-Packet-Connectivity-DTX-DRX-Information-ExtIEs } }
    OPTIONAL,
    . . .
Continuous-Packet-Connectivity-DTX-DRX-Information-ExtIEs RNSAP-PROTOCOL-EXTENSION ::= {
Continuous-Packet-Connectivity-DTX-DRX-Information-to-Modify ::= SEQUENCE {
    uE-DTX-DRX-Offset
                                                UE-DTX-DRX-Offset
                                                                                         OPTIONAL,
    enabling-Delay
                                                Enabling-Delay
                                                                                         OPTIONAL,
    dTX-Information-to-Modify
                                                DTX-Information-to-Modify
                                                                                         OPTIONAL,
    dRX-Information-to-Modify
                                                DRX-Information-to-Modify
                                                                                         OPTIONAL,
    iE-Extensions
                                                ProtocolExtensionContainer { Continuous-Packet-Connectivity-DTX-DRX-Information-to-Modify-ExtIEs
           OPTIONAL,
    . . .
Continuous-Packet-Connectivity-DTX-DRX-Information-to-Modify-ExtIEs RNSAP-PROTOCOL-EXTENSION ::= {
Continuous-Packet-Connectivity-HS-SCCH-Less-Information ::= SEQUENCE (SIZE (1..maxNrOfHS-DSCHTBSs-HS-SCCHless)) OF Continuous-Packet-Connectivity-
HS-SCCH-Less-InformationItem
Continuous-Packet-Connectivity-HS-SCCH-Less-InformationItem ::= SEQUENCE {
    transport-Block-Size-Index
                                            Transport-Block-Size-Index,
                                            HSPDSCH-Second-Code-Support,
    hSPDSCH-Second-Code-Support
                                            ProtocolExtensionContainer { { Continuous-Packet-Connectivity-HS-SCCH-Less-InformationItem-ExtIEs } }
    iE-Extensions
           OPTIONAL,
    . . .
Continuous-Packet-Connectivity-HS-SCCH-Less-InformationItem-ExtIEs RNSAP-PROTOCOL-EXTENSION ::= {
```

```
Continuous-Packet-Connectivity-HS-SCCH-Less-Information-Response ::= SEQUENCE {
    hSPDSCH-First-Code-Index
                                            HSPDSCH-First-Code-Index,
   hSPDSCH-Second-Code-Index
                                            HSPDSCH-Second-Code-Index
                                                                                     OPTIONAL.
                                            ProtocolExtensionContainer { { Continuous-Packet-Connectivity-HS-SCCH-Less-Information-Response-ExtIEs
    iE-Extensions
           OPTIONAL,
    . . .
Continuous-Packet-Connectivity-HS-SCCH-Less-Information-Response-ExtIEs RNSAP-PROTOCOL-EXTENSION ::= {
CorrespondingCells ::= SEQUENCE (SIZE (1..maxNrOfCellsPerFreq)) OF C-ID
CoverageIndicator ::= ENUMERATED {
    overlap,
    covers,
    containedIn,
CPC-Information ::= SEQUENCE {
    continuous-Packet-Connectivity-DTX-DRX-Information
                                                                            Continuous-Packet-Connectivity-DTX-DRX-Information
    OPTIONAL,
    continuous-Packet-Connectivity-DTX-DRX-Information-to-Modify
                                                                             Continuous-Packet-Connectivity-DTX-DRX-Information-to-Modify
    OPTIONAL,
                                                                             Continuous-Packet-Connectivity-HS-SCCH-Less-Information
    continuous-Packet-Connectivity-HS-SCCH-Less-Information
    OPTIONAL,
                                                                             ProtocolExtensionContainer { { CPC-Information-ExtIEs} }
    iE-Extensions
   OPTIONAL,
CPC-Information-ExtIEs RNSAP-PROTOCOL-EXTENSION ::= {
    {ID id-Continuous-Packet-Connectivity-HS-SCCH-Less-Deactivate-Indicator
                                                                                     CRITICALITY reject
                                                                                                                 EXTENSION Continuous-Packet-
Connectivity-HS-SCCH-less-Deactivate-Indicator
                                                        PRESENCE optional },
Continuous-Packet-Connectivity-HS-SCCH-less-Deactivate-Indicator ::= NULL
Counting-Information ::= SEQUENCE ( SIZE (1..maxNrOfFDDNeighboursPerRNC,...)) OF Counting-Information-List
Counting-Information-List ::= SEQUENCE {
                                        C-ID,
    c-ID
    counting-Result
                                        Counting-Result,
    iE-Extensions
                                        ProtocolExtensionContainer { { Counting-Information-List-ExtIEs} } OPTIONAL,
```

```
Counting-Information-List-ExtIEs RNSAP-PROTOCOL-EXTENSION ::= {
Counting-Result ::= INTEGER (0..63)
CRC-Size
                        ::= ENUMERATED {
   v0,
    v8,
   v12.
    v16.
   v24.
    . . .
CriticalityDiagnostics ::= SEQUENCE {
    procedureID
                                    ProcedureID
                                                            OPTIONAL,
    triggeringMessage
                                    TriggeringMessage
                                                            OPTIONAL,
    procedureCriticality
                                    Criticality
                                                            OPTIONAL,
    transactionID
                                    TransactionID
                                                            OPTIONAL,
    iEsCriticalityDiagnostics
                                    CriticalityDiagnostics-IE-List OPTIONAL,
                                    ProtocolExtensionContainer { {CriticalityDiagnostics-ExtIEs} } OPTIONAL,
   iE-Extensions
CriticalityDiagnostics-ExtIEs RNSAP-PROTOCOL-EXTENSION ::= {
CriticalityDiagnostics-IE-List ::= SEQUENCE (SIZE (1..maxNrOfErrors)) OF
    SEQUENCE {
       iECriticality
                                Criticality,
       iE-ID
                                ProtocolIE-ID
                                RepetitionNumber0
       repetitionNumber
                                                        OPTIONAL,
                                ProtocolExtensionContainer { {CriticalityDiagnostics-IE-List-ExtIEs} } OPTIONAL,
       iE-Extensions
CriticalityDiagnostics-IE-List-ExtIEs RNSAP-PROTOCOL-EXTENSION ::= {
   ID id-MessageStructure
                                CRITICALITY ignore
                                                        EXTENSION MessageStructure
                                                                                         PRESENCE optional }|
   ID id-TypeOfError
                                CRITICALITY ignore
                                                        EXTENSION TypeOfError
                                                                                         PRESENCE mandatory },
MessageStructure ::= SEQUENCE (SIZE (1..maxNrOfLevels)) OF
    SEOUENCE {
                                ProtocolIE-ID,
       iE-ID
       repetitionNumber
                                RepetitionNumber1
                                                        OPTIONAL,
       iE-Extensions
                                ProtocolExtensionContainer { {MessageStructure-ExtIEs} } OPTIONAL,
```

```
MessageStructure-ExtIEs RNSAP-PROTOCOL-EXTENSION ::= {
CN-CS-DomainIdentifier ::= SEQUENCE {
    pLMN-Identity
                       PLMN-Identity,
    1AC
    iE-Extensions
                       ProtocolExtensionContainer { {CN-CS-DomainIdentifier-ExtIEs} } OPTIONAL
CN-CS-DomainIdentifier-ExtIEs RNSAP-PROTOCOL-EXTENSION ::= {
CN-PS-DomainIdentifier ::= SEQUENCE {
    pLMN-Identity
                       PLMN-Identity,
    lAC
                        LAC,
                       ProtocolExtensionContainer { {CN-PS-DomainIdentifier-ExtIEs} } OPTIONAL
    iE-Extensions
CN-PS-DomainIdentifier-ExtIEs RNSAP-PROTOCOL-EXTENSION ::= {
CNDomainType
               ::= ENUMERATED {
    cs-domain,
   ps-domain,
   i-care,
-- See in [16]
CQI-DTX-Timer ::= ENUMERATED {v0, v1, v2, v4, v8, v16, v32, v64, v128, v256, v512, infinity}
    -- Unit subframe
ControlGAP ::= INTEGER (1..255)
COI-Feedback-Cycle ::= ENUMERATED {v0, v2, v4, v8, v10, v20, v40, v80, v160,..., v16, v32, v64}
CQI-Power-Offset ::= INTEGER (0..8,...)
-- According to mapping in ref. [21] subclause 4.2.1
CQI-RepetitionFactor ::= INTEGER (1..4,...)
-- Step: 1
C-RNTI
                       ::= INTEGER (0..65535)
CodeRate ::= INTEGER (0..63)
CodeRate-short ::= INTEGER (0..10)
CPC-InformationLCR ::= SEQUENCE {
```

```
continuousPacketConnectivity-DRX-InformationLCR
                                                                     ContinuousPacketConnectivity-DRX-InformationLCR
                                                                                                                                    OPTIONAL,
    continuousPacketConnectivity-DRX-Information-to-Modify-LCR
                                                                     ContinuousPacketConnectivity-DRX-Information-to-Modify-LCR
                                                                                                                                    OPTIONAL,
    hS-DSCH-Semi-PersistentScheduling-Information-LCR
                                                                     HS-DSCH-Semi-PersistentScheduling-Information-LCR
                                                                                                                                    OPTIONAL.
    hS-DSCH-Semi-PersistentScheduling-Information-to-Modify-LCR
                                                                     HS-DSCH-Semi-PersistentScheduling-Information-to-Modify-LCR
                                                                                                                                    OPTIONAL,
    hS-DSCH-SPS-Deactivate-Indicator-LCR
                                                                                 OPTIONAL.
    e-DCH-Semi-PersistentScheduling-Information-LCR
                                                                     E-DCH-Semi-PersistentScheduling-Information-LCR
                                                                                                                                     OPTIONAL,
    e-DCH-Semi-PersistentScheduling-Information-to-Modify-LCR
                                                                     E-DCH-Semi-PersistentScheduling-Information-to-Modify-LCR
                                                                                                                                    OPTIONAL,
    e-DCH-SPS-Deactivate-Indicator-LCR
                                                                                 OPTIONAL,
    iE-Extensions
                                                                     ProtocolExtensionContainer { { CPC-InformationLCR-ExtIEs} }
                                                                                                                                    OPTIONAL,
CPC-InformationLCR-ExtIEs RNSAP-PROTOCOL-EXTENSION ::= {
ContinuousPacketConnectivity-DRX-InformationLCR ::= SEQUENCE {
                                     Enabling-Delay,
    enabling-Delay
    hS-SCCH-DRX-Information-LCR
                                    HS-SCCH-DRX-Information-LCR,
    e-AGCH-DRX-Information-LCR
                                    E-AGCH-DRX-Information-LCR
                                                                     OPTIONAL.
    iE-Extensions
                                     ProtocolExtensionContainer {
                                                                    ContinuousPacketConnectivity-DRX-InformationLCR-ExtIEs } }
                                                                                                                                        OPTIONAL,
    . . .
ContinuousPacketConnectivity-DRX-InformationLCR-ExtIEs RNSAP-PROTOCOL-EXTENSION ::= {
HS-SCCH-DRX-Information-LCR ::= SEQUENCE {
    hS-SCCH-UE-DRX-Cycle-LCR
                                                                 UE-DRX-Cycle-LCR,
    hS-SCCH-Inactivity-Threshold-for-UE-DRX-Cycle-LCR
                                                                 Inactivity-Threshold-for-UE-DRX-Cycle-LCR
                                                                                                                  OPTIONAL,
    hS-SCCH-UE-DRX-Offset-LCR
                                                                 UE-DRX-Offset-LCR,
    iE-Extensions
                                    ProtocolExtensionContainer { { HS-SCCH-DRX-Information-LCR-ExtIEs} } OPTIONAL,
HS-SCCH-DRX-Information-LCR-ExtlEs RNSAP-PROTOCOL-EXTENSION ::= {
E-AGCH-DRX-Information-LCR ::= CHOICE {
    sameAsHS-SCCH
                                NULL.
                                E-AGCH-DRX-Parameters,
    e-AGCH-DRX-Parameters
E-AGCH-DRX-Parameters ::= SEOUENCE {
    e-AGCH-UE-DRX-Cycle-LCR
                                                         UE-DRX-Cycle-LCR,
    e-AGCH-UE-Inactivity-Monitor-Threshold
                                                         E-AGCH-UE-Inactivity-Monitor-Threshold
                                                                                                      OPTIONAL,
    e-AGCH-UE-DRX-Offset-LCR
                                                         UE-DRX-Offset-LCR,
                                                         ProtocolExtensionContainer { { E-AGCH-DRX-Parameters-ExtIEs} } OPTIONAL,
    iE-Extensions
    . . .
```

```
E-AGCH-DRX-Parameters-ExtIEs RNSAP-PROTOCOL-EXTENSION ::= {
UE-DRX-Cycle-LCR ::= ENUMERATED {v1, v2, v4, v8, v16, v32, v64,...}
    -- Unit subframe
UE-DRX-Offset-LCR ::= INTEGER (0..63)
    -- Unit subframe
Inactivity-Threshold-for-UE-DRX-Cycle-LCR ::= ENUMERATED {v1, v2, v4, v8, v16, v32, v64,...}
    -- Unit subframe
E-AGCH-UE-Inactivity-Monitor-Threshold ::= ENUMERATED {v0, v1, v2, v4, v8, v16, v32, v64, v128, v256, v512, infinity,...}
    -- Unit subframe
ContinuousPacketConnectivity-DRX-Information-to-Modify-LCR ::= SEQUENCE
    enabling-Delay
                                                Enabling-Delay
                                                                                         OPTIONAL,
    dRX-Information-to-Modify-LCR
                                                DRX-Information-to-Modify-LCR
                                                                                         OPTIONAL,
    iE-Extensions
                                                ProtocolExtensionContainer { { ContinuousPacketConnectivity-DRX-Information-to-Modify-LCR-ExtIEs }
                OPTIONAL,
ContinuousPacketConnectivity-DRX-Information-to-Modify-LCR-ExtIEs RNSAP-PROTOCOL-EXTENSION ::= {
DRX-Information-to-Modify-LCR ::= CHOICE {
                    DRX-Information-to-Modify-Items-LCR,
    deactivate
                    NULL,
DRX-Information-to-Modify-Items-LCR ::= SEOUENCE {
   hS-SCCH-DRX-Information-LCR
                                                HS-SCCH-DRX-Information-LCR
                                                                                     OPTIONAL,
    e-AGCH-DRX-Information-LCR
                                                E-AGCH-DRX-Information-LCR
                                                                                     OPTIONAL,
                                                ProtocolExtensionContainer { {DRX-Information-to-Modify-Items-LCR-ExtIEs} } OPTIONAL,
   iE-Extensions
DRX-Information-to-Modify-Items-LCR-ExtIEs RNSAP-PROTOCOL-EXTENSION ::=
ContinuousPacketConnectivity-DRX-Information-ResponseLCR ::= SEQUENCE {
    enabling-Delay
                                            Enabling-Delay
                                                                                     OPTIONAL,
   hS-SCCH-DRX-Information-ResponseLCR
                                            HS-SCCH-DRX-Information-ResponseLCR
                                                                                     OPTIONAL,
                                                                                     OPTIONAL,
    e-AGCH-DRX-Information-ResponseLCR
                                            E-AGCH-DRX-Information-ResponseLCR
                                            ProtocolExtensionContainer { { ContinuousPacketConnectivity-DRX-Information-ResponseLCR-ExtIEs } }
    iE-Extensions
       OPTIONAL,
    . . .
```

```
ContinuousPacketConnectivity-DRX-Information-ResponseLCR-ExtIEs RNSAP-PROTOCOL-EXTENSION ::= {
HS-SCCH-DRX-Information-ResponseLCR ::= SEQUENCE {
    hS-SCCH-UE-DRX-Cycle-LCR
                                                                 UE-DRX-Cycle-LCR
                                                                                         OPTIONAL,
    hS-SCCH-Inactivity-Threshold-for-UE-DRX-Cycle-LCR
                                                                 Inactivity-Threshold-for-UE-DRX-Cycle-LCR
                                                                                                               OPTIONAL,
    hS-SCCH-UE-DRX-Offset-LCR
                                                                 UE-DRX-Offset-LCR
                                                                                         OPTIONAL,
    iE-Extensions
                                    ProtocolExtensionContainer { { HS-SCCH-DRX-Information-ResponseLCR-ExtIEs} } OPTIONAL,
HS-SCCH-DRX-Information-ResponseLCR-ExtIEs RNSAP-PROTOCOL-EXTENSION ::= {
E-AGCH-DRX-Information-ResponseLCR ::= CHOICE {
    sameAsHS-SCCH
    e-AGCH-DRX-Parameters-Response
                                        E-AGCH-DRX-Parameters-Response,
E-AGCH-DRX-Parameters-Response ::= SEQUENCE {
    e-AGCH-UE-DRX-Cycle-LCR
                                                     UE-DRX-Cvcle-LCR
                                                                                             OPTIONAL.
    e-AGCH-UE-Inactivity-Monitor-Threshold
                                                     E-AGCH-UE-Inactivity-Monitor-Threshold OPTIONAL,
    e-AGCH-UE-DRX-Offset-LCR
                                                     UE-DRX-Offset-LCR
                                                                                             OPTIONAL,
                                                     ProtocolExtensionContainer { { E-AGCH-DRX-Parameters-Response-ExtIEs} } OPTIONAL,
    iE-Extensions
E-AGCH-DRX-Parameters-Response-ExtIEs RNSAP-PROTOCOL-EXTENSION ::= {
DATA-ID ::= INTEGER (0..3)
DCH-FDD-Information
                        ::= SEQUENCE (SIZE (1..maxNrOfDCHs)) OF DCH-FDD-InformationItem
DCH-FDD-InformationItem ::= SEQUENCE {
    payloadCRC-PresenceIndicator
                                        PayloadCRC-PresenceIndicator,
    ul-FP-Mode
                                        UL-FP-Mode,
    toAWS
                                        ToAWS.
    toAWE
                                        ToAWE,
    dCH-SpecificInformationList
                                        DCH-Specific-FDD-InformationList,
                                        ProtocolExtensionContainer { {DCH-FDD-InformationItem-ExtIEs} } OPTIONAL,
    iE-Extensions
DCH-FDD-InformationItem-ExtIEs RNSAP-PROTOCOL-EXTENSION ::= {
    { ID id-TnlQos
                            CRITICALITY
                                                         EXTENSION
                                                                    TnlQos
                                                                                             optional },
                                            ignore
                                                                                 PRESENCE
    . . .
```

```
DCH-MeasurementOccasion-Information ::= SEOUENCE (SIZE (1.. maxNrOfDCHMeasurementOccasionPatternSequence)) OF DchMeasurementOccasionInformation-
DchMeasurementOccasionInformation-Item ::= SEQUENCE {
    pattern-Sequence-Identifier
                                                Pattern-Sequence-Identifier,
    status-Flag
                                                Status-Flag,
    measurement-Occasion-Pattern-Sequence-parameters
                                                                Measurement-Occasion-Pattern-Sequence-parameters
                                                                                                                          OPTIONAL.
                                                ProtocolExtensionContainer { { DCH-MeasurementOccasion-Information-ExtIEs } }
    iE-Extensions
                                                                                                                                      OPTIONAL,
DCH-MeasurementOccasion-Information-ExtIEs RNSAP-PROTOCOL-EXTENSION ::=
Measurement-Occasion-Pattern-Sequence-parameters ::= SEQUENCE {
    measurement-Occasion-Pattern-Sequence-parameters-k
                                                                        INTEGER (1..9),
    measurement-Occasion-Pattern-Sequence-parameters-offset
                                                                        INTEGER (0..511),
    measurement-Occasion-Pattern-Sequence-parameters-M-Length
                                                                        INTEGER (1..512),
    measurement-Occasion-Pattern-Sequence-parameters-Timeslot-Bitmap
                                                                        BIT STRING (SIZE (7)),
                                ProtocolExtensionContainer { { Measurement-Occasion-Pattern-Sequence-parameters-ExtIEs } } OPTIONAL,
    iE-Extensions
    . . .
Measurement-Occasion-Pattern-Sequence-parameters-ExtIEs RNSAP-PROTOCOL-EXTENSION ::= {
DCH-MeasurementType-Indicator ::= BIT STRING (SIZE (5))
DCH-Specific-FDD-InformationList ::= SEQUENCE (SIZE (1..maxNrOfDCHs)) OF DCH-Specific-FDD-Item
DCH-Specific-FDD-Item ::= SEQUENCE {
    dCH-ID
                                        DCH-ID,
    trCH-SrcStatisticsDescr
                                        TrCH-SrcStatisticsDescr,
    ul-transportFormatSet
                                        TransportFormatSet,
    dl-transportFormatSet
                                        TransportFormatSet,
    ul-BLER
                                        BLER,
    dl-BLER
                                        BLER,
    allocationRetentionPriority
                                        AllocationRetentionPriority,
    frameHandlingPriority
                                        FrameHandlingPriority,
                                        OE-Selector,
    aE-Selector
    dRACControl
                                        DRACControl,
    iE-Extensions
                                        ProtocolExtensionContainer { {DCH-FDD-SpecificItem-ExtIEs} } OPTIONAL,
DCH-FDD-SpecificItem-ExtIEs RNSAP-PROTOCOL-EXTENSION ::= {
      ID id-Guaranteed-Rate-Information
                                            CRITICALITY ignore EXTENSION Guaranteed-Rate-Information
                                                                                                           PRESENCE optional }
      ID id-TrafficClass
                                            CRITICALITY ignore EXTENSION TrafficClass PRESENCE mandatory |
      ID id-Unidirectional-DCH-Indicator
                                                                                                           PRESENCE optional },
                                            CRITICALITY reject EXTENSION Unidirectional-DCH-Indicator
```

```
DCH-Indicator-For-E-DCH-HSDPA-Operation ::= ENUMERATED {
    dch-not-present
DCH-ID
                        ::= INTEGER (0..255)
DCH-InformationResponse ::= SEQUENCE (SIZE (1..maxNrOfDCHs)) OF DCH-InformationResponseItem
DCH-InformationResponseItem ::= SEQUENCE {
    dCH-ID
                                DCH-ID,
    bindingID
                                BindingID
                                                        OPTIONAL.
    transportLayerAddress
                                TransportLayerAddress OPTIONAL,
    iE-Extensions
                                ProtocolExtensionContainer { {DCH-InformationResponseItem-ExtIEs} } OPTIONAL,
DCH-InformationResponseItem-ExtIEs RNSAP-PROTOCOL-EXTENSION ::= {
      ID id-Allowed-Rate-Information
                                                CRITICALITY ignore EXTENSION Allowed-Rate-Information
                                                                                                                     PRESENCE optional } |
    ID id-TransportBearerNotSetupIndicator CRITICALITY ignore EXTENSION TransportBearerNotSetupIndicator
                                                                                                                     PRESENCE optional }, -- FDD only
DCH-TDD-Information
                        ::= SEQUENCE (SIZE (1..maxNrOfDCHs)) OF DCH-TDD-InformationItem
DCH-TDD-InformationItem ::= SEQUENCE {
    payloadCRC-PresenceIndicator
                                        PayloadCRC-PresenceIndicator,
    ul-FP-Mode
                                        UL-FP-Mode,
    toAWS
                                        ToAWS,
                                        ToAWE,
    toAWE
    dCH-SpecificInformationList
                                        DCH-Specific-TDD-InformationList,
                                        ProtocolExtensionContainer { {DCH-TDD-InformationItem-ExtIEs} } OPTIONAL,
    iE-Extensions
    . . .
DCH-TDD-InformationItem-ExtIEs RNSAP-PROTOCOL-EXTENSION ::= {
    { ID id-TnlOos
                                                                                                        optional },
                                        CRITICALITY
                                                        ignore
                                                                     EXTENSION
                                                                                Tn10os
                                                                                             PRESENCE
    . . .
DCH-Specific-TDD-InformationList ::= SEQUENCE (SIZE (1..maxNrOfDCHs)) OF DCH-Specific-TDD-Item
DCH-Specific-TDD-Item ::= SEOUENCE {
    dCH-ID
                                        DCH-ID,
    ul-cCTrCH-ID
                                        CCTrCH-ID, -- UL CCTrCH in which the DCH is mapped
                                        CCTrCH-ID, -- DL CCTrCH in which the DCH is mapped
    dl-cCTrCH-ID
    trCH-SrcStatisticsDescr
                                        TrCH-SrcStatisticsDescr,
    ul-transportFormatSet
                                        TransportFormatSet,
    dl-transportFormatSet
                                        TransportFormatSet,
    ul-BLER
                                        BLER,
    dl-BLER
                                        BLER,
    allocationRetentionPriority
                                        AllocationRetentionPriority,
```

```
frameHandlingPriority
                                        FrameHandlingPriority,
    gE-Selector
                                        OE-Selector
                                                            OPTIONAL,
    -- This IE shall be present if DCH is part of set of Co-ordinated DCHs
    iE-Extensions
                                        ProtocolExtensionContainer { {DCH-Specific-TDD-Item-ExtIEs} } OPTIONAL,
DCH-Specific-TDD-Item-ExtIEs RNSAP-PROTOCOL-EXTENSION ::= {
     ID id-Guaranteed-Rate-Information
                                            CRITICALITY ignore EXTENSION Guaranteed-Rate-Information
                                                                                                           PRESENCE optional } |
     ID id-TrafficClass
                                            CRITICALITY ignore EXTENSION TrafficClass PRESENCE mandatory}
     ID id-Unidirectional-DCH-Indicator
                                            CRITICALITY reject EXTENSION Unidirectional-DCH-Indicator
                                                                                                           PRESENCE optional },
DedicatedMeasurementType ::= ENUMERATED {
    sir.
    sir-error,
    transmitted-code-power,
    rx-timing-deviation,
    round-trip-time,
    rx-timing-deviation-LCR,
    angle-Of-Arrival-LCR,
    hs-sich-quality,
    rx-timing-deviation-768,
    rx-timing-deviation-ext
DedicatedMeasurementValue ::= CHOICE
    sTR-Value
                        SIR-Value,
    sTR-ErrorValue
                            SIR-Error-Value,
    transmittedCodePowerValue Transmitted-Code-Power-Value,
                        RSCP-Value, -- TDD only
    rxTimingDeviationValue Rx-Timing-Deviation-Value, -- 3.84Mcps TDD only
    roundTripTime
                       Round-Trip-Time-Value, -- FDD only
    extension-DedicatedMeasurementValue
                                            Extension-DedicatedMeasurementValue
Extension-DedicatedMeasurementValue ::= ProtocolIE-Single-Container {{ Extension-DedicatedMeasurementValueIE }}
Extension-DedicatedMeasurementValueIE RNSAP-PROTOCOL-IES ::= {
     ID id-Rx-Timing-Deviation-Value-LCR
                                                CRITICALITY reject TYPE Rx-Timing-Deviation-Value-LCR
                                                                                                           PRESENCE mandatory
     ID id-Angle-Of-Arrival-Value-LCR
                                                CRITICALITY reject TYPE Angle-Of-Arrival-Value-LCR
                                                                                                           PRESENCE mandatory
                                                CRITICALITY reject TYPE HS-SICH-Reception-Quality-Value PRESENCE mandatory
     ID id-HS-SICH-Reception-Quality
     ID id-Rx-Timing-Deviation-Value-768
                                                CRITICALITY reject TYPE Rx-Timing-Deviation-Value-768
                                                                                                           PRESENCE mandatory
     ID id-Rx-Timing-Deviation-Value-ext
                                                CRITICALITY reject TYPE Rx-Timing-Deviation-Value-ext
                                                                                                           PRESENCE mandatory
     ID id-Extended-Round-Trip-Time-Value
                                                CRITICALITY reject TYPE Extended-Round-Trip-Time-Value
                                                                                                           PRESENCE mandatory },
DedicatedMeasurementValueInformation ::= CHOICE {
```

```
measurementAvailable
                                DedicatedMeasurementAvailable,
    measurementnotAvailable
                                DedicatedMeasurementnotAvailable
DedicatedMeasurementAvailable::= SEQUENCE {
    dedicatedmeasurementValue
                                    DedicatedMeasurementValue,
    CFN
                                    CFN
                                                             OPTIONAL,
                                    ProtocolExtensionContainer { { DedicatedMeasurementAvailableItem-ExtIEs} }
    ie-Extensions
                                                                                                                     OPTIONAL,
DedicatedMeasurementAvailableItem-ExtIEs RNSAP-PROTOCOL-EXTENSION ::= {
DedicatedMeasurementnotAvailable ::= NULL
DelayedActivation ::= CHOICE {
    separate-indication
                            NULL
DelayedActivationUpdate ::= CHOICE
                   Activate-Info,
    activate
    deactivate
                    Deactivate-Info
Activate-Info ::= SEQUENCE {
    activation-type
                            Execution-Type,
    initial-dl-tx-power
                            DL-Power,
    firstRLS-Indicator
                            FirstRLS-Indicator
                                                                                         OPTIONAL, --FDD Only
                            PropagationDelay
                                                                                         OPTIONAL, --FDD Only
    propagation-delay
    iE-Extensions
                            ProtocolExtensionContainer { { Activate-Info-ExtIEs} }
                                                                                         OPTIONAL,
Activate-Info-ExtIEs RNSAP-PROTOCOL-EXTENSION ::= {
    { ID id-ExtendedPropagationDelay
                                        CRITICALITY ignore EXTENSION ExtendedPropagationDelay PRESENCE optional },
Deactivate-Info ::= SEQUENCE {
    deactivation-type
                            ProtocolExtensionContainer { { Deactivate-Info-ExtIEs} }
                                                                                             OPTIONAL,
    iE-Extensions
    . . .
Deactivate-Info-ExtIEs RNSAP-PROTOCOL-EXTENSION ::= {
Execution-Type ::= CHOICE {
```

```
synchronised
                  CFN,
   unsynchronised NULL
DeltaSIR
                     ::= INTEGER (0..30)
-- Step 0.1 dB, Range 0..3 dB.
DGANSSCorrections ::= SEOUENCE {
   dGANSS-ReferenceTime
                                INTEGER (0..119),
   dGANSS-Information
                                SEQUENCE (SIZE (1..maxSqnType)) OF SEQUENCE {
       qANSS-SignalId
                                    GANSS-Signal-ID
                                                                                                          OPTIONAL,
       qANSS-StatusHealth
                                    GANSS-StatusHealth,
-- The following IE shall be present if the StatusHealth IE value is not equal to "no data" or "invalid data"
       dGANSS-SignalInformation
                                    SEQUENCE (SIZE (1..maxGANSSSat)) OF SEQUENCE {
          satId
                                        INTEGER(0..63),
          gANSS-iod
                                        BIT STRING (SIZE (10)),
          udre
          ganss-prc
                                        INTEGER (-2047..2047),
          ganss-rrc
                                        INTEGER (-127..127),
          ie-Extensions
                                        OPTIONAL,
                                                                                                          OPTIONAL,
                                    ProtocolExtensionContainer { { DGANSS-InformationItem-ExtIEs } }
       ie-Extensions
                                                                                                          OPTIONAL,
   ie-Extensions
                                OPTIONAL,
DGANSSCorrections-ExtIEs RNSAP-PROTOCOL-EXTENSION ::= {
DGANSS-Corrections-Req ::= SEQUENCE {
   dGANSS-Signal-ID
                                    BIT STRING (SIZE (8)),
                                    ProtocolExtensionContainer { { DGANSS-Corrections-Req-ExtIEs } }
   ie-Extensions
                                                                                                         OPTIONAL,
DGANSS-Corrections-Req-ExtIEs RNSAP-PROTOCOL-EXTENSION ::= {
   {ID id-GANSS-ID
                             CRITICALITY ignore EXTENSION GANSS-ID
                                                                             PRESENCE
                                                                                       optional},
   . . .
DGANSS-InformationItem-ExtIEs RNSAP-PROTOCOL-EXTENSION ::= {
```

```
DGANSS-SignalInformationItem-ExtIEs RNSAP-PROTOCOL-EXTENSION ::= {
   {ID id-DGNSS-ValidityPeriod CRITICALITY ignore EXTENSION DGNSS-ValidityPeriod
                                                                                PRESENCE
                                                                                                         optional },
DGANSSThreshold ::= SEQUENCE {
   pRCDeviation
                     PRCDeviation,
   . . .
                                SEQUENCE {
DGNSS-ValidityPeriod ::=
   udreGrowthRate
                                    UDREGrowthRate,
   udreValidityTime
                                    UDREValidityTime,
   iE-Extensions
                                    OPTIONAL,
   . . .
DGNSS-ValidityPeriod-ExtIEs RNSAP-PROTOCOL-EXTENSION ::= {
DGPSCorrections ::= SEQUENCE {
   qPSTOW
                                       GPSTOW,
   qPS-Status-Health
                                       GPS-Status-Health,
   satellite-DGPSCorrections-Information SEQUENCE (SIZE (1..maxNoSat)) OF
       SEQUENCE {
          sAT-ID
                                           SAT-ID.
          iode-dgps
                                           BIT STRING (SIZE (8)),
          uDRE
                                           UDRE,
                                           PRC,
          range-Correction-Rate
                                           Range-Correction-Rate,
          iE-Extensions
                                           ProtocolExtensionContainer { { Satellite-DGPSCorrections-Information-ExtIEs} }
                                                                                                                      OPTIONAL,
                                OPTIONAL,
   iE-Extensions
Satellite-DGPSCorrections-Information-ExtIEs RNSAP-PROTOCOL-EXTENSION ::= {
   {ID id-DGNSS-ValidityPeriod CRITICALITY ignore EXTENSION DGNSS-ValidityPeriod
                                                                              PRESENCE optional },
   . . .
DGPSCorrections-ExtIEs RNSAP-PROTOCOL-EXTENSION ::= {
```

```
DGPSThreshold ::= SEQUENCE {
        pRCDeviation
                                                    PRCDeviation.
        iE-Extensions
                                                    OPTIONAL.
DGPSThreshold-ExtIEs RNSAP-PROTOCOL-EXTENSION ::= {
DiscardTimer ::= ENUMERATED
\{v20, v40, v60, v80, v100, v120, v140, v160, v180, v200, v250, v300, v400, v500, v750, v1000, v1250, v1500, v1750, v2000, v2500, v3000, v3500, v4000, v4500, v5000, v7500, v1000, v100
DiversityControlField
                                                                      ::= ENUMERATED {
        may,
        must,
        must-not.
DiversityMode
                                                          ::= ENUMERATED {
        none,
        sTTD.
        closedLoopMode1,
        not-used-closedLoopMode2,
DL-DPCH-SlotFormat
                                                             ::= INTEGER (0..16,...)
DL-DPCH-TimingAdjustment ::= ENUMERATED {
        timing-advance,
         timing-delay
DL-Power
                                                    ::= INTEGER (-350..150)
-- Value = DL-Power / 10
-- Unit dB, Range -35dB .. +15dB, Step 0.1dB
DL-PowerBalancing-Information ::= SEQUENCE {
                                                                                        PowerAdjustmentType,
        powerAdjustmentType
        dLReferencePower
                                                                                        DL-Power
                                                                                                                           OPTIONAL,
         -- This IE shall be present if Power Adjustment Type IE equals to 'Common'
        dLReferencePowerList
                                                                     DL-ReferencePowerInformationList
         -- This IE shall be present if Power Adjustment Type IE equals to 'Individual'
        maxAdjustmentStep
                                                                                       MaxAdjustmentStep
                                                                                                                                            OPTIONAL,
         -- This IE shall be present if Power Adjustment Type IE equals to 'Common' or 'Individual'
                                                                                       AdjustmentPeriod
         adjustmentPeriod
                                                                                                                                             OPTIONAL,
         -- This IE shall be present if Power Adjustment Type IE equals to 'Common' or 'Individual'
         adjustmentRatio
                                                                                        ScaledAdjustmentRatio OPTIONAL,
         -- This IE shall be present if Power Adjustment Type IE equals to 'Common' or 'Individual'
        iE-Extensions
                                                                                        ProtocolExtensionContainer { { DL-PowerBalancing-Information-ExtIEs } } OPTIONAL,
         . . .
```

```
DL-PowerBalancing-Information-ExtIEs RNSAP-PROTOCOL-EXTENSION ::= {
DL-ReferencePowerInformationList
                                       ::= SEQUENCE (SIZE (1..maxNrOfRLs)) OF DL-ReferencePowerInformationItem
DL-ReferencePowerInformationItem ::= SEQUENCE {
                                RL-ID,
    dl-Reference-Power
                                DL-Power,
                                ProtocolExtensionContainer { {DL-ReferencePowerInformationItem-ExtIEs} } OPTIONAL,
    iE-Extensions
DL-ReferencePowerInformationItem-ExtIEs RNSAP-PROTOCOL-EXTENSION ::= {
DL-PowerBalancing-ActivationIndicator ::= ENUMERATED {
    dL-PowerBalancing-Activated
DL-PowerBalancing-UpdatedIndicator ::= ENUMERATED {
    dL-PowerBalancing-Updated
DL-ReferencePowerInformation
                               ::= SEQUENCE {
    common-DL-ReferencePowerInformation
                                                DL-Power
                                                                OPTIONAL,
    individual-DL-ReferencePowerInformation
                                                DL-ReferencePowerInformationList
                                                                                        OPTIONAL,
                                                ProtocolExtensionContainer { { DL-ReferencePowerInformation-ExtIEs } } OPTIONAL,
    iE-Extensions
DL-ReferencePowerInformation-ExtlEs RNSAP-PROTOCOL-EXTENSION ::=
D-RNTI
                       ::= INTEGER (0..1048575)
D-RNTI-ReleaseIndication ::= ENUMERATED {
    release-D-RNTI,
    not-release-D-RNTI
DL-ScramblingCode
                          ::= INTEGER (0..15)
DL-FrameType ::= ENUMERATED {
    typeA,
    typeB,
DL-Timeslot-Information ::= SEQUENCE ( SIZE (1..maxNrOfTS)) OF DL-Timeslot-InformationItem
```

```
DL-Timeslot-InformationItem ::= SEQUENCE {
    timeSlot
                                    TimeSlot.
   midambleShiftAndBurstType
                                    MidambleShiftAndBurstType,
    tFCI-Presence
                                    TFCI-Presence,
    dL-Code-Information
                                    TDD-DL-Code-Information,
                                    ProtocolExtensionContainer { {DL-Timeslot-InformationItem-ExtIEs} } OPTIONAL,
    iE-Extensions
DL-Timeslot-InformationItem-ExtIEs RNSAP-PROTOCOL-EXTENSION ::= {
DL-TimeslotLCR-Information ::= SEQUENCE (SIZE (1.. maxNrOfDLTsLCR)) OF DL-TimeslotLCR-InformationItem
DL-TimeslotLCR-InformationItem ::= SEQUENCE {
    timeSlotLCR
                                            TimeSlotLCR,
    midambleShiftLCR
                                            MidambleShiftLCR,
    tFCI-Presence
                                            TFCI-Presence,
    dL-Code-LCR-Information
                                        TDD-DL-Code-LCR-Information,
                                            ProtocolExtensionContainer { { DL-TimeslotLCR-InformationItem-ExtIEs} }
                                                                                                                       OPTIONAL,
    iE-Extensions
DL-TimeslotLCR-InformationItem-ExtIEs RNSAP-PROTOCOL-EXTENSION ::= {
    { ID id-Maximum-DL-Power-TimeslotLCR-InformationItem
                                                                                                                        PRESENCE optional } |
                                                            CRITICALITY ignore
                                                                                  EXTENSION DL-Power
    -- Applicable to 1.28Mcps TDD only
   { ID id-Minimum-DL-Power-TimeslotLCR-InformationItem
                                                            CRITICALITY ignore
                                                                                  EXTENSION DL-Power
                                                                                                                        PRESENCE optional },
    -- Applicable to 1.28Mcps TDD only
    . . .
DL-Timeslot-Information768 ::= SEQUENCE ( SIZE (1..maxNrOfTS)) OF DL-Timeslot-InformationItem768
DL-Timeslot-InformationItem768 ::= SEQUENCE {
    timeSlot
                                    TimeSlot,
    midambleShiftAndBurstType768
                                    MidambleShiftAndBurstType768,
    tFCI-Presence
                                    TFCI-Presence,
    dL-Code-Information768
                                    TDD-DL-Code-Information768,
                                    ProtocolExtensionContainer { {DL-Timeslot-InformationItem768-ExtIEs} } OPTIONAL,
    iE-Extensions
DL-Timeslot-InformationItem768-ExtIEs RNSAP-PROTOCOL-EXTENSION ::= {
DL-TimeSlot-ISCP-Info ::= SEQUENCE (SIZE (1..maxNrOfDLTs)) OF DL-TimeSlot-ISCP-InfoItem
DL-TimeSlot-ISCP-InfoItem ::= SEQUENCE {
    timeSlot
                                TimeSlot,
    dL-TimeslotISCP
                                DL-TimeslotISCP,
                                ProtocolExtensionContainer { { DL-TimeSlot-ISCP-InfoItem-ExtIEs} } OPTIONAL,
    iE-Extensions
```

```
DL-TimeSlot-ISCP-InfoItem-ExtIEs RNSAP-PROTOCOL-EXTENSION ::= {
DL-TimeSlot-ISCP-LCR-Information ::= SEQUENCE (SIZE (1..maxNrOfDLTsLCR)) OF DL-TimeSlot-ISCP-LCR-InfoItem
DL-TimeSlot-ISCP-LCR-InfoItem ::= SEQUENCE {
   timeSlotLCR
                   TimeSlotLCR,
    dL-TimeslotISCP
                                  DL-TimeslotISCP,
                                  ProtocolExtensionContainer { { DL-TimeSlot-ISCP-LCR-InfoItem-ExtIEs} }
   iE-Extensions
DL-TimeSlot-ISCP-LCR-InfoItem-ExtIEs RNSAP-PROTOCOL-EXTENSION ::= {
DL-TimeslotISCP ::= INTEGER (0..91)
-- According to mapping in [24]
Downlink-Compressed-Mode-Method
                                 ::= ENUMERATED {
   not-Used-puncturing,
    sFdiv2,
   higher-layer-scheduling,
DPC-Mode ::= ENUMERATED {
   mode0,
    mode1,
DPC-Mode-Change-SupportIndicator ::= ENUMERATED {
   dPC-ModeChangeSupported
DPCH-ID
                     ::= INTEGER (0..239)
DPCH-ID768 ::= INTEGER (0..479)
DPCHConstantValue ::= INTEGER (-10..10)
-- Unit dB, Step 1dB
DRACControl
            ::= ENUMERATED {
   not-Used-requested,
   not-requested
DRXCycleLengthCoefficient
                             ::= INTEGER (3..9)
-- See in [16]
```

```
DRX-Information ::= SEQUENCE {
    uE-DRX-Cycle
                                            UE-DRX-Cycle,
    inactivity-Threshold-for-UE-DRX-Cycle
                                                                    Inactivity-Threshold-for-UE-DRX-Cycle,
    inactivity-Threshold-for-UE-Grant-Monitoring
                                                                    Inactivity-Threshold-for-UE-Grant-Monitoring,
    uE-DRX-Grant-Monitoring
                                            UE-DRX-Grant-Monitoring,
                                            ProtocolExtensionContainer { {DRX-Information-ExtIEs} } OPTIONAL,
    iE-Extensions
DRX-Information-ExtlEs RNSAP-PROTOCOL-EXTENSION ::= {
DRX-Information-to-Modify ::= CHOICE {
    modify
                        DRX-Information-to-Modify-Items,
    deactivate
                   NULL,
    . . .
DRX-Information-to-Modify-Items ::= SEQUENCE {
    uE-DRX-Cvcle
                                            UE-DRX-Cvcle
    inactivity-Threshold-for-UE-DRX-Cycle
                                                                    Inactivity-Threshold-for-UE-DRX-Cycle
                                                                                                                    OPTIONAL,
    inactivity-Threshold-for-UE-Grant-Monitoring
                                                                    Inactivity-Threshold-for-UE-Grant-Monitoring
                                                                                                                         OPTIONAL,
                                                                                OPTIONAL,
    uE-DRX-Grant-Monitoring
                                            UE-DRX-Grant-Monitoring
    iE-Extensions
                                            ProtocolExtensionContainer { {DRX-Information-to-Modify-Items-ExtIEs} } OPTIONAL,
DRX-Information-to-Modify-Items-ExtIEs RNSAP-PROTOCOL-EXTENSION ::= {
DSCH-RNTI ::= INTEGER (0..65535)
DSCH-FlowControlInformation ::= SEQUENCE (SIZE(1..16)) OF DSCH-FlowControlItem
DSCH-FlowControlItem ::= SEQUENCE {
    dSCH-SchedulingPriority
                                        SchedulingPriorityIndicator,
                                        MAC-c-sh-SDU-LengthList,
    mAC-c-sh-SDU-Lengths
    iE-Extensions
                                        ProtocolExtensionContainer { {DSCH-FlowControlItem-ExtIEs} } OPTIONAL,
DSCH-FlowControlItem-ExtIEs RNSAP-PROTOCOL-EXTENSION ::= {
    { ID id-DSCH-InitialWindowSize CRITICALITY ignore EXTENSION DSCH-InitialWindowSize PRESENCE optional },
    . . .
DSCH-ID
                       ::= INTEGER (0..255)
DSCH-InitialWindowSize
                                ::= INTEGER (1..255)
```

```
-- Number of MAC-c/sh SDUs.
-- 255 = Unlimited number of MAC-c/sh SDUs
DSCH-TDD-Information ::= SEQUENCE (SIZE (1..maxNoOfDSCHs)) OF DSCH-TDD-InformationItem
DSCH-TDD-InformationItem ::= SEQUENCE {
   dscH-TD
                                      DSCH-ID.
   dl-ccTrCHID
                                      CCTrCH-ID, -- DL CCTrCH in which the DSCH is mapped
    trChSourceStatisticsDescriptor
                                      TrCH-SrcStatisticsDescr,
                                      TransportFormatSet,
    transportFormatSet
    allocationRetentionPriority
                                      AllocationRetentionPriority,
    schedulingPriorityIndicator
                                      SchedulingPriorityIndicator,
   bler
   iE-Extensions
                                      ProtocolExtensionContainer { {DSCH-TDD-InformationItem-ExtIEs} } OPTIONAL,
DSCH-TDD-InformationItem-ExtIEs RNSAP-PROTOCOL-EXTENSION ::= {
     ID id-TrafficClass
                                                                                                  PRESENCE mandatory }
                                          CRITICALITY ignore EXTENSION TrafficClass
    { ID id-BindingID
                                          CRITICALITY ignore EXTENSION BindingID
                                                                                                  PRESENCE optional }
    -- Shall be ignored if bearer establishment with ALCAP.
   { ID id-TransportLayerAddress
                                          CRITICALITY ignore EXTENSION TransportLayerAddress
                                                                                                  PRESENCE optional }
    -- Shall be ignored if bearer establishment with ALCAP.
    { ID id-TnlOos
                                          CRITICALITY ignore EXTENSION Thloos
                                                                                                  PRESENCE optional }.
    -- Shall be ignored if bearer establishment with ALCAP.
DsField ::= BIT STRING (SIZE (8))
DTX-Cycle-2ms-Items ::= SEQUENCE {
   uE-DTX-Cycle1-2ms
                                   UE-DTX-Cycle1-2ms,
   uE-DTX-Cycle2-2ms
                                  UE-DTX-Cycle2-2ms,
                                  MAC-DTX-Cycle-2ms,
   mAC-DTX-Cvcle-2ms
   iE-Extensions
                                              OPTIONAL
DTX-Cycle-2ms-Items-ExtIEs RNSAP-PROTOCOL-EXTENSION ::= {
DTX-Cycle-2ms-to-Modify-Items ::= SEQUENCE {
   uE-DTX-Cvcle1-2ms
                                  UE-DTX-Cvcle1-2ms
                                                              OPTIONAL.
   uE-DTX-Cycle2-2ms
                                  UE-DTX-Cycle2-2ms
                                                              OPTIONAL.
                                  MAC-DTX-Cycle-2ms
   mAC-DTX-Cycle-2ms
                                                              OPTIONAL,
   iE-Extensions
                                              ProtocolExtensionContainer { { DTX-Cycle-2ms-to-Modify-Items-ExtIEs} }
                                                                                                                        OPTIONAL,
DTX-Cycle-2ms-to-Modify-Items-ExtIEs RNSAP-PROTOCOL-EXTENSION ::= {
```

```
DTX-Cycle-10ms-Items ::= SEQUENCE {
    uE-DTX-Cycle1-10ms
                                    UE-DTX-Cycle1-10ms,
    uE-DTX-Cycle2-10ms
                                    UE-DTX-Cycle2-10ms,
    mAC-DTX-Cycle-10ms
                                    MAC-DTX-Cycle-10ms,
    iE-Extensions
                                                ProtocolExtensionContainer { { DTX-Cycle-10ms-Items-ExtIEs} }
                                                                                                                           OPTIONAL,
DTX-Cycle-10ms-Items-ExtIEs RNSAP-PROTOCOL-EXTENSION ::= {
DTX-Cycle-10ms-to-Modify-Items ::= SEQUENCE {
    uE-DTX-Cycle1-10ms
                                    UE-DTX-Cycle1-10ms
                                                                OPTIONAL,
    uE-DTX-Cycle2-10ms
                                    UE-DTX-Cycle2-10ms
                                                                OPTIONAL,
    mAC-DTX-Cycle-10ms
                                    MAC-DTX-Cycle-10ms
                                                                                                                           OPTIONAL,
    iE-Extensions
                                                ProtocolExtensionContainer { { DTX-Cycle-10ms-to-Modify-Items-ExtIEs} } 
                                                                                                                                 OPTIONAL,
    . . .
DTX-Cycle-10ms-to-Modify-Items-ExtIEs RNSAP-PROTOCOL-EXTENSION ::= {
DTX-Information ::= SEQUENCE {
    e-DCH-TTI-Length
                                        E-DCH-TTI-Length,
    inactivity-Threshold-for-UE-DTX-Cycle2
                                                             Inactivity-Threshold-for-UE-DTX-Cycle2,
    uE-DTX-Long-Preamble
                                        UE-DTX-Long-Preamble,
    mAC-Inactivity-Threshold
                                            MAC-Inactivity-Threshold
    cOI-DTX-Timer
                                COI-DTX-Timer,
    uE-DPCCH-burst1
                                UE-DPCCH-burst1,
    uE-DPCCH-burst2
                                UE-DPCCH-burst2,
                                ProtocolExtensionContainer { {DTX-Information-ExtIEs} } OPTIONAL,
    iE-Extensions
    . . .
DTX-Information-ExtlEs RNSAP-PROTOCOL-EXTENSION ::= {
DTX-Information-to-Modify ::= CHOICE {
    modify
                         DTX-Information-to-Modify-Items,
    deactivate
                         NULL,
DTX-Information-to-Modify-Items ::= SEQUENCE {
    e-DCH-TTI-Length-to-Modify
                                    E-DCH-TTI-Length-to-Modify
                                                                                 OPTIONAL,
    inactivity-Threshold-for-UE-DTX-Cycle2
                                                             Inactivity-Threshold-for-UE-DTX-Cycle2
                                                                                                                  OPTIONAL,
    uE-DTX-Long-Preamble
                                    UE-DTX-Long-Preamble
                                                                         OPTIONAL,
    mAC-Inactivity-Threshold
                                        MAC-Inactivity-Threshold
                                                                                 OPTIONAL,
    cOI-DTX-Timer
                                    COI-DTX-Timer
                                                                         OPTIONAL,
```

OPTIONAL,

```
uE-DPCCH-burst1
                                    UE-DPCCH-burst1
                                                                         OPTIONAL,
    uE-DPCCH-burst2
                                    UE-DPCCH-burst2
                                                                         OPTIONAL,
    iE-Extensions
                                    ProtocolExtensionContainer { {DTX-Information-to-Modify-Items-ExtIEs} } OPTIONAL,
DTX-Information-to-Modify-Items-ExtIEs RNSAP-PROTOCOL-EXTENSION ::= {
-- E
EARFCN ::= INTEGER (0..maxEARFCN)
EARFCN-Information ::= CHOICE {
    fDD
            EARFCN-FDD,
    tDD
            EARFCN,
    . . .
EARFCN-FDD ::= SEQUENCE {
    uL-EARFCN
                    EARFCN
                    EARFCN
    dL-EARFCN
E-AGCH-Table-Choice ::= ENUMERATED{table16B, table16B-1, ...}
ECGI ::= SEQUENCE {
    pLMN-Identity
                            PLMN-Identity,
    e-UTRAN-Cell-ID
                            BIT STRING (SIZE (28)),
                            ProtocolExtensionContainer { {ECGI-ExtIEs} } OPTIONAL,
    iE-Extensions
    . . .
ECGI-ExtIEs RNSAP-PROTOCOL-EXTENSION ::= {
EDCH-DDI-Value ::= INTEGER (0..62)
EDCH-FDD-DL-ControlChannelInformation ::= SEQUENCE {
    eAGCH-ERGCH-EHICH-FDD-ScramblingCode
                                                         DL-ScramblingCode
                                                                                              OPTIONAL,
                                                         FDD-DL-ChannelisationCodeNumber
                                                                                              OPTIONAL,
    eAGCH-ChannelisationCode
    primary-e-RNTI
                                                         E-RNTI
                                                                                              OPTIONAL,
                                                         E-RNTI
    secondary-e-RNTI
                                                                                              OPTIONAL,
    eRGCH-EHICH-ChannelisationCode
                                                         FDD-DL-ChannelisationCodeNumber.
    eRGCH-SignatureSequence
                                                         ERGCH-SignatureSequence
                                                                                              OPTIONAL,
    eHICH-SignatureSequence
                                                         EHICH-SignatureSequence
                                                                                              OPTIONAL,
    serving-Grant-Value
                                                         E-Serving-Grant-Value
                                                                                              OPTIONAL,
    primary-Secondary-Grant-Selector
                                                         E-Primary-Secondary-Grant-Selector OPTIONAL,
    e-RGCH-Release-Indicator
                                                         E-RGCH-Release-Indicator
                                                                                              OPTIONAL,
    iE-Extensions
                                                         ProtocolExtensionContainer { EDCH-FDD-DL-ControlChannelInformation-ExtIEs } }
```

```
EDCH-FDD-DL-ControlChannelInformation-ExtIEs RNSAP-PROTOCOL-EXTENSION ::= {
   PRESENCE optional } |
    { ID id-Default-Serving-Grant-in-DTX-Cycle2
                                                            CRITICALITY ignore EXTENSION E-Serving-Grant-Value
   PRESENCE optional },
E-RGCH-E-HICH-ChannelisationCodeValidityIndicator ::= ENUMERATED
   e-RGCH-E-HICH-Channelisation-Code-response-not-valid
EDCH-FDD-Information ::= SEQUENCE {
   eDCH-MACdFlows-Information
                                                 EDCH-MACdFlows-Information,
   hARO-Process-Allocation-Scheduled-2ms-EDCH
                                                 HARO-Process-Allocation-2ms-EDCH
                                                                                                                  OPTIONAL,
   e-DCH-Maximum-Bitrate
                                                 E-DCH-Maximum-Bitrate
                                                                                                                  OPTIONAL,
   e-DCH-Processing-Overload-Level
                                                 E-DCH-Processing-Overload-Level
                                                                                                                  OPTIONAL,
   e-DCH-Reference-Power-Offset
                                                 E-DCH-Reference-Power-Offset
                                                                                                                  OPTIONAL,
   iE-Extensions
                                                 ProtocolExtensionContainer { { EDCH-FDD-Information-ExtIEs } }
                                                                                                                  OPTIONAL,
EDCH-FDD-Information-ExtIEs RNSAP-PROTOCOL-EXTENSION ::= {
     ID id-E-DCH-PowerOffset-for-SchedulingInfo
                                                     CRITICALITY ignore EXTENSION E-DCH-PowerOffset-for-SchedulingInfoPRESENCE optional
                                                                                 SixteenQAM-UL-Operation-Indicator PRESENCE optional
     ID id-SixteenOAM-UL-Operation-Indicator
                                                     CRITICALITY reject EXTENSION
    ID id-E-AGCH-Table-Choice
                                                     CRITICALITY ignore EXTENSION E-AGCH-Table-Choice
                                                                                                               PRESENCE conditional },
   -- The IE shall be present if the SixteenOAM UL Operation Indicator IE is set to "Activate" --
EDCH-FDD-InformationResponse ::= SEQUENCE {
   eDCH-MACdFlow-Specific-InformationResponse
                                                        EDCH-MACdFlow-Specific-InformationResponse,
   hARO-Process-Allocation-Scheduled-2ms-EDCH
                                                        HARO-Process-Allocation-2ms-EDCH
                                                                                                                                OPTIONAL,
   iE-Extensions
                                                        ProtocolExtensionContainer { { EDCH-FDD-InformationResponse-ExtIEs } }
                                                                                                                                OPTIONAL,
EDCH-FDD-InformationResponse-ExtIEs RNSAP-PROTOCOL-EXTENSION ::=
EDCH-MACdFlow-Specific-InformationResponse ::= SEOUENCE (SIZE (1..maxNrOfEDCHMACdFlows)) OF EDCH-MACdFlow-Specific-InformationResponseItem
EDCH-MACdFlow-Specific-InformationResponseItem ::= SEQUENCE {
   eDCH-MACdFlow-ID
                                                 EDCH-MACdFlow-ID,
   bindingID
                                                 BindingID
                                                                                                                  OPTIONAL,
                                                 TransportLayerAddress
   transportLayerAddress
                                                                                                                  OPTIONAL,
   hARO-Process-Allocation-NonSched-2ms-EDCH
                                                 HARQ-Process-Allocation-2ms-EDCH
                                                                                                                  OPTIONAL,
                              ProtocolExtensionContainer { {EDCH-MACdFlow-Specific-InformationResponseItem-ExtIEs} } OPTIONAL,
   iE-Extensions
```

```
EDCH-MACdFlow-Specific-InformationResponseItem-ExtIEs RNSAP-PROTOCOL-EXTENSION ::= {
    PRESENCE optional }, -- FDD only
EDCH-FDD-Information-To-Modify ::= SEQUENCE {
    eDCH-MACdFlow-Specific-Information
                                                  EDCH-MACdFlow-Specific-InfoToModifyList,
   hARQ-Process-Allocation-Scheduled-2ms-EDCH
                                                  HARQ-Process-Allocation-2ms-EDCH
                                                                                                                              OPTIONAL,
    e-DCH-Maximum-Bitrate
                                                  E-DCH-Maximum-Bitrate
                                                                                                                              OPTIONAL,
    e-DCH-Processing-Overload-Level
                                                  E-DCH-Processing-Overload-Level
                                                                                                                              OPTIONAL,
    e-DCH-Reference-Power-Offset
                                                  E-DCH-Reference-Power-Offset
                                                                                                                              OPTIONAL,
   mACeReset-Indicator
                                                  MACeReset-Indicator
                                                                                                                              OPTIONAL.
    iE-Extensions
                                                  ProtocolExtensionContainer { { EDCH-FDD-Information-To-Modify-ExtIEs } }
                                                                                                                              OPTIONAL.
EDCH-FDD-Information-To-Modify-ExtIEs RNSAP-PROTOCOL-EXTENSION ::= {
 ID id-E-DCH-PowerOffset-for-SchedulingInfo
                                                  CRITICALITY ignore EXTENSION
                                                                                 E-DCH-PowerOffset-for-SchedulingInfo
                                                                                                                           PRESENCE optional }
 ID id-SixteenQAM-UL-Operation-Indicator
                                                  CRITICALITY reject
                                                                     EXTENSION
                                                                                 SixteenOAM-UL-Operation-Indicator
                                                                                                                           PRESENCE optional }
 ID id-E-DCH-MACdPDUSizeFormat
                                                  CRITICALITY reject EXTENSION
                                                                                 E-DCH-MACdPDUSizeFormat
                                                                                                                           PRESENCE optional }
 ID id-E-DCH-DL-Control-Channel-Grant-Information CRITICALITY ignore EXTENSION
                                                                                 E-DCH-DL-Control-Channel-Grant-Information PRESENCE optional |
{ ID id-E-AGCH-Table-Choice
                                                  CRITICALITY ignore EXTENSION
                                                                                 E-AGCH-Table-Choice
                                                                                                                           PRESENCE
conditional }.
-- The IE shall be present if the SixteenQAM UL Operation Indicator IE is set to "Activate"--
E-DCH-FDD-Update-Information ::= SEQUENCE
    e-DCH-MACdFlow-Specific-UpdateInformation
                                                  E-DCH-MACdFlow-Specific-UpdateInformation
                                                                                                                                    OPTIONAL,
    hARO-Process-Allocation-Scheduled-2ms-EDCH
                                                  HARO-Process-Allocation-2ms-EDCH
                                                                                                                                    OPTIONAL,
                                                  ProtocolExtensionContainer { { E-DCH-FDD-Update-Information-ExtIEs } }
   iE-Extensions
                                                                                                                                    OPTIONAL,
E-DCH-FDD-Update-Information-ExtlEs RNSAP-PROTOCOL-EXTENSION ::=
    { ID id-E-DCH-DL-Control-Channel-Change-Information
                                                              CRITICALITY ignore EXTENSION E-DCH-DL-Control-Channel-Change-Information
    PRESENCE optional },
E-DCH-MACdFlow-Specific-UpdateInformation ::= SEQUENCE (SIZE (1..maxNrOfEDCHMACdFlows)) OF E-DCH-MACdFlow-Specific-UpdateInformation-Item
E-DCH-MACdFlow-Specific-UpdateInformation-Item ::= SEQUENCE {
    e-DCH-MACdFlow-ID
                                                  EDCH-MACdFlow-ID,
   hARO-Process-Allocation-NonSched-2ms-EDCH
                                                  HARO-Process-Allocation-2ms-EDCH
                                                                                                                                    OPTIONAL,
   iE-Extensions
                                                  ProtocolExtensionContainer { { E-DCH-MACdFlow-Specific-UpdateInformation-Item-ExtIEs} }
   OPTIONAL,
    . . .
E-DCH-MACdFlow-Specific-UpdateInformation-Item-ExtIEs RNSAP-PROTOCOL-EXTENSION ::= {
```

```
E-DCH-DL-Control-Channel-Change-Information ::= SEQUENCE (SIZE (1..maxNrOfEDCHRLs)) OF E-DCH-DL-Control-Channel-Change-Information-Item
E-DCH-DL-Control-Channel-Change-Information-Item ::= SEQUENCE {
    e-DCH-RL-ID
                                            RL-ID.
                                            ProtocolExtensionContainer { { E-DCH-DL-Control-Channel-Change-Information-Item-ExtIEs} } OPTIONAL,
    iE-Extensions
E-DCH-DL-Control-Channel-Change-Information-Item-ExtIEs RNSAP-PROTOCOL-EXTENSION ::= {
E-DCH-DL-Control-Channel-Grant-Information ::= SEQUENCE (SIZE (1..maxNrOfEDCHRLs)) OF E-DCH-DL-Control-Channel-Grant-Information-Item
E-DCH-DL-Control-Channel-Grant-Information-Item ::= SEQUENCE {
    e-DCH-RL-ID
                                            ProtocolExtensionContainer { { E-DCH-DL-Control-Channel-Grant-Information-Item-ExtIEs} } OPTIONAL,
    iE-Extensions
    . . .
E-DCH-DL-Control-Channel-Grant-Information-Item-ExtIEs RNSAP-PROTOCOL-EXTENSION ::= {
E-DCH-Grant-Type-Information ::= CHOICE {
    e-DCH-Non-Scheduled-Transmission-Grant
                                                E-DCH-Non-Scheduled-Transmission-Grant-Items,
    e-DCH-Scheduled-Transmission-Grant
                                                NULL,
    . . .
E-DCH-HARQ-PO-FDD ::= INTEGER (0.. maxNrOfEDCH-HARQ-PO-QUANTSTEPs)
E-DCH-LogicalChannelInformation ::= SEQUENCE (SIZE (1..maxNoOfLogicalChannels)) OF E-DCH-LogicalChannelInformationItem
E-DCH-LogicalChannelInformationItem ::= SEQUENCE
    logicalChannelId
                                    LogicalChannelID,
    schedulingPriorityIndicator
                                    SchedulingPriorityIndicator,
    schedulingInformation
                                    SchedulingInformation,
    mACes-GuaranteedBitRate
                                    MACes-Guaranteed-Bitrate
                                                                     OPTIONAL,
    eDCH-DDT-Value
                                    EDCH-DDI-Value,
    mACd-PDU-Size-List
                                    E-DCH-MACdPDU-SizeList,
                                    ProtocolExtensionContainer { { E-DCH-LogicalChannelInformationItem-ExtIEs } }
    iE-Extensions
                                                                                                                           OPTIONAL,
    . . .
E-DCH-LogicalChannelInformationItem-ExtIEs RNSAP-PROTOCOL-EXTENSION ::=
      ID id-MaximumMACdPDU-SizeExtended
                                            CRITICALITY reject
                                                                     EXTENSION
                                                                                MAC-PDU-SizeExtended
                                                                                                        PRESENCE optional |
      ID id-MACes-Maximum-Bitrate-LCR
                                            CRITICALITY ignore
                                                                     EXTENSION
                                                                                MACes-Maximum-Bitrate-LCR
                                                                                                               PRESENCE optional | -- 1.28 Mcps TDD
only
```

```
{ ID id-UE-AggregateMaximumBitRate-Enforcement-Indicator
                                                                CRITICALITY ignore EXTENSION UE-AggregateMaximumBitRate-Enforcement-Indicator
    PRESENCE optional },
    . . .
E-DCH-Maximum-Bitrate ::= INTEGER (0..5742,...,5743..11498)
E-DCH-PowerOffset-for-SchedulingInfo ::= INTEGER (0.. maxNrOfEDCH-HARQ-PO-QUANTSTEPs)
E-DCH-Processing-Overload-Level ::= INTEGER (0..10,...)
E-DCH-Reference-Power-Offset ::= INTEGER (0.. maxNrOfEDCH-HARQ-PO-QUANTSTEPs)
E-DCH-MACdPDU-SizeList ::= SEOUENCE (SIZE (1..maxNrOfMACdPDUSize)) OF E-DCH-MACdPDU-SizeListItem
E-DCH-MACdPDU-SizeListItem ::= SEQUENCE {
    mACdPDU-Size
    iE-Extensions
                                    ProtocolExtensionContainer { { E-DCH-MACdPDU-SizeListItem-ExtIEs } }
                                                                                                                  OPTIONAL,
    . . .
E-DCH-MACdPDU-SizeListItem-ExtIEs RNSAP-PROTOCOL-EXTENSION ::=
E-DCH-MACdPDUSizeFormat ::= ENUMERATED {
    fixedMACdPDU-Size,
    flexibleMACdPDU-Size
E-DCH-LogicalChannelToModify ::= SEQUENCE (SIZE (1..maxNoOfLogicalChannels)) OF E-DCH-LogicalChannelToModifyItem
E-DCH-LogicalChannelToModifyItem ::= SEQUENCE {
    logicalChannelId
                                    LogicalChannelID,
    schedulingPriorityIndicator
                                    SchedulingPriorityIndicator
                                                                    OPTIONAL,
    schedulingInformation
                                    SchedulingInformation
                                                                    OPTIONAL,
                                    MACes-Guaranteed-Bitrate
    mACes-GuaranteedBitRate
                                                                    OPTIONAL,
    eDCH-DDI-Value
                                    EDCH-DDI-Value
                                                                    OPTIONAL,
                                    E-DCH-MACdPDU-SizeToModifyList,
    mACd-PDU-Size-List
                                    ProtocolExtensionContainer { { E-DCH-LogicalChannelToModifyItem-ExtIEs } }
    iE-Extensions
                                                                                                                        OPTIONAL,
E-DCH-LogicalChannelToModifyItem-ExtIEs RNSAP-PROTOCOL-EXTENSION ::= {
      ID id-MaximumMACdPDU-SizeExtended
                                            CRITICALITY reject
                                                                                MAC-PDU-SizeExtended
                                                                                                        PRESENCE optional | |
                                                                    EXTENSION MACes-Maximum-Bitrate-LCR
     ID id-MACes-Maximum-Bitrate-LCR
                                            CRITICALITY ignore
                                                                                                              PRESENCE optional \, -- 1.28 Mcps TDD only
E-DCH-MACdPDU-SizeToModifyList ::= SEQUENCE (SIZE (0..maxNrOfMACdPDUSize)) OF E-DCH-MACdPDU-SizeListItem
```

```
E-DCH-LogicalChannelToDelete ::= SEOUENCE (SIZE (1..maxNoOfLogicalChannels)) OF E-DCH-LogicalChannelToDeleteItem
E-DCH-LogicalChannelToDeleteItem ::= SEQUENCE {
    logicalChannelId
                                    LogicalChannelID,
    iE-Extensions
                                    ProtocolExtensionContainer { { E-DCH-LogicalChannelToDeleteItem-ExtIEs } }
                                                                                                                       OPTIONAL,
E-DCH-LogicalChannelToDeleteItem-ExtIEs RNSAP-PROTOCOL-EXTENSION ::= {
LogicalChannelID ::= INTEGER (1..15)
EDCH-MACdFlow-ID ::= INTEGER (0..maxNrOfEDCHMACdFlows-1)
EDCH-MACdFlow-ID-LCR ::= INTEGER (0..maxNrOfEDCHMACdFlowsLCR-1)
EDCH-MACdFlows-Information ::= SEQUENCE {
    eDCH-MACdFlow-Specific-Information
                                                    EDCH-MACdFlow-Specific-InfoList,
                                                    ProtocolExtensionContainer { { EDCH-MACdFlow-Information-ExtIEs } }
    iE-Extensions
                                                                                                                                OPTIONAL,
    . . .
E-DCH-MACdFlow-Multiplexing-List ::= BIT STRING ( SIZE(maxNrOfEDCHMACdFlows) )
EDCH-MACdFlow-Information-ExtIEs RNSAP-PROTOCOL-EXTENSION ::= {
EDCH-MACdFlow-Specific-InfoList ::= SEQUENCE (SIZE (1..maxNrOfEDCHMACdFlows)) OF EDCH-MACdFlow-Specific-InfoItem
EDCH-MACdFlow-Specific-InfoItem ::= SEQUENCE
    eDCH-MACdFlow-ID
                                        EDCH-MACdFlow-ID,
    allocationRetentionPriority
                                        AllocationRetentionPriority
                                                                            OPTIONAL,
    tn10oS
                                        Tnl0os
                                                                            OPTIONAL,
    payloadCRC-PresenceIndicator
                                        PayloadCRC-PresenceIndicator,
    maxNr-Retransmissions-EDCH
                                        MaxNr-Retransmissions-EDCH,
    trafficClass
                                        TrafficClass,
    eDCH-HARO-PO-FDD
                                        E-DCH-HARQ-PO-FDD,
    eDCH-MACdFlow-Multiplexing-List
                                        E-DCH-MACdFlow-Multiplexing-List
                                                                            OPTIONAL,
    eDCH-Grant-Type-Information
                                        E-DCH-Grant-Type-Information
                                                                            OPTIONAL,
    bundlingModeIndicator
                                        BundlingModeIndicator
                                                                            OPTIONAL,
    eDCHLogicalChannelInformation
                                        E-DCH-LogicalChannelInformation,
    iE-Extensions
                                        ProtocolExtensionContainer { { EDCH-MACdFlow-Specific-InfoItem-ExtIEs } }
                                                                                                                          OPTIONAL
EDCH-MACdFlow-Specific-InfoItem-ExtIEs RNSAP-PROTOCOL-EXTENSION ::= {
    {ID id-TrCH-SrcStatisticsDescr CRITICALITY ignore EXTENSION TrCH-SrcStatisticsDescr PRESENCE optional },
```

```
EDCH-MACdFlow-Specific-InfoToModifyList ::= SEOUENCE (SIZE (1..maxNrOfEDCHMACdFlows)) OF EDCH-MACdFlow-Specific-InfoToModifyItem
EDCH-MACdFlow-Specific-InfoToModifyItem ::= SEQUENCE {
    eDCH-MACdFlow-ID
                                         EDCH-MACdFlow-ID.
    allocationRetentionPriority
                                        AllocationRetentionPriority
                                                                             OPTIONAL
    transportBearerRequestIndicator
                                        TransportBearerRequestIndicator,
    tnlOoS
                                                                             OPTIONAL,
    maxNr-Retransmissions-EDCH
                                        MaxNr-Retransmissions-EDCH
                                                                             OPTIONAL,
    trafficClass
                                        TrafficClass
                                                                             OPTIONAL,
                                        E-DCH-HARQ-PO-FDD
    eDCH-HARQ-PO-FDD
                                                                             OPTIONAL,
    eDCH-MACdFlow-Multiplexing-List
                                        E-DCH-MACdFlow-Multiplexing-List
                                                                             OPTIONAL,
    eDCH-Grant-Type-Information
                                        E-DCH-Grant-Type-Information
                                                                             OPTIONAL,
    bundlingModeIndicator
                                        BundlingModeIndicator
                                                                             OPTIONAL,
    eDCH-LogicalChannelToAdd
                                        E-DCH-LogicalChannelInformation
                                                                             OPTIONAL,
    eDCH-LogicalChannelToModify
                                        E-DCH-LogicalChannelToModify
                                                                             OPTIONAL,
    eDCH-LogicalChannelToDelete
                                        E-DCH-LogicalChannelToDelete
                                                                             OPTIONAL,
    iE-Extensions
                                        ProtocolExtensionContainer { { EDCH-MACdFlow-Specific-InfoToModifyItem-ExtIEs } }
                                                                                                                                  OPTIONAL,
    . . .
EDCH-MACdFlow-Specific-InfoToModifyItem-ExtIEs RNSAP-PROTOCOL-EXTENSION ::= {
EDCH-MACdFlows-To-Delete ::= SEOUENCE (SIZE (1..maxNrOfEDCHMACdFlows)) OF EDCH-MACdFlows-To-Delete-Item
EDCH-MACdFlows-To-Delete-Item ::= SEQUENCE {
    eDCH-MACdFlow-ID
                                         EDCH-MACdFlow-ID,
    iE-Extensions
                                         ProtocolExtensionContainer { { EDCH-MACdFlows-To-Delete-Item-ExtIEs } }
                                                                                                                         OPTIONAL,
    . . .
EDCH-MACdFlows-To-Delete-Item-ExtIEs RNSAP-PROTOCOL-EXTENSION ::= {
EDCH-RL-Indication ::= ENUMERATED {
    eDCH,
    non-EDCH
E-DCH-Non-Scheduled-Transmission-Grant-Items ::= SEQUENCE {
    -- The following IE shall be ignored if id-Ext-Max-Bits-MACe-PDU-non-scheduled is present in E-DCH-Non-Scheduled-Transmission-Grant-Items-
ExtIEs
    maxBits-MACe-PDU-non-scheduled
                                                 Max-Bits-MACe-PDU-non-scheduled,
    hARO-Process-Allocation-NonSched-2ms
                                                 HARO-Process-Allocation-2ms-EDCH
    OPTIONAL,
                                                 ProtocolExtensionContainer { { E-DCH-Non-Scheduled-Transmission-Grant-Items-ExtIEs} }
    iE-Extensions
    OPTIONAL,
E-DCH-Non-Scheduled-Transmission-Grant-Items-ExtIEs RNSAP-PROTOCOL-EXTENSION ::= {
```

```
-- The following IE shall be present if the maximum number of bits to be signalled exceeds maxNrOfBits-MACe-PDU-non-scheduled
    { ID id-Ext-Max-Bits-MACe-PDU-non-scheduled
                                                    CRITICALITY reject
                                                                             EXTENSION
                                                                                         Ext-Max-Bits-MACe-PDU-non-scheduled
                                                                                                                                 PRESENCE optional },
    . . .
E-DCH-TFCI-Table-Index ::= INTEGER (0..1,...,2..7)
E-DCH-Serving-cell-change-informationResponse ::= SEQUENCE {
    e-DCH-serving-cell-outcome-choice
                                            E-DCH-serving-cell-change-choice,
                                            ProtocolExtensionContainer { { E-DCH-serving-cell-change-informationResponse-ExtIEs} } OPTIONAL,
    iE-Extensions
E-DCH-serving-cell-change-informationResponse-ExtlEs RNSAP-PROTOCOL-EXTENSION ::= {
E-DCH-serving-cell-change-choice ::= CHOICE {
    e-DCH-serving-cell-change-successful
                                                E-DCH-serving-cell-change-successful,
    e-DCH-serving-cell-change-unsuccessful
                                                E-DCH-serving-cell-change-unsuccessful,
E-DCH-serving-cell-change-successful ::= SEQUENCE
    e-DCH-RL-InformationList-Rsp
                                                     E-DCH-RL-InformationList-Rsp,
    iE-Extensions
                                                     ProtocolExtensionContainer { { E-DCH-serving-cell-change-successful-ExtIEs} } OPTIONAL,
    . . .
E-DCH-serving-cell-change-successful-ExtIEs RNSAP-PROTOCOL-EXTENSION ::= {
    . . .
E-DCH-RL-InformationList-Rsp ::= SEQUENCE (SIZE (0..maxNrOfRLs)) OF E-DCH-RL-InformationList-Rsp-Item
E-DCH-RL-InformationList-Rsp-Item ::= SEQUENCE {
    e-DCH-reconfigured-RL-Id
                                                RL-ID.
    e-DCH-FDD-DL-Control-Channel-Info
                                                EDCH-FDD-DL-ControlChannelInformation,
    iE-Extensions
                                                ProtocolExtensionContainer { { E-DCH-RL-InformationList-Rsp-Item-ExtIEs} } OPTIONAL,
    . . .
E-DCH-RL-InformationList-Rsp-Item-ExtIEs RNSAP-PROTOCOL-EXTENSION ::= {
E-DCH-serving-cell-change-unsuccessful ::= SEQUENCE {
    cause
                                    ProtocolExtensionContainer { { E-DCH-serving-cell-change-unsuccessful-ExtIEs} } OPTIONAL,
    iE-Extensions
```

```
E-DCH-serving-cell-change-unsuccessful-ExtIEs RNSAP-PROTOCOL-EXTENSION ::= {
E-DCH-TTI-Length ::= CHOICE {
               DTX-Cycle-2ms-Items,
   two-ms
               DTX-Cvcle-10ms-Items.
   ten-ms
    . . .
E-DCH-TTI-Length-to-Modify ::= CHOICE {
               DTX-Cycle-2ms-to-Modify-Items,
               DTX-Cycle-10ms-to-Modify-Items,
    ten-ms
EDPCH-Information-FDD ::= SEQUENCE {
   maxSet-E-DPDCHs
                                                          Max-Set-E-DPDCHs,
   punctureLimit
                                                          PunctureLimit,
   e-TFCS-Information
                                                              E-TFCS-Information,
   e-TTT
                                                          E-TTI,
   e-DPCCH-PO
                                                          E-DPCCH-PO,
   e-RGCH-2-IndexStepThreshold
                                                          E-RGCH-2-IndexStepThreshold,
                                                          E-RGCH-3-IndexStepThreshold.
   e-RGCH-3-IndexStepThreshold
                                                          HARO-Info-for-E-DCH,
   hARO-Info-for-E-DCH
   hSDSCH-Configured-Indicator
                                                          HSDSCH-Configured-Indicator,
                                       ProtocolExtensionContainer { { EDPCH-Information-FDD-ExtIEs } }
   iE-Extensions
                                                                                                          OPTIONAL,
    . . .
EDPCH-Information-FDD-ExtIEs RNSAP-PROTOCOL-EXTENSION ::=
    { ID id-MinimumReducedE-DPDCH-GainFactor
                                                   CRITICALITY ignore EXTENSION MinimumReducedE-DPDCH-GainFactor PRESENCE optional },
   . . .
EDPCH-Information-RLReconfPrepare-FDD ::= SEQUENCE {
   maxSet-E-DPDCHs
                                              Max-Set-E-DPDCHs
                                                                      OPTIONAL,
   punctureLimit
                                                                      OPTIONAL,
                                              PunctureLimit
   e-TFCS-Information
                                              E-TFCS-Information
                                                                      OPTIONAL,
   e-TTI
                                              E-TTI
                                                                      OPTIONAL,
   e-DPCCH-PO
                                              E-DPCCH-PO
                                                                      OPTIONAL,
   e-RGCH-2-IndexStepThreshold
                                              E-RGCH-2-IndexStepThreshold
                                                                                  OPTIONAL,
   e-RGCH-3-IndexStepThreshold
                                              E-RGCH-3-IndexStepThreshold
                                                                                  OPTIONAL,
   hARQ-Info-for-E-DCH
                                              HARQ-Info-for-E-DCH
                                                                                  OPTIONAL,
   hSDSCH-Configured-Indicator
                                              HSDSCH-Configured-Indicator
                                                                                  OPTIONAL,
                                       iE-Extensions
                                                                                                                            OPTIONAL,
    . . .
EDPCH-Information-RLReconfPrepare-FDD-ExtIEs RNSAP-PROTOCOL-EXTENSION ::= {
    { ID id-MinimumReducedE-DPDCH-GainFactor
                                                  CRITICALITY ignore EXTENSION MinimumReducedE-DPDCH-GainFactor PRESENCE optional },
    . . .
```

```
EDPCH-Information-RLReconfRequest-FDD ::= SEQUENCE {
   maxSet-E-DPDCHs
                                                          Max-Set-E-DPDCHs
                                                                                                                           OPTIONAL,
   punctureLimit
                                                          PunctureLimit
                                                                                                                           OPTIONAL.
   e-TFCS-Information
                                                          E-TFCS-Information
                                                                                                                           OPTIONAL,
    e-TTI
                                                          E-TTI
                                                                                                                           OPTIONAL,
   e-DPCCH-PO
                                                          E-DPCCH-PO
                                                                                                                           OPTIONAL,
                                                          E-RGCH-2-IndexStepThreshold
   e-RGCH-2-IndexStepThreshold
                                                                                                                           OPTIONAL,
    e-RGCH-3-IndexStepThreshold
                                                          E-RGCH-3-IndexStepThreshold
                                                                                                                           OPTIONAL,
   hARQ-Info-for-E-DCH
                                                          HARQ-Info-for-E-DCH
                                                                                                                           OPTIONAL,
                                                          HSDSCH-Configured-Indicator
   hSDSCH-Configured-Indicator
                                                                                                                           OPTIONAL,
                                      iE-Extensions
                                                                                                                           OPTIONAL,
    . . .
EDPCH-Information-RLReconfRequest-FDD-ExtIEs RNSAP-PROTOCOL-EXTENSION ::= {
    { ID id-MinimumReducedE-DPDCH-GainFactor
                                                  CRITICALITY ignore EXTENSION MinimumReducedE-DPDCH-GainFactor PRESENCE optional },
    . . .
E-DPCCH-PO ::= INTEGER (0..maxNrOfEDPCCH-PO-OUANTSTEPs)
E-DPDCH-PowerInterpolation ::= BOOLEAN
E-Primary-Secondary-Grant-Selector ::= ENUMERATED {
   primary,
    secondary
EHICH-SignatureSequence ::= INTEGER (0..maxNrofSigSegERGHICH-1)
E-RGCH-Release-Indicator ::= ENUMERATED {e-RGCHreleased}
ERGCH-SignatureSequence ::= INTEGER (0..maxNrofSigSegERGHICH-1)
E-Serving-Grant-Value ::= INTEGER (0..38)
E-RGCH-2-IndexStepThreshold ::= INTEGER (0..37)
E-RGCH-3-IndexStepThreshold ::= INTEGER (0..37)
EDCH-Serving-RL ::= CHOICE {
   e-DCH-Serving-RL-in-this-DRNS
                                          EDCH-Serving-RL-in-this-DRNS,
   e-DCH-Serving-RL-not-in-this-DRNS
                                          NULL.
EDCH-Serving-RL-in-this-DRNS ::= SEQUENCE {
    e-DCH-Serving-RL-Id
                                   ProtocolExtensionContainer { { EDCH-Serving-RL-in-this-DRNS-ExtIEs} }
   iE-Extensions
                                                                                                                OPTIONAL,
    . . .
```

```
EDCH-Serving-RL-in-this-DRNS-ExtIEs RNSAP-PROTOCOL-EXTENSION ::=
Enhanced-FACH-Information-ResponseFDD ::= SEQUENCE {
    common-HS-DSCH-RNTI-priorityQueueInfo-EnhancedFACH
                                                                         PriorityQueue-InfoList-EnhancedFACH-PCH,
    dedicated-HS-DSCH-RNTI-priorityQueueInfo-EnhancedFACH
                                                                         PriorityQueue-InfoList-EnhancedFACH-PCH,
    priorityQueueInfo-EnhancedPCH
                                                PriorityQueue-InfoList-EnhancedFACH-PCH
    hSDSCH-Initial-Capacity-Allocation
                                                            HSDSCH-Initial-Capacity-Allocation,
    hSDSCH-RNTI
                                                            HSDSCH-RNTI
                                                                                                                                 OPTIONAL,
    iE-Extensions
                                        ProtocolExtensionContainer { { Enhanced-FACH-Information-ResponseFDD-ExtIEs } }
                                                                                                                                 OPTIONAL,
    . . .
Enhanced-FACH-Information-ResponseFDD-ExtIEs RNSAP-PROTOCOL-EXTENSION ::= {
Enhanced-FACH-Information-ResponseLCR ::= SEQUENCE
    common-HS-DSCH-RNTI-priorityQueueInfo-EnhancedFACH
                                                                         PriorityQueue-InfoList-EnhancedFACH-PCH,
    dedicated-HS-DSCH-RNTI-priorityQueueInfo-EnhancedFACH
                                                                         PriorityQueue-InfoList-EnhancedFACH-PCH,
    priorityQueueInfo-EnhancedPCH
                                                PriorityQueue-InfoList-EnhancedFACH-PCH
                                                                                                            OPTIONAL,
    hSDSCH-Initial-Capacity-Allocation
                                                            HSDSCH-Initial-Capacity-Allocation,
    hSDSCH-RNTI
                                                            HSDSCH-RNTI
                                                                                                                                 OPTIONAL,
                                        ProtocolExtensionContainer { { Enhanced-FACH-Information-ResponseLCR-ExtIEs } }
    iE-Extensions
                                                                                                                                 OPTIONAL,
Enhanced-FACH-Information-ResponseLCR-ExtIEs RNSAP-PROTOCOL-EXTENSION ::= {
Enhanced-FACH-Support-Indicator ::= NULL
EnhancedHSServingCC-Abort ::= ENUMERATED {abortEnhancedHSServingCC,...}
Enhanced-PCH-Capability ::= ENUMERATED {
    enhanced-pch-capable,
    enhanced-pch-not-capable
E-RNTI ::= INTEGER (0..65535)
E-TFCI ::= INTEGER (0..127)
E-TFCI-BetaEC-Boost ::= INTEGER (0..127,...)
E-TFCI-Boost-Information ::= SEQUENCE {
    e-TFCI-BetaEC-Boost
                                                    E-TFCI-BetaEC-Boost,
    uL-Delta-T2TP
                                                    UL-Delta-T2TP
                                                                             OPTIONAL,
    -- This IE shall be present if the E-TFCI BetaEC Boost IE value is not set to 127.
```

```
ProtocolExtensionContainer { { E-TFCI-Boost-Information-ExtIEs} }
   iE-Extensions
                                                                                                                OPTIONAL,
E-TFCI-Boost-Information-ExtIEs RNSAP-PROTOCOL-EXTENSION ::= {
E-TFCS-Information ::= SEQUENCE {
   e-DCH-TFCI-Table-Index
                                                       E-DCH-TFCI-Table-Index.
   e-DCH-Min-Set-E-TFCI
                                                E-TFCI,
   reference-E-TFCI-Information
                                                Reference-E-TFCI-Information,
   iE-Extensions
                                                ProtocolExtensionContainer { {E-TFCS-Information-ExtIEs} }
                                                                                                              OPTIONAL,
   . . .
E-TFCS-Information-ExtlEs RNSAP-PROTOCOL-EXTENSION ::= {
     PRESENCE optional
} |
    ID id-E-TFCI-Boost-Information
                                                    CRITICALITY reject EXTENSION E-TFCI-Boost-Information
                                                                                                                         PRESENCE optional
    { ID id-E-DPDCH-PowerInterpolation
                                                    CRITICALITY reject EXTENSION E-DPDCH-PowerInterpolation
                                                                                                                         PRESENCE optional
E-DCH-Minimum-Set-E-TFCIValidityIndicator ::= ENUMERATED {
   e-DCH-Minimum-Set-E-TFCI-response-not-valid
E-TTI ::= ENUMERATED {
   tti10.
   tti2
-- 10ms TTI, 2ms TTI
E-AGCH-PowerOffset ::= INTEGER (0..255,...)
-- PowerOffset = -32 + offset * 0.25
-- Unit dB, Range -32dB .. +31.75dB, Step +0.25dB
E-RGCH-PowerOffset ::= INTEGER (0..255,...)
-- PowerOffset = -32 + offset * 0.25
-- Unit dB, Range -32dB .. +31.75dB, Step +0.25dB
E-HICH-PowerOffset ::= INTEGER (0..255,...)
-- PowerOffset = -32 + offset * 0.25
-- Unit dB, Range -32dB .. +31.75dB, Step +0.25dB
Enhanced-PrimaryCPICH-EcNo
                                 ::= INTEGER (0..49)
EventA ::= SEQUENCE {
   measurementTreshold
                          MeasurementThreshold,
   measurementHysteresisTime MeasurementHysteresisTime
                                                           OPTIONAL,
```

```
ProtocolExtensionContainer { {EventA-ExtIEs} } OPTIONAL,
    iE-Extensions
EventA-ExtIEs RNSAP-PROTOCOL-EXTENSION ::= {
EventB ::= SEQUENCE {
                           MeasurementThreshold,
   measurementTreshold
   measurementHysteresisTime MeasurementHysteresisTime
                                                               OPTIONAL,
                           ProtocolExtensionContainer { {EventB-ExtIEs} } OPTIONAL,
   iE-Extensions
EventB-ExtIEs RNSAP-PROTOCOL-EXTENSION ::= {
EventC ::= SEQUENCE {
   measurementIncreaseDecreaseThreshold MeasurementIncreaseDecreaseThreshold,
   measurementChangeTime
                               MeasurementChangeTime,
                           ProtocolExtensionContainer { {EventC-ExtIEs} } OPTIONAL,
   iE-Extensions
EventC-ExtIEs RNSAP-PROTOCOL-EXTENSION ::= {
EventD ::= SEQUENCE {
   measurementIncreaseDecreaseThreshold
                                          MeasurementIncreaseDecreaseThreshold,
   measurementChangeTime
                               MeasurementChangeTime,
                     ProtocolExtensionContainer { {EventD-ExtIEs} } OPTIONAL,
   iE-Extensions
EventD-ExtIEs RNSAP-PROTOCOL-EXTENSION ::= {
EventE ::= SEQUENCE {
   measurementThreshold1
                               MeasurementThreshold,
   measurementThreshold2
                               MeasurementThreshold
                                                               OPTIONAL.
   measurementHysteresisTime MeasurementHysteresisTime
                                                               OPTIONAL,
    reportPeriodicity
                               ReportPeriodicity
                                                           OPTIONAL,
                           ProtocolExtensionContainer { {EventE-ExtIEs} } OPTIONAL,
   iE-Extensions
EventE-ExtIEs RNSAP-PROTOCOL-EXTENSION ::= {
```

```
EventF ::= SEQUENCE {
   measurementThreshold1
                                MeasurementThreshold.
    measurementThreshold2
                                MeasurementThreshold
                                                                OPTIONAL,
    measurementHysteresisTime MeasurementHysteresisTime
                                                                OPTIONAL,
    reportPeriodicity
                            ReportPeriodicity
                                                         OPTIONAL,
                            ProtocolExtensionContainer { {EventF-ExtIEs} } OPTIONAL,
    iE-Extensions
EventF-ExtIEs RNSAP-PROTOCOL-EXTENSION ::= {
ExtendedGSMCellIndividualOffset ::= INTEGER (-50..-11 | 11..50)
E-DCH-Information ::= SEQUENCE {
    e-PUCH-Information
                                                E-PUCH-Information,
    e-TFCS-Information-TDD
                                                E-TFCS-Information-TDD,
    e-DCH-MACdFlows-Information-TDD
                                                E-DCH-MACdFlows-Information-TDD,
    e-DCH-TDD-Information
                                                E-DCH-TDD-Information,
                                                ProtocolExtensionContainer { { E-DCH-Information-ExtIEs} }
   iE-Extensions
                                                                                                                        OPTIONAL,
E-DCH-Information-ExtlEs RNSAP-PROTOCOL-EXTENSION ::= {
E-PUCH-Information ::= SEQUENCE {
   minCR
                                                CodeRate,
   maxCR
                                                CodeRate,
   harqInfo
                                                HARQ-Info-for-E-DCH,
   n-E-UCCH
                                                N-E-UCCH,
                                                ProtocolExtensionContainer { { E-PUCH-Information-ExtIEs } }
   iE-Extensions
                                                                                                                        OPTIONAL,
E-PUCH-Information-ExtlEs RNSAP-PROTOCOL-EXTENSION ::= {
E-TFCS-Information-TDD ::= SEQUENCE {
                                                E-DCH-QPSK-RefBetaInfo,
    e-DCH-QPSK-RefBetaInfo
                                                E-DCH-sixteenOAM-RefBetaInfo,
    e-DCH-sixteenOAM-RefBetaInfo
                                                ProtocolExtensionContainer { { E-TFCS-Information-TDD-ExtIEs } }
   iE-Extensions
                                                                                                                        OPTIONAL,
    . . .
E-TFCS-Information-TDD-ExtIES RNSAP-PROTOCOL-EXTENSION ::= {
E-DCH-OPSK-RefBetaInfo ::= SEQUENCE (SIZE (1..maxNrOfRefBetas)) OF E-DCH-RefBeta-Item
```

```
E-DCH-sixteenOAM-RefBetaInfo ::= SEOUENCE (SIZE (1..maxNrOfRefBetas)) OF E-DCH-RefBeta-Item
E-DCH-RefBeta-Item ::= SEQUENCE {
    refCodeRate
                            CodeRate-short,
                            RefBeta
    refBeta
E-DCH-MACdFlows-Information-TDD ::= SEQUENCE (SIZE (1..maxNrOfEDCHMACdFlows)) OF E-DCH-MACdFlow-InfoTDDItem
E-DCH-MACdFlow-InfoTDDItem ::= SEQUENCE {
    e-DCH-MACdFlow-ID
                                                    EDCH-MACdFlow-ID,
    allocationRetentionPriority
                                                    AllocationRetentionPriority,
    tnl0os
                                                    TnlOos
                                                                                 OPTIONAL,
    bindingID
                                                    BindingID
                                                                                 OPTIONAL,
    transportLayerAddress
                                                    TransportLayerAddress
                                                                                 OPTIONAL,
    payloadCRC-PresenceIndicator
                                                    PayloadCRC-PresenceIndicator,
    maximum-Number-of-Retransmissions-For-E-DCH
                                                    MaxNr-Retransmissions-EDCH,
    eDCH-HARO-PO-TDD
                                                    E-DCH-HARO-PO-TDD,
    eDCH-MACdFlow-Multiplexing-List
                                                    E-DCH-MACdFlow-Multiplexing-List
                                                                                                            OPTIONAL,
    eDCH-Grant-TypeTDD
                                                    E-DCH-Grant-TypeTDD,
                                                    E-DCH-LogicalChannelInformation,
    eDCHLogicalChannelInformation
                                                    ProtocolExtensionContainer { { E-DCH-MACdFlow-InfoTDDItem-ExtIEs} }
    iE-Extensions
                                                                                                                                    OPTIONAL,
    . . .
E-DCH-MACdFlow-InfoTDDItem-ExtIEs RNSAP-PROTOCOL-EXTENSION ::= {
    { ID id-eDCH-MACdFlow-Retransmission-Timer-LCR CRITICALITY ignore
                                                                             EXTENSION E-DCH-MACdFlow-Retransmission-Timer-LCR
                                                                                                                                    PRESENCE optional
     ID id-TrafficClass
                                                    CRITICALITY ignore
                                                                             EXTENSION TrafficClass
                                                                                                                                    PRESENCE
mandatory },
E-DCH-MACdFlow-Retransmission-Timer-LCR ::= ENUMERATED {
ms10, ms15, ms20, ms25, ms30, ms35, ms40, ms45, ms50, ms55, ms60, ms65, ms70, ms75, ms80, ms85, ms90,
ms95, ms100, ms110, ms120, ms140, ms160, ms200, ms240, ms280, ms320, ms400, ms480, ms560,...
E-DCH-HARQ-PO-TDD ::= INTEGER (0..6)
E-DCH-Grant-TypeTDD ::= ENUMERATED {
    scheduled,
    non-scheduled
E-DCH-TimeslotResource ::= BIT STRING (SIZE (13))
E-DCH-PowerResource ::= INTEGER(1..32)
TddE-PUCH-Offset ::= INTEGER(0..255)
E-DCH-TDD-Information ::= SEQUENCE {
```

```
e-DCH-TDD-Maximum-Bitrate
                                                     E-DCH-TDD-Maximum-Bitrate
                                                                                                                         OPTIONAL,
    e-DCH-Processing-Overload-Level
                                                     E-DCH-Processing-Overload-Level
                                                                                                                         OPTIONAL,
    e-DCH-PowerOffset-for-SchedulingInfo
                                                     E-DCH-PowerOffset-for-SchedulingInfo
                                                                                                                         OPTIONAL.
    iE-Extensions
                                                     ProtocolExtensionContainer { { E-DCH-TDD-Information-ExtIEs } }
                                                                                                                         OPTIONAL,
E-DCH-TDD-Information-ExtlEs RNSAP-PROTOCOL-EXTENSION ::= {
E-DCH-TDD-Maximum-Bitrate ::= INTEGER (0..9201,...)
E-DCH-Information-Reconfig ::= SEQUENCE {
    e-PUCH-Information
                                                 E-PUCH-Information
                                                                                                                      OPTIONAL,
    e-TFCS-Information-TDD
                                                 E-TFCS-Information-TDD
                                                                                                                      OPTIONAL,
                                                 E-DCH-MACdFlows-Information-TDD
    e-DCH-MACdFlows-to-Add
                                                                                                                      OPTIONAL,
    e-DCH-MACdFlows-to-Delete
                                                 EDCH-MACdFlows-To-Delete
                                                                                                                      OPTIONAL,
    e-DCH-Non-Scheduled-Grant-Info
                                                 E-DCH-Non-Scheduled-Grant-Info
                                                                                                                      OPTIONAL,
                                                 E-DCH-TDD-Information
    e-DCH-TDD-Information
                                                                                                                      OPTIONAL,
    e-DCH-TDD-Information-to-Modify
                                                 E-DCH-TDD-Information-to-Modify
                                                                                                                      OPTIONAL,
    iE-Extensions
                                                 ProtocolExtensionContainer { { E-DCH-Information-Reconfig-ExtIEs} }
                                                                                                                        OPTIONAL
E-DCH-Information-Reconfig-ExtlEs RNSAP-PROTOCOL-EXTENSION ::=
E-DCH-TDD-Information-to-Modify ::= SEQUENCE {
    e-DCH-TDD-Information-to-Modify-List
                                            E-DCH-TDD-Information-to-Modify-List
                                                                                      OPTIONAL,
    mACeReset-Indicator
                                                                                      OPTIONAL,
                                            MACeReset-Indicator
    iE-Extensions
                                            ProtocolExtensionContainer { { E-DCH-TDD-Information-to-Modify-ExtIEs } }
                                                                                                                            OPTIONAL,
E-DCH-TDD-Information-to-Modify-ExtIEs RNSAP-PROTOCOL-EXTENSION ::= {
    { ID id-E-DCH-MACdPDUSizeFormat
                                                         CRITICALITY reject EXTENSION
                                                                                         E-DCH-MACdPDUSizeFormat
                                                                                                                                  PRESENCE optional },
E-DCH-TDD-Information-to-Modify-List ::= SEQUENCE (SIZE (1..maxNrOfEDCHMACdFlows)) OF E-DCH-MACdFlow-ModifyTDDItem
E-DCH-MACdFlow-ModifyTDDItem ::= SEQUENCE {
    e-DCH-MACdFlow-ID
                                                     EDCH-MACdFlow-ID,
    allocationRetentionPriority
                                                     AllocationRetentionPriority
                                                                                      OPTIONAL,
    transportBearerRequestIndicator
                                                     TransportBearerRequestIndicator,
    bindingID
                                                     BindingID
                                                                                 OPTIONAL,
    transportLayerAddress
                                                     TransportLayerAddress
                                                                                 OPTIONAL,
    tnl0os
                                                     Tnl0os
                                                                                 OPTIONAL,
    maximum-Number-of-Retransmissions-For-E-DCH
                                                     MaxNr-Retransmissions-EDCH
                                                                                      OPTIONAL,
    eDCH-HARO-PO-TDD
                                                     E-DCH-HARO-PO-TDD
                                                                                                          OPTIONAL,
    eDCH-MACdFlow-Multiplexing-List
                                                     E-DCH-MACdFlow-Multiplexing-List
                                                                                                          OPTIONAL,
    eDCH-Grant-TypeTDD
                                                     E-DCH-Grant-TypeTDD
                                                                                                          OPTIONAL,
    e-DCH-LogicalChannelToAdd
                                                     E-DCH-LogicalChannelInformation
                                                                                                                      OPTIONAL,
```

```
e-DCH-LogicalChannelToModify
                                                      E-DCH-LogicalChannelToModify
                                                                                                                        OPTIONAL,
    e-DCH-LogicalChannelToDelete
                                                      E-DCH-LogicalChannelToDelete
                                                                                                                        OPTIONAL.
    iE-Extensions
                                                      ProtocolExtensionContainer { {E-DCH-MACdFlow-ModifyTDDItem-ExtIEs } } OPTIONAL,
E-DCH-MACdFlow-ModifyTDDItem-ExtIEs RNSAP-PROTOCOL-EXTENSION ::= {
    { ID id-eDCH-MACdFlow-Retransmission-Timer-LCR
                                                          CRITICALITY ignore
                                                                                   EXTENSION E-DCH-MACdFlow-Retransmission-Timer-LCR
                                                                                                                                             PRESENCE
optional }|
    { ID id-TrafficClass
                                                          CRITICALITY ignore
                                                                                   EXTENSION TrafficClass
                                                                                                                                             PRESENCE
optional},
E-DCH-Information-Response ::= SEQUENCE {
    e-DCH-TDD-MACdFlow-Specific-InformationResp
                                                      E-DCH-TDD-MACdFlow-Specific-InformationResp OPTIONAL,
    e-AGCH-Specific-Information-ResponseTDD
                                                      E-AGCH-Specific-InformationRespListTDD OPTIONAL,
    e-HICH-Information-Response
                                                      E-HICH-InformationResp OPTIONAL,
                                                      E-DCH-Non-Scheduled-Grant-Info OPTIONAL,
    e-DCH-Non-Scheduled-Grant-Info
    e-RNTI
    iE-Extensions
                                                      ProtocolExtensionContainer { { E-DCH-Information-Response-ExtIEs } }
                                                                                                                                OPTIONAL,
    . . .
E-DCH-Information-Response-ExtlEs RNSAP-PROTOCOL-EXTENSION ::=
E-DCH-TDD-MACdFlow-Specific-InformationResp ::= SEQUENCE (SIZE (1..maxNrOfEDCHMACdFlows)) OF E-DCH-TDD-MACdFlow-Specific-InformationResp ::= SEQUENCE (SIZE (1..maxNrOfEDCHMACdFlows))
E-DCH-TDD-MACdFlow-Specific-InformationResp-Item ::= SEQUENCE {
    e-DCH-MacdFlow-Id
                                                      EDCH-MACdFlow-ID,
    bindingID
                                                      BindingID
                                                                                   OPTIONAL,
    transportLayerAddress
                                                      TransportLayerAddress
                                                                                   OPTIONAL,
                                                      ProtocolExtensionContainer { { E-DCH-TDD-MACdFlow-Specific-InformationRespItem-ExtIEs } }
    iE-Extensions
    OPTIONAL,
E-DCH-TDD-MACdFlow-Specific-InformationRespItem-ExtIEs RNSAP-PROTOCOL-EXTENSION ::= {
E-AGCH-Specific-InformationRespListTDD ::= SEQUENCE (SIZE (1..maxNrOfEAGCHCodes)) OF E-AGCH-Specific-InformationResp-ItemTDD
E-AGCH-Specific-InformationResp-ItemTDD ::= SEQUENCE
    timeslot
                                                      TimeSlot,
    midambleShiftAndBurstType
                                                      MidambleShiftAndBurstType,
    tDD-ChannelisationCode
                                                      TDD-ChannelisationCode,
                                                      ProtocolExtensionContainer { { E-AGCH-Specific-InformationResp-ItemTDD-ExtIEs } }
    iE-Extensions
E-AGCH-Specific-InformationResp-ItemTDD-ExtIEs RNSAP-PROTOCOL-EXTENSION ::= {
```

```
E-HICH-InformationResp::= SEQUENCE {
                                                     TimeSlot.
    midambleShiftAndBurstType
                                                     MidambleShiftAndBurstType,
    tDD-ChannelisationCode
                                                     TDD-ChannelisationCode.
    e-HICH-TimeOffset
                                                     E-HICH-TimeOffset,
    iE-Extensions
                                                     ProtocolExtensionContainer { { E-HICH-InformationResp-ExtIEs } }
                                                                                                                           OPTIONAL,
E-HICH-InformationResp-ExtIEs RNSAP-PROTOCOL-EXTENSION ::= {
E-HICH-TimeOffset ::= INTEGER (4..44)
E-DCH-Non-Scheduled-Grant-Info ::= SEQUENCE
    timeslotResource
                                                E-DCH-TimeslotResource,
    powerResource
                                                E-DCH-PowerResource,
    repetitionPeriod
                                                RepetitionPeriod,
                                                RepetitionLength,
    repetitionLength
    tddE-PUCH-Offset
                                                TddE-PUCH-Offset,
    tdd-ChannelisationCode
                                                TDD-ChannelisationCode.
    iE-Extensions
                                                ProtocolExtensionContainer { { E-DCH-Non-Scheduled-Grant-Info-ExtIEs } }
                                                                                                                              OPTIONAL,
E-DCH-Non-Scheduled-Grant-Info-ExtlEs RNSAP-PROTOCOL-EXTENSION ::= {
E-DCH-768-Information ::= SEOUENCE {
    e-PUCH-Information
                                                E-PUCH-Information,
    e-TFCS-Information-TDD
                                                E-TFCS-Information-TDD,
    e-DCH-MACdFlows-Information-TDD
                                                E-DCH-MACdFlows-Information-TDD,
    e-DCH-TDD-Information768
                                                E-DCH-TDD-Information768,
    iE-Extensions
                                                ProtocolExtensionContainer { { E-DCH-768-Information-ExtIEs} }
                                                                                                                        OPTIONAL,
E-DCH-768-Information-ExtIEs RNSAP-PROTOCOL-EXTENSION ::= {
E-DCH-TDD-Information768 ::= SEQUENCE {
    e-DCH-TDD-Maximum-Bitrate768
                                                     E-DCH-TDD-Maximum-Bitrate768
                                                                                                                        OPTIONAL,
    e-DCH-Processing-Overload-Level
                                                     E-DCH-Processing-Overload-Level
                                                                                                                        OPTIONAL,
    e-DCH-PowerOffset-for-SchedulingInfo
                                                     E-DCH-PowerOffset-for-SchedulingInfo
                                                                                                                        OPTIONAL,
                                                     ProtocolExtensionContainer { { E-DCH-TDD-Information768-ExtIEs } }
    iE-Extensions
```

```
E-DCH-TDD-Information768-ExtIEs RNSAP-PROTOCOL-EXTENSION ::= {
E-DCH-TDD-Maximum-Bitrate768 ::= INTEGER (0..17713,...)
E-DCH-768-Information-Reconfig ::= SEQUENCE {
    e-PUCH-Information
                                                E-PUCH-Information
                                                                                                                     OPTIONAL,
    e-TFCS-Information-TDD
                                                E-TFCS-Information-TDD
                                                                                                                     OPTIONAL,
                                                E-DCH-MACdFlows-Information-TDD
    e-DCH-MACdFlows-to-Add
                                                                                                                     OPTIONAL,
    e-DCH-MACdFlows-to-Delete
                                                EDCH-MACdFlows-To-Delete
                                                                                                                     OPTIONAL,
    e-DCH-Non-Scheduled-Grant-Info768
                                                E-DCH-Non-Scheduled-Grant-Info768
                                                                                                                     OPTIONAL,
    e-DCH-TDD-Information768
                                                E-DCH-TDD-Information768
                                                                                                                     OPTIONAL,
    e-DCH-TDD-Information-to-Modify
                                                E-DCH-TDD-Information-to-Modify
                                                                                                                     OPTIONAL,
    iE-Extensions
                                                ProtocolExtensionContainer { { E-DCH-768-Information-Reconfig-ExtIEs} }
                                                                                                                              OPTIONAL,
E-DCH-768-Information-Reconfig-ExtlEs RNSAP-PROTOCOL-EXTENSION ::= {
E-DCH-768-Information-Response ::= SEQUENCE {
    e-DCH-TDD-MACdFlow-Specific-InformationResp
                                                    E-DCH-TDD-MACdFlow-Specific-InformationResp OPTIONAL,
                                                    E-AGCH-Specific-InformationRespList768TDD OPTIONAL,
    e-AGCH-Specific-Information-Response768TDD
    e-HICH-Information-Response768
                                                    E-HICH-InformationResp768 OPTIONAL,
    e-DCH-Non-Scheduled-Grant-Info768
                                                    E-DCH-Non-Scheduled-Grant-Info768 OPTIONAL,
    e-RNTI
                                                    E-RNTI,
                                                    ProtocolExtensionContainer { { E-DCH-768-Information-Response-ExtIEs } }
    iE-Extensions
E-DCH-768-Information-Response-ExtIEs RNSAP-PROTOCOL-EXTENSION ::= {
E-AGCH-Specific-InformationRespList768TDD ::= SEQUENCE (SIZE (1..maxNrOfEAGCHCodes)) OF E-AGCH-Specific-InformationResp-Item768TDD
E-AGCH-Specific-InformationResp-Item768TDD ::= SEQUENCE
    timeslot
                                                    TimeSlot,
    midambleShiftAndBurstType768
                                                    MidambleShiftAndBurstType768,
    tDD-ChannelisationCode768
                                                    TDD-ChannelisationCode768,
                                                    ProtocolExtensionContainer { { E-AGCH-Specific-InformationResp-Item768TDD-ExtIEs } }
    iE-Extensions
    OPTIONAL,
    . . .
E-AGCH-Specific-InformationResp-Item768TDD-ExtIEs RNSAP-PROTOCOL-EXTENSION ::= {
E-HICH-InformationResp768::= SEQUENCE
                                                    TimeSlot,
    timeslot
    midambleShiftAndBurstType768
                                                    MidambleShiftAndBurstType768,
```

```
tDD-ChannelisationCode768
                                                     TDD-ChannelisationCode768,
    e-HICH-TimeOffset
                                                     E-HICH-TimeOffset.
    iE-Extensions
                                                     ProtocolExtensionContainer { { E-HICH-InformationResp768-ExtIEs } }
                                                                                                                               OPTIONAL.
E-HICH-InformationResp768-ExtIEs RNSAP-PROTOCOL-EXTENSION ::= {
E-DCH-Non-Scheduled-Grant-Info768 ::= SEQUENCE
    timeslotResource
                                                 E-DCH-TimeslotResource,
    powerResource
                                                 E-DCH-PowerResource,
    repetitionPeriod
                                                 RepetitionPeriod,
    repetitionLength
                                                 RepetitionLength,
    tddE-PUCH-Offset
                                                 TddE-PUCH-Offset,
    tdd-ChannelisationCode768
                                                 TDD-ChannelisationCode768
    iE-Extensions
                                                 ProtocolExtensionContainer { { E-DCH-Non-Scheduled-Grant-Info768-ExtIEs } }
                                                                                                                                  OPTIONAL,
    . . .
E-DCH-Non-Scheduled-Grant-Info768-ExtIES RNSAP-PROTOCOL-EXTENSION ::= {
E-DCH-LCR-Information ::= SEQUENCE {
    e-PUCH-LCR-Information
                                                 E-PUCH-LCR-Information,
    e-TFCS-Information-TDD
                                                 E-TFCS-Information-TDD,
    e-DCH-MACdFlows-Information-TDD
                                                 E-DCH-MACdFlows-Information-TDD,
    e-DCH-LCR-TDD-Information
                                                 E-DCH-LCR-TDD-Information,
    iE-Extensions
                                                 ProtocolExtensionContainer { { E-DCH-Information-LCR-ExtIEs} }
                                                                                                                         OPTIONAL,
E-DCH-Information-LCR-ExtIEs RNSAP-PROTOCOL-EXTENSION ::=
E-PUCH-LCR-Information ::= SEQUENCE {
    minCR
                                                 CodeRate,
    maxCR
                                                 CodeRate,
    harqInfo
                                                 HARO-Info-for-E-DCH,
    pRxdesBase
                                                 E-PUCH-PRXdesBase,
    e-PUCH-TPC-Step-Size
                                                 TDD-TPC-UplinkStepSize-LCR,
    n-E-UCCH-LCR
                                                 N-E-UCCH-LCR,
                                                 ProtocolExtensionContainer { { E-PUCH-Information-LCR-ExtIEs } }
    iE-Extensions
                                                                                                                         OPTIONAL,
    . . .
E-PUCH-Information-LCR-ExtIES RNSAP-PROTOCOL-EXTENSION ::= {
    { ID id-E-PUCH-PowerControlGAP
                                         CRITICALITY ignore
                                                                 EXTENSION ControlGAP
                                                                                              PRESENCE optional
    . . .
```

```
E-PUCH-PRXdesBase ::= INTEGER(-112..-50)
--SETP=1
E-DCH-LCR-TDD-Information ::= SEQUENCE {
    e-DCH-Physical-Layer-Category-LCR
                                                E-DCH-Physical-Layer-Category-LCR
                                                                                                                     OPTIONAL.
    e-DCH-Processing-Overload-Level
                                                E-DCH-Processing-Overload-Level
                                                                                                                     OPTIONAL,
    e-DCH-PowerOffset-for-SchedulingInfo
                                                E-DCH-PowerOffset-for-SchedulingInfo
                                                                                                                     OPTIONAL,
                                                ProtocolExtensionContainer { { E-DCH-LCR-TDD-Information-ExtIEs } }
    iE-Extensions
                                                                                                                       OPTIONAL,
E-DCH-LCR-TDD-Information-ExtlEs RNSAP-PROTOCOL-EXTENSION ::= {
     ID id-Extended-E-DCH-LCRTDD-PhysicalLayerCategory
                                                                             CRITICALITY reject
                                                                                                                     EXTENSION Extended-E-DCH-LCRTDD-
PhysicalLayerCategory
                           PRESENCE optional } |
    -- This IE shall be used if the E-DCH Physical Layer Category has a value larger than 5.
    { ID id-MaximumNumber-Of-Retransmission-For-SchedulingInfo-LCRTDD
                                                                             CRITICALITY ignore
                                                                                                                     EXTENSION MaxNr-Retransmissions-
                                PRESENCE optional } |
EDCH
    { ID id-E-DCH-RetransmissionTimer-For-SchedulingInfo-LCRTDD
                                                                             CRITICALITY ignore
                                                                                                                     EXTENSION E-DCH-MACdFlow-
Retransmission-Timer-LCR
                         PRESENCE optional } |
    { ID id-E-AGCH-UE-Inactivity-Monitor-Threshold
                                                                             CRITICALITY ignore
                                                                                                                     EXTENSION E-AGCH-UE-Inactivity-
Monitor-Threshold PRESENCE optional },
E-DCH-Physical-Layer-Category-LCR ::= INTEGER (1..5)
Extended-E-DCH-LCRTDD-PhysicalLayerCategory ::= INTEGER (6,...)
E-DCH-LCR-Information-Reconfig ::= SEQUENCE {
    e-PUCH-LCR-Information
                                                E-PUCH-LCR-Information
                                                                                                                     OPTIONAL,
                                                                                                                     OPTIONAL,
    e-TFCS-Information-TDD
                                                E-TFCS-Information-TDD
    e-DCH-MACdFlows-to-Add
                                                E-DCH-MACdFlows-Information-TDD
                                                                                                                     OPTIONAL,
    e-DCH-MACdFlows-to-Delete
                                                EDCH-MACdFlows-To-Delete
                                                                                                                     OPTIONAL,
    e-DCH-LCR-TDD-Information
                                                E-DCH-LCR-TDD-Information
                                                                                                                     OPTIONAL,
    e-DCH-TDD-Information-to-Modify
                                                E-DCH-TDD-Information-to-Modify
                                                                                                                     OPTIONAL,
                                                ProtocolExtensionContainer { { E-DCH-Information-Reconfig-LCR-ExtIEs} }
   iE-Extensions
                                                                                                                             OPTIONAL,
E-DCH-Information-Reconfig-LCR-ExtIEs RNSAP-PROTOCOL-EXTENSION ::= {
E-DCH-LCR-Information-Response ::= SEQUENCE {
    e-DCH-TDD-MACdFlow-Specific-InformationResp
                                                    E-DCH-TDD-MACdFlow-Specific-InformationResp OPTIONAL.
    e-AGCH-Specific-Information-Response-LCR-TDD
                                                    E-AGCH-Specific-InformationRespList-LCR-TDD OPTIONAL,
    e-HICH-Specific-Information-Response-LCR
                                                    E-HICH-Specific-InformationResp-LCR OPTIONAL,
    e-DCH-Non-Scheduled-Grant-Info-LCR
                                                    E-DCH-Non-Scheduled-Grant-Info-LCR OPTIONAL,
    e-RNTT
                                                    E-RNTI OPTIONAL,
    iE-Extensions
                                                    ProtocolExtensionContainer { { E-DCH-Information-Response-LCR-ExtIEs } }
E-DCH-Information-Response-LCR-ExtIEs RNSAP-PROTOCOL-EXTENSION ::= {
```

```
E-AGCH-Specific-InformationRespList-LCR-TDD ::= SEQUENCE (SIZE (1..maxNrOfEAGCHCodes)) OF E-AGCH-Specific-InformationResp-Item-LCR-TDD
E-AGCH-Specific-InformationResp-Item-LCR-TDD ::= SEQUENCE {
    timeSlotLCR
                                                     TimeSlotLCR,
    midambleShiftLCR
                                                    MidambleShiftLCR,
    tDD-ChannelisationCode
                                                    TDD-ChannelisationCode,
                                                     ProtocolExtensionContainer { { E-AGCH-Specific-InformationResp-ItemTDD-LCR-ExtIEs } }
    iE-Extensions
   OPTIONAL,
    . . .
E-AGCH-Specific-InformationResp-ItemTDD-LCR-ExtIEs RNSAP-PROTOCOL-EXTENSION ::= {
E-HICH-Specific-InformationResp-LCR::= SEQUENCE {
    e-HICH-Scheduled-InformationResp-LCR
                                                     E-HICH-Scheduled-InformationRespList-LCR-TDD
                                                                                                                      OPTIONAL,
    e-HICH-non-Scheduled-InformationResp-LCR
                                                     E-HICH-InformationResp-LCR
                                                                                                                      OPTIONAL,
    e-HICH-TimeOffset-lcr
                                                     E-HICH-TimeOffset-LCR,
                                                     ProtocolExtensionContainer { { E-HICH-Specific-InformationResp-LCR-ExtIEs } }
    iE-Extensions
                                                                                                                                       OPTIONAL,
    . . .
E-HICH-Specific-InformationResp-LCR-ExtIEs RNSAP-PROTOCOL-EXTENSION ::= {
E-HICH-Scheduled-InformationRespList-LCR-TDD ::= SEQUENCE (SIZE (1..maxNrOfEHICHCodes)) OF E-HICH-Scheduled-InformationResp-Item-LCR-TDD
E-HICH-Scheduled-InformationResp-Item-LCR-TDD ::= SEQUENCE {
    e-HICH-EI
                                                E-HICH-EI,
    e-HICH-Scheduled-InformationResp-LCR
                                                E-HICH-InformationResp-LCR,
    iE-Extensions
                                                ProtocolExtensionContainer { { E-HICH-Scheduled-InformationResp-LCR-ExtIEs } }
                                                                                                                                    OPTIONAL,
E-HICH-Scheduled-InformationResp-LCR-ExtIEs RNSAP-PROTOCOL-EXTENSION ::= {
E-HICH-EI ::= INTEGER (0..3)
E-HICH-InformationResp-LCR::= SEQUENCE {
    timeSlotLCR
                                                     TimeSlotLCR,
    midambleShiftLCR
                                                     MidambleShiftLCR,
    tDD-ChannelisationCode
                                                     TDD-ChannelisationCode,
    signatureSequenceGroupIndex
                                                     SignatureSequenceGroupIndex,
    iE-Extensions
                                                     ProtocolExtensionContainer { { E-HICH-InformationResp-LCR-ExtIEs } }
                                                                                                                              OPTIONAL,
```

```
E-HICH-InformationResp-LCR-ExtIEs RNSAP-PROTOCOL-EXTENSION ::= {
E-HICH-TimeOffset-LCR ::= INTEGER (4..15)
E-DCH-SubframeNumber-LCR ::= ENUMERATED{s0,s1}
E-DCH-TimeslotResource-LCR ::= BIT STRING (SIZE (5))
E-DCH-Non-Scheduled-Grant-Info-LCR ::= SEQUENCE {
    timeslotResource-LCR
                                                E-DCH-TimeslotResource-LCR,
    powerResource
                                                E-DCH-PowerResource,
    repetitionPeriod
                                                RepetitionPeriod,
    repetitionLength
                                                RepetitionLength,
    subframenumber
                                                E-DCH-SubframeNumber-LCR,
    tddE-PUCH-Offset
                                                TddE-PUCH-Offset,
    tdd-ChannelisationCode
                                                TDD-ChannelisationCode,
                                                ProtocolExtensionContainer { { E-DCH-Non-Scheduled-Grant-Info-LCR-ExtIEs } }
    iE-Extensions
                                                                                                                                 OPTIONAL,
    . . .
E-DCH-Non-Scheduled-Grant-Info-LCR-ExtIEs RNSAP-PROTOCOL-EXTENSION ::= {
Enabling-Delay ::= ENUMERATED {v0, v1, v2, v4, v8, v16, v32, v64, v128}
-- Unit radio frame
Ext-Reference-E-TFCI-PO ::= INTEGER(30..31,...)
ExtendedPropagationDelay ::= INTEGER(255..1023)
Extended-RNC-ID
                                ::= INTEGER (4096..65535)
Extended-Round-Trip-Time-Value ::= INTEGER(32767..103041)
-- See also mapping in [23]
Ext-Max-Bits-MACe-PDU-non-scheduled ::= INTEGER(19983..22978,...)
E-DCH-Semi-PersistentScheduling-Information-LCR ::= SEQUENCE {
    repetition-Period-List-LCR
                                            Repetition-Period-List-LCR,
    e-DCH-SPS-Indicator
                                            E-DCH-SPS-Indicator,
    e-DCH-SPS-Reservation-Indicator
                                            SPS-Reservation-Indicator
                                                                             OPTIONAL,
                                            ProtocolExtensionContainer { { E-DCH-Semi-PersistentScheduling-Information-LCR-ExtIEs } }
    iE-Extensions
    OPTIONAL,
```

```
E-DCH-Semi-PersistentScheduling-Information-LCR-ExtIEs RNSAP-PROTOCOL-EXTENSION ::= {
E-DCH-SPS-Indicator ::= BIT STRING (SIZE (16))
E-DCH-Semi-PersistentScheduling-Information-to-Modify-LCR ::= SEQUENCE {
    repetition-Period-List-LCR
                                            Repetition-Period-List-LCR
                                                                             OPTIONAL,
    e-DCH-SPS-Indicator
                                            E-DCH-SPS-Indicator
                                                                             OPTIONAL,
    e-DCH-SPS-Reservation-Indicator
                                            SPS-Reservation-Indicator
                                                                             OPTIONAL,
    iE-Extensions
                                            ProtocolExtensionContainer { { E-DCH-Semi-PersistentScheduling-Information-to-Modify-LCR-ExtIEs } }
        OPTIONAL,
E-DCH-Semi-PersistentScheduling-Information-to-Modify-LCR-ExtIEs RNSAP-PROTOCOL-EXTENSION ::= {
E-DCH-Semi-PersistentScheduling-Information-ResponseLCR ::= SEQUENCE {
    initial-E-DCH-SPS-resource
                                                Initial-E-DCH-SPS-resource
                                                                                     OPTIONAL.
    e-DCH-SPS-HICH-Information
                                                E-DCH-SPS-HICH-Information
                                                                                     OPTIONAL,
    iE-Extensions
                                                ProtocolExtensionContainer { { E-DCH-Semi-PersistentScheduling-Information-ResponseLCR-ExtIEs } }
           OPTIONAL,
E-DCH-Semi-PersistentScheduling-Information-ResponseLCR-ExtIEs RNSAP-PROTOCOL-EXTENSION ::=
Initial-E-DCH-SPS-resource ::= SEQUENCE
                                                E-DCH-TimeslotResource-LCR,
    timeslot-Resource-Related-Information
    powerResource
                                                E-DCH-PowerResource,
    repetitionPeriodIndex
                                                RepetitionPeriodIndex,
    repetitionLength
                                                RepetitionLength,
    subframeNumber
                                                ENUMERATED {v0, v1},
    tddE-PUCH-Offset
                                                TddE-PUCH-Offset,
    tdd-ChannelisationCode
                                                TDD-ChannelisationCode,
    n-E-UCCHLCR
                                                N-E-UCCH-LCR,
                                                ProtocolExtensionContainer { { Initial-E-DCH-SPS-resource-ExtIEs } }
    iE-Extensions
                                                                                                                              OPTIONAL.
Initial-E-DCH-SPS-resource-ExtIEs RNSAP-PROTOCOL-EXTENSION ::=
E-DCH-SPS-HICH-Information ::= SEQUENCE {
    e-HICH-Configuration
                                                E-HICH-Configuration,
    signatureSequenceGroupIndex
                                            SignatureSequenceGroupIndex,
                                                                                                                              OPTIONAL,
    iE-Extensions
                                                ProtocolExtensionContainer { { E-DCH-SPS-HICH-Information-ExtIEs } }
```

```
E-DCH-SPS-HICH-Information-ExtlEs RNSAP-PROTOCOL-EXTENSION ::= {
E-HICH-Configuration ::= CHOICE {
    same-As-Scheduled-E-HICH
                                        Same-As-Scheduled-E-HICH,
    explicit
                                        E-HICH-InformationResp-ExplicitConfiguration-LCR,
    . . .
Same-As-Scheduled-E-HICH ::= SEQUENCE {
    e-HICH-EI
                                                E-HICH-EI.
    . . .
E-HICH-InformationResp-ExplicitConfiguration-LCR ::= SEQUENCE
    timeSlotLCR
                                                    TimeSlotLCR,
    midambleShiftLCR
                                                    MidambleShiftLCR,
    tDD-ChannelisationCode
                                                    TDD-ChannelisationCode,
    iE-Extensions
                                                    ProtocolExtensionContainer { { E-HICH-InformationResp-ExplicitConfiguration-LCR-ExtIEs } }
    OPTIONAL,
    . . .
E-HICH-InformationResp-ExplicitConfiguration-LCR-ExtIEs RNSAP-PROTOCOL-EXTENSION ::= {
FACH-FlowControlInformation ::= SEQUENCE (SIZE (1..16)) OF FACH-FlowControlInformationItem
FACH-FlowControlInformationItem ::= SEQUENCE {
    fACH-SchedulingPriority
                                    SchedulingPriorityIndicator,
    mAC-c-sh-SDU-Lengths
                                    MAC-c-sh-SDU-LengthList,
    fACH-InitialWindowSize
                                   FACH-InitialWindowSize,
    iE-Extensions
                                    ProtocolExtensionContainer { {FACH-FlowControlInformationItem-ExtIEs} } OPTIONAL,
FACH-FlowControlInformationItem-ExtIEs RNSAP-PROTOCOL-EXTENSION ::= {
                                ::= INTEGER { unlimited(255) } (0..255)
FACH-InitialWindowSize
-- Number of frames MAC-c-sh SDUs.
-- 255 = Unlimited number of FACH data frames
```

ETSI TS 125 423 V9.4.0 (2010-10)

```
FACH-InformationList ::= SEQUENCE (SIZE(0.. maxNrOfFACHs)) OF FACH-InformationItem
FACH-InformationItem ::= SEQUENCE {
    transportFormatSet
                                    TransportFormatSet,
                                    ProtocolExtensionContainer { { FACH-InformationItem-ExtIEs} } OPTIONAL,
    iE-Extensions
FACH-InformationItem-ExtIEs RNSAP-PROTOCOL-EXTENSION ::= {
Fast-Reconfiguration-Mode ::= ENUMERATED {fast,...}
Fast-Reconfiguration-Permission ::= ENUMERATED {allowed,...}
FDD-DCHs-to-Modify
                                ::= SEQUENCE (SIZE (1..maxNrOfDCHs)) OF FDD-DCHs-to-ModifyItem
FDD-DCHs-to-ModifyItem ::= SEQUENCE {
    ul-FP-Mode
                                        III.-FP-Mode
                                                         OPTIONAL,
    toAWS
                                        ToAWS
                                                     OPTIONAL,
    toAWE.
                                                     OPTIONAL,
                                        TOAWE
                                        TransportBearerRequestIndicator,
    transportBearerRequestIndicator
    dCH-SpecificInformationList
                                        FDD-DCHs-to-ModifySpecificInformationList,
    iE-Extensions
                                         ProtocolExtensionContainer { {FDD-DCHs-to-ModifyItem-ExtIEs} } OPTIONAL,
FDD-DCHs-to-ModifyItem-ExtIEs RNSAP-PROTOCOL-EXTENSION ::= {
    { ID id-TnlOos
                                        CRITICALITY
                                                         ignore
                                                                     EXTENSION
                                                                                 TnlOos PRESENCE optional },
FDD-DCHs-to-ModifySpecificInformationList ::= SEQUENCE (SIZE (1..maxNrOfDCHs)) OF FDD-DCHs-to-ModifySpecificItem
FDD-DCHs-to-ModifySpecificItem ::= SEQUENCE {
    dCH-ID
                                    DCH-ID,
    ul-TransportformatSet
                                    TransportFormatSet
                                                             OPTIONAL,
    dl-TransportformatSet
                                    TransportFormatSet
                                                             OPTIONAL,
    allocationRetentionPriority
                                                                     OPTIONAL,
                                    AllocationRetentionPriority
    frameHandlingPriority
                                     FrameHandlingPriority
                                                                 OPTIONAL,
    not-Used-dRACControl
                                                NULL
                                                             OPTIONAL,
                                     ProtocolExtensionContainer { {FDD-DCHs-to-ModifySpecificItem-ExtIEs} } OPTIONAL,
    iE-Extensions
    . . .
FDD-DCHs-to-ModifySpecificItem-ExtIEs RNSAP-PROTOCOL-EXTENSION ::= {
     ID id-Guaranteed-Rate-Information
                                                CRITICALITY ignore
                                                                         EXTENSION Guaranteed-Rate-Information
                                                                                                                     PRESENCE optional }
      ID id-TrafficClass
                                                                         EXTENSION TrafficClass
                                                                                                                      PRESENCE optional } |
                                                CRITICALITY ignore
     ID id-Unidirectional-DCH-Indicator
                                                                         EXTENSION Unidirectional-DCH-Indicator
                                                                                                                      PRESENCE optional },
                                                CRITICALITY reject
```

```
FDD-DL-ChannelisationCodeNumber
                                    ::= INTEGER (0..511)
-- According to the mapping in [27]. The maximum value is equal to the DL spreading factor -1--
FDD-DL-CodeInformation ::= SEQUENCE (SIZE (1..maxNrOfDL-Codes)) OF FDD-DL-CodeInformationItem
FDD-DL-CodeInformationItem ::= SEQUENCE {
    dl-ScramblingCode
                                                                DL-ScramblingCode,
                                                                FDD-DL-ChannelisationCodeNumber,
    fDD-DL-ChannelisationCodeNumber
    transmission-Gap-Pattern-Sequence-ScramblingCode-Information
                                                                        Transmission-Gap-Pattern-Sequence-ScramblingCode-Information OPTIONAL,
                                            ProtocolExtensionContainer { {FDD-DL-CodeInformationItem-ExtIEs} } OPTIONAL,
    iE-Extensions
FDD-DL-CodeInformationItem-ExtIEs RNSAP-PROTOCOL-EXTENSION ::= {
FDD-TPC-DownlinkStepSize ::= ENUMERATED {
    step-size0-5,
    step-size1,
    step-size1-5,
    step-size2,
SchedulingPriorityIndicator
                                        ::= INTEGER { lowest(0), highest(15) } (0..15)
F-DPCH-SlotFormat ::= INTEGER (0..9)
F-DPCH-SlotFormatSupportRequest ::= NULL
FirstRLS-Indicator ::= ENUMERATED {
    first-RLS.
    not-first-RLS
FNReportingIndicator ::= ENUMERATED {
    fN-reporting-required,
    fN-reporting-not-required
FPACH-Information ::= SEQUENCE {
    timeSlotLCR
                                TimeSlotLCR,
    tDD-ChannelisationCodeLCR TDD-ChannelisationCodeLCR,
   midambleShiftLCR
                                MidambleShiftLCR,
    wΤ
                                INTEGER (1..4),
    . . .
FrameHandlingPriority
                                ::= INTEGER { lowest(0), highest(15) } (0..15)
FrameOffset
                        ::= INTEGER (0..255)
-- Frames
```

```
FrequencyBandIndicator
                            ::= ENUMERATED {
    bandI,
    bandII,
    bandIII,
    bandIV,
    bandV,
    bandVI,
    bandVII,
    bandVIII,
    bandIX,
    bandX,
    bandXI,
    bandXII,
    bandXIII,
    bandXIV,
    bandXV,
    bandXVI,
    bandXVII,
    bandXVIII,
    bandXIX,
    bandXX,
    bandXXI,
    bandXXII,
    . . .
-- G
GapLength
                        ::= INTEGER (1..14)
-- Unit Slot
GapDuration
                        ::= INTEGER (1..144,...)
-- Unit Frame
GA-Cell ::= SEQUENCE (SIZE (1..maxNrOfPoints)) OF
    SEOUENCE {
        cell-GAIgeographicalCoordinate
                                             GeographicalCoordinate,
        iE-Extensions
                                 ProtocolExtensionContainer { {GA-Cell-ExtIEs} } OPTIONAL,
        . . .
GA-Cell-ExtIEs RNSAP-PROTOCOL-EXTENSION ::= {
GA-CellAdditionalShapes ::= CHOICE {
    pointWithUncertainty
                                                     GA-PointWithUnCertainty,
    pointWithUncertaintyEllipse
                                                     GA-PointWithUnCertaintyEllipse,
    pointWithAltitude
                                                     GA-PointWithAltitude,
    pointWithAltitudeAndUncertaintyEllipsoid
                                                     GA-PointWithAltitudeAndUncertaintyEllipsoid,
    ellipsoidArc
                                                     GA-EllipsoidArc,
```

```
GA-AltitudeAndDirection ::= SEQUENCE {
    directionOfAltitude ENUMERATED {height, depth},
                            INTEGER (0..32767),
    altitude
    . . .
GA-EllipsoidArc ::= SEQUENCE {
    geographicalCoordinates
                                GeographicalCoordinate,
    innerRadius
                                INTEGER (0..65535),
    uncertaintyRadius
                                INTEGER (0..127),
    offsetAngle
                                INTEGER (0..179),
    includedAngle
                                INTEGER (0..179),
    confidence
                                INTEGER (0..127),
    iE-Extensions
                                ProtocolExtensionContainer { { GA-EllipsoidArc-ExtIEs} } OPTIONAL,
GA-EllipsoidArc-ExtIEs RNSAP-PROTOCOL-EXTENSION ::= {
GANSS-AddClockModels ::= CHOICE {
    navClockModel
                                    GANSS-NAVclockModel,
    cnavClockModel
                                    GANSS-CNAVclockModel.
    glonassClockModel
                                    GANSS-GLONASSclockModel,
    sbasClockModel
                                    GANSS-SBASclockModel,
GANSS-AddIonoModelReq ::= BIT STRING (SIZE(2))
GANSS-AddNavigationModelsReg ::= BOOLEAN
GANSS-AddOrbitModels ::= CHOICE {
    navKeplerianSet
                                    GANSS-NavModel-NAVKeplerianSet,
    cnavKeplerianSet
                                    GANSS-NavModel-CNAVKeplerianSet,
    glonassECEF
                                    GANSS-NavModel-GLONASSecef,
    sbasECEF
                                    GANSS-NavModel-SBASecef,
    . . .
GANSS-AddUTCModelsReq ::= BOOLEAN
GANSS-Additional-Ionospheric-Model ::= SEQUENCE {
                                        BIT STRING (SIZE(2)),
    dataID
    alpha-beta-parameters
                                        GPS-Ionospheric-Model,
    ie-Extensions
                                        ProtocolExtensionContainer { GANSS-Additional-Ionospheric-Model-ExtIEs } } OPTIONAL,
GANSS-Additional-Ionospheric-Model-ExtIEs RNSAP-PROTOCOL-EXTENSION ::= {
```

```
GANSS-Additional-Navigation-Models ::= SEQUENCE {
    ganss-Transmission-Time
                                GANSS-Transmission-Time,
    non-broadcastIndication
                                ENUMERATED { true }
                                                                                                               OPTIONAL,
    ganssSatInfoNavList
                                Ganss-Sat-Info-AddNavList,
                                ProtocolExtensionContainer { GANSS-Additional-Navigation-Models-ExtIEs } } OPTIONAL,
    ie-Extensions
    . . .
GANSS-Additional-Navigation-Models-ExtIEs RNSAP-PROTOCOL-EXTENSION ::= {
GANSS-Additional-Time-Models ::= SEQUENCE (SIZE (1..maxGANSS-1)) OF GANSS-Time-Model
GANSS-Additional-UTC-Models ::= CHOICE {
    utcModel1
                        GANSS-UTCmodelSet1.
    ut.cModel2
                        GANSS-UTCmodelSet2,
    utcModel3
                        GANSS-UTCmodelSet3,
GANSS-Almanac ::= SEQUENCE{
    ganss-wk-number
                                    INTEGER (0..255),
    qANSS-AlmanacModel
                                    CHOICE {
        qANSS-keplerianParameters
                                        SEQUENCE {
                                            INTEGER (0..255),
           t-oa
                                            INTEGER(0..3),
           qANSS-SatelliteInformationKP
                                            GANSS-SatelliteInformationKP,
           ie-Extensions
                                            ProtocolExtensionContainer { { GANSS-KeplerianParametersAlm-ExtIEs } } OPTIONAL,
        extension-GANSS-AlmanacModel
                                            Extension-GANSS-AlmanacModel
    ie-Extensions
                                    ProtocolExtensionContainer { GANSS-Almanac-ExtIEs } }
                                                                                                                      OPTIONAL,
    . . .
GANSS-KeplerianParametersAlm-ExtIEs RNSAP-PROTOCOL-EXTENSION ::= {
    . . .
                                ::= ProtocolIE-Single-Container {{ Extension-GANSS-AlmanacModel-IE }}
Extension-GANSS-AlmanacModel
Extension-GANSS-AlmanacModel-IE RNSAP-PROTOCOL-IES ::= {
    { ID id-GANSS-alm-keplerianNAVAlmanac
                                                     CRITICALITY
                                                                     ignore
                                                                                 TYPE
                                                                                         GANSS-alm-keplerianNAVAlmanac
                                                                                                                                 PRESENCE mandatory \ |
```

PRESENCE mandatory }

PRESENCE mandatory }

PRESENCE mandatory }

PRESENCE mandatory }

```
ID id-GANSS-alm-keplerianReducedAlmanac
                                                                                         GANSS-alm-keplerianReducedAlmanac
                                                    CRITICALITY
                                                                     ignore
                                                                                 TYPE
      ID id-GANSS-alm-keplerianMidiAlmanac
                                                    CRITICALITY
                                                                    ignore
                                                                                 TYPE
                                                                                         GANSS-alm-keplerianMidiAlmanac
      ID id-GANSS-alm-keplerianGLONASS
                                                    CRITICALITY
                                                                     ignore
                                                                                 TYPE
                                                                                         GANSS-alm-keplerianGLONASS
      ID id-GANSS-alm-ecefSBASAlmanac
                                                    CRITICALITY
                                                                     ignore
                                                                                 TYPE
                                                                                         GANSS-alm-ecefSBASAlmanac
GANSS-alm-keplerianNAVAlmanac ::= SEQUENCE {
                                INTEGER (0..255),
    sat-info-NAVkpList
                                GANSS-SAT-Info-Almanac-NAVkpList,
    ie-Extensions
                                ProtocolExtensionContainer { GANSS-ALM-NAVKeplerianSet-ExtIEs } }
                                                                                                                     OPTIONAL,
GANSS-ALM-NAVKeplerianSet-ExtIEs RNSAP-PROTOCOL-EXTENSION ::= {
GANSS-alm-keplerianReducedAlmanac ::= SEQUENCE {
                                INTEGER (0..255),
    sat-info-REDkpList
                                GANSS-SAT-Info-Almanac-REDkpList,
                                ProtocolExtensionContainer { { GANSS-ALM-ReducedKeplerianSet-ExtIEs } }
    ie-Extensions
                                                                                                                     OPTIONAL,
GANSS-ALM-ReducedKeplerianSet-ExtIEs RNSAP-PROTOCOL-EXTENSION ::= {
    . . .
GANSS-alm-keplerianMidiAlmanac ::= SEQUENCE {
                                INTEGER (0..255),
    sat-info-MIDIkpList
                                GANSS-SAT-Info-Almanac-MIDIkpList,
                                ProtocolExtensionContainer { GANSS-ALM-MidiAlmanacSet-ExtIEs } }
    ie-Extensions
                                                                                                                     OPTIONAL,
GANSS-ALM-MidialmanacSet-ExtIEs RNSAP-PROTOCOL-EXTENSION ::= {
GANSS-alm-keplerianGLONASS ::= SEQUENCE {
    sat-info-GLOkpList
                                GANSS-SAT-Info-Almanac-GLOkpList,
    ie-Extensions
                                ProtocolExtensionContainer { GANSS-ALM-GlonassAlmanacSet-ExtIEs } }
                                                                                                                     OPTIONAL,
```

```
GANSS-ALM-GlonassAlmanacSet-ExtlEs RNSAP-PROTOCOL-EXTENSION ::= {
GANSS-alm-ecefSBASAlmanac ::= SEQUENCE {
    sat-info-SBASecefList
                               GANSS-SAT-Info-Almanac-SBASecefList,
   ie-Extensions
                               ProtocolExtensionContainer { GANSS-ALM-ECEFsbasAlmanacSet-ExtIEs } }
                                                                                                                 OPTIONAL,
GANSS-ALM-ECEFsbasAlmanacSet-ExtIEs RNSAP-PROTOCOL-EXTENSION ::=
GANSS-Almanac-ExtIEs RNSAP-PROTOCOL-EXTENSION ::= {
GANSS-Auxiliary-Information ::= CHOICE {
               GANSS-AuxInfoGANSS-ID1,
                                           -- This choice may only be present if GANSS ID indicates Modernized GPS
    ganssID1
   qanssID3
               GANSS-AuxInfoGANSS-ID3,
                                           -- This choice may only be present if GANSS ID indicates GLONASS
    . . .
GANSS-AuxInfoGANSS-ID1 ::= SEQUENCE (SIZE(1.. maxGANSSSat)) OF SEQUENCE {
           INTEGER (0..63),
    signalsAvailable BIT STRING (SIZE(8)),
   ie-Extensions
                      ProtocolExtensionContainer { GANSS-AuxInfoGANSS-ID1-element-ExtIEs } } OPTIONAL,
GANSS-AuxInfoGANSS-ID1-element-ExtIEs RNSAP-PROTOCOL-EXTENSION ::= {
GANSS-AuxInfoGANSS-ID3 ::= SEOUENCE (SIZE(1.. maxGANSSSat)) OF SEOUENCE
                      INTEGER(0..63),
    signalsAvailable BIT STRING (SIZE(8)),
    channelNumber INTEGER (-7..13),
                       ProtocolExtensionContainer { { GANSS-AuxInfoGANSS-ID3-element-ExtIEs } } OPTIONAL,
    ie-Extensions
GANSS-AuxInfoGANSS-ID3-element-ExtIEs RNSAP-PROTOCOL-EXTENSION ::= {
```

```
GANSS-AuxInfoReg ::= BOOLEAN
GANSS-Clock-Model ::= SEQUENCE (SIZE (1..maxGANSSClockMod)) OF SEQUENCE
                                      BIT STRING (SIZE (14)),
   t-oc
   a-i2
                                      BIT STRING (SIZE (12)),
   a-i1
                                      BIT STRING (SIZE (18)),
   a-i0
                                      BIT STRING (SIZE (28)),
   t-qd
                                      BIT STRING (SIZE (10))
                                                                                                                OPTIONAL,
   model-id
                                      INTEGER (0..1,...)
                                                                                                                OPTIONAL,
   ie-Extensions
                                      ProtocolExtensionContainer { { GANSS-ClockModelItem-ExtIEs } }
                                                                                                                OPTIONAL,
GANSS-ClockModelItem-ExtIEs RNSAP-PROTOCOL-EXTENSION ::= {
GANSS-CNAVclockModel ::= SEQUENCE {
   cnavToc
                      BIT STRING (SIZE (11)),
                      BIT STRING (SIZE (11)),
   cnavTop
                      BIT STRING (SIZE (5)),
   cnavURA0
   cnavURA1
                      BIT STRING (SIZE (3)),
   cnavURA2
                       BIT STRING (SIZE (3)),
   cnavAf2
                       BIT STRING (SIZE (10)),
   cnavAf1
                       BIT STRING (SIZE (20)),
   cnavAf0
                       BIT STRING (SIZE (26)),
   cnavTqd
                       BIT STRING (SIZE (13)),
   cnavISCl1cp
                      BIT STRING (SIZE (13))
                                                                                     OPTIONAL,
   cnavISCl1cd
                      BIT STRING (SIZE (13))
                                                                                     OPTIONAL,
   cnavISCl1ca
                                                                                     OPTIONAL,
                      BIT STRING (SIZE (13))
   cnavISCl2c
                       BIT STRING (SIZE (13))
                                                                                     OPTIONAL,
   cnavISC15i5
                      BIT STRING (SIZE (13))
                                                                                     OPTIONAL,
   cnavISC15q5
                       BIT STRING (SIZE (13))
                                                                                     OPTIONAL,
                       ProtocolExtensionContainer { GANSS-CNAVclockModel-ExtIEs } }
   ie-Extensions
                                                                                     OPTIONAL,
GANSS-CNAVclockModel-ExtIEs RNSAP-PROTOCOL-EXTENSION ::= {
GANSS-Common-Data ::= SEQUENCE {
   ganss-Ionospheric-Model
                                      GANSS-Ionospheric-Model
                                                                                                                OPTIONAL,
   ganss-Rx-Pos
                                      GANSS-RX-Pos
                                                                                                                OPTIONAL,
   ie-Extensions
                                      OPTIONAL,
```

```
GANSS-Common-Data-ExtIEs RNSAP-PROTOCOL-EXTENSION ::=
   { ID id-GANSS-Additional-Ionospheric-Model
                                              CRITICALITY ignore EXTENSION GANSS-Additional-Ionospheric-Model
                                                                                                         PRESENCE optional }
   { ID id-GANSS-Earth-Orientation-Parameters
                                              CRITICALITY ignore EXTENSION GANSS-Earth-Orientation-Parameters
                                                                                                         PRESENCE optional },
GANSS-CommonDataInfoReg ::= SEQUENCE {
   ionospheric-Model
                                   BOOLEAN
                                                                                                      OPTIONAL,
                                   ie-Extensions
                                                                                                       OPTIONAL,
GANSS-CommonDataInfoReq-ExtIEs RNSAP-PROTOCOL-EXTENSION ::= {
   {ID id-GANSS-AddIonoModelReq
                                   CRITICALITY ignore EXTENSION
                                                                GANSS-AddIonoModelReq
                                                                                                       PRESENCE optional |
   {ID id-GANSS-EarthOrientParaReg
                                   CRITICALITY ignore EXTENSION
                                                                GANSS-EarthOrientParaReq
                                                                                                       PRESENCE optional } ,
GANSS-Data-Bit-Assistance ::= SEQUENCE {
   ganssTod
                                   INTEGER (0..59,...),
   dataBitAssistancelist
                                   GANSS-DataBitAssistanceList,
   ie-Extensions
                                   OPTIONAL,
GANSS-Data-Bit-Assistance-ExtIEs RNSAP-PROTOCOL-EXTENSION ::= {
GANSS-DataBitAssistanceList ::= SEQUENCE (SIZE (1..maxGANSSSat)) OF GANSS-DataBitAssistanceItem
GANSS-DataBitAssistanceItem ::= SEQUENCE {
   satId
                                INTEGER (0..63),
   dataBitAssistanceSqnList
                                GANSS-DataBitAssistanceSqnList,
   ie-Extensions
                                ProtocolExtensionContainer { { GANSS-DataBitAssistanceItem-ExtIEs } }
                                                                                                       OPTIONAL,
GANSS-DataBitAssistanceItem-ExtIEs RNSAP-PROTOCOL-EXTENSION ::= {
GANSS-DataBitAssistanceSqnList ::= SEQUENCE (SIZE (1..maxSqnType)) OF GANSS-DataBitAssistanceSqnItem
GANSS-DataBitAssistanceSqnItem ::= SEQUENCE {
   ganss-SignalId
                        GANSS-Signal-ID,
   ganssDataBits
                        BIT STRING (SIZE (1..1024)),
   ie-Extensions
                        OPTIONAL.
```

```
GANSS-DataBitAssistanceSqnItem-ExtIEs RNSAP-PROTOCOL-EXTENSION ::= {
GANSS-Data-Bit-Assistance-RegItem ::= SEQUENCE {
   ganssTod
                                          INTEGER (0..86399),
   ganss-Data-Bit-Assistance-RegList
                                         GANSS-Data-Bit-Assistance-RegList,
                                          ProtocolExtensionContainer { { GANSS-Data-Bit-Assistance-ReqItem-ExtIEs } } OPTIONAL,
   iE-Extensions
GANSS-Data-Bit-Assistance-Regitem-ExtlEs RNSAP-PROTOCOL-EXTENSION ::= {
GANSS-Data-Bit-Assistance-ReqList ::= SEQUENCE {
   dGANSS-Signal-ID
                                     BIT STRING (SIZE (8)),
   ganss-DataBitInterval
                                     INTEGER (0..15),
   ganss-SatelliteInfo
                                     SEQUENCE (SIZE (1..maxGANSSSat)) OF INTEGER(0..63)
                                                                                                                   OPTIONAL,
                                         ProtocolExtensionContainer { { GANSS-Data-Bit-Assistance-RegList-ExtIEs } } OPTIONAL,
   iE-Extensions
GANSS-Data-Bit-Assistance-ReqList-ExtIEs RNSAP-PROTOCOL-EXTENSION ::= {
GANSS-DeltaUT1 ::= SEQUENCE {
   b1
                     BIT STRING (SIZE(11)),
   b2
                     BIT STRING (SIZE(10)),
                   ie-Extensions
                                                                                OPTIONAL,
GANSS-DeltaUT1-ExtIEs RNSAP-PROTOCOL-EXTENSION ::= {
GANSS-Earth-Orientation-Parameters ::= SEQUENCE {
   teop
                     BIT STRING (SIZE (16)),
   pmX
                      BIT STRING (SIZE (21)),
   pmXdot
                     BIT STRING (SIZE (15)),
                     BIT STRING (SIZE (21)),
   pmYdot
                     BIT STRING (SIZE (15)),
   deltaUT1
                     BIT STRING (SIZE (31)),
   deltaUT1dot
                   BIT STRING (SIZE (19)),
   ie-Extensions
                  ProtocolExtensionContainer { GANSS-Earth-Orientation-Parameters-ExtIEs } }
                                                                                                              OPTIONAL,
GANSS-Earth-Orientation-Parameters-ExtIEs RNSAP-PROTOCOL-EXTENSION ::= {
```

```
GANSS-EarthOrientParaReg ::= BOOLEAN
GANSS-GenericDataInfoReqList ::= SEQUENCE (SIZE(1..maxNoGANSS)) OF GANSS-GenericDataInfoReqItem
GANSS-GenericDataInfoRegItem ::= SEQUENCE {
    ganss-Id
                                                GANSS-ID
                                                                                                                           OPTIONAL,
    ganss-Navigation-Model-And-Time-Recovery
                                                BOOLEAN
                                                                                                                           OPTIONAL,
    ganss-Time-Model-GNSS-GNSS
                                                BIT STRING (SIZE (9))
                                                                                                                           OPTIONAL,
    ganss-UTC-Model
                                                BOOLEAN
                                                                                                                           OPTIONAL,
    ganss-Almanac
                                                BOOLEAN
                                                                                                                           OPTIONAL,
    ganss-Real-Time-Integrity
                                                BOOLEAN
                                                                                                                           OPTIONAL,
    ganss-Data-Bit-Assistance-Req
                                                GANSS-Data-Bit-Assistance-ReqItem
                                                                                                                           OPTIONAL,
    ie-Extensions
                                                ProtocolExtensionContainer { GANSS-GenericDataInfoRegItem-ExtIEs } }
                                                                                                                           OPTIONAL,
GANSS-GenericDataInfoRegItem-ExtIEs RNSAP-PROTOCOL-EXTENSION ::=
    {ID id-GANSS-AddNavigationModelsReq CRITICALITY ignore EXTENSION
                                                                         GANSS-AddNavigationModelsReg
                                                                                                            PRESENCE optional }
    {ID id-GANSS-AddUTCModelsReq
                                        CRITICALITY ignore
                                                            EXTENSION
                                                                         GANSS-AddUTCModelsReg
                                                                                                            PRESENCE optional }
    {ID id-GANSS-AuxInfoReg
                                        CRITICALITY ignore EXTENSION
                                                                         GANSS-AuxInfoReg
                                                                                                            PRESENCE optional }
    -- The following IE shall be present if 'GANSS-ID' in 'GANSS-GenericDataInfoRegItem' is '0' (SBAS)
    {ID id-GANSS-SBAS-ID
                                        CRITICALITY ignore EXTENSION
                                                                         GANSS-SBAS-ID
                                                                                                 PRESENCE
                                                                                                                     optional } ,
GANSS-Generic-Data ::= SEOUENCE (SIZE(1..maxNoGANSS)) OF GANSS-Generic-DataItem
GANSS-Generic-DataItem ::= SEQUENCE {
    ganss-Id
                                                GANSS-TD
                                                                                                                           OPTIONAL,
    dganss-Correction
                                                DGANSSCorrections
                                                                                                                           OPTIONAL,
    ganss-Navigation-Model-And-Time-Recovery
                                                GANSS-Navigation-Model-And-Time-Recovery
                                                                                                                           OPTIONAL,
    ganss-Time-Model
                                                GANSS-Time-Model
                                                                                                                           OPTIONAL,
    ganss-UTC-TIME
                                                GANSS-UTC-Model
                                                                                                                           OPTIONAL,
    ganss-Almanac
                                                GANSS-Almanac
                                                                                                                           OPTIONAL,
    ganss-Real-Time-Integrity
                                                GANSS-Real-Time-Integrity
                                                                                                                           OPTIONAL,
    ganss-Data-Bit-Assistance
                                                GANSS-Data-Bit-Assistance
                                                                                                                           OPTIONAL,
    ie-Extensions
                                                ProtocolExtensionContainer { { GANSS-Generic-DataItem-ExtIEs } }
                                                                                                                           OPTIONAL,
GANSS-Generic-DataItem-ExtIEs RNSAP-PROTOCOL-EXTENSION ::=
      ID id-GANSS-Additional-Time-Models
                                                     CRITICALITY ignore EXTENSION GANSS-Additional-Time-Models
                                                                                                                        PRESENCE optional }
      ID id-GANSS-Additional-Navigation-Models
                                                     CRITICALITY ignore EXTENSION GANSS-Additional-Navigation-Models
                                                                                                                        PRESENCE optional
      ID id-GANSS-Additional-UTC-Models
                                                                                                                        PRESENCE optional
                                                     CRITICALITY ignore EXTENSION GANSS-Additional-UTC-Models
     ID id-GANSS-Auxiliary-Information
                                                     CRITICALITY ignore EXTENSION GANSS-Auxiliary-Information
                                                                                                                        PRESENCE optional }
    -- The following element shall be present if 'GANSS-ID' in 'GANSS-Generic-DataItem' is '0' ('SBAS')
    { ID id-GANSS-SBAS-ID
                                                     CRITICALITY ignore EXTENSION GANSS-SBAS-ID
                                                                                                                        PRESENCE optional },
```

```
GANSS-GLONASSclockModel ::= SEOUENCE {
    gloTau
            BIT STRING (SIZE (22)),
   gloGamma
                         BIT STRING (SIZE (11)),
   gloDeltaTau
                          BIT STRING (SIZE (5))
                                                                                               OPTIONAL,
    ie-Extensions
                           ProtocolExtensionContainer { GANSS-GLONASSclockModel-ExtIEs } }
                                                                                               OPTIONAL,
GANSS-GLONASSclockModel-ExtIEs RNSAP-PROTOCOL-EXTENSION ::= {
GANSS-ID ::= INTEGER(0..7,...)
GANSS-Information ::= SEQUENCE {
    gANSS-CommonDataInfoReq
                                       GANSS-CommonDataInfoReq
                                                                                                                   OPTIONAL,
    qANSS-GenericDataInfoReqList
                                       GANSS-GenericDataInfoReqList
                                                                                                                   OPTIONAL,
    ie-Extensions
                                       ProtocolExtensionContainer { { GANSS-Information-ExtIEs } }
                                                                                                                   OPTIONAL.
GANSS-Information-ExtlEs RNSAP-PROTOCOL-EXTENSION ::= {
GANSS-Ionospheric-Model ::= SEQUENCE {
    alpha-zero-ionos
                                       BIT STRING (SIZE (12)),
    alpha-one-ionos
                                       BIT STRING (SIZE (12)),
    alpha-two-ionos
                                       BIT STRING (SIZE (12)),
    gANSS-IonosphereRegionalStormFlags GANSS-IonosphereRegionalStormFlags
                                                                                                                   OPTIONAL,
                                       ProtocolExtensionContainer { GANSS-Ionospheric-Model-ExtIEs } }
    ie-Extensions
                                                                                                                   OPTIONAL,
GANSS-Ionospheric-Model-ExtIEs RNSAP-PROTOCOL-EXTENSION ::= {
GANSS-IonosphereRegionalStormFlags ::= SEQUENCE {
    storm-flaq-one
                                       BOOLEAN
    storm-flag-two
                                       BOOLEAN,
    storm-flag-three
                                       BOOLEAN
    storm-flag-four
                                       BOOLEAN
    storm-flag-five
                                       BOOLEAN
    ie-Extensions
                                       ProtocolExtensionContainer { GANSS-IonosphereRegionalStormFlags-ExtIEs } } OPTIONAL,
```

```
GANSS-IonosphereRegionalStormFlags-ExtIEs RNSAP-PROTOCOL-EXTENSION ::= {
GANSS-NAVclockModel ::= SEQUENCE {
   navToc BIT STRING (SIZE (16)),
   navaf2
                         BIT STRING (SIZE (8)),
                      BIT STRING (SIZE (8)),
BIT STRING (SIZE (16)),
BIT STRING (SIZE (22)),
   navaf1
   navaf0
   navTqd
                         BIT STRING (SIZE (8)),
                       ProtocolExtensionContainer { GANSS-NAVclockModel-ExtIEs } }
    ie-Extensions
GANSS-NAVclockModel-ExtIES RNSAP-PROTOCOL-EXTENSION ::= {
GANSS-Navigation-Model-And-Time-Recovery ::= SEQUENCE {
    ganss-Transmission-Time
                               GANSS-Transmission-Time,
    non-broadcastIndication
                               ENUMERATED{true}
                                                        OPTIONAL,
                               GANSS-Sat-Info-Nav,
    ganssSatInfoNav
    ie-Extensions
                               ProtocolExtensionContainer { GANSS-Navigation-Model-And-Time-Recovery-ExtIEs } } OPTIONAL,
    . . .
GANSS-Navigation-Model-And-Time-Recovery-ExtIES RNSAP-PROTOCOL-EXTENSION ::= {
GANSS-NavModel-CNAVKeplerianSet ::= SEQUENCE
    cnavTop
               BIT STRING (SIZE (11)),
                    BIT STRING (SIZE (5)),
BIT STRING (SIZE (26)),
    cnavURAindex
    cnavDeltaA
                         BIT STRING (SIZE (25)),
    cnavAdot
    cnavDeltaNo
                         BIT STRING (SIZE (17)),
    cnavDeltaNoDot
                         BIT STRING (SIZE (23)),
                         BIT STRING (SIZE (33)),
    cnavMo
    cnavE
                         BIT STRING (SIZE (33)),
                BIT STRING (SIZE (33)),
BIT STRING (SIZE (33)),
    cnav0mega
    cnavOMEGA0
    cnavDeltaOmegaDot BIT STRING (SIZE (17)),
    cnavIo
                           BIT STRING (SIZE (33)),
    cnavIoDot
                           BIT STRING (SIZE (15)),
    cnavCis
                           BIT STRING (SIZE (16)),
    cnavCic
                           BIT STRING (SIZE (16)),
    cnavCrs
                           BIT STRING (SIZE (24)),
    cnavCrc
                           BIT STRING (SIZE (24)),
    cnavCus
                           BIT STRING (SIZE (21)),
    cnavCuc
                           BIT STRING (SIZE (21)),
    ie-Extensions
                           ProtocolExtensionContainer { { GANSS-NavModel-CNAVKeplerianSet-ExtIEs } }
                                                                                                                    OPTIONAL
```

```
GANSS-NavModel-CNAVKeplerianSet-ExtIEs RNSAP-PROTOCOL-EXTENSION ::= {
GANSS-NavModel-GLONASSecef ::= SEQUENCE {
           BIT STRING (SIZE (5)),
   qloP1
                          BIT STRING (SIZE(2)),
   gloP2
                        BIT STRING (SIZE (1)),
   aloM
                        BIT STRING (SIZE (2))
                                                                                                               OPTIONAL,
   aloX
                          BIT STRING (SIZE (27)),
   qloXdot
                          BIT STRING (SIZE (24)),
   gloXdotdot
                          BIT STRING (SIZE (5)),
                          BIT STRING (SIZE (27)),
                   BIT STRING (SIZE (24))
BIT STRING (SIZE (5)),
   gloYdot
                          BIT STRING (SIZE (24)),
   gloYdotdot
                      BIT STRING (SIZE (27)),
BIT STRING (SIZE (24)),
BIT STRING (SIZE (5)),
   qloZ
   gloZdot
   gloZdotdot
                        ie-Extensions
                                                                                                               OPTIONAL,
GANSS-NavModel-GLONASSecef-ExtIEs RNSAP-PROTOCOL-EXTENSION ::= {
GANSS-NavModel-NAVKeplerianSet ::= SEQUENCE {
              BIT STRING (SIZE (4)),
   navURA
                       BIT STRING (SIZE (1)),
   navFitFlag
                       BIT STRING (SIZE (16)),
BIT STRING (SIZE (32)),
   navToe
   nav0meqa
   navDeltaN
                        BIT STRING (SIZE (16)),
                        BIT STRING (SIZE (32)),
   navM0
                    BIT STRING (SIZE (24)),
   navOmeqaADot
   navE
                        BIT STRING (SIZE (32)),
   navIDot
                        BIT STRING (SIZE (14)),
   navAPowerHalf
                          BIT STRING (SIZE (32)),
   navI0
                          BIT STRING (SIZE (32)),
   navOmegaA0
                          BIT STRING (SIZE (32)),
   navCrs
                          BIT STRING (SIZE (16)),
   navCis
                          BIT STRING (SIZE (16)),
   navCus
                          BIT STRING (SIZE (16)),
   navCrc
                          BIT STRING (SIZE (16)),
   navCic
                          BIT STRING (SIZE (16)),
   navCuc
                          BIT STRING (SIZE (16)),
    ie-Extensions
                          ProtocolExtensionContainer { GANSS-NavModel-NAVKeplerianSet-ExtIEs } }
                                                                                                               OPTIONAL
```

```
GANSS-NavModel-NAVKeplerianSet-ExtIEs RNSAP-PROTOCOL-EXTENSION ::= {
GANSS-NavModel-SBASecef ::= SEQUENCE {
    -- the following IE shall be present if 'GANSS-SBASclockModel' in 'GANSS-AddClockModels' is not included in 'Ganss-Sat-Info-AddNavList'
    sbasTo
                           BIT STRING (SIZE (13))
                                                                                                OPTIONAL,
    sbasAccuracy
                           BIT STRING (SIZE (4)),
    sbasXq
                           BIT STRING (SIZE (30)),
    sbasYq
                           BIT STRING (SIZE (30)),
    sbasZq
                          BIT STRING (SIZE (25)),
    sbasXqDot
                         BIT STRING (SIZE (17)),
                           BIT STRING (SIZE (17)),
    sbasYqDot
    sbasZqDot
                           BIT STRING (SIZE (18)),
    sbasXgDotDot
                           BIT STRING (SIZE (10)),
    sbagYgDotDot
                           BIT STRING (SIZE (10)),
    sbasZqDotDot
                           BIT STRING (SIZE (10)),
                           ProtocolExtensionContainer { { GANSS-NavModel-SBASecef-ExtIEs } }
    ie-Extensions
GANSS-NavModel-SBASecef-ExtIEs RNSAP-PROTOCOL-EXTENSION ::= {
GANSS-Orbit-Model ::= CHOICE {
    qANSS-keplerianParameters
                                        SEOUENCE {
                                            BIT STRING (SIZE (14)),
       toe-nav
        ganss-omega-nav
                                            BIT STRING (SIZE (32)),
       delta-n-nav
                                            BIT STRING (SIZE (16)),
        m-zero-nav
                                            BIT STRING (SIZE (32)),
        omegadot-nav
                                            BIT STRING (SIZE (24)),
        ganss-e-nav
                                            BIT STRING (SIZE (32)),
        idot-nav
                                            BIT STRING (SIZE (14)),
        a-sgrt-nav
                                            BIT STRING (SIZE (32)),
        i-zero-nav
                                            BIT STRING (SIZE (32)),
        omega-zero-nav
                                            BIT STRING (SIZE (32)),
       c-rs-nav
                                            BIT STRING (SIZE (16)),
                                            BIT STRING (SIZE (16)),
        c-is-nav
       c-us-nav
                                            BIT STRING (SIZE (16)),
       c-rc-nav
                                            BIT STRING (SIZE (16)),
        c-ic-nav
                                            BIT STRING (SIZE (16)),
        c-uc-nav
                                            BIT STRING (SIZE (16)),
        ie-Extensions
                                            ProtocolExtensionContainer { GANSS-KeplerianParametersOrb-ExtIEs } }
                                                                                                                       OPTIONAL,
```

3GPP TS 25.423 version 9.4.0 Release 9

. . .

```
GANSS-KeplerianParametersOrb-ExtIEs RNSAP-PROTOCOL-EXTENSION ::=
GANSS-Real-Time-Integrity ::= SEQUENCE (SIZE (1..maxGANSSSat)) OF SEQUENCE {
    bad-ganss-satId
                                        INTEGER(0..63),
    bad-ganss-signalId
                                        BIT STRING(SIZE(8))
                                                                                                                     OPTIONAL,
                                        ProtocolExtensionContainer { GANSS-RealTimeInformationItem-ExtIEs } }
    ie-Extensions
                                                                                                                     OPTIONAL,
GANSS-RealTimeInformationItem-ExtIEs RNSAP-PROTOCOL-EXTENSION ::= {
GANSS-RX-Pos ::= SEQUENCE {
                            ENUMERATED{north, south},
   latitudeSign
    degreesOfLatitude
                            INTEGER(0..2147483647),
    degreesOfLongitude
                            INTEGER (-2147483648..2147483647),
    directionOfAltitude
                            ENUMERATED{height, depth},
    altitude
                            INTEGER (0..32767),
                            ProtocolExtensionContainer { { GANSS-RX-Pos-ExtIEs } } OPTIONAL,
    ie-Extensions
GANSS-RX-Pos-ExtIEs RNSAP-PROTOCOL-EXTENSION ::= {
    . . .
GANSS-SatelliteInformationKP ::= SEQUENCE (SIZE (1..maxGANSSSatAlmanac)) OF SEQUENCE {
    satId
                                        INTEGER (0..63),
    ganss-e-alm
                                        BIT STRING (SIZE (11)),
    qanss-delta-I-alm
                                        BIT STRING (SIZE (11)),
    ganss-omegadot-alm
                                        BIT STRING (SIZE (11)),
    ganss-svhealth-alm
                                        BIT STRING (SIZE (4)),
    ganss-delta-a-sgrt-alm
                                        BIT STRING (SIZE (17)),
    ganss-omegazero-alm
                                        BIT STRING (SIZE (16)),
                                        BIT STRING (SIZE (16)),
    ganss-m-zero-alm
    ganss-omega-alm
                                        BIT STRING (SIZE (16)),
    ganss-af-zero-alm
                                        BIT STRING (SIZE (14)),
    ganss-af-one-alm
                                        BIT STRING (SIZE (11)),
    ie-Extensions
                                        ProtocolExtensionContainer { { GANSS-SatelliteInformationKPItem-ExtIEs } } OPTIONAL,
GANSS-SatelliteInformationKPItem-ExtIEs RNSAP-PROTOCOL-EXTENSION ::= {
```

```
Ganss-Sat-Info-AddNavList ::= SEOUENCE (SIZE (1..maxGANSSSat)) OF SEOUENCE {
    satId
                               INTEGER (0..63),
    svHealth
                               BIT STRING (SIZE (6)),
    boi
                               BIT STRING (SIZE (11)),
    ganssAddClockModels
                               GANSS-AddClockModels,
    ganssAddOrbitModels
                               GANSS-AddOrbitModels,
    ie-Extensions
                               ProtocolExtensionContainer { { Ganss-Sat-Info-AddNavList-ExtIEs } } OPTIONAL,
Ganss-Sat-Info-AddNavList-ExtIEs RNSAP-PROTOCOL-EXTENSION ::= {
    . . .
GANSS-SAT-Info-Almanac-GLOkpList ::= SEQUENCE (SIZE (1.. maxGANSSSatAlmanac)) OF SEQUENCE {
    aloAlmNA
                         BIT STRING (SIZE(11)),
    qloAlmnA
                           BIT STRING (SIZE(5)),
    qloAlmHA
                         BIT STRING (SIZE(5)),
    gloAlmLambdaA
                         BIT STRING (SIZE(21)),
    qloAlmTlambdaA
                           BIT STRING (SIZE(21)),
    qloAlmDeltaIA
                           BIT STRING (SIZE(18)),
    qloAkmDeltaTA
                           BIT STRING (SIZE(22)),
    qloAlmDeltaTdotA
                           BIT STRING (SIZE(7)),
    gloAlmEpsilonA
                           BIT STRING (SIZE(15)),
    qloAlmOmeqaA
                           BIT STRING (SIZE(16)),
    qloAlmTauA
                           BIT STRING (SIZE(10)),
    gloAlmCA
                           BIT STRING (SIZE(1)),
    aloAlmMA
                           BIT STRING (SIZE(2))
                                                                                                                   OPTIONAL,
    ie-Extensions
                           ProtocolExtensionContainer { GANSS-SAT-Info-Almanac-GLOkp-ExtIEs } }
                                                                                                                   OPTIONAL,
GANSS-SAT-Info-Almanac-GLOkp-ExtIES RNSAP-PROTOCOL-EXTENSION ::= {
GANSS-SAT-Info-Almanac-MIDIkpList ::= SEQUENCE (SIZE (1.. maxGANSSSatAlmanac)) OF SEQUENCE {
    svID
                           INTEGER (0..63),
    midiAlmE
                           BIT STRING (SIZE (11)),
   midiAlmDeltaI
                           BIT STRING (SIZE (11)),
   midiAlmOmegaDot
                           BIT STRING (SIZE (11)),
   midiAlmSgrtA
                           BIT STRING (SIZE (17)),
   midiAlmOmega0
                           BIT STRING (SIZE (16)),
    midiAlmOmega
                           BIT STRING (SIZE (16)),
    midiAlmMo
                           BIT STRING (SIZE (16)),
    midiAlmaf0
                           BIT STRING (SIZE (11)),
   midiAlmaf1
                           BIT STRING (SIZE (10)),
    midiAlmL1Health
                           BIT STRING (SIZE (1)),
```

```
midiAlmL2Health
                           BIT STRING (SIZE (1)),
    midiAlmL5Health
                           BIT STRING (SIZE (1)),
    ie-Extensions
                           ProtocolExtensionContainer { { GANSS-SAT-Info-Almanac-MIDIkp-ExtIEs } }
                                                                                                                   OPTIONAL,
GANSS-SAT-Info-Almanac-MIDIkp-ExtIES RNSAP-PROTOCOL-EXTENSION ::= {
GANSS-SAT-Info-Almanac-NAVkpList ::= SEQUENCE (SIZE (1.. maxGANSSSatAlmanac)) OF SEQUENCE {
    svID
                           INTEGER (0..63),
   navAlmE
                           BIT STRING (SIZE (16)),
   navAlmDeltaI
                         BIT STRING (SIZE (16)),
   navAlmOMEGADOT
                           BIT STRING (SIZE (16)),
   navAlmSVHealth
                           BIT STRING (SIZE (8)),
    navAlmSgrtA
                           BIT STRING (SIZE (24)),
    navAlmOMEGAo
                           BIT STRING (SIZE (24)),
    navAlmOmega
                           BIT STRING (SIZE (24)),
    navAlmMo
                           BIT STRING (SIZE (24)),
    navAlmaf0
                           BIT STRING (SIZE (11)),
    navAlmaf1
                           BIT STRING (SIZE (11)),
                           ProtocolExtensionContainer { GANSS-SAT-Info-Almanac-NAVkp-ExtIEs } }
    ie-Extensions
                                                                                                                   OPTIONAL,
GANSS-SAT-Info-Almanac-NAVkp-ExtIEs RNSAP-PROTOCOL-EXTENSION ::=
    . . .
GANSS-SAT-Info-Almanac-REDkpList ::= SEQUENCE (SIZE (1.. maxGANSSSatAlmanac)) OF SEQUENCE {
    svID
                           INTEGER (0..63),
    redAlmDeltaA
                           BIT STRING (SIZE (8)),
    redAlmOmega0
                         BIT STRING (SIZE (7)),
    redAlmPhi0
                          BIT STRING (SIZE (7)),
    redAlmL1Health
                         BIT STRING (SIZE (1)),
                    BIT STRING (SIZE (1)),
    redAlmL2Health
    redAlmL5Health
                           ProtocolExtensionContainer { GANSS-SAT-Info-Almanac-REDkp-ExtIEs } }
    ie-Extensions
                                                                                                                   OPTIONAL,
GANSS-SAT-Info-Almanac-REDkp-ExtIEs RNSAP-PROTOCOL-EXTENSION ::= {
GANSS-SAT-Info-Almanac-SBASecefList ::= SEQUENCE (SIZE (1.. maxGANSSSatAlmanac)) OF SEQUENCE {
    sbasAlmDataID
                           BIT STRING (SIZE(2)),
    svID
                           INTEGER (0..63),
```

OPTIONAL,

```
sbasAlmHealth
                           BIT STRING (SIZE(8)),
    sbasAlmXq
                           BIT STRING (SIZE(15)),
    sbasAlmYq
                           BIT STRING (SIZE(15)),
    sbasAlmZq
                           BIT STRING (SIZE(9)),
    sbasAlmXqdot
                           BIT STRING (SIZE(3)),
    sbasAlmYqDot
                           BIT STRING (SIZE(3)),
    sbasAlmZqDot
                           BIT STRING (SIZE(4)),
    sbasAlmTo
                           BIT STRING (SIZE(11)),
    ie-Extensions
                           ProtocolExtensionContainer { { GANSS-SAT-Info-Almanac-SBASecef-ExtIEs } }
GANSS-SAT-Info-Almanac-SBASecef-ExtIEs RNSAP-PROTOCOL-EXTENSION ::= {
    . . .
GANSS-Sat-Info-Nav ::= SEQUENCE (SIZE(1..maxGANSSSat)) OF SEQUENCE {
    satId
                               INTEGER (0..63),
    svHealth
                               BIT STRING (SIZE(5)),
    iod
                               BIT STRING (SIZE(10)),
    ganssClockModel
                               GANSS-Clock-Model,
    ganssOrbitModel
                               GANSS-Orbit-Model,
    ie-Extensions
                                ProtocolExtensionContainer { GANSS-Sat-Info-Nav-ExtIEs } } OPTIONAL,
GANSS-Sat-Info-Nav-ExtIEs RNSAP-PROTOCOL-EXTENSION ::= {
GANSS-SBAS-ID ::= ENUMERATED
                                waas,
                                eqnos,
                                msas,
                                gagan,
GANSS-SBASclockModel ::= SEQUENCE {
    sbasTo
                  BIT STRING (SIZE (13)),
    sbasAgfo
                           BIT STRING (SIZE (12)),
    sbasAqf1
                          BIT STRING (SIZE (8)),
                           ProtocolExtensionContainer { GANSS-SBASclockModel-ExtIEs } } OPTIONAL,
    ie-Extensions
GANSS-SBASclockModel-ExtIEs RNSAP-PROTOCOL-EXTENSION ::= {
```

```
GANSS-Signal-ID ::= INTEGER(0..7,...)
GANSS-StatusHealth ::= ENUMERATED {
  udre-scale-1dot0,
  udre-scale-0dot75,
  udre-scale-0dot5,
  udre-scale-0dot3,
  udre-scale-0dot2,
  udre-scale-0dot1,
  no-data,
  invalid-data
GANSS-Time-ID ::= INTEGER(0..7,...)
GANSS-Time-Model ::= SEQUENCE {
    ganss-time-model-Ref-Time
                                       INTEGER (0..37799),
   qanss-t-a0
                                       INTEGER (-2147483648..2147483647),
    ganss-t-a1
                                       INTEGER (-8388608..8388607)
                                                                                                                 OPTIONAL,
    ganss-t-a2
                                       INTEGER (-64..63)
                                                                                                                 OPTIONAL,
    qnss-to-id
                                       ENUMERATED{gps,...,galileo,qzss,glonass},
    ganss-wk-number
                                       INTEGER (0..8191)
                                                                                                                 OPTIONAL,
                                       ie-Extensions
                                                                                                                 OPTIONAL,
GANSS-Time-Model-ExtIEs RNSAP-PROTOCOL-EXTENSION ::= {
    . . .
GANSS-Transmission-Time ::= SEQUENCE {
                              INTEGER(0..8191)
    qanssDay
                                                                                                                OPTIONAL,
    ganssTod
                               INTEGER (0..86399),
    ie-Extensions
                               ProtocolExtensionContainer { GANSS-Transmission-Time-ExtIEs } }
                                                                                                                OPTIONAL,
GANSS-Transmission-Time-ExtlEs RNSAP-PROTOCOL-EXTENSION ::= {
    . . .
GANSS-UTC-Model ::= SEQUENCE {
                                       BIT STRING (SIZE (24)),
   a-one-utc
   a-zero-utc
                                      BIT STRING (SIZE (32)),
   t-ot-utc
                                      BIT STRING (SIZE (8)),
    w-n-t-utc
                                      BIT STRING (SIZE (8)),
                                      BIT STRING (SIZE (8)),
    delta-t-ls-utc
    w-n-lsf-utc
                                      BIT STRING (SIZE (8)),
```

OPTIONAL

```
dn-utc
                                     BIT STRING (SIZE (8)),
   delta-t-lsf-utc
                                     BIT STRING (SIZE (8)),
                                     ProtocolExtensionContainer { { GANSS-UTC-Model-ExtIEs } }
   ie-Extensions
GANSS-UTC-Model-ExtIEs RNSAP-PROTOCOL-EXTENSION ::= {
GANSS-UTCmodelSet1 ::= SEQUENCE {
          BIT STRING (SIZE(16)),
   utcA0
   utcA1
                     BIT STRING (SIZE(13)),
   utcA2
                   BIT STRING (SIZE(7)),
   utcDeltaTls
                   BIT STRING (SIZE(8)),
                     BIT STRING (SIZE(16)),
   utcTot
   utcWNot
                   BIT STRING (SIZE(13)),
   utcWNlsf
                   BIT STRING (SIZE(8)),
   utcDN
                   BIT STRING (SIZE(4)),
   utcDeltaTlsf
                   BIT STRING (SIZE(8)),
   ie-Extensions
                     ProtocolExtensionContainer { { GANSS-UTCmodelSet1-ExtIEs } }
                                                                                 OPTIONAL,
GANSS-UTCmodelSet1-ExtIEs RNSAP-PROTOCOL-EXTENSION ::= {
GANSS-UTCmodelSet2 ::= SEOUENCE {
   nA BIT STRING (SIZE(11)),
   tauC
                   BIT STRING (SIZE(32)),
                   GANSS-DeltaUT1
                                                                                  OPTIONAL,
   deltaUT1
                     BIT STRING (SIZE(2))
                                                                                  OPTIONAL,
                   ProtocolExtensionContainer { GANSS-UTCmodelSet2-ExtIEs } }
   ie-Extensions
                                                                                  OPTIONAL,
GANSS-UTCmodelSet2-ExtIEs RNSAP-PROTOCOL-EXTENSION ::= {
GANSS-UTCmodelSet3 ::= SEQUENCE {
   utcA1wnt
                     BIT STRING (SIZE(24)),
                     BIT STRING (SIZE(32)),
   utcA0wnt
   utcTot
                     BIT STRING (SIZE(8)),
   utcWNt
                   BIT STRING (SIZE(8)),
                   BIT STRING (SIZE(8)),
   utcDeltaTls
   utcWNlsf
                     BIT STRING (SIZE(8)),
   utcDN
                     BIT STRING (SIZE(8)),
   utcDeltaTlsf
                   BIT STRING (SIZE(8)),
   utcStandardID
                     BIT STRING (SIZE(3)),
```

```
OPTIONAL,
   ie-Extensions
    . . .
GANSS-UTCmodelSet3-ExtIEs RNSAP-PROTOCOL-EXTENSION ::= {
GA-PointWithAltitude ::= SEQUENCE {
   geographicalCoordinates
                               GeographicalCoordinate,
   altitudeAndDirection
                               GA-AltitudeAndDirection,
                               ProtocolExtensionContainer { GA-PointWithAltitude-ExtIEs} } OPTIONAL,
   iE-Extensions
    . . .
GA-PointWithAltitude-ExtIEs RNSAP-PROTOCOL-EXTENSION ::= {
GA-PointWithAltitudeAndUncertaintyEllipsoid ::= SEQUENCE {
   geographicalCoordinates
                               GeographicalCoordinate,
   altitudeAndDirection
                               GA-AltitudeAndDirection,
                               GA-UncertaintyEllipse,
   uncertaintyEllipse
   uncertaintyAltitude
                               INTEGER (0..127),
   confidence
                               INTEGER (0..127),
                               ProtocolExtensionContainer { { GA-PointWithAltitudeAndUncertaintyEllipsoid-ExtIEs} } OPTIONAL,
   iE-Extensions
    . . .
GA-PointWithAltitudeAndUncertaintyEllipsoid-ExtIEs RNSAP-PROTOCOL-EXTENSION ::= {
GA-PointWithUnCertaintyEllipse ::= SEQUENCE {
   geographicalCoordinates
                               GeographicalCoordinate,
   uncertaintyEllipse
                               GA-UncertaintyEllipse,
   confidence
                               INTEGER (0..127),
                               ProtocolExtensionContainer { GA-PointWithUnCertaintyEllipse-ExtIEs} } OPTIONAL,
   iE-Extensions
    . . .
GA-PointWithUnCertaintyEllipse-ExtIEs RNSAP-PROTOCOL-EXTENSION ::= {
GA-UncertaintyEllipse ::= SEQUENCE {
   uncertaintySemi-major
                               INTEGER (0..127),
   uncertaintySemi-minor
                               INTEGER (0..127),
   orientationOfMajorAxis
                               INTEGER (0..179),
                                                 -- The values 90..179 shall not be used.
GA-PointWithUnCertainty ::=SEQUENCE {
```

```
geographicalCoordinates
                               GeographicalCoordinate,
    uncertaintyCode
                           INTEGER (0..127),
    iE-Extensions
                           ProtocolExtensionContainer { {GA-PointWithUnCertainty-ExtIEs} } OPTIONAL,
GA-PointWithUnCertainty-ExtIEs RNSAP-PROTOCOL-EXTENSION ::= {
GA-AccessPointPosition ::= SEQUENCE {
                               GeographicalCoordinate,
    geographicalCoordinate
                           ProtocolExtensionContainer { {GA-AccessPoint-ExtIEs} } OPTIONAL,
    iE-Extensions
GA-AccessPoint-ExtIEs RNSAP-PROTOCOL-EXTENSION ::= {
GeographicalCoordinate ::= SEQUENCE {
   latitudeSign
                  ENUMERATED { north, south },
   latitude
                      INTEGER (0..8388607),
   longitude
                     INTEGER (-8388608..8388607),
                       ProtocolExtensionContainer { {GeographicalCoordinate-ExtIEs} } OPTIONAL,
    iE-Extensions
GeographicalCoordinate-ExtIEs RNSAP-PROTOCOL-EXTENSION ::= {
GERAN-Cell-Capability ::= BIT STRING (SIZE (16))
-- First bit: A/Gb mode --
-- Second bit: Iu mode --
-- Note: undefined bits are considered as a spare bit and spare bits shall be set to 0 by the transmitter and shall be ignored by the receiver. -
GERAN-Classmark ::=
                           OCTET STRING
    -- GERAN Classmark as defined in (38) --
GERAN-SI-Type ::= CHOICE {
                               GERAN-SystemInfo,
    sΙ
    pSI
                               GERAN-SystemInfo,
GERAN-SystemInfo ::= SEQUENCE (SIZE (1..maxNrOfGERANSI)) OF
       SEQUENCE {
           qERAN-SI-block
                               OCTET STRING (SIZE (1..23)),
                               ProtocolExtensionContainer { GERAN-SystemInfo-ExtIEs } }
           iE-Extensions
                                                                                              OPTIONAL,
GERAN-SystemInfo-ExtIEs RNSAP-PROTOCOL-EXTENSION ::= {
```

```
GenericTrafficCategory ::= BIT STRING (SIZE (8))
GPS-Almanac ::= SEQUENCE {
   wna-alm
                           BIT STRING (SIZE (8)),
    satellite-Almanac-Information
                                      SEOUENCE (SIZE (1..maxNoSat)) OF
       SEOUENCE {
           dATA-ID
                              DATA-ID,
           sAT-ID
                              SAT-ID,
           qps-e-alm
                              BIT STRING (SIZE (16)),
           gps-toa-alm
                              BIT STRING (SIZE (8)),
           gps-delta-I-alm
                            BIT STRING (SIZE (16)),
           omegadot-alm
                              BIT STRING (SIZE (16)),
           svhealth-alm
                              BIT STRING (SIZE (8)),
           gps-a-sgrt-alm
                              BIT STRING (SIZE (24)),
           omegazero-alm
                              BIT STRING (SIZE (24)),
           m-zero-alm
                              BIT STRING (SIZE (24)),
                              BIT STRING (SIZE (24)),
           qps-omega-alm
           qps-af-zero-alm
                              BIT STRING (SIZE (11)),
           qps-af-one-alm
                              BIT STRING (SIZE (11)),
           iE-Extensions
                              ProtocolExtensionContainer { { Satellite-Almanac-Information-ExtIEs} }
                                                                                                      OPTIONAL,
    -- This GPS-Almanac-Information is for the 1st 16 satellites
                          BIT STRING (SIZE (364))
    sVGlobalHealth-alm
                                                     OPTIONAL,
                           iE-Extensions
                                                                                    OPTIONAL,
Satellite-Almanac-Information-ExtIEs RNSAP-PROTOCOL-EXTENSION ::= {
GPS-Almanac-ExtIEs RNSAP-PROTOCOL-EXTENSION ::= {
   { ID id-Satellite-Almanac-Information-ExtItem CRITICALITY ignore
                                                                         EXTENSION Satellite-Almanac-Information-ExtItem
                                                                                                                                PRESENCE
   optional},
Satellite-Almanac-Information-ExtItem ::= SEQUENCE (SIZE (1..maxNrOfSatAlmanac-maxNoSat)) OF
       SEQUENCE {
           dATA-ID
                              DATA-ID,
           sAT-ID
                              SAT-ID,
           qps-e-alm
                              BIT STRING (SIZE (16)),
                              BIT STRING (SIZE (8)),
           qps-toa-alm
           qps-delta-I-alm
                              BIT STRING (SIZE (16)),
           omegadot-alm
                              BIT STRING (SIZE (16)),
           svhealth-alm
                              BIT STRING (SIZE (8)),
           gps-a-sqrt-alm
                              BIT STRING (SIZE (24)),
           omegazero-alm
                              BIT STRING (SIZE (24)),
           m-zero-alm
                              BIT STRING (SIZE (24)),
           gps-omega-alm
                              BIT STRING (SIZE (24)),
```

```
qps-af-zero-alm
                                BIT STRING (SIZE (11)),
           qps-af-one-alm
                                BIT STRING (SIZE (11)),
           iE-Extensions
                                ProtocolExtensionContainer { { Satellite-Almanac-Information-ExtItemIEs} }
-- Includes the GPS-Almanac-Information for the 17th through 32nd satellites.
Satellite-Almanac-Information-ExtItemIEs RNSAP-PROTOCOL-EXTENSION ::= {
GPSInformation ::= SEQUENCE (SIZE (1..maxNoGPSTypes)) OF
    SEQUENCE {
        qPSInformationItem
                                ENUMERATED {
           gPS-NavigationModel-and-TimeRecovery,
           qPS-Ionospheric-Model,
           qPS-UTC-Model,
           gPS-Almanac,
           gPS-RealTime-Integrity,
                                iE-Extensions
                                                                                            OPTIONAL,
-- This IE shall be present if the Information Type IE indicates 'GPS Information'
GPSInformation-ExtIEs RNSAP-PROTOCOL-EXTENSION ::= {
GPS-Ionospheric-Model ::= SEQUENCE {
    alpha-zero-ionos
                           BIT STRING (SIZE (8)),
   alpha-one-ionos BIT STRING (SIZE (8)), alpha-two-ionos BIT STRING (SIZE (8)), alpha-three-ionos BIT STRING (SIZE (8)),
    beta-zero-ionos BIT STRING (SIZE (8)),
    beta-one-ionos
                           BIT STRING (SIZE (8)),
    beta-two-ionos
                           BIT STRING (SIZE (8)),
    beta-three-ionos
                           BIT STRING (SIZE (8)),
    iE-Extensions
                           ProtocolExtensionContainer { GPS-Ionospheric-Model-ExtIEs} }
                                                                                                OPTIONAL,
GPS-Ionospheric-Model-ExtIEs RNSAP-PROTOCOL-EXTENSION ::= {
    . . .
GPS-NavigationModel-and-TimeRecovery ::= SEQUENCE (SIZE (1..maxNoSat)) OF
    SEOUENCE {
       tx-tow-nav
                                        INTEGER (0..1048575),
        sAT-ID
                                        SAT-ID,
        tlm-message-nav
                                        BIT STRING (SIZE (14)),
        tlm-revd-c-nav
                                        BIT STRING (SIZE (2)),
       ho-word-nav
                                        BIT STRING (SIZE (22)),
```

```
BIT STRING (SIZE (10)),
        w-n-nav
        ca-or-p-on-12-nav
                                        BIT STRING (SIZE (2)),
        user-range-accuracy-index-nav
                                        BIT STRING (SIZE (4)).
        sv-health-nav
                                        BIT STRING (SIZE (6)),
        iodc-nav
                                        BIT STRING (SIZE (10)),
       12-p-dataflag-nav
                                        BIT STRING (SIZE (1)),
        sf1-reserved-nav
                                        BIT STRING (SIZE (87)).
       t-qd-nav
                                        BIT STRING (SIZE (8)),
        t-oc-nav
                                        BIT STRING (SIZE (16)),
        a-f-2-nav
                                        BIT STRING (SIZE (8)),
        a-f-1-nav
                                        BIT STRING (SIZE (16)),
       a-f-zero-nav
                                        BIT STRING (SIZE (22)),
       c-rs-nav
                                        BIT STRING (SIZE (16)),
        delta-n-nav
                                        BIT STRING (SIZE (16)),
        m-zero-nav
                                        BIT STRING (SIZE (32)),
        c-uc-nav
                                        BIT STRING (SIZE (16)),
        qps-e-nav
                                        BIT STRING (SIZE (32)),
        c-us-nav
                                        BIT STRING (SIZE (16)),
        a-sgrt-nav
                                        BIT STRING (SIZE (32)),
        t-oe-nav
                                        BIT STRING (SIZE (16)),
        fit-interval-flaq-nav
                                        BIT STRING (SIZE (1)),
        aodo-nav
                                        BIT STRING (SIZE (5)),
       c-ic-nav
                                        BIT STRING (SIZE (16)),
        omega-zero-nav
                                        BIT STRING (SIZE (32)),
        c-is-nav
                                        BIT STRING (SIZE (16)),
        i-zero-nav
                                        BIT STRING (SIZE (32)),
       c-rc-nav
                                        BIT STRING (SIZE (16)),
        qps-omega-nav
                                        BIT STRING (SIZE (32)),
        omegadot-nav
                                        BIT STRING (SIZE (24)),
        idot-nav
                                        BIT STRING (SIZE (14)),
        spare-zero-fill
                                        BIT STRING (SIZE (20)),
        iE-Extensions
                                        ProtocolExtensionContainer { GPS-NavigationModel-and-TimeRecoveryItem-ExtIEs} }
                                                                                                                             OPTIONAL,
        . . .
GPS-NavigationModel-and-TimeRecoveryItem-ExtIEs RNSAP-PROTOCOL-EXTENSION ::= {
GPS-RealTime-Integrity ::= CHOICE
    badSatellites
                                BadSatellites,
    noBadSatellite
                                NULL
GPS-RX-POS ::= SEOUENCE {
    geographicalCoordinate
                                GeographicalCoordinate,
    altitudeAndDirection
                                GA-AltitudeAndDirection,
                                ProtocolExtensionContainer { GPS-RX-POS-ExtIEs} } OPTIONAL,
    iE-Extensions
    . . .
GPS-RX-POS-ExtIEs RNSAP-PROTOCOL-EXTENSION ::= {
```

```
GPS-Status-Health ::= ENUMERATED {
  udre-1-0.
  udre-0-75,
  udre-0-5,
  udre-0-3,
  udre-0-1,
  no-data,
  invalid-data
GPSTOW ::= INTEGER (0..604799)
GPS-UTC-Model ::= SEQUENCE {
   a-one-utc
                          BIT STRING (SIZE (24)),
   a-zero-utc
                         BIT STRING (SIZE (32)),
   t-ot-utc
                         BIT STRING (SIZE (8)),
   delta-t-ls-utc
                       BIT STRING (SIZE (8)),
   w-n-t-utc
                        BIT STRING (SIZE (8)),
   w-n-lsf-utc
                       BIT STRING (SIZE (8)),
   dn-utc
                        BIT STRING (SIZE (8)),
   delta-t-lsf-utc
                       BIT STRING (SIZE (8)),
   iE-Extensions
                         OPTIONAL,
    . . .
GPS-UTC-Model-ExtIEs RNSAP-PROTOCOL-EXTENSION ::= {
Guaranteed-Rate-Information ::= SEQUENCE {
   quaranteed-UL-Rate
                             Guaranteed-Rate OPTIONAL,
   quaranteed-DL-Rate
                              Guaranteed-Rate OPTIONAL,
   iE-Extensions
                              ProtocolExtensionContainer { {Guaranteed-Rate-Information-ExtIEs} } OPTIONAL,
Guaranteed-Rate-Information-ExtIEs RNSAP-PROTOCOL-EXTENSION ::= {
Guaranteed-Rate
                     ::= INTEGER (1..maxNrOfTFs)
-- "1": TFI 0, "2": TFI 1, "3": TFI 2, ...
-- H
HARO-Info-for-E-DCH ::= ENUMERATED
   rv0,
   rvtable
HARQ-MemoryPartitioning ::= CHOICE
   implicit
                  HARQ-MemoryPartitioning-Implicit,
   explicit
                  HARQ-MemoryPartitioning-Explicit,
```

```
HARO-MemoryPartitioning-Implicit ::= SEQUENCE {
   number-of-Processes INTEGER (1...8,...,12|14|16),
   iE-Extensions
                             ProtocolExtensionContainer { { HARO-MemoryPartitioning-Implicit-ExtIEs } }
                                                                                                        OPTIONAL,
HARQ-MemoryPartitioning-Implicit-ExtIEs RNSAP-PROTOCOL-EXTENSION ::= {
HARQ-MemoryPartitioning-Explicit
                                ::= SEQUENCE
   hARO-MemoryPartitioningList
                                     HARO-MemoryPartitioningList,
   iE-Extensions
                                     ProtocolExtensionContainer { { HARO-MemoryPartitioning-Explicit-ExtIEs } }
                                                                                                                OPTIONAL.
   . . .
HARQ-MemoryPartitioning-Explicit-ExtIEs RNSAP-PROTOCOL-EXTENSION ::= {
   . . .
HARQ-MemoryPartitioninqList ::= SEQUENCE (SIZE (1..maxNrOfHARQProc)) OF HARQ-MemoryPartitioninqItem
HARO-MemoryPartitioningInfoExtForMIMO ::= SEQUENCE (SIZE (4 | 6 | 8)) OF HARO-MemoryPartitioningItem
HARO-MemoryPartitioningItem ::= SEQUENCE {
   process-Memory-Size
                                     ENUMERATED 4
                                     hms800, hms1600, hms2400, hms3200, hms4000,
                                     hms4800, hms5600, hms6400, hms7200, hms8000,
                                     hms8800, hms9600, hms10400, hms11200, hms12000,
                                     hms12800, hms13600, hms14400, hms15200, hms16000,
                                     hms17600, hms19200, hms20800, hms22400, hms24000,
                                     hms25600, hms27200, hms28800, hms30400, hms32000,
                                     hms36000, hms40000, hms44000, hms48000, hms52000,
                                     hms56000, hms60000, hms64000, hms68000, hms72000,
                                     hms76000, hms80000, hms88000, hms96000, hms104000,
                                     hms112000, hms120000, hms128000, hms136000, hms144000,
                                     hms152000, hms160000, hms176000, hms192000, hms208000,
                                     hms224000, hms240000, hms256000, hms272000, hms288000,
                                     hms304000,...},
                                     ProtocolExtensionContainer { { HARQ-MemoryPartitioningItem-ExtIEs } }
   iE-Extensions
                                                                                                           OPTIONAL,
HARQ-MemoryPartitioningItem-ExtIEs RNSAP-PROTOCOL-EXTENSION ::= {
HARO-Preamble-Mode ::= ENUMERATED {
  mode0,
  mode1
```

```
HARO-Process-Allocation-2ms-EDCH ::= BIT STRING ( SIZE(maxNrOfEDCHHAROProcesses2msEDCH) )
HARO-Preamble-Mode-Activation-Indicator ::=ENUMERATED
    hargPreambleModeSupported
HCS-Prio ::= INTEGER (0..7)
-- 0 = lowest priority, ...7 = highest priority
HSDSCH-Configured-Indicator ::= ENUMERATED {
    configured-HS-DSCH.
    no-configured-HS-DSCH
HSDSCH-FDD-Information ::= SEQUENCE {
    hSDSCH-MACdFlows-Information
                                                HSDSCH-MACdFlows-Information,
    uE-Capabilities-Info
                                                UE-Capabilities-Info,
    mAChs-Reordering-Buffer-Size-for-RLC-UM
                                                MAChsReorderingBufferSize-for-RLC-UM,
    cgiFeedback-CycleK
                                                CQI-Feedback-Cycle,
    cqiRepetitionFactor
                                                CQI-RepetitionFactor
                                                                                             OPTIONAL.
    -- This IE shall be present if the CQI Feedback Cycle k IE is set to a value greater than 0.
                                                AckNack-RepetitionFactor,
    ackNackRepetitionFactor
    caiPowerOffset
                                                COI-Power-Offset,
    ackPowerOffset
                                                Ack-Power-Offset,
    nackPowerOffset
                                                Nack-Power-Offset,
    hsscch-PowerOffset
                                                HSSCCH-PowerOffset
                                                                                             OPTIONAL,
                                                ProtocolExtensionContainer { { HSDSCH-FDD-Information-ExtIEs } }
    iE-Extensions
                                                                                                                        OPTIONAL,
HSDSCH-FDD-Information-ExtlEs RNSAP-PROTOCOL-EXTENSION ::=
 ID id-HARQ-Preamble-Mode
                                                     CRITICALITY ignore EXTENSION
                                                                                                                                 PRESENCE optional }
                                                                                     HARO-Preamble-Mode
                                                     CRITICALITY reject EXTENSION
  ID id-MIMO-ActivationIndicator
                                                                                     MIMO-ActivationIndicator
                                                                                                                                 PRESENCE optional }
 ID id-HSDSCH-MACdPDUSizeFormat
                                                     CRITICALITY reject EXTENSION
                                                                                     HSDSCH-MACdPDUSizeFormat
                                                                                                                                 PRESENCE optional }
 ID id-SixtyfourQAM-UsageAllowedIndicator
                                                     CRITICALITY ignore EXTENSION
                                                                                     SixtyfourQAM-UsageAllowedIndicator
                                                                                                                                 PRESENCE optional }
  ID id-UE-with-enhanced-HS-SCCH-support-indicator
                                                         CRITICALITY ignore EXTENSION NULL
                                                                                                                                 PRESENCE optional }
  ID id-EnhancedHSServingCC-Abort
                                                     CRITICALITY reject EXTENSION
                                                                                     EnhancedHSServingCC-Abort
                                                                                                                                 PRESENCE optional }
  ID id-UE-SupportIndicatorExtension
                                                     CRITICALITY ignore EXTENSION
                                                                                     UE-SupportIndicatorExtension
                                                                                                                                 PRESENCE optional }
 ID id-power-offset-for-S-CPICH-for-MIMO-Request-Indicator
                                                                                     EXTENSION PowerOffsetForSecondaryCPICHforMIMORequestIndicator
                                                                 CRITICALITY ignore
            PRESENCE optional |
{ ID id-Single-Stream-MIMO-ActivationIndicator
                                                     CRITICALITY reject EXTENSION
                                                                                     Single-Stream-MIMO-ActivationIndicator
                                                                                                                                 PRESENCE optional },
HSDSCH-FDD-Information-Response ::= SEOUENCE {
    hSDSCH-MACdFlow-Specific-InfoList-Response
                                                     HSDSCH-MACdFlow-Specific-InfoList-Response
                                                                                                                                    OPTIONAL,
    hSSCCH-Specific-InfoList-Response
                                                     HSSCCH-FDD-Specific-InfoList-Response
                                                                                                                                    OPTIONAL,
    hSPDSCH-and-HSSCCH-ScramblingCode
                                                     DL-ScramblingCode
                                                                                                                     OPTIONAL,
    measurement-Power-Offset
                                                     Measurement-Power-Offset
                                                                                                                                    OPTIONAL,
    hARO-MemoryPartitioning
                                                     HARO-MemoryPartitioning
                                                                                                                                    OPTIONAL,
    iE-Extensions
                                                     ProtocolExtensionContainer { { HSDSCH-FDD-Information-Response-ExtIEs } }
                                                                                                                                    OPTIONAL,
```

```
HSDSCH-FDD-Information-Response-ExtIEs RNSAP-PROTOCOL-EXTENSION ::= {
 ID id-User-Plane-Congestion-Fields-Inclusion
                                                   CRITICALITY ignore EXTENSION User-Plane-Congestion-Fields-Inclusion
                                                                                                                           PRESENCE optional }
  ID id-HARO-Preamble-Mode-Activation-Indicator
                                                   CRITICALITY ignore EXTENSION HARO-Preamble-Mode-Activation-Indicator
                                                                                                                           PRESENCE optional }
                                                   CRITICALITY ignore EXTENSION MIMO-InformationResponse
                                                                                                                           PRESENCE optional }
 ID id-MIMO-InformationResponse
 ID id-SixtyfourQAM-DL-UsageIndicator
                                                   CRITICALITY ignore EXTENSION SixtyfourQAM-DL-UsageIndicator
                                                                                                                           PRESENCE optional }
  ID id-HSDSCH-TBSizeTableIndicator
                                                   CRITICALITY ignore EXTENSION HSDSCH-TBSizeTableIndicator
                                                                                                                           PRESENCE optional }
 ID id-power-offset-for-S-CPICH-for-MIMO
                                                   CRITICALITY ignore EXTENSION PowerOffsetForSecondaryCPICHforMIMO
                                                                                                                           PRESENCE optional },
    . . .
HS-DSCH-FDD-Secondary-Serving-Information ::= SEQUENCE {
    hsscch-PowerOffset
                                                   HSSCCH-PowerOffset
                                                                                                       OPTIONAL.
    sixtyfourOAM-UsageAllowedIndicator
                                                   SixtyfourOAM-UsageAllowedIndicator
                                                                                                       OPTIONAL,
    iE-Extensions
                                                   ProtocolExtensionContainer { { HS-DSCH-FDD-Secondary-Serving-Information-ExtIEs } }
    OPTIONAL,
HS-DSCH-FDD-Secondary-Serving-Information-ExtlEs RNSAP-PROTOCOL-EXTENSION ::= {
{ID id-MIMO-ActivationIndicator
                                       CRITICALITY reject
                                                               EXTENSION MIMO-ActivationIndicator PRESENCE optional } |
ID id-Single-Stream-MIMO-ActivationIndicator
                                                   CRITICALITY reject EXTENSION Single-Stream-MIMO-ActivationIndicator
                                                                                                                              PRESENCE optional } |
{ID id-DiversitvMode
                               CRITICALITY reject
                                                       EXTENSION DiversityMode PRESENCE optional } |
                                                           EXTENSION TransmitDiversityIndicator PRESENCE optional },
HS-DSCH-FDD-Secondary-Serving-Information-Response ::= SEQUENCE {
                                           HSSCCH-FDD-Specific-InfoList-Response
    hSSCCH-Specific-InfoList-Response
                                                                                                    OPTIONAL,
    hSPDSCH-and-HSSCCH-ScramblingCode
                                           DL-ScramblingCode
                                                                                                    OPTIONAL,
    measurement-Power-Offset
                                           Measurement-Power-Offset
                                                                                                    OPTIONAL,
    sixtyfourQAM-DL-UsageIndicator
                                           SixtyfourQAM-DL-UsageIndicator
                                                                                                    OPTIONAL,
    hSDSCH-TBSizeTableIndicator
                                           HSDSCH-TBSizeTableIndicator
                                                                                                    OPTIONAL,
    iE-Extensions
                                           ProtocolExtensionContainer { { HS-DSCH-FDD-Secondary-Serving-Information-Respons-ExtIEs } }
    OPTIONAL,
HS-DSCH-FDD-Secondary-Serving-Information-Respons-ExtIES RNSAP-PROTOCOL-EXTENSION ::= {
{ID id-MIMO-InformationResponse
                                       CRITICALITY ignore
                                                               EXTENSION MIMO-InformationResponse PRESENCE optional },
HS-DSCH-Secondary-Serving-Information-To-Modify ::= SEOUENCE
    hsscch-PowerOffset
                                               HSSCCH-PowerOffset
                                                                                                 OPTIONAL,
    hSSCCH-CodeChangeGrant
                                               HSSCCH-Code-Change-Grant
                                                                                                 OPTIONAL,
    sixtyfourQAM-UsageAllowedIndicator
                                               SixtyfourQAM-UsageAllowedIndicator
                                                                                                 OPTIONAL,
    iE-Extensions
                                               ProtocolExtensionContainer { { HS-DSCH-Secondary-Serving-Information-To-Modify-ExtIEs } }
    OPTIONAL,
HS-DSCH-Secondary-Serving-Information-To-Modify-ExtIEs RNSAP-PROTOCOL-EXTENSION ::= {
```

```
{ID id-MIMO-Mode-Indicator
                                  CRITICALITY reject
                                                          EXTENSION MIMO-Mode-Indicator
                                                                                            PRESENCE optional |
{ID id-Single-Stream-MIMO-Mode-Indicator
                                          CRITICALITY reject
                                                                 EXTENSION Single-Stream-MIMO-Mode-Indicator PRESENCE optional |
{ID id-DiversitvMode
                                  CRITICALITY reject
                                                          EXTENSION DiversityMode PRESENCE optional } |
{ID id-TransmitDiversityIndicator
                                          CRITICALITY reject
                                                                 EXTENSION TransmitDiversityIndicator PRESENCE optional }
-- This IE shall be present if Diversity Mode IE is present and is not set to "none"
{ID id-NonCellSpecificTxDiversity
                                          CRITICALITY reject
                                                                 EXTENSION NonCellSpecificTxDiversity PRESENCE optional },
HS-DSCH-FDD-Secondary-Serving-Information-To-Modify-Unsynchronised ::= SEQUENCE {
   hsscch-PowerOffset
                                              HSSCCH-PowerOffset
                                                                                              OPTIONAL,
    sixtyfourQAM-UsageAllowedIndicator
                                              SixtyfourQAM-UsageAllowedIndicator
                                                                                              OPTIONAL,
                           ProtocolExtensionContainer { { HS-DSCH-FDD-Secondary-Serving-Information-To-Modify-Unsynchronised-ExtIEs } }
   iE-Extensions
   OPTIONAL.
    . . .
HS-DSCH-FDD-Secondary-Serving-Information-To-Modify-Unsynchronised-ExtIEs RNSAP-PROTOCOL-EXTENSION ::= {
                                  CRITICALITY reject
{ID id-MIMO-Mode-Indicator
                                                          EXTENSION MIMO-Mode-Indicator
                                                                                            PRESENCE optional | |
{ID id-Single-Stream-MIMO-Mode-Indicator
                                          CRITICALITY reject
                                                                 EXTENSION Single-Stream-MIMO-Mode-Indicator PRESENCE optional },
HS-DSCH-FDD-Secondary-Serving-Update-Information ::= SEOUENCE {
   hsSCCHCodeChangeIndicator
                                              HSSCCH-CodeChangeIndicator
                                                                                        OPTIONAL,
   hS-PDSCH-Code-Change-Indicator
                                              HS-PDSCH-Code-Change-Indicator
                                                                                        OPTIONAL,
    -- This IE shall never be included. If received it shall be ignored.
    iE-Extensions
                                              ProtocolExtensionContainer { { HS-DSCH-FDD-Secondary-Serving-Update-Information-ExtIEs } }
   OPTIONAL,
HS-DSCH-FDD-Secondary-Serving-Update-Information-ExtIEs RNSAP-PROTOCOL-EXTENSION ::= {
HS-DSCH-Secondary-Serving-Cell-Change-Information-Response ::= SEQUENCE
   hS-DSCH-Secondary-Serving-cell-choice
                                              HS-DSCH-Secondary-Serving-cell-change-choice,
                                              iE-Extensions
       OPTIONAL,
    . . .
HS-DSCH-Secondary-Serving-Cell-Change-Information-Response-ExtIEs RNSAP-PROTOCOL-EXTENSION ::= {
    . . .
HS-DSCH-Secondary-Serving-cell-change-choice ::= CHOICE
   hS-Secondary-Serving-cell-change-successful
                                                      HS-Secondary-Serving-cell-change-successful,
   hS-Secondary-Serving-cell-change-unsuccessful
                                                     HS-Secondary-Serving-cell-change-unsuccessful,
HS-Secondary-Serving-cell-change-successful ::= SEQUENCE {
```

```
hS-DSCH-FDD-Secondary-Serving-Information-Response
                                                            HS-DSCH-FDD-Secondary-Serving-Information-Response,
    hSDSCH-RNTI
                                                            HSDSCH-RNTI.
    iE-Extensions
                                        ProtocolExtensionContainer { { HS-Secondary-Serving-cell-change-successful-ExtIEs} } OPTIONAL,
HS-Secondary-Serving-cell-change-successful-ExtIEs RNSAP-PROTOCOL-EXTENSION ::= {
HS-Secondary-Serving-cell-change-unsuccessful ::= SEQUENCE {
    iE-Extensions
                                    ProtocolExtensionContainer { { HS-Secondary-Serving-cell-change-unsuccessful-ExtIEs} } OPTIONAL,
HS-Secondary-Serving-cell-change-unsuccessful-ExtIEs RNSAP-PROTOCOL-EXTENSION ::= {
HS-DSCH-Secondary-Serving-Remove ::= NULL
HSDSCH-Information-to-Modify ::= SEQUENCE {
    hSDSCH-MACdFlow-Specific-InfoList-to-Modify
                                                     HSDSCH-MACdFlow-Specific-InfoList-to-Modify
                                                                                                      OPTIONAL,
                                                     PriorityQueue-InfoList-to-Modify
    priorityQueue-Info-to-Modify
                                                                                                      OPTIONAL,
    mAChs-Reordering-Buffer-Size-for-RLC-UM
                                                     MAChsReorderingBufferSize-for-RLC-UM
                                                                                                      OPTIONAL,
    cgiFeedback-CycleK
                                                     COI-Feedback-Cycle
                                                                                                      OPTIONAL,
                                                                                                                  -- For FDD only
    cgiRepetitionFactor
                                                     COI-RepetitionFactor
                                                                                                      OPTIONAL,
                                                                                                                  -- For FDD only
    ackNackRepetitionFactor
                                                     AckNack-RepetitionFactor
                                                                                                      OPTIONAL,
                                                                                                                  -- For FDD only
    cqiPowerOffset
                                                     COI-Power-Offset
                                                                                                      OPTIONAL,
                                                                                                                  -- For FDD only
                                                    Ack-Power-Offset
    ackPowerOffset
                                                                                                      OPTIONAL,
                                                                                                                  -- For FDD only
    nackPowerOffset
                                                    Nack-Power-Offset
                                                                                                      OPTIONAL,
                                                                                                                  -- For FDD only
    hsscch-PowerOffset
                                                    HSSCCH-PowerOffset
                                                                                                      OPTIONAL,
                                                                                                                  -- For FDD only
    hSSCCH-CodeChangeGrant
                                                    HSSCCH-Code-Change-Grant
                                                                                                      OPTIONAL,
    tDDAckNackPowerOffset
                                                    TDD-AckNack-Power-Offset
                                                                                                      OPTIONAL,
                                                                                                                 -- For TDD only
    iE-Extensions
                                                    ProtocolExtensionContainer { { HSDSCH-Information-to-Modify-ExtIEs } }
                                                                                                                                    OPTIONAL,
HSDSCH-Information-to-Modify-ExtIEs RNSAP-PROTOCOL-EXTENSION ::=
 ID id-HARO-Preamble-Mode
                                                                                                                     PRESENCE optional }
                                        CRITICALITY ignore
                                                                 EXTENSION
                                                                             HARO-Preamble-Mode
ID id-HS-PDSCH-Code-Change-Grant
                                        CRITICALITY ignore
                                                                 EXTENSION
                                                                            HS-PDSCH-Code-Change-Grant
                                                                                                                     PRESENCE optional }
     -- Applicable to FDD only
 ID id-MIMO-Mode-Indicator
                                                                                 MIMO-Mode-Indicator
                                            CRITICALITY reject
                                                                     EXTENSION
                                                                                                                     PRESENCE optional }
 ID id-HSDSCH-MACdPDUSizeFormat
                                            CRITICALITY reject
                                                                     EXTENSION
                                                                                HSDSCH-MACdPDUSizeFormat
                                                                                                                     PRESENCE optional }
                                                                                 SixtyfourQAM-UsageAllowedIndicator PRESENCE optional}
 ID id-SixtyfourQAM-UsaqeAllowedIndicator CRITICALITY ignore
                                                                     EXTENSION
 ID id-UE-Capabilities-Info
                                            CRITICALITY ignore
                                                                     EXTENSION
                                                                                 UE-Capabilities-Info
                                                                                                                     PRESENCE optional }
 ID id-EnhancedHSServingCC-Abort
                                            CRITICALITY reject
                                                                     EXTENSION
                                                                                 EnhancedHSServingCC-Abort
                                                                                                                     PRESENCE optional }
  ID id-UE-SupportIndicatorExtension
                                            CRITICALITY ignore
                                                                     EXTENSION
                                                                                 UE-SupportIndicatorExtension
                                                                                                                     PRESENCE optional }
 ID id-power-offset-for-S-CPICH-for-MIMO-Request-Indicator
                                                                CRITICALITY ignore EXTENSION PowerOffsetForSecondaryCPICHforMIMORequestIndicator
            PRESENCE optional |
{ ID id-Single-Stream-MIMO-Mode-Indicator
                                            CRITICALITY reject
                                                                     EXTENSION
                                                                                 Single-Stream-MIMO-Mode-Indicator PRESENCE optional },
```

```
HSDSCH-Information-to-Modify-Unsynchronised ::= SEQUENCE
    hSDSCH-MACdFlow-Specific-InfoList-to-Modify
                                                    HSDSCH-MACdFlow-Specific-InfoList-to-Modify
                                                                                                           OPTIONAL.
    priorityQueueInfotoModifyUnsynchronised
                                                    PriorityOueue-InfoList-to-Modify-Unsynchronised
                                                                                                                       OPTIONAL.
    cgiPowerOffset
                                                    COI-Power-Offset
                                                                                    OPTIONAL.
                                                                                                -- For FDD only
    ackPowerOffset
                                                    Ack-Power-Offset
                                                                                    OPTIONAL,
                                                                                                -- For FDD only
    nackPowerOffset
                                                    Nack-Power-Offset
                                                                                    OPTIONAL,
                                                                                                -- For FDD only
    hsscch-PowerOffset
                                                    HSSCCH-PowerOffset
                                                                                    OPTIONAL,
                                                                                                -- Only for FDD
    tDDAckNackPowerOffset
                                                    TDD-AckNack-Power-Offset
                                                                                    OPTIONAL,
                                                                                                -- For TDD only
                                                    ProtocolExtensionContainer { { HSDSCH-Information-to-Modify-Unsynchronised-ExtIEs } }
    iE-Extensions
    OPTIONAL,
    . . .
HSDSCH-Information-to-Modify-Unsynchronised-ExtIEs RNSAP-PROTOCOL-EXTENSION ::= {
 ID id-HARO-Preamble-Mode
                                            CRITICALITY ignore
                                                                    EXTENSION
                                                                                HARO-Preamble-Mode
                                                                                                                    PRESENCE optional }
 ID id-MIMO-Mode-Indicator
                                            CRITICALITY reject
                                                                                MIMO-Mode-Indicator
                                                                                                                    PRESENCE optional }
                                                                    EXTENSION
 ID id-SixtyfourOAM-UsageAllowedIndicator CRITICALITY ignore
                                                                    EXTENSION
                                                                                SixtyfourOAM-UsageAllowedIndicator PRESENCE optional}
  ID id-EnhancedHSServingCC-Abort
                                            CRITICALITY reject
                                                                                EnhancedHSServingCC-Abort
                                                                                                                    PRESENCE optional }
                                                                    EXTENSION
                                                                                UE-SupportIndicatorExtension
 ID id-UE-SupportIndicatorExtension
                                            CRITICALITY ignore
                                                                                                                 PRESENCE optional |
                                                                    EXTENSION
 ID id-power-offset-for-S-CPICH-for-MIMO-Request-Indicator
                                                                CRITICALITY ignore EXTENSION PowerOffsetForSecondaryCPICHforMIMORequestIndicator
           PRESENCE optional } |
{ ID id-Single-Stream-MIMO-Mode-Indicator
                                            CRITICALITY reject
                                                                    EXTENSION
                                                                                Single-Stream-MIMO-Mode-Indicator PRESENCE optional },
    . . .
HSDSCH-MACdFlow-ID ::= INTEGER (0..maxNrOfMACdFlows-1)
HSDSCH-MACdFlow-Specific-InfoList ::= SEOUENCE (SIZE (1..maxNrOfMACdFlows)) OF HSDSCH-MACdFlow-Specific-InfoItem
HSDSCH-MACdPDUSizeFormat ::= ENUMERATED {
    indexedMACdPDU-Size,
    flexibleMACdPDU-Size
HSDSCH-MACdFlow-Specific-InfoItem ::= SEQUENCE {
    hSDSCH-MACdFlow-ID
                                        HSDSCH-MACdFlow-ID,
    allocationRetentionPriority
                                        AllocationRetentionPriority,
    trafficClass
                                        TrafficClass,
    bindingID
                                        BindingID
                                                                                OPTIONAL,
    transportLayerAddress
                                        TransportLayerAddress
                                                                                OPTIONAL,
                                        ProtocolExtensionContainer { { HSDSCH-MACdFlow-Specific-InfoItem-ExtIEs } }
    iE-Extensions
                                                                                                                          OPTIONAL.
HSDSCH-MACdFlow-Specific-InfoItem-ExtIEs RNSAP-PROTOCOL-EXTENSION ::=
    {ID id-TnlOos
                            CRITICALITY ignore
                                                    EXTENSION Thloos PRESENCE optional }
    {ID id-TrCH-SrcStatisticsDescr CRITICALITY ignore EXTENSION TrCH-SrcStatisticsDescr PRESENCE optional },
    . . .
HSDSCH-MACdFlow-Specific-InfoList-Response ::= SEQUENCE (SIZE (0..maxNrOfMACdFlows)) OF HSDSCH-MACdFlow-Specific-InfoItem-Response
HSDSCH-MACdFlow-Specific-InfoItem-Response ::= SEQUENCE {
```

```
hSDSCH-MACdFlow-ID
                                        HSDSCH-MACdFlow-ID,
    bindingID
                                        BindingID
                                                                                 OPTIONAL.
    transportLayerAddress
                                        TransportLayerAddress
                                                                                 OPTIONAL.
    hSDSCH-Initial-Capacity-Allocation HSDSCH-Initial-Capacity-Allocation
                                                                                 OPTIONAL,
    iE-Extensions
                                        ProtocolExtensionContainer { { HSDSCH-MACdFlow-Specific-InfoItem-Response-ExtIEs } }
                                                                                                                                   OPTIONAL.
HSDSCH-MACdFlow-Specific-InfoItem-Response-ExtIEs RNSAP-PROTOCOL-EXTENSION ::= {
HSDSCH-MACdFlow-Specific-InfoList-to-Modify ::= SEQUENCE (SIZE (1..maxNrOfMACdFlows)) OF HSDSCH-MACdFlow-Specific-InfoItem-to-Modify
HSDSCH-MACdFlow-Specific-InfoItem-to-Modify ::= SEQUENCE {
    hSDSCH-MACdFlow-ID
                                        HSDSCH-MACdFlow-ID,
    allocationRetentionPriority
                                        AllocationRetentionPriority
                                                                                 OPTIONAL,
    transportBearerRequestIndicator
                                        TransportBearerRequestIndicator,
    trafficClass
                                        TrafficClass
                                                                                 OPTIONAL,
    bindingID
                                        BindingID
                                                                                 OPTIONAL,
    transportLayerAddress
                                        TransportLayerAddress
                                                                                 OPTIONAL,
                                        ProtocolExtensionContainer { { HSDSCH-MACdFlow-Specific-InfoItem-to-Modify-ExtIEs } }
    iE-Extensions
                                                                                                                                      OPTIONAL,
HSDSCH-MACdFlow-Specific-InfoItem-to-Modify-ExtIES RNSAP-PROTOCOL-EXTENSION ::= {
                            CRITICALITY ignore
                                                    EXTENSION TnlOos PRESENCE optional },
    {ID id-TnlOos
    . . .
HSDSCH-MACdFlows-Information ::= SEQUENCE {
    hSDSCH-MACdFlow-Specific-Info
                                                    HSDSCH-MACdFlow-Specific-InfoList,
    priorityQueue-Info
                                                    PriorityQueue-InfoList,
   iE-Extensions
                                                    ProtocolExtensionContainer { { HSDSCH-MACdFlows-Information-ExtIEs } }
                                                                                                                                   OPTIONAL,
HSDSCH-MACdFlows-Information-ExtIEs RNSAP-PROTOCOL-EXTENSION ::=
HSDSCH-MACdFlows-to-Delete ::= SEQUENCE (SIZE (1..maxNrOfMACdFlows)) OF HSDSCH-MACdFlows-to-Delete-Item
HSDSCH-MACdFlows-to-Delete-Item ::= SEOUENCE
   hsDSCH-MACdFlow-ID
                                        HSDSCH-MACdFlow-ID,
   iE-Extensions
                                        ProtocolExtensionContainer { { HSDSCH-MACdFlows-to-Delete-Item-ExtIEs} }
                                                                                                                       OPTIONAL,
HSDSCH-MACdFlows-to-Delete-Item-ExtIEs RNSAP-PROTOCOL-EXTENSION ::= {
```

```
HSDSCH-Initial-Capacity-Allocation: = SEQUENCE (SIZE (1..maxNrOfPrioQueues)) OF HSDSCH-Initial-Capacity-AllocationItem
HSDSCH-Initial-Capacity-AllocationItem ::= SEOUENCE {
    schedulingPriorityIndicator
                                   SchedulingPriorityIndicator,
    maximum-MACdPDU-Size
                                   MACdPDU-Size.
    hSDSCH-InitialWindowSize
                                   HSDSCH-InitialWindowSize,
                                   ProtocolExtensionContainer { {HSDSCH-Initial-Capacity-AllocationItem-ExtIEs} } OPTIONAL,
    iE-Extensions
HSDSCH-Initial-Capacity-AllocationItem-ExtIEs RNSAP-PROTOCOL-EXTENSION ::= {
{ ID id-MaximumMACdPDU-SizeExtended
                                       CRITICALITY ignore
                                                               EXTENSION MAC-PDU-SizeExtended PRESENCE optional },
HSDSCH-InitialWindowSize
                                    ::= INTEGER (1..255)
-- Number of MAC-d PDUs.
HSDSCH-PreconfigurationInfo ::= SEQUENCE {
    setsOfHS-SCCH-Codes
                          SetsOfHS-SCCH-Codes,
    hARQ-MemoryPartitioning
                               HARQ-MemoryPartitioning,
    eDCH-FDD-DL-ControlChannelInformation
                                               EDCH-FDD-DL-ControlChannelInformation
                                                                                           OPTIONAL.
    hARO-Preamble-Mode-Activation-Indicator
                                               HARO-Preamble-Mode-Activation-Indicator
                                                                                           OPTIONAL,
                           MIMO-InformationResponse
                                                            OPTIONAL.
    continuous-Packet-Connectivity-HS-SCCH-Less-Information-Response
                                                                       Continuous-Packet-Connectivity-HS-SCCH-Less-Information-Response
    OPTIONAL,
                                       ProtocolExtensionContainer { { HSDSCH-PreconfigurationInfo-ExtIEs} }
    iE-Extensions
                                                                                                                      OPTIONAL,
HSDSCH-PreconfigurationInfo-ExtIEs RNSAP-PROTOCOL-EXTENSION ::= {
 ID id-power-offset-for-S-CPICH-for-MIMO CRITICALITY ignore EXTENSION PowerOffsetForSecondaryCPICHforMIMO PRESENCE optional}
ID id-Additional-EDCH-Preconfiguration-Information
                                                           CRITICALITY ignore EXTENSION Additional-EDCH-Preconfiguration-Information
    PRESENCE optional },
Additional-EDCH-Preconfiguration-Information ::= SEQUENCE (SIZE (1..maxNrOfEDCH-1)) OF Additional-EDCH-Preconfiguration-Information-ItemIEs
Additional-EDCH-Preconfiguration-Information-ItemIEs
                                                     ::= SEQUENCE {
    eDCH-FDD-DL-ControlChannelInformation
                                               EDCH-FDD-DL-ControlChannelInformation,
                                    ProtocolExtensionContainer { { Additional-EDCH-Preconfiguration-Information-ItemIEs-ExtIEs} } OPTIONAL,
    iE-Extensions
    . . .
Additional-EDCH-Preconfiguration-Information-ItemIEs-ExtIEs RNSAP-PROTOCOL-EXTENSION ::= {
HSDSCH-PreconfigurationSetup ::= SEQUENCE {
    mAChsResetScheme
                           MAChsResetScheme,
```

```
hSDSCH-Physical-Layer-Category
                                     INTEGER (1..64,...),
   mAChs-Reordering-Buffer-Size-for-RLC-UM
                                             MAChsReorderingBufferSize-for-RLC-UM,
                              SecondaryServingCells
   secondaryServingCells
                                                            OPTIONAL.
   numPrimaryHS-SCCH-Codes
                              NumHS-SCCH-Codes
                                                        OPTIONAL.
   hARO-Preamble-Mode
                          HARO-Preamble-Mode
                                                                OPTIONAL.
   mIMO-ActivationIndicator
                                 MIMO-ActivationIndicator
                                                                    OPTIONAL,
   hSDSCH-MACdPDUSizeFormat
                                 HSDSCH-MACdPDUSizeFormat
                                                                    OPTIONAL,
   sixtvfourOAM-UsageAllowedIndicator
                                         SixtvfourOAM-UsageAllowedIndicator
                                                                                   OPTIONAL,
   uE-with-enhanced-HS-SCCH-support-indicator
                                                 NULL
                                                            OPTIONAL,
   continuous-Packet-Connectivity-HS-SCCH-Less-Information
                                                                Continuous-Packet-Connectivity-HS-SCCH-Less-Information
                                                                                                                        OPTIONAL,
   iE-Extensions
                                     ProtocolExtensionContainer { { HSDSCHPreconfigurationSetup-ExtIEs } }
   . . .
HSDSCHPreconfigurationSetup-ExtIEs RNSAP-PROTOCOL-EXTENSION ::= {
 ID id-UE-SupportIndicatorExtension
                                                    CRITICALITY ignore
                                                                           EXTENSION UE-SupportIndicatorExtension PRESENCE optional | |
 ID id-power-offset-for-S-CPICH-for-MIMO-Request-Indicator CRITICALITY ignore EXTENSION PowerOffsetForSecondaryCPICHforMIMORequestIndicator
   PRESENCE optional },
HS-SCCH-PreconfiguredCodes
                                     ::= SEQUENCE (SIZE (1..maxNrOfHSSCCHCodes)) OF HS-SCCH-PreconfiguredCodesItem
HS-SCCH-PreconfiguredCodesItem ::= SEQUENCE {
   hS-SCCH-CodeNumber
                              HS-SCCH-CodeNumber,
                          ProtocolExtensionContainer { { HS-SCCH-PreconfiguredCodesItem-ExtIEs} } OPTIONAL,
   iE-Extensions
   . . .
HS-SCCH-PreconfiguredCodesItem-ExtIEs RNSAP-PROTOCOL-EXTENSION ::= {
HS-SCCH-CodeNumber ::= INTEGER (0..127)
HSDSCH-RNTI ::= INTEGER (0..65535)
HS-DSCH-serving-cell-change-information ::= SEQUENCE {
   hs-pdsch-RLID
                              RL-ID.
   hSDSCH-FDD-Information
                              HSDSCH-FDD-Information
                                                                                                             OPTIONAL,
                              ProtocolExtensionContainer { { HS-DSCH-serving-cell-change-information-ExtIEs} }
   iE-Extensions
                                                                                                             OPTIONAL,
   . . .
HS-DSCH-serving-cell-change-information-ExtIEs RNSAP-PROTOCOL-EXTENSION ::= {
{ ID id-Continuous-Packet-Connectivity-HS-SCCH-Less-Information CRITICALITY reject EXTENSION Continuous-Packet-Connectivity-HS-SCCH-Less-
               PRESENCE optional |
PRESENCE optional },
```

```
HS-DSCH-serving-cell-change-informationResponse ::= SEQUENCE {
    hS-DSCH-serving-cell-choice
                                    HS-DSCH-serving-cell-change-choice,
   iE-Extensions
                                    ProtocolExtensionContainer { { HS-DSCH-serving-cell-change-informationResponse-ExtIEs} } OPTIONAL,
HS-DSCH-serving-cell-change-informationResponse-ExtIEs RNSAP-PROTOCOL-EXTENSION ::= {
HS-DSCH-serving-cell-change-choice ::= CHOICE {
    hS-serving-cell-change-successful
                                            HS-serving-cell-change-successful,
    hS-serving-cell-change-unsuccessful
                                            HS-serving-cell-change-unsuccessful,
HSDSCH-TBSizeTableIndicator ::= ENUMERATED {
    octet-aligned
HS-serving-cell-change-successful ::= SEQUENCE {
                                        HSDSCH-FDD-Information-Response,
    hSDSCH-FDD-Information-Response
   hSDSCH-RNTI
                                        HSDSCH-RNTI,
    iE-Extensions
                                        ProtocolExtensionContainer { { HS-serving-cell-change-successful-ExtIEs} } OPTIONAL,
    . . .
HS-serving-cell-change-successful-ExtIEs RNSAP-PROTOCOL-EXTENSION ::= {
{ ID id-Continuous-Packet-Connectivity-HS-SCCH-Less-Information-Response
                                                                             CRITICALITY ignore EXTENSION Continuous-Packet-Connectivity-HS-SCCH-
Less-Information-Response
                                PRESENCE optional },
    . . .
HS-serving-cell-change-unsuccessful ::= SEQUENCE {
                                    ProtocolExtensionContainer { { HS-serving-cell-change-unsuccessful-ExtIEs} } OPTIONAL,
    iE-Extensions
HS-serving-cell-change-unsuccessful-ExtIEs RNSAP-PROTOCOL-EXTENSION ::= {
HSPDSCH-First-Code-Index ::= INTEGER (1..maxHS-PDSCHCodeNrComp-1)
    -- index of first HS-PDSCH code
HSPDSCH-Second-Code-Index ::= INTEGER (1..maxHS-PDSCHCodeNrComp-1)
    -- index of second HS-PDSCH code
HSPDSCH-Second-Code-Support ::= BOOLEAN
    -- true: applied, false: not applied
```

```
HSDSCH-TDD-Information ::= SEQUENCE {
    hSDSCH-MACdFlows-Information
                                                HSDSCH-MACdFlows-Information.
    uE-Capabilities-Info
                                                UE-Capabilities-Info,
    mAChs-Reordering-Buffer-Size-for-RLC-UM
                                                MAChsReorderingBufferSize-for-RLC-UM,
    tDD-AckNack-Power-Offset
                                                TDD-AckNack-Power-Offset,
    iE-Extensions
                                                ProtocolExtensionContainer { { HSDSCH-TDD-Information-ExtIEs } }
                                                                                                                        OPTIONAL,
HSDSCH-TDD-Information-ExtlEs RNSAP-PROTOCOL-EXTENSION ::=
 ID id-HSDSCH-MACdPDUSizeFormat
                                    CRITICALITY reject
                                                                         HSDSCH-MACdPDUSizeFormat PRESENCE optional }
                                                             EXTENSION
{ ID id-HSSICH-SIRTarget
                                    CRITICALITY ignore
                                                             EXTENSION UL-SIR
                                                                                                                     PRESENCE optional }
-- Applicable to 1.28Mcps TDD only
{ ID id-HSSICH-TPC-StepSize
                                    CRITICALITY ignore
                                                             EXTENSION TDD-TPC-UplinkStepSize-LCR
                                                                                                                     PRESENCE optional }
-- Mandatory for 1.28Mcps TDD only
{ ID id-tSN-Length
                                    CRITICALITY reject
                                                             EXTENSION TSN-Length
                                                                                                   PRESENCE optional }
-- Applicable for 1.28Mcps TDD when using multiple frequencies
{ ID id-MIMO-ActivationIndicator
                                    CRITICALITY reject
                                                             EXTENSION
                                                                       MIMO-ActivationIndicator
                                                                                                            PRESENCE optional },
HSDSCH-TDD-Information-Response ::= SEQUENCE {
    hSDSCH-MACdFlow-Specific-InfoList-Response
                                                     HSDSCH-MACdFlow-Specific-InfoList-Response
                                                                                                      OPTIONAL,
    hSSCCH-TDD-Specific-InfoList-Response
                                                     HSSCCH-TDD-Specific-InfoList-Response
                                                                                                      OPTIONAL,
    -- Not Applicable to 1.28Mcps TDD
    hSSCCH-TDD-Specific-InfoList-Response-LCR
                                                     HSSCCH-TDD-Specific-InfoList-Response-LCR
                                                                                                      OPTIONAL,
    -- Not Applicable to 3.84Mcps TDD or 7.68Mcps TDD. This HSSCCH Specific Information is for the first Frequency repetition, HSSCCH Specific
Information for Frequency repetitions 2 and on, should be defined in MultipleFreq-HSPDSCH-InformationList-ResponseTDDLCR
    hSPDSCH-TDD-Specific-InfoList-Response
                                                     HSPDSCH-TDD-Specific-InfoList-Response
                                                                                                      OPTIONAL,
    hSPDSCH-TDD-Specific-InfoList-Response-LCR
                                                     HSPDSCH-TDD-Specific-InfoList-Response-LCR
                                                                                                      OPTIONAL,
    hARQ-MemoryPartitioning
                                                     HARQ-MemoryPartitioning
                                                                                                      OPTIONAL,
    -- For 1.28Mcps TDD, this HARQ Memory Partitioning Information is for the first Frequency repetition, HARQ Memory Partitioning Information for
Frequency repetitions 2 and on, should be defined in MultipleFreq-HSPDSCH-InformationList-ResponseTDDLCR
                                                     ProtocolExtensionContainer { { HSDSCH-TDD-Information-Response-ExtIEs } }
    iE-Extensions
                                                                                                                                       OPTIONAL,
HSDSCH-TDD-Information-Response-ExtIEs RNSAP-PROTOCOL-EXTENSION ::= {
{ ID id-User-Plane-Congestion-Fields-Inclusion
                                                                 CRITICALITY ignore
                                                                                    EXTENSION User-Plane-Congestion-Fields-Inclusion
    PRESENCE optional }
{ ID id-hSSCCH-TDD-Specific-InfoList-Response768
                                                                 CRITICALITY ignore EXTENSION HSSCCH-TDD-Specific-InfoList-Response768
    PRESENCE optional } |
{ ID id-hSPDSCH-TDD-Specific-InfoList-Response768
                                                                 CRITICALITY ignore EXTENSION HSPDSCH-TDD-Specific-InfoList-Response768
    PRESENCE optional } |
{ ID id-UARFCNforNt
                                                                 CRITICALITY ignore EXTENSION UARFON
    PRESENCE optional }
-- Applicable to 1.28Mcps TDD when using multiple frequencies , This is the UARFCN for the first Frequency repetition
{ ID id-multipleFreq-HSPDSCH-InformationList-ResponseTDDLCR
                                                                 CRITICALITY ignore EXTENSION MultipleFreq-HSPDSCH-InformationList-ResponseTDDLCR
PRESENCE optional } |
-- Applicable to 1.28Mcps TDD when using multiple frequencies , This MultipleFreq-HSPDSCH-InformationList-ResponseTDDLCR is the HS-SCCH and HARQ
Memory Partitioning information for the 2<sup>nd</sup> and beyond HS-PDSCH frequencies
{ ID id-multicarrier-number
                                                                 CRITICALITY ignore EXTENSION Multicarrier-Number
    PRESENCE optional } |
```

```
-- Applicable for 1.28Mcps TDD when using multiple frequencies
{ID id-MIMO-SFMode-For-HSPDSCHDualStream
                                                  CRITICALITY reject
                                                                          EXTENSION MIMO-SFMode-For-HSPDSCHDualStream
                                                                                                                                       PRESENCE
optional } |
{ID id-MIMO-ReferenceSignal-InformationListLCR
                                                  CRITICALITY reject EXTENSION MIMO-ReferenceSignal-InformationListLCR
                                                                                                                         PRESENCE optional } |
 ID id-TS0-HS-PDSCH-Indication-LCR CRITICALITY ignore
                                                          EXTENSION TSO-HS-PDSCH-Indication-LCR
                                                                                                    PRESENCE optional } |
ID id-Out-of-Sychronization-Window
                                                      CRITICALITY reject
                                                                             EXTENSION Out-of-Sychronization-Window
                                                                                                                           PRESENCE optional },
Multicarrier-Number ::= INTEGER (1..maxHSDPAFrequency)
HSPDSCH-TDD-Specific-InfoList-Response ::= SEQUENCE (SIZE (0..maxNrOfDLTs)) OF HSPDSCH-TDD-Specific-InfoItem-Response
HSPDSCH-TDD-Specific-InfoItem-Response ::= SEQUENCE {
   timeslot
                                                  TimeSlot,
   midambleShiftAndBurstType
                                                  MidambleShiftAndBurstType,
                                                  ProtocolExtensionContainer { { HSPDSCH-TDD-Specific-InfoItem-Response-ExtIEs } }
   iE-Extensions
   OPTIONAL,
    . . .
HSPDSCH-TDD-Specific-InfoItem-Response-ExtIEs RNSAP-PROTOCOL-EXTENSION ::= {
HSPDSCH-TDD-Specific-InfoList-Response-LCR ::= SEQUENCE (SIZE (1.. maxNrOfDLTsLCR)) OF HSPDSCH-TDD-Specific-InfoItem-Response-LCR
HSPDSCH-TDD-Specific-InfoItem-Response-LCR ::= SEQUENCE
   timeslotLCR
                                              TimeSlotLCR,
   midambleShiftLCR
                                              MidambleShiftLCR,
   iE-Extensions
                                              OPTIONAL,
    . . .
HSPDSCH-TDD-Specific-InfoItem-Response-LCR-ExtIEs RNSAP-PROTOCOL-EXTENSION ::= {
HSPDSCH-TDD-Specific-InfoList-Response768 ::= SEQUENCE (SIZE (0..maxNrOfDLTs)) OF HSPDSCH-TDD-Specific-InfoItem-Response768
HSPDSCH-TDD-Specific-InfoItem-Response768 ::= SEQUENCE {
   timeslot
                                                  TimeSlot,
   midambleShiftAndBurstType768
                                                  MidambleShiftAndBurstType768,
                                                  ProtocolExtensionContainer { | HSPDSCH-TDD-Specific-InfoItem-Response-768-ExtIEs } }
   iE-Extensions
   OPTIONAL,
    . . .
HSPDSCH-TDD-Specific-InfoItem-Response-768-ExtIEs RNSAP-PROTOCOL-EXTENSION ::= {
HSSCCH-FDD-Specific-InfoList-Response ::= SEQUENCE (SIZE (0..maxNrOfHSSCCHCodes)) OF HSSCCH-FDD-Specific-InfoItem-Response
```

```
HSSCCH-FDD-Specific-InfoItem-Response ::= SEQUENCE {
   code-Number
                                                  INTEGER (0..127),
   iE-Extensions
                                                  OPTIONAL,
    . . .
HSSCCH-FDD-Specific-InfoItem-Response-ExtIEs RNSAP-PROTOCOL-EXTENSION ::= {
HSSCCH-PowerOffset ::= INTEGER (0..255)
-- PowerOffset = -32 + offset * 0.25
-- Unit dB, Range -32dB .. +31.75dB, Step +0.25dB
HSSCCH-TDD-Specific-InfoList-Response ::= SEQUENCE (SIZE (0..maxNrOfHSSCCHCodes)) OF HSSCCH-TDD-Specific-InfoItem-Response
HSSCCH-TDD-Specific-InfoItem-Response ::= SEQUENCE {
   timeslot
                                                  TimeSlot,
   midambleShiftAndBurstType
                                                  MidambleShiftAndBurstType,
                                                  TDD-ChannelisationCode,
   tDD-ChannelisationCode
   hSSTCH-Info
                                                  HSSICH-Info,
                                                  ProtocolExtensionContainer { { HSSCCH-TDD-Specific-InfoItem-Response-ExtIEs } }
   iE-Extensions
   OPTIONAL,
    . . .
HSSCCH-TDD-Specific-InfoItem-Response-ExtIEs RNSAP-PROTOCOL-EXTENSION ::= {
HSSCCH-TDD-Specific-InfoList-Response-LCR ::= SEQUENCE (SIZE (0..maxNrOfHSSCCHCodes)) OF HSSCCH-TDD-Specific-InfoItem-Response-LCR
HSSCCH-TDD-Specific-InfoItem-Response-LCR ::= SEQUENCE {
   timeslotLCR
                                              TimeSlotLCR.
   midambleShiftLCR
                                              MidambleShiftLCR,
   first-TDD-ChannelisationCode
                                              TDD-ChannelisationCode,
    second-TDD-ChannelisationCode
                                          TDD-ChannelisationCode,
   hSSICH-InfoLCR
                                              HSSICH-InfoLCR,
                                              ProtocolExtensionContainer { { HSSCCH-TDD-Specific-InfoItem-Response-LCR-ExtIEs } }
   iE-Extensions
   OPTIONAL,
    . . .
HSSCCH-TDD-Specific-InfoItem-Response-LCR-ExtIES RNSAP-PROTOCOL-EXTENSION ::= {
HSSCCH-TDD-Specific-InfoList-Response768 ::= SEQUENCE (SIZE (0..maxNrOfHSSCCHCodes)) OF HSSCCH-TDD-Specific-InfoItem-Response768
HSSCCH-TDD-Specific-InfoItem-Response768 ::= SEQUENCE {
   timeslot
                                                  TimeSlot,
   midambleShiftAndBurstType768
                                                  MidambleShiftAndBurstType768,
```

```
tDD-ChannelisationCode768
                                                     TDD-ChannelisationCode768,
    hSSICH-Info768
                                                     HSSICH-Info768.
                                                     ProtocolExtensionContainer { { HSSCCH-TDD-Specific-InfoItem-Response768-ExtIEs } }
   iE-Extensions
   OPTIONAL,
HSSCCH-TDD-Specific-InfoItem-Response768-ExtIES RNSAP-PROTOCOL-EXTENSION ::= {
HSSICH-Info ::= SEQUENCE {
   hsSICH-ID
                                                     HS-SICH-ID,
    timeslot
                                                     TimeSlot,
   midambleShiftAndBurstType
                                                    MidambleShiftAndBurstType,
    tDD-ChannelisationCode
                                                     TDD-ChannelisationCode,
   iE-Extensions
                                                     ProtocolExtensionContainer { { HSSICH-Info-ExtIEs } }
                                                                                                                  OPTIONAL,
HSSICH-Info-ExtIEs RNSAP-PROTOCOL-EXTENSION ::= {
HSSICH-InfoLCR ::= SEQUENCE {
   hsSICH-ID
                                                     HS-SICH-ID,
    timeslotLCR
                                                    TimeSlotLCR,
   midambleShiftLCR
                                                    MidambleShiftLCR,
    tDD-ChannelisationCode
                                                TDD-ChannelisationCode,
    iE-Extensions
                                                     ProtocolExtensionContainer { { HSSICH-Info-LCR-ExtIEs } }
                                                                                                                     OPTIONAL,
    . . .
HSSICH-Info-LCR-ExtIEs RNSAP-PROTOCOL-EXTENSION ::= {
                                            CRITICALITY ignore
    { ID id-HS-SICH-ID-Extension
                                                                     EXTENSION HS-SICH-ID-Extension PRESENCE optional },
    -- Applicable for 1.28Mcps TDD only when the HS-SICH ID IE is more than 31
HSSICH-Info768 ::= SEQUENCE {
   hsSICH-ID
                                                     HS-SICH-ID,
    timeslot
                                                     TimeSlot,
   midambleShiftAndBurstType768
                                                     MidambleShiftAndBurstType768,
    tDD-ChannelisationCode768
                                                     TDD-ChannelisationCode768,
   iE-Extensions
                                                     ProtocolExtensionContainer { { HSSICH-Info-768-ExtIEs } }
                                                                                                                     OPTIONAL,
HSSICH-Info-768-ExtIEs RNSAP-PROTOCOL-EXTENSION ::=
HS-SICH-Reception-Quality-Value ::= SEQUENCE
    failed-HS-SICH
                                HS-SICH-failed,
```

```
HS-SICH-missed,
    missed-HS-SICH
    total-HS-SICH
                                HS-SICH-total.
    iE-Extensions
                                ProtocolExtensionContainer { { HS-SICH-Reception-Quality-Value-ExtIEs} } OPTIONAL,
HS-SICH-Reception-Quality-Value-ExtIEs RNSAP-PROTOCOL-EXTENSION ::= {
HS-SICH-failed ::= INTEGER (0..20)
HS-SICH-missed ::= INTEGER (0..20)
HS-SICH-total ::= INTEGER (0..20)
HS-SICH-Reception-Quality-Measurement-Value ::= INTEGER (0..20)
-- According to mapping in [23]
HS-SICH-ID ::= INTEGER (0..31)
HS-SICH-ID-Extension ::= INTEGER (32..255,...)
HSSCCH-CodeChangeIndicator ::= ENUMERATED {
    hsSCCHCodeChangeNeeded
HSSCCH-Code-Change-Grant
                            ::= ENUMERATED {
    changeGranted
HS-PDSCH-Code-Change-Indicator ::= ENUMERATED {
    hsPDSCHCodeChangeNeeded
HS-PDSCH-Code-Change-Grant ::= ENUMERATED {
    changeGranted
HSDSCH-FDD-Update-Information ::= SEQUENCE {
    hsSCCHCodeChangeIndicator
                                                     HSSCCH-CodeChangeIndicator
                                                                                                 OPTIONAL,
    cqiFeedback-CycleK
                                                     CQI-Feedback-Cycle
                                                                                                 OPTIONAL,
    cqiRepetitionFactor
                                                     CQI-RepetitionFactor
                                                                                                 OPTIONAL,
    ackNackRepetitionFactor
                                                     AckNack-RepetitionFactor
                                                                                                 OPTIONAL,
    caiPowerOffset
                                                     COI-Power-Offset
                                                                                                 OPTIONAL,
    ackPowerOffset
                                                     Ack-Power-Offset
                                                                                                 OPTIONAL,
    nackPowerOffset
                                                     Nack-Power-Offset
                                                                                                 OPTIONAL,
                                                     ProtocolExtensionContainer { { HSDSCH-FDD-Update-Information-ExtIEs } }
    iE-Extensions
                                                                                                                                 OPTIONAL,
    . . .
HSDSCH-FDD-Update-Information-ExtIEs RNSAP-PROTOCOL-EXTENSION ::= {
{ID id-HS-PDSCH-Code-Change-Indicator
                                            CRITICALITY ignore
                                                                     EXTENSION
                                                                                 HS-PDSCH-Code-Change-Indicator
                                                                                                                      PRESENCE optional },
    . . .
```

```
HSDSCH-TDD-Update-Information ::= SEQUENCE {
   hsSCCHCodeChangeIndicator
                                                  HSSCCH-CodeChangeIndicator
                                                                                             OPTIONAL,
    tDDAckNackPowerOffset
                                                  TDD-AckNack-Power-Offset
                                                                                             OPTIONAL,
                                                  ProtocolExtensionContainer { { HSDSCH-TDD-Update-Information-ExtIEs } }
   iE-Extensions
                                                                                                                           OPTIONAL,
HSDSCH-TDD-Update-Information-ExtIEs RNSAP-PROTOCOL-EXTENSION ::= {
MIMO-ReferenceSignal-InformationListLCR ::= SEQUENCE (SIZE (1..maxNrOfHSSCCHCodes)) OF HSSICH-ReferenceSignal-InformationLCR
HSSICH-ReferenceSignal-InformationLCR ::= SEQUENCE {
   midambleConfigurationLCR
                                  MidambleConfigurationLCR,
   midambleShift
                                  INTEGER (0..15),
   timeSlotLCR
                                  TimeSlotLCR,
                                  iE-Extensions
                                                                                                                  OPTIONAL,
HSSICH-ReferenceSignal-InformationLCR-ExtIEs RNSAP-PROTOCOL-EXTENSION ::= {
HS-DSCH-Semi-PersistentScheduling-Information-LCR ::= SEQUENCE
    transport-Block-Size-List
                                          Transport-Block-Size-List-LCR,
    repetition-Period-List-LCR
                                          Repetition-Period-List-LCR,
   hS-DSCH-SPS-Reservation-Indicator
                                          SPS-Reservation-Indicator
                                                                                 OPTIONAL,
   hS-DSCH-SPS-Operation-Indicator
                                          HS-DSCH-SPS-Operation-Indicator,
   iE-Extensions
                                          ProtocolExtensionContainer { { HS-DSCH-Semi-PersistentScheduling-Information-LCR-ExtIEs } }
   OPTIONAL,
    . . .
HS-DSCH-Semi-PersistentScheduling-Information-LCR-ExtIES RNSAP-PROTOCOL-EXTENSION ::= {
HSDSCH-Physical-Layer-Category ::= INTEGER (1..64)
Transport-Block-Size-List-LCR ::= SEQUENCE (SIZE (1..maxNoOfTBSs-Mapping-HS-DSCH-SPS)) OF Transport-Block-Size-Item-LCR
Transport-Block-Size-Item-LCR ::= SEQUENCE {
   transport-Block-Size-maping-Index-LCR
                                              Transport-Block-Size-maping-Index-LCR,
    transport-Block-Size-Index-LCR
                                              Transport-Block-Size-Index-LCR,
   iE-Extensions
                                              ProtocolExtensionContainer { { Transport-Block-Size-Item-LCR-ExtIEs } }
                                                                                                                           OPTIONAL,
    . . .
Transport-Block-Size-Item-LCR-ExtIEs RNSAP-PROTOCOL-EXTENSION ::= {
```

```
Transport-Block-Size-maping-Index-LCR ::= INTEGER (0..maxNoOfTBSs-Mapping-HS-DSCH-SPS-1)
Transport-Block-Size-Index-LCR ::= INTEGER (1..maxNoOfHS-DSCH-TBSsLCR)
TS0-HS-PDSCH-Indication-LCR ::= NULL
Repetition-Period-List-LCR ::= SEQUENCE (SIZE (1..maxNoOfRepetition-Period-LCR)) OF Repetition-Period-Item-LCR
Repetition-Period-Item-LCR ::= SEQUENCE {
    repetitionPeriodIndex
                               RepetitionPeriodIndex,
    repetitionPeriod
                              RepetitionPeriod,
    repetitionLength
                              RepetitionLength
                                                              OPTIONAL.
   iE-Extensions
                              OPTIONAL,
Repetition-Period-Item-LCR-ExtIEs RNSAP-PROTOCOL-EXTENSION ::=
RepetitionPeriodIndex ::= INTEGER (0..maxNoOfRepetitionPeriod-SPS-LCR-1)
SPS-Reservation-Indicator ::= ENUMERATED {
    reserve
HS-DSCH-SPS-Operation-Indicator ::= CHOICE {
                              LogicalChannellevel,
   logicalChannellevel
   priorityQueuelevel
                              PriorityQueuelevel,
LogicalChannellevel ::= BIT STRING (SIZE (16))
PriorityQueuelevel ::= BIT STRING (SIZE (8))
HS-DSCH-Semi-PersistentScheduling-Information-to-Modify-LCR ::= SEQUENCE {
    transport-Block-Size-List
                                          Transport-Block-Size-List-LCR
                                                                                     OPTIONAL,
    repetition-Period-List-LCR
                                          Repetition-Period-List-LCR
                                                                                 OPTIONAL,
   hS-DSCH-SPS-Reservation-Indicator
                                          SPS-Reservation-Indicator
                                                                                 OPTIONAL,
                                          HS-DSCH-SPS-Operation-Indicator
   hS-DSCH-SPS-Operation-Indicator
                                                                                 OPTIONAL,
    iE-Extensions
                                          ProtocolExtensionContainer { { HS-DSCH-Semi-PersistentScheduling-Information-to-Modify-LCR-ExtIEs } }
                           OPTIONAL,
HS-DSCH-Semi-PersistentScheduling-Information-to-Modify-LCR-ExtIEs RNSAP-PROTOCOL-EXTENSION ::= {
HS-DSCH-Semi-PersistentScheduling-Information-ResponseLCR ::= SEQUENCE {
   hS-SICH-InformationList-for-HS-DSCH-SPS
                                              HS-SICH-InformationList-for-HS-DSCH-SPS,
```

```
initial-HS-PDSCH-SPS-Resource
                                                Initial-HS-PDSCH-SPS-Resource
                                                                                         OPTIONAL,
    buffer-Size-for-HS-DSCH-SPS
                                                Process-Memory-Size
                                                                                         OPTIONAL,
    number-of-Processes-for-HS-DSCH-SPS
                                                Number-of-Processes-for-HS-DSCH-SPS
                                                                                         OPTIONAL,
    iE-Extensions
                                                ProtocolExtensionContainer { { HS-DSCH-Semi-PersistentScheduling-Information-ResponseLCR-ExtIEs } }
           OPTIONAL,
    . . .
HS-DSCH-Semi-PersistentScheduling-Information-ResponseLCR-ExtIEs RNSAP-PROTOCOL-EXTENSION ::= {
HS-SICH-InformationList-for-HS-DSCH-SPS ::= SEQUENCE (SIZE (1..maxNoOf-HS-SICH-SPS)) OF HS-SICH-InformationItem-for-HS-DSCH-SPS
HS-SICH-InformationItem-for-HS-DSCH-SPS ::= SEQUENCE {
    hS-SICH-Mapping-Index
                                    HS-SICH-Mapping-Index
                                                                     OPTIONAL,
   hS-SICH-Type
                                    HS-SICH-Type,
   iE-Extensions
                                    ProtocolExtensionContainer { { HS-SICH-InformationItem-for-HS-DSCH-SPS-ExtIEs } }
                                                                                                                              OPTIONAL,
HS-SICH-InformationItem-for-HS-DSCH-SPS-ExtIEs RNSAP-PROTOCOL-EXTENSION ::= {
HS-SICH-Mapping-Index ::= INTEGER (0..maxNoOf-HS-SICH-SPS-1)
HS-SICH-Type ::= CHOICE {
    hS-SCCH-Associated-HS-SICH
                                        HS-SCCH-Associated-HS-SICH,
   non-HS-SCCH-Associated-HS-SICH
                                        Non-HS-SCCH-Associated-HS-SICH,
HS-SCCH-Associated-HS-SICH ::= SEOUENCE {
   hsSICH-ID
                                        HS-SICH-ID.
    extended-HS-SICH-ID
                                        HS-SICH-ID-Extension
                                                                         OPTIONAL,
Non-HS-SCCH-Associated-HS-SICH::= SEQUENCE {
    non-HS-SCCH-Aassociated-HS-SICH-ID Non-HS-SCCH-Aassociated-HS-SICH-ID,
Non-HS-SCCH-Aassociated-HS-SICH-ID ::= INTEGER (0..255)
Initial-HS-PDSCH-SPS-Resource::= SEQUENCE {
    repetitionPeriodIndex
                                                RepetitionPeriodIndex,
    repetitionLength
                                                RepetitionLength
                                                                             OPTIONAL,
    hS-PDSCH-Offset
                                                TDD-PhysicalChannelOffset,
    hS-PDSCH-Midamble-Configuation
                                                MidambleShiftLCR,
    timeslot-Resource-Related-Information
                                                HS-DSCH-TimeslotResourceLCR,
```

```
startCode
                                                TDD-ChannelisationCode,
    endCode
                                                TDD-ChannelisationCode,
    transport-Block-Size-Index
                                                Transport-Block-Size-Index-LCR,
    modulationType
                                                ModulationSPS-LCR,
    hS-SICH-Mapping-Index
                                                HS-SICH-Mapping-Index,
    iE-Extensions
                                                ProtocolExtensionContainer { { Initial-HS-PDSCH-SPS-Resource-ExtIEs } }
                                                                                                                                 OPTIONAL,
Initial-HS-PDSCH-SPS-Resource-ExtIEs RNSAP-PROTOCOL-EXTENSION ::= {
HS-DSCH-TimeslotResourceLCR ::= BIT STRING (SIZE (5))
ModulationSPS-LCR ::= ENUMERATED {
    aPSK,
    sixteenOAM,
    . . .
Number-of-Processes-for-HS-DSCH-SPS ::= INTEGER (1..16)
-- I
IMEI
            ::= OCTET STRING (SIZE(8))
IMEISV
            ::= OCTET STRING (SIZE(8))
IMSI
            ::= OCTET STRING (SIZE(3..8))
Inactivity-Threshold-for-UE-DTX-Cycle2 ::= ENUMERATED {v1, v4, v8, v16, v32, v64, v128, v256}
-- Unit E-DCH TTI
Inactivity-Threshold-for-UE-DRX-Cycle ::= ENUMERATED {v0, v1, v2, v4, v8, v16, v32, v64, v128, v256, v512}
-- Unit subframe
Inactivity-Threshold-for-UE-Grant-Monitoring ::= ENUMERATED {v0, v1, v2, v4, v8, v16, v32, v64, v128, v256}
-- Unit E-DCH TTI
InformationAvailable::= SEQUENCE {
    requestedDataValue
                            RequestedDataValue,
    iE-Extensions
                            ProtocolExtensionContainer { { InformationAvailable-ExtIEs} }
                                                                                                 OPTIONAL,
InformationAvailable-ExtIEs RNSAP-PROTOCOL-EXTENSION ::= {
InformationExchangeID ::= INTEGER (0..1048575)
```

```
InformationNotAvailable ::= NULL
InformationReportCharacteristics ::= CHOICE {
    onDemand
                           NULL,
                            PeriodicInformation,
    periodic
    onModification
                           OnModificationInformation,
InformationReportPeriodicity ::= CHOICE {
                   INTEGER (1..60,...),
-- Unit min, Step 1min
    hour
                    INTEGER (1..24,...),
-- Unit hour, Step 1hour
InformationThreshold ::= CHOICE {
    dGPSThreshold
                        DGPSThreshold,
    dGANSSThreshold
                       DGANSSThreshold
InformationType ::= SEQUENCE {
    informationTypeItem
                            ENUMERATED {
        qA-AccessPointPositionwithAltitude,
        qA-AccessPointPosition,
        iPDLParameters,
        gPSInformation,
        dGPSCorrections,
       qPS-RX-POS,
        sFNSFN-GA-AccessPointPosition,
        cell-Capacity-Class,
       nACC-Related-Data,
        mBMSBearerServiceFullAddress.
        interFrequencyCellInformation,
        gANSSInformation,
        dGANSSCorrections,
        gANSS-RX-Pos,
        mBMS-Counting-Information,
       mBMS-Transmission-Mode,
       mBMS-Neighbouring-Cell-Information,
        mBMS-RLC-Sequence-Number
    gPSInformation
                                GPSInformation
                                                        OPTIONAL,
                                ProtocolExtensionContainer { { InformationType-ExtIEs} }
    iE-Extensions
                                                                                                 OPTIONAL,
-- The GPS Information IE shall be present if the Information Exchange Type IE indicates 'GPS Information'
-- For information exchange on the Iur-g interface, only the Cell Capacity Class is used.
```

```
InformationType-ExtIEs RNSAP-PROTOCOL-EXTENSION ::= {
-- The following IE shall be present if the Information Type Item IE indicates 'GANSS Information'
    { ID id-GANSS-Information
                                        CRITICALITY ignore EXTENSION GANSS-Information
                                                                                                PRESENCE conditional }|
-- The following IE shall be present if the Information Type Item IE indicates 'DGANSS Corrections'
    { ID id-DGANSS-Corrections-Req
                                       CRITICALITY ignore EXTENSION DGANSS-Corrections-Reg
                                                                                                PRESENCE conditional } |
-- The following IE shall be present if the Information Type Item IE indicates 'MBMS RLC Sequence Number'
    { ID id-MBMS-RLC-Sequence-Number-Information
                                                       CRITICALITY ignore EXTENSION MBMS-RLC-Sequence-Number-Information PRESENCE conditional },
    . . .
Initial-DL-DPCH-TimingAdjustment-Allowed ::= ENUMERATED
    initial-DL-DPCH-TimingAdjustment-Allowed
                       ::= ENUMERATED {active, inactive}
InnerLoopDLPCStatus
IPDLParameters ::= CHOICE {
    iPDL-FDD-Parameters
                                IPDL-FDD-Parameters,
    iPDL-TDD-Parameters
                                IPDL-TDD-Parameters,
                                                        --3.84Mcps TDD and 7.68Mcps TDD only
    extension-IPDLParameters
                                Extension-IPDLParameters
Extension-IPDLParameters
                           ::= ProtocolIE-Single-Container {{ Extension-IPDLParametersIE }}
Extension-IPDLParametersIE RNSAP-PROTOCOL-IES ::= {
    { ID id-IPDL-TDD-ParametersLCR CRITICALITY reject TYPE IPDL-TDD-ParametersLCR PRESENCE mandatory },
Inter-Frequency-Cell-List ::= SEQUENCE (SIZE (0..maxCellsMeas)) OF Inter-Frequency-Cell
Inter-Frequency-Cell ::= SEQUENCE {
    dL-UARFCN
                                UARFCN,
   uL-UARFCN
                                UARFCN
                                            OPTIONAL,
    primaryScramblingCode
                                PrimaryScramblingCode,
    iE-Extensions
                                ProtocolExtensionContainer { {Inter-Frequency-Cell-ExtIEs} }
                                                                                                  OPTIONAL,
Inter-Frequency-Cell-ExtIEs RNSAP-PROTOCOL-EXTENSION ::= {
Inter-Frequency-Cell-Information ::= SEQUENCE {
    inter-Frequency-Cell-Information-SIB11
                                                Inter-Frequency-Cell-Information-SIB11,
    inter-Frequency-Cell-Information-SIB12
                                                Inter-Frequency-Cell-Information-SIB12,
                                ProtocolExtensionContainer { {Inter-Frequency-Cell-Information-ExtIEs } } OPTIONAL,
    iE-Extensions
Inter-Frequency-Cell-Information-ExtIEs RNSAP-PROTOCOL-EXTENSION ::= {
```

```
Inter-Frequency-Cell-Information-SIB11 ::= SEOUENCE (SIZE (0..2)) OF Inter-Frequency-Cells-Information-SIB11-Per-Indication
Inter-Frequency-Cell-Information-SIB12 ::= SEOUENCE (SIZE (0..2)) OF Inter-Frequency-Cells-Information-SIB12-Per-Indication
Inter-Frequency-Cells-Information-SIB11-Per-Indication ::= SEQUENCE {
    inter-Frequency-Cell-Indication-SIB11 Inter-Frequency-Cell-Indication,
    inter-Frequency-Cell-List-SIB11
                                       Inter-Frequency-Cell-SIB11-or-SIB12-List.
    iE-Extensions
                                ProtocolExtensionContainer { { Inter-Frequency-Cells-Information-SIB11-Per-Indication-ExtIEs } } OPTIONAL,
Inter-Frequency-Cells-Information-SIB11-Per-Indication-ExtIEs RNSAP-PROTOCOL-EXTENSION ::= {
Inter-Frequency-Cells-Information-SIB12-Per-Indication ::= SEQUENCE {
    inter-Frequency-Cell-Indication-SIB12 Inter-Frequency-Cell-Indication,
    inter-Frequency-Cell-List-SIB12
                                       Inter-Frequency-Cell-SIB11-or-SIB12-List,
    iE-Extensions
                                ProtocolExtensionContainer { { Inter-Frequency-Cells-Information-SIB12-Per-Indication-ExtIEs } } OPTIONAL,
    . . .
Inter-Frequency-Cells-Information-SIB12-Per-Indication-ExtIEs RNSAP-PROTOCOL-EXTENSION ::= {
Inter-Frequency-Cell-Indication ::= INTEGER (0..1)
Inter-Frequency-Cell-SIB11-or-SIB12-List ::= SEQUENCE (SIZE (0..maxCellSIB11OrSIB12)) OF Inter-Frequency-Cell-SIB11-or-SIB12
Inter-Frequency-Cell-SIB11-or-SIB12 ::= SEQUENCE
    interFrequencyCellID
                                InterFrequencyCellID,
    dL-UARFCN
                                UARFCN,
   uL-UARFCN
                                UARFCN
                                            OPTIONAL,
    primaryScramblingCode
                                PrimaryScramblingCode,
    iE-Extensions
                                ProtocolExtensionContainer { {Inter-Frequency-Cell-ExtIEs} }
                                                                                                  OPTIONAL,
InterFrequencyCellID ::= INTEGER (0..31)
IPDL-FDD-Parameters ::= SEQUENCE {
    iPSpacingFDD
                                IPSpacingFDD,
    iPLength
                                IPLength,
   iPOffset
                                IPOffset,
    Seed
                                Seed,
    burstModeParameters
                                BurstModeParameters
                                                        OPTIONAL,
                                ProtocolExtensionContainer { { IPDL-FDD-Parameters-ExtIEs} }
    iE-Extensions
                                                                                                  OPTIONAL,
IPDL-FDD-Parameters-ExtIEs RNSAP-PROTOCOL-EXTENSION ::=
```

```
IPDL-TDD-Parameters ::= SEQUENCE {
    iPSpacingTDD
                                IPSpacingTDD,
   iPStart
                                IPStart,
    iPSlot
                               IPSlot,
    iP-P-CCPCH
                              IP-P-CCPCH,
    burstModeParameters
                                BurstModeParameters
                                                        OPTIONAL,
                                ProtocolExtensionContainer { { IPDL-TDD-Parameters-ExtIEs} }
    iE-Extensions
                                                                                                  OPTIONAL,
-- The BurstModeParameters IE shall be included if the Idle Periods are arranged in Burst Mode.
IPDL-TDD-Parameters-ExtIEs RNSAP-PROTOCOL-EXTENSION ::= {
IPDL-TDD-ParametersLCR ::= SEQUENCE {
    iPSpacingTDD
                               IPSpacingTDD,
    iPStart
                               IPStart,
    iPSub
                               IPSub,
    burstModeParameters
                                BurstModeParameters
                                                        OPTIONAL,
    iE-Extensions
                                ProtocolExtensionContainer { { IPDL-TDD-ParametersLCR-ExtIEs} } OPTIONAL,
-- The BurstModeParameters IE shall be included if the Idle Periods are arranged in Burst Mode.
IPDL-TDD-ParametersLCR-ExtIEs RNSAP-PROTOCOL-EXTENSION ::= {
IPLength ::= ENUMERATED {
   ipl5,
   ipl10,
    . . .
IPMulticastAddress ::= OCTET STRING (SIZE (4..16))
IPOffset ::= INTEGER (0..9)
IP-P-CCPCH ::= ENUMERATED {
    switchOff-1-Frame,
    switchOff-2-Frames
IPSlot ::= INTEGER (0..14)
IPSpacingFDD ::= ENUMERATED {
    ipsF5,
    ipsF7,
```

```
ipsF10,
    ipsF15,
    ipsF20,
    ipsF30,
    ipsF40,
    ipsF50,
IPSpacingTDD ::= ENUMERATED {
    ipsT30,
    ipsT40,
    ipsT50,
    ipsT70,
    ipsT100,
IPStart ::= INTEGER (0..4095)
IPSub ::= ENUMERATED {
    first,
    second,
    both
IdleIntervalInformation ::= SEQUENCE {
    idleIntervalInfo-k
                                                 INTEGER (2..3),
    idleIntervalInfo-offset
                                                 INTEGER(0..7),
-- K
LAC
                    ::= OCTET STRING (SIZE (2)) -- (EXCEPT ('0000'H 'FFFE'H))
LimitedPowerIncrease ::= ENUMERATED {
    used,
    not-used
List-Of-PLMNs ::= SEQUENCE (SIZE (1..maxNrOfBroadcastPLMNs)) OF PLMN-Identity
L3-Information
                            ::= BIT STRING
Load-Value-IncrDecrThres ::= INTEGER(0..100)
Load-Value ::= INTEGER(0..100)
LoadValue ::= SEQUENCE {
        uplinkLoadValue
                            INTEGER(0..100),
        downlinkLoadValue
                            INTEGER (0..100)
```

```
LCRTDD-Uplink-Physical-Channel-Capability ::= SEQUENCE {
    maxTimeslotsPerSubFrame
                                       INTEGER(1..6),
                                       ENUMERATED{ts1, ts2, ts3, ts4,...},
    maxPhysChPerTimeslot
                                       ProtocolExtensionContainer { { LCRTDD-Uplink-Physical-Channel-Capability-ExtIEs} } OPTIONAL,
   iE-Extensions
LCRTDD-Uplink-Physical-Channel-Capability-ExtIEs RNSAP-PROTOCOL-EXTENSION ::= {
-- M
MaxNrOfUL-DPCHs
                           ::= INTEGER (1..6)
MAC-c-sh-SDU-Length
                           ::= INTEGER (1..5000)
MAC-c-sh-SDU-LengthList ::= SEQUENCE(SIZE(1..maxNrOfMACcshSDU-Length)) OF MAC-c-sh-SDU-Length
MAC-DTX-Cycle-2ms ::= ENUMERATED {v1, v4, v5, v8, v10, v16, v20}
MAC-DTX-Cycle-10ms ::= ENUMERATED {v5, v10, v20}
MAC-ehs-Reset-Timer ::= ENUMERATED {v1, v2, v3, v4,...}
MAC-Inactivity-Threshold ::= ENUMERATED {v1, v2, v4, v8, v16, v32, v64, v128, v256, v512, infinity}
    -- Unit subframe
MACdPDU-Size ::= INTEGER (1..5000,...)
    -- In case of E-DCH value 8 and values not multiple of 8 shall not be used
MAC-PDU-SizeExtended ::= INTEGER (1..1504,...,1505)
    -- In case of E-DCH value 1 shall not be used
MACdPDU-Size-IndexList ::= SEQUENCE (SIZE (1..maxNrOfPDUIndexes)) OF MACdPDU-Size-IndexItem
MACdPDU-Size-IndexItem ::= SEQUENCE {
    sID
                                       SID,
    mACdPDU-Size
                                       MACdPDU-Size,
                                       ProtocolExtensionContainer { { MACdPDU-Size-IndexItem-ExtIEs } }
   iE-Extensions
                                                                                                                OPTIONAL,
MACdPDU-Size-IndexItem-ExtIEs RNSAP-PROTOCOL-EXTENSION ::= {
MACdPDU-Size-IndexList-to-Modify ::= SEQUENCE (SIZE (1..maxNrOfPDUIndexes)) OF MACdPDU-Size-IndexItem-to-Modify
MACdPDU-Size-IndexItem-to-Modify ::= SEQUENCE {
    sID
```

```
mACdPDU-Size
                                        MACdPDU-Size,
    iE-Extensions
                                        ProtocolExtensionContainer { { MACdPDU-Size-IndexItem-to-Modify-ExtIEs } }
                                                                                                                         OPTIONAL,
MACdPDU-Size-IndexItem-to-Modify-ExtIEs RNSAP-PROTOCOL-EXTENSION ::= {
MACes-Guaranteed-Bitrate ::= INTEGER (0..16777215,...,16777216...256000000)
MACes-Maximum-Bitrate-LCR ::= INTEGER (0..256000000,...)
MACeReset-Indicator ::= ENUMERATED {mACeReset}
MAChsGuaranteedBitRate ::= INTEGER (0..16777215,...,16777216..256000000)
MAChsReorderingBufferSize-for-RLC-UM ::= INTEGER (0..300,...)
-- Unit kBytes
MAC-hsWindowSize
                       ::= ENUMERATED {v4, v6, v8, v12, v16, v24, v32,..., v64, v128}
MAChsResetScheme ::= ENUMERATED {
    always,
    interNodeB-change
MaximumAllowedULTxPower
                           ::= INTEGER (-50..33)
Max-Bits-MACe-PDU-non-scheduled ::= INTEGER(1..maxNrOfBits-MACe-PDU-non-scheduled)
MaxNrDLPhysicalchannels
                          ::= INTEGER (1..224)
-- 1.28Mcps TDD 97 - 224 are unused
MaxNrDLPhysicalchannels768 ::= INTEGER (1..448)
MaxNrDLPhysicalchannelsTS ::= INTEGER (1..16)
MaxNrDLPhysicalchannelsTS768
                               ::= INTEGER (1..32)
MaxNr-Retransmissions-EDCH ::= INTEGER (0..15)
MaxNrTimeslots
                           ::= INTEGER (1..14)
-- 1.28Mcps values 7-14 are unused
MaxNrULPhysicalchannels
                          ::= INTEGER (1..2)
Max-Set-E-DPDCHs ::= ENUMERATED {
    vN256, vN128, vN64, vN32, vN16, vN8, vN4, v2xN4, v2xN2, v2xN2plus2xN4,
    v2xM2plus2xM4
-- Values releated to [9]
```

```
Max-UE-DTX-Cycle ::= ENUMERATED {
    v5, v10, v20, v40, v64, v80, v128, v160,
MBMS-Bearer-Service-Full-Address ::= SEOUENCE {
    accessPointName
                                        AccessPointName,
                                            IPMulticastAddress.
    iPMulticastAddress
    iE-Extensions
                                        ProtocolExtensionContainer { { MBMS-Bearer-Service-Full-Address-ExtIEs } }
                                                                                                                          OPTIONAL,
MBMS-Bearer-Service-Full-Address-ExtIEs RNSAP-PROTOCOL-EXTENSION ::= {
MBMS-Bearer-Service-List ::= SEQUENCE (SIZE (1..maxNrOfMBMSServices)) OF TMGI
MBMS-Bearer-ServiceItemFDD ::=SEQUENCE{
    tmgi TMGI,
    transmissionMode TransmissionMode,
                                    ProtocolExtensionContainer { { MBMS-Bearer-ServiceItemFDD-ExtIEs} } OPTIONAL.
   iE-Extensions
MBMS-Bearer-ServiceItemFDD-ExtIEs RNSAP-PROTOCOL-EXTENSION ::= {
MBMS-Bearer-ServiceItemFDD-PFL ::=SEQUENCE{
    tmgi TMGI,
    transmissionMode
                          TransmissionMode
                                                OPTIONAL,
   preferredFrequencyLayer UARFCN
                                                OPTIONAL,
   iE-Extensions
                                    ProtocolExtensionContainer { { MBMS-Bearer-ServiceItemFDD-PFL-ExtIEs} } OPTIONAL,
\verb|MBMS-Bearer-Service|| \texttt{temFDD-PFL-ExtIEs}| \ \texttt{RNSAP-PROTOCOL-EXTENSION} ::= \{ \\
MBMS-Bearer-ServiceItemTDD ::=SEOUENCE{
    tmgi TMGI,
    transmissionMode TransmissionMode.
                                    ProtocolExtensionContainer { { MBMS-Bearer-ServiceItemTDD-ExtIEs} } OPTIONAL,
    iE-Extensions
MBMS-Bearer-ServiceItemTDD-ExtIEs RNSAP-PROTOCOL-EXTENSION ::= {
```

```
MBMS-Bearer-ServiceItemTDD-PFL ::=SEQUENCE{
    tmai
           TMGI.
    transmissionMode
                       TransmissionMode
                                           OPTIONAL,
    preferredFrequencyLayer
                               UARFCN
                                                OPTIONAL.
                                    ProtocolExtensionContainer { { MBMS-Bearer-ServiceItemTDD-PFL-ExtIEs} } OPTIONAL,
   iE-Extensions
MBMS-Bearer-ServiceItemTDD-PFL-ExtIEs RNSAP-PROTOCOL-EXTENSION ::= {
MBMSChannelTypeInfo ::= SEQUENCE {
    t.MGI
                       TMGI,
    pTM-Cell-List
                       PTMCellList
                                        OPTIONAL,
   pTP-Cell-List
                    PTPCellList
                                        OPTIONAL,
    not-Provided-Cell-List NotProvidedCellList OPTIONAL,
                       ProtocolExtensionContainer { { MBMSChannelTypeInfo-ExtIEs} } OPTIONAL,
    iE-Extensions
    . . .
MBMSChannelTypeInfo-ExtIEs RNSAP-PROTOCOL-EXTENSION ::= {
MBMSChannelTypeCellList ::= SEQUENCE {
                                            C-ID,
    affectedUEInformationForMBMS
                                        AffectedUEInformationForMBMS
                                                                        OPTIONAL,
                                        ProtocolExtensionContainer { { MBMSChannelTypeCellList-ExtIEs} } OPTIONAL,
    iE-Extensions
MBMSChannelTypeCellList-ExtIEs RNSAP-PROTOCOL-EXTENSION ::= {
MBMSPreferredFreqLayerInfo ::= SEQUENCE {
                                    TMGI,
    preferredFrequencyLayerInfo
                                    PreferredFrequencyLayerInfo,
    iE-Extensions
                                    ProtocolExtensionContainer { MBMSPreferredFreqLayerInfo-ExtIEs} } OPTIONAL,
MBMSPreferredFreqLayerInfo-ExtIEs RNSAP-PROTOCOL-EXTENSION ::=
MBMS-Neighbouring-Cell-Information ::= SEQUENCE
                                       MBMS-ConcatenatedServiceList,
   mBMS-ConcatenatedServiceList
   13-Information-1
                                       L3-Information OPTIONAL,
-- This IE contains MBMS COMMON P-T-M RB INFORMATION defined in [16]
   13-Information-2
                                       L3-Information OPTIONAL,
-- This IE contains MBMS CURRENT CELL P-T-M RB INFORMATION defined in [16]
    iE-Extensions
                                   ProtocolExtensionContainer { { MBMS-Neighbouring-Cell-Information-ExtIEs} } OPTIONAL,
    . . .
```

```
MBMS-Neighbouring-Cell-Information-ExtIEs RNSAP-PROTOCOL-EXTENSION ::= {
                             ::= SEQUENCE (SIZE (1..maxlengthMBMSconcatservlists)) OF TMGI
MBMS-ConcatenatedServiceList
MBMS-RLC-Sequence-Number-Information
                                    ::= SEQUENCE (SIZE (1..maxNrOfCells)) OF MBMS-RLC-Sequence-Number-Information-List
MBMS-RLC-Sequence-Number-Information-List ::= SEQUENCE {
                                  C-ID.
   mBMS-Bearer-Service-List-RLC
                                                         MBMS-Bearer-Service-List-RLC,
   iE-Extensions
                                  ProtocolExtensionContainer { { MBMS-RLC-Sequence-Number-Information-List-ExtIEs} }
                                                                                                                      OPTIONAL.
MBMS-RLC-Sequence-Number-Information-List-ExtIEs RNSAP-PROTOCOL-EXTENSION ::= {
MBMS-Bearer-Service-List-RLC::= SEQUENCE (SIZE (1..maxNrOfMBMSServices)) OF MBMS-Bearer-Service-List-RLCinfo
MBMS-Bearer-Service-List-RLCinfo
                                 ::= SEOUENCE {
   tmqi
                                  TMGI,
                                  Time-Stamp,
   time-Stamp
                                  iE-Extensions
                                                                                                              OPTIONAL,
MBMS-Bearer-Service-List-RLCinfo-ExtIEs RNSAP-PROTOCOL-EXTENSION ::= {
MBSFN-Cluster-Identity
                         ::= INTEGER (0..65535)
MCCH-Message-List ::= SEQUENCE (SIZE (1.. maxNrOfMCCHMessages)) OF L3-Information
MCCH-Configuration-Info ::= SEQUENCE {
    secondaryCCPCHSystemInformationMBMS
                                             Secondary-CCPCH-System-Information-MBMS,
                                             ProtocolExtensionContainer { {MCCH-Configuration-Info-ExtIEs } }
   ie-Extensions
                                                                                                              OPTIONAL,
    . . .
MCCH-Configuration-Info-ExtIEs RNSAP-PROTOCOL-EXTENSION ::= {
Secondary-CCPCH-System-Information-MBMS
                                                 ::= BIT STRING
MBSFN-Scheduling-Transmission-Time-Interval-Info-List ::=
                                                            SEQUENCE (SIZE (1.. maxNrOfMBMSL3)) OF MBSFN-Scheduling-Transmission-Time-Interval-
Item
```

```
MBSFN-Scheduling-Transmission-Time-Interval-Item ::= SEQUENCE {
    mbsfnSchedulingTransmissionTimeInterval
                                                MbsfnSchedulingTransmissionTimeInterval,
    ie-Extensions
                                                ProtocolExtensionContainer { { MBSFN-Scheduling-Transmission-Time-Interval-Item-ExtIEs } }
    OPTIONAL,
    . . .
MBSFN-Scheduling-Transmission-Time-Interval-Item-ExtIEs RNSAP-PROTOCOL-EXTENSION ::= {
MbsfnSchedulingTransmissionTimeInterval ::= ENUMERATED {tti4, tti8, tti16, tti32, tti64, tti128, tti256}
MeasurementFilterCoefficient ::= ENUMERATED (k0, k1, k2, k3, k4, k5, k6, k7, k8, k9, k11, k13, k15, k17, k19,...)
-- Measurement Filter Coefficient to be used for measurement
Measurement TD
                           ::= INTEGER (0..1048575)
Measurement-Power-Offset ::= INTEGER(-12 .. 26)
-- Actual value = IE value * 0.5
MinimumSpreadingFactor
                           ::= INTEGER (1..16)
MinimumSpreadingFactor768
                                ::= INTEGER (1..32)
MultipleURAsIndicator ::= ENUMERATED {
    multiple-URAs-exist,
    single-URA-exists
MaxAdiustmentStep
                           ::= INTEGER(1..10)
-- Unit Slot
MeasurementChangeTime
                           ::= INTEGER (1..6000,...)
-- The MeasurementChangeTime gives the MeasurementChangeTime
-- in number of 10 ms periods.
-- E.g. Value 6000 means 60000ms(1min)
-- Unit is ms, Step is 10 ms
MeasurementHvsteresisTime
                               ::= INTEGER (1..6000,...)
-- The MeasurementHysteresisTime gives the
-- MeasurementHysteresisTime in number of 10 ms periods.
-- E.g. Value 6000 means 60000ms(1min)
-- Unit is ms, Step is 10ms
MeasurementIncreaseDecreaseThreshold
                                            ::= CHOICE {
    sir
                                    SIR-Value-IncrDecrThres,
    sir-error
                                    SIR-Error-Value-IncrDecrThres,
    transmitted-code-power
                                    Transmitted-Code-Power-Value-IncrDecrThres,
```

```
RSCP-Value-IncrDecrThres,
   round-trip-time
                                Round-Trip-Time-IncrDecrThres,
   extension-MeasurementIncreaseDecreaseThreshold
                                                 Extension-MeasurementIncreaseDecreaseThreshold
Extension-MeasurementIncreaseDecreaseThreshold ::= ProtocolIE-Single-Container {{ Extension-MeasurementIncreaseDecreaseThresholdIE }}
Extension-MeasurementIncreaseDecreaseThresholdIE RNSAP-PROTOCOL-IES ::= {
     mandatory }|
    PRESENCE mandatory } |
     ID id-UL-Timeslot-ISCP-Value-IncrDecrThres
                                              CRITICALITY reject TYPE UL-Timeslot-ISCP-Value-IncrDecrThres PRESENCE mandatory }
     ID id-RT-Load-Value-IncrDecrThres CRITICALITY reject TYPE RT-Load-Value-IncrDecrThres
                                                                                     PRESENCE mandatory } |
                                                 CRITICALITY reject TYPE NRT-Load-Information-Value-IncrDecrThres PRESENCE mandatory }
     ID id-NRT-Load-Information-Value-IncrDecrThres
                                   CRITICALITY reject TYPE UppTSInterferenceValue
                                                                                     PRESENCE mandatory }
     ID id-UpPTSInterferenceValue
MeasurementRecoveryBehavior ::= NULL
MeasurementRecoveryReportingIndicator ::= NULL
MeasurementRecoverySupportIndicator ::= NULL
MeasurementThreshold
                            ::= CHOICE {
   sir
                                SIR-Value.
   sir-error
                                SIR-Error-Value,
   transmitted-code-power
                                Transmitted-Code-Power-Value,
                                RSCP-Value,
   rx-timing-deviation
                                Rx-Timing-Deviation-Value,
   round-trip-time
                                Round-Trip-Time-Value,
   extension-MeasurementThreshold Extension-MeasurementThreshold
Extension-MeasurementThreshold ::= ProtocolIE-Single-Container {{ Extension-MeasurementThresholdIE }}
Extension-MeasurementThresholdIE RNSAP-PROTOCOL-IES ::= {
     ID id-TUTRANGPSMeasurementThresholdInformation
                                                  CRITICALITY reject TYPE TUTRANGPSMeasurementThresholdInformation
                                                                                                              PRESENCE mandatory
     ID id-SFNSFNMeasurementThresholdInformation
                                                  CRITICALITY reject TYPE SFNSFNMeasurementThresholdInformation
                                                                                                               PRESENCE mandatory
     ID id-Load-Value
                                                  CRITICALITY reject TYPE Load-Value
                                                                                                               PRESENCE mandatory
     ID id-Transmitted-Carrier-Power-Value
                                                  CRITICALITY reject TYPE Transmitted-Carrier-Power-Value
                                                                                                               PRESENCE mandatory
     ID id-Received-Total-Wideband-Power-Value
                                                  CRITICALITY reject TYPE Received-Total-Wideband-Power-Value
                                                                                                               PRESENCE mandatory
                                                                                                              PRESENCE mandatory
     ID id-UL-Timeslot-ISCP-Value
                                                  CRITICALITY reject TYPE UL-Timeslot-ISCP-Value
     ID id-RT-Load-Value
                                                  CRITICALITY reject TYPE RT-Load-Value
                                                                                                              PRESENCE mandatory
     ID id-NRT-Load-Information-Value
                                                  CRITICALITY reject TYPE NRT-Load-Information-Value
                                                                                                              PRESENCE mandatory }
     ID id-Rx-Timing-Deviation-Value-LCR
                                                  CRITICALITY reject TYPE Rx-Timing-Deviation-Value-LCR
                                                                                                               PRESENCE mandatory }
     ID id-HS-SICH-Reception-Ouality-Measurement-Value CRITICALITY reject TYPE HS-SICH-Reception-Ouality-Measurement-Value PRESENCE mandatory
     ID id-UpPTSInterferenceValue
                                                  CRITICALITY reject TYPE UpPTSInterferenceValue
                                                                                                               PRESENCE mandatory }
     ID id-Rx-Timing-Deviation-Value-768
                                                  CRITICALITY reject TYPE Rx-Timing-Deviation-Value-768
                                                                                                              PRESENCE mandatory }
     ID id-Rx-Timing-Deviation-Value-ext
                                                 CRITICALITY reject TYPE Rx-Timing-Deviation-Value-ext
                                                                                                              PRESENCE mandatory }
     ID id-Extended-Round-Trip-Time-Value
                                                 CRITICALITY reject TYPE Extended-Round-Trip-Time-Value
                                                                                                              PRESENCE mandatory }
```

```
MidambleConfigurationBurstType1And3 ::=
                                        ENUMERATED {v4, v8, v16}
MidambleConfigurationBurstType2 ::=
                                    ENUMERATED {v3, v6}
MidambleConfigurationLCR ::=
                             ENUMERATED {v2, v4, v6, v8, v10, v12, v14, v16, ...}
MidambleShiftAndBurstType ::=
                                 CHOICE {
                                    SEQUENCE
   type1
                                            MidambleConfigurationBurstType1And3,
       midambleConfigurationBurstType1And3
       midambleAllocationMode
                                        CHOICE {
           defaultMidamble
                                           NULL,
           commonMidamble
                                           NULL,
          ueSpecificMidamble
                                           MidambleShiftLong,
       . . .
   type2
                                    SEOUENCE
                                        MidambleConfigurationBurstType2,
       midambleConfigurationBurstType2
       midambleAllocationMode
                                        CHOICE {
           defaultMidamble
                                           NULL.
           commonMidamble
                                           NULL,
          ueSpecificMidamble
                                            MidambleShiftShort,
   },
                                    SEQUENCE
       midambleConfigurationBurstType1And3 MidambleConfigurationBurstType1And3,
       midambleAllocationMode
           defaultMidamble
                                            NULL,
                                           MidambleShiftLong,
          ueSpecificMidamble
MidambleShiftLong ::=
                                 INTEGER (0..15)
MidambleShiftShort ::=
                                 INTEGER (0..5)
MidambleShiftLCR ::= SEQUENCE {
   midambleAllocationMode
                             MidambleAllocationMode,
   midambleShift
                             MidambleShiftLong
                                                   OPTIONAL,
       -- The IE shall be present if the Midamble Allocation Mode IE is set to "UE specific midamble".
                             MidambleConfigurationLCR,
   midambleConfigurationLCR
   iE-Extensions
                             ProtocolExtensionContainer { {MidambleShiftLCR-ExtIEs} }
                                                                                        OPTIONAL,
```

```
MidambleAllocationMode ::= ENUMERATED {
   defaultMidamble.
   commonMidamble,
   uESpecificMidamble,
MidambleShiftLCR-ExtIEs RNSAP-PROTOCOL-EXTENSION ::= {
MidambleShiftAndBurstType768 ::=
                                     CHOICE {
   type1
                                     SEQUENCE
       midambleConfigurationBurstType1And3
                                             MidambleConfigurationBurstType1And3,
                                         CHOICE
       midambleAllocationMode
           defaultMidamble
                                             NULL,
           commonMidamble
                                             NULL,
           ueSpecificMidamble
                                             MidambleShiftLong,
       . . .
                                     SEOUENCE
       midambleConfigurationBurstType2-768
                                             MidambleConfigurationBurstType2-768,
       midambleAllocationMode
                                         CHOICE
           defaultMidamble
                                             NULL,
           commonMidamble
                                             NULL,
           ueSpecificMidamble
                                             MidambleShiftShort768,
                                     SEQUENCE ·
   type3
       midambleAllocationMode
                                     CHOICE {
           defaultMidamble
                                             NULL,
           ueSpecificMidamble
                                             MidambleShiftLong,
MidambleConfigurationBurstType2-768 ::=
                                         ENUMERATED {v4, v8}
MidambleShiftShort768 ::=
                                     INTEGER (0..7)
MIMO-ActivationIndicator
MIMO-InformationResponse ::= SEQUENCE
   mIMO-PilotConfiguration
                                             MIMO-PilotConfiguration,
   mIMO-N-M-Ratio
                                             MIMO-N-M-Ratio,
```

```
ProtocolExtensionContainer { { MIMO-InformationResponse-ExtIEs } }
   iE-Extensions
                                                                                                                 OPTIONAL,
MIMO-InformationResponse-ExtIEs RNSAP-PROTOCOL-EXTENSION ::= {
MIMO-Mode-Indicator ::= ENUMERATED {
   activate,
   deactivate
MIMO-N-M-Ratio ::= ENUMERATED {v1-2, v2-3, v3-4, v4-5, v5-6, v6-7, v7-8, v8-9, v9-10, v1-1,...}
MIMO-PilotConfiguration ::= CHOICE {
   primary-and-secondary-CPICH
                                         MIMO-S-CPICH-Channelisation-Code,
   normal-and-diversity-primary-CPICH
                                         NULL,
MIMO-S-CPICH-Channelisation-Code ::= INTEGER (0..255)
MinUL-ChannelisationCodeLength
                                 ::= ENUMERATED {
   v4,
   v8,
   v16,
   v32,
   v64,
   v128,
   v256
MinimumReducedE-DPDCH-GainFactor ::= ENUMERATED {m8-15, m11-15, m15-15, m21-15, m30-15, m42-15, m60-15, m84-15,...}
ModifyPriorityQueue ::= CHOICE {
   addPriorityQueue
                              PriorityQueue-InfoItem-to-Add,
   modifyPriorityQueue
                              PriorityQueue-InfoItem-to-Modify,
                              PriorityQueue-Id,
   deletePriorityQueue
    . . .
Modulation ::= ENUMERATED {
   qPSK,
   eightPSK,
                              ::= ProtocolIE-Single-Container { {MulticellEDCH-InformationItem} }
MulticellEDCH-Information
MulticellEDCH-InformationItem RNSAP-PROTOCOL-IES ::= {
    PRESENCE mandatory
```

```
MulticellEDCH-InformationItemIEs::= SEOUENCE ·
   dL-PowerBalancing-Information
                                         DL-PowerBalancing-Information
                                                                           OPTIONAL,
   minimumReducedE-DPDCH-GainFactor
                                         MinimumReducedE-DPDCH-GainFactor
                                                                               OPTIONAL.
                                                 Secondary-UL-Frequency-Activation-State
   secondary-UL-Frequency-Activation-State
                                                                                          OPTIONAL,
   f-DPCH-SlotFormat
                             F-DPCH-SlotFormat
                                                    OPTIONAL,
   common-DL-ReferencePowerInformation
                                             DL-Power
                                                            OPTIONAL,
   iE-Extensions
                     ProtocolExtensionContainer { { MulticellEDCH-InformationItemIEs-ExtIEs } } OPTIONAL,
   . . .
MulticellEDCH-InformationItemIEs-ExtIEs RNSAP-PROTOCOL-EXTENSION ::= {
MulticellEDCH-RL-SpecificInformation
                                         ::= ProtocolIE-Single-Container { {MulticellEDCH-RL-SpecificInformationItem} }
MulticellEDCH-RL-SpecificInformationItem RNSAP-PROTOCOL-IES ::= {
    PRESENCE mandatory
MulticellEDCH-RL-SpecificInformationItemIEs::= SEQUENCE {
                                 ExtendedPropagationDelay
   extendedPropagationDelay
                                                                   OPTIONAL,
   enhanced-PrimaryCPICH-EcNo
                                  Enhanced-PrimaryCPICH-EcNo
                                                                   OPTIONAL,
   dl-Reference-Power
                                                 OPTIONAL,
                             DL-Power
                                         Phase-Reference-Update-Indicator
   phase-Reference-Update-Indicator
                                                                                  OPTIONAL,
   additional-e-DCH-DL-Control-Channel-Grant
                                                                                  OPTIONAL,
                      ProtocolExtensionContainer { { MulticellEDCH-RL-SpecificInformationItemIEs-ExtIEs } } OPTIONAL,
   iE-Extensions
   . . .
MulticellEDCH-RL-SpecificInformationItemIEs-ExtIEs RNSAP-PROTOCOL-EXTENSION ::= {
Multiple-PLMN-List ::= SEQUENCE {
   pLMN-Identity
                      PLMN-Identity,
   list-Of-PLMNs
                      List-Of-PLMNs
                                                                               OPTIONAL,
                      ProtocolExtensionContainer { { Multiple-PLMN-List-ExtIEs} } OPTIONAL,
   iE-Extensions
Multiple-PLMN-List-ExtIEs RNSAP-PROTOCOL-EXTENSION ::= {
MultiplexingPosition ::= ENUMERATED {
   fixed,
   flexible
```

```
MAChs-ResetIndicator ::= ENUMERATED{
   mAChs-NotReset
MultipleFreg-HSPDSCH-InformationList-ResponseTDDLCR ::= SEQUENCE (SIZE (1.. maxHSDPAFrequency-1)) OF MultipleFreg-HSPDSCH-InformationItem-
ResponseTDDLCR
--Includes the 2<sup>nd</sup> through the max number of frequency repetitions
MultipleFreq-HSPDSCH-InformationItem-ResponseTDDLCR ::= SEQUENCE{
   hSSCCH-TDD-Specific-InfoList-Response-LCR
                                                  HSSCCH-TDD-Specific-InfoList-Response-LCR
                                                                                           OPTIONAL,
   hARQ-MemoryPartitioning
                                                  HARQ-MemoryPartitioning
                                                                                             OPTIONAL,
   uARFCN
                                                  UARFCN.
   -- This is the UARFCN for the second and beyond Frequency repetition.
                                                  ProtocolExtensionContainer { { MultipleFreq-HSPDSCH-InformationItem-ResponseTDDLCR-ExtIEs } }
   iE-Extensions
       OPTIONAL,
    . . .
MultipleFreq-HSPDSCH-InformationItem-ResponseTDDLCR-ExtIEs RNSAP-PROTOCOL-EXTENSION ::= {
MIMO-SFMode-For-HSPDSCHDualStream ::= ENUMERATED {
   sF1.
    sF1SF16
-- N
NACC-Related-Data ::= SEQUENCE
   gERAN-SI-Type
                              GERAN-SI-Type,
   iE-Extensions
                               ProtocolExtensionContainer { {NACC-Related-Data-ExtIEs} }
                                                                                             OPTIONAL,
    . . .
NACC-Related-Data-ExtIEs RNSAP-PROTOCOL-EXTENSION ::= {
Nack-Power-Offset ::= INTEGER (0..8,...)
-- According to mapping in ref. [21] subclause 4.2.1
NCC ::= BIT STRING (SIZE (3))
Neighbouring-UMTS-CellInformation ::= SEQUENCE (SIZE (1..maxNrOfNeighbouringRNCs)) OF ProtocolIE-Single-Container {{ Neighbouring-UMTS-
CellInformationItemIE }}
Neighbouring-UMTS-CellInformationItemIE RNSAP-PROTOCOL-IES ::= {
    Neighbouring-UMTS-CellInformationItem PRESENCE mandatory }
Neighbouring-UMTS-CellInformationItem ::= SEQUENCE {
```

```
rNC-ID
                                            RNC-ID,
    cN-PS-DomainIdentifier
                                            CN-PS-DomainIdentifier
                                                                        OPTIONAL.
    cN-CS-DomainIdentifier
                                            CN-CS-DomainIdentifier
                                                                        OPTIONAL.
    neighbouring-FDD-CellInformation
                                            Neighbouring-FDD-CellInformation
                                                                                OPTIONAL.
    neighbouring-TDD-CellInformation
                                            Neighbouring-TDD-CellInformation
                                                                                OPTIONAL.
                                            ProtocolExtensionContainer { {Neighbouring-UMTS-CellInformationItem-ExtIEs} } OPTIONAL,
    iE-Extensions
Neighbouring-UMTS-CellInformationItem-ExtIEs RNSAP-PROTOCOL-EXTENSION ::= {
    { ID id-neighbouring-LCR-TDD-CellInformation
                                                                                                 Neighbouring-LCR-TDD-CellInformation
                                                                                                                                            PRESENCE
                                                            CRITICALITY ignore
                                                                                     EXTENSION
optional }|
    { ID id-Extended-RNC-ID
                                                CRITICALITY reject EXTENSION Extended-RNC-ID
    PRESENCE optional },
Neighbouring-FDD-CellInformation ::= SEQUENCE ( SIZE (1..maxNrOfFDDNeighboursPerRNC,...)) OF Neighbouring-FDD-CellInformationItem
Neighbouring-FDD-CellInformationItem ::= SEQUENCE {
    c-TD
                                        C-ID,
    uARFCNforNu
                                        UARFCN,
    uARFCNforNd
                                        UARFCN,
    frameOffset
                                        FrameOffset
                                                            OPTIONAL,
    primaryScramblingCode
                                        PrimaryScramblingCode,
    primaryCPICH-Power
                                        PrimaryCPICH-Power
                                                                OPTIONAL.
    cellIndividualOffset
                                        CellIndividualOffset
                                                                OPTIONAL,
    txDiversityIndicator
                                        TxDiversityIndicator,
    sTTD-SupportIndicator
                                        STTD-SupportIndicator OPTIONAL,
    closedLoopMode1-SupportIndicator
                                        ClosedLoopModel-SupportIndicator
                                                                            OPTIONAL,
    not-used-closedLoopMode2-SupportIndicator NULL
                                                        OPTIONAL,
    iE-Extensions
                                        ProtocolExtensionContainer { { Neighbouring-FDD-CellInformationItem-ExtIEs} } OPTIONAL,
    . . .
Neighbouring-FDD-CellInformationItem-ExtIEs RNSAP-PROTOCOL-EXTENSION ::= {
      ID id-RestrictionStateIndicator
                                                    CRITICALITY ignore
                                                                                 EXTENSION RestrictionStateIndicator
                                                                                                                       PRESENCE optional } |
      ID id-DPC-Mode-Change-SupportIndicator
                                                                                    DPC-Mode-Change-SupportIndicator
                                                                                                                           PRESENCE optional } |
                                                CRITICALITY ignore
                                                                        EXTENSION
      ID id-CoverageIndicator
                                            CRITICALITY ignore
                                                                        EXTENSION CoverageIndicator
                                                                                                                 PRESENCE optional }
      ID id-AntennaColocationIndicator
                                            CRITICALITY ignore
                                                                        EXTENSION AntennaColocationIndicator
                                                                                                                 PRESENCE optional
      ID id-HCS-Prio
                                                                                                                 PRESENCE optional }
                                            CRITICALITY ignore
                                                                        EXTENSION HCS-Prio
      ID id-CellCapabilityContainer-FDD
                                            CRITICALITY ignore
                                                                        EXTENSION
                                                                                    CellCapabilityContainer-FDD
                                                                                                                          PRESENCE optional }
      ID id-SNA-Information
                                            CRITICALITY ignore
                                                                        EXTENSION SNA-Information
                                                                                                        PRESENCE optional } |
      ID id-FrequencyBandIndicator
                                            CRITICALITY ignore
                                                                         EXTENSION FrequencyBandIndicator
                                                                                                                 PRESENCE optional }|
     ID id-Max-UE-DTX-Cvcle
                                            CRITICALITY ignore
                                                                        EXTENSION Max-UE-DTX-Cvcle
                                                                                                                 PRESENCE conditional } |
    -- This IE shall be present if the the fifteenth bit Continuous Packet Connectivity DTX-DRX Support Indicator in the Cell Capability Container
FDD IE is set to the value "1".
      ID id-Multiple-PLMN-List
                                            CRITICALITY ignore
                                                                         EXTENSION Multiple-PLMN-List
                                                                                                                 PRESENCE optional }
      ID id-Secondary-Serving-Cell-List
                                            CRITICALITY ignore
                                                                        EXTENSION Secondary-Serving-Cell-List
                                                                                                                 PRESENCE optional
      ID id-Dual-Band-Secondary-Serving-Cell-List CRITICALITY ignore
                                                                        EXTENSION Secondary-Serving-Cell-List
                                                                                                                 PRESENCE optional }
-- This IE shall be present if the twenty-eighth bit Dual Band Support Indicator in the Cell Capability Container FDD IE is set to the value "1".
      ID id-CellCapabilityContainerExtension-FDD
                                                    CRITICALITY ignore
                                                                        EXTENSION CellCapabilityContainerExtension-FDD PRESENCE optional }
     ID id-CellListValidityIndicator
                                            CRITICALITY ignore
                                                                         EXTENSION CellListValidityIndicator
                                                                                                                 PRESENCE optional },
```

```
NeighbouringFDDCellMeasurementInformation ::= SEQUENCE {
                                       UC-ID,
    uC-ID
                                        UARFCN.
    primaryScramblingCode
                                       PrimaryScramblingCode,
    iE-Extensions
                                       ProtocolExtensionContainer { { NeighbouringFDDCellMeasurementInformationItem-ExtIEs} } OPTIONAL,
NeighbouringFDDCellMeasurementInformationItem-ExtIEs RNSAP-PROTOCOL-EXTENSION ::= {
Neighbouring-GSM-CellInformation ::= ProtocolIE-Single-Container {{ Neighbouring-GSM-CellInformationIE }}
Neighbouring-GSM-CellInformationIE RNSAP-PROTOCOL-IES ::= {
    { ID id-Neighbouring-GSM-CellInformation
                                              CRITICALITY ignore TYPE
                                                                           Neighbouring-GSM-CellInformationIEs PRESENCE mandatory }
Neighbouring-GSM-CellInformationIEs ::= SEQUENCE ( SIZE (1..maxNrOfGSMNeighboursPerRNC,...)) OF Neighbouring-GSM-CellInformationItem
Neighbouring-GSM-CellInformationItem ::= SEQUENCE {
    cellIndividualOffset
                                        CellIndividualOffset
                                                               OPTIONAL.
    bSIC
                                       BSIC,
    band-Indicator
                                       Band-Indicator,
                                       BCCH-ARFCN,
    bCCH-ARFCN
    iE-Extensions
                                       ProtocolExtensionContainer { { Neighbouring-GSM-CellInformationItem-ExtIEs} } OPTIONAL,
Neighbouring-GSM-CellInformationItem-ExtIEs RNSAP-PROTOCOL-EXTENSION ::= {
     ID id-CoverageIndicator
                                           CRITICALITY ignore
                                                                        EXTENSION CoverageIndicator
                                                                                                                   PRESENCE optional
     ID id-AntennaColocationIndicator
                                           CRITICALITY ignore
                                                                        EXTENSION AntennaColocationIndicator
                                                                                                                   PRESENCE optional
     ID id-HCS-Prio
                                           CRITICALITY ignore
                                                                       EXTENSION HCS-Prio
                                                                                                                   PRESENCE optional
     ID id-SNA-Information
                                           CRITICALITY ignore
                                                                        EXTENSION SNA-Information
                                                                                                                   PRESENCE optional
     ID id-GERAN-Cell-Capability
                                                                        EXTENSION GERAN-Cell-Capability
                                           CRITICALITY ignore
                                                                                                                   PRESENCE optional
     ID id-GERAN-Classmark
                                           CRITICALITY ignore
                                                                        EXTENSION GERAN-Classmark
                                                                                                                   PRESENCE optional
     ID id-ExtendedGSMCellIndividualOffset CRITICALITY ignore
                                                                        EXTENSION ExtendedGSMCellIndividualOffset PRESENCE optional },
Neighbouring-TDD-CellInformation ::= SEQUENCE ( SIZE (1..maxNrOfTDDNeighboursPerRNC,...)) OF Neighbouring-TDD-CellInformationItem
Neighbouring-TDD-CellInformationItem ::= SEQUENCE {
    uARFCNforNt
                                   UARFCN,
    frameOffset
                                    FrameOffset
                                                        OPTIONAL,
    cellParameterID
                                   CellParameterID,
    syncCase
                                   SyncCase,
    timeSlot
                                   TimeSlot
                                                        OPTIONAL
    -- This IE shall be present if Sync Case = Case1 -- ,
    sCH-TimeSlot
                                   SCH-TimeSlot
                                                            OPTIONAL
```

```
-- This IE shall be present if Sync Case = Case2 -- ,
    sCTD-Indicator
                            SCTD-Indicator.
    cellIndividualOffset
                                    CellIndividualOffset
                                                            OPTIONAL.
    dPCHConstantValue
                                    DPCHConstantValue OPTIONAL,
    pCCPCH-Power
                                    PCCPCH-Power
                                                            OPTIONAL.
                                    ProtocolExtensionContainer { { Neighbouring-TDD-CellInformationItem-ExtIEs} } OPTIONAL,
    iE-Extensions
Neighbouring-TDD-CellInformationItem-ExtIEs RNSAP-PROTOCOL-EXTENSION ::= {
      ID id-RestrictionStateIndicator
                                                                                 EXTENSION RestrictionStateIndicator PRESENCE optional } |
                                                    CRITICALITY ignore
                                                                                                                 PRESENCE optional } |
      ID id-CoverageIndicator
                                            CRITICALITY ignore
                                                                        EXTENSION CoverageIndicator
                                                                                                                 PRESENCE optional }
      ID id-AntennaColocationIndicator
                                            CRITICALITY ignore
                                                                        EXTENSION AntennaColocationIndicator
      ID id-HCS-Prio
                                            CRITICALITY ignore
                                                                        EXTENSION HCS-Prio
                                                                                                                 PRESENCE optional }
      ID id-CellCapabilityContainer-TDD
                                                    CRITICALITY ignore EXTENSION CellCapabilityContainer-TDD
                                                                                                                       PRESENCE optional } |
      ID id-SNA-Information
                                                    CRITICALITY ignore EXTENSION SNA-Information
                                                                                                                 PRESENCE optional } |
                                                                                                                              PRESENCE optional } |
      ID id-CellCapabilityContainer-TDD768
                                                        CRITICALITY ignore EXTENSION CellCapabilityContainer-TDD768
                                                                        EXTENSION Multiple-PLMN-List
     ID id-Multiple-PLMN-List
                                            CRITICALITY ignore
                                                                                                                 PRESENCE optional },
    . . .
NeighbouringTDDCellMeasurementInformation ::= SEQUENCE {
    11C-TD
                                        UC-ID,
    uARFCN
                                        UARFCN,
    cellParameterID
                                        CellParameterID,
                                        TimeSlot.
                                                                     OPTIONAL.
    midambleShiftAndBurstType
                                        MidambleShiftAndBurstType
                                                                    OPTIONAL,
    iE-Extensions
                                        ProtocolExtensionContainer { { NeighbouringTDDCellMeasurementInformationItem-ExtIEs} } OPTIONAL,
NeighbouringTDDCellMeasurementInformationItem-ExtIEs RNSAP-PROTOCOL-EXTENSION ::= {
NeighbouringTDDCellMeasurementInformationLCR ::= SEQUENCE
    uC-ID
                                        UC-ID,
   uARFCN
                                        UARFCN,
    cellParameterID
                                        CellParameterID,
    timeSlotLCR
                                        TimeSlotLCR
                                                                     OPTIONAL,
    midambleShiftLCR
                                        MidambleShiftLCR
                                                                    OPTIONAL,
    iE-Extensions
                                        ProtocolExtensionContainer { { NeighbouringTDDCellMeasurementInformationLCRItem-ExtIEs} } OPTIONAL,
    . . .
NeighbouringTDDCellMeasurementInformationLCRItem-ExtIEs RNSAP-PROTOCOL-EXTENSION ::=
NeighbouringTDDCellMeasurementInformation768 ::= SEQUENCE
    uC-ID
                                        UC-ID,
    11ARFCN
                                        UARFCN,
    cellParameterID
                                        CellParameterID,
```

```
timeSlot
                                        TimeSlot
                                                                    OPTIONAL,
    midambleShiftAndBurstType768
                                        MidambleShiftAndBurstType768
                                                                        OPTIONAL.
    iE-Extensions
                                        ProtocolExtensionContainer { { NeighbouringTDDCellMeasurementInformationItem768-ExtIEs} } OPTIONAL,
NeighbouringTDDCellMeasurementInformationItem768-ExtIEs RNSAP-PROTOCOL-EXTENSION ::= {
Neighbouring-LCR-TDD-CellInformation ::= SEQUENCE (SIZE (1.. maxNrOfLCRTDDNeighboursPerRNC,...)) OF Neighbouring-LCR-TDD-CellInformationItem
Neighbouring-LCR-TDD-CellInformationItem ::= SEQUENCE {
                                    C-ID,
    uARFCNforNt
                                    UARFCN,
    frameOffset.
                                    FrameOffset
                                                        OPTIONAL,
    cellParameterID
                                    CellParameterID,
    sCTD-Indicator
                            SCTD-Indicator,
    cellIndividualOffset
                                    CellIndividualOffset
                                                            OPTIONAL.
    dPCHConstantValue
                                    DPCHConstantValue OPTIONAL,
    pCCPCH-Power
                                    PCCPCH-Power
                                                            OPTIONAL,
    restrictionStateIndicator
                                    RestrictionStateIndicator
                                                                    OPTIONAL,
                                    ProtocolExtensionContainer { { Neighbouring-LCR-TDD-CellInformationItem-ExtIEs} } OPTIONAL,
    iE-Extensions
Neighbouring-LCR-TDD-CellInformationItem-ExtIEs RNSAP-PROTOCOL-EXTENSION ::= {
      ID id-CoverageIndicator
                                            CRITICALITY ignore
                                                                    EXTENSION
                                                                                CoverageIndicator
                                                                                                                    PRESENCE optional }
      ID id-AntennaColocationIndicator
                                            CRITICALITY ignore
                                                                    EXTENSION
                                                                                AntennaColocationIndicator
                                                                                                                    PRESENCE optional
      ID id-HCS-Prio
                                            CRITICALITY ignore
                                                                    EXTENSION
                                                                                HCS-Prio
                                                                                                                    PRESENCE optional }
      ID id-CellCapabilityContainer-TDD-LCR CRITICALITY ignore
                                                                                CellCapabilityContainer-TDD-LCR
                                                                                                                    PRESENCE optional }
                                                                    EXTENSION
      ID id-SNA-Information
                                                                                SNA-Information
                                                                                                                    PRESENCE optional }
                                            CRITICALITY ignore
                                                                    EXTENSION
     ID id-Multiple-PLMN-List
                                                                                                                    PRESENCE optional },
                                            CRITICALITY ignore
                                                                    EXTENSION
                                                                                Multiple-PLMN-List
Neighbouring-E-UTRA-CellInformation ::= SEQUENCE ( SIZE (1..maxNrOfEUTRANeighboursPerRNC,...)) OF Neighbouring-E-UTRA-CellInformationItem
Neighbouring-E-UTRA-CellInformationItem ::= SEQUENCE {
    eCGI
                                        ECGI,
    eARFCN-Information
                                        EARFCN-Information,
                                        ProtocolExtensionContainer { Neighbouring-E-UTRA-CellInformationItem-ExtIEs} } OPTIONAL,
    iE-Extensions
Neighbouring-E-UTRA-CellInformationItem-ExtIEs RNSAP-PROTOCOL-EXTENSION ::= {
NonCellSpecificTxDiversity ::= ENUMERATED {
    txDiversity,
    . . .
```

```
NotProvidedCellList ::= SEOUENCE (SIZE (1..maxNrOfCells)) OF MBMSChannelTypeCellList
NrOfDLchannelisationcodes ::= INTEGER (1..8)
NrOfTransportBlocks
                        ::= INTEGER (0..512)
NRT-Load-Information-Value-IncrDecrThres ::= INTEGER(0..3)
NRT-Load-Information-Value ::= INTEGER(0..3)
NRTLoadInformationValue ::= SEQUENCE {
       uplinkNRTLoadInformationValue
                                       INTEGER (0..3),
       downlinkNRTLoadInformationValue
                                       INTEGER (0..3)
N-E-UCCH ::= INTEGER (1..12)
N-E-UCCH-LCR ::= INTEGER (1..8)
Number-Of-Supported-Carriers ::= ENUMERATED
   one-one-carrier,
   one-three-carrier,
   three-three-carrier,
   one-six-carrier,
   three-six-carrier,
   six-six-carrier,
NumHS-SCCH-Codes ::= INTEGER (1..maxNrOfHSSCCHCodes)
NoOfTargetCellHS-SCCH-Order::= INTEGER (1..30)
Non-Serving-RL-Preconfig-Setup ::= SEQUENCE {
   new-non-serving-RL-selection New-non-serving-RL-setup-selection,
                        ProtocolExtensionContainer { {Non-Serving-RL-Preconfig-Setup-ExtIEs} } OPTIONAL,
Non-Serving-RL-Preconfig-Setup-ExtIEs RNSAP-PROTOCOL-EXTENSION: = {
    Setup PRESENCE optional },
Additional-E-DCH-Non-Serving-RL-Preconfiguration-Setup ::= NULL
New-non-serving-RL-setup-selection ::= CHOICE {
   new-Serving-RL-in-DRNS
                                       NULL,
   new-Serving-RL-Not-in-DRNS
                                       NULL,
   new-Serving-RL-in-or-Not-in-DRNS
                                       NULL,
```

```
Non-Serving-RL-Preconfig-Info ::= SEQUENCE
    new-non-serving-RL-E-DCH-FDD-DL-ControlChannelInformation-A
                                                                    EDCH-FDD-DL-ControlChannelInformation OPTIONAL,
    new-non-serving-RL-E-DCH-FDD-DL-ControlChannelInformation-B
                                                                    EDCH-FDD-DL-ControlChannelInformation OPTIONAL,
                                                                    EDCH-FDD-DL-ControlChannelInformation OPTIONAL,
    new-non-serving-RL-E-DCH-FDD-DL-ControlChannelInformation-C
                           ProtocolExtensionContainer { {Non-Serving-RL-Preconfig-Info-ExtIEs} } OPTIONAL,
    iE-Extensions
Non-Serving-RL-Preconfig-Info-ExtIEs
                                      RNSAP-PROTOCOL-EXTENSION
    {ID id-Additional-E-DCH-New-non-serving-RL-E-DCH-FDD-DL-Control-Channel-InfoList
                                                                                      CRITICALITY ignore EXTENSION Additional-E-DCH-New-non-
serving-RL-E-DCH-FDD-DL-Control-Channel-InfoList PRESENCE optional },
Additional-E-DCH-New-non-serving-RL-E-DCH-FDD-DL-Control-Channel-InfoList ::= SEQUENCE(SIZE(1.. maxNrOfEDCH-1)) OF SEQUENCE
    new-non-serving-RL-E-DCH-FDD-DL-Control-Channel-Information-A EDCH-FDD-DL-ControlChannelInformation OPTIONAL,
    new-non-serving-RL-E-DCH-FDD-DL-Control-Channel-Information-B EDCH-FDD-DL-ControlChannelInformation OPTIONAL,
    new-non-serving-RL-E-DCH-FDD-DL-Control-Channel-Information-C EDCH-FDD-DL-ControlChannelInformation OPTIONAL,
                           ProtocolExtensionContainer { { Additional-E-DCH-New-non-serving-RL-E-DCH-FDD-DL-Control-Channel-InfoList-ExtIEs} }
OPTIONAL,
Additional-E-DCH-New-non-serving-RL-E-DCH-FDD-DL-Control-Channel-InfoList-ExtIEs
                                                                                 RNSAP-PROTOCOL-EXTENSION ::=
NeedforIdleInterval ::= ENUMERATED {
    true,
    false
-- 0
OnModification ::= SEQUENCE
    measurementThreshold
                           MeasurementThreshold,
                            ProtocolExtensionContainer { {OnModification-ExtIEs} } OPTIONAL,
    iE-Extensions
OnModification-ExtIEs RNSAP-PROTOCOL-EXTENSION ::= {
OnModificationInformation ::= SEQUENCE
    informationThreshold
                           InformationThreshold
                                                    OPTIONAL,
                           ProtocolExtensionContainer { {OnModificationInformation-ExtIEs} } OPTIONAL,
    iE-Extensions
```

```
OnModificationInformation-ExtIEs RNSAP-PROTOCOL-EXTENSION ::= {
Out-of-Sychronization-Window ::= ENUMERATED {
ms40,
ms80,
ms160,
ms320,
ms640,
PagingCause ::= ENUMERATED {
    terminating-conversational-call,
    terminating-streaming-call,
    terminating-interactive-call,
    terminating-background-call,
    terminating-low-priority-signalling,
    terminating-high-priority-signalling,
    terminating-cause-unknown
-- See in [16]
PagingRecordType ::= ENUMERATED {
    imsi-qsm-map,
    tmsi-gsm-map,
    p-tmsi-gsm-map,
    imsi-ds-41,
    tmsi-ds-41,
-- See in [16]
PartialReportingIndicator ::= ENUMERATED {
    partial-reporting-allowed
Pattern-Sequence-Identifier ::= INTEGER (1.. maxNrOfDCHMeasurementOccasionPatternSequence)
PayloadCRC-PresenceIndicator ::= ENUMERATED {
    crc-included,
    crc-not-included
PCCPCH-Power ::= INTEGER (-150..400,...)
-- PCCPCH-power = power * 10
-- If power <= -15 PCCPCH shall be set to -150
-- If power >= 40 PCCPCH shall be set to 400
-- Unit dBm, Range -15dBm .. +40 dBm, Step 0.1dBm
```

```
PCH-InformationList ::= SEQUENCE (SIZE(0..1)) OF PCH-InformationItem
PCH-InformationItem ::= SEQUENCE {
    transportFormatSet
                                    TransportFormatSet,
    iE-Extensions
                                    ProtocolExtensionContainer { PCH-InformationItem-ExtIEs} } OPTIONAL,
PCH-InformationItem-ExtIEs RNSAP-PROTOCOL-EXTENSION ::= {
PC-Preamble ::= INTEGER(0..7,...)
Periodic ::= SEQUENCE {
    reportPeriodicity
                            ReportPeriodicity,
                            ProtocolExtensionContainer { {Periodic-ExtIEs} } OPTIONAL,
    iE-Extensions
Periodic-ExtIEs RNSAP-PROTOCOL-EXTENSION ::= {
PeriodicInformation ::= SEQUENCE {
    informationReportPeriodicity
                                        InformationReportPeriodicity,
    iE-Extensions
                                        ProtocolExtensionContainer { {PeriodicInformation-ExtIEs} } OPTIONAL,
PeriodicInformation-ExtIEs RNSAP-PROTOCOL-EXTENSION ::= {
Permanent-NAS-UE-Identity ::= CHOICE {
    imsi
                IMSI,
Phase-Reference-Update-Indicator ::= ENUMERATED {
    phase-reference-needs-to-be-changed
PLCCHsequenceNumber ::= INTEGER (0..14)
PLMN-Identity ::= OCTET STRING (SIZE(3))
PowerAdjustmentType ::= ENUMERATED {
    none,
    common,
    individual
PowerOffset
                       ::= INTEGER (0..24)
```

```
PowerOffsetForSecondaryCPICHforMIMO ::= INTEGER (-6..0)
-- Unit dB, Range -10dB .. 5dB, Step +1dB
PowerOffsetForSecondaryCPICHforMIMORequestIndicator ::= NULL
PRC ::= INTEGER (-2047..2047)
--pseudo range correction; scaling factor 0.32 meters
PRCDeviation ::= ENUMERATED {
   prcd1,
   prcd2,
   prcd5,
   prcd10,
    . . .
Pre-emptionCapability ::= ENUMERATED {
    shall-not-trigger-pre-emption,
    may-trigger-pre-emption
Pre-emptionVulnerability ::= ENUMERATED {
   not-pre-emptable,
    pre-emptable
PredictedSFNSFNDeviationLimit ::= INTEGER (1..256)
-- Unit chip, Step 1/16 chip, Range 1/16..16 chip
PredictedTUTRANGPSDeviationLimit ::= INTEGER (1..256)
-- Unit chip, Step 1/16 chip, Range 1/16..16 chip
PreferredFrequencyLayerInfo ::= SEQUENCE {
    defaultPreferredFrequency
                                    UARFCN,
    additionalPreferredFrequency
                                   AdditionalPreferredFrequency
                                                                    OPTIONAL,
   iE-Extensions
                                    ProtocolExtensionContainer { { PreferredFrequencyLayerInfo-ExtIEs} } OPTIONAL,
PreferredFrequencyLayerInfo-ExtIEs RNSAP-PROTOCOL-EXTENSION ::= {
PrimarvCPICH-Power
                         ::= INTEGER (-100..500)
-- step 0.1 (Range -10.0..50.0) Unit is dBm
PrimaryCPICH-EcNo
                          ::= INTEGER (-30..30)
Primary-CPICH-Usage-For-Channel-Estimation ::= ENUMERATED {
  primary-CPICH-may-be-used,
  primary-CPICH-shall-not-be-used
```

```
PrimaryCCPCH-RSCP
                           ::= INTEGER (0..91)
-- Mapping of Non Negative values according to maping in [24]
PrimaryCCPCH-RSCP-Delta
                           ::= INTEGER (-5..-1,...)
-- Mapping of Negative values according to maping in [24]
PrimaryScramblingCode
                                ::= INTEGER (0..511)
PriorityLevel
                            ::= INTEGER (0..15)
-- 0 = spare, 1 = highest priority, ...14 = lowest priority and 15 = no priority
PriorityQueue-Id ::= INTEGER (0..maxNrOfPrioQueues-1)
PriorityQueue-InfoList ::= SEQUENCE (SIZE (1..maxNrOfPrioQueues)) OF PriorityQueue-InfoItem
PriorityOueue-InfoItem ::= SEQUENCE {
    priorityOueue-Id
                                        PriorityOueue-Id,
                                        HSDSCH-MACdFlow-ID,
    associatedHSDSCH-MACdFlow
                                        SchedulingPriorityIndicator,
    schedulingPriorityIndicator
    discardTimer
                                        DiscardTimer
                                                                    OPTIONAL,
    mAC-hsWindowSize
                                        MAC-hsWindowSize,
    mAChsGuaranteedBitRate
                                        MAChsGuaranteedBitRate
                                                                    OPTIONAL,
   mACdPDU-Size-Index
                                        MACdPDU-Size-IndexList,
    rLC-Mode
                                        RLC-Mode,
    iE-Extensions
                                        ProtocolExtensionContainer { { PriorityQueue-InfoItem-ExtIEs } }
                                                                                                                 OPTIONAL,
    . . .
PriorityQueue-InfoItem-ExtIEs RNSAP-PROTOCOL-EXTENSION ::= {
 ID id-MaximumMACdPDU-SizeExtended
                                        CRITICALITY reject
                                                                EXTENSION MAC-PDU-SizeExtended
                                                                                                                     PRESENCE optional |
 ID id-DL-RLC-PDU-Size-Format
                                            CRITICALITY ignore
                                                                    EXTENSION DL-RLC-PDU-Size-Format PRESENCE optional } |
 ID id-UE-AggregateMaximumBitRate-Enforcement-Indicator
                                                            CRITICALITY ignore
                                                                                     EXTENSION UE-AggregateMaximumBitRate-Enforcement-Indicator
        PRESENCE optional },
    . . .
PriorityOueue-InfoList-EnhancedFACH-PCH ::= SEOUENCE (SIZE (1..maxNrOfPrioOueues)) OF PriorityOueue-InfoItem-EnhancedFACH-PCH
PriorityQueue-InfoItem-EnhancedFACH-PCH ::= SEQUENCE {
    priorityQueue-Id
                                        PriorityQueue-Id,
    schedulingPriorityIndicator
                                        SchedulingPriorityIndicator,
    mAC-ehs-Reset-Timer
                                        MAC-ehs-Reset-Timer,
    discardTimer
                                        DiscardTimer
                                                                                OPTIONAL.
    mAC-hsWindowSize
                                        MAC-hsWindowSize,
    maximum-MACdPDU-Size
                                        MAC-PDU-SizeExtended,
                                        ProtocolExtensionContainer { { PriorityQueue-InfoItem-EnhancedFACH-PCH-ExtIEs } }
    iE-Extensions
                                                                                                                                OPTIONAL,
    . . .
PriorityQueue-InfoItem-EnhancedFACH-PCH-ExtIEs RNSAP-PROTOCOL-EXTENSION ::= {
```

```
PriorityOueue-InfoList-to-Modify ::= SEQUENCE (SIZE (1..maxNrOfPrioOueues)) OF ModifyPriorityOueue
PriorityQueue-InfoItem-to-Add ::= SEQUENCE {
    priorityOueue-Id
                                         PriorityOueue-Id,
    associatedHSDSCH-MACdFlow
                                        HSDSCH-MACdFlow-ID,
    schedulingPriorityIndicator
                                        SchedulingPriorityIndicator,
    discardTimer
                                        DiscardTimer
                                                                                 OPTIONAL.
    mAC-hsWindowSize
                                        MAC-hsWindowSize,
    mAChsGuaranteedBitRate
                                        MAChsGuaranteedBitRate
                                                                                 OPTIONAL,
    mACdPDU-Size-Index
                                        MACdPDU-Size-IndexList,
    rLC-Mode
                                        RLC-Mode.
    iE-Extensions
                                        ProtocolExtensionContainer { { PriorityOueue-InfoItem-to-Add-ExtIEs } } 
                                                                                                                        OPTIONAL.
PriorityOueue-InfoItem-to-Add-ExtIEs RNSAP-PROTOCOL-EXTENSION ::=
                                                                                                                      PRESENCE optional } |
 ID id-MaximumMACdPDU-SizeExtended
                                        CRITICALITY reject
                                                                             MAC-PDU-SizeExtended
{ ID id-DL-RLC-PDU-Size-Format
                                            CRITICALITY ignore
                                                                     EXTENSION
                                                                                 DL-RLC-PDU-Size-Format PRESENCE optional },
PriorityOueue-InfoItem-to-Modify ::= SEOUENCE {
    priorityQueue-Id
                                        PriorityQueue-Id,
    schedulingPriorityIndicator
                                        SchedulingPriorityIndicator
                                                                                 OPTIONAL.
                                                                                 OPTIONAL,
    discardTimer
                                        DiscardTimer
                                                                                 OPTIONAL,
    mAC-hsWindowSize
                                        MAC-hsWindowSize
                                                                                 OPTIONAL,
    mAChsGuaranteedBitRate
                                        MAChsGuaranteedBitRate
                                                                                 OPTIONAL,
    mACdPDU-Size-Index-to-Modify
                                        MACdPDU-Size-IndexList-to-Modify
                                                                                              OPTIONAL,
    iE-Extensions
                                        ProtocolExtensionContainer { { PriorityQueue-InfoItem-to-Modify-ExtIEs } }
                                                                                                                           OPTIONAL,
    . . .
PriorityQueue-InfoItem-to-Modify-ExtIEs RNSAP-PROTOCOL-EXTENSION ::= {
 ID id-MaximumMACdPDU-SizeExtended
                                        CRITICALITY reject
                                                                 EXTENSION
                                                                             MAC-PDU-SizeExtended
                                                                                                                      PRESENCE optional |
                                        CRITICALITY ignore
 ID id-DL-RLC-PDU-Size-Format
                                                                 EXTENSION
                                                                             DL-RLC-PDU-Size-Format PRESENCE optional },
PriorityQueue-InfoList-to-Modify-Unsynchronised ::= SEQUENCE (SIZE (0..maxNrOfPrioQueues)) OF PriorityQueue-InfoItem-to-Modify-Unsynchronised
PriorityQueue-InfoItem-to-Modify-Unsynchronised ::= SEQUENCE {
    prioritvOueueId
                                         PriorityQueue-Id,
    schedulingPriorityIndicator
                                        SchedulingPriorityIndicator
                                                                                                                      OPTIONAL,
                                        DiscardTimer
    discardTimer
                                                                                                                      OPTIONAL,
    mAChsGuaranteedBitRate
                                        MAChsGuaranteedBitRate
                                                                                                                      OPTIONAL,
    iE-Extensions
                                        ProtocolExtensionContainer {    PriorityQueue-InfoItem-to-Modify-Unsynchronised-ExtIEs} }
                                                                                                                                        OPTIONAL,
    . . .
PriorityQueue-InfoItem-to-Modify-Unsynchronised-ExtIEs RNSAP-PROTOCOL-EXTENSION ::= {
    . . .
```

```
PropagationDelay
                          ::= INTEGER (0..255)
ProvidedInformation ::= SEQUENCE {
                         MBMSChannelTypeInfo
    mBMSChannelTypeInfo
                                                       OPTIONAL,
    mBMSPreferredFreqLayerInfo MBMSPreferredFreqLayerInfo
                                                               OPTIONAL,
   iE-Extensions
                                   ProtocolExtensionContainer { { ProvideInformation-ExtIEs} } OPTIONAL,
ProvideInformation-ExtIEs RNSAP-PROTOCOL-EXTENSION ::= {
    { ID id-UpPCH-InformationList-LCRTDD
                                           CRITICALITY ignore
                                                                    EXTENSION UpPCH-InformationList-LCRTDD
                                                                                                                   PRESENCE optional },
    -- Applicable to 1.28Mcps TDD only
UpPCH-InformationList-LCRTDD ::= SEOUENCE (SIZE (0.. maxFrequencyinCell)) OF ProtocolIE-Single-Container {{ UpPCH-InformationItemIE-LCRTDD }}
UpPCH-InformationItemIE-LCRTDD RNSAP-PROTOCOL-IES ::= {
           id-UpPCH-InformationItem-LCRTDD CRITICALITY ignore TYPE UpPCH-InformationItem-LCRTDD
                                                                                                                    PRESENCE mandatory },
    . . .
UpPCH-InformationItem-LCRTDD ::= SEQUENCE {
    uARFCNforNt.
                           UARFCN
                                                    OPTIONAL,
    uPPCHPositionLCR
                           UPPCHPositionLCR
                                                    OPTIONAL,
   iE-Extensions
                         ProtocolExtensionContainer { { UpPCH-InformationItem-LCRTDD-ExtIEs} }
                                                                                                                      OPTIONAL,
UpPCH-InformationItem-LCRTDD-ExtIEs RNSAP-PROTOCOL-EXTENSION ::=
PunctureLimit
                           ::= INTEGER (0..15)
-- 0: 40%; 1: 44%; ... 14: 96%; 15: 100
-- 0 is not applicable for E-DPCH
PTMCellList ::= SEQUENCE (SIZE (1..maxNrOfCells)) OF MBMSChannelTypeCellList
PTPCellList ::= SEQUENCE (SIZE (1..maxNrofCells)) OF MBMSChannelTypeCellList
-- O
QE-Selector ::= ENUMERATED {
    selected,
    non-selected
Process-Memory-Size ::= ENUMERATED {
                                       hms800, hms1600, hms2400, hms3200, hms4000,
                                       hms4800, hms5600, hms6400, hms7200, hms8000,
```

```
hms8800, hms9600, hms10400, hms11200, hms12000,
                                       hms12800, hms13600, hms14400, hms15200, hms16000,
                                       hms17600, hms19200, hms20800, hms22400, hms24000,
                                       hms25600, hms27200, hms28800, hms30400, hms32000,
                                       hms36000, hms40000, hms44000, hms48000, hms52000,
                                       hms56000, hms60000, hms64000, hms68000, hms72000,
                                       hms76000, hms80000, hms88000, hms96000, hms104000,
                                       hms112000, hms120000, hms128000, hms136000, hms144000,
                                       hms152000, hms160000, hms176000, hms192000, hms208000,
                                       hms224000, hms240000, hms256000, hms272000, hms288000,
                                       hms304000,...}
-- R
RAC
                   ::= OCTET STRING (SIZE(1))
RANAP-EnhancedRelocationInformationRequest
                                               ::= BIT STRING
RANAP-EnhancedRelocationInformationResponse
                                               ::= BIT STRING
RANAP-RelocationInformation
                               · · = BIT STRING
Range-Correction-Rate ::= INTEGER (-127..127)
-- scaling factor 0.032 m/s
RateMatchingAttribute
                             ::= INTEGER (1..maxRateMatching)
RB-Identity
                               ::= INTEGER (0..31)
RB-Info ::= SEQUENCE (SIZE(1..maxNoOfRB)) OF RB-Identity
Received-Total-Wideband-Power-Value ::= Received-total-wide-band-power
Received-Total-Wideband-Power-Value-IncrDecrThres ::= INTEGER(0..620)
-- Unit dB Step 0.1dB
-- e.g. value 100 means 10dB
Reference-E-TFCI-Information ::= SEQUENCE (SIZE (1..maxNrOfRefETFCIs)) OF Reference-E-TFCI-Information-Item
Reference-E-TFCI-Information-Item ::= SEQUENCE {
    reference-E-TFCI
    -- The following IE shall be ignored if id-Ext-Reference-E-TFCI-PO is present in Reference-E-TFCI-Information-Item-ExtIEs
    reference-E-TFCI-PO Reference-E-TFCI-PO,
                                   ProtocolExtensionContainer { { Reference-E-TFCI-Information-Item-ExtIEs} }
    iE-Extensions
                                                                                                                   OPTIONAL,
    . . .
Reference-E-TFCI-Information-Item-ExtIEs RNSAP-PROTOCOL-EXTENSION ::= {
    -- The following IE shall be present if the ref E-TFCI power offset to be signalled exceeds maxNrOfRefETFCI-PO-QUANTSTEPs
    { ID id-Ext-Reference-E-TFCI-PO
                                                               EXTENSION Ext-Reference-E-TFCI-PO
                                     CRITICALITY reject
                                                                                                      PRESENCE optional },
    . . .
Reference-E-TFCI-PO ::= INTEGER (0.. maxNrOfRefETFCI-PO-OUANTSTEPs)
```

```
RefTFCNumber ::= INTEGER (0..15)
Released-CN-Domain ::= CHOICE {
    pSDomain
    cSDomain
                            NULL,
    ps-csDomain
                            NULL,
RepetitionLength
                            ::= INTEGER (1..63)
RepetitionPeriod ::= ENUMERATED {
    v2,
    v4,
    v8,
    v16,
    v32,
    v64
RepetitionNumber0 ::= INTEGER (0..255)
RepetitionNumber1 ::= INTEGER (1..256)
ReportCharacteristics ::= CHOICE {
    onDemand
                        NULL,
    periodic
                        Periodic,
    eventA
                        EventA,
    eventB
                        EventB,
    eventC
                        EventC,
                        EventD,
    eventD
    eventE
                        EventE,
    eventF
                        EventF,
    extension-ReportCharacteristics
                                        Extension-ReportCharacteristics
Extension-ReportCharacteristics ::= ProtocolIE-Single-Container {{ Extension-ReportCharacteristicsIE }}
Extension-ReportCharacteristicsIE RNSAP-PROTOCOL-IES ::= {
    { ID id-OnModification CRITICALITY reject TYPE OnModification
                                                                         PRESENCE mandatory }
ReportPeriodicity ::= CHOICE {
                            INTEGER (1..6000,...),
-- The Report Periodicity gives the reporting periodicity in number of 10 ms periods.
-- E.g. value 6000 means 60000ms (i.e. 1min)
-- Unit ms, Step 10ms
    min
                    INTEGER (1..60,...),
-- Unit min, Step 1min
```

```
RequestedDataValue ::= SEQUENCE {
    qA-AccessPointPositionwithAltitude
                                               GA-AccessPointPositionwithOptionalAltitude OPTIONAL,
    i PDI Parameters
                                               IPDLParameters
                                                                                          OPTIONAL.
    dGPSCorrections
                                               DGPSCorrections
                                                                                          OPTIONAL,
                                                                                          OPTIONAL,
    qPS-NavigationModel-and-TimeRecovery
                                               GPS-NavigationModel-and-TimeRecovery
                                               GPS-Ionospheric-Model
    qPS-Ionospheric-Model
                                                                                          OPTIONAL,
    qPS-UTC-Model
                                               GPS-UTC-Model
                                                                                          OPTIONAL,
    gPS-Almanac
                                               GPS-Almanac
                                                                                          OPTIONAL,
    qPS-RealTime-Integrity
                                               GPS-RealTime-Integrity
                                                                                          OPTIONAL,
    qPS-RX-POS
                                               GPS-RX-POS
                                                                                          OPTIONAL,
    sFNSFN-GA-AccessPointPosition
                                               GA-AccessPointPositionwithOptionalAltitude OPTIONAL,
    iE-Extensions
                                               OPTIONAL.
RequestedDataValue-ExtIEs RNSAP-PROTOCOL-EXTENSION ::= {
      ID id-Cell-Capacity-Class-Value
                                                   CRITICALITY ignore EXTENSION Cell-Capacity-Class-Value
                                                                                                                        PRESENCE optional
     ID id-NACC-Related-Data
                                                   CRITICALITY ignore
                                                                      EXTENSION NACC-Related-Data
                                                                                                                        PRESENCE optional
     ID id-MBMS-Bearer-Service-Full-Address
                                                   CRITICALITY ignore EXTENSION MBMS-Bearer-Service-Full-Address
                                                                                                                       PRESENCE optional
     ID id-Inter-Frequency-Cell-Information
                                                   CRITICALITY ignore EXTENSION Inter-Frequency-Cell-Information
                                                                                                                       PRESENCE optional
     ID id-GANSS-Common-Data
                                                   CRITICALITY ignore EXTENSION GANSS-Common-Data
                                                                                                                       PRESENCE optional
     ID id-GANSS-Generic-Data
                                                   CRITICALITY ignore
                                                                      EXTENSION GANSS-Generic-Data
                                                                                                                       PRESENCE optional
     ID id-Counting-Information
                                                   CRITICALITY ignore EXTENSION Counting-Information
                                                                                                                       PRESENCE optional
     ID id-Transmission-Mode-Information
                                                   CRITICALITY ignore EXTENSION Transmission-Mode-Information
                                                                                                                        PRESENCE optional
     ID id-MBMS-Neighbouring-Cell-Information
                                                   CRITICALITY ignore EXTENSION MBMS-Neighbouring-Cell-Information
                                                                                                                       PRESENCE optional }
     ID id-RLC-Sequence-Number
                                                   CRITICALITY ignore EXTENSION RLC-Sequence-Number
                                                                                                                        PRESENCE optional },
RequestedDataValueInformation ::= CHOICE {
    informationAvailable
                               InformationAvailable,
    informationNotAvailable
                               InformationNotAvailable
RestrictionStateIndicator ::= ENUMERATED {
    cellNotResevedForOperatorUse,
    cellResevedForOperatorUse,
    . . .
RL-ID
                       ::= INTEGER (0..31)
RL-Set-ID
                       ::= INTEGER (0..31)
RL-Specific-DCH-Info ::= SEQUENCE (SIZE (1..maxNrOfDCHs)) OF RL-Specific-DCH-Info-Item
RL-Specific-DCH-Info-Item ::= SEQUENCE {
    dCH-id
                           DCH-ID,
    bindingID
                           BindingID OPTIONAL,
    -- Shall be ignored if bearer establishment with ALCAP.
    transportLayerAddress TransportLayerAddress
    -- Shall be ignored if bearer establishment with ALCAP.
```

```
ProtocolExtensionContainer { { RL-Specific-DCH-Info-Item-ExtIEs} } OPTIONAL,
   iE-Extensions
RL-Specific-DCH-Info-Item-ExtIEs RNSAP-PROTOCOL-EXTENSION ::= {
   FDD only
   . . .
RL-Specific-EDCH-Information ::= SEQUENCE {
   rL-Specific-EDCH-Info RL-Specific-EDCH-Info,
   e-AGCH-PowerOffset
                       E-AGCH-PowerOffset
                                                                                     OPTIONAL,
   e-RGCH-PowerOffset
                      E-RGCH-PowerOffset
                                                                                     OPTIONAL,
   e-HICH-PowerOffset
                      E-HICH-PowerOffset
                                                                                     OPTIONAL,
   iE-Extensions
                       ProtocolExtensionContainer { { RL-Specific-EDCH-Information-Item-ExtIEs} } OPTIONAL,
RL-Specific-EDCH-Information-Item-ExtlEs RNSAP-PROTOCOL-EXTENSION ::= {
RL-Specific-EDCH-Info ::= SEQUENCE (SIZE (1..maxNrOfEDCHMACdFlows)) OF RL-Specific-EDCH-InfoItem
RL-Specific-EDCH-InfoItem ::= SEQUENCE {
   eDCH-MACdFlow-ID
                                 EDCH-MACdFlow-ID,
   bindingID
                                 BindingID
                                                 OPTIONAL,
   -- Shall be ignored if bearer establishment with ALCAP.
   transportLayerAddress
                                 TransportLayerAddress
                                                        OPTIONAL,
   -- Shall be ignored if bearer establishment with ALCAP.
                       ProtocolExtensionContainer { { RL-Specific-EDCH-Info-Item-ExtIEs} } OPTIONAL,
   iE-Extensions
   . . .
RL-Specific-EDCH-Info-Item-ExtIEs RNSAP-PROTOCOL-EXTENSION ::= {
    FDD only
   . . .
RLC-Mode
         ::= ENUMERATED {
   rLC-AM,
   rLC-UM,
   . . .
DL-RLC-PDU-Size-Format ::= ENUMERATED {
   fixed-RLC-PDU-Size,
   flexible-RLC-PDU-Size,
   . . .
```

```
RLC-Sequence-Number
                       ::= INTEGER (0..127)
RNC-ID
                        ::= INTEGER (0..4095)
RNTI-Allocation-Indicator ::= ENUMERATED {
    true
Round-Trip-Time-IncrDecrThres ::= INTEGER(0..32766)
Round-Trip-Time-Value ::= INTEGER(0..32767)
-- According to mapping in [23]
RSCP-Value ::= INTEGER (0..127)
-- According to mapping in [24]
RSCP-Value-IncrDecrThres ::= INTEGER (0..126)
Received-total-wide-band-power
                                            ::= INTEGER (0..621)
-- According to mapping in [23]
RT-Load-Value-IncrDecrThres ::= INTEGER(0..100)
RT-Load-Value ::= INTEGER(0..100)
RTLoadValue ::= SEQUENCE {
       uplinkRTLoadValue
                                INTEGER (0..100),
       downlinkRTLoadValue
                                INTEGER (0..100)
RxTimingDeviationForTA
                                   ::= INTEGER (0..127)
-- As specified in [5], ch. 6.2.7.6
-- For 1.28Mcps TDD this IE must be set to 0.
RxTimingDeviationForTAext
                                        ::= INTEGER (0..511)
-- As specified in [5] [3.84 Mcps TDD only]
RxTimingDeviationForTA768
                                       ::= INTEGER (0.. 1023)
-- As specified in [5]
Rx-Timing-Deviation-Value ::= INTEGER (0..8191)
--According to mapping in [24] [3.84Mcps TDD only]
Rx-Timing-Deviation-Value-ext ::= INTEGER (0..32767)
--According to mapping in [24] [3.84Mcps TDD only]
Rx-Timing-Deviation-Value-LCR ::= INTEGER (0..511)
--According to mapping in [24] [1.28Mcps TDD only]
Rx-Timing-Deviation-Value-768 ::= INTEGER (0..65535)
--According to mapping in [24] [7.68Mcps TDD only]
RefBeta ::= INTEGER (-15..16)
```

```
-- S
SAC
                    ::= OCTET STRING (SIZE (2))
SAI ::= SEQUENCE {
    pLMN-Identity
                        PLMN-Identity,
   lAC
                        LAC.
    sAC
    iE-Extensions
                        ProtocolExtensionContainer { {SAI-ExtIEs} } OPTIONAL
SAI-ExtIEs RNSAP-PROTOCOL-EXTENSION ::= {
SAT-ID ::= INTEGER (0..63)
                            ::= INTEGER (0..6)
SCH-TimeSlot
ScaledAdjustmentRatio
                                ::= INTEGER (0..100)
-- AdjustmentRatio = ScaledAdjustmentRatio / 100
SchedulingInformation
                                ::= ENUMERATED {
    included,
   not-included
SecondaryServingCells ::= SEQUENCE (SIZE (1..maxNrOfHSDSCH-1)) OF SecondaryServingCellsItem
SecondaryServingCellsItem ::= SEQUENCE {
    secondaryC-ID
    numSecondaryHS-SCCH-Codes
                                    NumHS-SCCH-Codes
                                                            OPTIONAL,
    sixtyfourQAM-UsageAllowedIndicator
                                            SixtyfourQAM-UsageAllowedIndicator
                                                                                     OPTIONAL,
                                                    ProtocolExtensionContainer { { SecondaryServingCellsItem-ExtIEs} }
    iE-Extensions
                                                                                                                                 OPTIONAL,
SecondaryServingCellsItem-ExtIEs RNSAP-PROTOCOL-EXTENSION ::= {
{ID id-MIMO-ActivationIndicator
                                        CRITICALITY ignore
                                                                EXTENSION MIMO-ActivationIndicator PRESENCE optional } |
{ID id-EDCH-Indicator
                                CRITICALITY ignore
                                                        EXTENSION NULL
                                                                             PRESENCE optional },
Secondary-CCPCH-Info-TDD::= SEQUENCE {
    dl-TFCS
                                            TFCS.
    tFCI-Coding
                                            TFCI-Coding,
    secondary-CCPCH-TDD-InformationList
                                            Secondary-CCPCH-TDD-InformationList,
    fACH-InformationList
                                            FACH-InformationList,
    pCH-InformationList
                                            PCH-InformationList,
    iE-Extensions
                                            ProtocolExtensionContainer { { Secondary-CCPCH-Info-TDD-ExtIEs} } OPTIONAL,
```

```
Secondary-CCPCH-Info-TDD-ExtIEs RNSAP-PROTOCOL-EXTENSION ::= {
Secondary-CPICH-Information ::= SEQUENCE {
  dl-ScramblingCode
                                            DL-ScramblingCode,
   fDD-DL-ChannelisationCodeNumber
                                            FDD-DL-ChannelisationCodeNumber,
  iE-Extensions
                                            ProtocolExtensionContainer { { Secondary-CPICH-Information-ExtIEs} } OPTIONAL,
    . . .
Secondary-CPICH-Information-ExtIEs RNSAP-PROTOCOL-EXTENSION ::= {
Secondary-CPICH-Information-Change ::= CHOICE {
new-secondary-CPICH
                                    Secondary-CPICH-Information,
secondary-CPICH-shall-not-be-used NULL,
Secondary-LCR-CCPCH-Info-TDD::= SEQUENCE {
    dl-TFCS
                                            TFCS.
    tFCI-Coding
                                            TFCI-Coding,
    secondary-LCR-CCPCH-TDD-InformationList Secondary-LCR-CCPCH-TDD-InformationList,
    fACH-InformationList
                                            FACH-InformationList,
    pCH-InformationList
                                            PCH-InformationList,
                                            ProtocolExtensionContainer { { Secondary-LCR-CCPCH-Info-TDD-ExtIEs} } OPTIONAL,
    iE-Extensions
Secondary-LCR-CCPCH-Info-TDD-ExtIEs RNSAP-PROTOCOL-EXTENSION ::=
Secondary-CCPCH-Info-TDD768::= SEQUENCE {
    dl-TFCS
                                            TFCS,
    tFCI-Coding
                                            TFCI-Coding,
    secondary-CCPCH-TDD-InformationList768
                                                Secondary-CCPCH-TDD-InformationList768,
    fACH-InformationList
                                            FACH-InformationList,
    pCH-InformationList
                                            PCH-InformationList,
    iE-Extensions
                                            ProtocolExtensionContainer { { Secondary-CCPCH-Info-TDD768-ExtIEs} } OPTIONAL,
Secondary-CCPCH-Info-TDD768-ExtIEs RNSAP-PROTOCOL-EXTENSION ::= {
Secondary-CCPCH-TDD-InformationList ::= SEQUENCE (SIZE(0.. maxNrOfSCCPCHs)) OF Secondary-CCPCH-TDD-InformationItem
Secondary-CCPCH-TDD-InformationItem ::= SEQUENCE {
    timeSlot
                                    TimeSlot,
```

```
midambleShiftAndBurstType
                                    MidambleShiftAndBurstType,
    t.FCI-Presence
                                    TFCI-Presence.
    secondary-CCPCH-TDD-Code-Information
                                                        Secondary-CCPCH-TDD-Code-Information,
    tDD-PhysicalChannelOffset
                                    TDD-PhysicalChannelOffset,
    repetitionLength
                                    RepetitionLength,
    repetitionPeriod
                                    RepetitionPeriod,
    iE-Extensions
                                    ProtocolExtensionContainer { { Secondary-CCPCH-TDD-InformationItem-ExtIEs} } OPTIONAL,
Secondary-CCPCH-TDD-InformationItem-ExtlEs RNSAP-PROTOCOL-EXTENSION ::=
Secondary-LCR-CCPCH-TDD-InformationList ::= SEQUENCE (SIZE(0.. maxNrOfSCCPCHs)) OF Secondary-LCR-CCPCH-TDD-InformationItem
Secondary-LCR-CCPCH-TDD-InformationItem ::= SEQUENCE {
    timeSlotLCR
                                                TimeSlotLCR,
    midambleShiftLCR
                                                MidambleShiftLCR,
    tFCI-Presence
                                                TFCI-Presence,
    secondary-LCR-CCPCH-TDD-Code-Information
                                                Secondary-LCR-CCPCH-TDD-Code-Information,
    tDD-PhysicalChannelOffset
                                                TDD-PhysicalChannelOffset,
    repetitionLength
                                                RepetitionLength,
    repetitionPeriod
                                                RepetitionPeriod,
                                                ProtocolExtensionContainer { { Secondary-LCR-CCPCH-TDD-InformationItem-ExtIEs} } OPTIONAL,
    iE-Extensions
Secondary-LCR-CCPCH-TDD-InformationItem-ExtIEs RNSAP-PROTOCOL-EXTENSION ::= {
Secondary-CCPCH-TDD-InformationList768 ::= SEQUENCE (SIZE(0.. maxNrOfSCCPCHs768)) OF Secondary-CCPCH-TDD-InformationItem768
Secondary-CCPCH-TDD-InformationItem768 ::= SEQUENCE {
    timeSlot
                                    TimeSlot,
    midambleShiftAndBurstType768
                                        MidambleShiftAndBurstType768,
                                    TFCI-Presence,
    tFCI-Presence
    secondary-CCPCH-TDD-Code-Information768
                                                        Secondary-CCPCH-TDD-Code-Information768,
    tDD-PhysicalChannelOffset
                                    TDD-PhysicalChannelOffset,
    repetitionLength
                                    RepetitionLength,
    repetitionPeriod
                                    RepetitionPeriod,
    iE-Extensions
                                    ProtocolExtensionContainer { { Secondary-CCPCH-TDD-InformationItem768-ExtIEs} } OPTIONAL,
Secondary-CCPCH-TDD-InformationItem768-ExtIEs RNSAP-PROTOCOL-EXTENSION ::= {
Secondary-CCPCH-TDD-Code-Information ::= SEQUENCE ( SIZE (1..maxNrOfSCCPCHs)) OF Secondary-CCPCH-TDD-Code-InformationItem
Secondary-CCPCH-TDD-Code-InformationItem ::= SEQUENCE
    tDD-ChannelisationCode
                                    TDD-ChannelisationCode,
```

```
ProtocolExtensionContainer { {Secondary-CCPCH-TDD-Code-InformationItem-ExtIEs} } OPTIONAL,
    iE-Extensions
Secondary-CCPCH-TDD-Code-InformationItem-ExtIES RNSAP-PROTOCOL-EXTENSION ::= {
Secondary-LCR-CCPCH-TDD-Code-Information ::= SEQUENCE ( SIZE (1..maxNrOfSCCPCHs)) OF Secondary-LCR-CCPCH-TDD-Code-InformationItem
Secondary-LCR-CCPCH-TDD-Code-InformationItem ::= SEQUENCE
    tDD-ChannelisationCodeLCR
                                    TDD-ChannelisationCodeLCR,
    s-CCPCH-TimeSlotFormat-LCR
                                    TDD-DL-DPCH-TimeSlotFormat-LCR,
   iE-Extensions
                                    ProtocolExtensionContainer { {Secondary-LCR-CCPCH-TDD-Code-InformationItem-ExtIEs} } OPTIONAL,
Secondary-LCR-CCPCH-TDD-Code-InformationItem-ExtIEs RNSAP-PROTOCOL-EXTENSION ::= {
Secondary-CCPCH-TDD-Code-Information768 ::= SEQUENCE ( SIZE (1..maxNrOfSCCPCHs768)) OF Secondary-CCPCH-TDD-Code-InformationItem768
Secondary-CCPCH-TDD-Code-InformationItem768 ::= SEQUENCE {
    tDD-ChannelisationCode768
                                       TDD-ChannelisationCode768,
    iE-Extensions
                                    ProtocolExtensionContainer { {Secondary-CCPCH-TDD-Code-InformationItem768-ExtIEs} } OPTIONAL,
Secondary-CCPCH-TDD-Code-InformationItem768-ExtIEs RNSAP-PROTOCOL-EXTENSION ::= {
Secondary-Serving-Cell-List ::= SEQUENCE {
    possible-Secondary-Serving-Cell-List
                                                                Possible-Secondary-Serving-Cell-List,
    iE-Extensions
                                ProtocolExtensionContainer { { Secondary-Serving-Cell-List-ExtIEs } }
                                                                                                           OPTIONAL,
Secondary-Serving-Cell-List-ExtIEs RNSAP-PROTOCOL-EXTENSION ::= {
Possible-Secondary-Serving-Cell-List ::= SEQUENCE (SIZE (1..maxNrOfHSDSCH-1)) OF Possible-Secondary-Serving-Cell
Possible-Secondary-Serving-Cell ::= SEQUENCE {
    c-ID
    iE-Extensions
                               ProtocolExtensionContainer { { Possible-Secondary-Serving-Cell-ExtIEs } }
                                                                                                                 OPTIONAL.
Possible-Secondary-Serving-Cell-ExtIEs RNSAP-PROTOCOL-EXTENSION ::= {
```

```
SecondInterleavingMode ::= ENUMERATED {
    frame-related.
    timeslot-related.
    . . .
Secondary-UL-Frequency-Activation-State ::= ENUMERATED {
    activated.
    deactivated.
Seed ::= INTEGER (0..63)
Service-ID ::= OCTET STRING (SIZE (3))
SetsOfHS-SCCH-Codes ::= SEQUENCE (SIZE (1..maxNrOfHSDSCH)) OF SetsOfHS-SCCH-CodesItem
SetsOfHS-SCCH-CodesItem ::= SEQUENCE
    hS-SCCH-PreconfiguredCodes
                                    HS-SCCH-PreconfiguredCodes,
   hSDSCH-RNTI
                       HSDSCH-RNTI,
    hSPDSCH-and-HSSCCH-ScramblingCode
                                            DL-ScramblingCode,
    sixtyfourQAM-DL-SupportIndicator
                                            SixtyfourQAM-DL-SupportIndicator
                                                                                     OPTIONAL,
                                        SixtyfourQAM-DL-UsageIndicator
    sixtyfourQAM-DL-UsageIndicator
                                                                            OPTIONAL,
    hSDSCH-TBSizeTableIndicator
                                    HSDSCH-TBSizeTableIndicator
                                                                             OPTIONAL,
    iE-Extensions
                                    ProtocolExtensionContainer { { SetsOfHS-SCCH-CodesItem-ExtIEs} } OPTIONAL,
SetsOfHS-SCCH-CodesItem-ExtIEs RNSAP-PROTOCOL-EXTENSION ::= {
{ID id-MIMO-InformationResponse
                                        CRITICALITY ignore
                                                                EXTENSION MIMO-InformationResponse PRESENCE optional },
    . . .
Setup-Or-ConfigurationChange-Or-Removal-Of-EDCH-On-secondary-UL-Frequency::= CHOICE {
                            Additional-EDCH-Setup-Info,
                            Additional-EDCH-Cell-Information-ConfigurationChange-List,
    configurationChange
    removal
                            Additional-EDCH-Cell-Information-Removal-List,
    . . .
SFN ::= INTEGER (0..4095)
SFNSFN-FDD ::= INTEGER (0..614399)
SFNSFN-TDD ::= INTEGER(0..40961)
SFNSFN-TDD768 ::= INTEGER(0..81923)
GA-AccessPointPositionwithOptionalAltitude ::= SEQUENCE
    geographicalCoordinate
                                                GeographicalCoordinate,
    altitudeAndDirection
                                                GA-AltitudeAndDirection OPTIONAL,
    iE-Extensions
                                                ProtocolExtensionContainer { GA-AccessPointPositionwithOptionalAltitude-ExtIEs} } OPTIONAL,
```

```
GA-AccessPointPositionwithOptionalAltitude-ExtIEs RNSAP-PROTOCOL-EXTENSION ::= {
SFNSFNChangeLimit ::= INTEGER (1..256)
-- Unit chip, Step 1/16 chip, Range 1/16..16 chip
SFNSFNDriftRate ::= INTEGER (-100..100)
-- Unit chip/s, Step 1/256 chip/s, Range -100/256..+100/256 chip/s
SFNSFNDriftRateQuality ::= INTEGER (0..100)
-- Unit chip/s, Step 1/256 chip/s, Range 0..100/256 chip/s
SFNSFNMeasurementThresholdInformation::= SEQUENCE {
    sFNSFNChangeLimit
                                      SFNSFNChangeLimit
                                                                         OPTIONAL,
   predictedSFNSFNDeviationLimit
                                      PredictedSFNSFNDeviationLimit
                                                                         OPTIONAL,
   iE-Extensions
                                  ProtocolExtensionContainer { { SFNSFNMeasurementThresholdInformation-ExtIEs} }
                                                                                                                   OPTIONAL,
SFNSFNMeasurementThresholdInformation-ExtlEs RNSAP-PROTOCOL-EXTENSION ::= {
SFNSFNMeasurementValueInformation ::= SEQUENCE {
    successfull Neighbouring Cell SFNSFNObserved Time Difference Measurement Information
                                                                                     SEQUENCE (SIZE(1..maxNrOfMeasNCell)) OF
       SEQUENCE {
           uC-ID
                       UC-ID,
           sFNSFNValue
                                      SFNSFNValue,
           sFNSFNQuality
                                      SFNSFNQuality
                                                                      OPTIONAL,
           sFNSFNDriftRate
                                      SFNSFNDriftRate,
           sFNSFNDriftRateQuality
                                      SFNSFNDriftRateQuality
                                                                  OPTIONAL,
           sFNSFNTimeStampInformation SFNSFNTimeStampInformation,
           iE-Extensions
                                      ProtocolExtensionContainer { {
SuccessfullNeighbouringCellSFNSFNObservedTimeDifferenceMeasurementInformationItem-ExtIEs} }
                                                                                             OPTIONAL,
   unsuccessfull \verb+NeighbouringCellSFNSFNObservedTimeDifference \texttt{MeasurementInformation}
                                                                                     SEQUENCE (SIZE(0..maxNrOfMeasNCell-1)) OF
       SEQUENCE ·
           uC-ID
                       UC-ID.
           iE-Extensions
                               ProtocolExtensionContainer { { UnsuccessfullNeighbouringCellSFNSFNObservedTimeDifferenceMeasurementInformationItem-
ExtIEs } }
               OPTIONAL,
   iE-Extensions
                      OPTIONAL,
SFNSFNMeasurementValueInformationItem-ExtIEs RNSAP-PROTOCOL-EXTENSION ::= {
```

```
SuccessfullNeighbouringCellSFNSFNObservedTimeDifferenceMeasurementInformationItem-ExtIEs RNSAP-PROTOCOL-EXTENSION ::= {
UnsuccessfullNeighbouringCellSFNSFNObservedTimeDifferenceMeasurementInformationItem-ExtIEs RNSAP-PROTOCOL-EXTENSION ::= {
    . . .
SFNSFNOuality ::= INTEGER (0..255)
-- Unit chip, Step 1/16 chip, Range 0.. 255/16 chip
SFNSFNTimeStampInformation ::= CHOICE {
    sFNSFNTimeStamp-FDD
    sFNSFNTimeStamp-TDD
                            SFNSFNTimeStamp-TDD,
    . . .
SFNSFNTimeStamp-TDD::= SEQUENCE {
    timeSlot
                        TimeSlot,
    iE-Extensions
                                    ProtocolExtensionContainer { { SFNSFNTimeStamp-ExtIEs}} OPTIONAL,
SFNSFNTimeStamp-ExtIEs RNSAP-PROTOCOL-EXTENSION ::= {
SFNSFNValue ::= CHOICE {
    sFNSFN-FDD
                    SFNSFN-FDD,
    sFNSFN-TDD
                    SFNSFN-TDD,
                                    -- LCR & HCR TDD
    sFNSFN-TDD768
                        SFNSFN-TDD768
SID ::= INTEGER (0..maxNrOfPDUIndexes-1)
Single-Stream-MIMO-ActivationIndicator ::= NULL
Single-Stream-MIMO-Mode-Indicator ::= ENUMERATED {
    activate,
    deactivate
SIR-Error-Value
                        ::= INTEGER (0..125)
```

972

```
SIR-Error-Value-IncrDecrThres
                                         ::= INTEGER (0..124)
SIR-Value
                      ::= INTEGER (0..63)
-- According to mapping in [11]/[14]
SIR-Value-IncrDecrThres ::= INTEGER (0..62)
SixteenQAM-UL-Operation-Indicator ::= ENUMERATED {
    activate,
    deactivate
SixtyfourQAM-UsageAllowedIndicator ::= ENUMERATED {
    allowed,
    not-allowed
SixtyfourQAM-DL-SupportIndicator ::= ENUMERATED {
    sixtyfourQAM-DL-supported,
    sixtyfourQAM-DL-not-supported
SixtyfourQAM-DL-UsageIndicator ::= ENUMERATED {
    sixtyfourQAM-DL-used,
    sixtyfourQAM-DL-not-used
SignatureSequenceGroupIndex ::= INTEGER (0..19)
SNA-Information ::= SEQUENCE {
   pLMN-Identity PLMN-Identity,
   listOfSNAs
                        ListOfSNAs
                                                                         OPTIONAL,
   iE-Extensions
                        ProtocolExtensionContainer { { SNA-Information-ExtIEs} } OPTIONAL,
SNA-Information-ExtIEs RNSAP-PROTOCOL-EXTENSION ::= {
ListOfSNAs ::= SEQUENCE (SIZE (1.. maxNrOfSNAs)) OF SNACode
SNACode ::= INTEGER (0..65535)
SpecialBurstScheduling ::= INTEGER (1..256)
S-RNTI
                        ::= INTEGER (0..1048575)
-- From 0 to 2<sup>2</sup>0-1
S-RNTI-Group
                        ::= SEQUENCE {
    sRNTI
                            S-RNTI,
```

```
sRNTI-BitMaskIndex
                            ENUMERATED {
       b1,
       b2.
       b3,
       b4,
       b5,
       b6,
       b7.
       b8,
       b9,
       b10,
       b11,
       b12,
       b13,
       b14,
       b15,
       b16,
       b17,
       b18,
       b19,...
SRB-Delay ::= INTEGER(0..7,...)
SSDT-SupportIndicator ::= ENUMERATED {
    not-Used-sSDT-supported,
    sSDT-not-supported
Status-Flag ::= ENUMERATED {
    activate,
    deactivate
STTD-SupportIndicator ::= ENUMERATED {
    sTTD-Supported,
    sTTD-not-Supported
Support-8PSK ::= ENUMERATED {
    v8PSK-Supported
Support-PLCCH ::= ENUMERATED {
    vPLCCH-Supported
SyncCase ::= INTEGER (1..2,...)
SynchronisationConfiguration ::= SEQUENCE {
    n-INSYNC-IND
                            INTEGER (1..256),
```

```
n-OUTSYNC-IND
                                  INTEGER (1..256),
     t-RLFAILURE
                                 INTEGER (0..255),
-- Unit seconds, Range Os .. 25.5s, Step 0.1s
                                 ProtocolExtensionContainer { { SynchronisationConfiguration-ExtIEs} }
     iE-Extensions
                                                                                                                           OPTIONAL,
SynchronisationConfiguration-ExtIEs RNSAP-PROTOCOL-EXTENSION ::= {
SYNC-UL-ProcParameters ::= SEQUENCE
                                            ENUMERATED {v1, v2, v4, v8, ...},
     maxSYNC-UL-transmissions
    powerRampStep
                                            INTEGER (0..3, ...),
-- T
 \texttt{T1} ::= \texttt{ENUMERATED} \ \left\{ \texttt{v10}, \texttt{v20}, \texttt{v30}, \texttt{v40}, \texttt{v50}, \texttt{v60}, \texttt{v70}, \texttt{v80}, \texttt{v90}, \texttt{v100}, \texttt{v120}, \texttt{v140}, \texttt{v160}, \texttt{v200}, \texttt{v300}, \texttt{v400}, \ldots \right\} 
TDD-AckNack-Power-Offset ::= INTEGER (-7..8,...)
-- Unit dB, Range -7dB .. +8dB, Step 1dB
TDD-ChannelisationCode
                                       ::= ENUMERATED {
     chCodeldiv1,
     chCode2div1,
     chCode2div2,
     chCode4div1,
     chCode4div2,
     chCode4div3,
     chCode4div4,
     chCode8div1,
     chCode8div2,
     chCode8div3,
     chCode8div4,
     chCode8div5,
     chCode8div6,
     chCode8div7,
     chCode8div8,
     chCode16div1,
     chCode16div2,
     chCode16div3,
     chCode16div4,
     chCode16div5.
     chCode16div6,
     chCode16div7.
     chCode16div8,
     chCode16div9,
     chCode16div10,
     chCode16div11,
     chCode16div12,
     chCode16div13,
     chCode16div14,
```

```
chCode16div15,
    chCode16div16,
TDD-ChannelisationCode768
                                      ::= ENUMERATED
    chCode1div1,
    chCode2div1,
    chCode2div2,
    chCode4div1,
    chCode4div2,
    chCode4div3,
    chCode4div4,
    chCode8div1,
    chCode8div2,
    chCode8div3,
    chCode8div4,
    chCode8div5,
    chCode8div6,
    chCode8div7,
    chCode8div8,
    chCode16div1,
    chCode16div2,
    chCode16div3.
    chCode16div4,
    chCode16div5,
    chCode16div6,
    chCode16div7,
    chCode16div8,
    chCode16div9,
    chCode16div10,
    chCode16div11,
    chCode16div12,
    chCode16div13,
    chCode16div14,
    chCode16div15,
    chCode16div16,
    chCode32div1,
    chCode32div2,
    chCode32div3,
    chCode32div4,
    chCode32div5,
    chCode32div6,
    chCode32div7,
    chCode32div8.
    chCode32div9,
    chCode32div10,
    chCode32div11,
    chCode32div12,
    chCode32div13,
    chCode32div14,
    chCode32div15,
    chCode32div16,
    chCode32div17,
```

```
chCode32div18,
    chCode32div19.
    chCode32div20.
    chCode32div21,
    chCode32div22,
    chCode32div23,
    chCode32div24.
    chCode32div25,
    chCode32div26,
    chCode32div27.
    chCode32div28,
    chCode32div29,
    chCode32div30,
    chCode32div31,
    chCode32div32,
TDD-ChannelisationCodeLCR ::= SEQUENCE {
    tDD-ChannelisationCode
                                    TDD-ChannelisationCode,
    modulation
                                    Modulation, -- Modulation options for 1.28Mcps TDD in contrast to 3.84Mcps TDD or 7.68Mcps TDD
    . . .
TDD-DCHs-to-Modify ::= SEQUENCE (SIZE (1..maxNrOfDCHs)) OF TDD-DCHs-to-ModifyItem
TDD-DCHs-to-ModifyItem ::= SEQUENCE {
    ul-FP-Mode
                                        UL-FP-Mode OPTIONAL,
    toAWS
                                        ToAWS
                                                     OPTIONAL,
                                        ToAWE
                                                     OPTIONAL,
    toAWE
    transportBearerRequestIndicator
                                        TransportBearerRequestIndicator,
    dCH-SpecificInformationList
                                        TDD-DCHs-to-ModifySpecificInformationList,
    iE-Extensions
                                        ProtocolExtensionContainer { {TDD-DCHs-to-ModifyItem-ExtIEs} } OPTIONAL,
TDD-DCHs-to-ModifyItem-ExtIEs RNSAP-PROTOCOL-EXTENSION ::= {
    { ID id-TnlOos
                                                                                 TnlOos PRESENCE optional },
                                        CRITICALITY
                                                         ignore
                                                                     EXTENSION
TDD-DCHs-to-ModifySpecificInformationList ::= SEQUENCE (SIZE (1..maxNrOfDCHs)) OF TDD-DCHs-to-ModifySpecificItem
TDD-DCHs-to-ModifySpecificItem ::= SEQUENCE {
    dCH-ID
                                    DCH-ID,
    ul-CCTrCH-ID
                                    CCTrCH-ID
                                                     OPTIONAL,
    dl-CCTrCH-ID
                                    CCTrCH-ID
                                                     OPTIONAL,
    ul-TransportformatSet
                                    TransportFormatSet OPTIONAL,
    dl-TransportformatSet
                                    TransportFormatSet OPTIONAL,
                                    AllocationRetentionPriority OPTIONAL,
    allocationRetentionPriority
    frameHandlingPriority
                                    FrameHandlingPriority OPTIONAL,
    iE-Extensions
                                    ProtocolExtensionContainer { {TDD-DCHs-to-ModifySpecificItem-ExtIEs} } OPTIONAL,
```

```
TDD-DCHs-to-ModifySpecificItem-ExtIEs RNSAP-PROTOCOL-EXTENSION ::= {
     ID id-Guaranteed-Rate-Information
                                            CRITICALITY ignore EXTENSION Guaranteed-Rate-Information
                                                                                                           PRESENCE optional } |
     ID id-TrafficClass
                               CRITICALITY ignore EXTENSION TrafficClass
                                                                                PRESENCE optional },
    . . .
TDD-DL-Code-Information ::= SEOUENCE ( SIZE (1...maxNrOfDPCHs)) OF TDD-DL-Code-InformationItem
TDD-DL-Code-InformationItem ::= SEOUENCE {
    dPCH-ID
    tDD-ChannelisationCode
                                    TDD-ChannelisationCode,
   iE-Extensions
                                    ProtocolExtensionContainer { {TDD-DL-Code-InformationItem-ExtIEs} } OPTIONAL,
TDD-DL-Code-InformationItem-ExtIEs RNSAP-PROTOCOL-EXTENSION ::= {
TDD-DL-Code-LCR-Information ::= SEOUENCE (SIZE (1..maxNrOfDPCHsLCR)) OF TDD-DL-Code-LCR-InformationItem
TDD-DL-Code-LCR-InformationItem ::= SEQUENCE {
    dPCH-ID
                                            DPCH-ID,
    tdd-ChannelisationCodeLCR
                                            TDD-ChannelisationCodeLCR.
    tdd-DL-DPCH-TimeSlotFormat-LCR
                                            TDD-DL-DPCH-TimeSlotFormat-LCR,
    iE-Extensions
                                            ProtocolExtensionContainer { { TDD-DL-Code-LCR-InformationItem-ExtIEs} }
                                                                                                                          OPTIONAL,
TDD-DL-Code-LCR-InformationItem-ExtIEs RNSAP-PROTOCOL-EXTENSION ::= {
TDD-DL-Code-Information768 ::= SEOUENCE ( SIZE (1..maxNrOfDPCHs768)) OF TDD-DL-Code-InformationItem768
TDD-DL-Code-InformationItem768 ::= SEOUENCE {
    dPCH-ID
                                    DPCH-ID,
    tDD-ChannelisationCode768
                                    TDD-ChannelisationCode768,
    iE-Extensions
                                    ProtocolExtensionContainer { {TDD-DL-Code-InformationItem768-ExtIEs} } OPTIONAL,
TDD-DL-Code-InformationItem768-ExtIEs RNSAP-PROTOCOL-EXTENSION ::= {
    . . .
TDD-DL-DPCH-TimeSlotFormat-LCR ::= CHOICE {
    qPSK
                                QPSK-DL-DPCH-TimeSlotFormatTDD-LCR,
    eightPSK
                                EightPSK-DL-DPCH-TimeSlotFormatTDD-LCR,
OPSK-DL-DPCH-TimeSlotFormatTDD-LCR ::= INTEGER(0..24,...)
```

```
EightPSK-DL-DPCH-TimeSlotFormatTDD-LCR ::= INTEGER(0..24,...)
TDD-DPCHOffset ::= CHOICE {
   initialOffset
                       INTEGER (0..255),
    noinitialOffset
                       INTEGER (0..63)
TDD-PhysicalChannelOffset
                               ::= INTEGER (0..63)
TDD-TPC-DownlinkStepSize ::= ENUMERATED {
    step-size1,
    step-size2,
    step-size3,
TDD-TPC-UplinkStepSize-LCR ::= ENUMERATED {
    step-size1,
    step-size2,
    step-size3,
    . . .
TDD-UL-Code-Information ::= SEQUENCE ( SIZE (1..maxNrOfDPCHs)) OF TDD-UL-Code-InformationItem
TDD-UL-Code-InformationItem ::= SEQUENCE {
    dPCH-ID
                                    DPCH-ID,
    tDD-ChannelisationCode
                                    TDD-ChannelisationCode,
    iE-Extensions
                                    ProtocolExtensionContainer { {TDD-UL-Code-InformationItem-ExtIEs} } OPTIONAL,
    . . .
TDD-UL-Code-InformationItem-ExtIEs RNSAP-PROTOCOL-EXTENSION ::= {
TDD-UL-Code-LCR-Information ::= SEQUENCE (SIZE (1..maxNrOfDPCHsLCR)) OF TDD-UL-Code-LCR-InformationItem
TDD-UL-Code-LCR-InformationItem ::= SEQUENCE {
    dPCH-ID
                                            DPCH-ID,
    tdd-ChannelisationCodeLCR
                                            TDD-ChannelisationCodeLCR,
    tdd-UL-DPCH-TimeSlotFormat-LCR
                                            TDD-UL-DPCH-TimeSlotFormat-LCR,
                                            ProtocolExtensionContainer { { TDD-UL-Code-LCR-InformationItem-ExtIEs} }
    iE-Extensions
                                                                                                                           OPTIONAL,
    . . .
TDD-UL-Code-LCR-InformationItem-ExtIEs RNSAP-PROTOCOL-EXTENSION ::= {
TDD-UL-Code-Information768 ::= SEQUENCE ( SIZE (1..maxNrOfDPCHs768)) OF TDD-UL-Code-InformationItem768
TDD-UL-Code-InformationItem768 ::= SEQUENCE {
```

```
dPCH-ID
                                    DPCH-ID,
    tDD-ChannelisationCode768
                                    TDD-ChannelisationCode768,
    iE-Extensions
                                    ProtocolExtensionContainer { {TDD-UL-Code-InformationItem768-ExtIEs} } OPTIONAL,
TDD-UL-Code-InformationItem768-ExtIEs RNSAP-PROTOCOL-EXTENSION ::= {
TDD-UL-DPCH-TimeSlotFormat-LCR ::= CHOICE {
                               QPSK-UL-DPCH-TimeSlotFormatTDD-LCR,
    eightPSK
                               EightPSK-UL-DPCH-TimeSlotFormatTDD-LCR,
QPSK-UL-DPCH-TimeSlotFormatTDD-LCR ::= INTEGER(0..69,...)
EightPSK-UL-DPCH-TimeSlotFormatTDD-LCR ::= INTEGER(0..24,...)
TFCI-Coding ::= ENUMERATED {
    v4,
    v8,
    v16.
    v32,
TFCI-Presence ::= ENUMERATED {
    present,
    not-present
TFCI-SignallingMode ::= ENUMERATED {
   normal,
    not-Used-split
-- The value "Not Used" shall not be used by the SRNC. The procedure shall be rejected by the DRNC if the value "Not Used" is received.
                    ::= INTEGER (0 | 15..269)
-- 0 = Undefined, only one transmission gap in the transmission gap pattern sequence
                   ::= INTEGER (0..511)
TGPRC
-- 0 = infinity
TGPSID
                   ::= INTEGER (1.. maxTGPS)
TGSN
                  ::= INTEGER (0..14)
TimeSlot
                       ::= INTEGER (0..14)
TimeSlotLCR ::= INTEGER (0..6)
Time-Stamp ::= INTEGER (0..9999)
```

```
-- Unit: 10ms
TimingAdvanceApplied ::= ENUMERATED {
    yes,
    no
SynchronisationIndicator ::= ENUMERATED {
    timingMaintainedSynchronisation,
    . . .
     ::= SEQUENCE {
TMGI
   plmn-id
                PLMN-Identity,
    service-id Service-ID,
                                    ProtocolExtensionContainer { { TMGI-ExtIEs} }
    iE-Extensions
                                                                                        OPTIONAL,
TMGI-ExtIEs RNSAP-PROTOCOL-EXTENSION ::= {
TnlQos ::= CHOICE {
    dsField
                                DsField,
    genericTrafficCategory
                                GenericTrafficCategory,
ToAWE
                       ::= INTEGER (0..2559)
ToAWS
                       ::= INTEGER (0..1279)
TraceDepth
                                ::= ENUMERATED {
   minimum,
    medium,
    maximum,
    . . .
TraceRecordingSessionReference ::= INTEGER (0..65535)
TraceReference
                                ::= OCTET STRING (SIZE (2..3))
TrafficClass ::= ENUMERATED {
    conversational,
    streaming,
    interactive,
    background,
    . . .
```

```
Transmission-Gap-Pattern-Sequence-Information ::= SEQUENCE (SIZE (1..maxTGPS)) OF
    SEQUENCE {
       tGPSID
                        TGPSID.
       t.GSN
                        TGSN,
        t.GL1
                        GapLength,
        tGL2
                        GapLength
                                    OPTIONAL,
        tGD
                        TGD,
        tGPL1
                        GapDuration,
       not-to-be-used-1
                                    GapDuration OPTIONAL,
           -- This IE shall never be included in the SEQUENCE. If received it shall be ignored
       uL-DL-mode
                       UL-DL-mode,
                                                                                OPTIONAL,
        downlink-Compressed-Mode-Method
                                            Downlink-Compressed-Mode-Method
            -- This IE shall be present if the value of the UL/DL mode IE is "DL only" or "UL/DL"
       uplink-Compressed-Mode-Method
                                            Uplink-Compressed-Mode-Method
                                                                                OPTIONAL,
            -- This IE shall be present if the value of the UL/DL mode IE is "UL only" or "UL/DL"
        dL-FrameType
                            DL-FrameType,
        delta-SIR1
                        DeltaSIR,
        delta-SIR-after1 DeltaSIR,
        delta-SIR2
                       DeltaSIR
                                    OPTIONAL,
       delta-SIR-after2
                           DeltaSIR
                                        OPTIONAL,
       iE-Extensions
                                ProtocolExtensionContainer { {Transmission-Gap-Pattern-Sequence-Information-ExtIEs} } OPTIONAL,
        . . .
Transmission-Gap-Pattern-Sequence-Information-ExtlEs RNSAP-PROTOCOL-EXTENSION ::= {
Transmission-Gap-Pattern-Sequence-ScramblingCode-Information
                                                                ::= ENUMERATED{
   code-change,
   nocode-change
Transmission-Gap-Pattern-Sequence-Status-List ::= SEQUENCE (SIZE (0..maxTGPS)) OF
    SEOUENCE {
       tGPSID
                        TGPSID,
       tGPRC
                        TGPRC,
        tGCFN
                            ProtocolExtensionContainer { { Transmission-Gap-Pattern-Sequence-Status-List-ExtIEs } } OPTIONAL,
        iE-Extensions
        . . .
Transmission-Gap-Pattern-Sequence-Status-List-ExtIEs RNSAP-PROTOCOL-EXTENSION ::= {
TransmissionMode
                    ::=ENUMERATED {
   p-t-p,
   p-t-m,
    not-provided,
Transmission-Mode-Information::= SEQUENCE ( SIZE (1..maxNrOfFDDNeighboursPerRNC,...)) OF Transmission-Mode-Information-List
```

```
Transmission-Mode-Information-List ::= SEQUENCE {
    transmissionMode
                                         TransmissionMode,
    iE-Extensions
                                         ProtocolExtensionContainer { { Transmission-Mode-Information-List-ExtIEs} } OPTIONAL,
Transmission-Mode-Information-List-ExtIEs RNSAP-PROTOCOL-EXTENSION ::= {
TransmissionTimeIntervalDynamic ::= ENUMERATED {
    msec-10.
    msec-20,
    msec-40,
    msec-80,
TransmissionTimeIntervalSemiStatic ::= ENUMERATED {
    msec-10,
   msec-20,
    msec-40,
    msec-80,
    dynamic,
    . . .
TransmitDiversityIndicator ::= ENUMERATED {
    active,
    inactive
Transmitted-Carrier-Power-Value ::= INTEGER(0..100)
-- according to mapping in [23] and [24]
Transmitted-Carrier-Power-Value-IncrDecrThres ::= INTEGER(0..100)
-- according to mapping in [23] and [24]
Transport-Block-Size-Index ::= INTEGER(1..maxNrOfHS-DSCHTBSs)
TUTRANGANSS ::= SEQUENCE {
    mS
                    INTEGER (0..16383),
    ls
                    INTEGER (0..4294967295)
TUTRANGANSSAccuracyClass ::= ENUMERATED {
    ganssAccuracy-class-A,
    ganssAccuracy-class-B,
    ganssAccuracy-class-C,
    . . .
```

```
TUTRANGANSSMeasurementThresholdInformation ::= SEQUENCE {
   tUTRANGANSSChangeLimit
                                        INTEGER (1..256)
                                                                                                          OPTIONAL,
   predictedTUTRANGANSSDeviationLimit
                                        INTEGER (1..256)
                                                                                                          OPTIONAL,
   ie-Extensions
                         ProtocolExtensionContainer { { TUTRANGANSSMeasurementThresholdInformation-ExtIEs } }
                                                                                                          OPTIONAL.
TUTRANGANSSMeasurementThresholdInformation-ExtIEs RNSAP-PROTOCOL-EXTENSION ::= {
TUTRANGANSSMeasurementValueInformation ::= SEQUENCE {
   tUTRANGANSS
                                 TUTRANGANSS,
   tUTRANGANSSQuality
                                 INTEGER (0..255)
                                                                                                             OPTIONAL,
                                 INTEGER (-50..50),
   tUTRANGANSSDriftRate
   tUTRANGANSSDriftRateQuality
                                 INTEGER (0..50)
                                                                                                             OPTIONAL,
                                 OPTIONAL,
   ie-Extensions
TUTRANGANSSMeasurementValueInformation-ExtIEs RNSAP-PROTOCOL-EXTENSION ::= {
   { ID id-GANSS-Time-ID
                                                                                                          optional },
                                 CRITICALITY ignore
                                                       EXTENSION GANSS-Time-ID
                                                                                 PRESENCE
   . . .
TUTRANGPS ::= SEQUENCE {
              INTEGER (0..16383),
   ms-part
   ls-part
              INTEGER (0..4294967295)
TUTRANGPSChangeLimit ::= INTEGER (1..256)
-- Unit chip, Step 1/16 chip, Range 1/16..16 chip
TUTRANGPSDriftRate ::= INTEGER (-50..50)
-- Unit chip/s, Step 1/256 chip/s, Range -50/256..+50/256 chip/s
TUTRANGPSDriftRateQuality ::= INTEGER (0..50)
-- Unit chip/s, Step 1/256 chip/s, Range 0..50/256 chip/s
TUTRANGPSAccuracyClass ::= ENUMERATED {
   accuracy-class-A,
   accuracy-class-B,
   accuracy-class-C,
TUTRANGPSMeasurementThresholdInformation ::= SEQUENCE
   tUTRANGPSChangeLimit
                                        TUTRANGPSChangeLimit
                                                                             OPTIONAL,
   predictedTUTRANGPSDeviationLimit
                                        PredictedTUTRANGPSDeviationLimit
                                                                             OPTIONAL,
   iE-Extensions
                                 OPTIONAL,
   . . .
```

```
TUTRANGPSMeasurementThresholdInformation-ExtIEs RNSAP-PROTOCOL-EXTENSION ::= {
TUTRANGPSMeasurementValueInformation ::= SEQUENCE {
       LUTRANGPS
                                        TUTRANGPS,
       tUTRANGPSQuality
                                        TUTRANGPSQuality
                                                                        OPTIONAL,
       tUTRANGPSDriftRate
                                        TUTRANGPSDriftRate,
       tUTRANGPSDriftRateQuality
                                        TUTRANGPSDriftRateQuality
                                                                        OPTIONAL,
                                        ProtocolExtensionContainer { { TUTRANGPSMeasurementValueInformationItem-ExtIEs} }
       iEe-Extensions
                                                                                                                             OPTIONAL,
        . . .
TUTRANGPSMeasurementValueInformationItem-ExtIEs RNSAP-PROTOCOL-EXTENSION ::= {
TUTRANGPSQuality ::= INTEGER (0..255)
-- Unit chip, Step 1/16 chip, Range 0.. 255/16 chip
TransportBearerID
                       ::= INTEGER (0..4095)
TransportBearerRequestIndicator
                                    ::= ENUMERATED {
    bearer-requested,
   bearer-not-requested,
TransportBearerNotRequestedIndicator
                                            ::= ENUMERATED {
    transport-bearer-shall-not-be-established,
    transport-bearer-may-not-be-established
TransportBearerNotSetupIndicator
                                        ::= ENUMERATED {
    transport-bearer-not-setup
TransportBlockSize
                          ::= INTEGER (0..5000)
-- Unit is bits
TransportFormatCombination-Beta ::= CHOICE {
    signalledGainFactors SEQUENCE {
       betaC
                                BetaCD,
       betaD
                                BetaCD,
       refTFCNumber
                                RefTFCNumber
                                                OPTIONAL,
       iE-Extensions
                                ProtocolExtensionContainer { { SignalledGainFactors-ExtIEs} } OPTIONAL,
    refTFCNumber
                            RefTFCNumber,
    . . .
```

```
SignalledGainFactors-ExtIEs RNSAP-PROTOCOL-EXTENSION ::= {
TFCS ::= SEOUENCE {
   tFCSvalues
                        CHOICE {
       no-Split-in-TFCI
                                    TFCS-TFCSList,
       not-Used-split-in-TFCI
                                    NULL,
       -- This choice shall never be made by the SRNC and the DRNC shall consider the procedure as failed if it is received.
    iE-Extensions
                      ProtocolExtensionContainer { { TFCS-ExtIEs} }
                                                                            OPTIONAL,
TFCS-ExtIEs RNSAP-PROTOCOL-EXTENSION ::= {
TFCS-TFCSList ::= SEQUENCE (SIZE (1..maxNrOfTFCs)) OF
    SEOUENCE {
       cTFC
                            TFCS-CTFC,
       tFC-Beta
                       TransportFormatCombination-Beta
                                                            OPTIONAL,
       -- The IE shall be present if the TFCS concerns a UL DPCH [FDD - or PRACH channel in FDD]
       iE-Extensions
                            ProtocolExtensionContainer { { TFCS-TFCSList-ExtIEs} }
                                                                                        OPTIONAL,
TFCS-TFCSList-ExtIEs RNSAP-PROTOCOL-EXTENSION ::= {
TFCS-CTFC ::= CHOICE {
   ctfc2bit
                                        INTEGER (0..3),
    ctfc4bit
                                        INTEGER (0..15),
    ctfc6bit
                                        INTEGER (0..63),
    ctfc8bit
                                        INTEGER (0..255),
    ctfc12bit
                                        INTEGER (0..4095),
    ctfc16bit
                                        INTEGER (0..65535),
    ctfcmaxbit
                                        INTEGER (0..maxCTFC)
TransportFormatSet ::= SEOUENCE {
    dvnamicParts
                           TransportFormatSet-DynamicPartList,
    semi-staticPart
                           TransportFormatSet-Semi-staticPart,
                           ProtocolExtensionContainer { {TransportFormatSet-ExtIEs} } OPTIONAL,
   iE-Extensions
TransportFormatSet-ExtIEs RNSAP-PROTOCOL-EXTENSION ::= {
```

```
TransportFormatSet-DynamicPartList ::= SEQUENCE (SIZE (1..maxNrOfTFs)) OF
    SEOUENCE {
       nrOfTransportBlocks
                                NrOfTransportBlocks,
        transportBlockSize
                                TransportBlockSize
                                                        OPTIONAL
        -- This IE shall be present if nrOfTransportBlocks is greater than 0 --,
                            TransportFormatSet-ModeDP,
        iE-Extensions
                                ProtocolExtensionContainer { {TransportFormatSet-DynamicPartList-ExtIEs} } OPTIONAL,
TransportFormatSet-DynamicPartList-ExtIEs RNSAP-PROTOCOL-EXTENSION ::= {
TransportFormatSet-ModeDP ::= CHOICE {
                        TDD-TransportFormatSet-ModeDP,
    notApplicable
TDD-TransportFormatSet-ModeDP ::= SEQUENCE {
    transmissionTimeIntervalInformation
                                            TransmissionTimeIntervalInformation
                                                                                    OPTIONAL,
    -- This IE shall be present if the "Transmission Time Interval" of the "Semi-static Transport Format Information" is "dynamic". Otherwise it is
absent.
    iE-Extensions
                                            ProtocolExtensionContainer { {TDD-TransportFormatSet-ModeDP-ExtIEs} } OPTIONAL,
TDD-TransportFormatSet-ModeDP-ExtIEs RNSAP-PROTOCOL-EXTENSION ::= {
    . . .
TransmissionTimeIntervalInformation ::= SEQUENCE (SIZE (1..maxTTI-Count)) OF
    SEOUENCE {
       transmissionTimeInterval
                                    TransmissionTimeIntervalDynamic,
                                ProtocolExtensionContainer { {TransmissionTimeIntervalInformation-ExtIEs} } OPTIONAL,
       iE-Extensions
TransmissionTimeIntervalInformation-ExtlEs RNSAP-PROTOCOL-EXTENSION ::= {
Transmitted-Code-Power-Value ::= INTEGER (0..127)
-- According to mapping in [11]/[14]
Transmitted-Code-Power-Value-IncrDecrThres ::= INTEGER (0..112,...)
TransportFormatManagement ::= ENUMERATED {
    cell-based,
    ue-based,
```

```
TransportFormatSet-Semi-staticPart ::= SEQUENCE {
                           TransmissionTimeIntervalSemiStatic,
    transmissionTime
    channelCoding
                            ChannelCodingType,
    codingRate
                        CodingRate
                                                OPTIONAL
    -- This IE shall be present if channelCoding is 'convolutional' or 'turbo' --,
    rateMatcingAttribute
                                RateMatchingAttribute,
    cRC-Size
                        CRC-Size,
    mode
                        TransportFormatSet-ModeSSP,
    iE-Extensions
                            ProtocolExtensionContainer { {TransportFormatSet-Semi-staticPart-ExtIEs} } OPTIONAL,
TransportFormatSet-Semi-staticPart-ExtIEs RNSAP-PROTOCOL-EXTENSION ::= {
TransportFormatSet-ModeSSP ::= CHOICE {
                    SecondInterleavingMode,
    notApplicable
                            NULL,
TransportLayerAddress
                                ::= BIT STRING (SIZE(1..160, ...))
TrCH-SrcStatisticsDescr
                           ::= ENUMERATED {
    speech,
    rRC,
    unknown,
TSN-Length ::= ENUMERATED {
    tsn-6bits,
    tsn-9bits
TSTD-Indicator ::= ENUMERATED {
    active,
    inactive
TSTD-Support-Indicator ::= ENUMERATED {
    tSTD-supported,
    tSTD-not-supported
TxDiversityIndicator
                      ::= ENUMERATED {
    true,
    false
TypeOfError ::= ENUMERATED {
    not-understood,
```

```
missing,
UARFCN
                         ::= INTEGER (0..16383,...)
-- Corresponds to: 0.0Hz..3276.6Mhz. See [7], [43]
UDRE ::= ENUMERATED {
    lessThan1,
    between1-and-4,
    between4-and-8,
    over8,
UDREGrowthRate ::=
                                      ENUMERATED {
                                          growth-1-point-5,
                                          growth-2,
                                          growth-4,
                                          growth-6,
                                          growth-8,
                                          growth-10,
                                          growth-12,
                                          growth-16
UDREValidityTime
                                      ENUMERATED {
                                          val-20sec,
                                          val-40sec,
                                          val-80sec,
                                          val-160sec,
                                          val-320sec,
                                          val-640sec,
                                          val-1280sec,
                                          val-2560sec }
UE-AggregateMaximumBitRate ::= SEQUENCE {
    uE-AggregateMaximumBitRateDownlink
                                              UE-AggregateMaximumBitRateDownlink OPTIONAL,
    \verb"uE-AggregateMaximumBitRateUplink"
                                              UE-AggregateMaximumBitRateUplink
                                                                                    OPTIONAL,
    . . .
UE-AggregateMaximumBitRateDownlink
                                              ::= INTEGER (1..100000000)
-- Unit is bits per sec
UE-AggregateMaximumBitRateUplink
                                              ::= INTEGER (1..100000000)
-- Unit is bits per sec
\label{thm:ue-AggregateMaximumBitRate-Enforcement-Indicator} ::= \ \mathtt{NULL}
UE-Capabilities-Info ::= SEQUENCE {
    hSDSCH-Physical-Layer-Category
                                          INTEGER (1..64,...),
    iE-Extensions
                                          ProtocolExtensionContainer { { UE-Capabilities-Info-ExtIEs } }
                                                                                                                   OPTIONAL,
```

989

PRESENCE

```
UE-Capabilities-Info-ExtIEs RNSAP-PROTOCOL-EXTENSION ::= {
    {ID id-LCRTDD-uplink-Physical-Channel-Capability
                                                             CRITICALITY ignore
                                                                                     EXTENSION LCRTDD-Uplink-Physical-Channel-Capability
    PRESENCE optional } |
    {ID id-number-Of-Supported-Carriers
                                                             CRITICALITY reject
                                                                                     EXTENSION Number-Of-Supported-Carriers
    PRESENCE optional } |
    {ID id-MIMO-SFMode-Supported-For-HSPDSCHDualStream
                                                                 CRITICALITY ignore
                                                                                          EXTENSION MIMO-SFMode-For-HSPDSCHDualStream
        PRESENCE optional } |
    {ID id-MultiCarrier-HSDSCH-Physical-Layer-Category
                                                             CRITICALITY ignore
                                                                                     EXTENSION LCRTDD-HSDSCH-Physical-Layer-Category
optional}
    {ID id-UE-TS0-CapabilityLCR
                                    CRITICALITY ignore
                                                             EXTENSION UE-TS0-CapabilityLCR
                                                                                                   PRESENCE optional },
UE-TS0-CapabilityLCR ::= ENUMERATED {
    tS0-Capable,
    tS0-Not-Capable
LCRTDD-HSDSCH-Physical-Layer-Category ::= INTEGER (1..64)
UE-DPCCH-burst1 ::= ENUMERATED {v1, v2, v5}
    -- Unit subframe
UE-DPCCH-burst2 ::= ENUMERATED {v1, v2, v5}
    -- Unit subframe
UE-DRX-Cycle ::= ENUMERATED {v4, v5, v8, v10, v16, v20}
    -- Unit subframe
UE-DRX-Grant-Monitoring ::= BOOLEAN
    -- true: applied, false: not applied
UE-DTX-Cycle1-2ms ::= ENUMERATED {v1, v4, v5, v8, v10, v16, v20}
    -- Unit subframe
UE-DTX-Cycle1-10ms ::= ENUMERATED {v1, v5, v10, v20}
    -- Unit subframe
UE-DTX-Cycle2-2ms ::= ENUMERATED {v4, v5, v8, v10, v16, v20, v32, v40, v64, v80, v128, v160}
    -- Unit subframe
UE-DTX-Cycle2-10ms ::= ENUMERATED {v5, v10, v20, v40, v80, v160}
    -- Unit subframe
UE-DTX-DRX-Offset ::= INTEGER (0..159)
    -- Unit subframe
UE-DTX-Long-Preamble ::= ENUMERATED {v2, v4, v15}
    -- Units of slots
```

```
UEIdentity
                            ::= CHOICE {
    imsi
                IMSI.
    imei
                IMEI.
    imeisv
                IMEISV,
UEMeasurementHysteresisTime ::= INTEGER (0..15)
    -- Unit dB
    -- Range 0..7.5 dB
    -- Step 0.5 dB
UEMeasurementParameterModAllow ::= ENUMERATED {
    parameterModificationAllowed,
UEMeasurementReportCharacteristics ::= CHOICE {
                        UEMeasurementReportCharacteristicsPeriodic,
    periodic
    event1h
                        UEMeasurementReportCharacteristicsEvent1h,
                        UEMeasurementReportCharacteristicsEvent1i,
    event1i
                        UEMeasurementReportCharacteristicsEvent6a,
    event6a
                        UEMeasurementReportCharacteristicsEvent6b.
    event6b
                        UEMeasurementReportCharacteristicsEvent6c,
    event6c
    event.6d
                        UEMeasurementReportCharacteristicsEvent6d,
    extension-ReportCharacteristics
                                        UEMeasurementReportCharacteristics-Extension
UEMeasurementReportCharacteristicsEvent1h ::= SEQUENCE {
    uEMeasurementTreshold
                                UEMeasurementThreshold,
    uEMeasurementTimeToTrigger UEMeasurementTimeToTrigger,
    uEMeasurementHysteresisTime UEMeasurementHysteresisTime,
                                                             { UEMeasurementReportCharacteristicsEvent1h-ExtIEs} } OPTIONAL,
    iE-Extensions
                                ProtocolExtensionContainer {
UEMeasurementReportCharacteristicsEvent1h-ExtIEs RNSAP-PROTOCOL-EXTENSION ::= {
UEMeasurementReportCharacteristicsEventli ::= SEQUENCE {
    uEMeasurementTreshold
                                UEMeasurementThreshold,
    uEMeasurementTimeToTrigger UEMeasurementTimeToTrigger.
    uEMeasurementHysteresisTime UEMeasurementHysteresisTime,
    iE-Extensions
                                ProtocolExtensionContainer { { UEMeasurementReportCharacteristicsEvent1i-ExtIEs} } OPTIONAL,
UEMeasurementReportCharacteristicsEvent1i-ExtIEs RNSAP-PROTOCOL-EXTENSION ::= {
```

```
UEMeasurementReportCharacteristicsEvent6a ::= SEQUENCE {
    uEMeasurementTreshold
                                UEMeasurement.Threshold.
    uEMeasurementTimeToTrigger UEMeasurementTimeToTrigger,
    iE-Extensions
                                ProtocolExtensionContainer { { UEMeasurementReportCharacteristicsEvent6a-ExtIEs} } OPTIONAL,
UEMeasurementReportCharacteristicsEvent6a-ExtIEs RNSAP-PROTOCOL-EXTENSION ::= {
UEMeasurementReportCharacteristicsEvent6b ::= SEQUENCE {
    uEMeasurementTreshold
                                UEMeasurementThreshold,
    uEMeasurementTimeToTrigger UEMeasurementTimeToTrigger,
                                ProtocolExtensionContainer { { UEMeasurementReportCharacteristicsEvent6b-ExtIEs} } OPTIONAL,
    iE-Extensions
UEMeasurementReportCharacteristicsEvent6b-ExtIEs RNSAP-PROTOCOL-EXTENSION ::= {
UEMeasurementReportCharacteristicsEvent6c ::= SEQUENCE {
    uEMeasurementTimeToTrigger UEMeasurementTimeToTrigger,
                                ProtocolExtensionContainer { { UEMeasurementReportCharacteristicsEvent6c-ExtIEs} } OPTIONAL,
    iE-Extensions
    . . .
UEMeasurementReportCharacteristicsEvent6c-ExtIEs RNSAP-PROTOCOL-EXTENSION ::= {
UEMeasurementReportCharacteristicsEvent6d ::= SEQUENCE {
    uEMeasurementTimeToTrigger UEMeasurementTimeToTrigger,
                                ProtocolExtensionContainer { { UEMeasurementReportCharacteristicsEvent6d-ExtIEs} } OPTIONAL.
   iE-Extensions
UEMeasurementReportCharacteristicsEvent6d-ExtIEs RNSAP-PROTOCOL-EXTENSION ::= {
UEMeasurementReportCharacteristicsPeriodic ::= SEQUENCE
                            UEMeasurementReportCharacteristicsPeriodicAmountofReporting,
    amountofReporting
    reportingInterval
                            UEMeasurementReportCharacteristicsPeriodicReportingInterval,
                            ProtocolExtensionContainer { {UEMeasurementReportCharacteristicsPeriodic-ExtIEs} } OPTIONAL,
    iE-Extensions
UEMeasurementReportCharacteristicsPeriodicAmountofReporting::= ENUMERATED {
    r1,
    r2,
    r4,
    r8,
```

```
r16,
    r32.
    r64,
    rInfinity
UEMeasurementReportCharacteristicsPeriodicReportingInterval::= ENUMERATED {
    r500,
    r1000,
    r2000,
    r3000,
    r4000,
    r6000,
    r8000,
    r12000,
    r16000,
    r20000,
    r24000,
    r28000,
    r32000,
    r64000
UEMeasurementReportCharacteristicsPeriodic-ExtIEs RNSAP-PROTOCOL-EXTENSION ::= {
UEMeasurementReportCharacteristics-Extension ::= ProtocolIE-Single-Container {{ UEMeasurementReportCharacteristics-ExtensionIE }}
UEMeasurementReportCharacteristics-ExtensionIE RNSAP-PROTOCOL-IES ::= {
UEMeasurementThreshold ::= CHOICE {
    timeslotISCP
                               UEMeasurementThresholdDLTimeslotISCP,
    uETransmitPower
                                   UEMeasurementThresholdUETransmitPower,
    extension-UEMeasurementThreshold UEMeasurementThreshold-Extension
UEMeasurementThresholdDLTimeslotISCP ::=
                                           INTEGER (-115..-25)
UEMeasurementThresholdUETransmitPower ::= INTEGER(-50..33)
                                  ::= ProtocolIE-Single-Container {{     UEMeasurementThreshold-ExtensionIE }}
UEMeasurementThreshold-Extension
UEMeasurementThreshold-ExtensionIE RNSAP-PROTOCOL-IES ::= {
UEMeasurementTimeslotInfoHCR::= SEOUENCE (SIZE (1..maxNrOfTS)) OF UEMeasurementTimeslotInfoHCR-IEs
UEMeasurementTimeslotInfoHCR-IEs ::= SEQUENCE {
```

```
timeSlot
                                    TimeSlot,
    burstType
                                    UEMeasurementTimeslotInfoHCRBurstType,
                                    ProtocolExtensionContainer { { UEMeasurementTimeslotInfoHCR-IEs-ExtIEs} }
    iE-Extensions
                                                                                                                  OPTIONAL.
UEMeasurementTimeslotInfoHCRBurstType ::= ENUMERATED {
    type1,
    type2,
    type3,
UEMeasurementTimeslotInfoHCR-IEs-ExtIEs RNSAP-PROTOCOL-EXTENSION ::= {
UEMeasurementTimeslotInfoLCR::= SEOUENCE (SIZE (1..maxNrOfTsLCR)) OF UEMeasurementTimeslotInfoLCR-IEs
UEMeasurementTimeslotInfoLCR-IEs ::= SEQUENCE {
    timeSlot
                                    TimeSlotLCR,
   iE-Extensions
                                    ProtocolExtensionContainer { { UEMeasurementTimeslotInfoLCR-IEs-ExtIEs} }
                                                                                                                 OPTIONAL,
UEMeasurementTimeslotInfoLCR-IEs-ExtIEs RNSAP-PROTOCOL-EXTENSION ::= {
UEMeasurementTimeslotInfo768::= SEOUENCE (SIZE (1..maxNrOfTS)) OF UEMeasurementTimeslotInfo768-IEs
UEMeasurementTimeslotInfo768-IEs ::= SEQUENCE {
    timeSlot
                                    UEMeasurementTimeslotInfo768BurstType,
    burstType
                                    ProtocolExtensionContainer { { UEMeasurementTimeslotInfo768-IEs-ExtIEs} }
   iE-Extensions
                                                                                                                 OPTIONAL.
UEMeasurementTimeslotInfo768BurstType ::= ENUMERATED {
    type1,
    type2,
    type3,
UEMeasurementTimeslotInfo768-IEs-ExtIEs RNSAP-PROTOCOL-EXTENSION ::= {
UEMeasurementTimeToTrigger ::= ENUMERATED {
    r0,
    r10,
    r20,
```

```
r40,
    r60.
    r80.
    r100,
    r120.
    r160,
    r200,
    r240,
    r320.
    r640,
    r1280,
    r2560,
    r5000
UEMeasurementType ::= ENUMERATED {
    primary-CCPCH-RSCP,
    dL-Timeslot-ISCP,
    uE-Transmitted-power,
UEMeasurementValue ::= CHOICE {
    uE-Transmitted-Power
                                UE-MeasurementValue-UE-Transmitted-Power,
   primary-CCPCH-RSCP
                                UE-MeasurementValue-Primary-CCPCH-RSCP,
    dL-Timeslot-ISCP
                                UE-MeasurementValue-DL-Timeslot-ISCP,
    extension-UEMeasurementValue
                                        UEMeasurement Value-Extension
UE-MeasurementValue-UE-Transmitted-Power ::= SEQUENCE {
    uEMeasurementTransmittedPowerListHCR
                                                UEMeasurementValueTransmittedPowerListHCR
                                                                                             OPTIONAL,
-- Mandatory for 3.84Mcps TDD, Not applicable for 1.28Mcps TDD or 7.68Mcps TDD
    uEMeasurementTransmittedPowerListLCR
                                                UEMeasurementValueTransmittedPowerListLCR
                                                                                             OPTIONAL,
-- Mandatory for 1.28Mcps TDD, Not applicable for 3.84Mcps TDD or 7.68Mcps TDD
    iE-Extensions
                                                 ProtocolExtensionContainer { { UE-MeasurementValue-UE-Transmitted-Power-ExtIEs} }
                                                                                                                                       OPTIONAL,
UE-MeasurementValue-UE-Transmitted-Power-ExtIEs RNSAP-PROTOCOL-EXTENSION ::= {
    { ID id-UEMeasurementValueTransmittedPowerList768
                                                                 CRITICALITY ignore EXTENSION UEMeasurementValueTransmittedPowerList768
    PRESENCE optional },
    . . .
UEMeasurementValueTransmittedPowerListHCR ::= SEOUENCE (SIZE (1..maxNrOfTS)) OF UEMeasurementValueTransmittedPowerListHCR-IEs
UEMeasurementValueTransmittedPowerListHCR-IEs ::= SEQUENCE {
   timeSlot
                                    TimeSlot,
    uETransmitPower
                                    INTEGER (0..104),
    -- mapping according to [24], values 0..20 not used
                                                ProtocolExtensionContainer { { UEMeasurementValueTransmittedPowerListHCR-IEs-ExtIEs} }
    iE-Extensions
    OPTIONAL,
    . . .
```

```
UEMeasurementValueTransmittedPowerListHCR-IEs-ExtIEs RNSAP-PROTOCOL-EXTENSION ::= {
UEMeasurementValueTransmittedPowerListLCR ::= SEOUENCE (SIZE (1..maxNrOfTsLCR)) OF UEMeasurementValueTransmittedPowerListLCR-IEs
UEMeasurementValueTransmittedPowerListLCR-IEs ::= SEQUENCE {
   timeSlotLCR
                                  TimeSlotLCR,
   uETransmitPower
                                  INTEGER (0..104),
    -- mapping according to [24], values 0..20 not used
   iE-Extensions
                                              ProtocolExtensionContainer { { UEMeasurementValueTransmittedPowerListLCR-IEs-ExtIEs} }
   OPTIONAL.
    . . .
UEMeasurementValueTransmittedPowerListLCR-IEs-ExtIEs RNSAP-PROTOCOL-EXTENSION ::= {
UEMeasurementValueTransmittedPowerList768 ::= SEQUENCE (SIZE (1..maxNrOfTS)) OF UEMeasurementValueTransmittedPowerList768-IEs
UEMeasurementValueTransmittedPowerList768-IES ::= SEOUENCE {
   timeSlot
                                  TimeSlot,
   uETransmitPower
                                  INTEGER (0..104),
   -- mapping according to [24], values 0..20 not used
   iE-Extensions
                                              ProtocolExtensionContainer { { UEMeasurementValueTransmittedPowerList768-IEs-ExtIEs} }
   OPTIONAL,
    . . .
UEMeasurementValueTransmittedPowerList768-IEs-ExtIEs RNSAP-PROTOCOL-EXTENSION ::= {
UE-MeasurementValue-Primary-CCPCH-RSCP::= SEQUENCE
   primaryCCPCH-RSCP
                                      PrimaryCCPCH-RSCP
                                                                     OPTIONAL,
   primaryCCPCH-RSCP-Delta
                                      PrimaryCCPCH-RSCP-Delta
                                                                     OPTIONAL,
                                      iE-Extensions
                                                                                                                       OPTIONAL,
UE-MeasurementValue-Primary-CCPCH-RSCP-ExtIEs RNSAP-PROTOCOL-EXTENSION ::= {
UE-MeasurementValue-DL-Timeslot-ISCP ::= SEQUENCE {
   uEMeasurementTimeslotISCPListHCR
                                          UEMeasurementValueTimeslotISCPListHCR
-- Mandatory for 3.84Mcps TDD, Not applicable for 1.28Mcps TDD or 7.68Mcps TDD
   uEMeasurementTimeslotISCPListLCR UEMeasurementValueTimeslotISCPListLCR
                                                                                OPTIONAL,
-- Mandatory for 1.28Mcps TDD, Not applicable for 3.84Mcps TDD or 7.68Mcps TDD
   iE-Extensions
                                              ProtocolExtensionContainer { { UE-MeasurementValue-DL-Timeslot-ISCP-ExtIEs} }
                                                                                                                             OPTIONAL,
```

```
UE-MeasurementValue-DL-Timeslot-ISCP-ExtIEs RNSAP-PROTOCOL-EXTENSION ::= {
    { ID id-UEMeasurementValueTimeslotISCPList768
                                                           CRITICALITY ignore EXTENSION UEMeasurementValueTimeslotISCPList768
                                                                                                                                     PRESENCE
optional },
UEMeasurementValueTimeslotISCPListHCR ::= SEOUENCE (SIZE (1..maxNrOfTS)) OF UEMeasurementValueTimeslotISCPListHCR-IES
UEMeasurementValueTimeslotISCPListHCR-IEs ::= SEQUENCE {
    timeSlot
                                   TimeSlot.
    dL-TimeslotISCP
                                   DL-TimeslotISCP,
                                   ProtocolExtensionContainer { { UEMeasurementValueTimeslotISCPListHCR-IEs-ExtIEs} } OPTIONAL,
   iE-Extensions
UEMeasurementValueTimeslotISCPListHCR-IEs-ExtIEs RNSAP-PROTOCOL-EXTENSION ::= {
UEMeasurementValueTimeslotISCPListLCR ::= SEQUENCE (SIZE (1..maxNrOfTsLCR)) OF UEMeasurementValueTimeslotISCPListLCR-IEs
UEMeasurementValueTimeslotISCPListLCR-IEs ::= SEOUENCE {
   timeSlotLCR
                                   TimeSlotLCR,
    dL-TimeslotISCP
                                   DL-TimeslotISCP,
                                   ProtocolExtensionContainer { { UEMeasurementValueTimeslotISCPListLCR-IEs-ExtIEs} } OPTIONAL,
   iE-Extensions
UEMeasurementValueTimeslotISCPListLCR-IEs-ExtIEs RNSAP-PROTOCOL-EXTENSION ::= {
UEMeasurementValueTimeslotISCPList768 ::= SEQUENCE (SIZE (1..maxNrOfTS)) OF UEMeasurementValueTimeslotISCPList768-IEs
UEMeasurementValueTimeslotISCPList768-IES ::= SEQUENCE {
    timeSlot
                                   TimeSlot,
   dL-TimeslotISCP
                                   DL-TimeslotISCP,
   iE-Extensions
                                   ProtocolExtensionContainer { { UEMeasurementValueTimeslotISCPList768-IES-ExtIEs} } OPTIONAL,
UEMeasurementValueTimeslotISCPList768-IES-ExtIES RNSAP-PROTOCOL-EXTENSION ::= {
    . . .
UEMeasurementValue-Extension ::= ProtocolIE-Single-Container {{ UEMeasurementValue-ExtensionIE }}
UEMeasurementValue-ExtensionIE RNSAP-PROTOCOL-IES ::= {
UEMeasurementValueInformation ::= CHOICE {
```

```
measurementAvailable
                                UEMeasurementValueInformationAvailable,
    measurementnotAvailable
                                UEMeasurementValueInformationnotAvailable
UEMeasurementValueInformationAvailable::= SEQUENCE {
    uEmeasurementValue
                                UEMeasurementValue,
                                ProtocolExtensionContainer { { UEMeasurementValueInformationAvailableItem-ExtIEs} }
    ie-Extensions
                                                                                                                        OPTIONAL,
UEMeasurementValueInformationAvailableItem-ExtIEs RNSAP-PROTOCOL-EXTENSION ::= {
UEMeasurementValueInformationnotAvailable ::= NULL
UE-SupportIndicatorExtension ::= BIT STRING (SIZE (32))
-- First bit: Different HS-SCCH In Consecutive TTIs Support Indicator
-- Second bit: HS-SCCH orders in HS-SCCH-less Operation Support Indicator
-- Note that undefined bits are considered as a spare bit and spare bits shall be set to 0 by the transmitter and shall be ignored by the receiver.
UE-State ::= CHOICE {
                                                                 Cell-Fach-Pch-State,
    cell-fach-pch
    ura-pch
                                                                Ura-Pch-State,
Cell-Fach-Pch-State ::= SEQUENCE {
    d-RNTI
    iE-Extensions
                                    ProtocolExtensionContainer { { Cell-Fach-Pch-State-ExtIEs} }
                                                                                                      OPTIONAL,
    . . .
Cell-Fach-Pch-State-ExtIEs RNSAP-PROTOCOL-EXTENSION ::= {
Ura-Pch-State ::= SEQUENCE {
    srnc-id
                                    RNC-ID,
    ura-id
                                    URA-ID,
    iE-Extensions
                                    ProtocolExtensionContainer { { Ura-Pch-State-ExtIEs} }
                                                                                                 OPTIONAL,
Ura-Pch-State-ExtIEs RNSAP-PROTOCOL-EXTENSION ::=
    { ID id-Extended-SRNC-ID
                                                CRITICALITY reject EXTENSION Extended-RNC-ID
                                                                                                            PRESENCE optional },
    . . .
UL-Delta-T2TP ::= INTEGER (0..6,...)
UL-DL-mode ::= ENUMERATED {
```

```
ul-only,
    dl-only,
    both-ul-and-dl
UL-DPDCHIndicatorEDCH ::= ENUMERATED {
    uL-DPDCH-present,
    uL-DPDCH-not-present }
UL-Timeslot-Information: = SEOUENCE ( SIZE (1..maxNrOfTS)) OF UL-Timeslot-InformationItem
UL-Timeslot-InformationItem ::= SEQUENCE {
    timeSlot
    midambleShiftAndBurstType
                                  MidambleShiftAndBurstType,
    tFCI-Presence
                                  TFCI-Presence,
    uL-Code-Information
                                  TDD-UL-Code-Information,
                                   ProtocolExtensionContainer { {UL-Timeslot-InformationItem-ExtIEs} } OPTIONAL,
   iE-Extensions
UL-Timeslot-InformationItem-ExtIEs RNSAP-PROTOCOL-EXTENSION ::= {
UL-TimeslotLCR-Information ::= SEQUENCE (SIZE (1..maxNrOfULTsLCR)) OF UL-TimeslotLCR-InformationItem
UL-TimeslotLCR-InformationItem ::= SEQUENCE {
    timeSlotLCR
                                          TimeSlotLCR,
    midambleShiftLCR
                                          MidambleShiftLCR,
    tFCI-Presence
                                          TFCI-Presence,
    uL-Code-LCR-InformationList
                                      TDD-UL-Code-LCR-Information,
    iE-Extensions
                                          ProtocolExtensionContainer { { UL-TimeslotLCR-InformationItem-ExtIEs} }
                                                                                                                   OPTIONAL,
    . . .
UL-TimeslotLCR-InformationItem-ExtIEs RNSAP-PROTOCOL-EXTENSION ::= {
    EXTENSION PLCCHinformation PRESENCE optional },
    . . .
PLCCHinformation ::= SEQUENCE {
    tDD-ChannelisationCode
                                          TDD-ChannelisationCode,
    timeSlotLCR
                                          TimeSlotLCR,
    midambleShiftLCR
                                          MidambleShiftLCR,
                                          PLCCHsequenceNumber,
    sequenceNumber
   iE-Extensions
                                          ProtocolExtensionContainer { { PLCCHinformation-ExtIEs} }
                                                                                                                   OPTIONAL,
PLCCHinformation-ExtIEs RNSAP-PROTOCOL-EXTENSION ::= {
UL-Timeslot-Information768::= SEQUENCE ( SIZE (1..maxNrOfTS)) OF UL-Timeslot-InformationItem768
```

```
UL-Timeslot-InformationItem768 ::= SEQUENCE {
    timeSlot
                                    TimeSlot.
                                        MidambleShiftAndBurstType768,
    midambleShiftAndBurstType768
    tFCI-Presence
                                    TFCI-Presence,
    uL-Code-Information768
                                        TDD-UL-Code-Information768,
                                    ProtocolExtensionContainer { {UL-Timeslot-InformationItem768-ExtIEs} } OPTIONAL,
    iE-Extensions
UL-Timeslot-InformationItem768-ExtIEs RNSAP-PROTOCOL-EXTENSION ::= {
UL-TimeSlot-ISCP-Info ::= SEQUENCE (SIZE (1..maxNrOfULTs)) OF UL-TimeSlot-ISCP-InfoItem
UL-TimeSlot-ISCP-InfoItem ::= SEQUENCE {
    timeSlot
                                TimeSlot,
    uL-TimeslotISCP
                                UL-TimeslotISCP,
                                ProtocolExtensionContainer { { UL-TimeSlot-ISCP-InfoItem-ExtIEs} } OPTIONAL,
    iE-Extensions
UL-TimeSlot-ISCP-InfoItem-ExtIEs RNSAP-PROTOCOL-EXTENSION ::= {
    . . .
UL-TimeSlot-ISCP-LCR-Info ::= SEQUENCE (SIZE (1..maxNrOfULTsLCR)) OF UL-TimeSlot-ISCP-LCR-InfoItem
UL-TimeSlot-ISCP-LCR-InfoItem ::= SEQUENCE {
    timeSlotLCR
                                    TimeSlotLCR,
    iSCP
                                    UL-Timeslot-ISCP-Value,
    iE-Extensions
                                    ProtocolExtensionContainer { { UL-TimeSlot-ISCP-LCR-InfoItem-ExtIEs} }
                                                                                                              OPTIONAL,
UL-TimeSlot-ISCP-LCR-InfoItem-ExtIEs RNSAP-PROTOCOL-EXTENSION ::= {
UL-Timeslot-ISCP-Value ::= UL-TimeslotISCP
UL-Timeslot-ISCP-Value-IncrDecrThres ::= INTEGER(0..126)
-- Unit dB. Step 0.5dB
-- e.g. Value 100 means 50dB
UL-TimingAdvanceCtrl-LCR ::= SEQUENCE {
    sync-UL-codes-bitmap
                                                BIT STRING (SIZE(8)),
    fPACH-info
                                                FPACH-Information,
    prxUpPCHdes
                                                INTEGER (-120 .. -58, ...),
    syncUL-procParameter
                                                SYNC-UL-ProcParameters,
    mMax
                                                INTEGER (1..32),
    . . .
```

```
Uplink-Compressed-Mode-Method ::= ENUMERATED {
    sFdiv2,
    higher-layer-scheduling,
                        ::= INTEGER (-82..173)
UL-SIR
-- The UL-SIR gives the UL-SIR in number of 0.1 dB steps.
-- E.g. Value 173 means 17.3 dB
-- Unit dB. Step 0.1 dB.
UC-ID ::= SEQUENCE {
    rNC-ID
                        RNC-ID,
    c-ID
                        C-ID.
    iE-Extensions
                            ProtocolExtensionContainer { {UC-ID-ExtIEs} } OPTIONAL,
UC-ID-ExtIEs RNSAP-PROTOCOL-EXTENSION ::= {
    { ID id-Extended-RNC-ID
                                CRITICALITY reject
                                                         EXTENSION
                                                                     Extended-RNC-ID PRESENCE optional } ,
UL-DPCCH-SlotFormat
                            ::= INTEGER (0..5,...)
UL-FP-Mode ::= ENUMERATED {
    normal,
    silent,
    . . .
UL-PhysCH-SF-Variation ::= ENUMERATED {
    sf-variation-supported,
    sf-variation-not-supported
UL-ScramblingCode ::= SEQUENCE {
    ul-ScramblingCodeNumber
                                UL-ScramblingCodeNumber,
    ul-ScramblingCodeLength
                                UL-ScramblingCodeLength,
    iE-Extensions
                            ProtocolExtensionContainer { {UL-ScramblingCode-ExtIEs} } OPTIONAL
UL-ScramblingCode-ExtIEs RNSAP-PROTOCOL-EXTENSION ::= {
UL-ScramblingCodeLength ::= ENUMERATED {
    short,
    long
UL-ScramblingCodeNumber
                                ::= INTEGER (0..16777215)
UL-Synchronisation-Parameters-LCR ::= SEQUENCE {
```

```
uL-Synchronisation-StepSize
                                        UL-Synchronisation-StepSize,
    uL-Synchronisation-Frequency
                                            UL-Synchronisation-Frequency,
                                    ProtocolExtensionContainer { { UL-Synchronisation-Parameters-LCR-ExtIEs } }
    iE-Extensions
                                                                                                                       OPTIONAL.
UL-Synchronisation-Parameters-LCR-ExtIEs RNSAP-PROTOCOL-EXTENSION ::= {
UL-Synchronisation-StepSize ::= INTEGER (1..8)
UL-Synchronisation-Frequency ::= INTEGER (1..8)
UL-TimeslotISCP
                        ::= INTEGER (0..127)
-- According to mapping in [14]
UPPCHPositionLCR ::= INTEGER (0..127)
UpPTSInterferenceValue ::= INTEGER (0..127,...)
Unidirectional-DCH-Indicator ::= ENUMERATED {
    downlink-DCH-only,
    uplink-DCH-only
URA-ID
                        ::= INTEGER (0..65535)
URA-Information ::= SEQUENCE {
    uRA-ID
                                        URA-ID,
    multipleURAsIndicator
                                        MultipleURAsIndicator,
    rNCsWithCellsInTheAccessedURA-List RNCsWithCellsInTheAccessedURA-List OPTIONAL,
    iE-Extensions
                                        ProtocolExtensionContainer { {URA-Information-ExtIEs} } OPTIONAL,
URA-Information-ExtIEs RNSAP-PROTOCOL-EXTENSION ::= {
    { ID id-Extended-RNC-ID
                                                CRITICALITY reject EXTENSION Extended-RNC-ID
                                                                                                        PRESENCE optional },
RNCsWithCellsInTheAccessedURA-List ::= SEQUENCE (SIZE (1..maxRNCinURA-1)) OF RNCsWithCellsInTheAccessedURA-Item
RNCsWithCellsInTheAccessedURA-Item ::= SEQUENCE {
    rNC-ID
                                    RNC-ID,
    iE-Extensions
                                    ProtocolExtensionContainer { {RNCsWithCellsInTheAccessedURA-Item-ExtIEs} } OPTIONAL,
RNCsWithCellsInTheAccessedURA-Item-ExtIEs RNSAP-PROTOCOL-EXTENSION ::= {
USCH-ID
                       ::= INTEGER (0..255)
```

```
USCH-Information ::= SEQUENCE (SIZE (1..maxNoOfUSCHs)) OF USCH-InformationItem
USCH-InformationItem ::= SEQUENCE {
    uSCH-ID
                                        USCH-ID,
    ul-CCTrCH-ID
                                        CCTrCH-ID,
    trChSourceStatisticsDescriptor
                                        TrCH-SrcStatisticsDescr,
    transportFormatSet
                                        TransportFormatSet,
    allocationRetentionPriority
                                        AllocationRetentionPriority,
    schedulingPriorityIndicator
                                        SchedulingPriorityIndicator,
                                        RB-Info,
    rb-Info
                                        ProtocolExtensionContainer { {USCH-InformationItem-ExtIEs} } OPTIONAL,
    iE-Extensions
    . . .
USCH-InformationItem-ExtIEs RNSAP-PROTOCOL-EXTENSION ::= {
     ID id-TrafficClass
                                CRITICALITY ignore EXTENSION TrafficClass
                                                                                 PRESENCE mandatory } |
    ID id-BindingID
                                            CRITICALITY ignore
                                                                     EXTENSION
                                                                                 BindingID PRESENCE
                                                                                                                      optional }|
    -- Shall be ignored if bearer establishment with ALCAP.
    { ID id-TransportLayerAddress
                                                                                                                        optional }|
                                            CRITICALITY ignore
                                                                     EXTENSION
                                                                                 TransportLayerAddress
                                                                                                            PRESENCE
    -- Shall be ignored if bearer establishment with ALCAP.
    { ID id-TnlQos
                                                                                                            PRESENCE optional },
                                            CRITICALITY ignore
                                                                                 TnlQos
                                                                     EXTENSION
    . . .
User-Plane-Congestion-Fields-Inclusion
                                            ::= ENUMERATED { shall-be-included
Uu-ActivationState ::= ENUMERATED {
    activated,
    de-activated,
    . . .
-- X
-- Z
END
```

9.3.5 Common Definitions

```
DEFINITIONS AUTOMATIC TAGS ::=
BEGIN
__ ********************
-- Extension constants
__ **********************************
maxPrivateIEs
                                           INTEGER ::= 65535
maxProtocolExtensions
                                           INTEGER ::= 65535
maxProtocolIEs
                                           INTEGER ::= 65535
-- Common Data Types
Criticality ::= ENUMERATED { reject, ignore, notify }
Presence
              ::= ENUMERATED { optional, conditional, mandatory }
PrivateIE-ID ::= CHOICE {
   local
                     INTEGER (0.. maxPrivateIEs),
   global
                     OBJECT IDENTIFIER
ProcedureCode
                ::= INTEGER (0..255)
ProcedureID ::= SEQUENCE {
   procedureCode
                         ProcedureCode,
                     ENUMERATED { tdd, fdd, common, ... }
   ddMode
ProtocolIE-ID
               ::= INTEGER (0..maxProtocolIEs)
TransactionID
               ::= CHOICE {
   shortTransActionId INTEGER (0..127),
   longTransActionId INTEGER (0..32767)
TriggeringMessage ::= ENUMERATED { initiating-message, successful-outcome, unsuccessful-outcome, outcome }
END
```

9.3.6 Constant Definitions

```
RNSAP-Constants
itu-t (0) identified-organization (4) etsi (0) mobileDomain (0)
umts-Access (20) modules (3) rnsap (1) version1 (1) rnsap-Constants (4) }
DEFINITIONS AUTOMATIC TAGS ::=
BEGIN
IMPORTS
   ProcedureCode.
   ProtocolIE-ID
FROM RNSAP-CommonDataTypes;
  *****************
  Elementary Procedures
   *******************
id-commonTransportChannelResourcesInitialisation
                                                          ProcedureCode ::= 0
id-commonTransportChannelResourcesRelease
                                                          ProcedureCode ::= 1
id-compressedModeCommand
                                                          ProcedureCode ::= 2
id-downlinkPowerControl
                                                          ProcedureCode ::= 3
id-downlinkPowerTimeslotControl
                                                          ProcedureCode ::= 4
                                                          ProcedureCode ::= 5
id-downlinkSignallingTransfer
id-errorIndication
                                                          ProcedureCode ::= 6
id-dedicatedMeasurementFailure
                                                          ProcedureCode ::= 7
id-dedicatedMeasurementInitiation
                                                          ProcedureCode ::= 8
                                                          ProcedureCode ::= 9
id-dedicatedMeasurementReporting
id-dedicatedMeasurementTermination
                                                          ProcedureCode ::= 10
                                                          ProcedureCode ::= 11
id-paging
id-physicalChannelReconfiguration
                                                          ProcedureCode ::= 12
id-privateMessage
                                                          ProcedureCode ::= 13
id-radioLinkAddition
                                                          ProcedureCode ::= 14
id-radioLinkCongestion
                                                          ProcedureCode ::= 34
id-radioLinkDeletion
                                                          ProcedureCode ::= 15
id-radioLinkFailure
                                                          ProcedureCode ::= 16
id-radioLinkPreemption
                                                          ProcedureCode ::= 17
                                                          ProcedureCode ::= 18
id-radioLinkRestoration
id-radioLinkSetup
                                                          ProcedureCode ::= 19
id-relocationCommit
                                                          ProcedureCode ::= 20
id-synchronisedRadioLinkReconfigurationCancellation
                                                          ProcedureCode ::= 21
id-synchronisedRadioLinkReconfigurationCommit
                                                          ProcedureCode ::= 22
id-synchronisedRadioLinkReconfigurationPreparation
                                                          ProcedureCode ::= 23
id-unSynchronisedRadioLinkReconfiguration
                                                          ProcedureCode ::= 24
id-uplinkSignallingTransfer
                                                          ProcedureCode ::= 25
id-commonMeasurementFailure
                                                          ProcedureCode ::= 26
id-commonMeasurementInitiation
                                                          ProcedureCode ::= 27
id-commonMeasurementReporting
                                                          ProcedureCode ::= 28
id-commonMeasurementTermination
                                                          ProcedureCode ::= 29
id-informationExchangeFailure
                                                          ProcedureCode ::= 30
```

```
ProcedureCode ::= 31
id-informationExchangeInitiation
id-informationReporting
                                                          ProcedureCode ··= 32
id-informationExchangeTermination
                                                          ProcedureCode ::= 33
                                                          ProcedureCode ::= 35
id-reset
id-radioLinkActivation
                                                          ProcedureCode ::= 36
id-gERANuplinkSignallingTransfer
                                                          ProcedureCode ::= 37
id-radioLinkParameterUpdate
                                                          ProcedureCode ::= 38
id-uEMeasurementFailure
                                                          ProcedureCode ::= 39
id-uEMeasurementInitiation
                                                          ProcedureCode ::= 40
id-uEMeasurementReporting
                                                          ProcedureCode ::= 41
id-uEMeasurementTermination
                                                          ProcedureCode ::= 42
                                                          ProcedureCode ::= 43
id-iurDeactivateTrace
id-iurInvokeTrace
                                                          ProcedureCode ::= 44
id-mBMSAttach
                                                          ProcedureCode ::= 45
                                                          ProcedureCode ::= 46
id-mBMSDetach
id-directInformationTransfer
                                                          ProcedureCode ··= 48
id-enhancedRelocation
                                                          ProcedureCode ::= 49
id-enhancedRelocationCancel
                                                          ProcedureCode ::= 50
id-enhancedRelocationSignallingTransfer
                                                          ProcedureCode ::= 51
id-enhancedRelocationRelease
                                                          ProcedureCode ::= 52
id-mBSFNMCCHInformation
                                                          ProcedureCode ::= 53
id-secondaryULFrequencyReporting
                                                          ProcedureCode ::= 54
id-secondaryULFrequencyUpdate
                                                          ProcedureCode ::= 55
__ *******************
-- Lists
__ *********************
maxCellSIB11OrSIB12
                                       INTEGER ::= 32
maxCellsMeas
                                       INTEGER ::= 8
maxRateMatching
                                       INTEGER ::= 256
maxNoOfDSCHs
                                       INTEGER ::= 10
                                       INTEGER ::= 10
maxNoOfDSCHsLCR
maxNoOfRB
                                       INTEGER ::= 32
maxNoOfUSCHs
                                       INTEGER ::= 10
maxNoOfUSCHsLCR
                                       INTEGER ::= 10
maxNrOfTFCs
                                       INTEGER ::= 1024
maxNrOfTFs
                                       INTEGER ::= 32
maxNrOfCCTrCHs
                                       INTEGER ::= 16
maxNrOfCCTrCHsLCR
                                       INTEGER ::= 16
maxNrOfDCHs
                                       INTEGER ::= 128
maxNrOfDL-Codes
                                       INTEGER ::= 8
maxNrOfDPCHs
                                       INTEGER ::= 240
maxNrOfDPCHsPerRL-1
                                       INTEGER ::= 239 -- maxNrofCCTrCH*maxNrOfULTs-1
maxNrOfDPCHsLCR
                                       INTEGER ::= 240
                                       INTEGER ::= 95 -- maxNrofCCTrCH*maxNrOfULTsLCR-1
maxNrOfDPCHsLCRPerRL-1
maxNrOfDPCHs768
                                       INTEGER ::= 480
maxNrOfDPCHs768PerRL-1
                                       INTEGER ::= 479
                                       INTEGER ::= 256
maxNrOfErrors
                                       INTEGER ::= 16
maxNrOfMACcshSDU-Length
maxNrOfMBMSServices
                                       INTEGER ::= 128
maxNrOfActiveMBMSServices
                                       INTEGER ::= 256
```

```
maxNrOfPoints
                                        INTEGER ::= 15
maxNrOfRLs
                                        INTEGER ::= 16
maxNrOfRLSets
                                        INTEGER ::= maxNrOfRLs
maxNrOfRLSets-1
                                        INTEGER ::= 15 -- maxNrOfRLSets - 1
maxNrOfRLs-1
                                        INTEGER ::= 15 -- maxNrOfRLs - 1
maxNrOfRLs-2
                                        INTEGER ::= 14 -- maxNrOfRLs - 2
maxNrOfUEs
                                        INTEGER ::= 4096
                                        INTEGER ::= 15
maxNrOfULTs
                                        INTEGER ::= 6
maxNrOfULTsLCR
                                        INTEGER ::= 15
maxNrOfDLTs
maxNrOfDLTsLCR
                                        INTEGER ::= 6
maxRNCinURA-1
                                        INTEGER ::= 15
maxTTI-Count
                                        INTEGER ::= 4
maxCTFC
                                        INTEGER ::= 16777215
maxNrOfNeighbouringRNCs
                                        INTEGER ::= 10
maxNrOfFDDNeighboursPerRNC
                                        INTEGER ::= 256
maxNrOfGSMNeighboursPerRNC
                                        INTEGER ::= 256
maxNrOfTDDNeighboursPerRNC
                                        INTEGER ::= 256
                                        INTEGER ::= 8
maxNrOfFACHs
maxNrOfLCRTDDNeighboursPerRNC
                                        INTEGER ::= 256
maxTBSEG
                                        INTEGER · · = 16
maxNrOfSCCPCHs
                                        INTEGER ::= 8
maxNrOfSCCPCHs768
                                        INTEGER ::= 16
maxTGPS
                                        INTEGER ::= 6
maxNrOfTS
                                        INTEGER ::= 15
maxNrOfLevels
                                        INTEGER ::= 256
maxNrOfTsLCR
                                        INTEGER ::= 6
maxNoSat.
                                        INTEGER ::= 16
maxNoGPSTypes
                                        INTEGER ::= 8
maxNrOfMeasNCell
                                        INTEGER ::= 96
maxNrOfMeasNCell-1
                                        INTEGER ::= 95
                                                         -- maxNrOfMeasNCell - 1
maxResetContext
                                        INTEGER ::= 250
maxResetContextGroup
                                        INTEGER ::= 32
maxNrOfHARQProc
                                        INTEGER ::= 8
maxNrOfHSSCCHCodes
                                        INTEGER ::= 4
maxNrOfHSSICHs
                                        INTEGER ::= 4
maxNrOfHSSICHs-1
                                        INTEGER ::= 3
maxNrOfMACdFlows
                                        INTEGER ::= 8
maxNrOfMACdFlows-1
                                        INTEGER ::= 7
                                                         -- maxNrOfMACdFlows - 1
maxNrOfMACdPDUSize
                                        INTEGER ::= 32
                                        INTEGER ::= 8
maxNrOfPDUIndexes
maxNrOfPDUIndexes-1
                                        INTEGER ::= 7
                                                         -- maxNrOfPDUIndexes - 1
maxNrOfPrioQueues
                                        INTEGER ::= 8
maxNrOfPrioOueues-1
                                                        -- maxNrOfPrioQueues - 1
                                        INTEGER ::= 7
maxNrOfSNAs
                                         INTEGER ::= 65536
maxNrOfSatAlmanac-maxNoSat
                                        INTEGER ::= 16
maxNrOfGERANSI
                                        INTEGER ::= 8
maxNrOfInterfaces
                                        INTEGER ::= 16
maxNrofSigSegERGHICH-1
                                        INTEGER ::= 39
maxNrOfCells
                                        INTEGER ::= 65536
maxNrOfAddFreq
                                        INTEGER ::= 8
maxNrOfCellsPerFreq
                                        INTEGER ::= 65536
                                        INTEGER ::= 7
maxNrOfEDCHMACdFlows-1
                                        INTEGER ::= 6
maxNrOfEDCH-HARO-PO-QUANTSTEPs
```

```
maxNrOfEDPCCH-PO-QUANTSTEPs
                                      INTEGER ::= 8
                                      INTEGER ::= 8
maxNrOfEDCHHAROProcesses2msEDCH
maxNrOfBits-MACe-PDU-non-scheduled
                                      INTEGER ::= 19982
maxNrOfRefETFCIs
                                      INTEGER ::= 8
maxNrOfRefETFCI-PO-QUANTSTEPs
                                      INTEGER ::= 29
maxNrOfEDCHMACdFlows
                                      INTEGER ::= 8
maxNoOfLogicalChannels
                                      INTEGER ::= 16 -- only maximum 15 can be used
maxNrOfRefBetas
                                      INTEGER ::= 8
maxNrOfEAGCHCodes
                                      INTEGER ::= 4
maxNrOfHS-DSCHTBSs
                                      INTEGER ::= 90
maxNrOfHS-DSCHTBSs-HS-SCCHless
                                      INTEGER ::= 4
maxHS-PDSCHCodeNrComp-1
                                      INTEGER ::= 15
maxNrOfEHICHCodes
                                      INTEGER ::= 4
maxGANSSSat.
                                      INTEGER ::= 64
                                      INTEGER ::= 8
maxNoGANSS
maxSqnType
                                      INTEGER ::= 8
maxNrOfBroadcastPLMNs
                                      INTEGER ::= 5
maxHSDPAFrequency
                                      INTEGER ::= 8
maxHSDPAFrequency-1
                                      INTEGER ::= 7
maxFrequencyinCell
                                      INTEGER ::= 12
maxFrequencyinCell-1
                                      INTEGER ::= 11
                                      INTEGER ::= 36
maxGANSSSatAlmanac
maxGANSSClockMod
                                      INTEGER ::= 4
maxNrOfEDCHRLs
                                      INTEGER ::= 4
maxEARFCN
                                      INTEGER ::= 65535
maxNrOfEUTRANeighboursPerRNC
                                      INTEGER ::= 256
maxNrOfMCCHMessages
                                      INTEGER ::= 5
maxNrOfMBMSL3
                                      INTEGER ::= 64
                                      INTEGER ::= 256
maxNrOfEDCHMACdFlowsLCR
maxNrOfEDCHMACdFlowsLCR-1
                                      INTEGER ::= 255
                                      INTEGER ::= 256
maxNrOfPreconfiguredNeighbours
maxNrOfHSDSCH-1
                                      INTEGER ::= 32
maxNrOfHSDSCH
                                      INTEGER ::= 33
maxGANSS-1
                                      INTEGER ::= 7
maxlengthMBMSconcatservlists
                                      INTEGER ::= 96
maxNoOfTBSs-Mapping-HS-DSCH-SPS
                                      INTEGER ::= 4
maxNoOfTBSs-Mapping-HS-DSCH-SPS-1
                                      INTEGER ::= 3
maxNoOfHS-DSCH-TBSsLCR
                                      INTEGER ::= 64
maxNoOfRepetition-Period-LCR
                                      INTEGER ::= 4
maxNoOfRepetitionPeriod-SPS-LCR-1
                                      INTEGER ::= 3
maxNoOf-HS-SICH-SPS
                                      INTEGER ::= 4
maxNoOf-HS-SICH-SPS-1
                                      INTEGER ::= 3
maxNoOfNon-HS-SCCH-Assosiated-HS-SICH
                                      INTEGER ::= 4
maxNrOfEDCH-1
                                      INTEGER ::= 32
maxNrOfDCHMeasurementOccasionPatternSequence
                                              INTEGER ::= 6
  *******************
-- IEs
__ **********************
```

```
id-AllowedQueuingTime
                                                                             ProtocolIE-ID ::= 4
id-Allowed-Rate-Information
                                                                             ProtocolIE-ID ::= 42
id-AntennaColocationIndicator
                                                                             ProtocolIE-ID ::= 309
id-BindingID
                                                                             ProtocolIE-ID ::= 5
id-C-ID
                                                                             ProtocolIE-ID ::= 6
id-C-RNTI
                                                                             ProtocolIE-ID ::= 7
id-Cell-Capacity-Class-Value
                                                                             ProtocolIE-ID ::= 303
                                                                             ProtocolIE-ID ::= 8
id-CN-CS-DomainIdentifier
                                                                             ProtocolIE-ID ::= 9
id-CN-PS-DomainIdentifier
                                                                             ProtocolIE-ID ::= 10
id-Cause
                                                                             ProtocolIE-ID ::= 11
id-CoverageIndicator
                                                                             ProtocolIE-ID ::= 310
id-CriticalityDiagnostics
                                                                             ProtocolIE-ID ::= 20
id-ContextInfoItem-Reset
                                                                             ProtocolIE-ID ::= 211
id-ContextGroupInfoItem-Reset
                                                                             ProtocolIE-ID ::= 515
id-D-RNTT
                                                                             ProtocolIE-ID ::= 21
id-D-RNTI-ReleaseIndication
                                                                             ProtocolIE-ID ::= 22
id-DCHs-to-Add-FDD
                                                                             ProtocolIE-ID ::= 26
id-DCHs-to-Add-TDD
                                                                             ProtocolIE-ID ::= 27
id-DCH-DeleteList-RL-ReconfPrepFDD
                                                                             ProtocolIE-ID ::= 30
id-DCH-DeleteList-RL-ReconfPrepTDD
                                                                             ProtocolIE-ID ::= 31
id-DCH-DeleteList-RL-ReconfRqstFDD
                                                                             ProtocolIE-ID ::= 32
id-DCH-DeleteList-RL-ReconfRqstTDD
                                                                             ProtocolIE-ID ::= 33
id-DCH-FDD-Information
                                                                             ProtocolIE-ID ::= 34
id-DCH-TDD-Information
                                                                             ProtocolIE-ID ::= 35
id-FDD-DCHs-to-Modify
                                                                             ProtocolIE-ID ::= 39
id-TDD-DCHs-to-Modify
                                                                             ProtocolIE-ID ::= 40
id-DCH-InformationResponse
                                                                             ProtocolIE-ID ::= 43
id-DCH-Rate-InformationItem-RL-CongestInd
                                                                             ProtocolIE-ID ::= 38
id-DL-CCTrCH-InformationAddItem-RL-ReconfPrepTDD
                                                                             ProtocolIE-ID ::= 44
id-DL-CCTrCH-InformationListIE-RL-ReconfReadyTDD
                                                                             ProtocolIE-ID ::= 45
id-DL-CCTrCH-InformationDeleteItem-RL-ReconfRqstTDD
                                                                             ProtocolIE-ID ::= 46
id-DL-CCTrCH-InformationItem-RL-SetupRgstTDD
                                                                             ProtocolIE-ID ::= 47
id-DL-CCTrCH-InformationListIE-PhyChReconfRgstTDD
                                                                             ProtocolIE-ID ::= 48
id-DL-CCTrCH-InformationListIE-RL-AdditionRspTDD
                                                                             ProtocolIE-ID ::= 49
id-DL-CCTrCH-InformationListIE-RL-SetupRspTDD
                                                                             ProtocolIE-ID ::= 50
id-DL-CCTrCH-InformationAddList-RL-ReconfPrepTDD
                                                                             ProtocolIE-ID ::= 51
id-DL-CCTrCH-InformationDeleteList-RL-ReconfRgstTDD
                                                                             ProtocolIE-ID ::= 52
id-DL-CCTrCH-InformationList-RL-SetupRgstTDD
                                                                             ProtocolIE-ID ::= 53
id-FDD-DL-CodeInformation
                                                                             ProtocolIE-ID ::= 54
id-DL-DPCH-Information-RL-ReconfPrepFDD
                                                                             ProtocolIE-ID ::= 59
id-DL-DPCH-Information-RL-SetupRqstFDD
                                                                             ProtocolIE-ID ::= 60
id-DL-DPCH-Information-RL-ReconfRqstFDD
                                                                             ProtocolIE-ID ::= 61
id-DL-DPCH-InformationItem-PhyChReconfRqstTDD
                                                                             ProtocolIE-ID ::= 62
id-DL-DPCH-InformationItem-RL-AdditionRspTDD
                                                                             ProtocolIE-ID ::= 63
id-DL-DPCH-InformationItem-RL-SetupRspTDD
                                                                             ProtocolIE-ID ::= 64
id-DL-DPCH-TimingAdjustment
                                                                             ProtocolIE-ID ::= 278
id-DLReferencePower
                                                                             ProtocolIE-ID ::= 67
id-DLReferencePowerList-DL-PC-Rast
                                                                             ProtocolIE-ID ::= 68
id-DL-ReferencePowerInformation-DL-PC-Rgst
                                                                             ProtocolIE-ID ::= 69
id-DPC-Mode
                                                                             ProtocolIE-ID ::= 12
                                                                             ProtocolIE-ID ::= 70
id-DRXCycleLengthCoefficient
id-DedicatedMeasurementObjectType-DM-Fail-Ind
                                                                             ProtocolIE-ID ::= 470
id-DedicatedMeasurementObjectType-DM-Fail
                                                                             ProtocolIE-ID ::= 471
```

| id-DedicatedMeasurementObjectType-DM-Rprt | ProtocolIE-ID ::= 71 |
|--|-----------------------|
| id-DedicatedMeasurementObjectType-DM-Rqst | ProtocolIE-ID ::= 72 |
| id-DedicatedMeasurementObjectType-DM-Rsp | ProtocolIE-ID ::= 73 |
| id-DedicatedMeasurementType | ProtocolIE-ID ::= 74 |
| id-FACH-InfoForUESelectedS-CCPCH-CTCH-ResourceRspFDD | ProtocolIE-ID ::= 82 |
| id-FACH-InfoForUESelectedS-CCPCH-CTCH-ResourceRspTDD | ProtocolIE-ID ::= 83 |
| id-Guaranteed-Rate-Information | ProtocolIE-ID ::= 41 |
| id-IMSI | ProtocolIE-ID ::= 84 |
| id-HCS-Prio | ProtocolIE-ID ::= 311 |
| id-L3-Information | ProtocolIE-ID ::= 85 |
| id-AdjustmentPeriod | ProtocolIE-ID ::= 90 |
| id-MaxAdjustmentStep | ProtocolIE-ID ::= 91 |
| id-MeasurementFilterCoefficient | ProtocolIE-ID ::= 92 |
| id-MessageStructure | ProtocolIE-ID ::= 57 |
| id-MeasurementID | ProtocolIE-ID ::= 93 |
| id-Neighbouring-GSM-CellInformation | ProtocolIE-ID ::= 13 |
| id-Neighbouring-UMTS-CellInformationItem | ProtocolIE-ID ::= 95 |
| id-NRT-Load-Information-Value | ProtocolIE-ID ::= 305 |
| id-NRT-Load-Information-Value-IncrDecrThres | ProtocolIE-ID ::= 306 |
| id-PagingArea-PagingRqst | ProtocolIE-ID ::= 102 |
| id-FACH-FlowControlInformation | ProtocolIE-ID ::= 103 |
| id-PartialReportingIndicator | ProtocolIE-ID ::= 472 |
| id-Permanent-NAS-UE-Identity | ProtocolIE-ID ::= 17 |
| id-PowerAdjustmentType | ProtocolIE-ID ::= 107 |
| id-RANAP-RelocationInformation | ProtocolIE-ID ::= 109 |
| id-RL-Information-PhyChReconfRqstFDD | ProtocolIE-ID ::= 110 |
| id-RL-Information-PhyChReconfRqstTDD | ProtocolIE-ID ::= 111 |
| id-RL-Information-RL-AdditionRqstFDD | ProtocolIE-ID ::= 112 |
| id-RL-Information-RL-AdditionRqstTDD | ProtocolIE-ID ::= 113 |
| id-RL-Information-RL-DeletionRqst | ProtocolIE-ID ::= 114 |
| id-RL-Information-RL-FailureInd | ProtocolIE-ID ::= 115 |
| id-RL-Information-RL-ReconfPrepFDD | ProtocolIE-ID ::= 116 |
| id-RL-Information-RL-RestoreInd | ProtocolIE-ID ::= 117 |
| id-RL-Information-RL-SetupRqstFDD | ProtocolIE-ID ::= 118 |
| id-RL-Information-RL-SetupRqstTDD | ProtocolIE-ID ::= 119 |
| id-RL-InformationItem-RL-CongestInd | ProtocolIE-ID ::= 55 |
| id-RL-InformationItem-DM-Rprt | ProtocolIE-ID ::= 120 |
| id-RL-InformationItem-DM-Rqst | ProtocolIE-ID ::= 121 |
| id-RL-InformationItem-DM-Rsp | ProtocolIE-ID ::= 122 |
| id-RL-InformationItem-RL-PreemptRequiredInd | ProtocolIE-ID ::= 2 |
| id-RL-InformationItem-RL-SetupRqstFDD | ProtocolIE-ID ::= 123 |
| id-RL-InformationList-RL-CongestInd | ProtocolIE-ID ::= 56 |
| id-RL-InformationList-RL-AdditionRqstFDD | ProtocolIE-ID ::= 124 |
| id-RL-InformationList-RL-DeletionRqst | ProtocolIE-ID ::= 125 |
| id-RL-InformationList-RL-PreemptRequiredInd | ProtocolIE-ID ::= 1 |
| id-RL-InformationList-RL-ReconfPrepFDD | ProtocolIE-ID ::= 126 |
| id-RL-InformationResponse-RL-AdditionRspTDD | ProtocolIE-ID ::= 127 |
| id-RL-InformationResponse-RL-ReconfReadyTDD | ProtocolIE-ID ::= 128 |
| id-RL-InformationResponse-RL-SetupRspTDD | ProtocolIE-ID ::= 129 |
| id-RL-InformationResponseItem-RL-AdditionRspFDD | ProtocolIE-ID ::= 130 |
| id-RL-InformationResponseItem-RL-ReconfReadyFDD | ProtocolIE-ID ::= 131 |
| id-RL-InformationResponseItem-RL-ReconfRspFDD | ProtocolIE-ID ::= 132 |
| id-RL-InformationResponseItem-RL-SetupRspFDD | ProtocolIE-ID ::= 133 |
| id-RL-InformationResponseList-RL-AdditionRspFDD | ProtocolIE-ID ::= 134 |
| | |

```
id-RL-InformationResponseList-RL-ReconfReadyFDD
                                                                             ProtocolIE-ID ::= 135
id-RL-InformationResponseList-RL-ReconfRspFDD
                                                                             ProtocolIE-ID ::= 136
id-RL-InformationResponse-RL-ReconfRspTDD
                                                                             ProtocolIE-ID ::= 28
id-RL-InformationResponseList-RL-SetupRspFDD
                                                                             ProtocolIE-ID ::= 137
id-RL-ReconfigurationFailure-RL-ReconfFail
                                                                             ProtocolIE-ID ::= 141
id-RL-Set-InformationItem-DM-Rprt
                                                                             ProtocolIE-ID ::= 143
id-RL-Set-InformationItem-DM-Rgst
                                                                             ProtocolIE-ID ::= 144
id-RL-Set-InformationItem-DM-Rsp
                                                                             ProtocolIE-ID ::= 145
id-RI-Set-Information-RI-FailureInd
                                                                             ProtocolIE-ID ::= 146
id-RL-Set-Information-RL-RestoreInd
                                                                             ProtocolIE-ID ::= 147
id-RL-Set-Successful-InformationItem-DM-Fail
                                                                             ProtocolIE-ID ::= 473
id-RL-Set-Unsuccessful-InformationItem-DM-Fail
                                                                             ProtocolIE-ID ::= 474
id-RL-Set-Unsuccessful-InformationItem-DM-Fail-Ind
                                                                             ProtocolIE-ID ::= 475
id-RL-Successful-InformationItem-DM-Fail
                                                                             ProtocolIE-ID ::= 476
id-RL-Unsuccessful-InformationItem-DM-Fail
                                                                             ProtocolIE-ID ::= 477
id-RI.-IInsuccessful-InformationItem-DM-Fail-Ind
                                                                             ProtocolIE-ID ::= 478
id-ReportCharacteristics
                                                                             ProtocolIE-ID ::= 152
id-Reporting-Object-RL-FailureInd
                                                                             ProtocolIE-ID ::= 153
id-Reporing-Object-RL-RestoreInd
                                                                             ProtocolIE-ID ::= 154
id-RT-Load-Value
                                                                             ProtocolIE-ID ::= 307
id-RT-Load-Value-IncrDecrThres
                                                                             ProtocolIE-ID ::= 308
id-S-RNTT
                                                                             ProtocolIE-ID ::= 155
id-ResetIndicator
                                                                             ProtocolIE-ID ::= 244
id-RNC-ID
                                                                             ProtocolIE-ID ::= 245
id-SAT
                                                                             ProtocolIE-ID ::= 156
id-SRNC-ID
                                                                             ProtocolIE-ID ::= 157
id-SuccessfulRL-InformationResponse-RL-AdditionFailureFDD
                                                                             ProtocolIE-ID ::= 159
id-SuccessfulRL-InformationResponse-RL-SetupFailureFDD
                                                                             ProtocolIE-ID ::= 160
id-TransportBearerID
                                                                             ProtocolIE-ID ::= 163
id-TransportBearerRequestIndicator
                                                                             ProtocolIE-ID ::= 164
id-TransportLayerAddress
                                                                             ProtocolIE-ID ::= 165
id-TypeOfError
                                                                             ProtocolIE-ID ::= 140
id-UC-TD
                                                                             ProtocolIE-ID ::= 166
id-UL-CCTrCH-AddInformation-RL-ReconfPrepTDD
                                                                             ProtocolIE-ID ::= 167
id-UL-CCTrCH-InformationAddList-RL-ReconfPrepTDD
                                                                             ProtocolIE-ID ::= 169
id-UL-CCTrCH-InformationItem-RL-SetupRqstTDD
                                                                             ProtocolIE-ID ::= 171
id-UL-CCTrCH-InformationList-RL-SetupRqstTDD
                                                                             ProtocolIE-ID ::= 172
id-UL-CCTrCH-InformationListIE-PhyChReconfRgstTDD
                                                                             ProtocolIE-ID ::= 173
id-UL-CCTrCH-InformationListIE-RL-AdditionRspTDD
                                                                             ProtocolIE-ID ::= 174
id-UL-CCTrCH-InformationListIE-RL-ReconfReadyTDD
                                                                             ProtocolIE-ID ::= 175
id-UL-CCTrCH-InformationListIE-RL-SetupRspTDD
                                                                             ProtocolIE-ID ::= 176
id-UL-DPCH-Information-RL-ReconfPrepFDD
                                                                             ProtocolIE-ID ::= 177
id-UL-DPCH-Information-RL-ReconfRqstFDD
                                                                             ProtocolIE-ID ::= 178
id-UL-DPCH-Information-RL-SetupRgstFDD
                                                                             ProtocolIE-ID ::= 179
id-UL-DPCH-InformationItem-PhvChReconfRgstTDD
                                                                             ProtocolIE-ID ::= 180
id-UL-DPCH-InformationItem-RL-AdditionRspTDD
                                                                             ProtocolIE-ID ::= 181
id-UL-DPCH-InformationItem-RL-SetupRspTDD
                                                                             ProtocolIE-ID ::= 182
id-UL-DPCH-InformationAddListIE-RL-ReconfReadvTDD
                                                                             ProtocolIE-ID ::= 183
id-UL-SIRTarget
                                                                             ProtocolIE-ID ::= 184
id-URA-Information
                                                                             ProtocolIE-ID ::= 185
id-UnsuccessfulRL-InformationResponse-RL-AdditionFailureFDD
                                                                             ProtocolIE-ID ::= 188
id-UnsuccessfulRL-InformationResponse-RL-SetupFailureFDD
                                                                             ProtocolIE-ID ::= 189
id-UnsuccessfulRL-InformationResponse-RL-SetupFailureTDD
                                                                             ProtocolIE-ID ::= 190
id-Active-Pattern-Sequence-Information
                                                                             ProtocolIE-ID ::= 193
```

| id-AdjustmentRatio | ProtocolIE-ID ::= 194 |
|--|---|
| id-CauseLevel-RL-AdditionFailureFDD | ProtocolIE-ID ::= 197 |
| id-CauseLevel-RL-AdditionFailureTDD | ProtocolIE-ID ::= 198 |
| id-CauseLevel-RL-ReconfFailure | ProtocolIE-ID ::= 199 |
| id-CauseLevel-RL-SetupFailureFDD | ProtocolIE-ID ::= 200 |
| id-CauseLevel-RL-SetupFailureTDD | ProtocolIE-ID ::= 201 |
| id-DL-CCTrCH-InformationDeleteItem-RL-ReconfPrepTDD | ProtocolIE-ID ::= 205 |
| id-DL-CCTrCH-InformationModifyItem-RL-ReconfPrepTDD | ProtocolIE-ID ::= 206 |
| id-DL-CCTrCH-InformationModifyItem-RL-ReconfRqstTDD | ProtocolIE-ID ::= 207 |
| id-DL-CCTrCH-InformationDeleteList-RL-ReconfPrepTDD | ProtocolIE-ID ::= 208 |
| id-DL-CCTrCH-InformationModifyList-RL-ReconfPrepTDD | ProtocolIE-ID ::= 209 |
| id-DL-CCTrCH-InformationModifyList-RL-ReconfRqstTDD | ProtocolIE-ID ::= 210 |
| id-DL-DPCH-InformationAddListIE-RL-ReconfReadyTDD | ProtocolIE-ID ::= 212 |
| id-DL-DPCH-InformationDeleteListIE-RL-ReconfReadyTDD | ProtocolIE-ID ::= 213 |
| id-DL-DPCH-InformationModifyListIE-RL-ReconfReadyTDD | ProtocolIE-ID ::= 214 |
| id-DSCHs-to-Add-TDD | ProtocolIE-ID ::= 215 |
| id-Unused-ProtocolIE-ID-216 | ProtocolIE-ID ::= 216 |
| id-DSCH-DeleteList-RL-ReconfPrepTDD | ProtocolIE-ID ::= 217 |
| id-Unused-ProtocolIE-ID-218 | ProtocolIE-ID ::= 218 |
| id-Unused-ProtocolIE-ID-219 | ProtocolIE-ID ::= 219 |
| id-DSCH-InformationListIE-RL-AdditionRspTDD | ProtocolIE-ID ::= 220 |
| id-DSCH-InformationListIEs-RL-SetupRspTDD | ProtocolIE-ID ::= 221 |
| id-DSCH-TDD-Information | ProtocolIE-ID ::= 222 |
| id-Unused-ProtocolIE-ID-223 | ProtocolIE-ID ::= 223 |
| id-Unused-ProtocolIE-ID-226 | ProtocolIE-ID ::= 226 |
| id-DSCH-ModifyList-RL-ReconfPrepTDD | ProtocolIE-ID ::= 227 |
| id-Unused-ProtocolIE-ID-228 | ProtocolIE-ID ::= 228 |
| id-Unused-ProtocolIE-ID-324 | ProtocolIE-ID ::= 324 |
| id-Unused-ProtocolIE-ID-229 | ProtocolIE-ID ::= 229 |
| id-DSCHToBeAddedOrModifiedList-RL-ReconfReadyTDD | ProtocolIE-ID ::= 230 |
| id-Unused-ProtocolIE-ID-29 | ProtocolIE-ID ::= 29 |
| id-Unused-ProtocolIE-ID-225 | ProtocolIE-ID ::= 225 |
| id-GA-Cell | ProtocolIE-ID ::= 232 |
| id-GA-CellAdditionalShapes | ProtocolIE-ID ::= 3 |
| id-Unused-ProtocolIE-ID-246 | ProtocolIE-ID ::= 246 |
| id-Transmission-Gap-Pattern-Sequence-Information | ProtocolIE-ID ::= 255 |
| id-UL-CCTrCH-DeleteInformation-RL-ReconfPrepTDD | ProtocolIE-ID ::= 256 |
| id-UL-CCTrCH-ModifyInformation-RL-ReconfPrepTDD | ProtocolIE-ID ::= 257 |
| id-UL-CCTrCH-InformationModifyItem-RL-ReconfRgstTDD | ProtocolIE-ID ::= 258 |
| id-UL-CCTrCH-InformationDeleteList-RL-ReconfPrepTDD | ProtocolIE-ID ::= 259 |
| id-UL-CCTrCH-InformationModifyList-RL-ReconfPrepTDD | ProtocolIE-ID ::= 260 |
| id-UL-CCTrCH-InformationModifyList-RL-ReconfRgstTDD | ProtocolIE-ID ::= 261 |
| id-UL-CCTrCH-InformationDeleteItem-RL-ReconfRqstTDD | ProtocolIE-ID ::= 262 |
| id-UL-CCTrCH-InformationDeleteList-RL-ReconfragstTDD | ProtocolIE-ID ::= 263 |
| id-UL-DPCH-InformationDeleteListIE-RL-ReconfReadyTDD | ProtocolIE-ID ::= 264 |
| id-UL-DPCH-InformationModifyListIE-RL-ReconfReadyTDD | ProtocolIE-ID ::= 265 |
| id-UnsuccessfulRL-InformationResponse-RL-AdditionFailureTDD | ProtocolIE-ID ::= 265 |
| id-USCHs-to-Add | ProtocolIE-ID ::= 266 ProtocolIE-ID ::= 267 |
| id-USCH-DeleteList-RL-ReconfPrepTDD | ProtocoliE-ID ::= 267 ProtocolIE-ID ::= 268 |
| id voor transpirationist D. 2 ddition 2 cmpp | |
| id-USCH-InformationListIE-RL-AdditionRspTDD | ProtocolIE-ID ::= 269 ProtocolIE-ID ::= 270 |
| id-USCH-InformationListIEs-RL-SetupRspTDD id-USCH-Information | ProtocoliE-ID ::= 270 ProtocolIE-ID ::= 271 |
| | |
| id-USCH-ModifyList-RL-ReconfPrepTDD | ProtocolIE-ID ::= 272 |
| id-USCHToBeAddedOrModifiedList-RL-ReconfReadyTDD | ProtocolIE-ID ::= 273 |
| | |

| id-DL-Physical-Channel-Information-RL-SetupRqstTDD | ProtocolIE-ID ::= 274 |
|--|---|
| id-UL-Physical-Channel-Information-RL-SetupRqstTDD | ProtocolIE-ID ::= 275 |
| id-ClosedLoopMode1-SupportIndicator | ProtocolIE-ID ::= 276 |
| id-Unused-ProtocolIE-ID-277 | ProtocolIE-ID ::= 277 |
| id-STTD-SupportIndicator | ProtocolIE-ID ::= 279 |
| id-CFNReportingIndicator | ProtocolIE-ID ::= 14 |
| id-CNOriginatedPage-PagingRqst | ProtocolIE-ID ::= 23 |
| id-InnerLoopDLPCStatus | ProtocolIE-ID ::= 24 |
| id-PropagationDelay | ProtocolIE-ID ::= 25 |
| id-RxTimingDeviationForTA | ProtocolIE-ID ::= 36 |
| id-timeSlot-ISCP | ProtocolIE-ID ::= 37 |
| id-CCTrCH-InformationItem-RL-FailureInd | ProtocolIE-ID ::= 15 |
| id-CCTrCH-InformationItem-RL-RestoreInd | ProtocolIE-ID ::= 16 |
| id-CommonMeasurementAccuracy | ProtocolIE-ID ::= 280 |
| id-CommonMeasurementObjectType-CM-Rprt | ProtocolIE-ID ::= 281 |
| id-CommonMeasurementObjectType-CM-Rqst | ProtocolIE-ID ::= 282 |
| id-CommonMeasurementObjectType-CM-Rsp | ProtocolIE-ID ::= 283 |
| id-CommonMeasurementType | ProtocolIE-ID ::= 284 |
| id-CongestionCause | ProtocolIE-ID ::= 18 |
| id-SFN | ProtocolIE-ID ::= 285 |
| id-SFNReportingIndicator | ProtocolIE-ID ::= 286 |
| id-InformationExchangeID | ProtocolIE-ID ::= 287 |
| id-InformationExchangeObjectType-InfEx-Rprt | ProtocolIE-ID ::= 288 |
| id-InformationExchangeObjectType-InfEx-Rqst | ProtocolIE-ID ::= 289 |
| id-InformationExchangeObjectType-InfEx-Rsp | ProtocolIE-ID ::= 290 |
| id-InformationReportCharacteristics | ProtocolIE-ID ::= 291 |
| id-InformationType | ProtocolIE-ID ::= 292 |
| id-neighbouring-LCR-TDD-CellInformation | ProtocolIE-ID ::= 58 |
| id-DL-Timeslot-ISCP-LCR-Information-RL-SetupRqstTDD | ProtocolIE-ID ::= 65 |
| id-RL-LCR-InformationResponse-RL-SetupRspTDD | ProtocolIE-ID ::= 66 |
| id-UL-CCTrCH-LCR-InformationListIE-RL-SetupRspTDD | ProtocolIE-ID ::= 75 |
| id-UL-DPCH-LCR-InformationItem-RL-SetupRspTDD | ProtocolIE-ID ::= 76 |
| id-DL-CCTrCH-LCR-InformationListIE-RL-SetupRspTDD | ProtocolIE-ID ::= 77 |
| id-DL-DPCH-LCR-InformationItem-RL-SetupRspTDD | ProtocolIE-ID ::= 78 |
| id-DSCH-LCR-InformationListIEs-RL-SetupRspTDD | ProtocolIE-ID ::= 79 |
| id-USCH-LCR-InformationListIEs-RL-SetupRspTDD | ProtocolIE-ID ::= 80 |
| id-DL-Timeslot-ISCP-LCR-Information-RL-AdditionRgstTDD | ProtocolIE-ID ::= 81 |
| id-RL-LCR-InformationResponse-RL-AdditionRspTDD | ProtocolIE-ID ::= 86 |
| id-UL-CCTrCH-LCR-InformationListIE-RL-AdditionRspTDD | ProtocolIE-ID ::= 87 |
| id-UL-DPCH-LCR-InformationItem-RL-AdditionRspTDD | ProtocolIE-ID ::= 88 |
| id-DL-CCTrCH-LCR-InformationListIE-RL-AdditionRspTDD | ProtocolIE-ID ::= 89 |
| id-DL-DPCH-LCR-InformationItem-RL-AdditionRspTDD | ProtocolIE-ID ::= 94 |
| id-DSCH-LCR-InformationListIEs-RL-AdditionRspTDD | ProtocolIE-ID ::= 96 |
| id-USCH-LCR-InformationListIEs-RL-AdditionRspTDD | ProtocolIE-ID ::= 97 |
| id-UL-DPCH-LCR-InformationAddListIE-RL-ReconfReadyTDD | ProtocolIE-ID ::= 98 |
| id-UL-Timeslot-LCR-InformationModifyList-RL-ReconfReadyTDD | ProtocolIE-ID ::= 100 |
| id-DL-DPCH-LCR-InformationAddListIE-RL-ReconfReadyTDD | ProtocolIE-ID ::= 101 |
| id-DL-Timeslot-LCR-InformationModifyList-RL-ReconfReadyTDD | ProtocolIE-ID ::= 104 |
| id-UL-Timeslot-LCR-InformationList-PhyChReconfRqstTDD | ProtocolIE-ID ::= 104 |
| id-DL-Timeslot-LCR-InformationList-PhyChReconfRqstTDD | ProtocolIE-ID ::= 106 |
| id-timeSlot-ISCP-LCR-List-DL-PC-Rgst-TDD | ProtocolIE-ID ::= 106 |
| id-TSTD-Support-Indicator-RL-SetupRgstTDD | ProtocolIE-ID ::= 139 |
| id-RestrictionStateIndicator | ProtocolIE-ID ::= 139 |
| id-Load-Value | ProtocolIE-ID ::= 142 ProtocolIE-ID ::= 233 |
| TA DOMA VALUE | 11000001111-110 233 |
| | |

| id-Load-Value-IncrDecrThres | ProtocolIE-ID ::= 234 |
|--|---|
| id-OnModification | ProtocolIE-ID ::= 235 |
| id-Received-Total-Wideband-Power-Value | ProtocolIE-ID ::= 236 |
| id-Received-Total-Wideband-Power-Value-IncrDecrThres | ProtocolIE-ID ::= 237 |
| id-SFNSFNMeasurementThresholdInformation | ProtocolIE-ID ::= 238 |
| id-Transmitted-Carrier-Power-Value | ProtocolIE-ID ::= 239 |
| id-Transmitted-Carrier-Power-Value-IncrDecrThres | ProtocolIE-ID ::= 240 |
| ${	t id}	ext{-TUTRANGPSMeasurementThresholdInformation}$ | ProtocolIE-ID ::= 241 |
| id-UL-Timeslot-ISCP-Value | ProtocolIE-ID ::= 242 |
| id-UL-Timeslot-ISCP-Value-IncrDecrThres | ProtocolIE-ID ::= 243 |
| id-Rx-Timing-Deviation-Value-LCR | ProtocolIE-ID ::= 293 |
| id-DPC-Mode-Change-SupportIndicator | ProtocolIE-ID ::= 19 |
| id-Unused-ProtocolIE-ID-247 | ProtocolIE-ID ::= 247 |
| id-Unused-ProtocolIE-ID-295 | ProtocolIE-ID ::= 295 |
| id-PrimaryCCPCH-RSCP-RL-ReconfPrepTDD | ProtocolIE-ID ::= 202 |
| id-DL-TimeSlot-ISCP-Info-RL-ReconfPrepTDD | ProtocolIE-ID ::= 203 |
| id-DL-Timeslot-ISCP-LCR-Information-RL-ReconfPrepTDD | ProtocolIE-ID ::= 204 |
| id-DSCH-RNTI | ProtocolIE-ID ::= 249 |
| id-DL-PowerBalancing-Information | ProtocolIE-ID ::= 296 |
| id-DL-PowerBalancing-ActivationIndicator | ProtocolIE-ID ::= 297 |
| id-DL-PowerBalancing-UpdatedIndicator | ProtocolIE-ID ::= 298 |
| id-DL-ReferencePowerInformation | ProtocolIE-ID ::= 299 |
| id-Enhanced-PrimaryCPICH-EcNo | ProtocolIE-ID ::= 224 |
| id-IPDL-TDD-ParametersLCR | ProtocolIE-ID ::= 252 |
| id-CellCapabilityContainer-FDD | ProtocolIE-ID ::= 300 |
| id-CellCapabilityContainer-TDD | ProtocolIE-ID ::= 301 |
| id-CellCapabilityContainer-TDD-LCR | ProtocolIE-ID ::= 302 |
| id-RL-Specific-DCH-Info | ProtocolIE-ID ::= 317 |
| ${\tt id-RL-ReconfigurationRequestFDD-RL-InformationList}$ | ProtocolIE-ID ::= 318 |
| id-RL-ReconfigurationRequestFDD-RL-Information-IEs | ProtocolIE-ID ::= 319 |
| id-RL-ReconfigurationRequestTDD-RL-Information | ProtocolIE-ID ::= 321 |
| id-CommonTransportChannelResourcesInitialisationNotRequired | ProtocolIE-ID ::= 250 |
| id-DelayedActivation | ProtocolIE-ID ::= 312 |
| id-DelayedActivationList-RL-ActivationCmdFDD | ProtocolIE-ID ::= 313 |
| id-DelayedActivationInformation-RL-ActivationCmdFDD | ProtocolIE-ID ::= 314 |
| id-DelayedActivationList-RL-ActivationCmdTDD | ProtocolIE-ID ::= 315 |
| id-DelayedActivationInformation-RL-ActivationCmdTDD | ProtocolIE-ID ::= 316 |
| id-neighbouringTDDCellMeasurementInformationLCR | ProtocolIE-ID ::= 251 |
| id-UL-SIR-Target-CCTrCH-InformationItem-RL-SetupRspTDD | ProtocolIE-ID ::= 150 |
| id-UL-SIR-Target-CCTrCH-LCR-InformationItem-RL-SetupRspTDD | ProtocolIE-ID ::= 151 |
| id-PrimCCPCH-RSCP-DL-PC-RgstTDD | ProtocolIE-ID ::= 451 |
| id-HSDSCH-FDD-Information | ProtocolIE-ID ::= 452 |
| id-HSDSCH-FDD-Information-Response | ProtocolIE-ID ::= 453 |
| id-HSDSCH-FDD-Update-Information | ProtocolIE-ID ::= 466 |
| id-HSDSCH-Information-to-Modify | ProtocolIE-ID ::= 456 |
| id-HSDSCHMacdFlowSpecificInformationList-RL-PreemptRequiredInd | ProtocolIE-ID ::= 516 |
| id-HSDSCHMacdFlowSpecificInformationItem-RL-PreemptRequiredInd | ProtocolIE-ID ::= 517 |
| id-HSDSCH-RNTI | ProtocolIE-ID ::= 457 |
| id-HSDSCH-TDD-Information | ProtocolIE-ID ::= 458 |
| id-HSDSCH-TDD-Information-Response | ProtocolIE-ID ::= 459 |
| id-HSDSCH-TDD-Update-Information | ProtocolIE-ID ::= 467 |
| id-HSPDSCH-RL-ID | ProtocoliE-ID ::= 467 ProtocoliE-ID ::= 463 |
| id-HSDSCH-MACdFlows-to-Add | ProtocoliE-ID ::= 463 ProtocoliE-ID ::= 531 |
| id-HSDSCH-MACdFlows-to-Delete | ProtocolIE-ID ::= 531 |
| | 120000111 12 332 |

| id-Angle-Of-Arrival-Value-LCR | ProtocolIE-ID ::= 148 |
|---|---|
| id-TrafficClass | ProtocolIE-ID ::= 158 |
| id-Unused-ProtocolIE-ID-248 | ProtocolIE-ID ::= 248 |
| id-Unused-ProtocolIE-ID-253 | ProtocolIE-ID ::= 253 |
| id-PDSCH-RL-ID | ProtocolIE-ID ::= 323 |
| id-TimeSlot-RL-SetupRspTDD | ProtocolIE-ID ::= 325 |
| id-GERAN-Cell-Capability | ProtocolIE-ID ::= 468 |
| id-GERAN-Classmark | ProtocolIE-ID ::= 469 |
| id-DSCH-InitialWindowSize | ProtocolIE-ID ::= 480 |
| id-UL-Synchronisation-Parameters-LCR | ProtocolIE-ID ::= 464 |
| id-SNA-Information | ProtocolIE-ID ::= 479 |
| id-MAChs-ResetIndicator | ProtocolIE-ID ::= 465 |
| id-TDD-DL-DPCH-TimeSlotFormatModifyItem-LCR-RL-ReconfReadyTDD | ProtocolIE-ID ::= 481 |
| id-TDD-UL-DPCH-TimeSlotFormatModifyItem-LCR-RL-ReconfReadyTDD | ProtocolIE-ID ::= 482 |
| id-TDD-TPC-UplinkStepSize-LCR-RL-SetupRqstTDD | ProtocolIE-ID ::= 483 |
| id-UL-CCTrCH-InformationList-RL-AdditionRqstTDD | ProtocolIE-ID ::= 484 |
| id-UL-CCTrCH-InformationItem-RL-AdditionRqstTDD | ProtocolIE-ID ::= 485 |
| id-DL-CCTrCH-InformationList-RL-AdditionRqstTDD | ProtocolIE-ID ::= 486 |
| id-DL-CCTrCH-InformationItem-RL-AdditionRqstTDD | ProtocolIE-ID ::= 487 |
| id-TDD-TPC-UplinkStepSize-InformationAdd-LCR-RL-ReconfPrepTDD | ProtocolIE-ID ::= 488 |
| id-TDD-TPC-UplinkStepSize-InformationModify-LCR-RL-ReconfPrepTDD | ProtocolIE-ID ::= 489 |
| id-TDD-TPC-DownlinkStepSize-InformationAdd-RL-ReconfPrepTDD | ProtocolIE-ID ::= 490 |
| id-TDD-TPC-DownlinkStepSize-InformationModify-RL-ReconfPrepTDD | ProtocolIE-ID ::= 491 |
| id-UL-TimingAdvanceCtrl-LCR | ProtocolIE-ID ::= 492 |
| id-HSPDSCH-Timeslot-InformationList-PhyChReconfRqstTDD | ProtocolIE-ID ::= 493 |
| id-HSPDSCH-Timeslot-InformationListLCR-PhyChReconfRgstTDD | ProtocolIE-ID ::= 494 |
| id-HS-SICH-Reception-Quality | ProtocolIE-ID ::= 495 |
| id-HS-SICH-Reception-Quality-Measurement-Value | ProtocolIE-ID ::= 496 |
| id-HSSICH-Info-DM-Rprt | ProtocolIE-ID ::= 497 |
| id-HSSICH-Info-DM-Rqst | ProtocolIE-ID ::= 498 |
| id-HSSICH-Info-DM | ProtocolIE-ID ::= 499 |
| id-CCTrCH-Maximum-DL-Power-RL-SetupRspTDD | ProtocolIE-ID ::= 500 |
| id-CCTrCH-Minimum-DL-Power-RL-SetupRspTDD | ProtocolIE-ID ::= 501 |
| id-CCTrCH-Maximum-DL-Power-RL-AdditionRspTDD | ProtocolIE-ID ::= 502 |
| id-CCTrCH-Minimum-DL-Power-RL-AdditionRspTDD | ProtocolIE-ID ::= 503 |
| id-CCTrCH-Maximum-DL-Power-RL-ReconfReadyTDD | ProtocolIE-ID ::= 504 |
| id-CCTrCH-Minimum-DL-Power-RL-ReconfReadyTDD | ProtocolIE-ID ::= 505 |
| id-Maximum-DL-Power-TimeslotLCR-InformationModifyItem-RL-ReconfReadyTDD | ProtocolIE-ID ::= 506 |
| id-Minimum-DL-Power-TimeslotLCR-InformationModifyItem-RL-ReconfReadyTDD | ProtocolIE-ID ::= 506 ProtocolIE-ID ::= 507 |
| id-DL-CCTrCH-InformationList-RL-ReconfRspTDD | ProtocolIE-ID ::= 508 |
| id-DL-DPCH-InformationModifyItem-LCR-RL-ReconfRspTDD | ProtocolIE-ID ::= 509 |
| id-Maximum-DL-Power-TimeslotLCR-InformationItem | ProtocolIE-ID ::= 509 |
| id-Minimum-DL-Power-TimeslotLCR-InformationItem | ProtocolIE-ID ::= 510 |
| id-TDD-Support-8PSK | ProtocolIE-ID ::= 511 |
| id-TDD-support-orsk id-TDD-maxNrDLPhysicalchannels | ProtocolIE-ID ::= 512 ProtocolIE-ID ::= 513 |
| id-ExtendedGSMCellIndividualOffset | ProtocolIE-ID ::= 513 ProtocolIE-ID ::= 514 |
| | |
| id-RL-ParameterUpdateIndicationFDD-RL-InformationList | ProtocolIE-ID ::= 518 |
| id-Primary-CPICH-Usage-For-Channel-Estimation | ProtocolIE-ID ::= 519 |
| id-Secondary-CPICH-Information | ProtocolIE-ID ::= 520 |
| id-Secondary-CPICH-Information-Change | ProtocolIE-ID ::= 521 |
| id-Unused-ProtocolIE-ID-522 | ProtocolIE-ID ::= 522 |
| id-Unused-ProtocolIE-ID-523 | ProtocolIE-ID ::= 523 |
| id-RL-ParameterUpdateIndicationFDD-RL-Information-Item | ProtocolIE-ID ::= 524 |
| id-Phase-Reference-Update-Indicator | ProtocolIE-ID ::= 525 |
| | |

| id-Unidirectional-DCH-Indicator | ProtocolIE-ID ::= 526 |
|--|-----------------------|
| id-RL-Information-RL-ReconfPrepTDD | ProtocolIE-ID ::= 527 |
| id-Multiple-RL-InformationResponse-RL-ReconfReadyTDD | ProtocolIE-ID ::= 528 |
| id-RL-ReconfigurationResponseTDD-RL-Information | ProtocolIE-ID ::= 529 |
| id-Satellite-Almanac-Information-ExtItem | ProtocolIE-ID ::= 530 |
| id-HSDSCH-Information-to-Modify-Unsynchronised | ProtocolIE-ID ::= 533 |
| id-TnlQos | ProtocolIE-ID ::= 534 |
| id-RTLoadValue | ProtocolIE-ID ::= 535 |
| id-NRTLoadInformationValue | ProtocolIE-ID ::= 536 |
| id-CellPortionID | ProtocolIE-ID ::= 537 |
| id-UpPTSInterferenceValue | ProtocolIE-ID ::= 538 |
| id-PrimaryCCPCH-RSCP-Delta | ProtocolIE-ID ::= 539 |
| id-UEMeasurementType | ProtocolIE-ID ::= 540 |
| id-UEMeasurementTimeslotInfoHCR | ProtocolIE-ID ::= 541 |
| id-UEMeasurementTimeslotInfoLCR | ProtocolIE-ID ::= 542 |
| id-UEMeasurementReportCharacteristics | ProtocolIE-ID ::= 543 |
| id-UEMeasurementParameterModAllow | ProtocolIE-ID ::= 544 |
| id-UEMeasurementValueInformation | ProtocolIE-ID ::= 545 |
| id-InterfacesToTraceItem | ProtocolIE-ID ::= 546 |
| id-ListOfInterfacesToTrace | ProtocolIE-ID ::= 547 |
| id-TraceDepth | ProtocolIE-ID ::= 548 |
| id-TraceRecordingSessionReference | ProtocolIE-ID ::= 549 |
| id-TraceReference | ProtocolIE-ID ::= 550 |
| id-UEIdentity | ProtocolIE-ID ::= 551 |
| id-NACC-Related-Data | ProtocolIE-ID ::= 552 |
| id-GSM-Cell-InfEx-Rqst | ProtocolIE-ID ::= 553 |
| id-MeasurementRecoveryBehavior | ProtocolIE-ID ::= 554 |
| id-MeasurementRecoveryReportingIndicator | ProtocolIE-ID ::= 555 |
| id-MeasurementRecoverySupportIndicator | ProtocolIE-ID ::= 556 |
| id-DL-DPCH-Power-Information-RL-ReconfPrepFDD | ProtocolIE-ID ::= 557 |
| id-F-DPCH-Information-RL-ReconfPrepFDD | ProtocolIE-ID ::= 558 |
| id-F-DPCH-Information-RL-SetupRqstFDD | ProtocolIE-ID ::= 559 |
| id-MBMS-Bearer-Service-List | ProtocolIE-ID ::= 560 |
| id-MBMS-Bearer-Service-List-InfEx-Rsp | ProtocolIE-ID ::= 561 |
| id-Active-MBMS-Bearer-ServiceFDD | ProtocolIE-ID ::= 562 |
| id-Active-MBMS-Bearer-ServiceTDD | ProtocolIE-ID ::= 563 |
| id-Old-URA-ID | ProtocolIE-ID ::= 564 |
| id-UE-State | ProtocolIE-ID ::= 568 |
| id-URA-ID | ProtocolIE-ID ::= 569 |
| id-HARQ-Preamble-Mode | ProtocolIE-ID ::= 571 |
| id-SynchronisationIndicator | ProtocolIE-ID ::= 572 |
| id-UL-DPDCHIndicatorEDCH | ProtocolIE-ID ::= 573 |
| id-EDPCH-Information | ProtocolIE-ID ::= 574 |
| id-RL-Specific-EDCH-Information | ProtocolIE-ID ::= 575 |
| id-EDCH-RL-Indication | ProtocolIE-ID ::= 576 |
| id-EDCH-FDD-Information | ProtocolIE-ID ::= 577 |
| id-EDCH-RLSet-Id | ProtocolIE-ID ::= 578 |
| id-Serving-EDCHRL-Id | ProtocolIE-ID ::= 579 |
| id-EDCH-FDD-DL-ControlChannelInformation | ProtocolIE-ID ::= 580 |
| id-EDCH-FDD-InformationResponse | ProtocolIE-ID ::= 581 |
| id-EDCH-MACdFlows-To-Add | ProtocolIE-ID ::= 582 |
| id-EDCH-FDD-Information-To-Modify | ProtocolIE-ID ::= 583 |
| id-EDCH-MACdFlows-To-Delete | ProtocolIE-ID ::= 584 |
| id-EDPCH-Information-RLReconfRequest-FDD | ProtocolIE-ID ::= 585 |
| | |

```
id-EDCH-MacdFlowSpecificInformationList-RL-PreemptRequiredInd
                                                                             ProtocolIE-ID ::= 586
id-EDCH-MacdFlowSpecificInformationItem-RL-PreemptRequiredInd
                                                                             ProtocolIE-ID ::= 587
id-EDCH-MacdFlowSpecificInformationList-RL-CongestInd
                                                                             ProtocolIE-ID ::= 588
id-EDCH-MacdFlowSpecificInformationItem-RL-CongestInd
                                                                             ProtocolIE-ID ::= 589
id-MBMS-Bearer-Service-Full-Address
                                                                             ProtocolIE-ID ::= 590
id-Initial-DL-DPCH-TimingAdjustment
                                                                             ProtocolIE-ID ::= 591
id-Initial-DL-DPCH-TimingAdjustment-Allowed
                                                                             ProtocolIE-ID ::= 592
                                                                             ProtocolIE-ID ::= 593
id-User-Plane-Congestion-Fields-Inclusion
id-HARO-Preamble-Mode-Activation-Indicator
                                                                             ProtocolIE-ID ::= 594
id-multiple-DedicatedMeasurementValueList-TDD-DM-Rsp
                                                                             ProtocolIE-ID ::= 595
id-multiple-DedicatedMeasurementValueList-LCR-TDD-DM-Rsp
                                                                             ProtocolIE-ID ::= 596
id-ProvidedInformation
                                                                             ProtocolIE-ID ::= 597
id-Active-MBMS-Bearer-ServiceFDD-PFL
                                                                             ProtocolIE-ID ::= 598
id-Active-MBMS-Bearer-ServiceTDD-PFL
                                                                             ProtocolIE-ID ::= 599
id-FrequencyBandIndicator
                                                                             ProtocolIE-ID ::= 600
id-Serving-cell-change-CFN
                                                                             ProtocolIE-ID ::= 601
id-HS-DSCH-serving-cell-change-information
                                                                             ProtocolIE-ID ::= 602
id-HS-DSCH-serving-cell-change-informationResponse
                                                                             ProtocolIE-ID ::= 603
id-E-DCH-Serving-cell-change-informationResponse
                                                                             ProtocolIE-ID ::= 604
id-secondary-LCR-CCPCH-Info-TDD
                                                                             ProtocolIE-ID ::= 605
id-E-DCH-FDD-Update-Information
                                                                             ProtocolIE-ID ::= 606
id-Inter-Frequency-Cell-List
                                                                             ProtocolIE-ID ::= 607
id-Inter-Frequency-Cell-Information
                                                                             ProtocolIE-ID ::= 608
id-multiple-HSSICHMeasurementValueList-TDD-DM-Rsp
                                                                             ProtocolIE-ID ::= 609
id-TDD-Support-PLCCH
                                                                             ProtocolIE-ID ::= 610
id-PLCCH-Information-UL-TimeslotLCR-Info
                                                                             ProtocolIE-ID ::= 611
id-PLCCH-Information-PhyChReconfRgstTDD
                                                                             ProtocolIE-ID ::= 612
id-TDD768-maxNrDLPhysicalchannelsTS
                                                                             ProtocolIE-ID ::= 613
id-RL-InformationResponse-RL-AdditionRspTDD768
                                                                             ProtocolIE-ID ::= 614
id-UL-CCTrCH-InformationListIE-RL-AdditionRspTDD768
                                                                             ProtocolIE-ID ::= 615
id-DL-CCTrCH-InformationListIE-RL-AdditionRspTDD768
                                                                             ProtocolIE-ID ::= 616
id-UL-DPCH-InformationItem-RL-AdditionRspTDD768
                                                                             ProtocolIE-ID ::= 617
id-DL-DPCH-InformationItem-RL-AdditionRspTDD768
                                                                             ProtocolIE-ID ::= 618
id-UL-DPCH-InformationAddListIE-RL-ReconfReadyTDD768
                                                                             ProtocolIE-ID ::= 619
id-UL-Timeslot-InformationModifyList-RL-ReconfReadyTDD768
                                                                             ProtocolIE-ID ::= 620
id-DL-DPCH-InformationAddListIE-RL-ReconfReadvTDD768
                                                                             ProtocolIE-ID ::= 621
id-DL-Timeslot-InformationModifyList-RL-ReconfReadyTDD768
                                                                             ProtocolIE-ID ::= 622
id-secondary-CCPCH-Info-RL-ReconfReadyTDD768
                                                                             ProtocolIE-ID ::= 623
id-hSSCCH-TDD-Specific-InfoList-Response768
                                                                             ProtocolIE-ID ::= 624
id-hSPDSCH-TDD-Specific-InfoList-Response768
                                                                             ProtocolIE-ID ::= 625
id-HSPDSCH-Timeslot-InformationList-PhyChReconfRqstTDD768
                                                                             ProtocolIE-ID ::= 626
id-UL-Timeslot-InformationList-PhyChReconfRgstTDD768
                                                                             ProtocolIE-ID ::= 627
id-DL-Timeslot-InformationList-PhyChReconfRgstTDD768
                                                                             ProtocolIE-ID ::= 628
id-CellCapabilityContainer-TDD768
                                                                             ProtocolIE-ID ::= 629
id-multiple-DedicatedMeasurementValueList-TDD768-DM-Rsp
                                                                             ProtocolIE-ID ::= 630
id-neighbouringTDDCellMeasurementInformation768
                                                                             ProtocolIE-ID ::= 631
id-UEMeasurementTimeslotInfo768
                                                                             ProtocolIE-ID ::= 632
id-Rx-Timing-Deviation-Value-768
                                                                             ProtocolIE-ID ::= 633
id-UEMeasurementValueTransmittedPowerList768
                                                                             ProtocolIE-ID ::= 634
id-UEMeasurementValueTimeslotISCPList768
                                                                             ProtocolIE-ID ::= 635
id-RL-InformationResponse-RL-SetupRspTDD768
                                                                             ProtocolIE-ID ::= 636
id-UL-CCTrCH-InformationListIE-RL-SetupRspTDD768
                                                                             ProtocolIE-ID ::= 637
id-DL-CCTrCH-InformationListIE-RL-SetupRspTDD768
                                                                             ProtocolIE-ID ::= 638
id-UL-DPCH-InformationItem-RL-SetupRspTDD768
                                                                             ProtocolIE-ID ::= 639
```

| id-DL-DPCH-InformationItem-RL-SetupRspTDD768 | ProtocolIE-ID ::= 640 |
|---|-----------------------|
| id-TDD768-minimumSpreadingFactor-UL | ProtocolIE-ID ::= 641 |
| id-TDD768-minimumSpreadingFactor-DL | ProtocolIE-ID ::= 642 |
| id-TDD768-maxNrDLPhysicalchannels | ProtocolIE-ID ::= 643 |
| id-DL-DPCH-InformationDeleteList768-RL-ReconfReadyTDD | ProtocolIE-ID ::= 644 |
| id-DPCH-ID768-DM-Rsp | ProtocolIE-ID ::= 645 |
| id-DPCH-ID768-DM-Rqst | ProtocolIE-ID ::= 646 |
| id-DPCH-ID768-DM-Rprt | ProtocolIE-ID ::= 647 |
| id-EDPCH-Information-RLAdditionReq-FDD | ProtocolIE-ID ::= 648 |
| id-HSDSCH-Configured-Indicator | ProtocolIE-ID ::= 649 |
| id-RxTimingDeviationForTAext | ProtocolIE-ID ::= 650 |
| id-RxTimingDeviationForTA768 | ProtocolIE-ID ::= 651 |
| id-Rx-Timing-Deviation-Value-ext | ProtocolIE-ID ::= 652 |
| id-E-DCH-PowerOffset-for-SchedulingInfo | ProtocolIE-ID ::= 653 |
| id-TrCH-SrcStatisticsDescr | ProtocolIE-ID ::= 654 |
| id-E-DCH-Information | ProtocolIE-ID ::= 655 |
| id-E-DCH-Serving-RL-ID | ProtocolIE-ID ::= 656 |
| id-E-DCH-Information-Reconfig | ProtocolIE-ID ::= 657 |
| id-E-DCH-Information-Response | ProtocolIE-ID ::= 658 |
| id-E-DCH-768-Information | ProtocolIE-ID ::= 659 |
| id-E-DCH-768-Information-Reconfig | ProtocolIE-ID ::= 660 |
| id-E-DCH-768-Information-Response | ProtocolIE-ID ::= 661 |
| id-ExtendedPropagationDelay | ProtocolIE-ID ::= 662 |
| id-Extended-Round-Trip-Time-Value | ProtocolIE-ID ::= 663 |
| id-AlternativeFormatReportingIndicator | ProtocolIE-ID ::= 664 |
| id-DCH-Indicator-For-E-DCH-HSDPA-Operation | ProtocolIE-ID ::= 665 |
| id-E-RGCH-E-HICH-ChannelisationCodeValidityIndicator | ProtocolIE-ID ::= 666 |
| id-E-DCH-Minimum-Set-E-TFCIValidityIndicator | ProtocolIE-ID ::= 667 |
| id-Fast-Reconfiguration-Mode | ProtocolIE-ID ::= 668 |
| id-Fast-Reconfiguration-Permission | ProtocolIE-ID ::= 669 |
| id-Continuous-Packet-Connectivity-DTX-DRX-Information | ProtocolIE-ID ::= 670 |
| id-Continuous-Packet-Connectivity-HS-SCCH-Less-Information | ProtocolIE-ID ::= 671 |
| id-Continuous-Packet-Connectivity-HS-SCCH-Less-Information-Response | ProtocolIE-ID ::= 672 |
| id-CPC-Information | ProtocolIE-ID ::= 673 |
| id-MIMO-InformationResponse | ProtocolIE-ID ::= 675 |
| id-E-DCH-LCR-Information | ProtocolIE-ID ::= 677 |
| id-E-DCH-LCR-Information-Reconfig | ProtocolIE-ID ::= 678 |
| id-E-DCH-LCR-Information-Response | ProtocolIE-ID ::= 679 |
| id-HS-PDSCH-Code-Change-Grant | ProtocolIE-ID ::= 680 |
| id-HS-PDSCH-Code-Change-Indicator | ProtocolIE-ID ::= 681 |
| id-Extended-SRNC-ID | ProtocolIE-ID ::= 682 |
| id-Extended-RNC-ID | ProtocolIE-ID ::= 683 |
| id-SixtyfourQAM-DL-SupportIndicator | ProtocolIE-ID ::= 684 |
| id-Enhanced-FACH-Support-Indicator | ProtocolIE-ID ::= 685 |
| id-Enhanced-FACH-Information-ResponseFDD | ProtocolIE-ID ::= 686 |
| id-HSDSCH-MACdPDUSizeFormat | ProtocolIE-ID ::= 690 |
| id-MaximumMACdPDU-SizeExtended | ProtocolIE-ID ::= 691 |
| id-F-DPCH-SlotFormat | ProtocolIE-ID ::= 692 |
| id-F-DPCH-SlotFormatSupportRequest | ProtocolIE-ID ::= 693 |
| id-eDCH-MACdFlow-Retransmission-Timer-LCR | ProtocolIE-ID ::= 694 |
| id-Max-UE-DTX-Cycle | ProtocolIE-ID ::= 695 |
| id-GANSS-Common-Data | ProtocolIE-ID ::= 699 |
| id-GANSS-Information | ProtocolIE-ID ::= 700 |
| id-GANSS-Generic-Data | ProtocolIE-ID ::= 701 |
| | |

| $\verb id-TUTRANGANSSMeasurementThresholdInformation $ | ProtocolIE-ID ::= 702 |
|---|---|
| id-TUTRANGANSSMeasurementValueInformation | ProtocolIE-ID ::= 703 |
| id-Ext-Reference-E-TFCI-PO | ProtocolIE-ID ::= 705 |
| id-Ext-Max-Bits-MACe-PDU-non-scheduled | ProtocolIE-ID ::= 706 |
| id-HARQ-MemoryPartitioningInfoExtForMIMO | ProtocolIE-ID ::= 707 |
| id-MIMO-ActivationIndicator | ProtocolIE-ID ::= 708 |
| id-MIMO-Mode-Indicator | ProtocolIE-ID ::= 709 |
| id-MIMO-N-M-Ratio | ProtocolIE-ID ::= 710 |
| id-TransportBearerNotSetupIndicator | ProtocolIE-ID ::= 711 |
| id-TransportBearerNotRequestedIndicator | ProtocolIE-ID ::= 712 |
| id-PowerControlGAP | ProtocolIE-ID ::= 713 |
| id-UARFCNforNt | ProtocolIE-ID ::= 714 |
| id-LCRTDD-uplink-Physical-Channel-Capability | ProtocolIE-ID ::= 715 |
| id-number-Of-Supported-Carriers | ProtocolIE-ID ::= 716 |
| id-HSSICH-SIRTarget | ProtocolIE-ID ::= 717 |
| id-HSSICH-TPC-StepSize | ProtocolIE-ID ::= 718 |
| id-tSN-Length | ProtocolIE-ID ::= 719 |
| id-HS-SICH-ID-Extension | ProtocolIE-ID ::= 720 |
| id-HSSICH-Info-DM-Rqst-Extension | ProtocolIE-ID ::= 721 |
| id-multipleFreq-HSPDSCH-InformationList-ResponseTDDLCR | ProtocolIE-ID ::= 722 |
| id-multicarrier-number | ProtocolIE-ID ::= 723 |
| id-UPPCHPositionLCR | ProtocolIE-ID ::= 724 |
| id-UpPCH-InformationList-LCRTDD | ProtocolIE-ID ::= 725 |
| id-UpPCH-InformationItem-LCRTDD | ProtocolIE-ID ::= 726 |
| id-Multiple-PLMN-List | ProtocolIE-ID ::= 727 |
| id-UE-Capabilities-Info | ProtocolIE-ID ::= 728 |
| id-FrameOffset | ProtocolIE-ID ::= 729 |
| id-ChipOffset | ProtocolIE-ID ::= 730 |
| id-Enhanced-PCH-Capability | ProtocolIE-ID ::= 731 |
| id-SixteenQAM-UL-Operation-Indicator | ProtocolIE-ID ::= 732 |
| id-E-TFCI-Boost-Information | ProtocolIE-ID ::= 733 |
| id-SixtyfourQAM-UsageAllowedIndicator | ProtocolIE-ID ::= 734 |
| id-SixtyfourQAM-DL-UsageIndicator | ProtocolIE-ID ::= 735 |
| id-Default-Serving-Grant-in-DTX-Cycle2 | ProtocolIE-ID ::= 736 |
| id-E-DPDCH-PowerInterpolation | ProtocolIE-ID ::= 737 |
| id-Extended-E-DCH-LCRTDD-PhysicalLayerCategory | ProtocolIE-ID ::= 738 |
| id-E-DCH-MACdPDUSizeFormat | ProtocolIE-ID ::= 739 |
| id-Continuous-Packet-Connectivity-HS-SCCH-Less-Deactivate-Indicator | ProtocolIE-ID ::= 740 |
| id-E-DCH-DL-Control-Channel-Change-Information | ProtocolIE-ID ::= 740 ProtocolIE-ID ::= 741 |
| id-E-DCH-DL-Control-Channel-Grant-Information | ProtocolIE-ID ::= 741 ProtocolIE-ID ::= 742 |
| id-MaximumNumber-Of-Retransmission-For-SchedulingInfo-LCRTDD | ProtocolIE-ID ::= 742 ProtocolIE-ID ::= 743 |
| id-E-DCH-RetransmissionTimer-For-SchedulingInfo-LCRTDD | ProtocolIE-ID ::= 743 ProtocolIE-ID ::= 744 |
| id-E-PUCH-PowerControlGAP | ProtocoliE-ID ::= 744 ProtocoliE-ID ::= 745 |
| | |
| id-HSDSCH-TBSizeTableIndicator | ProtocolIE-ID ::= 746 |
| id-UE-with-enhanced-HS-SCCH-support-indicator | ProtocolIE-ID ::= 747 |
| id-DGANSS-Corrections-Req | ProtocolIE-ID ::= 748 |
| id-E-AGCH-Table-Choice | ProtocolIE-ID ::= 749 |
| id-RANAP-EnhancedRelocationInformationRequest | ProtocolIE-ID ::= 750 |
| id-RANAP-EnhancedRelocationInformationResponse | ProtocolIE-ID ::= 751 |
| id-Common-EDCH-MAC-d-Flow-Specific-InformationFDD | ProtocolIE-ID ::= 752 |
| id-Common-EDCH-Support-Indicator | ProtocolIE-ID ::= 753 |
| id-E-RNTI | ProtocolIE-ID ::= 754 |
| id-Released-CN-Domain | ProtocolIE-ID ::= 755 |
| id-MBMS-Bearer-Service-in-MBMS-Cell-InfEx-Rqst | ProtocolIE-ID ::= 756 |
| | |

| id-MBMS-Bearer-Service-in-MBMS-Cell-InfEx-Rsp | ProtocolIE-ID ::= 757 |
|---|-----------------------|
| id-MBMS-Bearer-Service-in-MBMS-Cell-InfEx-Rprt | ProtocolIE-ID ::= 758 |
| id-MBMS-Cell-InfEx-Rqst | ProtocolIE-ID ::= 759 |
| id-MBMS-Cell-InfEx-Rsp | ProtocolIE-ID ::= 760 |
| id-MBMS-Cell-InfEx-Rprt | ProtocolIE-ID ::= 761 |
| id-Counting-Information | ProtocolIE-ID ::= 762 |
| id-Transmission-Mode-Information | ProtocolIE-ID ::= 763 |
| id-MBMS-Neighbouring-Cell-Information | ProtocolIE-ID ::= 764 |
| id-MBMS-RLC-Sequence-Number-Information | ProtocolIE-ID ::= 765 |
| id-RLC-Sequence-Number | ProtocolIE-ID ::= 766 |
| id-Neighbouring-E-UTRA-CellInformation | ProtocolIE-ID ::= 767 |
| id-MBSFN-Cluster-Identity | ProtocolIE-ID ::= 769 |
| id-MCCH-Configuration-Info | ProtocolIE-ID ::= 770 |
| id-MCCH-Message-List | ProtocolIE-ID ::= 771 |
| id-MBSFN-Scheduling-Transmission-Time-Interval-Info-List | ProtocolIE-ID ::= 772 |
| id-GANSS-Time-ID | ProtocolIE-ID ::= 773 |
| id-GANSS-AddIonoModelReq | ProtocolIE-ID ::= 774 |
| id-GANSS-EarthOrientParaReq | ProtocolIE-ID ::= 775 |
| id-GANSS-AddNavigationModelsReq | ProtocolIE-ID ::= 776 |
| id-GANSS-AddUTCModelsReq | ProtocolIE-ID ::= 777 |
| id-GANSS-AuxInfoReq | ProtocolIE-ID ::= 778 |
| id-GANSS-SBAS-ID | ProtocolIE-ID ::= 779 |
| id-GANSS-ID | ProtocolIE-ID ::= 780 |
| id-GANSS-Additional-Ionospheric-Model | ProtocolIE-ID ::= 781 |
| id-GANSS-Earth-Orientation-Parameters | ProtocolIE-ID ::= 782 |
| id-GANSS-Additional-Time-Models | ProtocolIE-ID ::= 783 |
| id-GANSS-Additional-Navigation-Models | ProtocolIE-ID ::= 784 |
| id-GANSS-Additional-UTC-Models | ProtocolIE-ID ::= 785 |
| id-GANSS-Auxiliary-Information | ProtocolIE-ID ::= 786 |
| id-MinimumReducedE-DPDCH-GainFactor | ProtocolIE-ID ::= 787 |
| id-Enhanced-FACH-Information-ResponseLCR | ProtocolIE-ID ::= 788 |
| id-Common-EDCH-MAC-d-Flow-Specific-InformationLCR | ProtocolIE-ID ::= 789 |
| id-HSDSCH-PreconfigurationSetup | ProtocolIE-ID ::= 790 |
| id-HSDSCH-PreconfigurationInfo | ProtocolIE-ID ::= 791 |
| id-NoOfTargetCellHS-SCCH-Order | ProtocolIE-ID ::= 792 |
| id-EnhancedHSServingCC-Abort | ProtocolIE-ID ::= 793 |
| id-Additional-HS-Cell-Information-RL-Setup | ProtocolIE-ID ::= 794 |
| id-Additional-HS-Cell-Information-Response | ProtocolIE-ID ::= 795 |
| id-Additional-HS-Cell-Information-RL-Addition | ProtocolIE-ID ::= 796 |
| id-Additional-HS-Cell-Change-Information-Response | ProtocolIE-ID ::= 797 |
| id-Additional-HS-Cell-Information-RL-Reconf-Prep | ProtocolIE-ID ::= 798 |
| id-Additional-HS-Cell-Information-RL-Reconf-Req | ProtocolIE-ID ::= 799 |
| id-Additional-HS-Cell-RL-Reconf-Response | ProtocolIE-ID ::= 800 |
| id-Additional-HS-Cell-Information-RL-Param-Upd | ProtocolIE-ID ::= 801 |
| id-Secondary-Serving-Cell-List | ProtocolIE-ID ::= 802 |
| id-MultiCarrier-HSDSCH-Physical-Layer-Category | ProtocolIE-ID ::= 803 |
| id-IdleIntervalInformation | ProtocolIE-ID ::= 804 |
| id-NeedforIdleInterval | ProtocolIE-ID ::= 805 |
| id-IdleIntervalConfigurationIndicator | ProtocolIE-ID ::= 806 |
| id-ContinuousPacketConnectivity-DRX-InformationLCR | ProtocolIE-ID ::= 807 |
| id-ContinuousPacketConnectivity-DRX-Information-ResponseLCR | ProtocolIE-ID ::= 808 |
| id-E-AGCH-UE-Inactivity-Monitor-Threshold | ProtocolIE-ID ::= 809 |
| id-CPC-InformationLCR | ProtocolIE-ID ::= 810 |
| id-E-DCH-Semi-PersistentScheduling-Information-LCR | ProtocolIE-ID ::= 811 |
| | |

```
id-HS-DSCH-Semi-PersistentScheduling-Information-LCR
                                                                             ProtocolIE-ID ::= 812
id-HS-DSCH-Semi-PersistentScheduling-Information-ResponseLCR
                                                                             ProtocolIE-ID ::= 813
id-E-DCH-Semi-PersistentScheduling-Information-ResponseLCR
                                                                             ProtocolIE-ID ::= 814
id-MIMO-SFMode-For-HSPDSCHDualStream
                                                                             ProtocolIE-ID ::= 815
id-MIMO-SFMode-Supported-For-HSPDSCHDualStream
                                                                             ProtocolIE-ID ::= 816
id-MIMO-ReferenceSignal-InformationListLCR
                                                                             ProtocolIE-ID ::= 817
id-GANSS-alm-keplerianNAVAlmanac
                                                                             ProtocolIE-ID ::= 818
id-GANSS-alm-keplerianReducedAlmanac
                                                                             ProtocolIE-ID ::= 819
id-GANSS-alm-keplerianMidiAlmanac
                                                                             ProtocolIE-ID ::= 820
id-GANSS-alm-keplerianGLONASS
                                                                             ProtocolIE-ID ::= 821
id-GANSS-alm-ecefSBASAlmanac
                                                                             ProtocolIE-ID ::= 822
id-DL-RLC-PDU-Size-Format
                                                                             ProtocolIE-ID ::= 823
id-MACes-Maximum-Bitrate-LCR
                                                                             ProtocolIE-ID ::= 824
id-Single-Stream-MIMO-ActivationIndicator
                                                                             ProtocolIE-ID ::= 825
id-Single-Stream-MIMO-Mode-Indicator
                                                                             ProtocolIE-ID ::= 826
id-Dual-Band-Secondary-Serving-Cell-List
                                                                             ProtocolIE-ID ::= 827
id-UE-AggregateMaximumBitRate
                                                                             ProtocolIE-ID ::= 828
id-power-offset-for-S-CPICH-for-MIMO
                                                                             ProtocolIE-ID ::= 829
id-power-offset-for-S-CPICH-for-MIMO-Request-Indicator
                                                                             ProtocolIE-ID ::= 830
id-UE-SupportIndicatorExtension
                                                                             ProtocolIE-ID ::= 831
id-ActivationInformation
                                                                             ProtocolIE-ID ::= 835
id-CellPortionLCRID
                                                                             ProtocolIE-ID ::= 836
id-Additional-EDCH-Cell-Information-RL-Setup-Req
                                                                             ProtocolIE-ID ::= 837
id-Additional-EDCH-Cell-Information-Response
                                                                             ProtocolIE-ID ::= 838
id-Additional-EDCH-Cell-Information-RL-Add-Req
                                                                             ProtocolIE-ID ::= 839
id-Additional-EDCH-Cell-Information-Response-RLAdd
                                                                             ProtocolIE-ID ::= 840
id-Additional-EDCH-Cell-Information-RL-Reconf-Prep
                                                                             ProtocolIE-ID ::= 841
id-Additional-EDCH-Cell-Information-RL-Reconf-Reg
                                                                             ProtocolIE-ID ::= 842
id-Additional-EDCH-Cell-Information-RL-Param-Upd
                                                                             ProtocolIE-ID ::= 843
id-Additional-EDCH-Preconfiguration-Information
                                                                             ProtocolIE-ID ::= 844
id-MulticellEDCH-Information
                                                                             ProtocolIE-ID ::= 845
id-Additional-EDCH-Cell-Information-ResponseRLReconf
                                                                             ProtocolIE-ID ::= 854
id-EDCH-Indicator
                                                                             ProtocolIE-ID ::= 855
id-DiversityMode
                                                                             ProtocolIE-ID ::= 856
id-TransmitDiversitvIndicator
                                                                             ProtocolIE-ID ::= 857
id-NonCellSpecificTxDiversity
                                                                             ProtocolIE-ID ::= 858
id-CellCapabilityContainerExtension-FDD
                                                                             ProtocolIE-ID ::= 859
id-HSDSCH-Physical-Layer-Category
                                                                             ProtocolIE-ID ::= 860
id-E-RNTI-For-FACH
                                                                             ProtocolIE-ID ::= 861
id-H-RNTI-For-FACH
                                                                             ProtocolIE-ID ::= 862
id-RNTI-Allocation-Indicator
                                                                             ProtocolIE-ID ::= 863
id-UE-AggregateMaximumBitRate-Enforcement-Indicator
                                                                             ProtocolIE-ID ::= 864
id-DCH-MeasurementOccasion-Information
                                                                             ProtocolIE-ID ::= 865
id-DCH-MeasurementType-Indicator
                                                                             ProtocolIE-ID ::= 866
id-Out-of-Sychronization-Window
                                                                             ProtocolIE-ID ::= 867
id-MulticellEDCH-RL-SpecificInformation
                                                                             ProtocolIE-ID ::= 868
                                                                             ProtocolIE-ID ::= 869
id-DGNSS-ValidityPeriod
id-TS0-HS-PDSCH-Indication-LCR
                                                                             ProtocolIE-ID ::= 870
id-UE-TS0-CapabilityLCR
                                                                             ProtocolIE-ID ::= 871
id-Non-Serving-RL-Preconfig-Info
                                                                             ProtocolIE-ID ::= 872
id-Non-Serving-RL-Preconfig-Setup
                                                                             ProtocolIE-ID ::= 873
id-Non-Serving-RL-Preconfig-Removal
                                                                             ProtocolIE-ID ::= 874
id-Additional-E-DCH-Non-Serving-RL-Preconfiguration-Setup
                                                                             ProtocolIE-ID ::= 875
id-Additional-E-DCH-New-non-serving-RL-E-DCH-FDD-DL-Control-Channel-InfoList
                                                                                 ProtocolIE-ID ::= 876
```

ETSI TS 125 423 V9.4.0 (2010-10)

id-CellListValidityIndicator

ProtocolIE-ID ::= 877

END

9.3.7 Container Definitions

```
-- Container definitions
__ **********************
RNSAP-Containers {
itu-t (0) identified-organization (4) etsi (0) mobileDomain (0)
umts-Access (20) modules (3) rnsap (1) version1 (1) rnsap-Containers (5) }
DEFINITIONS AUTOMATIC TAGS ::=
BEGIN
   ****************
-- IE parameter types from other modules.
__ *******************
IMPORTS
   maxPrivateIEs,
   maxProtocolExtensions,
   maxProtocolIEs,
   Criticality,
   Presence,
   PrivateIE-ID,
   ProtocolIE-ID
FROM RNSAP-CommonDataTypes;
  *****************
-- Class Definition for Protocol IEs
__ ********************
RNSAP-PROTOCOL-IES ::= CLASS {
   &id
               ProtocolIE-ID
                                        UNIQUE,
   &criticality
                     Criticality,
   &Value,
   &presence
                  Presence
WITH SYNTAX {
               &id
   ID
   CRITICALITY
                  &criticality
   TYPE
                  &Value
   PRESENCE
                  &presence
```

```
*************
-- Class Definition for Protocol IEs
__ ******************
RNSAP-PROTOCOL-IES-PAIR ::= CLASS {
               ProtocolIE-ID
                                         UNIQUE,
   &firstCriticality
                     Criticality,
   &FirstValue,
   &secondCriticality
                     Criticality,
   &SecondValue,
   &presence
                   Presence
WITH SYNTAX {
               &id
   ID
   FIRST CRITICALITY
                      &firstCriticality
   FIRST TYPE
                   &FirstValue
   SECOND CRITICALITY
                      &secondCriticality
                  &SecondValue
   SECOND TYPE
   PRESENCE
                   &presence
    ******************
-- Class Definition for Protocol Extensions
RNSAP-PROTOCOL-EXTENSION ::= CLASS {
               ProtocolIE-ID
                                      UNIQUE,
   &criticality
                     Criticality,
   &Extension.
   &presence
               Presence
WITH SYNTAX {
               &id
   ID
   CRITICALITY
                   &criticality
                   &Extension
   EXTENSION
   PRESENCE
                   &presence
    *****************
-- Class Definition for Private IEs
__ ********************
RNSAP-PRIVATE-IES ::= CLASS {
               PrivateIE-ID,
   &criticality
                     Criticality,
   &Value,
```

1023

```
Presence
   &presence
WITH SYNTAX {
   TD
                &id
   CRITICALITY
                   &criticality
   TYPE
                &Value
   PRESENCE
                   &presence
  *****
  Container for Protocol IEs
     ProtocolIE-Container {RNSAP-PROTOCOL-IES : IesSetParam} ::=
   SEQUENCE (SIZE (0..maxProtocolIEs)) OF
   ProtocolIE-Field {{IesSetParam}}
ProtocolIE-Single-Container {RNSAP-PROTOCOL-IES : IesSetParam} ::=
   ProtocolIE-Field {{IesSetParam}}
ProtocolIE-Field {RNSAP-PROTOCOL-IES : IesSetParam} ::= SEQUENCE {
      RNSAP-PROTOCOL-IES.&id
                                           ({IesSetParam}),
                                                   ({IesSetParam}{@id}),
   criticality
                RNSAP-PROTOCOL-IES.&criticality
   value
                  RNSAP-PROTOCOL-IES.&Value
                                                   ({IesSetParam}{@id})
  *****************
  Container for Protocol IE Pairs
       *****************
ProtocolIE-ContainerPair {RNSAP-PROTOCOL-IES-PAIR : IesSetParam} ::=
   SEQUENCE (SIZE (0..maxProtocolIEs)) OF
   ProtocolIE-FieldPair {{IesSetParam}}
ProtocolIE-FieldPair {RNSAP-PROTOCOL-IES-PAIR : IesSetParam} ::= SEQUENCE {
      RNSAP-PROTOCOL-IES-PAIR.&id
                                             ({IesSetParam}),
   firstCriticality
                      RNSAP-PROTOCOL-IES-PAIR.&firstCriticality ({IesSetParam}{@id}),
   firstValue
                                                       ({IesSetParam}{@id}),
                   RNSAP-PROTOCOL-IES-PAIR.&FirstValue
   secondCriticality RNSAP-PROTOCOL-IES-PAIR.&secondCriticality ({IesSetParam}{@id}),
   secondValue
                  RNSAP-PROTOCOL-IES-PAIR.&SecondValue
                                                          ({IesSetParam}{@id})
    Container Lists for Protocol IE Containers
     ****************
ProtocolIE-ContainerList {INTEGER : lowerBound, INTEGER : upperBound, RNSAP-PROTOCOL-IES : IesSetParam} ::=
   SEQUENCE (SIZE (lowerBound..upperBound)) OF
```

```
ProtocolIE-Container {{IesSetParam}}
ProtocolIE-ContainerPairList {INTEGER : lowerBound, INTEGER : upperBound, RNSAP-PROTOCOL-IES-PAIR : IesSetParam} ::=
   SEQUENCE (SIZE (lowerBound..upperBound)) OF
   ProtocolIE-ContainerPair {{IesSetParam}}
   ****************
-- Container for Protocol Extensions
__ *******************
ProtocolExtensionContainer {RNSAP-PROTOCOL-EXTENSION : ExtensionSetParam} ::=
   SEQUENCE (SIZE (1..maxProtocolExtensions)) OF
   ProtocolExtensionField {{ExtensionSetParam}}
ProtocolExtensionField {RNSAP-PROTOCOL-EXTENSION : ExtensionSetParam} ::= SEQUENCE {
           RNSAP-PROTOCOL-EXTENSION.&id
                                                   ({ExtensionSetParam}),
   criticality
                RNSAP-PROTOCOL-EXTENSION.&criticality
                                                           ({ExtensionSetParam}{@id}),
                                                           ({ExtensionSetParam}{@id})
   extensionValue
                       RNSAP-PROTOCOL-EXTENSION. & Extension
       ****************
-- Container for Private IEs
__ **********************
PrivateIE-Container {RNSAP-PRIVATE-IES : IesSetParam} ::=
   SEQUENCE (SIZE (1..maxPrivateIEs)) OF
   PrivateIE-Field {{IesSetParam}}
PrivateIE-Field {RNSAP-PRIVATE-IES : IesSetParam} ::= SEQUENCE
                                             ({IesSetParam}),
                RNSAP-PRIVATE-IES.&id
   criticality
                RNSAP-PRIVATE-IES.&criticality
                                                   ({IesSetParam}{@id}),
   value
                                           ({IesSetParam}{@id})
          RNSAP-PRIVATE-IES.&Value
END
```

9.4 Message Transfer Syntax

RNSAP shall use the ASN.1 Basic Packed Encoding Rules (BASIC-PER) Aligned Variant as transfer syntax as specified in ref. [20].

9.5 Timers

$T_{Preempt}$

 Specifies the maximum time that a DRNS may wait for pre-emption of resources for establishment or reconfiguration of Radio Links.

$T_{RELOCprep}$

- Specifies the maximum time for the Enhanced Relocation procedure in the SRNC.

Handling of Unknown, Unforeseen and Erroneous Protocol Data

10.1 General

Protocol Error cases can be divided into three classes:

- 1. Transfer Syntax Error;
- 2. Abstract Syntax Error;
- 3. Logical Error.

Protocol errors can occur in the following functions within a receiving node.

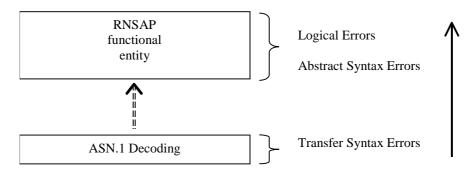


Figure 34: Protocol Errors in RNSAP

The information stated in subclauses 10.2, 10.3 and 10.4, to be included in the message used when reporting an error, is what at minimum shall be included. Other optional information elements within the message may also be included, if available. This is also valid for the case when the reporting is done with a response message. The latter is an exception to what is stated in subclause 4.1.

10.2 Transfer Syntax Error

A Transfer Syntax Error occurs when the receiver is not able to decode the received physical message. Transfer syntax errors are always detected in the process of ASN.1 decoding. If a Transfer Syntax Error occurs, the receiver should initiate Error Indication procedure with appropriate cause value for the Transfer Syntax protocol error.

Examples for Transfer Syntax Errors are:

- Violation of value ranges in ASN.1 definition of messages. E.g.: If an IE has a defined value range of 0 to 10 (ASN.1: INTEGER (0..10)), and 12 will be received, then this will be treated as a transfer syntax error;
- Violation in list element constraints. E.g.: If a list is defined as containing 1 to 10 elements, and 12 elements will be received, than this case will be handled as a transfer syntax error;
- Missing mandatory elements in ASN.1 SEQUENCE definitions (as sent by the originator of the message);
- Wrong order of elements in ASN.1 SEQUENCE definitions (as sent by the originator of the message).

10.3 Abstract Syntax Error

10.3.1 General

An Abstract Syntax Error occurs when the receiving functional RNSAP entity:

- 1. Receives IEs or IE groups that cannot be understood (unknown IE id);
- 2 Receives IEs for which the logical range is violated (e.g.: ASN.1 definition: 0 to 15, the logical range is 0 to 10 (values 11 to 15 are undefined), and 12 will be received; this case will be handled as an abstract syntax error using criticality information sent by the originator of the message);
- 3 Does not receive IEs or IE groups but according to the specified presence of the concerned object, the IEs or IE groups should have been present in the received message;
- 4 Receives IEs or IE groups that are defined to be part of that message in wrong order or with too many occurrences of the same IE or IE group;
- 5 receives IEs or IE groups but according to the conditional presence of the concerned object and the specified condition, the IEs or IE groups should not have been present in the received message.

Cases 1 and 2 (not comprehended IE/IE group) are handled based on received Criticality information. Case 3 (missing IE/IE group) is handled based on Criticality information and Presence information for the missing IE/IE group specified in the version of the specification used by the receiver. Case 4 (IEs or IE groups in wrong order or with too many occurrences) and Case 5 (erroneously present conditional IEs or IE groups) result in rejecting the procedure.

If an Abstract Syntax Error occurs, the receiver shall read the remaining message and shall then for each detected Abstract Syntax Error that belong to cases 1-3 act according to the Criticality Information and Presence Information for the IE/IE group due to which Abstract Syntax Error occurred in accordance with subclauses 10.3.4 and 10.3.5. The handling of cases 4 and 5 is specified in subclause 10.3.6.

10.3.2 Criticality Information

In the RNSAP messages there is criticality information set for individual IEs and/or IE groups. This criticality information instructs the receiver how to act when receiving an IE or an IE group that is not comprehended, i.e. the entire item (IE or IE group) which is not (fully or partially) comprehended shall be treated in accordance with its own criticality information as specified in subclause 10.3.4.

In addition, the criticality information is used in case of the missing IE/IE group abstract syntax error (see subclause 10.3.5).

The receiving node shall take different actions depending on the value of the Criticality Information. The three possible values of the Criticality Information for an IE/IE group are:

- 1. Reject IE;
- 2. Ignore IE and Notify Sender;
- 3. Ignore IE.

The following rules restrict when a receiving entity may consider an IE, an IE group or an EP not comprehended (not implemented), and when action based on criticality information is applicable:

- 1. IE or IE group: When one new or modified IE or IE group is implemented for one EP from a standard version, then other new or modified IEs or IE groups specified for that EP in that standard version shall be considered comprehended by a receiving entity (some may still remain unsupported).
- 2. EP: The comprehension of different Eps within a standard version or between different standard versions is not mandated. Any EP that is not supported may be considered not comprehended, even if another EP from that standard version is comprehended, and action based on criticality shall be applied.

10.3.3 Presence Information

For many IEs/IE groups which are optional according to the ASN.1 transfer syntax, RNSAP specifies separately if the presence of these IEs/IE groups is optional or mandatory with respect to RNS application by means of the presence field f the concerned object of class RNSAP-PROTOCOL-IES, RNSAP-PROTOCOL-IES-PAIR, RNSAP-PROTOCOL-EXTENSION or RNSAP-PRIVATE-IES.

The presence field of the indicated classes supports three values:

- 1. Optional;
- 2. Conditional;
- 3. Mandatory.

If an IE/IE group is not included in a received message and the presence of the IE/IE group is mandatory or the presence is conditional and the condition is true according to the version of the specification used by the receiver, an abstract syntax error occurs due to a missing IE/IE group.

If an IE/IE group is included in a received message and the presence of the IE/IE group is conditional and the condition is false according to the version of the specification used by the receiver, an abstract syntax error occurs due to this erroneously present conditional IE/IE group.

10.3.4 Not Comprehended IE/IE Group

10.3.4.1 Procedure ID

The receiving node shall treat the different types of received criticality information of the *Procedure ID* according to the following:

Reject IE:

- If a message is received with a *Procedure ID* marked with "*Reject IE*" which the receiving node does not comprehend, the receiving node shall reject the procedure using the Error Indication procedure.

Ignore IE and Notify Sender:

- If a message is received with a *Procedure ID* marked with "*Ignore IE and Notify Sender*" which the receiving node does not comprehend, the receiving node shall ignore the procedure and initiate the Error Indication procedure.

Ignore IE:

- If a message is received with a *Procedure ID* marked with "*Ignore IE*" which the receiving node does not comprehend, the receiving node shall ignore the procedure.

When using the Error Indication procedure to reject a procedure or to report an ignored procedure it shall include the *Procedure ID* IE, the *Triggering Message* IE, and the *Procedure Criticality* IE in the *Criticality Diagnostics* IE.

10.3.4.1A Type of Message

When the receiving node cannot decode the *Type of Message* IE, the Error Indication procedure shall be initiated with an appropriate cause value.

10.3.4.2 IEs Other Than the Procedure ID and Type of Message

The receiving node shall treat the different types of received criticality information of an IE/IE group other than the *Procedure ID* IE and *Type of Message* IE according to the following:

Reject IE:

- If a message *initiating* a procedure is received containing one or more IEs/IE groups marked with "*Reject IE*" which the receiving node does not comprehend; none of the functional requests of the message shall be executed. The receiving node shall reject the procedure and report the rejection of one or more IEs/IE groups using the message normally used to report unsuccessful outcome of the procedure. In case the information received in the initiating message was insufficient to determine a value for all IEs that are required to be present in the message used to report the unsuccessful outcome of the procedure, the receiving node shall instead terminate the procedure and initiate the Error Indication procedure.
- If a message *initiating* a procedure that does not have a message to report unsuccessful outcome is received containing one or more IEs/IE groups marked with "*Reject IE*" which the receiving node does not comprehend, the receiving node shall terminate the procedure and initiate the Error Indication procedure.
- If a *response* message is received containing one or more IEs/IE groups marked with "*Reject IE*, that the receiving node does not comprehend, the receiving node shall consider the procedure as unsuccessfully terminated and initiate local error handling.

Ignore IE and Notify Sender:

- If a message *initiating* a procedure is received containing one or more IEs/IE groups marked with "*Ignore IE and Notify Sender*" which the receiving node does not comprehend, the receiving node shall ignore the content of the not comprehended IEs/IE groups, continue with the procedure as if the not comprehended IEs/IE groups were not received (except for the reporting) using the understood IEs/IE groups, and report in the response message of the procedure that one or more IEs/IE groups have been ignored. In case the information received in the initiating message was insufficient to determine a value for all IEs that are required to be present in the response message, the receiving node shall instead terminate the procedure and initiate the Error Indication procedure.
- If a message *initiating* a procedure that does not have a message to report the outcome of the procedure is received containing one or more IEs/IE groups marked with "*Ignore IE and Notify Sender*" which the receiving node does not comprehend, the receiving node shall ignore the content of the not comprehended IEs/IE groups, continue with the procedure as if the not comprehended IEs/IE groups were not received (except for the reporting) using the understood IEs/IE groups, and initiate the Error Indication procedure to report that one or more IEs/IE groups have been ignored.
- If a response message is received containing one or more IEs/IE groups marked with "Ignore IE and Notify Sender" which the receiving node does not comprehend, the receiving node shall ignore the content of the not comprehended IEs/IE groups, continue with the procedure as if the not comprehended IEs/IE groups were not received (except for the reporting) using the understood IEs/IE groups and initiate the Error Indication procedure.

Ignore IE:

- If a message *initiating* a procedure is received containing one or more IEs/IE groups marked with "*Ignore IE*" which the receiving node does not comprehend, the receiving node shall ignore the content of the not comprehended IEs/IE groups and continue with the procedure as if the not comprehended IEs/IE groups were not received using the understood IEs/IE groups.
- If a *response* message is received containing one or more IEs/IE groups marked with "*Ignore IE*" which the receiving node does not comprehend, the receiving node shall ignore the content of the not comprehended IEs/IE groups and continue with the procedure as if the not comprehended IEs/IE groups were not received using the understood IEs/IE groups.

When reporting not comprehended IEs/IE groups marked with "Reject IE" or "Ignore IE and Notify Sender" using a response message defined for the procedure, the Information Element Criticality Diagnostics IE shall be included in the Criticality Diagnostics IE for each reported IE/IE group. In the Information Element Criticality Diagnostics IE the Repetition Number IE shall be included and in addition, if the not comprehended IE/IE group is not at message hierarchy level 1 (top level; see annex C) also the Message Structure IE shall be included.

When reporting not comprehended IEs/IE groups marked with "Reject IE" or "Ignore IE and Notify Sender" using the Error Indication procedure, the Procedure ID IE, the Triggering Message IE, Procedure Criticality IE, the Transaction ID IE, and the Information Element Criticality Diagnostics IE shall be included in the Criticality Diagnostics IE for each reported IE/IE group. In the Information Element Criticality Diagnostics IE the Repetition Number IE shall be included and in addition, if the not comprehended IE/IE group is not at message hierarchy level 1 (top level; see annex C) also the Message Structure IE shall be included.

10.3.5 Missing IE or IE Group

The receiving node shall treat the missing IE/IE group according to the criticality information for the missing IE/IE group in the received message specified in the version of this specification used by the receiver:

Reject IE:

- If a received message *initiating* a procedure is missing one or more IEs/IE groups with specified criticality "*Reject IE*"; none of the functional requests of the message shall be executed. The receiving node shall reject the procedure and report the missing IEs/IE groups using the message normally used to report unsuccessful outcome of the procedure. In case the information received in the initiating message was insufficient to determine a value for all IEs that are required to be present in the message used to report the unsuccessful outcome of the procedure, the receiving node shall instead terminate the procedure and initiate the Error Indication procedure.
- If a received message *initiating* a procedure that does not have a message to report unsuccessful outcome is missing one or more IEs/IE groups with specified criticality "*Reject IE*", the receiving node shall terminate the procedure and initiate the Error Indication procedure.
- If a received *response* message is missing one or more IEs/IE groups with specified criticality "*Reject IE*, the receiving node shall consider the procedure as unsuccessfully terminated and initiate local error handling.

Ignore IE and Notify Sender:

- If a received message *initiating* a procedure is missing one or more IEs/IE groups with specified criticality "Ignore IE and Notify Sender", the receiving node shall ignore that those IEs are missing and continue with the procedure based on the other IEs/IE groups present in the message and report in the response message of the procedure that one or more IEs/IE groups were missing. In case the information received in the initiating message was insufficient to determine a value for all IEs that are required to be present in the response message, the receiving node shall instead terminate the procedure and initiate the Error Indication procedure.
- If a received message *initiating* a procedure that does not have a message to report the outcome of the procedure is missing one or more IEs/IE groups with specified criticality "*Ignore IE and Notify Sender*", the receiving node shall ignore that those IEs are missing and continue with the procedure based on the other IEs/IE groups present in the message and initiate the Error Indication procedure to report that one or more IEs/IE groups were missing.
- If a received *response* message is missing one or more IEs/IE groups with specified criticality "*Ignore IE and Notify Sender*", the receiving node shall ignore that those IEs are missing and continue with the procedure based on the other IEs/IE groups present in the message and initiate the Error Indication procedure to report that one or more IEs/IE groups were missing.

Ignore IE:

- If a received message *initiating* a procedure is missing one or more IEs/IE groups with specified criticality "*Ignore IE*", the receiving node shall ignore that those IEs are missing and continue with the procedure based on the other IEs/IE groups present in the message.
- If a received *response* message is missing one or more IEs/IE groups with specified criticality "*Ignore IE*", the receiving node shall ignore that those IEs/IE groups are missing and continue with the procedure based on the other IEs/IE groups present in the message.

When reporting missing IEs/IE groups with specified criticality "Reject IE" or "Ignore IE and Notify Sender" using a response message defined for the procedure, the Information Element Criticality Diagnostics IE shall be included in the Criticality Diagnostics IE for each reported IE/IE group. In the Information Element Criticality Diagnostics IE the Repetition Number IE shall be included and in addition, if the missing IE/IE group is not at message hierarchy level 1 (top level; see annex C) also the Message Structure IE shall be included.

When reporting missing IEs/IE groups with specified criticality "Reject IE" or "Ignore IE and Notify Sender" using the Error Indication procedure, the Procedure ID IE, the Triggering Message IE, Procedure Criticality IE, the Transaction ID IE, and the Information Element Criticality Diagnostics IE shall be included in the Criticality Diagnostics IE for each reported IE/IE group. In the Information Element Criticality Diagnostics IE the Repetition Number IE shall be included and in addition, if the missing IE/IE group is not at message hierarchy level 1 (top level; see annex C) also the Message Structure IE shall be included.

10.3.6 IEs or IE Groups Received in Wrong Order or With Too Many Occurrences or Erroneously Present

If a message with IEs or IE groups in wrong order or with too many occurrences is received or if IEs or IE groups with a conditional presence are present when the condition is not met (i.e. erroneously present), the receiving node shall behave according to the following:

- If a message *initiating* a procedure is received containing IEs or IE groups in wrong order or with too many occurrences or erroneously present, none of the functional requests of the message shall be executed. The receiving node shall reject the procedure and report the cause value "Abstract Syntax Error (Falsely Constructed Message)" using the message normally used to report unsuccessful outcome of the procedure. In case the information received in the initiating message was insufficient to determine a value for all IEs that are required to be present in the message used to report the unsuccessful outcome of the procedure, the receiving node shall instead terminate the procedure and initiate the Error Indication procedure.
- If a message *initiating* a procedure that does not have a message to report unsuccessful outcome is received containing IEs or IE groups in wrong order or with too many occurrences or erroneously present, the receiving node shall terminate the procedure and initiate the Error Indication procedure, and use cause value "Abstract Syntax Error (Falsely Constructed Message)".
- If a *response* message is received containing IEs or IE groups in wrong order or with too many occurrences or erroneously present, the receiving node consider the procedure as unsuccessfully terminated and initiate local error handling.

When determining the correct order only the IEs specified in the specification version used by the receiver shall be considered.

10.4 Logical Error

Logical error situations occur when a message is comprehended correctly, but the information contained within the message is not valid (i.e. semantic error), or describes a procedure which is not compatible with the state of the receiver. In these conditions, the following behaviour shall be performed (unless otherwise specified) as defined by the class of the elementary procedure, irrespective of the criticality information of the IEs/IE groups containing the erroneous values.

Class 1:

Where the logical error occurs in a request message of a class 1 procedure, and the procedure has a message to report this unsuccessful outcome, this message shall be sent with an appropriate cause value. Typical cause values are:

Protocol Causes:

- 1. Semantic Error;
- 2. Message not Compatible with Receiver State.

Where the logical error is contained in a request message of a class 1 procedure, and the procedure does not have a message to report this unsuccessful outcome, the procedure shall be terminated and the Error Indication procedure shall be initiated with an appropriate cause value. The *Procedure ID* IE, the *Triggering Message* IE and the *Transaction ID* IE within the *Criticality Diagnostics* IE shall then be included in order to identify the message containing the logical error.

Where the logical error exists in a response message of a class 1 procedure, the procedure shall be considered as unsuccessfully terminated and local error handling shall be initiated.

Class 2:

Where the logical error occurs in a message of a class 2 procedure, the procedure shall be terminated and the Error Indication procedure shall be initiated with an appropriate cause value. The *Procedure ID* IE, the *Triggering Message* IE and the *Transaction ID* IE within the *Criticality Diagnostics* IE shall then be included in order to identify the message containing the logical error.

10.5 Exceptions

The error handling for all the cases described hereafter shall take precedence over any other error handling described in the other subclauses of clause 10.

- If any type of error (Transfer Syntax Error, Abstract Syntax Error or Logical Error) is detected in the ERROR INDICATION message, it shall not trigger the Error Indication procedure in the receiving Node but local error handling.
- In case a response message or ERROR INDICATION message needs to be returned, but the information necessary to determine the receiver of that message is missing, the procedure shall be considered as unsuccessfully terminated and local error handling shall be initiated.

If an error that terminates a procedure occurs, the returned cause value shall reflect the error that caused the termination of the procedure even if one or more abstract syntax errors with criticality "ignore and notify" have earlier occurred within the same procedure.

Annex A (normative): Allocation and Pre-emption of Radio Links in the DRNS

A.1 Deriving Allocation Information for a Radio Link

A.1.1 Establishment of a New Radio Link

The Allocation Information for a Radio Link in the case of establishment of a new Radio Link shall be derived as follows:

- The latest received Allocation/Retention Priority IE for each transport channel shall be used.

Note: The *Allocation/Retention Priority* IE for a transport channel may have been received in a) the procedure that establishes the first Radio Link for the UE in the DRNS or

b) a procedure adding or modifying the transport channel.

- If the *Priority Level* IE in the *Allocation/Retention Priority* IE for all transport channels that are intended to use the Radio Link is set to "no priority", the pre-emption capability of the Radio Link shall be set to "shall not trigger pre-emption".
- If the *Priority Level* IE in the *Allocation/Retention Priority* IE for one or more of the transport channels that are intended to use the Radio Link is not set to "no priority", the allocation priority and the pre-emption capability of the Radio Link shall be set according to the following:
 - The transport channels that have the *Priority Level* IE in the *Allocation/Retention Priority* IE set to "no priority" shall be excluded when setting the allocation priority and pre-emption capability of a Radio Link.
 - The allocation priority for a Radio Link shall be set to highest priority level, given by the *Priority Level* IE in the *Allocation/Retention Priority* IE, for all non excluded transport channels that are intended to use the Radio Link.
 - If all non-excluded transport channels that are intended to use a Radio Link to be established have the preemption capability, given by the *Pre-emption Capability* IE in the *Allocation/Retention Priority* IE, set to "shall not trigger pre-emption", the pre-emption capability of the Radio Link shall be set to "shall not trigger pre-emption".

If one or more non-excluded transport channels that are intended to use the Radio Link to be established have the value of the *Pre-emption Capability* IE in the *Allocation/Retention Priority* IE set to "may trigger pre-emption", the pre-emption capability of the Radio Link shall be set to "may trigger pre-emption".

The derived allocation priority and pre-emption capability are only valid during this allocation/retention process.

A.1.2 Modification of an Existing Radio Link

The Allocation Information for a Radio Link in the case of modification of a Radio Link (addition or modification of transport channels using the Radio Link) shall be derived as follows:

- The latest received Allocation/Retention Priority IE for each transport channel shall be used.

Note: The Allocation/Retention Priority IE for a transport channel may have been received in

- a) the procedure that establishes the first Radio Link for the UE in the DRNS,
- b) a previous procedure adding or modifying the transport channel, or
- c) the current procedure adding or modifying the transport channel.
- If the *Priority Level* IE in the *Allocation/Retention Priority* IE for all transport channels to be added or modified in the Radio Link is set to "no priority", the pre-emption capability of the Radio Link to be modified shall be set to "shall not trigger pre-emption".

- If the *Priority Level* IE in the *Allocation/Retention Priority* IE for one or more of the transport channels to be added or modified in the Radio Link is not set to "no priority", the allocation priority of and the pre-emption capability of the Radio Link to be modified shall be set according to the following:
 - The transport channels to be added or modified that have the *Priority Level* IE in the *Allocation/Retention Priority* IE set to "no priority" shall be excluded when setting the allocation priority and pre-emption capability of a Radio Link to be modified.
 - The allocation priority for a Radio Link to be modified shall be set to highest priority level, given by the *Priority Level* IE in the *Allocation/Retention Priority* IE, for all the non-excluded transport channels that are to be added or modified.
 - If all non-excluded transport channels that are to be added or modified in the Radio Link have the preemption capability, given by the *Pre-emption Capability* IE in the *Allocation/Retention Priority* IE, set to "shall not trigger pre-emption", the pre-emption capability of the Radio Link to be modified shall be set to "shall not trigger pre-emption".
 - If one or more of the non-excluded transport channels to be added or modified in the Radio Link have the value of the *Pre-emption Capability* IE in the *Allocation/Retention Priority* IE set to "may trigger pre-emption", the pre-emption capability of the Radio Link to be modified shall be set to "may trigger pre-emption".

The derived allocation priority and pre-emption capability are only valid during this allocation/retention process.

A.2 Deriving Retention Information for a Radio Link

The Retention Information for an existing Radio Link shall be derived as follows:

- The latest received Allocation/Retention Priority IE for each transport channel shall be used.

Note: The *Allocation/Retention Priority* IE for a transport channel may have been received in a) the procedure that establishes the first Radio Link for the UE in the DRNS or b) a procedure adding or modifying the transport channel.

- If the *Priority Level* IE in the *Allocation/Retention Priority* IE for one or more transport channels using the Radio Link is set to "no priority", the pre-emption vulnerability of the Radio Link shall be set to "not pre-emptable".
- If the *Priority Level* IE in the *Allocation/Retention Priority* IE for all the transport channels using the Radio Link is not set to "no priority", the retention priority of the Radio Link and the pre-emption vulnerability of the Radio Link shall be set according to the following:
 - The retention priority for a Radio Link shall be set to highest priority level, given by the *Priority Level* IE in the *Allocation/Retention Priority* IE, for all transport channels that uses the Radio Link.
 - If all transport channels that uses the Radio Link have the pre-emption vulnerability, given by the *Pre-emption Vulnerability* IE in the *Allocation/Retention Priority* IE, set to "pre-emptable", the pre-emption vulnerability of the Radio Link shall be set to "pre-emptable".
 If one or more transport channels that uses the Radio Link have the value of the *Pre-emption Vulnerability* IE in the *Allocation/Retention Priority* IE set to "not pre-emptable", the pre-emption vulnerability of the Radio Link shall be set to "not pre-emptable".

The derived retention priority and pre-emption vulnerability are valid until they are changed, or until the Radio Link is deleted. When new transport channels are added to or deleted from the Radio Link or when existing transport channels are modified with regards to the *Allocation/Retention Priority* IE, the retention information shall be derived again according to above.

A.3 The Allocation/Retention Process

The DRNS shall establish or modify the resources for a Radio Link according to:

- The value of the Allocation Information (allocation priority and pre-emption capability) of the Radio to be established or modified. The Allocation Information is derived according to clause A.1.
- The value of the Retention Information (retention priority and pre-emption vulnerability) of existing Radio Links. The Retention Information derived according to clause A.2.
- The resource situation in the DRNS.

Whilst the process and the extent of the pre-emption functionality is operator dependent, the pre-emption indicators (pre-emption capability and pre-emption vulnerability) shall be treated as follows:

- -. If the pre-emption capability for a Radio Link to be established or modified is set to "may trigger preemption" and the resource situation so requires, the DRNS may trigger the pre-emption process in clause A.4 to free resources for this allocation request.
- -. If the pre-emption capability for a Radio Link to be established or modified is set to "shall not trigger pre-emption", then this allocation request shall not trigger the pre-emption process in clause A.4.
- -. If the pre-emption vulnerability for an existing Radio Link is set to "pre-emptable", then this Radio Link shall be included in the pre-emption process in clause A.4.
- -. If the pre-emption vulnerability for an existing Radio Link is set to "not pre-emptable", then this Radio Link shall not be included in the pre-emption process in clause A.4.

A.4 The Pre-emption Process

The pre-emption process shall only pre-empt Radio Links with lower retention priority than the allocation priority of the Radio Link to be established or modified. The Radio Links to be pre-empted shall be selected in ascending order of the retention priority.

When the pre-emption process detects that one or more Radio Links have to be pre-empted to free resources for a Radio Link(s) to be established or modified, the DRNS shall initiate the Radio Link Pre-emption procedure for all the UE Contexts having Radio Links selected for pre-emption and start the T_{Preempt} timer.

When enough resources are freed to establish or modify the Radio Link(s) according to the request, the DRNS shall stop the $T_{Preempt}$ timer and complete the procedure that triggered the pre-emption process in accordance with the "Successful Operation" subclause of the procedure.

If the $T_{Preempt}$ timer expires, the DRNS shall reject the procedure that triggered the pre-emption process and complete the procedure in accordance with the "Unsuccessful Operation" subclause of the procedure.

Annex B (informative): Measurement Reporting

When the *Report Characteristics* IE is set to "Event A" (figure B.1), the Measurement Reporting procedure is initiated when the measured entity rises above the requested threshold and stays there for the requested hysteresis time. If no hysteresis time is given, the value zero shall be used for the hysteresis time.

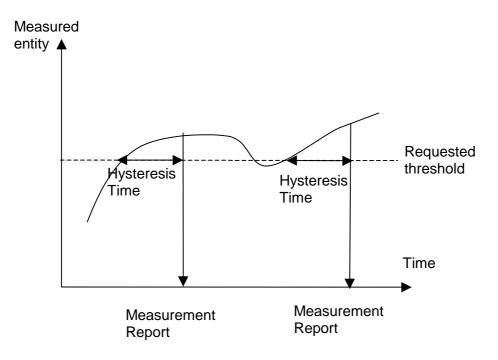


Figure B.1: Event A reporting with Hysteresis Time specified

When the *Report Characteristics* IE is set to "Event B" (figure B.2), the Measurement Reporting procedure is initiated when the measured entity falls below the requested threshold and stays there for the requested hysteresis time. If no hysteresis time is given, the value zero shall be used for the hysteresis time.

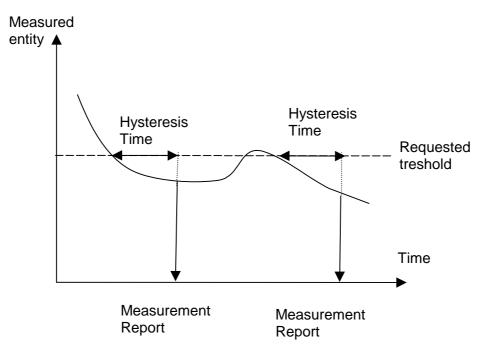


Figure B.2: Event B reporting with Hysteresis Time specified

When the *Report Characteristics* IE is set to "Event C" (figure B.3), the Measurement Reporting procedure is initiated always when the measured entity rises by an amount greater than the requested threshold within the requested time. The reporting in figure B.3 is initiated if the Rising Time T1 is less than the requested time.

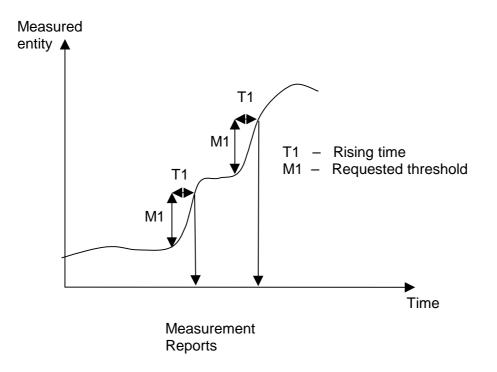


Figure B.3: Event C reporting

When the *Report Characteristics* IE is set to "Event D" (figure B.4), the Measurement Reporting procedure is initiated always when the measured entity falls by an amount greater than the requested threshold within the requested time. The reporting in figure B.4 is initiated if the Falling Time T1 is less than the requested time.

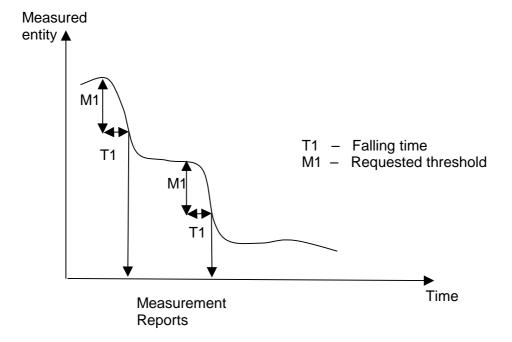


Figure B.4: Event D reporting

When the *Report Characteristics* IE is set to "Event E" (figure B.5), the Measurement Reporting procedure (Report A) is initiated always when the measured entity rises above the "Measurement Threshold 1" and stays there for the "Measurement Hysteresis Time" (T1 in figure B.5). If *Report Periodicity* IE is provided DRNS shall also initiate Measurement Reporting procedure periodically. The periodic reporting continues although the measured entity falls below the "Measurement Threshold 1" and is terminated by the Report B.

When the Report A conditions have been met and the measured entity falls below the "Measurement Threshold 2" and stays there for the "Measurement Hysteresis Time" (T1) the Measurement Reporting procedure (Report B) is initiated and the periodic reporting is terminated.

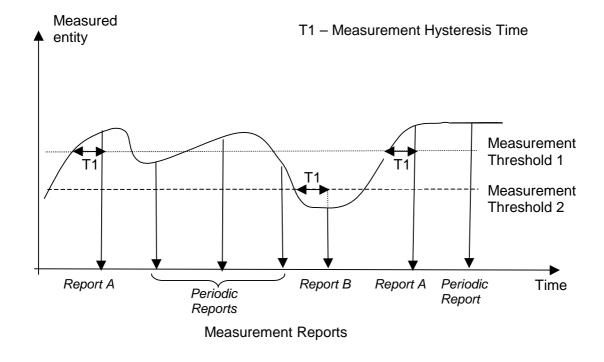
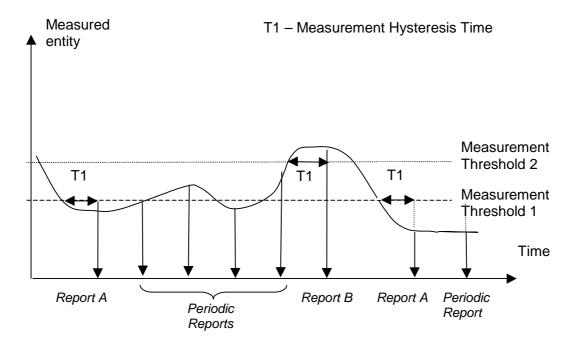


Figure B.5: Event E reporting with Hysteresis Time specified and Periodic Reporting requested

When the *Report Characteristics* IE is set to "Event F" (figure B.6), the Measurement Reporting procedure (Report A) is initiated always when the measured entity falls below the "Measurement Threshold 1" and stays there for the "Measurement Hysteresis Time" (T1 in figure B.6). If *Report Periodicity* IE is provided DRNS shall also initiate Measurement Reporting procedure periodically. The periodic reporting continues although the measured entity rises above the "Measurement Threshold 1" and is terminated by the Report B.

When the Report A conditions have been met and the measured entity rises above the "Measurement Threshold 2" and stays there for the "Measurement Hysteresis Time" (T1) Measurement Reporting procedure (Report B) is initiated and the periodic reporting is terminated.



Measurement Reports

Figure B.6: Event F reporting with Hysteresis Time specified and Periodic Reporting requested

Annex C (informative): Guidelines for Usage of the Criticality Diagnostics IE

C.1 EXAMPLE MESSAGE Layout

Assume the following message format:

| IE/Group Name | Presence | Range | IE Type and Referenc e | Semantics Description | Criticality | Assigned Criticality |
|----------------|----------|-----------------|---------------------------------|--------------------------|-------------|-------------------------|
| Message Type | M | | | | YES | reject |
| Transaction ID | M | | | | _ | |
| Α | M | | | | YES | reject |
| В | M | | | | YES | reject |
| >E | | 1 <maxe></maxe> | | | EACH | ignore |
| >>F | | 1 <maxf></maxf> | | | - | |
| >>>G | | 03, | | | EACH | ignore |
| >>H | | 1 <maxh></maxh> | | | EACH | ignore |
| >>>G | | 03, | | | EACH | ignore and notify |
| >>G | M | | | | YES | reject |
| >>J | | 1 <maxj></maxj> | | | - | |
| >>>G | | 03, | | | EACH | reject |
| С | M | | | | YES | reject |
| >K | | 1 <maxk></maxk> | | | EACH | ignore and notify |
| >>L | | 1 <maxl></maxl> | | | - | |
| >>>M | 0 | | | | - | |
| D | M | | | | YES | reject |

Note 1. The IEs F, J, and L do not have assigned criticality. The IEs F, J, and L are consequently realised as the ASN.1 type SEQUENCE OF of "ordinary" ASN.1 type, e.g. INTEGER. On the other hand, the repeatable IEs with assigned criticality are realised as the ASN.1 type SEQUENCE OF of an IE object, e.g. ProtocolIE-Single-Container.

For the corresponding ASN.1 layout, see subclause C.4.

C.2 Example on a Received EXAMPLE MESSAGE

Assume further more that a received message based on the above tabular format is according to the figure below.

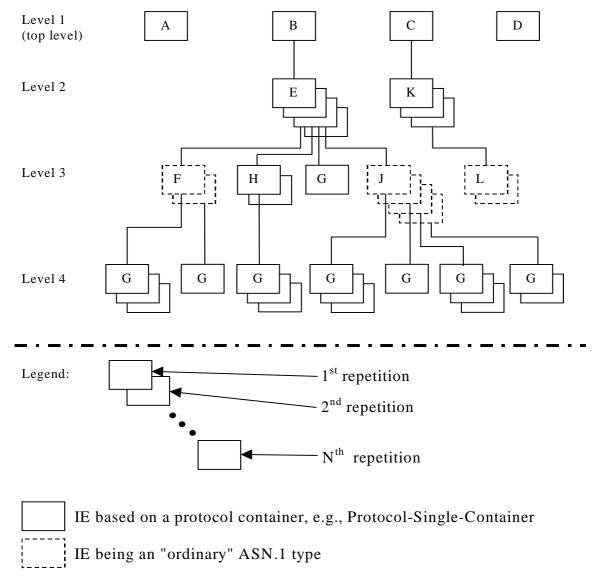
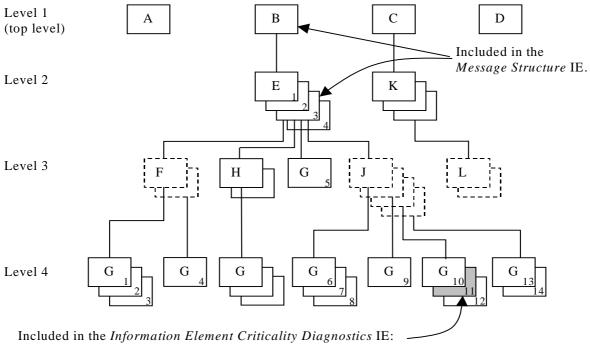


Figure C.1: Example of content of a received RNSAP message based on the EXAMPLE MESSAGE

C.3 Content of Criticality Diagnostics

C.3.1 Example 1



- a) IE ID IE
- b) Repetition Number IE

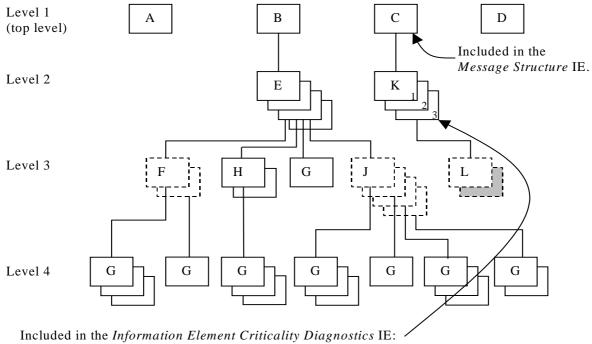
Figure C.2: Example of a received RNSAP message containing a not comprehended IE

If there is an error within the instance marked as grey in the IE G in the IE J shown in the figure C.2 above, this will be reported within the *Information Element Criticality Diagnostics* IE within the *Criticality Diagnostics* IE as follows:

| IE name | Value | Comment | | |
|------------------|--------------------------------------|--|--|--|
| IE Criticality | reject | Criticality for IE on the reported level, i.e. level 4. | | |
| IE ID | id-G | IE ID from the reported level, i.e. level 4. | | |
| Repetition | 11 | Repetition number on the reported level, i.e. level 4. | | |
| Number | | (Since the IE E (level 2) is the lowest level included in the Message Structure IE this is | | |
| | | the eleventh occurrence of IE G within the IE E (level 2). | | |
| Type of Error | not | | | |
| | underst | | | |
| | ood | | | |
| Message Structur | Message Structure, first repetition | | | |
| >IE ID | id-B | IE ID from level 1. | | |
| Message Structur | Message Structure, second repetition | | | |
| >IE ID | id-E | IE ID from the lowest level above the reported level, i.e. level 2. | | |
| >Repetition | 3 | Repetition number from the lowest level above the reported level, i.e. level 2. | | |
| Number | | | | |

- Note 2. The IE J on level 3 cannot be included in the *Message Structure* IE since they have no criticality of their own.
- Note 3. The repetition number of the reported IE indicates the number of repetitions of IE G received up to the detected erroneous repetition, counting all occurrences of the IE G below the same instance of the previous level with assigned criticality (instance 3 of IE E on level 2).

C.3.2 Example 2



- a) IE ID IE
- b) Repetition Number IE

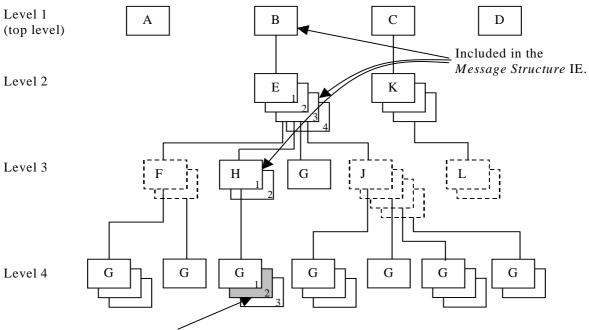
Figure C.3: Example of a received RNSAP message containing a not comprehended IE

If there is an error within the second instance (marked as grey) in the sequence (IE L in the tabular format) on level 3 below IE K in the structure shown in the figure C.3 above, this will be reported within the *Information Element Criticality Diagnostics* IE within the *Criticality Diagnostics* IE as follows:

| IE name | Value | Comment | |
|-------------------------------------|-------------------------|---|---|
| IE Criticality | ignore and notify | Criticality for IE on the reported level, i.e. level 2. | |
| IE ID | id-K | IE ID from the reported level, i.e. level 2. | |
| Repetition Number | 3 | Repetition number on the reported level, i.e. level 2. | |
| Type of Error | not underst ood | | |
| Message Structure, first repetition | | | |
| >IE ID | id-C | IE ID from the lowest level above the reported level, i.e. level 1. | _ |

Note 4. The IE L on level 3 cannot be reported individually included in the *Message Structure* IE since it has no criticality of its own.

C.3.3 Example 3



Included in the Information Element Criticality Diagnostics IE:

- a) IE ID IE
- b) Repetition Number IE

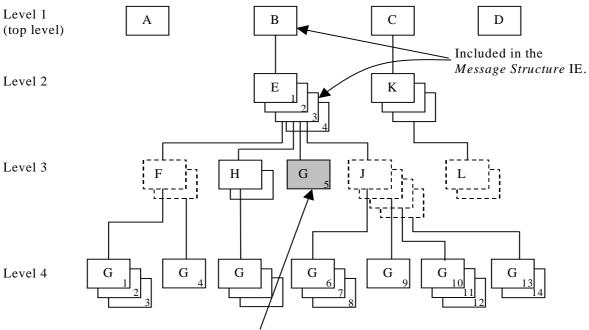
Figure C.4: Example of a received RNSAP message containing a not comprehended IE

If there is an error within the instance marked as grey in the IE G in the IE H shown in the figure C.4 above, this will be reported within the *Information Element Criticality Diagnostics* IE within the *Criticality Diagnostics* IE as follows:

| IE name | Value | Comment | | | |
|-------------------------------------|--------------------------------------|---|--|--|--|
| IE Criticality | ignore | Criticality for IE on the reported level, i.e. level 4. | | | |
| | and | | | | |
| | notify | | | | |
| IE ID | id-G | IE ID from the reported level, i.e. level 4. | | | |
| Repetition | 2 | Repetition number on the reported level, i.e. level 4. | | | |
| Number | | | | | |
| Type of Error | not | | | | |
| | underst | | | | |
| | ood | | | | |
| Message Structur | Message Structure, first repetition | | | | |
| >IE ID | id-B | IE ID from level 1. | | | |
| Message Structur | Message Structure, second repetition | | | | |
| >IE ID | id-E | IE ID from level 2. | | | |
| >Repetition | 3 | Repetition number from level 2. | | | |
| Number | | | | | |
| Message Structure, third repetition | | | | | |
| >IE ID | id-H | IE ID from the lowest level above the reported level, i.e. level 3. | | | |
| >Repetition | 1 | Repetition number from the lowest level above the reported level, i.e. level 3. | | | |
| Number | | | | | |

Note 5. The repetition number of level 4 indicates the number of repetitions of IE G received up to the detected erroneous repetition, counted below the same instance of the previous level with assigned criticality (instance 1 of IE H on level 3).

C.3.4 Example 4



Included in the Information Element Criticality Diagnostics IE:

- a) IE ID IE
- b) Repetition Number IE

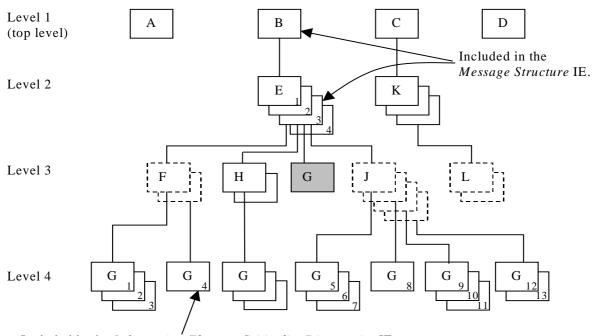
Figure C.5: Example of a received RNSAP message containing a not comprehended IE

If there is an error within the instance marked as grey in the IE G in the IE E shown in the figure C.5 above, this will be reported within the *Information Element Criticality Diagnostics* IE within the *Criticality Diagnostics* IE as follows:

| IE name | Value | Comment | | |
|--------------------------------------|-------------------------------------|--|--|--|
| IE Criticality | reject | Criticality for IE on the reported level, i.e. level 3. | | |
| IE ID | id-G | IE ID from the reported level, i.e. level 3. | | |
| Repetition | 5 | Repetition number on the reported level, i.e. level 3. | | |
| Number | | (Since the IE E (level 2) is the lowest level included in the Message Structure IE this is | | |
| | | the fifth occurrence of IE G within the IE E (level 2). | | |
| Type of Error | not | | | |
| | underst | | | |
| | ood | | | |
| Message Structur | Message Structure, first repetition | | | |
| >IE ID | id-B | IE ID from level 1. | | |
| Message Structure, second repetition | | | | |
| >IE ID | id-E | IE ID from the lowest level above the reported level, i.e. level 2. | | |
| >Repetition | 3 | Repetition number from the lowest level above the reported level, i.e. level 2. | | |
| Number | | | | |

Note 6. The repetition number of the reported IE indicates the number of repetitions of IE G received up to the detected erroneous repetition, counting all occurrences of the IE G below the same instance of the previous level with assigned criticality (instance 3 of IE E on level 2).

C.3.5 Example 5



Included in the Information Element Criticality Diagnostics IE:

- a) IE ID IE
- b) Repetition Number IE

Figure C.6: Example of a received RNSAP message with a missing IE

If the instance marked as grey in the IE G in the IE E shown in the figure C.6 above, is missing this will be reported within the *Information Element Criticality Diagnostics* IE within the *Criticality Diagnostics* IE as follows:

| IE name | Value | Comment | | |
|------------------|--------------------------------------|--|--|--|
| IE Criticality | reject | Criticality for IE on the reported level, i.e. level 3. | | |
| IE ID | id-G | IE ID from the reported level, i.e. level 3. | | |
| Repetition | 4 | Repetition number up to the missing IE on the reported level, i.e. level 3. | | |
| Number | | (Since the IE E (level 2) is the lowest level included in the Message Structure IE there | | |
| | | have been four occurrences of IE G within the IE E (level 2) up to the missing | | |
| | | occurrence. | | |
| Type of Error | missing | | | |
| Message Structur | Message Structure, first repetition | | | |
| >IE ID | id-B | IE ID from level 1. | | |
| Message Structur | Message Structure, second repetition | | | |
| >IE ID | id-E | IE ID from the lowest level above the reported level, i.e. level 2. | | |
| >Repetition | 3 | Repetition number from the lowest level above the reported level, i.e. level 2. | | |
| Number | | | | |

Note 7. The repetition number of the reported IE indicates the number of repetitions of IE G received up to but not including the missing occurrence, counting all occurrences of the IE G below the same instance of the previous level with assigned criticality (instance 3 of IE E on level 2).

C.4 ASN.1 of EXAMPLE MESSAGE

```
B ::= SEQUENCE {
                E-List,
   iE-Extensions ProtocolExtensionContainer { {B-ExtIEs} } OPTIONAL,
}
B-ExtIEs RNSAP-PROTOCOL-EXTENSION ::= {
E-List ::= SEQUENCE (SIZE (1..maxE)) OF ProtocolIE-Single-Container { {E-IEs} }
E-Ies RNSAP-PROTOCOL-IES ::= {
   { ID id-E CRITICALITY ignore TYPE E PRESENCE mandatory }
E ::= SEQUENCE {
                 F-List,
   h
                 H-List.
   g
                 G-List1
                J-List,
   iE-Extensions ProtocolExtensionContainer { {E-ExtIEs} } OPTIONAL,
}
E-ExtIEs RNSAP-PROTOCOL-EXTENSION ::= {
F-List ::= SEQUENCE (SIZE (1..maxF)) OF F
F ::= SEQUENCE {
                G-List2 OPTIONAL,
   iE-Extensions ProtocolExtensionContainer { {F-ExtIEs} } OPTIONAL,
}
F-ExtIEs
        RNSAP-PROTOCOL-EXTENSION ::= {
G-List2 ::= SEQUENCE (SIZE (1..3, ...)) OF ProtocolIE-Single-Container \{ \{G2\text{-}IEs\} \}
G2-IES RNSAP-PROTOCOL-IES ::= {
   H-List ::= SEQUENCE (SIZE (1..maxH)) OF ProtocolIE-Single-Container { {H-IEs} }
H-Ies RNSAP-PROTOCOL-IES ::= {
   H ::= SEQUENCE {
                 G-List3 OPTIONAL,
   iE-Extensions
                            ProtocolExtensionContainer { {H-ExtIEs} } OPTIONAL,
H-ExtIEs RNSAP-PROTOCOL-EXTENSION ::= {
G-List3 ::= SEQUENCE (SIZE (1..3, ...)) OF ProtocolIE-Single-Container { G3-IEs} }
G3-IES RNSAP-PROTOCOL-IES ::= {
   { ID id-G CRITICALITY notify TYPE G PRESENCE mandatory }
G-List1 ::= ProtocolIE-Single-Container { G1-IEs} }
G1-IES RNSAP-PROTOCOL-IES ::= {
```

```
{ ID id-G CRITICALITY reject TYPE G PRESENCE mandatory }
J-List ::= SEQUENCE (SIZE (1..maxJ)) OF J
J ::= SEQUENCE {
                  G-List4 OPTIONAL,
   iE-Extensions ProtocolExtensionContainer { {J-ExtIEs} } OPTIONAL,
          RNSAP-PROTOCOL-EXTENSION ::= {
J-ExtIEs
G-List4 ::= SEQUENCE (SIZE (1..3, ...)) OF ProtocolIE-Single-Container { G4-IEs} }
G4-IES RNSAP-PROTOCOL-IES ::= {
  { ID id-G CRITICALITY reject TYPE G PRESENCE mandatory }
C ::= SEQUENCE {
                  K-List,
   iE-Extensions ProtocolExtensionContainer { {C-ExtIEs} } OPTIONAL,
}
C-ExtIEs RNSAP-PROTOCOL-EXTENSION ::= {
K-List ::= SEQUENCE (SIZE (1..maxK)) OF ProtocolIE-Single-Container { {K-IEs} }
K-IES RNSAP-PROTOCOL-IES ::= {
   { ID id-K CRITICALITY notify TYPE K PRESENCE mandatory }
K ::= SEQUENCE {
                 L-List,
   iE-Extensions ProtocolExtensionContainer { {K-ExtIEs} } OPTIONAL,
}
K-ExtIEs RNSAP-PROTOCOL-EXTENSION ::= {
L-List ::= SEQUENCE (SIZE (1..maxL)) OF L
L ::= SEQUENCE {
                  M OPTIONAL,
   L-ExtIEs RNSAP-PROTOCOL-EXTENSION ::= {
ExampleMessage-Extensions RNSAP-PROTOCOL-EXTENSION ::= {
```

Annex D (normative): DRNS Behaviour at SRNC or RNSAP Signalling Bearer Failure

This annex describes the DRNC actions in the event of SRNC or RNSAP Signalling Bearer failure when all or some of the UE Contexts related to the SRNC need to be removed in DRNC.

D.1 Detection of SRNC or RNSAP Signalling Bearer/Connection Failure

Termination of all or some of the UE Contexts in DRNC which are related to an SRNC may be triggered due to failure of SRNC, RNSAP Signalling Bearer or the Iur signalling connection of an UE(s).

D.1.1 Termination of all UE Contexts Related to a Specific SRNC

Termination of all UE Contexts in DRNC which are related to a specific SRNC is triggered if the RNSAP Signalling Bearer failure is detected by the RNSAP according to the procedure described in the sub-clause 4.5.1.5.1 of TS 25.420. By "all" UE Contexts, it means all Ues having dedicated and/or common channel resources.

D.1.2 Termination of Specific UE Context

Termination of a specific UE Context in DRNC is triggered for an UE which has dedicated transport channel resources according to the procedure described in the sub-clause 4.5.1.5.2 of TS 25.420.

D.2 DRNC Actions at UE Context Termination

When termination of the UE Context is required, the DRNC shall remove any common and/or dedicated radio resources related to the UE Context. The DRNC shall also initiate release of the dedicated or common user plane resources that were involved in these UE contexts. In addition, if it is possible the DRNC shall release the RRC connection.

Annex E (informative): Change History

| TSG # | TSG Doc. | CR | Rev | Subject/Comment | New |
|---------|-----------|------|----------|---|-------|
| 09/2009 | - | - | - | Release 9 version created based on v8.6.0 | 9.0.0 |
| 45 | RP-090777 | 1521 | 2 | Introduction of UE AMBR concept in UMTS | 9.0.0 |
| 45 | RP-090774 | | 1 | Introduction of TxAA extension for non-MIMO Ues | 9.0.0 |
| 45 | RP-090772 | | 2 | Introduction of Dual-Band HSDPA | 9.0.0 |
| 45 | RP-090773 | | 1 | Introduction of MIMO for DC HSDPA | 9.0.0 |
| 46 | RP-091188 | | - | Introduction of Cell Portion for 1.28 Mcps TDD | 9.1.0 |
| 46 | RP-091187 | | 1 | Single Stream MIMO for DC-HSDPA | 9.1.0 |
| 46 | RP-091186 | | - | Activation and deactivation of secondary carrier in non serving Node B | 9.1.0 |
| 46 | RP-091182 | | 1 | Correction of abnormal conditions for Dual cell HS-DSCH in RL Addition procedure | 9.1.0 |
| 46 | RP-091180 | | 1 | Clarification of the meaning of BIT STRING type IEs for SPS operation for 1.28Mcps | 9.1.0 |
| 46 | RP-091181 | 1558 | 1 | MAC-e Reset Indicator for MAC-I Reset | 9.1.0 |
| 46 | RP-091182 | | - | Further Corrections for DC-HSDPA | 9.1.0 |
| 46 | RP-091179 | 1563 | 1 | Wrong ref in tabular | 9.1.0 |
| 46 | RP-091179 | | | STTD is cell specific in Dual-Cell HSDPA | 9.1.0 |
| 46 | RP-091186 | 1568 | 2 | Introduction of Dual Cell E-DCH mode of operation | 9.1.0 |
| 46 | RP-091187 | 1571 | | Removal of MAC-ehs format indicator | 9.1.0 |
| 46 | RP-091179 | | | Correction on IE "E-AGCH Table Choice" | 9.1.0 |
| 46 | RP-091186 | | 1 | Introduction of Re9 HSPA Capability into RNSAP | 9.1.0 |
| 47 | RP-100215 | | | Addition of HS-DSCH physical layer category over lur | 9.2.0 |
| 47 | RP-100219 | | 1 | E-RNTI Allocation for UE moves to Cell_FACH from Cell_DCH | 9.2.0 |
| 47 | RP-100215 | | | Allow reconfiguration of some les in RL Addition procedure | 9.2.0 |
| 47 | RP-100219 | 1581 | | Correction of DC-HSDPA Capability in Iur | 9.2.0 |
| 47 | RP-100218 | | | Correction for the description of E-DCH serving radio link IE for E-DCH semi-persistent operation | 9.2.0 |
| 47 | RP-100215 | 1586 | | Combining E-DCH Radio Links within the RLS | 9.2.0 |
| 47 | RP-100220 | | 1 | Correction of Multi-cell Capability Report in Iur | 9.2.0 |
| 47 | RP-100230 | 1588 | 2 | Introduction of HS-PDSCH resources on TS0 for 1.28Mcps TDD | 9.2.0 |
| 47 | RP-100217 | | 3 | Correction to state transition of Enhanced CELL_FACH UE for LCR TDD | 9.2.0 |
| 47 | RP-100230 | 1592 | 2 | Rel-9 Flexible cell combinations in DC-HSDPA | 9.2.0 |
| 47 | RP-100230 | 1593 | 1 | Addition of DGNSS Validity Period in RNSAP | 9.2.0 |
| 47 | RP-100229 | 1594 | 1 | Introduction of UE Aggregate Maximum Bit Rate Enforcement Indicator | 9.2.0 |
| 47 | RP-100218 | 1596 | 1 | Syncronization detection window configuration in CPC for 1.28 Mcps TDD | 9.2.0 |
| 47 | RP-100230 | 1597 | 2 | Measurement occasion configuration in CELL_DCH for 1.28Mcps TDD | 9.2.0 |
| 47 | RP-100216 | 1601 | | Correction for Procedural Text on E-RNTI Allocation at E-DCH Serving Cell Change | 9.2.0 |
| 47 | RP-100199 | | | Indication of Precoding Weight Set Restriction preference | 9.2.0 |
| 47 | RP-100229 | 1605 | | Rapporteur's update of RNSAP protocol | 9.2.0 |
| 47 | RP-100224 | | 3 | Corrections to DC HSUPA | 9.2.0 |
| 47 | RP-100221 | 1608 | | Remove Cell Specific HARQ memory partitioning for DC HSDPA+MIMO and additional corrections for HS-DSCH preconfiguration | 9.2.0 |
| 04/2010 | | | | Corrected a typo in ASN.1 to make it pass the syntax checker | 9.2.1 |
| 04/2010 | | | | ToC updated | 9.2.2 |
| 04/2010 | | | | Corrupted headers fixed | 9.2.3 |
| 48 | RP-100592 | 1618 | 1 | CPC parameters missing for serving HS-DSCH RL change in RL Addition procedure | 9.3.0 |
| 48 | RP-100593 | | i | Correction of procedure text that appears to be duplicated and mis-placed | 9.3.0 |
| 48 | RP-100594 | | 2 | CQI Feedback Cycle k for DC-HSDPA and MIMO operation | 9.3.0 |
| 48 | RP-100591 | | <u> </u> | Correction when the power offset for S-CPICH for MIMO is zero | 9.3.0 |
| 48 | RP-100545 | | i | Correction for Enhanced Serving Cell Change | 9.3.0 |
| 49 | RP-100904 | | 1 | Clarification of 64 QAM usage at intra Node B serving HS-DSCH RL change | 9.4.0 |
| 49 | RP-100909 | | 2 | Corrections to HSDPA secondary serving cell list handling | 9.4.0 |
| 49 | RP-100905 | | 1 | Correction of procedure text for E-DCH SPS operation | 9.4.0 |
| 49 | RP-100904 | | i | Addition of UE with enhanced HS-SCCH support indicator IE for Cell_FACH | 9.4.0 |
| | | | | · · · · · · · · · · · · · · · · · · · | |

History

| Document history | | | | | |
|------------------|---------------|-------------|--|--|--|
| V9.1.0 | February 2010 | Publication | | | |
| V9.2.3 | April 2010 | Publication | | | |
| V9.3.0 | July 2010 | Publication | | | |
| V9.4.0 | October 2010 | Publication | | | |
| | | | | | |