## ETSI TS 126 194 V6.0.0 (2004-12)

Technical Specification

Digital cellular telecommunications system (Phase 2+);
Universal Mobile Telecommunications System (UMTS);
Mandatory Speech Codec speech processing functions
AMR Wideband speech codec;
Voice Activity Detector (VAD)
(3GPP TS 26.194 version 6.0.0 Release 6)



Reference
RTS/TSGS-0426194v600

Keywords
GSM, UMTS

#### **ETSI**

650 Route des Lucioles F-06921 Sophia Antipolis Cedex - FRANCE

Tel.: +33 4 92 94 42 00 Fax: +33 4 93 65 47 16

Siret N° 348 623 562 00017 - NAF 742 C Association à but non lucratif enregistrée à la Sous-Préfecture de Grasse (06) N° 7803/88

#### Important notice

Individual copies of the present document can be downloaded from: <u>http://www.etsi.org</u>

The present document may be made available in more than one electronic version or in print. In any case of existing or perceived difference in contents between such versions, the reference version is the Portable Document Format (PDF). In case of dispute, the reference shall be the printing on ETSI printers of the PDF version kept on a specific network drive within ETSI Secretariat.

Users of the present document should be aware that the document may be subject to revision or change of status.

Information on the current status of this and other ETSI documents is available at

<a href="http://portal.etsi.org/tb/status/status.asp">http://portal.etsi.org/tb/status/status.asp</a></a>

If you find errors in the present document, please send your comment to one of the following services: http://portal.etsi.org/chaircor/ETSI\_support.asp

#### **Copyright Notification**

No part may be reproduced except as authorized by written permission. The copyright and the foregoing restriction extend to reproduction in all media.

© European Telecommunications Standards Institute 2004.
All rights reserved.

**DECT**<sup>TM</sup>, **PLUGTESTS**<sup>TM</sup> and **UMTS**<sup>TM</sup> are Trade Marks of ETSI registered for the benefit of its Members. **TIPHON**<sup>TM</sup> and the **TIPHON logo** are Trade Marks currently being registered by ETSI for the benefit of its Members. **3GPP**<sup>TM</sup> is a Trade Mark of ETSI registered for the benefit of its Members and of the 3GPP Organizational Partners.

## Intellectual Property Rights

IPRs essential or potentially essential to the present document may have been declared to ETSI. The information pertaining to these essential IPRs, if any, is publicly available for **ETSI members and non-members**, and can be found in ETSI SR 000 314: "Intellectual Property Rights (IPRs); Essential, or potentially Essential, IPRs notified to ETSI in respect of ETSI standards", which is available from the ETSI Secretariat. Latest updates are available on the ETSI Web server (http://webapp.etsi.org/IPR/home.asp).

Pursuant to the ETSI IPR Policy, no investigation, including IPR searches, has been carried out by ETSI. No guarantee can be given as to the existence of other IPRs not referenced in ETSI SR 000 314 (or the updates on the ETSI Web server) which are, or may be, or may become, essential to the present document.

#### **Foreword**

This Technical Specification (TS) has been produced by ETSI 3rd Generation Partnership Project (3GPP).

The present document may refer to technical specifications or reports using their 3GPP identities, UMTS identities or GSM identities. These should be interpreted as being references to the corresponding ETSI deliverables.

The cross reference between GSM, UMTS, 3GPP and ETSI identities can be found under <a href="http://webapp.etsi.org/key/queryform.asp">http://webapp.etsi.org/key/queryform.asp</a>.

## Contents

| Intelle | ectual Property Rights                         | 2  |
|---------|--|----|
| Forew   | word   | 2  |
|         | word   |    |
|         |  |    |
| 1       | Scope  | 5  |
| 2       | Normative References                           | 5  |
| 3       | Technical Description                          | 5  |
| 3.1     | Definitions, symbols and abbreviations         |    |
| 3.1.1   | Definitions                                    | 5  |
| 3.1.2   | Symbols  | 5  |
| 3.1.2.1 | 1 Variables                                    | 5  |
| 3.1.2.2 | 2 Constants                                    | 6  |
| 3.1.2.3 | Functions                                      | 7  |
| 3.1.3   | Abbreviations                                  | 8  |
| 3.2     | General  | 8  |
| 3.3     | Functional description                         | 8  |
| 3.3.1   | Filter bank and computation of sub-band levels |    |
| 3.3.2   | Tone detection                                 | 11 |
| 3.3.3   | VAD decision                                   |    |
| 3.3.3.1 | 1 Hangover addition                            | 12 |
| 3.3.3.2 | 2 Background noise estimation                  | 13 |
| 3.3.3.3 |  |    |
| 4       | Computational details                          | 15 |
| Anne    | ex A (informative): Change history             | 16 |
| Histor  | ` '  | 17 |

## **Foreword**

This Technical Specification has been produced by the 3GPP.

This document specifies the Voice Activity Detector (VAD) to be used in the Discontinuous Transmission (DTX) as described in [3].

The contents of the present document are subject to continuing work within the TSG and may change following formal TSG approval. Should the TSG modify the contents of this TS, it will be re-released by the TSG with an identifying change of release date and an increase in version number as follows:

Version x.y.z

#### where:

- x the first digit:
  - 1 presented to TSG for information;
  - 2 presented to TSG for approval;
  - 3 Indicates TSG approved document under change control.
- y the second digit is incremented for all changes of substance, i.e. technical enhancements, corrections, updates, etc.
- z the third digit is incremented when editorial only changes have been incorporated in the specification;

## 1 Scope

This document specifies the Voice Activity Detector (VAD) to be used in the Discontinuous Transmission (DTX) as described in [3].

The requirements are mandatory on any VAD to be used either in User Equipment (UE) or Base Station Systems (BSS)s that utilize the AMR wideband speech codec.

## 2 Normative References

This TS incorporates by dated and undated reference, provisions from other publications. These normative references are cited in the appropriate places in the text and the publications are listed hereafter. For dated references, subsequent amendments to or revisions of any of these publications apply to this TS only when incorporated in it by amendment or revision. For undated references, the latest edition of the publication referred to applies.

- [1] 3GPP TS 26.173: "ANSI-C code for the Adaptive Multi-Rate Wideband speech codec" .
- [2] 3GPP TS 26.190: "AMR Wideband Speech Codec; Speech Transcoding Functions" .
- [3] 3GPP TS 26.193: "AMR Wideband Speech codec; Source Controlled Rate Operation".
- [4] ITU, The International Telecommunications Union, Blue Book, Vol. III, Telephone Transmission Quality, IXth Plenary Assembly, Melbourne, 14-25 November, 1988, Recommendation G.711, Pulse code modulation (PCM) of voice frequencies.

## 3 Technical Description

## 3.1 Definitions, symbols and abbreviations

#### 3.1.1 Definitions

For the purposes of this TS, the following definitions apply:

**frame:** Time interval of 20 ms corresponding to the time segmentation of the speech transcoder.

## 3.1.2 Symbols

For the purposes of this TS, the following symbols apply.

#### 3.1.2.1 Variables

bckr\_est[n] background noise estimate at the frequency band "n"

hang\_count hangover counter, used by VAD hangover addition

**level[n]** signal level at the frequency band "n"

new\_speech pointer of the speech encoder, points a buffer containing last received samples of a

speech frame [2]

noise level estimated noise level

pow\_sum input power

s(i) samples of the input frame

**snr\_sum** measure between input frame and noise estimate

speech\_level estimated speech level

**stat\_count** stationary counter

**stat\_rat** measure indicating stationary of the input frame

tone\_flag flag indicating the presence of a tone

vad\_thr VAD threshold

VAD\_flag Boolean VAD flag

vadreg intermediate VAD decision

#### 3.1.2.2 Constants

**ALPHA\_UP1** constant for updating noise estimate (see subclause 3.3.5.2)

**ALPHA\_DOWN1** constant for updating noise estimate (see subclause 3.3.5.2)

**ALPHA\_UP2** constant for updating noise estimate (see subclause 3.3.5.2)

**ALPHA\_DOWN2** constant for updating noise estimate (see subclause 3.3.5.2)

**ALPHA3** constant for updating noise estimate (see subclause 3.3.5.2)

**ALPHA4** constant for updating average signal level (see subclause 3.3.5.2)

**ALPHA5** constant for updating average signal level (see subclause 3.3.5.2)

**BURST\_HIGH** constant for controlling VAD hangover addition (see subclause 3.3.5.1)

**BURST\_P1** constant for controlling VAD hangover addition (see subclause 3.3.5.1)

**BURST\_SLOPE** constant for controlling VAD hangover addition (see subclause 3.3.5.1)

**COEFF3** coefficient for the filter bank (see subclause 3.3.1)

**COEFF5\_1** coefficient for the filter bank (see subclause 3.3.1)

**COEFF5\_2** coefficient for the filter bank (see subclause 3.3.1)

**HANG\_HIGH** constant for controlling VAD hangover addition (see subclause 3.3.5.1)

**HANG\_LOW** constant for controlling VAD hangover addition (see subclause 3.3.5.1)

**HANG\_P1** constant for controlling VAD hangover addition (see subclause 3.3.5.1)

**HANG\_SLOPE** constant for controlling VAD hangover addition (see subclause 3.3.5.1)

**FRAME\_LEN** size of a speech frame, 256 samples (20 ms)

MIN\_SPEECH\_LEVEL1 constant for speech estimation (see subclause 3.3.5.3)

MIN\_SPEECH\_LEVEL2 constant for speech estimation (see subclause 3.3.5.3)

MIN\_SPEECH\_SNR constant for VAD threshold adaptation (see subclause 3.3.5)

NO\_P1 constant for VAD threshold adaptation (see subclause 3.3.5)

NO SLOPE constant for VAD threshold adaptation (see subclause 3.3.5)

NOISE\_MAX maximum value for noise estimate (see subclause 3.3.5.2)

**NOISE\_MIN** minimum value for noise estimate (see subclause 3.3.5.2)

**POW\_TONE\_THR** threshold for tone detection (see subclause 3.3.5)

**SP\_ACTIVITY\_COUNT** constant for speech estimation (see subclause 3.3.5.3)

**SP\_ALPHA\_DOWN** constant for speech estimation (see subclause 3.3.5.3)

**SP\_ALPHA\_UP** constant for speech estimation (see subclause 3.3.5.3)

**SP\_CH\_MAX** constant for VAD threshold adaptation (see subclause 3.3.5)

**SP\_CH\_MIN** constant for VAD threshold adaptation (see subclause 3.3.5)

**SP\_EST\_COUNT** constant for speech estimation (see subclause 3.3.5.3)

**SP P1** constant for VAD threshold adaptation (see subclause 3.3.5)

**SP\_SLOPE** constant for VAD threshold adaptation (see subclause 3.3.5)

**STAT\_COUNT** threshold for stationary detection (see subclause 3.3.5.2)

**STAT\_THR** threshold for stationary detection (see subclause 3.3.5.2)

**STAT\_THR\_LEVEL** threshold for stationary detection (see subclause 3.3.5.2)

**THR\_HIGH** constant for VAD threshold adaptation (see subclause 3.3.5)

**TONE\_THR** threshold for tone detection (see subclause 3.3.3)

VAD\_POW\_LOW constant for controlling VAD hangover addition (see subclause 3.3.5.1)

#### 3.1.2.3 Functions

+ Addition

Subtraction

\* Multiplication

/ Division

|x| absolute value of x

AND Boolean AND

OR Boolean OR

$$\sum_{b}^{b} x(n) = x(a) + x(a+1) + \dots + x(b-1) + x(b)$$

$$\mathbf{MIN(x,y)} = \begin{cases} x, x \le y \\ y, y < x \end{cases}$$

$$\mathbf{MAX(x,y)} = \begin{cases} x, x \ge y \\ y, y > x \end{cases}$$

#### 3.1.3 Abbreviations

ANSI American National Standards Institute
DTX Discontinuous Transmission
VAD Voice Activity Detector
CNG Comfort Noise Generation

#### 3.2 General

The function of the VAD algorithm is to indicate whether each 20 ms frame contains signals that should be transmitted, e.g. speech, music or information tones. The output of the VAD algorithm is a Boolean flag (VAD flag) indicating presence of such signals.

## 3.3 Functional description

The block diagram of the VAD algorithm is depicted in Figure 1. The VAD algorithm uses parameters of the speech encoder to compute the Boolean VAD flag (VAD\_flag). This input frame for VAD is sampled at the 6.4 kHz frequency and thus it contains 256 samples. Samples of the input frame (s(i)) are divided into subbands and level of the signal (level[n]) in each band is calculated. Input for the tone detection function are the normalized open-loop pitch gains which are calculated by open-loop pitch analysis of the speech encoder. The tone detection function computes a flag (tone\_flag) which indicates presence of a signalling tone, voiced speech, or other strongly periodic signal. Background noise level (bckr\_est[n]) is estimated in each band based on the VAD decision, signal stationarity and the tone-flag. Intermediate VAD decision is calculated by comparing input SNR (level[n]/bckr\_est[n]) to an adaptive threshold. The threshold is adapted based on noise and long term speech estimates. Finally, the VAD flag is calculated by adding hangover to the intermediate VAD decision.

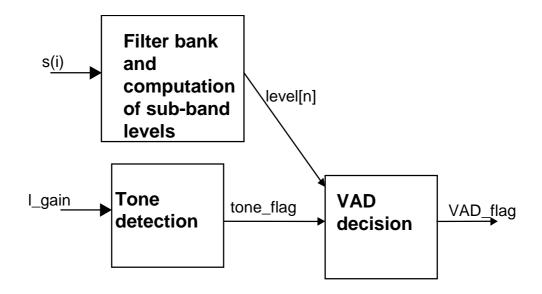


Figure 1. Simplified block diagram of the VAD algorithm

## 3.3.1 Filter bank and computation of sub-band levels

The input signal is divided into frequency bands using a 12-band filter bank (Figure 2). Cut-off frequencies for the filter bank are shown in Table 1.

Table 1. Cut-off frequencies for the filter bank

| Band number | Frequencies    |
|-------------|----------------|
| 1           | 0 – 200 Hz     |
| 2           | 200 – 400 Hz   |
| 3           | 400 – 600 Hz   |
| 4           | 600 – 800 Hz   |
| 5           | 800 – 1200 Hz  |
| 6           | 1200 – 1600 Hz |
| 7           | 1600 – 2000 Hz |
| 8           | 2000 – 2400 Hz |
| 9           | 2400 - 3200 Hz |
| 10          | 3200 – 4000 Hz |
| 11          | 4000 – 4800 Hz |
| 12          | 4800 – 6400 Hz |

Input for the filter bank is a speech frame pointed by the new\_speech pointer of the speech encoder [1]. Input values for the filter bank are scaled down by one bit. This ensures safe scaling, i.e. saturation can not occur during calculation of the filter bank.

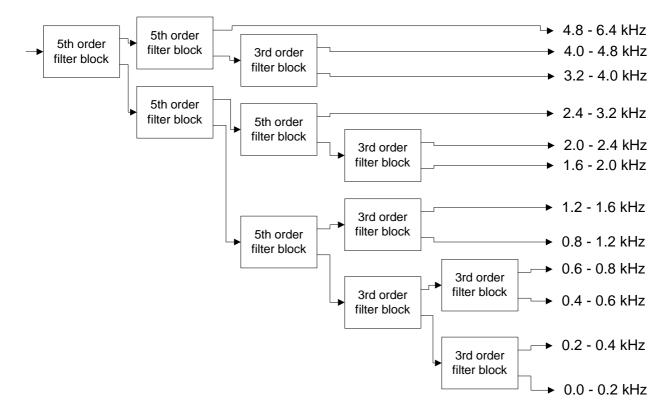


Figure 2. Filter bank

The filter bank consists of 5<sup>th</sup> and 3<sup>rd</sup> order filter blocks. Each filter block divides the input into high-pass and low-pass parts and decimates the sampling frequency by 2. The 5<sup>th</sup> order filter block is calculated as follows:

$$x_{l_n}(i) = 0.5 * (A_1(x(2*i)) + A_2(x(2*i+1)))$$
 (1a)

$$x_{hn}(i) = 0.5 * (A_1(x(2*i)) - A_2(x(2*i+1)))$$
 (1b)

where

x(i) input signal for a filter block

 $x_{ln}(i)$  low-pass component

 $x_{hn}(i)$  high-pass component

The 3<sup>rd</sup> order filter block is calculated as follows:

$$x_{l_n}(i) = 0.5 * (x(2*i+1) + A_3(x(2*i)))$$
 (2a)

$$x_{bn}(i) = 0.5 * (x(2 * i + 1) - A_3(x(2 * i)))$$
 (2b)

The filters  $A_1()$ ,  $A_2()$ , and  $A_3()$  are first order direct form all-pass filters, whose transfer function is given by:

$$A(z) = \frac{C + z^{-1}}{1 + C * z^{-1}},$$
(3)

where C is the filter coefficient.

Coefficients for the all-pass filters  $A_1()$ ,  $A_2()$ , and  $A_3()$  are COEFF5\_1, COEFF5\_2, and COEFF3, respectively.

Signal level is calculated at the output of the filter bank at each frequency band as follows:

$$level(n) = \sum_{i=START_n}^{END_n} |x_n(i)|, \qquad (4)$$

where:

n index for the frequency band

 $x_n(i)$  sample i at the output of the filter bank at frequency band n

$$START_n = \begin{cases} -6, & 1 \le n \le 4 \\ -12, & 5 \le n \le 8 \\ -24, & 9 \le n \le 11 \\ -48, & n = 12 \end{cases}$$

$$END_{n} = \begin{cases} 7, & 1 \le n \le 4 \\ 15, & 5 \le n \le 8 \\ 31, & 9 \le n \le 11 \\ 63, & n = 12 \end{cases}$$

Negative indices of  $x_n(i)$  refer to the previous frame.

#### 3.3.2 Tone detection

The purpose of the tone detection function is to detect information tones, vowel sounds and other periodic signals. The tone detection uses normalized open-loop pitch gains (ol\_gain), which are received from the speech encoder. If the pitch gain is higher than the constant TONE\_THR, tone is detected and the tone flag is set:

if (ol\_gain > TONE\_THR)

tone 
$$flag = 1$$

The open-loop pitch search and correspondingly the tone flag is computed twice in each frame, except for mode 6.60 kbit/s, where it is computed only once.

#### 3.3.3 VAD decision

The block diagram of the VAD decision algorithm is shown in figure 3.

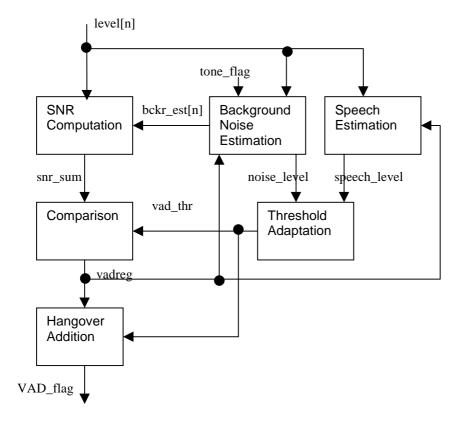


Figure 3. Simplified block diagram of the VAD decision algorithm

Power of the input frame is calculated as follows:

$$frame \_pow = \sum_{i=0}^{FRAME\_LEN} s(i) * s(i),$$
 (5)

where samples s(i) of the input frame are pointed by the new\_speech pointer of the speech encoder. Variable pow\_sum is sum of the powers of the current and previous frames. If pow\_sum is lower than the constant POW\_TONE\_THR, tone-flag is set to zero.

The difference between the signal levels of the input frame and the background noise estimate is calculated as follows:

$$snr \_sum = \sum_{n=1}^{12} MAX(1.0, \frac{level[n]}{bckr \_est[n]})^2, \qquad (6)$$

where:

level[n] signal level at band n

bckr\_est[n] level of background noise estimate at band n

VAD decision is made by comparing the variable snr\_sum to a threshold. The threshold (vad\_thr) is adapted to get desired sensitivity depending on estimated speech and background noise levels.

Average background noise level is calculated by adding noise estimates at each band except the lowest band:

$$noise\_level = \sum_{n=2}^{12} bckr\_est[n]$$
(7)

If SNR is lower that the threshold (MIN\_SPEECH\_SNR), speech level is increased as follows:

If (speech\_level/noise\_level < MIN\_SPEECH\_SNR)

Speech\_level = MIN\_SPEECH\_SNR \* noise\_level

Logarithmic value for noise estimate is calculated as follows:

$$i \log 2\_noise\_level = \log_2(noise\_level)$$
 (8)

Before logarithmic value from the speech estimate is calculated, MIN\_SPEECH\_SNR\*noise\_level is subtracted from the speech level to correct its value in low SNR situations.

$$i \log 2\_speech\_level = \log_2(speech\_level - MIN\_SPEECH\_SNR* noise\_level)$$
 (9)

Threshold for VAD decision is calculated as follows:

where NO\_SLOPE, SP\_SLOPE, NO\_P1, SP\_P1, THR\_HIGH, SP\_CH\_MAX and SP\_CH\_MIN are constants.

The variable vadreg indicates intermediate VAD decision and it is calculated as follows:

if (snr\_sum > vad\_thr)
 vadreg = 1
else
 vadreg = 0

#### 3.3.3.1 Hangover addition

Before the final VAD flag is given, a hangover is added. The hangover addition helps to detect low power endings of speech bursts, which are subjectively important but difficult to detect.

VAD flag is set to '1' if less that hang\_len frames with '0' decision have been elapsed since burst\_len consecutive '1' decisions have been detected. The variables hang\_len and burst\_len are computed using vad\_thr as follows:

```
hang_len = MAX(HANG_LOW, (HANG_SLOPE * (vad_thr - HANG_P1) + HANG_HIGH)) (11)
burst_len = BURST_SLOPE * (vad_thr - BURST_P1) + BURST_HIGH) (12)
```

The power of the input frame is compared to a threshold (VAD\_POW\_LOW). If the power is lower, the VAD flag is set to '0' and no hangover is added. The VAD\_flag is calculated as follows:

```
Vad_flag = 0;
if (pow_sum < VAD_POW_LOW)
   burst_count = 0
   hang_count = 0
else
   if (vadreg = 1)
        burst_count = burst_count + 1
        if (burst_count >= burst_len)
            hang_count = hang_len
        VAD_flag = 1
   else
        burst_count = 0
        if (hang_count > 0)
        hang_count = hang_count - 1
        VAD_flag=1
```

#### 3.3.3.2 Background noise estimation

Background noise estimate (bckr\_est[n]) is updated using amplitude levels of the previous frame. Thus, the update is delayed by one frame to avoid undetected start of speech bursts to corrupt the noise estimate. The update speed for the current frame is selected using intermediate VAD decisions (vadreg) and stationarity counter (stat\_count) as follows:

```
if (vadreg for the last 4 frames has been zero)
   alpha_up = ALPHA_UP1
   alpha_down = ALPHA_DOWN1
else if (stat_count = 0)
   alpha_up = ALPHA_UP2
   alpha_down = ALPHA_DOWN2
else
   alpha_up = 0
   alpha_down = ALPHA3
```

The variable stat\_count indicates stationary and its purpose is explained later in this subclause. The variables alpha\_up and alpha\_down define the update speed for upwards and downwards, respectively. The update speed for each band "n" is selected as follows:

```
if (bckr\_est_m[n] < level_{m-1}[n])

alpha[n] = alpha_up

else

alpha[n] = alpha_down
```

Finally, noise estimate is updated as follows:

$$bckr_est_{m+1}[n] = (1.0 - alpha[n]) * bckr_est_m[n] + alpha[n] * level_{m-1}[n],$$
 (13)

where:

```
n index of the frequency band
```

m index of the frame

Level of the background estimate (bckr\_est[n]) is limited between constants NOISE\_MIN and NOISE\_MAX.

If level of background noise increases suddenly, vadreg will be set to "1" and background noise is not normally updated upwards. To recover from this situation, update of the background noise estimate is enabled if the intermediate VAD decision (vadreg) is '1' for long enough time and spectrum is stationary. Stationary (stat\_rat) is estimated using following equation:

$$stat \_rat = \sum_{n=1}^{12} \frac{MAX(STAT\_THR\_LEVEL, MAX(ave \_level_m[n], level_m[n]))}{MAX(STAT\_THR\_LEVEL, MIN(ave \_level_m[n], level_m[n]))}$$
(14)

where:

STAT\_THR\_LEVEL a constant

n index of the frequency band

m index of the frame

ave level average level of the input signal

If the stationary estimate (stat\_rat) is higher than a threshold, the stationary counter (stat\_count) is set to the initial value defined by constant STAT\_COUNT. If the signal is not stationary but speech has been detected (VAD decision is '1'), stat\_count is decreased by one in each frame until it is zero.

```
if (5 last tone flags have been one)
    stat_count = STAT_COUNT
else
    if (8 last internal VAD decisions have been zero) OR (stat_rat > STAT_THR)
        stat_count = STAT_COUNT
    else
        if (vadreg) AND (stat_count ≠ 0)
        stat_count = stat_count - 1
```

The average signal levels (ave\_level[n]) are calculated as follows:

$$ave\_level_{m+1}[n] = (1.0 - alpha) * ave\_level_m[n] + alpha * level_m[n]$$

$$(15)$$

The update speed (alpha) for the previous equation is selected as follows:

```
if (stat_count = STAT_COUNT)
    alpha = 1.0
else if (vadreg = 1)
    alpha=ALPHA5
else
    alpha = ALPHA4
```

#### 3.3.3.3 Speech level estimation

First, full-band input level is calculated by summing input levels in each band except the lowest band as follows:

$$in\_level = \sum_{n=2}^{12} level[n]$$
 (16)

A frame is assumed to contain speech if its level if high enough (MIN\_SPEECH\_LEVEL1), and the intermediate VAD flag (vadreg) is set or the input level is higher than the current speech level estimate. Maximum level (sp\_max) from SP\_EST\_COUNT frames is searched. If the SP\_ACTIVITY\_COUNT number of speech frames is located in within SP\_EST\_COUNT number of frames, speech level estimate is updated by the maximum signal level (sp\_max). The pseudocode for the speech level estimation is as follows:

```
If (SP_ACTIVITY_COUNT > SP_EST_COUNT - sp_est_cnt + sp_max_cnt)
    sp_est_cnt = 0
    sp_max_cnt = 0
    sp_max = 0
```

## 4 Computational details

A low level description has been prepared in form of ANSI C-code [1].

# Annex A (informative): Change history

| Change history |       |           |    |     |                                      |       |       |  |  |
|----------------|-------|-----------|----|-----|--------------------------------------|-------|-------|--|--|
| Date           | TSG # | TSG Doc.  | CR | Rev | Subject/Comment                      | Old   | New   |  |  |
| 03-2001        | 11    | SP-010089 |    |     | Version 2.0.0 presented for approval |       | 5.0.0 |  |  |
| 12-2004        | 26    |           |    |     | Version for Release 6                | 5.0.0 | 6.0.0 |  |  |
|                |       |           |    |     |                                      |       |       |  |  |
|                |       |           |    |     |                                      |       |       |  |  |
|                |       |           |    |     |                                      |       |       |  |  |

## History

| Document history |               |             |  |  |  |  |  |
|------------------|---------------|-------------|--|--|--|--|--|
| V6.0.0           | December 2004 | Publication |  |  |  |  |  |
|                  |               |             |  |  |  |  |  |
|                  |               |             |  |  |  |  |  |
|                  |               |             |  |  |  |  |  |
|                  |               |             |  |  |  |  |  |