# ETSI TS 129 118 V11.5.0 (2013-01)



Universal Mobile Telecommunications System (UMTS); LTE;

Mobility Management Entity (MME)
- Visitor Location Register (VLR)
SGs interface specification
(3GPP TS 29.118 version 11.5.0 Release 11)



Reference
RTS/TSGC-0129118vb50

Keywords
LTE,UMTS

#### **ETSI**

650 Route des Lucioles F-06921 Sophia Antipolis Cedex - FRANCE

Tel.: +33 4 92 94 42 00 Fax: +33 4 93 65 47 16

Siret N° 348 623 562 00017 - NAF 742 C Association à but non lucratif enregistrée à la Sous-Préfecture de Grasse (06) N° 7803/88

### Important notice

Individual copies of the present document can be downloaded from: <a href="http://www.etsi.org">http://www.etsi.org</a>

The present document may be made available in more than one electronic version or in print. In any case of existing or perceived difference in contents between such versions, the reference version is the Portable Document Format (PDF). In case of dispute, the reference shall be the printing on ETSI printers of the PDF version kept on a specific network drive within ETSI Secretariat.

Users of the present document should be aware that the document may be subject to revision or change of status.

Information on the current status of this and other ETSI documents is available at

<a href="http://portal.etsi.org/tb/status/status.asp">http://portal.etsi.org/tb/status/status.asp</a></a>

If you find errors in the present document, please send your comment to one of the following services: http://portal.etsi.org/chaircor/ETSI\_support.asp

### **Copyright Notification**

No part may be reproduced except as authorized by written permission. The copyright and the foregoing restriction extend to reproduction in all media.

© European Telecommunications Standards Institute 2013.
All rights reserved.

**DECT**<sup>TM</sup>, **PLUGTESTS**<sup>TM</sup>, **UMTS**<sup>TM</sup> and the ETSI logo are Trade Marks of ETSI registered for the benefit of its Members. **3GPP**<sup>TM</sup> and **LTE**<sup>TM</sup> are Trade Marks of ETSI registered for the benefit of its Members and of the 3GPP Organizational Partners.

GSM® and the GSM logo are Trade Marks registered and owned by the GSM Association.

# Intellectual Property Rights

IPRs essential or potentially essential to the present document may have been declared to ETSI. The information pertaining to these essential IPRs, if any, is publicly available for **ETSI members and non-members**, and can be found in ETSI SR 000 314: "Intellectual Property Rights (IPRs); Essential, or potentially Essential, IPRs notified to ETSI in respect of ETSI standards", which is available from the ETSI Secretariat. Latest updates are available on the ETSI Web server (http://ipr.etsi.org).

Pursuant to the ETSI IPR Policy, no investigation, including IPR searches, has been carried out by ETSI. No guarantee can be given as to the existence of other IPRs not referenced in ETSI SR 000 314 (or the updates on the ETSI Web server) which are, or may be, or may become, essential to the present document.

# **Foreword**

This Technical Specification (TS) has been produced by ETSI 3rd Generation Partnership Project (3GPP).

The present document may refer to technical specifications or reports using their 3GPP identities, UMTS identities or GSM identities. These should be interpreted as being references to the corresponding ETSI deliverables.

The cross reference between GSM, UMTS, 3GPP and ETSI identities can be found under <a href="http://webapp.etsi.org/key/queryform.asp">http://webapp.etsi.org/key/queryform.asp</a>.

# Contents

Intell	lectual Property Rights	2
Forev	word	2
Forev	word	8
1	Scope	g
2	References	
3	Definitions and abbreviations	
3.1	Definitions and aboveviations.	
3.2	Abbreviations	
4	Description of the SGs association between a VLR and an MME	11
4.1	General	11
4.2	SGs association at the VLR	11
4.2.1	General	
4.2.2		
4.3	SGs association at the MME	
4.3.1	General	
4.3.2		
4.3.3	States at the MME	13
5	Procedures for SGs	
5.1	Paging for non-EPS services procedure	
5.1.1	General description	
5.1.2		
5.1.2.		
5.1.2.		
5.1.2.		
5.1.2.	6 6	
5.1.2. 5.1.3		
5.1.3 5.1.3.		
5.1.3. 5.1.3.		
5.1.3.	$\mathcal{E}$	
5.2	Location update for non-EPS services procedure	
5.2.1		19
5.2.2		
5.2.2.		
5.2.2.		
5.2.2.	1	
5.2.2.		
5.2.2.	.5 Abnormal cases	23
5.2.3	Procedures in the VLR	23
5.2.3.		23
5.2.3.		23
5.2.3.	±	
5.2.3.	1	
5.2.3.		
5.3	Non-EPS alert procedure	
5.3.1	1	
5.3.2		
5.3.2.		
5.3.2.	1	
5.3.2.		
5.3.2.		
5.3.2.		
5.3.3	Procedures in the MME	

5.3.3.1	Alert response	25
5.3.3.2	Alert failure	
5.3.3.3	Alert indication	26
5.4	Explicit IMSI detach from EPS services	26
5.4.1	General description	26
5.4.2	Procedures in the MME	26
5.4.2.1	Explicit EPS detach initiation	26
5.4.2.2	Explicit EPS detach response	27
5.4.2.3	Abnormal cases	
5.4.3	Procedures in the VLR	
5.5	Explicit IMSI detach from non-EPS services	
5.5.1	General description	
5.5.2	Procedures in the MME	
5.5.2.1	Explicit IMSI detach initiation	
5.5.2.2	Explicit IMSI detach response	
5.5.2.3	Abnormal cases	
5.5.3	Procedures in the VLR	
5.6	Implicit IMSI detach from non-EPS services	
5.6.1	General description	
5.6.2	Procedures in the MME	
5.6.3	Procedures in the VLR.	
5.7	VLR failure procedure.	
5.7.1	General description	
5.7.2	Procedures in the VLR	
5.7.2.1	VLR Reset Initiation	
5.7.2.2	VLR Reset Response	
5.7.2.3	Abnormal cases	
5.7.3	Procedures in the MME	
5.7.3.1	VLR fails with restart	
5.7.3.2	VLR fails without restart	
5.8	MME failure procedure	
5.8.1	General description	
5.8.2	Procedures in the MME	
5.8.2.1	MME Reset Initiation	31
5.8.2.2	MME Reset Response	31
5.8.2.3	Abnormal cases	31
5.8.3	Procedures in the VLR	31
5.9	HSS failure	32
5.9.1	General description	
5.9.2	Procedures in the MME	
5.10	MM information procedure	
5.10.1	General description	
5.10.2	Procedures in the VLR.	
5.10.3	Procedures in the MME	
5.11	Procedure for tunnelling of NAS messages	
5.11.1	General description	
5.11.2	Uplink unitdata procedure	
5.11.2.1	Procedures in the MME	
5.11.2.1	Procedures in the VLR	
5.11.2.2 5.11.2.2.1		
	General description	
5.11.2.2.2		
5.11.2.3	Void	
5.11.3	Downlink unitdata procedure	
5.11.3.1	Procedures in the VLR	
5.11.3.2	Procedures in the MME	
5.11.3.2.1	General description	
5.11.3.2.2		
5.11.3.3	Void	
5.11.4	Release procedure	
5.12	Service request procedure.	
5.12.1	General description	35
5.12.2	Procedures in the MME	35

5.12.3	Procedures in the VLR	35
5.13	Service abort procedure	36
5.13.1	1	
5.13.2	Procedures in the VLR	36
5.13.3	Procedures in the MME	36
5.14	Implicit IMSI detach from EPS services	36
5.14.1	General description	36
5.14.2	Procedures in the MME	37
5.14.3	Procedures in the VLR	37
_	00.4	25
6	SGs transport	
6.1	General	
6.2	IP layer	
6.3	Transport layer	37
7	Error handling	38
7.1	General	
7.2	Message too short	
7.3	Unknown or unforeseen message type	
7.4	Missing mandatory information element	
7.5	Information elements unknown or unforeseen in the message	
7.6	Out of sequence information elements	
7.7	Repeated information elements	
7.8	Syntactically incorrect mandatory information element	
7.9	Syntactically incorrect optional information elements	
7.10	Conditional information element errors	
7.11	Information elements with semantically incorrect contents	
	·	
8	Message functional definitions and contents	
8.1	SGsAP-ALERT-ACK message	
8.2	SGsAP-ALERT-REJECT message	
8.3	SGsAP-ALERT-REQUEST message	
8.4	SGsAP-DOWNLINK-UNITDATA message	
8.5	SGsAP-EPS-DETACH-ACK message	
8.6	SGsAP-EPS-DETACH-INDICATION message	
8.7	SGsAP-IMSI-DETACH-ACK message	
8.8	SGsAP-IMSI-DETACH-INDICATION message	
8.9	SGsAP-LOCATION-UPDATE-ACCEPT message	
8.9.1	Message definition	
8.9.2	New TMSI, or IMSI	42
8.10	SGsAP-LOCATION-UPDATE-REJECT message	
8.10.1		
8.10.2		
8.11	SGsAP-LOCATION-UPDATE-REQUEST message	
8.11.1	$\mathcal{S}$	
8.11.2		
8.11.3		
8.11.4		
8.11.5		
8.11.6		
8.11.7		
8.11.8	1	
8.12	SGsAP-MM-INFORMATION-REQUEST	
8.13	SGsAP-PAGING-REJECT message	
8.14	SGsAP-PAGING-REQUEST message	
8.14.1	e	
8.14.2		
8.14.3		
8.14.4		
8.14.5		
8.14.6		
8.14.7		
8.14.8	LCS client identity	46

8.14.9	Channel needed	46
8.14.10	eMLPP priority	46
8.14.11	Additional paging indicators	46
8.15	SGsAP-RESET-ACK message	
8.15.1	Message definition	
8.15.2	MME name	
8.15.3	VLR name	
8.16	SGsAP-RESET-INDICATION message	
8.16.1	Message definition	
8.16.2	MME name	
8.16.3	VLR name	
8.17	SGsAP-SERVICE-REQUEST message	
8.17.1	Message definition	
8.17.2	IMEISV	
8.17.3	UE Time Zone	
8.17.4	Mobile Station Classmark 2	
8.17.5	TAI	
8.17.6	E-CGI.	
8.17.7	UE EMM Mode	
8.18	SGsAP-STATUS message	
8.18.1	Message definition	
8.18.2	IMSI	
8.19	SGsAP-TMSI-REALLOCATION-COMPLETE message	
8.20 8.21	SGsAP-UE-ACTIVITY-INDICATION message	
8.22	SGsAP-UE-UNREACHABLE message	
8.22.1	SGsAP-UPLINK-UNITDATA message	
8.22.1	IMEISV	
8.22.3	UE Time Zone	
8.22.4	Mobile Station Classmark 2	
8.22.5	TAI	
8.22.6	E-CGI	
8.23	SGsAP-RELEASE-REQUEST message	
8.23.1	Message definition	
8.23.2	SGs Cause	
8.24	SGsAP-SERVICE-ABORT-REQUEST message	
8.24.1	Message definition	
	nformation element coding	
9.1	Overview	51
9.2	Message type	
9.3	Information element identifiers	
9.3a	Length indicator	
9.4	Information elements	
9.4.1	CLI	
9.4.2	EPS location update type	
9.4.3	Erroneous message	
9.4.3a	E-UTRAN Cell Global Identity	
9.4.4	Global CN-Id	
9.4.5	IMEISV	
9.4.6	IMSI	
9.4.7	IMSI detach from EPS service type	
9.4.8	IMSI detach from non-EPS service type	
9.4.9	LCS client identity	
9.4.10	LCS indicator	
9.4.11	Location area identifier	
9.4.12	MM information	
9.4.13	MME name	
9.4.14	Mobile identity	
9.4.14a	Mobile Station Classmark 2	
9.4.15 9.4.16	NAS message container	57 58
9 4 IN	Keieci cause	

9.4.17	Service indicator	58
9.4.18	SGs cause	58
9.4.19	SS code	
9.4.20	TMSI	
9.4.21	TMSI status	59
9.4.21a	Tracking Area Identity	
9.4.21b	UE Time Zone	
9.4.21c	UE EMM mode	
9.4.22	VLR name	
9.4.23	Channel needed	61
9.4.24	eMLPP priority	
9.4.25	Additional paging indicators	61
9.4.26	TMSI based NRI container	
9.4.27	Selected CS domain operator	61
10 List o	of system variables	62
	imers	
10.2 R	etry counters	63
Annex A (i	informative): Change history	64
History		67

# **Foreword**

This Technical Specification has been produced by the 3<sup>rd</sup> Generation Partnership Project (3GPP).

The contents of the present document are subject to continuing work within the TSG and may change following formal TSG approval. Should the TSG modify the contents of the present document, it will be re-released by the TSG with an identifying change of release date and an increase in version number as follows:

Version x.y.z

#### where:

- x the first digit:
  - 1 presented to TSG for information;
  - 2 presented to TSG for approval;
  - 3 or greater indicates TSG approved document under change control.
- y the second digit is incremented for all changes of substance, i.e. technical enhancements, corrections, updates, etc.
- z the third digit is incremented when editorial only changes have been incorporated in the document.

# 1 Scope

CS Fallback in the Evolved Packet System (EPS) enables the provisioning of CS-domain services (e.g. voice call, Location Services (LCS) or supplementary services) by reuse of CS infrastructure when the UE is served by E-UTRAN. Additionally, SMS delivery via the CS core network is realized without CS fallback.

The present document specifies the procedures and the SGs Application Part (SGsAP) messages used on the SGs interface between the Mobility Management Entity (MME) in the EPS and the Visitor Location Register (VLR), to allow location management coordination and to relay certain messages related to GSM circuit switched services over the EPS system.

The present document also specifies the use of Stream Control Transmission Protocol (SCTP) for the transport of SGsAP messages.

The present document is applicable to the MME in the EPS and to the VLR. The functional split between the MME and the VLR is defined in 3GPP TS 23.272 [7].

# 2 References

The following documents contain provisions which, through reference in this text, constitute provisions of the present document.

- References are either specific (identified by date of publication, edition number, version number, etc.) or non-specific.
- For a specific reference, subsequent revisions do not apply.
- For a non-specific reference, the latest version applies. In the case of a reference to a 3GPP document (including a GSM document), a non-specific reference implicitly refers to the latest version of that document *in the same Release as the present document*.

[1]	3GPP TR 21.905: "Vocabulary for 3GPP Specifications".
[2]	3GPP TS 22.101: "Service aspects; Service principles".
[3]	3GPP TS 23.003: "Numbering, addressing and identification".
[4]	3GPP TS 23.007: "Restoration procedures".
[5]	3GPP TS 23.018: "Basic call handling; Technical realization".
[5AA]	3GPP TS 23.078: "Customised Applications for Mobile network Enhanced Logic (CAMEL) Phase 4; Stage 2".
[5A]	3GPP TS 23.081: "Line identification supplementary services".
[5B]	3GPP TS 23.082: "Call Forwarding (CF) supplementary services".
[6]	Void.
[6A]	3GPP TS 23.236: "Intra-domain connection of Radio Access Network (RAN) nodes to multiple Core Network (CN) nodes".
[7]	3GPP TS 23.272: "Circuit Switched Fallback in Evolved Packet System; Stage 2".
[7A]	3GPP TS 23.251: "Network Sharing; Architecture and Functional Description".
[8]	3GPP TS 24.008: "Mobile radio interface Layer 3 specification; Core network protocols; Stage 3".
[9]	3GPP TS 24.010: "Supplementary services specification; General aspects".

[10]	3GPP TS 24.011: "Point-to-Point (PP) Short Message Service (SMS) support on mobile radio interface".
[11]	3GPP TS 24.030: "Location Services (LCS); Supplementary service operations; Stage 3".
[12]	3GPP TS 24.081: "Line Identification Supplementary Services - Stage 3".
[13]	3GPP TS 24.082: "Call Forwarding (CF) supplementary services; Stage 3".
[14]	3GPP TS 24.301: "Non-Access-Stratum (NAS) protocol for Evolved Packet System (EPS); Stage 3".
[15]	3GPP TS 29.002: "Mobile Application Part (MAP) specification".
[15A]	3GPP TS 29.011: "Signalling interworking for supplementary services".
[16]	3GPP TS 29.018: "Serving GPRS Support Node (SGSN) - Visitors Location Register (VLR) Gs interface layer 3 specification".
[17]	3GPP TS 29.272: "MME and SGSN Related Interfaces Based on Diameter Protocol".
[17A]	3GPP TS 29.274: "3GPP Evolved Packet System (EPS); Evolved General Packet Radio Service (GPRS) Tunnelling Protocol for Control plane (GTPv2-C); Stage 3".
[17B]	3GPP TS 32.250: "Telecommunication management; Charging management; Circuit Switched (CS) domain charging".
[18]	3GPP TS 32.422: "Telecommunication management; Subscriber and equipment trace; Trace control and configuration management (CM)".
[19]	3GPP TS 36.331: "Evolved Universal Terrestrial Radio Access (E-UTRA); Radio Resource Control (RRC) protocol specification".
[20]	IETF RFC 791 (September 1981): "Internet Protocol".
[21]	Void.
[22]	IETF RFC 2460 (December 1998): "Internet Protocol, Version 6 (IPv6) Specification".
[23]	IETF RFC 4960 (September 2007): "Stream Control Transmission Protocol".

# 3 Definitions and abbreviations

# 3.1 Definitions

For the purposes of the present document, the terms and definitions given in 3GPP TR 21.905 [1] apply. Additionally the following definitions of 3GPP TS 24.301 [14] apply:

Non-EPS services SMS only

For the purposes of the present document, the following terms and definitions given in 3GPP TS 23.272 [7] apply:

CS fallback SMS over SGs SMS in MME

For the purposes of the present document, the following terms and definitions given in 3GPP TS 23.251 [7A] apply:

Common PLMN Gateway core network (GWCN)

### 3.2 Abbreviations

For the purposes of the present document, the abbreviations given in 3GPP TR 21.905 [1] and the following apply. An abbreviation defined in the present document takes precedence over the definition of the same abbreviation, if any, in 3GPP TR 21.905 [1].

LCS Location Services

MME Mobility Management Entity

NEAF Non-EPS Alert Flag

SCTP Stream Control Transmission Protocol

SGsAP SGs Application Part SMS Short Message Service

PSI Provide Subscriber Information

# 4 Description of the SGs association between a VLR and an MME

### 4.1 General

CS fallback function and SMS delivery via the CS core network is realized by reusing Gs interface mechanisms as defined in 3GPP TS 29.018 [16] on the interface between the MME in the EPS and the VLR. This interface is called SGs interface.

NOTE: Within this specification, the term VLR refers to MSC/VLR or MSC Server/VLR.

The SGs interface connects the databases in the VLR and the MME. The procedures described in the present document are used to co-ordinate the location information of UEs that are IMSI attached to both EPS and non-EPS services. The SGs interface is also used to convey some circuit switched related procedures via the MME.

The basis for the interworking between a VLR and an MME is the existence of a SGs association between those entities per UE. The SGs association is applicable to UEs which are configured to use CS fallback and SMS over SGs, or SMS over SGs only. The SGs association is not applicable if the subscriber data indicates that the subscription is for packet only. The SGs association is also not applicable if the HSS signals "SMS in MME Support" capability and the MME determines that SMS service is to be provided using SMS in MME feature based on conditions specified in 3GPP TS 23.272 [7].

The behaviour of the VLR and the MME entities related to the SGs interface are defined by the state of the SGs association for a UE. Individual SGs association states are maintained at both the VLR and the MME for each UE.

# 4.2 SGs association at the VLR

### 4.2.1 General

The states associated to the SGs interface in the VLR are specified in subclause 4.2.2 and the state diagram at the VLR is shown in figure 4.2.2.1. The state diagram does not include the message error handling specified in clause 7.

### 4.2.2 States at the VLR

**SGs-NULL** 

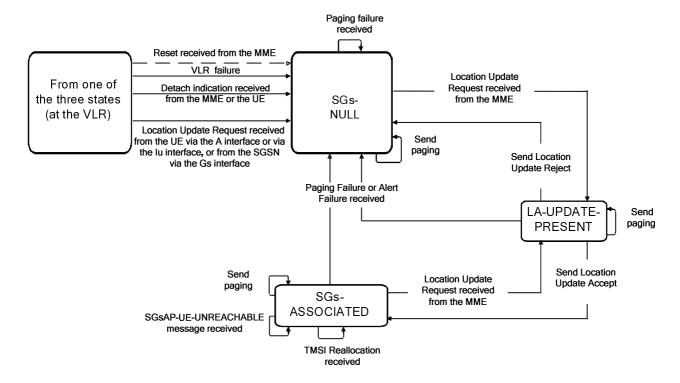
There is no SGs association with an MME for the UE and therefore the VLR considers that the UE is IMSI detached for EPS services. In this state no SGsAP-MM-INFORMATION-REQUEST messages are sent to the MME. The VLR may initiate paging on the SGs interface if the "Confirmed by Radio Contact" restoration indicator in the VLR is set to "false" (see 3GPP TS 23.007 [4]). Any message from the MME is ignored except SGsAP-LOCATION-UPDATE-REQUEST, SGsAP-IMSI-DETACH-INDICATION and SGsAP-EPS-DETACH-INDICATION.

LA-UPDATE-PRESENT

The VLR has received an SGsAP-LOCATION-UPDATE-REQUEST message from the MME. In this state, the VLR may be waiting for the outcome of the Update Location procedure from the HSS, if the IMSI is not known in the VLR. For UEs which are configured to use CS fallback and SMS over SGs, or SMS over SGs only, the VLR sends SGsAP-PAGING-REQUEST messages via the SGs interface.

#### **SGs-ASSOCIATED**

The VLR considers that the UE is attached to both EPS and non-EPS services. For UEs which are configured to use CS fallback and SMS over SGs, or SMS over SGs only, the VLR sends SGsAP-PAGING-REQUEST messages via the SGs interface. The VLR can perform the MM information procedure.



NOTE: Receipt of an SGsAP-RESET-INDICATION message from the MME may change or not the state of the SGs interface of all the associations associated to the restarted MME, see subclause 5.8.3.

Figure 4.2.2.1: State diagram at the VLR

# 4.3 SGs association at the MME

### 4.3.1 General

The MM context variables associated to the SGs interface in the MME are specified in subclause 4.3.2 and states associated to the SGs interface in the MME are specified in subclause 4.3.3. The state diagram at the MME is shown in figure 4.3.3.1. The state diagram does not include the message error handling specified in clause 7.

### 4.3.2 MM context variables at the MME

#### VLR-Reliable:

Boolean set to "false" when the MME has received a reset indication from the VLR. The MME may request the UE, upon reception of the next tracking area update (periodic or combined) procedure, to re-attach to non-EPS services if the UE is still IMSI attached to non-EPS services. Alternatively, the MME may, upon reception of a periodic or combined tracking area update request from a UE that is still attached for non-EPS services, perform immediately the location update for non-EPS services procedure.

### MME-Reset:

Boolean set to "true" when the MME restarts after a failure. The "MME-Reset" restoration indicator is unique within an MME and it applies to all the MM contexts stored in the MME.

### 4.3.3 States at the MME

#### **SGs-NULL**

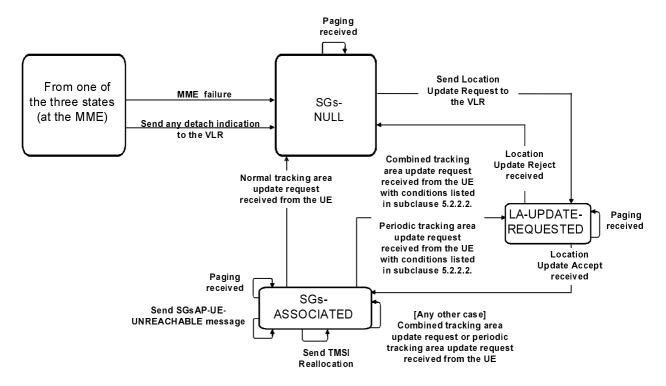
There is no SGs association with a VLR for the UE and therefore the MME considers that the UE is IMSI detached for non-EPS services. In this state the MME accepts SGsAP-PAGING-REQUEST messages to UEs only if the "MME-Reset" restoration indicator in the MME is set to "true".

### LA-UPDATE-REQUESTED

The MME has sent an SGsAP-LOCATION-UPDATE-REQUEST message to the VLR. In this state the MME waits for the outcome of the Update Location for non-EPS services procedure at the VLR before sending the response to the UE. In this state the MME accepts SGsAP-PAGING-REQUEST messages.

#### **SGs-ASSOCIATED**

The MME stores an SGs association for the UE. In this state the MME performs the location update for non-EPS services procedure towards the VLR, e.g. when the location area is changed. All conditions describing when to trigger the location update for non-EPS services procedure are listed in subclause 5.2.2.2.



NOTE: A normal attach request or attach request for emergency bearer services causes the same state transition as a normal tracking area update request.

Figure 4.3.3.1: State diagram at the MME

# 5 Procedures for SGs

# 5.1 Paging for non-EPS services procedure

### 5.1.1 General description

This procedure is used by the VLR to send an SGsAP-PAGING-REQUEST message to a UE. This procedure applies to UEs that are simultaneously attached for EPS services and non-EPS services, or for EPS services and SMS only.

### 5.1.2 Procedures in the VLR

### 5.1.2.1 General

The VLR shall handle the timers, queuing and retransmission for sending the SGsAP-PAGING-REQUEST message on the SGs interface in the same way that it handles the sending of a PAGING message on the A or Iu interface.

### 5.1.2.2 Paging Initiation

When a VLR has to page a UE, the VLR shall check whether the VLR has a SGs association for that UE. The VLR sends SGsAP-PAGING-REQUEST messages to the MME if the MME is in service and the state of the SGs association for the UE is in any of the following states:

- SGs-ASSOCIATED;
- LA-UPDATE-PRESENT or
- SGs-NULL and the "Confirmed by Radio Contact" restoration indicator is set to "false".

If the VLR detects that the MME serving the UE is no longer in service and the VLR supports MT CS services delivery via an alternative MME in the MME pool as defined in 3GPP TS 23.007 [4], the VLR shall send the SGs-PAGING-REQUEST message to one alternative MME in the same MME pool. The VLR shall set the CS restoration indicator in the Additional paging indicators information element.

NOTE: The VLR can detect that an MME is no longer in service if there are no SCTP associations in service with that MME.

The sending of the SGsAP-PAGING-REQUEST message does not change the state of the SGs association with the MME.

If the "Confirmed by Radio Contact" restoration indicator is set to "true", the VLR shall include the Location area identifier information element into the SGsAP-PAGING-REQUEST message, otherwise (i.e. after a VLR failure), the VLR shall not include the Location area identifier information element. When sending the SGsAP-PAGING-REQUEST message, the VLR shall start timer Ts5.

If the state of the SGs association is SGs-NULL and the "Confirmed by Radio Contact" restoration indicator is set to "false", the VLR shall also perform a search procedure as specified in 3GPP TS 23.018 [5].

In this message, the VLR includes the Service indicator information element which will be used to indicate the type of CS service. If the SGs paging request is sent as a result of reception of Provide Subscriber Information Request message, the VLR sets the Service indicator information element to either "SMS indicator" or "CS call indicator" as specified in subclause 7.2.3.5 of 3GPP TS 23.018 [5]. For SMS, SMS indicator is used. For all the other CS services, CS call indicator is used.

If the Calling Line Identification of the service (see 3GPP TS 24.081 [12]) is available in the VLR, the VLR may include the CLI information element in the SGsAP-PAGING-REQUEST message. The conditions specified in 3GPP TS 23.081 [5A] and 3GPP TS 29.011 [15A] apply also here.

If the paging is due to a NW-initiated Call Independent SS procedure as defined in 3GPP TS 24.010 [9], the VLR may include the SS code as defined in 3GPP TS 29.002 [15].

If the paging is due to a Mobile Terminated Location Request as defined in 3GPP TS 24.030 [11], the VLR shall include LCS indicator in the SGsAP-PAGING-REQUEST message. Additionally, the VLR may include LCS client identity as defined in 3GPP TS 29.002 [15] in the SGsAP-PAGING-REQUEST message.

While domain specific access control of the PS domain is ongoing, the VLR shall be configured to send paging messages on both the SGs and the A/Iu interface. The VLR may apply implementation specific rules for sending the paging on the A/Iu interface; e.g. paging on the A/Iu interface may be limited to cases when the UE does not respond to a first paging on SGs interface.

### 5.1.2.3 Paging Response

The VLR stops the paging procedure on expiry of timer Ts5 or on receipt of a SGsAP-SERVICE-REQUEST message from the MME.

NOTE 1: On receipt of an SCCP connection establishment containing the Initial L3 message from the UE via the A or Iu interface, the VLR stops the paging procedure if ongoing, see 3GPP TS 24.008 [8].

Upon receiving the SGsAP-SERVICE-REQUEST message with the UE EMM mode information element indicating "EMM-CONNECTED", if Call Forwarding on No Reply (CFNRy) is activated for the subscriber, the VLR shall start the CFNRy timer as specified in 3GPP TS 23.082 [5B].

If the paging response is received via the A or Iu interface from a location area which differs from the one stored in the VLR, the VLR shall move the SGs association to the SGs-NULL state after the UE has been authenticated successfully.

NOTE 2: UE sends this paging response as a result of receiving paging request with IMSI and with CN domain indicator set to "CS" (see 3GPP TS 24.301 [14]).

### 5.1.2.4 Paging Failure

On receipt of an SGsAP-PAGING-REJECT message before the timer Ts5 expires, the VLR stops timer Ts5. If the SGs cause information element in the SGsAP-PAGING-REJECT message does not indicate "Mobile terminating CS fallback call rejected by the user", the SGs association is moved to the SGs-NULL state and within this state the SGs association is marked with the contents of the SGs cause information element. If the SGs cause information element in the SGsAP-PAGING-REJECT message indicates "IMSI detached for EPS services" the VLR shall send the paging message on the A/Iu interface. If the SGs cause information element indicates "Mobile terminating CS fallback call rejected by the user", the SGs association state shall not be changed.

When the VLR receives the SGsAP-PAGING-REJECT message with the SGs cause information element indicating "Mobile terminating CS fallback call rejected by the user", the VLR shall trigger User Determined User Busy (UDUB) as specified in 3GPP TS 24.082 [13].

### 5.1.2.5 UE unreachable

On receipt of an SGsAP-UE-UNREACHABLE message before the timer Ts5 expires, the VLR stops timer Ts5, and the paging procedure for that paging request towards the MME is stopped. The state of the SGs association at the VLR is unchanged.

NOTE 1: A/Iu paging can be ongoing.

NOTE 2: If the VLR considers the paging procedure completed, and no response from the UE has been received, and CFNRc has been configured and activated for the terminating UE, the VLR applies the equivalent handling as for Call Forwarding on Not Reachable, as specified in 3GPP TS 23.082 [5B] and 3GPP TS 29.011 [15A].

### 5.1.3 Procedures in the MME

### 5.1.3.1 General

The MME accepts SGsAP-PAGING-REQUEST messages in any state of the SGs association. In the SGs-NULL state, the MME accepts SGsAP-PAGING-REQUEST messages only if:

- the "MME-Reset" restoration indicator is set to "true"; or

- the MME supports MT CS services delivery via an alternative MME in the MME pool as defined in 3GPP TS 23.007 [4] and the CS restoration indicator is set in the Additional paging indicators information element in the SGs-PAGING-REQUEST message.

When a MME receives a SGsAP-PAGING-REQUEST message from a VLR, the MME shall first check if the UE is known by the MME. The handling of the paging request depends on the state of the SGs association, the EMM context variables at the MME, and the Service indicator information element in the SGsAP-PAGING-REQUEST message. The MME may process the paging request and subsequent SGs procedures related to this request preferentially compared to other normal procedures if the SGsAP-PAGING-REQUEST message includes the eMLPP priority information element (see 3GPP TS 23.272 [7]).

If the Service indicator information element in the SGsAP-PAGING-REQUEST message indicates "CS call indicator", the MME shall handle the paging request as follows:

#### a) If the UE is known:

- if the UE is considered to be IMSI attached for EPS services and "SMS only", the MME shall return an SGsAP-PAGING-REJECT message to the VLR indicating in the SGs cause information element "Mobile terminating CS fallback call rejected by the user";
- if the UE is considered to be IMSI attached for EPS and non-EPS services (i.e. the SGs association is not in the state SGs-NULL), the MME shall page the UE based on the location information stored in the MME, i.e. in all tracking areas of the stored list. If the SGsAP-PAGING-REQUEST message does not include the Location area identifier information element, the MME may set the "VLR-Reliable" MM context variable to "false". If ISR is activated, and in addition the SGsAP-PAGING-REQUEST message does not include the Location area identifier or the "VLR-Reliable" MM context variable in the MME is set to "false", then the MME shall send Detach Notification (Local Detach) message to the associated SGSN;
- if the UE is marked as IMSI detached for EPS services or IMSI (implicitly or explicitly) detached for non-EPS services (i.e. the state of the SGs association is SGs-NULL):
  - if the UE is in the EMM-DEREGISTERED state (see 3GPP TS 24.301 [14]) and if the MME supports MT CS services delivery via an alternative MME in the MME pool and the CS restoration indicator is set in the SGsAP-PAGING-REQUEST message, the MME shall send the paging request with the location information provided by the VLR, regardless of the value of the "MME-Reset" indicator. If no such location information is provided, the MME may either page the UE in all the tracking areas served by that MME or in the tracking areas served by the MME and by the VLR, or reject the paging request per operator policy;
  - otherwise, the MME shall return an SGsAP-PAGING-REJECT message to that VLR indicating in the SGs cause information element the detach circumstance ("IMSI detached for EPS services", "IMSI detached for non-EPS services" or "IMSI implicitly detached for non-EPS services");
- if the UE is marked as unreachable, indicated by Paging Proceed Flag set to "false", and the ISR is not activated, the MME shall return an SGsAP-UE-UNREACHABLE message to that VLR indicating in the SGs cause information element "UE unreachable". The state of the SGs association does not change at the MME; or
- if the UE is marked as unreachable, indicated by Paging Proceed Flag set to "false", and the ISR is activated, the MME shall not return an SGsAP-UE-UNREACHABLE message to that VLR. If the SGsAP-PAGING-REQUEST message does not include the Location area identifier or the "VLR-Reliable" MM context variable in the MME is set to "false", then the MME shall send Detach Notification (Local Detach) message to the associated SGSN; Otherwise the MME shall forward the paging request to the associated SGSN, as described in 3GPP TS 29.274 [17A].
- b) If the UE is not known and the "MME-Reset" restoration indicator at the MME is set to "false" and if:
  - the MME does not support MT CS services delivery via an alternative MME in the MME pool; or
  - the MME supports MT CS services delivery via an alternative MME in the MME pool and the CS restoration indicator is not set in the SGsAP-PAGING-REQUEST message;

the MME shall handle the paging request as follows:

- the MME shall return an SGsAP-PAGING-REJECT message to that VLR indicating in the SGs cause information element "IMSI unknown".
- c) If the UE is not known and if:
  - the "MME-Reset" restoration indicator at the MME is set to "true"; or
  - the MME supports MT CS services delivery via an alternative MME in the MME pool and the CS restoration indicator is set in the SGsAP-PAGING-REQUEST message;

the MME shall handle the paging request as follows:

- if the MME only supports "SMS only", the MME shall return an SGsAP-PAGING-REJECT message to the VLR indicating in the SGs cause information element "Mobile terminating CS fallback call rejected by the user";
- if the SGsAP-PAGING-REQUEST message includes the Location area identifier information element, the MME shall page the UE in all the tracking areas served by the MME that can be mapped to the location area indicated in the Location area identifier information element; or
- if the SGsAP-PAGING-REQUEST message does not include the Location area identifier information element, the MME may page in all the tracking areas served by the MME, or the tracking areas served by the MME and by the VLR or reject the paging request per operator policy..

If the Service indicator information element in the SGsAP-PAGING-REQUEST message indicates "SMS indicator", the MME shall handle the paging request as follows:

- a) If the UE is known:
  - if the UE is considered to be IMSI attached for EPS and non-EPS services or IMSI attached for EPS services and "SMS only", the MME shall page the UE based on the location information stored in the MME. If the SGsAP-PAGING-REQUEST message does not include the Location area identifier information element, the MME may set the "VLR-Reliable" MM context variable to "false"; or
- NOTE 2: If location area identifier information element is included in the SGsAP-PAGING-REQUEST, it is not used in paging the UE.
  - if the UE is marked as IMSI detached for EPS services or IMSI (implicitly or explicitly) detached for non-EPS services, or as unreachable, the MME shall proceed as specified for the case when the service indicator indicates "CS call indicator".
- b) If the UE is not known and the "MME-Reset" restoration indicator at the MME is set to "false" and if:
  - the MME does not support MT CS services delivery via an alternative MME in the MME pool; or
  - the MME supports MT CS services delivery via an alternative MME in the MME pool and the CS restoration indicator is not set in the SGsAP-PAGING-REQUEST message;

the MME shall handle the paging request as follows:

- the MME shall return an SGsAP-PAGING-REJECT message to that VLR indicating in the SGs cause information element "IMSI unknown".
- c) If the UE is not known and if:
  - the "MME-Reset" restoration indicator at the MME is set to "true"; or
  - the MME supports MT CS services delivery via an alternative MME in the MME pool and the CS restoration indicator is set in the SGsAP-PAGING-REQUEST message;

the MME shall handle the paging request as follows:

 if the SGsAP-PAGING-REQUEST message includes the Location area identifier information element, the MME shall page the UE in all the tracking areas served by the MME that can be mapped to the location area indicated in the Location area identifier information element; or - if the SGsAP-PAGING-REQUEST message does not include the Location area identifier information element, the MME may page in all the tracking areas served by the MME, or the tracking areas served by the MME and by the VLR or reject the paging request per operator policy.

### 5.1.3.2 Procedure when no NAS signalling connection exists

If the Service indicator information element in the SGsAP-PAGING-REQUEST message indicates "CS call indicator" and the MME accepts the paging request, the MME shall proceed as follows:

- If the SGsAP-PAGING-REQUEST message includes the Location area identifier and the "VLR-Reliable" MM context variable in the MME is set to "true":
  - if the UE is considered to be IMSI attached for EPS and non-EPS services, the MME pages the UE with CN domain indicator set to "CS". If the SGsAP-PAGING-REQUEST message includes the TMSI and the location area stored in the MME is the same as the one received in the SGsAP-PAGING-REQUEST message, then the MME uses the S-TMSI as paging address at the radio interface; else the MME uses the IMSI; and
  - if the UE is not known, or is marked as IMSI detached for EPS services or IMSI (implicitly or explicitly) detached for non-EPS services, the MME pages the UE with IMSI and CN domain indicator set to "PS".
- If the SGsAP-PAGING-REQUEST message does not include the Location area identifier, or the "VLR-Reliable" MM context variable in the MME is set to "false":
  - if the UE is considered to be IMSI attached for EPS and non-EPS services, the MME uses IMSI as a paging address at the radio interface and CN domain indicator set to "CS". When the MME receives the paging response from the UE, the MME requests the UE to re-attach for non-EPS services; otherwise, the MME takes action as described in subclause 5.12.2 and 3GPP TS 24.301 [14], subclause 5.6.1; and
  - if the UE is not known, or is marked as IMSI detached for EPS services or IMSI (implicitly or explicitly) detached for non-EPS services, the MME pages the UE with IMSI with CN domain indicator set to "PS" to force the UE to re-attach to EPS and non-EPS services as described in 3GPP TS 24.301 [14].

If the Service indicator information element in the SGsAP-PAGING-REQUEST message indicates "SMS indicator" and the MME accepts the paging request, the MME shall proceed as follows:

- If the SGsAP-PAGING-REQUEST message includes the Location area identifier and the "VLR-Reliable" MM context variable in the MME is set to "true":
  - if the UE is considered to be IMSI attached for EPS and non-EPS services or IMSI attached for EPS services and "SMS only", the MME shall use the S-TMSI as paging address at the radio interface with CN domain indicator set to "PS". The MME takes action as described in 3GPP TS 24.301 [14], subclause 5.6.2.4; and
  - if the UE is not known, or is marked as IMSI detached for EPS services or IMSI (implicitly or explicitly) detached for non-EPS services, the MME pages the UE with IMSI as paging address at the radio interface with CN domain indicator set to "PS". The MME takes action as described in 3GPP TS 24.301 [14], subclause 5.6.2.4.
- If the SGsAP-PAGING-REQUEST message does not include the Location area identifier information element or the "VLR-Reliable" MM context variable is set to "false":
  - if the UE is considered to be IMSI attached for EPS and non-EPS services or IMSI attached for EPS services and for "SMS only", the MME uses S-TMSI as paging address at the radio interface with CN domain indicator set to "PS". When the MME receives the paging response from the UE, the MME requests the UE to re-attach for non-EPS services as specified in 3GPP TS 24.301 [14]; and
  - if the UE is not known, or is marked as IMSI detached for EPS services or IMSI (implicitly or explicitly) detached for non-EPS services, the MME pages the UE with IMSI with CN domain indicator set to "PS" to force the UE to re-attach to EPS and non-EPS services as described in 3GPP TS 24.301 [14].

Independent of the Service indicator information element, if the MME has activated Idle mode Signalling Reduction for the UE, the MME shall forward the paging request to the associated SGSN, as described in 3GPP TS 29.274 [17A].

Independent of the Service indicator information element, the MME shall not retransmit the paging message to the UE. Additionally, if the MME has activated Idle mode Signalling Reduction for the UE, the MME shall not retransmit the paging request to the associated SGSN.

### 5.1.3.3 Procedure when a NAS signalling connection exists

If the Service indicator information element in the SGsAP-PAGING-REQUEST message indicates "CS call indicator" and the MME accepts the paging request, the MME shall proceed as follows:

- The MME requests the UE to re-attach for non-EPS services as specified in 3GPP TS 24.301 [14] if:
  - the SGsAP-PAGING-REQUEST message does not include the Location area identifier, or the "VLR-Reliable" MM context variable in the MME is set to "false"; and
  - the CS domain uses TMSI allocation; and
- otherwise, the MME sends the CS SERVICE NOTIFICATION message to the UE through the NAS signalling connection, including the CS service related parameters (CLI, SS code, LCS indicator and LCS client identity), received from the VLR.

NOTE: The information whether the CS domain uses TMSI allocation can be made available via administration.

If the Service indicator information element in the SGsAP-PAGING-REQUEST message indicates "SMS indicator" and the MME accepts the paging request, the MME shall proceed as follows:

- If the Location area identifier information element is not included in the SGsAP-PAGING-REQUEST message or the "VLR-Reliable" MM context variable is set to "false", the MME requests the UE to re-attach for non-EPS services as specified in 3GPP TS 24.301 [14]; and
- otherwise, the MME need not take any action towards the UE.

# 5.2 Location update for non-EPS services procedure

# 5.2.1 General description

The location update for non-EPS services procedure is a general procedure used by UEs which are configured to use CS fallback and SMS over SGs, or SMS over SGs only. This procedure is not performed if:

- the subscriber data indicates that the subscription is for packet only; or
- the MME is registered for SMS for the UE (see 3GPP TS 23.272 [7]).

NOTE: For the cases specified above, the registration with a VLR is not required and the MME does not initiate the location update for non-EPS services procedure.

This procedure allows UEs and the network to perform:

- combined IMSI attach for EPS and non-EPS services or for SMS only;
- IMSI attach for non-EPS services or for SMS only if the UE is already IMSI attached for EPS services;
- normal location update procedure to the VLR if the UE is IMSI attached for both EPS and non-EPS services, or for SMS only; or
- allocation of new TMSI to an UE.

The location update for non-EPS services procedure in the SGs interface is always started as a consequence of a direct action from the UE. The combined attach and tracking area update procedures are further specified in 3GPP TS 23.272 [7] and 3GPP TS 24.301 [14].

When a UE is IMSI attached for EPS and non-EPS services, the VLR shall stop any implicit detach timer. Instead the MME uses the "Paging Proceed Flag" to determine the likely availability of the UE to the network. Upon reception of the periodic Tracking Area Update message, the MME does not report to the VLR, and the MME shall not change the state of the SGs association. When the UE performs a detach only for EPS services or the MME performs an implicit

detach for EPS services, and the VLR's implicit detach timer is not already running, the EPS detach indication to the VLR shall cause the VLR's implicit detach timer to be restarted from its initial value.

If the MME performs an implicit detach for both EPS and non-EPS services, then the MME shall send to the VLR an SGsAP-IMSI-DETACH-INDICATION message with cause "Implicit network initiated IMSI detach from EPS and non-EPS services", as further described in subclause 5.6 (the implicit IMSI detach message indicates that the UE is unavailable for both EPS and non-EPS services).

### 5.2.2 Procedures in the MME

### 5.2.2.1 General

The location update for non-EPS services procedure is initiated with a combined attach or a combined tracking area update procedure. On receipt of an ATTACH REQUEST message or a TRACKING AREA UPDATE REQUEST message from the UE, the MME handles the EPS related request as specified in 3GPP TS 24.301 [14].

When the MME receives the Update Location Answer message containing subscription data from the HSS, the MME determines whether it needs to perform location update for non-EPS services procedure. For the cases identified below, if the MME is configured with ability not to perform registrations with a VLR for the UE, the MME sends response message to the UE without starting the location update for non-EPS services procedure:

- if the Network Access Mode (NAM) subscription data indicates that the subscription is for packet only (see 3GPP TS 29.272 [17]); or
- if the Network Access Mode (NAM) subscription data indicates that the subscription is for packet and circuit (see 3GPP TS 29.272 [17]) and the MME is registered for SMS as specified in annex C of 3GPP TS 23.272 [7] for this UE.

NOTE 1: When the MME supports both SMS in MME feature and SMS over SGs, depending on UE capability and/or network configuration and/or 'PS and SMS only' subscription, it can be preferred to provide SMS services via SMS in MME to avoid the VLR registration.

Otherwise, the MME shall start the location update for non-EPS services procedure and shall wait for the outcome of both location update procedures towards the VLR and the HSS before sending the response message to the UE.

NOTE 2: When the combined attach or tracking area update procedure is for both EPS services and non-EPS services and the MME is not registered for SMS for the UE (see 3GPP TS 23.272 [7]) and the UE has "PS and SMS only" subscription, the MME starts the location update for non-EPS services procedure for SMS over SGs only.

### 5.2.2.2 Location update initiation

If timer Ts6-1 is not running, the MME shall start the location update for non-EPS services procedure when it receives from the UE:

- an attach request indicating combined EPS/IMSI attach;
- a combined tracking area update request indicating Combined TA/LA updating with IMSI attach;
- a combined tracking area update request and the MME detects that the LAI has changed;
- a combined tracking area update request and the state of the SGs association is SGs-NULL; or
- a combined tracking area update request and the MME serving the UE has changed.

If timer Ts6-1 is not running, the MME may start the location update for non-EPS services procedure when it receives from the UE:

- a combined tracking area update request or a periodic tracking area update, if the MM context variable "VLR-Reliable" for the UE is set to "false" (see subclause 5.7.3).

If multiple PLMNs are available for the CS domain, the MME shall select a PLMN for CS domain as specified in 3GPP TS 23.272 [7]. If the MME cannot select any PLMN for CS domain for the UE, the MME informs the UE that the CS domain is not available.

The MME shall determine the new location area identification as follows:

- if the MME received a combined attach request or combined tracking area update request from the UE with an indication for "SMS only", or the network only supports "SMS only" or the network only has a few VLRs that support SGs interface, the MME may allocate a default location area identification specifically configured for that case;
- else the MME derives the location area identification from the current tracking area identity where the UE is located. For this the MME may take any access restrictions provided by the HSS into account, if the network is using separate location areas for GERAN and UTRAN cells.

The MME shall derive the VLR name from the location area identification which was determined. For networks supporting the feature 'Intra Domain Connection of RAN Nodes to Multiple CN Nodes', the VLR number is derived as described in 3GPP TS 23.236 [6A]. The MME shall include the location area identification in the new location area identifier information element in the SGsAP-LOCATION-UPDATE-REQUEST message.

NOTE 1: The selection of the VLR in the MME follows the same rule as the selection of the VLR in the SGSN, as defined in 3GPP TS 23.236 [6A].

In networks supporting the feature 'Intra Domain Connection of RAN Nodes to Multiple CN Nodes' (3GPP TS 23.236 [6A]), if the TMSI based NRI container is not received from the UE, and the MME determines that the serving VLR of the UE is changed, the MME shall include in the Old location area identifier a specific LAI value which is not broadcasted in the network and not associated with any VLR.

- NOTE 2: The MME determines that the serving VLR of the UE is changed when the Gs association changes from one serving VLR to a different one, or based on implementation dependent criteria.
- NOTE 3: When the VLR receives the SGsAP-LOCATION-UPDATE-REQUEST message with the specific LAI value, the VLR retrieves the MM context of the UE from the HLR.

In networks supporting the feature "Intra Domain Connection of RAN Nodes to Multiple CN Nodes" as defined in 3GPP TS 23.236 [6A], the MME shall support load re-distribution of UEs to another VLR than the current one. When the MME receives a periodic tracking area update request or a combined tracking area update request, the MME shall check whether for this UE there is a SGs association to a VLR for which load re-distribution has been initiated in the MME by O&M. If this is the case, the MME derives the new VLR name as described in 3GPP TS 23.236 [6A]. The MME shall then send the SGsAP-LOCATION-UPDATE-REQUEST message to the new selected VLR.

If the VLR is configured for gateway core network (GWCN), the MME shall select a CS domain operator as specified in 3GPP TS 23.272 [7] and proceed as follows:

- If the preferred RAT of the selected PLMN for CS fallback is GERAN and the UE does not support GERAN network sharing (see 3GPP TS 24.008 [8], subclause 10.5.5.12), the MME shall include the selected CS domain operator in the selected CS domain operator information element in the SGsAP-LOCATION-UPDATE-REQUEST message, and the common PLMN in the new location area identifier information element.

Editor"s note: It is TBD the description of which information is added to the new location area information element for other cases than the one identified above (i.e. when the selected CS domain operator information element is not included in the message).

The SGsAP-LOCATION-UPDATE-REQUEST message includes the type of location update performed by the UE in the EPS location update type information element. If the UE has performed a combined attach or a combined tracking area update indicating "combined TA/LA updating with IMSI attach", the MME indicates "IMSI attach", otherwise the MME indicates "Normal location update".

The MME shall include the TMSI status in the SGsAP-LOCATION-UPDATE-REQUEST message if the UE indicates in the ATTACH REQUEST or the TRACKING AREA UPDATE REQUEST message that it has no valid TMSI available. The MME shall also include the old location area identifier in the SGsAP-LOCATION-UPDATE-REQUEST message if the UE included the old location area identification in the ATTACH REQUEST or TRACKING AREA UPDATE REQUEST message.

The MME shall include the TMSI based NRI container in the SGsAP-LOCATION-UPDATE-REQUEST message if received from the UE.

If the MME supports the "Automatic Device Detection" (see 3GPP TS 22.101 [2]) or the "Trace for Management Based Activation/Deactivation" (see 3GPP TS 32.422 [18]), the MME shall include the IMEISV in the SGsAP-LOCATION-UPDATE-REQUEST message.

The MME shall add the UE's current TAI and E-CGI to the SGsAP-LOCATION-UPDATE-REQUEST message.

When the MME sends the SGsAP-LOCATION-UPDATE-REQUEST, the MME shall start timer Ts6-1.

If timer Ts6-1 is running and the MME receives from the UE:

- an attach request indicating combined EPS/IMSI attach; or
- a combined tracking area update with or without IMSI attach.

#### Then:

- if the LAI determined by the MME is the same as in the outstanding request, the MME shall not process this new request and shall wait for the VLR response to the ongoing procedure;
- if the LAI determined by the MME is different but the VLR name is the same as for previous LAI, any response from the VLR to the outstanding request is ignored, the MME shall stop and reset timer Ts6-1 and the MME shall start the location update for non-EPS services procedure; or
- if the LAI determined by the MME is different and the VLR name is different as for previous LAI, any response from the previously addressed VLR to the outstanding request is ignored, the MME shall stop and reset timer Ts6-1, and the MME shall start the location update for non-EPS services procedure.

When the MME receives from the UE a tracking area update request and the MME serving the UE has changed, the MME shall stop and reset timer Ts6-1.

### 5.2.2.3 Location update response

If the MME receives an SGsAP-LOCATION-UPDATE-ACCEPT message from the VLR, the MME shall stop timer Ts6-1 and:

- move the state of the SGs association to SGs-ASSOCIATED;
- set the MM context variable "VLR-Reliable" to "true"; and
- indicate to the UE the acceptance of the VLR to the location update procedure. The message sent to the UE includes the Location Area Identity (see 3GPP TS 24.301 [14]).

The MME shall wait for the outcome of the location update for non-EPS services procedure towards the VLR before sending a response to location update procedure to the UE. When the MME receives an SGsAP-LOCATION-UPDATE-REJECT message from the VLR, it will map the reject cause received to the appropriate reject cause as specified in 3GPP TS 24.301 [14], and report this reject cause to the UE.

If the VLR included the Mobile identity information element in the SGsAP-LOCATION-UPDATE-ACCEPT message, the MME shall relay the information received to the UE. If the Mobile identity information element contains a new TMSI, this will cause the UE to perform a TMSI reallocation procedure. In this case, the MME shall send to the VLR the SGsAP-TMSI-REALLOCATION-COMPLETE message when the MME receives the ATTACH COMPLETE or the TRACKING AREA UPDATE COMPLETE message from the UE. If the Mobile identity information element contains an IMSI, this will cause the UE to deallocate its TMSI.

### 5.2.2.4 Location update failure

If the MME receives an SGsAP-LOCATION-UPDATE-REJECT message from the VLR, the MME

- shall stop timer Ts6-1;
- shall move the state of the SGs association to SGs-NULL; and
- indicates to the UE the rejection of the Location Update procedure by the VLR as specified in 3GPP TS 24.301 [14]. The Reject cause value sent by the VLR shall be mapped to the appropriate reject cause as specified in 3GPP TS 24.301 [14], and the latter is forwarded to the UE.

### 5.2.2.5 Abnormal cases

If timer Ts6-1 expires, the MME shall abort the Location Update for non-EPS service procedure and indicate this to the UE with the Reject cause value 'MSC temporarily not reachable'. The state of the SGs association to the VLR shall be SGs-NULL.

If the MME receives an SGsAP-LOCATION-UPDATE-ACCEPT message and timer Ts6-1 is not running then:

- if timer Ts8 is running (see subclause 5.4), the message shall be ignored;
- if timer Ts9 is running (see subclause 5.5), the message shall be ignored; or
- if timers Ts8 and Ts9 are not running:
  - if the state of the SGs association to the VLR is SGs-ASSOCIATED, the message shall be ignored; or
  - if the state of the SGs association to the VLR is different than SGs-ASSOCIATED, the message shall be treated as a message incompatible with the protocol state of the MME (see subclause 7.3).

### 5.2.3 Procedures in the VLR

#### 5.2.3.1 General

When a VLR receives an SGsAP-LOCATION-UPDATE-REQUEST message, the VLR checks whether the IMSI is known. If the IMSI is not known, the VLR retrieves the MM context of the UE from the HSS.

In networks supporting the feature 'Intra Domain Connection of RAN Nodes to Multiple CN Nodes' (3GPP TS 23.236 [6A]), if the TMSI based NRI container is received in the SGsAP-LOCATION-UPDATE-REQUEST message, the VLR derives the NRI value. If the NRI value is not allocated by the VLR, the VLR retrieves the MM context of the UE from the HSS.

When the VLR is configured for gateway core network (GWCN), the VLR shall select the serving core network operator as specified in 3GPP TS 23.251 [7A].

Editor"s note: It is FFS how to handle the cases when a VLR configured for gateway core network (GWCN) interacts with an MME implementing an earlier release of this specification.

### 5.2.3.2 Location update response

If the location update is accepted by the VLR and, if necessary, by the HSS, the VLR shall:

- move the SGs association to the SGs-ASSOCIATED state;
- set the "Confirmed by Radio Contact" restoration indicator to "true";
- update the SGs association by storing the MME address included in SGsAP-LOCATION-UPDATE-REQUEST message; and
- send an SGsAP-LOCATION-UPDATE-ACCEPT message to the sending MME. This message includes the location area identifier received in the New location area identifier information element in the previous SGsAP-LOCATION-UPDATE-REQUEST message.

After the VLR has updated the SGs association, if Ts5 is still running for a MT service for this UE, the VLR shall repeat SGs Paging Request towards the updated SGs association.

### 5.2.3.3 Location update failure

If the location update is rejected by the VLR, the VLR shall:

- send an SGsAP-LOCATION-UPDATE-REJECT message to the MME with the appropriate reject cause as indicated in 3GPP TS 24.008 [8] and shall indicate to the MME the Location area identifier received in the corresponding SGsAP-LOCATION-UPDATE-REQUEST message; and
- move the SGs association to SGs-NULL.

### 5.2.3.4 TMSI reallocation procedure

If the VLR decides to allocate a new TMSI to the UE, the VLR shall include the new TMSI in the SGsAP-LOCATION-UPDATE-ACCEPT message. After sending the SGsAP-LOCATION-UPDATE-ACCEPT message with a new TMSI the VLR shall start timer Ts6-2. If the VLR decides to deallocate the TMSI of the UE, the VLR shall include the IMSI of the UE in the SGsAP-LOCATION-UPDATE-ACCEPT message.

Upon receipt of the SGsAP-TMSI-REALLOCATION-COMPLETE message, the VLR shall stop the timer Ts6-2 and consider the new TMSI as valid.

If the IMSI was sent to the UE, the VLR considers the old TMSI as deleted.

If no SGsAP-TMSI-REALLOCATION-COMPLETE message is received by the VLR before the timer Ts6-2 expires, the VLR aborts the TMSI reallocation procedure. The outcome of the TMSI reallocation procedure does not change the state of the SGs association. The VLR uses the IMSI or the new TMSI for paging.

### 5.2.3.5 Abnormal cases

The following abnormal cases can be identified:

i) MM signalling via A or Iu interface

If the VLR receives a Location Update request or an IMSI detach indication from the UE by the A or Iu interface when the state of the SGs association in the VLR is not SGs-NULL, the VLR shall move the state of the SGs association to SGs-NULL.

ii) Additional Location Update Request

If the state of the SGs association in the VLR is LA-UPDATE PRESENT and an SGsAP-LOCATION-UPDATE-REQUEST message is received, then:

- if the message is from the same MME and indicates the same New location area identifier information element as the outstanding location update request, then the VLR shall ignore this additional SGsAP-LOCATION-UPDATE-REQUEST message;
- if the message is from the same MME but indicates a different New location area identifier information element to the outstanding location update request, then the VLR shall treat this additional SGsAP-LOCATION-UPDATE-REQUEST message and the VLR shall not send any response to the previous SGsAP-LOCATION-UPDATE-REQUEST message; or
- if the message is from a different MME (indicating either the same or different New location area identifier information element) to the outstanding location update request, then the VLR shall treat this additional SGsAP-LOCATION-UPDATE-REQUEST message and the VLR shall not send any response to the previous SGsAP-LOCATION-UPDATE-REQUEST message.

#### iii) Detach signalling from the MME

If the state of the SGs association in the VLR is LA-UPDATE PRESENT and either an SGsAP-EPS-DETACH-INDICATION or an SGsAP-IMSI-DETACH-INDICATION message is received, then the VLR shall abandon the Location Update for non-EPS services procedure (neither an SGsAP-LOCATION-UPDATE-ACCEPT nor an SGsAP-LOCATION-UPDATE-REJECT messages is sent) and the further actions described in subclauses 5.4 or 5.5 or 5.6 are followed.

iv) Signalling via Gs interface

If the VLR receives for a UE a BSSAP+-LOCATION-UPDATE-REQUEST message (as defined in 3GPP TS 29.018 [16]) from an SGSN when the state of the SGs association for this UE in the VLR is not SGs-NULL, the VLR shall move the state of the SGs association to SGs-NULL.

v) New Location Update Request during TMSI reallocation procedure

If the VLR receives an SGsAP-LOCATION-UPDATE-REQUEST message while Ts6-2 is running, the VLR shall stop timer Ts6-2, abort the TMSI reallocation procedure and proceed with the new location update for non-EPS services procedure. If the VLR needs to page the MS during the new location update for non-EPS services procedure, the VLR uses the IMSI or the new TMSI from the aborted TMSI reallocation procedure for paging.

#### vi) Reset signalling from the MME

If the state of the SGs association in the VLR is LA-UPDATE PRESENT and an SGsAP-RESET-INDICATION message is received from the MME, then the VLR shall abandon the Location Update for non-EPS services procedure (neither an SGsAP-LOCATION-UPDATE-ACCEPT nor an SGsAP-LOCATION-UPDATE-REJECT messages is sent) and the further actions described in subclause 5.8 are followed.

# 5.3 Non-EPS alert procedure

# 5.3.1 General description

This procedure is used by the VLR to request from an MME an indication when any signalling activity from the UE is detected. This procedure can be invoked at any time by the VLR. The MME shall acknowledge the SGsAP-ALERT-REQUEST message.

### 5.3.2 Procedures in the VLR

### 5.3.2.1 Alert Initiation

The VLR may start the Non-EPS alert procedure at any time. When the VLR wants to request from an MME that further activity from a UE is reported by the MME, the VLR shall send an SGsAP-ALERT-REQUEST message to that MME. The VLR starts timer Ts7 when the SGsAP-ALERT-REQUEST message is sent.

### 5.3.2.2 Alert Response

When an SGsAP-ALERT-ACK message is received, the VLR shall stop the timer Ts7. The state of the SGs association is not changed.

### 5.3.2.3 Alert Failure

If an SGsAP-ALERT-REJECT message is received, the VLR shall stop the timer Ts7, move the state of the SGs association to SGs-NULL and within this state the SGs association is marked with the contents of the SGs cause information element.

### 5.3.2.4 Alert Indication

The VLR shall not change the state of the SGs association upon reception of an SGsAP-UE-ACTIVITY-INDICATION message.

#### 5.3.2.5 Abnormal cases

If no SGsAP-ALERT-ACK message is received before the timer Ts7 expires, the VLR shall retransmit the SGsAP-ALERT-REQUEST message a maximum of Ns7 times.

NOTE: If no SGsAP-ALERT-ACK message is received after that, a report is made to the O&M system. The state of the SGs association is not changed.

### 5.3.3 Procedures in the MME

### 5.3.3.1 Alert response

The MME may receive an SGsAP-ALERT-REQUEST message in any state of the SGs association. Upon receipt of an SGsAP-ALERT-REQUEST message from the VLR and if the IMSI is known in the MME, the MME shall reply with an SGsAP-ALERT-ACK message and set the NEAF. If the MME has activated Idle mode Signaling Reduction for the UE, the MME shall send an Alert MME Notification message to the associated SGSN, as described in 3GPP TS 29.274 [17A], except for the conditions specified in subclause 8.2.5c of 3GPP TS 23.272 [7].

### 5.3.3.2 Alert failure

If an SGsAP-ALERT-REQUEST message is received for an IMSI that is unknown at the MME, the MME shall return an SGsAP-ALERT-REJECT message to the VLR indicating the SGs cause information element value "IMSI unknown".

### 5.3.3.3 Alert indication

The MME shall report to the VLR upon detection of any activity in E-UTRAN (either signalling or, indirectly detected via S-GW, data transfer) from the UE if the NEAF is set. If the MME detects EPS signalling that leads to a procedure towards the VLR, the MME shall follow this procedure and reset the NEAF. If the MME detects activity that does not lead to any procedure towards the VLR, the MME shall send an SGsAP-UE-ACTIVITY-INDICATION message towards the VLR and reset the NEAF. Upon receipt of a UE Activity Notification message from the SGSN, the MME shall reply with a UE Activity Acknowledge message, send an SGsAP-UE-ACTIVITY-INDICATION message to the VLR and reset the NEAF flag.

# 5.4 Explicit IMSI detach from EPS services

## 5.4.1 General description

This procedure is used by the MME to indicate to the VLR that the UE has been detached from EPS services and therefore the SGs association between the MME and the VLR has to be deactivated. This procedure only applies to UEs which are not in the SGs-NULL state at the MME. The procedures specified in this subclause apply to EPS detach indication initiated by the UE or by the network as specified in 3GPP TS 24.301 [14].

The procedure is also used by the MME to indicate to the VLR when a combined tracking area update procedure has been rejected by the MME or the MME receives the Detach Notification from the SGSN, as described in 3GPP TS 29.274 [17A], when Idle mode Signalling Reduction is activated.

The procedure is also used by the MME to indicate to the VLR when a periodic tracking area update procedure has been rejected by the MME for a UE for which an SGs association exists.

The Explicit IMSI detach from EPS services procedure aborts any other ongoing procedure related to this UE on the SGs interface in the MME and in the VLR.

### 5.4.2 Procedures in the MME

### 5.4.2.1 Explicit EPS detach initiation

The MME shall send an SGsAP-EPS-DETACH-INDICATION message to a VLR if:

- the MME receives a detach for EPS from the UE;
- the MME performs network initiated EPS detach procedure;
- the combined tracking area update procedure is rejected by the MME;
- the periodic tracking area update procedure is rejected by the MME for a UE for which an SGs association exists; or
- the MME receives a Detach Notification from the SGSN with the Detach type indicating "PS Detach".

If the MME receives a Detach Request from a UE or Detach Notification from an SGSN and the state of the SGs association to a VLR for that UE is not SGs-NULL, the MME shall check the detach type indicated in the Detach Request message or the detach type indicated in the Detach Notification message. If the UE has indicated EPS detach the MME shall send an SGsAP-EPS-DETACH-INDICATION message to the VLR indicating "UE initiated IMSI detach from EPS services".

If the MME performs a network initiated detach procedure and the state of the SGs association to a VLR for that UE is not SGs-NULL, the MME shall send an SGsAP-EPS-DETACH-INDICATION message to the VLR indicating "Network initiated IMSI detach from EPS services".

If the combined or periodic tracking area update procedure is rejected at the MME for a UE with an SGs association state different from SGs-NULL, the MME shall send an SGsAP-EPS-DETACH-INDICATION to the VLR indicating "EPS services not allowed".

After sending of the SGsAP-EPS-DETACH-INDICATION message, the MME shall move the state of the SGs association to SGs-NULL. The MME shall start timer Ts8 upon transmission of the SGsAP-EPS-DETACH-INDICATION message and the MME shall stop and reset timer Ts6-1 if running.

### 5.4.2.2 Explicit EPS detach response

If the MME receives an SGsAP-EPS-DETACH-ACK message from the VLR, the MME shall stop timer Ts8. If a confirmation of the detach needs to be sent to the UE, the MME shall not wait for the reception of the SGsAP-EPS-DETACH-ACK message to send such confirmation.

### 5.4.2.3 Abnormal cases

If no SGsAP-EPS-DETACH-ACK message is received by the MME in response to a previous SGsAP-EPS-DETACH-INDICATION message before timer Ts8 expires, the MME shall repeat the SGsAP-EPS-DETACH-INDICATION message a maximum of Ns8 times.

NOTE: If no SGsAP-EPS-DETACH-ACK message is received after that, a report is made to the O&M system. The state of the SGs association during the acknowledgement procedure remains SGs-NULL.

### 5.4.3 Procedures in the VLR

When a VLR receives an SGsAP-EPS-DETACH-INDICATION message, the VLR shall send an SGsAP-EPS-DETACH-ACK message to the sending MME. The VLR shall check the MME name indicated in the SGsAP-EPS-DETACH-INDICATION message. If the received MME name is not changed comparing to the MME name stored in the VLR, the VLR shall move the state of the SGs association for the UE from any state to SGs-NULL and marks the SGs association as "detached for EPS services". Otherwise, the VLR shall not change the state of the SGs association.

If the VLR"s implicit detach timer is not running then the VLR shall set and restart the implicit detach timer upon reception of an SGsAP-EPS-DETACH-INDICATION message. If the VLR"s implicit detach timer is running (the state of the SGs association was already SGs-NULL) then the reception of an SGsAP-EPS-DETACH-INDICATION message shall not affect VLR"s implicit detach timer.

# 5.5 Explicit IMSI detach from non-EPS services

# 5.5.1 General description

This procedure is used by the MME to indicate to the VLR that the UE has performed IMSI detach from non-EPS services and therefore the SGs association between the MME and the VLR has to be deactivated. This procedure applies only to UEs for which there is a SGs association at the MME. The procedures specified in this subclause apply only to IMSI detach request, combined IMSI and EPS detach requests from the UE or Detach Notification message from an SGSN.

The explicit IMSI detach from non-EPS services procedure aborts any other ongoing procedure related to this UE on the SGs interface in the MME and in the VLR.

In order to ensure that the VLR and the UE are synchronized as to which paging channel to use for any of the subsequent paging events, the MME shall attempt to inform the VLR about the detach event by using a retry scheme if the initial delivery of the SGsAP-IMSI-DETACH-INDICATION message fails.

### 5.5.2 Procedures in the MME

### 5.5.2.1 Explicit IMSI detach initiation

When an MME receives a Detach Request from a UE for which an SGs association exists, the MME shall check the detach type indicated. If the UE is indicating IMSI detach or combined EPS/IMSI detach, the MME shall send an SGsAP-IMSI-DETACH-INDICATION message to the VLR indicating "Explicit UE initiated IMSI detach from non-EPS services" or "Combined UE initiated IMSI detach from EPS and non-EPS services".

When an MME receives a Detach Notification message for a UE from an SGSN and an SGs association for the UE exists, the MME shall check the cause and detach type indicated. If the cause is indicating "IMSI Detach only", the MME shall send an SGsAP-IMSI-DETACH-INDICATION message to the VLR indicating "Explicit UE initiated IMSI detach from non-EPS services". If the cause is indicating "Complete Detach" and detach type is indicating "Combined PS/CS Detach" as specified in 3GPP TS 29.274 [17A], the MME shall send an SGsAP-IMSI-DETACH-INDICATION message to the VLR indicating "Combined UE initiated IMSI detach from EPS and non-EPS services".

After the sending of the SGsAP-IMSI-DETACH-INDICATION message to the VLR, the MME shall move the state of the SGs association to SGs-NULL. The MME shall start timer Ts9 upon transmission of the SGsAP-IMSI-DETACH-INDICATION message and the MME shall stop and reset timer Ts6-1, if running.

### 5.5.2.2 Explicit IMSI detach response

If the MME receives an SGsAP-IMSI-DETACH-ACK message from the VLR, the MME shall stop timer Ts9. If the detach type received from the UE indicated IMSI only detach or combined EPS/IMSI detach not due to switch off, the MME shall wait for the reception of the SGsAP-IMSI-DETACH-ACK message before sending the confirmation of the detach to the UE.

### 5.5.2.3 Abnormal cases

The following abnormal cases can be identified:

i) no SGsAP-IMSI-DETACH-ACK received for a detach with switch off

If the MME sent an SGsAP-IMSI-DETACH-INDICATION message for a combined IMSI and EPS detach due to switch off and timer Ts9 expires, the MME shall repeat the SGsAP-IMSI-DETACH-INDICATION message a maximum of Ns9 times.

ii) no SGsAP-IMSI-DETACH-ACK received for a detach with no switch off

If the MME sent an SGsAP-IMSI-DETACH-INDICATION message for an IMSI only detach or a combined IMSI and EPS detach not due to switch off and timer Ts9 expires, the MME shall repeat the SGsAP-IMSI-DETACH-INDICATION message a maximum of Ns9 times. If no SGsAP-IMSI-DETACH-ACK is received after that the MME shall send the confirmation of the detach to the UE.

### 5.5.3 Procedures in the VLR

When a VLR receives an SGsAP-IMSI-DETACH-INDICATION message, the VLR shall send an SGsAP-IMSI-DETACH-ACK message to the sending MME.

The VLR shall check the MME name indicated in the SGsAP-IMSI-DETACH-INDICATION message. If the received MME name is not changed comparing to the MME name stored in the VLR, the VLR shall move the state of the SGs association for the UE from any state to SGs-NULL. If the SGsAP-IMSI-DETACH-INDICATION message indicated "Explicit UE initiated IMSI detach from non-EPS services", the VLR marks the SGs association as "IMSI detached for non-EPS services". If the SGsAP-IMSI-DETACH-INDICATION message indicated "Combined UE initiated IMSI detach from EPS and non-EPS services", the VLR marks the SGs association as "IMSI detached for EPS and non-EPS services". The VLR shall mark the UE as detached.

If the received MME name is different from the MME name stored in the VLR, the VLR shall not change the state of the SGs association.

# 5.6 Implicit IMSI detach from non-EPS services

# 5.6.1 General description

This procedure is used by the MME to indicate when an internal MME timer mechanism has caused the MME to delete the EMM context of an UE or mark its EMM context as detached. This procedure only applies to UEs for which there is an SGs association at the MME.

The implicit IMSI detach from non-EPS services procedure aborts any other ongoing procedure related to this UE on the SGs interface in the MME and in the VLR.

In order to ensure that the VLR and the UE are synchronized as to which paging channel to use for any of the subsequent paging events the MME shall attempt to inform the VLR about the detach event by using a retry scheme if the initial delivery of the SGsAP-IMSI-DETACH-INDICATION message fails.

### 5.6.2 Procedures in the MME

When the implicit IMSI detach from non-EPS services procedure is started for a UE by the above mentioned internal MME timer mechanism, the MME shall send an SGsAP-IMSI-DETACH-INDICATION message to the VLR indicating "Implicit network initiated IMSI detach from EPS and non-EPS services".

After the sending of the SGsAP-IMSI-DETACH-INDICATION message, the MME shall move the state of the SGs association to SGs-NULL. The MME shall start timer Ts10 upon transmission of the SGsAP-IMSI-DETACH-INDICATION message.

If the MME receives an SGsAP-IMSI-DETACH-ACK message from the VLR, the MME shall stop timer Ts10.

If no SGsAP-IMSI-DETACH-ACK message is received by the MME to a previous SGsAP-IMSI-DETACH-INDICATION message before timer Ts10 expires, the MME shall repeat the SGsAP-IMSI-DETACH-INDICATION message a maximum of Ns10 times. The state of the SGs association during the acknowledgement procedure remains SGs-NULL.

### 5.6.3 Procedures in the VLR

When a VLR receives the SGsAP-IMSI-DETACH-INDICATION message, the VLR shall send an SGsAP-IMSI-DETACH-ACK message to the sending MME.

The VLR shall check the MME name indicated in the SGsAP-IMSI-DETACH-INDICATION message. If the received MME name is not changed comparing to the MME name stored in the VLR and the state of the SGs association is not SGs-NULL, the VLR proceeds as follows:

- The VLR shall move the state of the SGs association for the UE to SGs-NULL. If the VLR does not have a signalling connection for the UE, the VLR shall mark the UE as detached. Additionally, the VLR marks the SGs association as "IMSI implicitly detached for EPS and non-EPS services".

If the received MME name is different from the MME name stored in the VLR, the VLR shall not change the state of the SGs association.

# 5.7 VLR failure procedure

### 5.7.1 General description

This procedure is used by the VLR to inform the MMEs with an SGs association about the recovery from an internal failure that has affected the SGs association with the MMEs when the VLR fails with restart.

NOTE: The VLR recovery procedure is handled in such a way that the signalling load on the VLR and MMEs does not create any overload problem.

This procedure is also used by the MMEs with an SGs association to a failed VLR in the VLR pool to perform the restoration for CS services for the affected UEs when the VLR fails without restart or fails for a long duration.

### 5.7.2 Procedures in the VLR

### 5.7.2.1 VLR Reset Initiation

In the event of a failure at the VLR which has resulted in the loss of the SGs association information for some UEs, the VLR shall move from any state to the SGs-NULL state for these UEs. The VLR shall also set the "Confirmed by Radio Contact" restoration indicator to "false" (see 3GPP TS 23.007 [4]) for affected UEs. The VLR shall not send any SGsAP-MM-INFORMATION-REQUEST messages to UEs with the SGs association in the SGs-NULL state.

When the VLR restarts, the VLR shall send an SGsAP-RESET-INDICATION message to all the MMEs connected to the VLR by the SGs interface. This message indicates to the MME that for the UEs with an SGs association to that VLR, the SGs association is no longer reliable. The VLR shall also start a separate timer Ts11 for each MME.

### 5.7.2.2 VLR Reset Response

Upon receipt of an SGsAP-RESET-ACK message from an MME, the VLR shall stop the timer Ts11 for that MME.

### 5.7.2.3 Abnormal cases

If the VLR does not receive an SGsAP-RESET-ACK message from that MME before the timer Ts11 expires, the VLR shall retransmit the SGsAP-RESET-INDICATION message. The retransmission is repeated a maximum of Ns11 times.

NOTE: If no SGsAP-RESET-ACK is received after that a report is made to the O&M system.

### 5.7.3 Procedures in the MME

### 5.7.3.1 VLR fails with restart

Upon receipt of an SGsAP-RESET-INDICATION message from the VLR, the MME is informed that all the SGs associations with that VLR for all the UEs registered in the MME are no longer reliable because the VLR has lost information about the state of the UEs and during the failure the VLR might have missed signalling messages. The MME shall set the "VLR-Reliable" MM context variable to "false". The detach procedures for deleting the SGs association are still applicable (see subclauses 5.4, 5.5 and 5.6). If the "VLR-Reliable" MM context variable is set to "false", upon reception of a combined tracking area update request or a periodic tracking area update request from the UE that is attached for non-EPS service, the MME may requests the UE to re-attach for non-EPS services as specified in 3GPP TS 24.301 [14], or may alternatively immediately perform the location update for non-EPS services procedure towards the VLR as described in subclause 5.2.

The MME sends an SGsAP-RESET-ACK message to the VLR.

### 5.7.3.2 VLR fails without restart

If the MME detects that the VLR serving the UE is no longer in service and the MME supports restoration for CS services via an alternative VLR as defined in 3GPP TS 23.007 [4], upon reception of a combined tracking area update request or a periodic tracking area update request from the UE that is attached to the VLR not in service, the MME may:

- request the UE to re-attach for non-EPS services as specified in 3GPP TS 24.301 [14] and then select an alternative VLR that is in service for the UE during the subsequent combined tracking area update procedure, before performing the location update for non-EPS services procedure towards the selected VLR as described in subclause 5.2; or
- select an alternative VLR that is in service for the UE and immediately perform the location update for non-EPS services procedure towards the selected VLR as described in subclause 5.2.

NOTE: How an MME detects that a VLR is no longer in service is implemention dependent.

# 5.8 MME failure procedure

# 5.8.1 General description

This procedure is used by the MME to inform the associated VLRs about the recovery from an internal failure that has affected the SGs association with the VLRs.

NOTE: The MME recovery procedure is handled in such a way that the signalling load on the MME and VLRs does not create any overload problem.

### 5.8.2 Procedures in the MME

### 5.8.2.1 MME Reset Initiation

In the event of a failure at the MME which has resulted in the loss of the SGs association information on some UEs, the MME shall move from any state to the SGs-NULL state for these affected UEs. The MME shall also set the "MME-Reset" MM context variable to "true" and start the timer Ts12-1. When the timer Ts12-1 expires the "MME-Reset" MM context variable is set to "false".

The MME may send an SGsAP-RESET-INDICATION message to all the VLRs connected to the MME by SGs interfaces. The SGsAP-RESET-INDICATION message indicates to the VLR that all the SGs associations with that particular MME for all the UEs registered in the VLR are no longer reliable. The normal procedures for updating the SGs association are still applicable (see subclauses 5.2, 5.4, 5.5 and 5.6). The MME shall also start a separate timer Ts12-2 for each VLR.

If the MME does not send an SGsAP-RESET-INDICATION message, the MME shall move from any state to the SGs-NULL state only for the associations of the UEs affected by the loss of VLR association information.

NOTE: The option to not send any SGsAP-RESET-INDICATION message to all the VLRs connected to the MME by SGs interfaces reduces subsequent paging signalling initiated by VLRs by avoiding a complete search of the UE on the entire VLR area.

### 5.8.2.2 MME Reset Response

Upon receipt of an SGsAP-RESET-ACK message, the MME shall stop the timer Ts12-2 for that VLR.

### 5.8.2.3 Abnormal cases

If the MME does not receive an SGsAP-RESET-ACK message from that VLR before the timer Ts12-2 expires, the MME shall retransmit the SGsAP-RESET-INDICATION message. The retransmission is repeated a maximum of Ns12 times.

NOTE: If no SGsAP-RESET-ACK is received after that a report is made to the O&M system.

### 5.8.3 Procedures in the VLR

Upon receipt of an SGsAP-RESET-INDICATION message from the MME, the VLR is informed that all the SGs associations with that MME for all the UEs registered in the MME are no longer reliable because the MME has lost information about the state of the UEs for that VLR and during the failure the MME might have missed signalling messages. The VLR shall either:

- set the "Confirmed by Radio Contact" restoration indicator to "false" in all the SGs associations containing the
  restarted MME and set the state of all the SGs associations containing the restarted MME to the SGs-NULL
  state; or
- keep the 'Confirmed by Radio Contact' restoration indication and the state of all the SGs associations containing the restarted MME unchanged.

NOTE: The option to not set the 'Confirmed by Radio Contact' restoration indicator to 'false' in all the associations containing the restarted MME reduces subsequent paging signalling the VLR can initiate by avoiding a complete search of the UE on the entire VLR area.

The VLR shall then send an SGsAP-RESET-ACK message to the MME.

If the "Confirmed by Radio Contact" restoration indicator is "false" the VLR may send paging messages on both the SGs and the A/Iu interface.

## 5.9 HSS failure

### 5.9.1 General description

This subclause describes the MME behaviour towards the VLR as a consequence of an HSS reset.

In the case of an HSS failure, the HSS informs the associated MMEs about the recovery from an internal failure that has affected the SGs association with the MMEs according to the HSS reset procedure specified in 3GPP TS 29.272 [17].

This information is used in the MME to trigger the VLR to perform a location update towards the HSS in order to restore the HSS subscriber data.

### 5.9.2 Procedures in the MME

Upon receipt of a HSS reset indication from the HSS, the MME shall set the NEAF for all registered UEs in the MME for which a valid SGs association with a VLR exists.

Upon detection of any signalling activity from the UE, the MME shall report to the VLR if the NEAF, as defined in subclause 5.3.3, is set for this UE. If the MME detects signalling that leads to a procedure towards the VLR, the MME shall follow this procedure and reset the NEAF. If the MME detects activity that does not lead to any procedure towards the VLR, the MME shall send an SGsAP-UE-ACTIVITY-INDICATION message towards the VLR and reset the NEAF. The MME may delay sending the activity indication for a maximum operator-configuration depending time period to avoid high signalling load.

# 5.10 MM information procedure

## 5.10.1 General description

The MM information procedure is performed between the VLR and the MME via the SGs interface if the target UE for the MM information procedure is IMSI attached to both EPS and non-EPS services (i.e. the state of the SGs association is SGs-ASSOCIATED). The outcome of the MM Information procedure does not change the state of the SGs association at the VLR or MME.

### 5.10.2 Procedures in the VLR

If for the target UE for the MM information procedure the state of the SGs association in the VLR is SGs-ASSOCIATED, the VLR may initiate the MM information procedure by transferring an SGsAP-MM-INFORMATION-REQUEST message to the MME.

### 5.10.3 Procedures in the MME

If an SGsAP-MM-INFORMATION-REQUEST message is received for a UE for which there exists an SGs association at the MME, dependent on operator preference the MME shall either:

check and update the contents of the received MM information information element. The MME then sends the
resultant contents of the MM information information element to the UE indicated in the SGsAP-MMINFORMATION-REQUEST message, using an EMM INFORMATION message as defined in
3GPP TS 24.301 [14]; or

2) discard the SGsAP-MM-INFORMATION-REQUEST message. In this case the MME can send an EMM INFORMATION message as defined in 3GPP TS 24.301 [14] to the UE, with contents generated locally by the MME.

The MME should avoid sending both EMM INFORMATION messages according to option 1 and EMM INFORMATION messages according to option 2 to the same UE.

NOTE 1: Sending messages according to option 1 and option 2 to the same UE can result in short-time changes of the network name or the local time displayed by the UE.

For option 1) the MME checks and updates the contents of the MM information information element as follows:

- a) If LSA Identity has been included in the MM information, the MME shall discard the LSA Identity;
- b) If the network spans more than one time zone, the MME shall handle the time-related parameters as follows:
  - if Network Daylight Saving Time has been included in the MM information, then the MME shall discard the Network Daylight Saving Time;
  - if Local Time Zone has been included in the MM information, then the MME shall replace the Local Time Zone with the Local Time Zone applicable for this UE. In addition, if the local time zone in the MME has been adjusted for daylight saving time, the MME shall indicate this by including the value used for adjustment in Network Daylight Saving Time IE in the MM information;
  - if Universal time and local time zone has been included in the MM information, then the MME shall replace it with the Universal time and local time zone applicable for this UE. In addition, if the local time zone in the MME has been adjusted for daylight saving time, the MME shall indicate this by including the value used for adjustment in Network Daylight Saving Time IE in the MM information;

NOTE 2: For the determination of the number of time zones, both CS and PS domain are taken into account.

- c) If the network name, i.e. Full name for network or Short name for network or both, has been included by the VLR in the MM information information element, then dependent on operator preference and other information, e.g. the IMSI of the subscriber, the MME may
  - replace the network name received from the VLR with a different network name;
  - remove the network name from the MM information information element; or
  - keep the network name received from the VLR unchanged.

NOTE 3: The network name received from the VLR can be different from the network name provided by the MME, e.g. if multiple PLMNs are available for the CS domain.

# 5.11 Procedure for tunnelling of NAS messages

# 5.11.1 General description

The tunnelling of NAS messages procedure is used to encapsulate the NAS messages exchanged between the UE and the VLR. This procedure can be used by either the VLR or the MME depending on the direction of the NAS message. The two procedures are identified as uplink unitdata, in the direction from the MME to the VLR, and downlink unitdata in the direction from the VLR to the MME.

# 5.11.2 Uplink unitdata procedure

### 5.11.2.1 Procedures in the MME

When the MME receives an Uplink NAS Transport message (see 3GPP TS 24.301 [14]) from a UE, the MME shall copy the value part of the NAS message container information element to the value part of the NAS message container information element of the SGsAP-UPLINK-UNITDATA message and send the SGsAP-UPLINK-UNITDATA message to the VLR if the "VLR-Reliable" MM context variable is not set to "false". If the "VLR-Reliable" MM

context variable is set to "false", the MME requests the UE to re-attach for non-EPS services as specified in 3GPP TS 24.301 [14].

In order to permit the VLR to create an accurate charging record, the MME shall add the IMEISV, the UE Time Zone, the Mobile Station Classmark 2, and the UE"s current TAI and E-CGI to the SGsAP-UPLINK-UNITDATA message.

### 5.11.2.2 Procedures in the VLR

#### 5.11.2.2.1 General description

Upon reception of an SGsAP-UPLINK-UNITDATA, the VLR shall extract the NAS message container information element and treat the value part of this information element according to the procedures defined in 3GPP TS 24.011 [10].

Other parameters in the message may be used as specified in 3GPP TS 32.250 [17B] and 3GPP TS 23.078 [5AA].

#### 5.11.2.2.2 Abnormal cases

The following abnormal cases can be identified:

i) subscriber data does not exist or is not confirmed by HLR

If the VLR receives an SGsAP-UPLINK-UNITDATA message from the MME for a UE for which subscriber data does not exist or is not confirmed by HLR, then the VLR shall ignore the received message, and return an SGsAP-RELEASE-REQUEST message to the MME with an SGs cause information element indicating "IMSI unknown".

ii) subscriber data exists, but there is no SGs association for the UE at the VLR

If the VLR receives an SGsAP-UPLINK-UNITDATA message from the MME for a UE for which no SGs association exists, then the VLR shall ignore the received message, and return an SGsAP-RELEASE-REQUEST message to the MME with an SGs cause information element indicating "IMSI detached for non-EPS services".

### 5.11.2.3 Void

### 5.11.3 Downlink unitdata procedure

### 5.11.3.1 Procedures in the VLR

When the VLR needs to send a NAS message to the UE, the VLR shall first verify whether or not it has an SGs association for the UE. If the state of the SGs association for the UE is SGs-ASSOCIATED and LA-UPDATE-PRESENT, then the VLR continues with the procedure. The VLR shall build and encapsulate the NAS message into the value part of the NAS message container information element of an SGsAP-DOWNLINK-UNITDATA message and send the SGsAP-DOWNLINK-UNITDATA message to the MME.

### 5.11.3.2 Procedures in the MME

### 5.11.3.2.1 General description

Upon reception of an SGsAP-DOWNLINK-UNITDATA message, the MME shall copy the value part of the NAS message container information element to the value part of the NAS message container information element of a Downlink NAS Transport message (see 3GPP TS 24.301 [14]) and send the Downlink NAS Transport message to the UE.

#### 5.11.3.2.2 Abnormal cases

The following abnormal cases can be identified:

i) subscriber data does not exist or is not confirmed by HSS

If the MME receives an SGsAP-DOWNLINK-UNITDATA message from the VLR for a UE for which subscriber data does not exist or is not confirmed by HSS, then the MME shall ignore the received message.

ii) subscriber data exists, but there is no SGs association for the UE at the MME

If the MME receives an SGsAP-DOWNLINK-UNITDATA message from the VLR for a UE for which there is no SGs association, then the MME shall ignore the received message.

### 5.11.3.3 Void

# 5.11.4 Release procedure

When the VLR determines that there are no more NAS messages to be exchanged between the VLR and the UE, or when a further exchange of NAS messages for the specified UE is not possible due to an error, the VLR shall send the SGsAP-RELEASE-REQUEST message to the MME, including the IMSI of the UE for which there are no more NAS messages to be tunnelled.

NOTE: For the SMS transport, the VLR can send the SGsAP-RELEASE-REQUEST message when the SMS transaction is complete (reception of a CP-ACK message for the MO case, sending of a CP-ACK message for the MT case), upon reception of a CP-ERROR message, abort of SMS transaction by upper layers, or upon some error cases such as TC1 expiry, no SGs association for the UE or IMSI unknown.

Upon receipt of an SGsAP-RELEASE-REQUEST message with an SGs cause information element indicating "IMSI unknown" or "IMSI detached for non-EPS services", the MME shall set the "VLR-Reliable" MM context variable to "false". In addition, the MME requests the UE to re-attach for non-EPS services as specified in 3GPP TS 24.301 [14].

# 5.12 Service request procedure

# 5.12.1 General description

After the reception of an SGsAP-PAGING-REQUEST message from the VLR, the MME will use this procedure to indicate to the VLR that a NAS signalling connection exists between the UE and the MME. The procedure can be invoked, by the MME, either upon reception of a Service Request message from the UE or directly after receiving the SGsAP-PAGING-REQUEST message from the VLR, based on the UE's EMM mode.

### 5.12.2 Procedures in the MME

When receiving the SGsAP-PAGING-REQUEST message, the MME shall first take action as described in subclause 5.1.3 and check whether the UE, for which the paging is sent, is in EMM-IDLE or EMM-CONNECTED mode.

If the MME accepts the paging request, the MME shall proceed as follows:

- If the UE was in EMM-CONNECTED mode, the MME shall immediately create and send an SGsAP-SERVICE-REQUEST message to the VLR. If the UE subsequently rejects the CS fallback call, the MME shall send the SGsAP-PAGING-REJECT message to the VLR with the SGs cause information element indicating "Mobile terminating CS fallback call rejected by the user"; or
- If the UE was in EMM-IDLE mode, the MME shall send the SGsAP-SERVICE-REQUEST message to the VLR when the UE enters EMM-CONNECTED mode.

The MME shall set the service indicator in the SGsAP-SERVICE-REQUEST message equal to what was received in the SGsAP-PAGING-REQUEST message. Additionally, in order to permit the VLR to create an accurate charging record, the MME shall add the IMEISV, the UE Time Zone, the Mobile Station Classmark 2, and the UE's current TAI and E-CGI to the SGsAP-SERVICE-REQUEST message.

### 5.12.3 Procedures in the VLR

Upon reception of the SGsAP-SERVICE-REQUEST message, the VLR shall stop Timer Ts5 and consider the paging procedure as successful. If the paging procedure is for SMS, the VLR shall then start the delivery of the SMS

message(s) according to the subclause 5.11.3.1. If the paging procedure with the Service indicator information element indicating "SMS Indicator" was triggered upon reception of a Provide Subscriber Information Request message, the VLR can return an SGs AP-RELEASE-REQUEST message to the MME as specified in subclause 7.2.3.5 of 3GPP TS 23.018 [5].

Other parameters in the message may be used as specified in 3GPP TS 32.250 [17B] and 3GPP TS 23.078 [5AA].

#### 5.13 Service abort procedure

#### 5.13.1 General description

This procedure can be invoked by the VLR to abort a mobile terminating CS fallback call during call establishment. The procedure applies to UEs that are simultaneously attached for EPS services and non-EPS services, but not to UEs attached for EPS services and SMS only.

#### 5.13.2 Procedures in the VLR

If the VLR decides to abort a mobile terminating CS fallback call for which it has sent an SGsAP-PAGING-REQUEST message to the MME, and the VLR has not received an SCCP connection establishment containing the Initial L3 message from the UE via the A or Iu interface, the VLR shall send the SGsAP-SERVICE-ABORT-REQUEST message to the MME. The state of the SGs association is not changed.

#### 5.13.3 Procedures in the MME

When the MME receives the SGsAP-SERVICE-ABORT-REQUEST message from the VLR, the MME shall set the Call Cancelled Flag to "true".

If the MME receives an EXTENDED SERVICE REQUEST message from the UE with Service type set to "mobile terminating CS fallback or 1xCS fallback" and CSFB response set to "CS fallback accepted by the UE" and the Call Cancelled Flag is set to "true", the MME shall set the Call Cancelled Flag to "false" and will reject the CS fallback call as specified in 3GPP TS 24.301 [14].

If the Call Cancelled Flag is set to "true", the MME shall set the Call Cancelled Flag to "false":

- upon reception of the EXTENDED SERVICE REQUEST message from the UE with Service type set to a value other than "mobile terminating CS fallback or 1xCS fallback" or CSFB response set to a value other than "CS fallback accepted by the UE"; or
- upon reception of a new SGsAP-PAGING-REQUEST message from the VLR.

When the MME receives the SGsAP-SERVICE-ABORT-REQUEST message after the UE has accepted the CS fallback call, the MME shall discard the SGsAP-SERVICE-ABORT-REQUEST message. The state of the SGs association is not changed.

## 5.14 Implicit IMSI detach from EPS services

## 5.14.1 General description

This procedure is used by the MME to indicate when an internal MME timer mechanism has caused the MME to delete the EMM context of an UE or mark its EMM context as detached. This procedure only applies to UEs for which there is an SGs association at the MME and the network operating in NMO I and supporting ISR.

The implicit IMSI detach from EPS services procedure aborts any other ongoing procedure related to this UE on the SGs interface in the MME and in the VLR.

In order to ensure that the VLR and the UE are synchronized as to which paging channel to use for any of the subsequent paging events the MME shall attempt to inform the VLR about the detach event by using a retry scheme if the initial delivery of the SGsAP-EPS-DETACH-INDICATION message fails.

#### 5.14.2 Procedures in the MME

When the implicit IMSI detach from EPS services procedure is started for a UE by the above mentioned internal MME timer mechanism, the MME shall send an SGsAP-EPS-DETACH-INDICATION message to the VLR indicating "Network initiated IMSI detach from EPS services".

After the sending of the SGsAP-EPS-DETACH-INDICATION message, the MME shall move the state of the SGs association to SGs-NULL. The MME shall start timer Ts13 upon transmission of the SGsAP-EPS-DETACH-INDICATION message.

If no SGsAP-EPS-DETACH-ACK message is received by the MME to a previous SGsAP-EPS-DETACH-INDICATION message before timer Ts13 expires, the MME shall repeat the SGsAP-EPS-DETACH-INDICATION message a maximum of Ns10 times. The state of the SGs association during the acknowledgement procedure remains SGs-NULL.

#### 5.14.3 Procedures in the VLR

When a VLR receives an SGsAP-EPS-DETACH-INDICATION message, the VLR shall perform the procedures described in subclause 5.4.3.

## 6 SGs transport

#### 6.1 General

This subclause specifies the standards for signalling transport to be used across SGs interface. SGs interface is a logical interface between the MME and the VLR. All the SGsAP messages described in the present document require an SCTP association between the MME and the VLR.

## 6.2 IP layer

The MME and the VLR shall support IPv6 (see IETF RFC 2460 [22]) and/or IPv4 (see IETF RFC 791 [20]).

The IP layer of SGs only supports point-to-point transmission for delivering SGsAP messages.

## 6.3 Transport layer

SCTP (see IETF RFC 4960 [23]) shall be supported as the transport layer of SGsAP messages.

Semi-permanent SCTP associations shall be established between the MME and VLR, i.e. the SCTP associations shall remain up under normal circumstances.

Transport network redundancy can be achieved by SCTP multi-homing between two end-points, of which one or both is assigned with multiple IP addresses. SCTP end-points shall support a multi-homed remote SCTP end-point. For SCTP endpoint redundancy, an SCTP endpoint (in the MME or VLR) may send an INIT, at any time for an already established SCTP association, which the other SCTP endpoint shall handle as defined in IETF RFC 4960 [23].

MME and VLR shall support a configuration with a single SCTP association per MME/VLR pair. Configurations with multiple SCTP endpoints per MME/VLR pair may be supported.

NOTE: If multiple SCTP endpoints are configured and several SCTP associations are established between the MME/VLR pair, whether the VLR and the MME send and receive SGsAP messages via same or different SCTP associations for a given UE is up to implementation.

Within the SCTP association established between one MME and one VLR, both MME and VLR shall reserve several stream identifiers, based on the INIT message exchange for the sole use of SGsAP procedures.

The MME shall establish the SCTP association.

The registered port number for SGsAP is 29118.

The payload protocol identifier to be used for SGsAP is 0.

## 7 Error handling

#### 7.1 General

This subclause specifies procedures for the handling of unknown, unforeseen, and erroneous protocol data by the receiving entity (i.e. the MME or the VLR). These procedures are called "error handling procedures", but in addition to providing recovery mechanisms for error situations, they define a compatibility mechanism for future extensions of the protocol.

In this subclause, the following terminology is used:

- an information element is defined to be syntactically incorrect in a message if it contains at least one value defined as "reserved", or if its value part violates coding rules. However, it is not a syntactical error that an information element indicates in its Length Indicator a greater length than defined in the relevant subclause; and
- a message is defined to have semantically incorrect contents if it contains information which, possibly dependant on the state of the receiver, is in contradiction to the resources of the receiver and/or to the procedural part of current specification.

When a receiving entity detects the need to send an SGsAP-STATUS message (see errors detailed below), the entity shall copy the IMSI information element value (if included) of the incorrect message to the IMSI information element of the SGsAP-STATUS message. The message in error is also included in the SGsAP-STATUS message. Both the receiving and the sending entity shall abandon the procedure related to the incorrect message and return to the state from where the procedure related to the incorrect message was started.

An SGsAP-STATUS message shall not be sent in response to a received SGsAP-STATUS message.

Both the receiving and the sending entity shall inform the O&M entity upon sending or receiving an SGsAP-STATUS message.

The next subclauses shall be applied in order of precedence.

## 7.2 Message too short

When the receiving entity receives a message that is too short to contain a complete message type information element, the receiving entity shall ignore that message.

## 7.3 Unknown or unforeseen message type

The entity receiving a message with a message type not defined or not implemented shall ignore the message. The receiving entity shall return an SGsAP-STATUS message with the SGs cause information element set to "message unknown" and the Erroneous message information element containing the received message.

The entity receiving a message that is not compatible with the protocol state shall return an SGsAP-STATUS message with the SGs cause information element set to "message not compatible with the protocol state" and the erroneous message.

The entity receiving a message that is not defined to be received by that entity (i.e. the message is sent in the wrong direction) shall treat the message as unknown message and shall ignore the message. The entity shall return an SGsAP-STATUS message with the SGs cause information element set to "message unknown" and the Erroneous message information element containing the received message.

## 7.4 Missing mandatory information element

When the receiving entity diagnoses a "missing mandatory information element" error, the receiving entity shall ignore the message and return an SGsAP-STATUS message with the SGs cause information element set to "missing mandatory information element" and shall return the Erroneous message information element containing the received message.

## 7.5 Information elements unknown or unforeseen in the message

The receiving entity shall ignore all information elements unknown or unforeseen in a message.

## 7.6 Out of sequence information elements

The receiving entity shall ignore all information elements that are out of sequence.

## 7.7 Repeated information elements

If an information element with format T, TV, or TLV is repeated in a message in which repetition of the information element is not specified, the receiving entity shall only handle the contents of the information element appearing first and shall ignore all subsequent repetitions of the information element. When repetition of information elements is specified, the receiving entity shall only handle the contents of specified repeated information elements. If the limit on repetition of information elements is exceeded, the receiving entity shall handle the contents of information elements appearing first up to the limit of repetitions and shall ignore all subsequent repetitions of the information element.

## 7.8 Syntactically incorrect mandatory information element.

On receipt of a message which contains a syntactically incorrect mandatory information element, the receiver shall ignore the message and return an SGsAP-STATUS message with the SGs cause information element set to "invalid mandatory information" and shall return the Erroneous message information element containing the received message.

## 7.9 Syntactically incorrect optional information elements

The receiving entity shall treat all optional information elements that are syntactically incorrect in a message as not present in the message.

#### 7.10 Conditional information element errors

When the entity receiving a message diagnoses a "missing conditional information element" error or an "unexpected conditional information element" error or when it receives a message containing at least one syntactically incorrect conditional information element which is required to be present in the message, the receiving entity shall ignore the message and return an SGsAP-STATUS message with the SGs cause information element set to "conditional information element error" and shall return the Erroneous message information element containing the received message.

When the entity receives a message containing a syntactically incorrect conditional information element which is not required to be present in the message, nor required to be absent in the message, then the receiving entity shall ignore that information element.

## 7.11 Information elements with semantically incorrect contents

When an information element with semantically incorrect contents is received, the foreseen reactions of the procedural part of the present specification are performed.

If however no such reactions are specified, the receiving entity shall ignore that information element and treat the rest of the message. If, because this information element was ignored, the rest of the message can no longer be handled then the receiving entity shall return an SGsAP-STATUS message with the SGs cause information element set to "semantically incorrect message" and shall return the Erroneous message information element containing the received message.

## 8 Message functional definitions and contents

## 8.1 SGsAP-ALERT-ACK message

This message is sent by the MME to the VLR to acknowledge a previous SGsAP-ALERT-REQUEST message. Table 8.1.1 shows the content of the SGsAP-ALERT-ACK message.

Table 8.1.1: SGsAP-ALERT-ACK message content

Information element	Type/Reference	Presence	Format	Length
Message type	Message type 9.2	М	V	1
IMSI	IMSI 9.4.6	М	TLV	6-10

## 8.2 SGsAP-ALERT-REJECT message

This message is sent from the MME to the VLR to indicate that the MME could not identify the IMSI indicated in the SGsAP-ALERT-REQUEST message. Table 8.2.1 shows the content of the SGsAP-ALERT-REJECT message.

Table 8.2.1: SGsAP-ALERT-REJECT message content

Information element	Type/Reference	Presence	Format	Length
Message type	Message type 9.2	М	V	1
IMSI	IMSI 9.4.6	M	TLV	6-10
SGs Cause	SGs cause	М	TLV	3
	9.4.18			

## 8.3 SGsAP-ALERT-REQUEST message

This message is sent by the VLR to the MME to request an indication when the next activity of a UE is detected. Table 8.3.1 shows the content of the SGsAP-ALERT-REQUEST message.

Table 8.3.1: SGsAP-ALERT-REQUEST message content

Information element	Type/Reference	Presence	Format	Length
Message type	Message type 9.2	М	V	1
IMSI	IMSI 9.4.6	М	TLV	6-10

## 8.4 SGsAP-DOWNLINK-UNITDATA message

This message is sent from the VLR to the MME to transparently relay a NAS message, from the VLR, to the UE. Table 8.4.1 shows the content of the SGsAP-DOWNLINK-UNITDATA message.

Table 8.4.1: SGsAP-DOWNLINK-UNITDATA message content

Information element	Type/Reference	Presence	Format	Length
Message type	Message type 9.2	М	V	1
IMSI	IMSI 9.4.6	М	TLV	6-10
NAS message container	NAS message container 9.4.15	М	TLV	4-253

## 8.5 SGsAP-EPS-DETACH-ACK message

This message is sent by the VLR to the MME to acknowledge a previous SGsAP-EPS-DETACH-INDICATION message. Table 8.5.1 shows the content of the SGsAP-EPS-DETACH-ACK message.

Table 8.5.1: SGsAP-EPS-DETACH-ACK message content

Information element	Type/Reference	Presence	Format	Length
Message type	Message type	М	V	1
	9.2			
IMSI	IMSI	M	TLV	6-10
	9.4.6			

## 8.6 SGsAP-EPS-DETACH-INDICATION message

This message is sent by the MME to the VLR to indicate an EPS detach performed from the UE or the MME. The type of detach is indicated in the IMSI detach from EPS service type information element. Table 8.6.1 shows the content of the SGsAP-EPS-DETACH-INDICATION message.

Table 8.6.1: SGsAP-EPS-DETACH-INDICATION message content

Information element	Type/Reference	Presence	Format	Length
Message type	Message type 9.2	М	V	1
IMSI	IMSI 9.4.6	M	TLV	6-10
MME name	MME name 9.4.13	М	TLV	57
IMSI detach from EPS service type	IMSI detach from EPS service type 9.4.7	М	TLV	3

## 8.7 SGsAP-IMSI-DETACH-ACK message

This message is sent by the VLR to the MME to acknowledge a previous SGsAP-IMSI-DETACH-INDICATION message. Table 8.7.1 shows the content of the SGsAP-IMSI-DETACH-ACK message.

Table 8.7.1: SGsAP-IMSI-DETACH-ACK message content

Information element	Type/Reference	Presence	Format	Length
Message type	Message type 9.2	M	V	1
IMSI	IMSI 9.4.6	M	TLV	6-10

## 8.8 SGsAP-IMSI-DETACH-INDICATION message

This message is sent by the MME to the VLR to indicate an IMSI detach performed from the UE. The type of detach is indicated in the IMSI detach from non-EPS service type information element. Table 8.8.1 shows the content of the SGsAP-IMSI-DETACH-INDICATION message.

Table 8.8.1: SGsAP-IMSI-DETACH-INDICATION message content

Information element	Type/Reference	Presence	Format	Length
Message type	Message type	М	V	1
	9.2			
IMSI	IMSI	М	TLV	6-10
	9.4.6			
MME name	MME name	М	TLV	57
	9.4.13			
IMSI Detach from non-EPS service	IMSI detach from non-EPS service	М	TLV	3
type	type			
	9.4.8			

## 8.9 SGsAP-LOCATION-UPDATE-ACCEPT message

## 8.9.1 Message definition

This message is sent by the VLR to the MME to indicate that update or IMSI attach in the VLR has been completed. Table 8.9.1.1 shows the content of the SGsAP-LOCATION-UPDATE-ACCEPT message.

Table 8.9.1.1: SGsAP-LOCATION-UPDATE-ACCEPT message content

Information element	Type/Reference	Presence	Format	Length
Message type	Message type 9.2	M	V	1
IMSI	IMSI 9.4.6	M	TLV	6-10
Location area identifier	Location area identifier 9.4.11	M	TLV	7
New TMSI, or IMSI	Mobile identity 9.4.14	0	TLV	6-10

#### 8.9.2 New TMSI, or IMSI

This information element represents the identity to be used for (and then by) the UE.

If this information element is an IMSI, then the UE is not allocated any TMSI (and deletes any TMSI accordingly). If this information element is a TMSI, then the UE will use this TMSI as the new temporary identity (the UE deletes its old TMSI and stores the new TMSI). If neither a TMSI nor an IMSI are included in this information element, the old TMSI, if any available, will be kept.

## 8.10 SGsAP-LOCATION-UPDATE-REJECT message

## 8.10.1 Message definition

This message is sent by the VLR to the MME to indicate that location update or IMSI attach has failed. Table 8.10.1 shows the content of the SGsAP-LOCATION-UPDATE-REJECT message.

Table 8.10.1: SGsAP-LOCATION-UPDATE-REJECT message content

Information element	Type/Reference	Presence	Format	Length
Message type	Message type 9.2	М	V	1
IMSI	IMSI 9.4.6	М	TLV	6-10
Reject cause	Reject cause 9.4.16	M	TLV	3
Location area identifier	Location area identifier 9.4.11	0	TLV	7

#### 8.10.2 Location area identifier

The VLR shall include this information element.

## 8.11 SGsAP-LOCATION-UPDATE-REQUEST message

## 8.11.1 Message definition

This message is sent by the MME to the VLR either to request update of its location file (normal update) or to request IMSI attach. Table 8.11.1.1 shows the content of the SGsAP-LOCATION-UPDATE-REQUEST message.

Table 8.11.1.1: SGsAP-LOCATION-UPDATE-REQUEST message content

Information element	Type/Reference	Presence	Format	Length
Message type	Message type 9.2	М	V	1
IMSI	IMSI 9.4.6	М	TLV	6-10
MME name	MME name 9.4.13	М	TLV	57
EPS location update type	EPS location update type 9.4.2	М	TLV	3
New location area identifier	Location area identifier 9.4.11	М	TLV	7
Old location area identifier	Location area identifier 9.4.11	0	TLV	7
TMSI status	TMSI status 9.4.21	0	TLV	3
IMEISV	IMEISV 9.4.5	0	TLV	10
TAI	Tracking Area Identity 9.4.21a	0	TLV	7
E-CGI	E-UTRAN Cell Global Identity 9.4.3a	0	TLV	9
TMSI based NRI container	TMSI based NRI container 9.4.26	0	TLV	4
Selected CS domain operator	Selected CS domain operator 9.4.27	0	TLV	5

#### 8.11.2 Old location area identifier

The MME shall include this information element if the UE included the old location area information in the ATTACH REQUEST or TRACKING AREA UPDATE REQUEST message.

#### 8.11.3 TMSI status

The MME shall include this information element if the TMSI status received in the ATTACH REQUEST or TRACKING AREA UPDATING REQUEST message from the UE indicates that no valid TMSI is available in the UE.

#### 8.11.4 IMEISV

The MME shall include this information element if the MME supports the "Automatic Device Detection" or the "Trace for Management Based Activation/Deactivation".

#### 8.11.5 TAI

If the TAI is available in the MME, the MME shall include this information element.

#### 8.11.6 E-CGI

If the E-CGI is available in the MME, the MME shall include this information element.

#### 8.11.7 TMSI based NRI container

This information element shall be included if the TMSI based NRI container has been received in the ATTACH REQUEST or TRACKING AREA UPDATING REQUEST message from the UE.

#### 8.11.8 Selected CS domain operator

This information element shall be included if the network is configured to support gateway core network (GWCN) for CS domain, the preferred RAT of the selected PLMN for CS fallback is GERAN, and the UE does not support GERAN network sharing.

#### 8.12 SGsAP-MM-INFORMATION-REQUEST

This message is sent by the VLR to the MME to provide the UE with subscriber specific information. Table 8.12.1 shows the content of the SGsAP-MM-INFORMATION-REQUEST message.

Table 8.12.1: SGsAP-MM-INFORMATION-REQUEST message content

Information element	Type/Reference	Presence	Format	Length
Message type	Message type	M	V	1
	9.2			
IMSI	IMSI	М	TLV	6-10
	9.4.6			
MM information	MM information	М	TLV	3-n
	9.4.12			

## 8.13 SGsAP-PAGING-REJECT message

This message is sent from the MME to the VLR to indicate that the delivery of a previous SGsAP-PAGING-REQUEST message has failed. Table 8.13.1 shows the content of the SGsAP-PAGING-REJECT message.

Table 8.13.1: SGsAP-PAGING-REJECT message content

Information element	Type/Reference	Presence	Format	Length
Message type	Message type 9.2	M	V	1
IMSI	IMSI 9.4.6	M	TLV	6-10
SGs Cause	SGs Cause 9.4.18	M	TLV	3

## 8.14 SGsAP-PAGING-REQUEST message

## 8.14.1 Message definition

This message is sent from the VLR to the MME and contains sufficient information to allow the paging message to be transmitted by the correct cells at the correct time. Table 8.14.1.1 shows the content of the SGsAP-PAGING-REQUEST message.

Table 8.14.1.1: SGsAP-PAGING-REQUEST message content

Information element	Type/Reference	Presence	Format	Length
Message type	Message type 9.2	M	V	1
IMSI	IMSI 9.4.6	M	TLV	6-10
VLR name	VLR name 9.4.22	M	TLV	3-n
Service indicator	Service indicator 9.4.17	M	TLV	3
TMSI	TMSI 9.4.20	0	TLV	6
CLI	CLI 9.4.1	0	TLV	3-14
Location area identifier	Location area identifier 9.4.11	0	TLV	7
Global CN-Id	Global CN-Id 9.4.4	0	TLV	7
SS code	SS code 9.4.19	0	TLV	3
LCS indicator	LCS indicator 9.4.10	0	TLV	3
LCS client identity	LCS client identity 9.4.9	0	TLV	3-n
Channel needed	Channel needed 9.4.23	0	TLV	3
eMLPP Priority	eMLPP Priority 9.4.24	0	TLV	3
Additional paging indicators	Additional paging indicators 9.4.25	0	TLV	3

#### 8.14.2 TMSI

This element is omitted in the exceptional case where paging with IMSI is performed.

#### 8.14.3 CLI

If the Calling Line Identification is available in the VLR, the VLR shall include this information element.

#### 8.14.4 Location area identifier

The VLR shall include this information element if the "Confirmed by Radio Contact" restoration indicator is set to "true".

#### 8.14.5 Global CN-Id

If the network supports the Intra Domain Connection of RAN Nodes to multiple CN Nodes functionality, the VLR shall include this information element when the VLR initiates paging by IMSI, via the SGs interface.

#### 8.14.6 SS code

The VLR shall include this information element if paging is due to a NW-initiated Call Independent SS procedure (see 3GPP TS 24.010 [9]).

#### 8.14.7 LCS indicator

The VLR shall include this information element if the paging is due to a Mobile Terminated Location Request (see 3GPP TS 24.030 [11]).

#### 8.14.8 LCS client identity

The VLR may include this information element if the paging is due to a Mobile Terminated Location Request (see 3GPP TS 24.030 [11]). If the paging is due to emergency positioning, then VLR should include this information element.

#### 8.14.9 Channel needed

This information element shall be included if the VLR intends to indicate which channel the UE should use.

#### 8.14.10 eMLPP priority

This information element shall be included if the VLR supports CSFB priority call handling and the call was received with priority.

## 8.14.11 Additional paging indicators

This information element shall be included if additional paging information e.g. CS restoration indicator needs to be passed to the MME.

## 8.15 SGsAP-RESET-ACK message

## 8.15.1 Message definition

This message is sent from the MME or the VLR to acknowledge a previous SGsAP-RESET-INDICATION message. This message indicates that all the SGs associations to the VLR or the MME have been marked as invalid.

The sending entity (either MME or VLR) includes its identity in the form of a name in the SGsAP-RESET-ACK message. Table 8.15.1.1 shows the content of the SGsAP-RESET-ACK message.

Table 8.15.1.1: SGsAP-RESET-ACK message content

Information element	Type/Reference	Presence	Format	Length
Message type	Message type 9.2	M	V	1
MME name	MME name 9.4.13	С	TLV	57
VLR name	VLR name 9.4.22	С	TLV	3-n

#### 8.15.2 MME name

If the MME is the sending entity, then the MME shall indicate its identity by including its MME name information element. Otherwise (i.e. if the VLR is the sending entity), then the VLR shall not include the MME name information element.

#### 8.15.3 VLR name

If the VLR is the sending entity, then the VLR shall indicate its identity by including its VLR name information element. Otherwise (i.e. if the MME is the sending entity), then MME shall not include the VLR name information element.

## 8.16 SGsAP-RESET-INDICATION message

#### 8.16.1 Message definition

This message is sent from the VLR to the MME to indicate that a failure in the VLR has occurred and all the SGs associations to the VLR are be marked as invalid.

This message is also sent from the MME to the VLR to indicate that a failure in the MME has occurred and all the SGs associations to the MME are be marked as invalid.

The sending entity (either MME or VLR) includes its identity in the SGsAP-RESET-INDICATION message. Table 8.16.1.1 shows the content of the SGsAP-RESET-INDICATION message.

Table 8.16.1.1: SGsAP-RESET-INDICATION message content

Information element	Type/Reference	Presence	Format	Length
Message type	Message type 9.2	M	V	1
MME name	MME name 9.4.13	С	TLV	57
VLR name	VLR name 9.4.22	С	TLV	3-n

#### 8.16.2 MME name

If the MME is the sending entity, then the MME shall indicate its identity by including its MME name information element. Otherwise (i.e. if the VLR is the sending entity), then the VLR shall not include the MME name information element.

#### 8.16.3 VLR name

If the VLR is the sending entity, then the VLR shall indicate its identity by including its VLR name information element. Otherwise (i.e. if the MME is the sending entity), then the MME shall not include the VLR name information element.

## 8.17 SGsAP-SERVICE-REQUEST message

#### 8.17.1 Message definition

This message is sent from the MME to the VLR as a response to a previously received SGsAP-PAGING-REQUEST message to indicate the existence of a NAS signalling connection between the UE and the MME or to indicate to the VLR that the NAS signalling connection has been established after the paging procedure. Table 8.17.1 shows the content of the SGsAP-SERVICE-REQUEST message.

Table 8.17.1: SGsAP-SERVICE-REQUEST message content

Information element	Type/Reference	Presence	Format	Length
Message type	Message type 9.1	М	V	1
IMSI	IMSI 9.4.6	M	TLV	6-10
Service indicator	Service indicator 9.4.17	M	TLV	3
IMEISV	IMEISV 9.4.5	0	TLV	10
UE Time Zone	UE Time Zone 9.4.21b	0	TLV	3
Mobile Station Classmark 2	Mobile Station Classmark 2 9.4.14a	0	TLV	5
TAI	Tracking Area Identity 9.4.21a	0	TLV	7
E-CGI	E-UTRAN Cell Global Identity 9.4.3a	0	TLV	9
UE EMM Mode	UE EMM mode 9.4.21c	0	TLV	3

#### 8.17.2 IMEISV

If the IMEISV is available in the MME, the MME shall include this information element.

#### 8.17.3 UE Time Zone

If the UE Time Zone is available in the MME, the MME shall include this information element.

#### 8.17.4 Mobile Station Classmark 2

If the Mobile Station Classmark 2 is available in the MME, the MME shall include this information element.

#### 8.17.5 TAI

If the TAI is available in the MME, the MME shall include this information element.

#### 8.17.6 E-CGI

If the E-CGI is available in the MME, the MME shall include this information element.

#### 8.17.7 UE EMM Mode

The MME shall include this information element. This information element indicates the EMM mode of the UE when the SGsAP-PAGING-REQUEST message was received by the MME.

## 8.18 SGsAP-STATUS message

#### 8.18.1 Message definition

This message is sent by both the VLR and the MME to indicate an error. The contents of SGsAP-STATUS message are shown in table 8.18.1.1.

Table 8.18.1.1: SGsAP-STATUS message content

Information element	Type/Reference	Presence	Format	Length
Message type	Message type	M	V	1
	9.2			
IMSI	IMSI	0	TLV	6-10
	9.4.6			
SGs cause	SGs cause	M	TLV	3
	9.4.18			
Erroneous message	Erroneous message	M	TLV	3-n
_	9.4.3			

#### 8.18.2 IMSI

The MME shall include this information element if the IMSI is present in the erroneous message.

## 8.19 SGsAP-TMSI-REALLOCATION-COMPLETE message

This message is sent by the MME to the VLR to indicate that TMSI reallocation on the UE has been successfully completed. Table 8.19.1 shows the content of the SGsAP-TMSI-REALLOCATION-COMPLETE message.

Table 8.19.1: SGsAP-TMSI-REALLOCATION-COMPLETE message content

Information element	Type/Reference	Presence	Format	Length
Message type	Message type	M	V	1
	9.2			
IMSI	IMSI	M	TLV	6-10
	9.4.6			

## 8.20 SGsAP-UE-ACTIVITY-INDICATION message

This message is sent by the MME to the VLR to indicate that activity from a UE has been detected. Table 8.20.1 shows the content of the SGsAP-UE-ACTIVITY-INDICATION message.

Table 8.20.1: SGsAP-UE-ACTIVITY-INDICATION message content

Information element	Type/Reference	Presence	Format	Length
Message type	Message type	M	V	1
	9.2			
IMSI	IMSI	M	TLV	6-10
	9.4.6			

## 8.21 SGsAP-UE-UNREACHABLE message

This message is sent from the MME to the VLR to indicate that, for example, paging could not be performed because the UE is marked as unreachable at the MME. Table 8.21.1 shows the content of the SGsAP-UE-UNREACHABLE message.

Table 8.21.1: SGsAP-UE-UNREACHABLE message content

Information element	Type/Reference	Presence	Format	Length
Message type	Message type 9.2	M	V	1
IMSI	IMSI 9.4.6	M	TLV	6-10
SGs cause	SGs cause 9.4.18	M	TLV	3

## 8.22 SGsAP-UPLINK-UNITDATA message

#### 8.22.1 Message definition

This message is sent from the MME to the VLR to transparently convey a NAS message, from the UE, to the VLR. Table 8.22.1 shows the content of the SGsAP-UPLINK-UNITDATA message.

Table 8.22.1: SGsAP-UPLINK-UNITDATA message content

Information element	Type/Reference	Presence	Format	Length
Message type	Message type 9.2	M	V	1
IMSI	IMSI 9.4.6	M	TLV	6-10
NAS message container	NAS message container 9.4.15	М	TLV	4-253
IMEISV	IMEISV 9.4.5	0	TLV	10
UE Time Zone	UE Time Zone 9.4.21b	0	TLV	3
Mobile Station Classmark 2	Mobile Station Classmark 2 9.4.14a	0	TLV	5
TAI	Tracking Area Identity 9.4.21a	0	TLV	7
E-CGI	E-UTRAN Cell Global Identity 9.4.3a	0	TLV	9

#### 8.22.2 IMEISV

If the IMEISV is available in the MME, the MME shall include this information element.

#### 8.22.3 UE Time Zone

If the UE Time Zone is available in the MME, the MME shall include this information element.

#### 8.22.4 Mobile Station Classmark 2

If the Mobile Station Classmark 2 is available in the MME, the MME shall include this information element.

#### 8.22.5 TAI

If the TAI is available in the MME, the MME shall include this information element.

#### 8.22.6 E-CGI

If the E-CGI is available in the MME, the MME shall include this information element.

## 8.23 SGsAP-RELEASE-REQUEST message

#### 8.23.1 Message definition

This message is sent by the VLR to the MME when the VLR determines that there are no more NAS messages to be exchanged between the VLR and the UE, or when a further exchange of NAS messages for the specified UE is not possible due to an error. Table 8.23.1 shows the content of the SGsAP-RELEASE-REQUEST message.

Table 8.23.1: SGsAP-RELEASE-REQUEST message content

Information element	Type/Reference	Presence	Format	Length
Message type	Message type 9.2	M	V	1
IMSI	IMSI 9.4.6	M	TLV	6-10
SGs cause	SGs cause 9.4.18	0	TLV	3

#### 8.23.2 SGs Cause

The VLR shall include the SGs Cause to indicate an error.

## 8.24 SGsAP-SERVICE-ABORT-REQUEST message

#### 8.24.1 Message definition

This message is sent from the VLR to the MME to abort a mobile terminating CS fallback call during call establishment. Table 8.24.1.1 shows the content of the SGsAP-SERVICE-ABORT-REQUEST message.

Table 8.24.1.1: SGsAP-SERVICE-ABORT-REQUEST message content

Information element	Type/Reference	Presence	Format	Length
Message type	Message type 9.1	M	V	1
IMSI	IMSI 9.4.6	M	TLV	6-10

## 9 Information element coding

#### 9.1 Overview

This clause specifies the coding of the information elements used in by the SGsAP protocol.

The spare bits in the coding of an information element shall be set to zero by the sender and shall be ignored by the receiver.

All unassigned codes (whether omitted or explicitely *Unassigned* in the text) shall be treated as unknown (see clause 7).

## 9.2 Message type

Message type uniquely identifies the message being sent. It is a single octet information element, mandatory in all messages. Table 9.2.1 defines the value part of the Message type information element.

**Table 9.2.1: Message type information element** 

87654321	Message type	Reference
0000000	Unassigned: treated as an unknown Message type	7
0000001	SGsAP-PAGING-REQUEST	8.14
0000010	SGsAP-PAGING-REJECT	8.13
00000011	Unassigned: treated as an unknown Message type	7
to		
00000101		
00000110	SGsAP-SERVICE-REQUEST	8.17
00000111	SGsAP-DOWNLINK-UNITDATA	8.4
00001000	SGsAP-UPLINK-UNITDATA	8.22
00001001	SGsAP-LOCATION-UPDATE-REQUEST	8.11
00001010	SGsAP-LOCATION-UPDATE-ACCEPT	8.9
00001011	SGsAP-LOCATION-UPDATE-REJECT	8.10
00001100	SGsAP-TMSI-REALLOCATION-COMPLETE	8.19
00001101	SGsAP-ALERT-REQUEST	8.3
00001110	SGsAP-ALERT-ACK	8.1
00001111	SGsAP-ALERT-REJECT	8.2
00010000	SGsAP-UE-ACTIVITY-INDICATION	8.20
00010001	SGsAP-EPS-DETACH-INDICATION	8.6
00010010	SGsAP-EPS-DETACH-ACK	8.5
00010011	SGsAP-IMSI-DETACH-INDICATION	8.8
00010100	SGsAP-IMSI-DETACH-ACK	8.7
00010101	SGsAP-RESET-INDICATION	8.16
00010110	SGsAP-RESET-ACK	8.15
00010111	SGsAP-SERVICE-ABORT-REQUEST	8.24
00011000		7
to	Unassigned: treated as an unknown Message type	
00011001		
00011010	SGsAP-MM-INFORMATION-REQUEST	8.12
00011011	SGsAP-RELEASE-REQUEST	8.23
00011100	Unassigned: treated as an unknown Message type	7
00011101	SGsAP-STATUS	8.18
00011110	Unassigned: treated as an unknown Message type	7
00011111	SGsAP-UE-UNREACHABLE	8.21

#### 9.3 Information element identifiers

The next list shows the coding of the information element identifiers used in the present document. Table 9.3.1 shows the values assigned for the information element identifiers.

Table 9.3.1: Information element identifier coding

87654321	Information element	Reference
0000001	IMSI	9.4.6
0000010	VLR name	9.4.22
0000011	TMSI	9.4.20
00000100	Location area identifier	9.4.11
00000101	Channel Needed	9.4.23
00000110	eMLPP Priority	9.4.24
00000111	TMSI status	9.4.21
00001000	SGs cause	9.4.18
00001001	MME name	9.4.13
00001010	EPS location update type	9.4.2
00001011	Global CN-Id	9.4.4
00001110	Mobile identity	9.4.14
00001111	Reject cause	9.4.16
00010000	IMSI detach from EPS service type	9.4.7
00010001	IMSI detach from non-EPS service type	9.4.8
00010101	IMEISV	9.4.5
00010110	NAS message container	9.4.15
00010111	MM information	9.4.12
00011011	Erroneous message	9.4.3
00011100	CLI	9.4.1
00011101	LCS client identity	9.4.9
00011110	LCS indicator	9.4.10
00011111	SS code	9.4.19
00100000	Service indicator	9.4.17
00100001	UE Time Zone	9.4.21b
00100010	Mobile Station Classmark 2	9.4.14a
00100011	Tracking Area Identity	9.4.21a
00100100	E-UTRAN Cell Global Identity	9.4.3a
00100101	UE EMM mode	9.4.21c
00100110	Additional paging indicators	9.4.25
00100111	TMSI based NRI container	9.4.26

## 9.3a Length indicator

The length indicator of the information elements consists of one octet and contains the binary encoding of the number of octets of the value part in the information elements.

#### 9.4 Information elements

#### 9.4.1 CLI

This information element is used to represent calling line identification for the terminating call received in the CS domain. The CLI information element is coded as shown in figure 9.4.1.1.

	8	7	6	5	4	3	2	1			
Octet 1		IEI									
Octet 2		Length indicator									
Octet 3	Octe	Octets 3 to 14 contain the value part of the Calling party BCD									
То	num	ber infor	mation e	lement d	efined in	subclaus	se 10.5.4	1.9 of			
Octet 14	3	3GPP TS 24.008 [8] (octets 3 to 14, i.e. not including									
	3GF	P TS 24	.008 IEI	and 3GF	P TS 24	.008 len	gth indica	ator)			

Figure 9.4.1.1: Calling Line Identification information element

#### 9.4.2 EPS location update type

The purpose of the EPS location update type information element is to indicate to the VLR whether an IMSI attach or a normal location update has been performed by the UE. The EPS location update type information element is coded as shown in figure 9.4.2.1 and table 9.4.2.1.

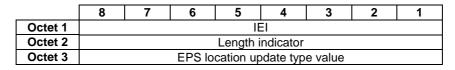


Figure 9.4.2.1: EPS location update type information element

Table 9.4.2.1: EPS location update type information element value part

```
EPS location update type value (octet 3)

Bits

8 7 6 5 4 3 2 1

0 0 0 0 0 0 0 0

Shall not be sent in this version of the protocol. If received, shall be treated as '00000010'

1 MSI attach

Normal location update

0 0 0 0 0 0 1 1

to

Shall not be sent in this version of the protocol. If received, shall be treated as '00000010'

1 1 1 1 1 1 1 1 1
```

## 9.4.3 Erroneous message

See subclause 18.4.5 in 3GPP TS 29.018 [16].

## 9.4.3a E-UTRAN Cell Global Identity

The E-UTRAN Cell Global Identity information element indicates the UE's current E-UTRAN Cell Global Identity. The E-UTRAN Cell Global Identity information element is coded as shown in figure 9.4.3a.1.

	8	7	6	5	4	3	2	1		
Octet 1		IEI								
Octet 2		Length indicator								
Octet 3	The coo	ding of th	e E-UTR	RAN Cell	Global lo	dentity va	alue is ac	cording		
-	to ECG	to ECGI field information element as specified in subclause 8.21.5								
Octet 9			of 3	GPP TS	29.274 [	17A]				

Figure 9.4.3a.1: E-UTRAN Cell Global Identity information element

#### 9.4.4 Global CN-Id

See subclause 18.4.27 in 3GPP TS 29.018 [16].

#### 9.4.5 IMEISV

See subclause 18.4.9 in 3GPP TS 29.018 [16].

#### 9.4.6 IMSI

See subclause 18.4.10 in 3GPP TS 29.018 [16].

#### 9.4.7 IMSI detach from EPS service type

The IMSI detach from EPS service type information element indicates from MME to VLR the particular type of IMSI detach from EPS. The IMSI detach from EPS service type information element is coded as shown in figure 9.4.7.1 and table 9.4.7.1.

	8	7	6	5	4	3	2	1		
Octet 1		IEI								
Octet 2		Length indicator								
Octet 3		IMSI detach from EPS service type value								

Figure 9.4.7.1: IMSI detach from EPS service type information element

Table 9.4.7.1: IMSI detach from EPS service type information element value

```
IMSI detach from EPS service type value (octet 3)
Bits
8 7 6 5 4 3 2 1
0 0 0 0 0 0 0 0
Interpreted as reserved in this version of the protocol
0 0 0 0 0 0 0 1
Network initiated IMSI detach from EPS services
0 0 0 0 0 0 0 1 0
UE initiated IMSI detach from EPS services
0 0 0 0 0 0 0 1 1
EPS services not allowed
0 0 0 0 0 1 0 0
Interpreted as reserved in this version of the protocol
1 1 1 1 1 1 1 1
```

## 9.4.8 IMSI detach from non-EPS service type

The IMSI detach from non-EPS service type information element indicates from MME to VLR the particular type of IMSI detach from non-EPS. The IMSI detach from non-EPS service type information element is coded as shown in figure 9.4.8.1 and table 9.4.8.1.

	8	7	6	5	4	3	2	1		
Octet 1		IEI								
Octet 2		Length indicator								
Octet 3		IMSI detach from non-EPS service type value								

Figure 9.4.8.1: IMSI detach from non-EPS service type information element

Table 9.4.8.1: IMSI detach from non-EPS service type information element value

Bits 8 7 6 5 4 3 2 1	
00000000	Interpreted as reserved in this version of the protocol
00000001	Explicit UE initiated IMSI detach from non-EPS services
0000010	Combined UE initiated IMSI detach from EPS and non-EPS services
0000011	Implicit network initiated IMSI detach from EPS and non-EPS services
00000100	
to	Interpreted as reserved in this version of the protocol
11111111	·

## 9.4.9 LCS client identity

The LCS client identity information element is a compound parameter and comprises information related to the client of a LCS request. The LCS client identity information element is coded as shown in figure 9.4.9.1.

	8	7	6	5	4	3	2	1			
Octet 1		IÉI									
Octet 2		Length indicator									
Octet 3		The coding of the LCS client identity value is according to LCS-									
to	ClientID as specified in subclause 17.7.13 of 3GPP TS 29.002 [15]										
Octet n		•									

Figure 9.4.9.1: LCS client identity information element

#### 9.4.10 LCS indicator

The LCS indicator information element indicates that the origin of the message is due to a LCS request and the type of this request. The LCS indicator information element is coded as shown in figure 9.4.10.1 and table 9.4.10.1.




Figure 9.4.10.1: LCS indicator information element

Table 9.4.10.1: LCS indicator value

```
LCS indicator
Bits
8 7 6 5 4 3 2 1
0 0 0 0 0 0 0 0
Normal, unspecified in this version of the protocol.
MT-LR
0 0 0 0 0 0 1 0
to
Normal, unspecified in this version of the protocol
1 1 1 1 1 1 1 1
```

#### 9.4.11 Location area identifier

This element uniquely identifies one Location Area. The Location area identifier information element is coded as shown in figure 9.4.11.1.

	8	7	6	5	4	3	2	1		
Octet 1		IEI								
Octet 2		Length Indicator								
Octet 3	O	Octets 3 to 7 contain the value part of the Location area								
-		identification information element defined in 3GPP TS 24.008 [8]								
Octer 7	(stai	rting with	octet 2,	i.e. not ii	ncluding	3GPP T	S 24.008	(IEI)		

Figure 9.4.11.1: Location area identifier information element

#### 9.4.12 MM information

The MM information information element is a TLV information element that encapsulates the user information that the MME forwards to the UE. For the coding see subclause 18.4.16 in 3GPP TS 29.018 [16].

#### 9.4.13 MME name

The MME name information element specifies the MME name and is coded as shown in figure 9.4.13.1. Octets 3 through 57 contain MME node FQDN as specified in subclause 19.4.2.4 of 3GPP TS 23.003 [3]. The contents of octets 3 through 57 shall be coded as a fully qualified domain name (FQDN) as specified in subclause 19.4.2.1 of 3GPP TS 23.003 [3]. The value part of the MME name information element (not including IEI and length indicator) shall have a length of 55 octets.

	8	7	6	5	4	3	2	1			
Octet 1				IE	ΞI	•	•				
Octet 2		Length Indicator									
Octet 3		Length field of the 1st label of the MME Name									
Octet 4		Leftmost character of the 1st label of the MME name									
Octet 5		-									
Octet m		Length field of the i-th label of the MME Name									
Octet m+1							ME name	Э			
Octet m+2					-						
_											
Octet 57	R	ightmost	characte	er of the	last labe	of the M	ME Nam	ne			

Figure 9.4.13.1: MME name information element

## 9.4.14 Mobile identity

See subclause 18.4.17 in 3GPP TS 29.018 [16].

#### 9.4.14a Mobile Station Classmark 2

With the exception of the IEI, the contents are specified in subclause 10.5.1.6 in 3GPP TS 24.008 [8].

## 9.4.15 NAS message container

This information element is used to encapsulate the SMS messages transferred between the VLR and the MME. The NAS message container information element is coded as shown in figure 9.4.15.1.

	8	7	6	5	4	3	2	1			
Octet 1		IEI									
Octet 2		Length indicator									
Octet 3	Octets 3	3 to 253	contain t	he SMS	message	e (i.e. CP	DATA, (	CP-ACK			
to		or CP-ERROR) as defined in subclause 7.2 of									
Octet 253			30	GPP TS 2	24.011 [ <sup>-</sup>	10]					

Figure 9.4.15.1: NAS message container information element

#### 9.4.16 Reject cause

See subclause 18.4.21 in 3GPP TS 29.018 [16].

#### 9.4.17 Service indicator

This information element indicates the type of the CS service (e.g. voice call, Short Message Service). The Service indicator information element is coded as shown in figure 9.4.17.1 and table 9.4.17.1.

	8	7	6	5	4	3	2	1			
Octet 1		IEI									
Octet 2		Length indicator									
Octet 3		Service indicator value									

Figure 9.4.17.1: Service indicator information element

Table 9.4.17.1: Service indicator value

```
Service indicator
Bits
8 7 6 5 4 3 2 1
0 0 0 0 0 0 0 0
Shall not be sent in this version of the protocol. If received, shall be treated as '00000001'
CS call indicator
SMS indicator
0 0 0 0 0 0 1 1
to
Shall not be sent in this version of the protocol. If received, shall be treated as '00000001'
1 1 1 1 1 1 1 1
```

#### 9.4.18 SGs cause

The purpose of the SGs cause information element is to indicate an error to the receiving entity. This could be a protocol data error, to indicate to the VLR the reason why a paging procedure could not be performed or to indicate to the VLR that the mobile terminating CS fallback call has been rejected by the user. The SGs cause information element is coded as shown in figure 9.4.18.1 and table 9.4.18.1.

	8	7	6	5	4	3	2	1	
Octet 1		IEI							
Octet 2		Length indicator							
Octet 3				SGs cau	se value	;			

Figure 9.4.18.1: SGs cause information element

Table 9.4.18.1: SGs cause information element value part

SGs cause value	e (octet 3)
Bits	
87654321	
0000000	Normal, unspecified in this version of the protocol.
00000001	IMSI detached for EPS services
0000010	IMSI detached for EPS and non-EPS services
00000011	IMSI unknown
00000100	IMSI detached for non-EPS services
00000101	IMSI implicitly detached for non-EPS services
00000110	UE unreachable
00000111	Message not compatible with the protocol state
00001000	Missing mandatory information element
00001001	Invalid mandatory information
00001010	Conditional information element error
00001011	Semantically incorrect message
00001100	Message unknown
00001101	Mobile terminating CS fallback call rejected by the user
00001110	
to	Normal, unspecified in this version of the protocol
11111111	

NOTE: "Normal, unspecified" has the same meaning than in 3GPP TS 24.008 [8], informative Annex H (UMTS specific cause values for call control). It is used to report a normal event, and should not be interpreted as syntactically incorrect nor unknown if received.

#### 9.4.19 SS code

The SS code information element is used to represent the code identifying a single supplementary service, a group of supplementary services, or all supplementary services. The SS code information element is coded as shown in figure 9.4.19.1.

	8	7	6	5	4	3	2	1		
Octet 1		IEI								
Octet 2				Length i	ndicator					
Octet 3	The	The coding of the SS code value is according to SS-Code as								
	s	pecified	in subcla	ause 17.7	'.5 of 3G	PP TS 2	9.002 [1	5]		

Figure 9.4.19.1: SS code information element

#### 9.4.20 TMSI

See subclause 18.4.23 in 3GPP TS 29.018 [16].

#### 9.4.21 TMSI status

See subclause 18.4.24 in 3GPP TS 29.018 [16].

## 9.4.21a Tracking Area Identity

This element uniquely identifies one Tracking Area. The Tracking Area Identity information element is coded as shown in figure 9.4.21a.1.

	8	7	6	5	4	3	2	1		
Octet 1		IEI								
Octet 2				Length i	ndicator					
Octet 3	Octets	3 to 7 c	ontain th	e value p	art of th	e Trackir	ng Area I	dentity		
-	informa	information element defined in 3GPP TS 24.301 [14] (starting with								
Octet 7		octet	2, i.e. no	t includin	g 3GPP	TS 24.3	01 IEI)	-		

Figure 9.4.21a.1: Tracking Area Identity information element

#### 9.4.21b UE Time Zone

This element identifies the offset between universal time and local time in steps of 15 minutes. The UE Time Zone information element is coded as shown in figure 9.4.21b.1.

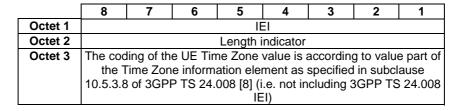


Figure 9.4.21b.1: UE Time Zone information element

#### 9.4.21c UE EMM mode

The UE EMM mode information element is used by MME to indicate to the VLR the EMM mode of the UE upon reception of the SGsAP-PAGING-REQUEST message. The UE EMM mode information element is coded as shown in figure 9.4.21c.1 and table 9.4.21c.1.

	8	7	6	5	4	3	2	1		
Octet 1		IEI								
Octet 2		Length indicator								
Octet 3			U	E EMM n	node val	ue				

Figure 9.4.21c.1: UE EMM mode information element

Table 9.4.21c.1: UE EMM mode value

#### 9.4.22 VLR name

The VLR name information element specifies the VLR name and is coded as shown in figure 9.4.22.1. The contents of octets 3 through n shall be coded as a fully qualified domain name (FQDN) as specified in 3GPP TS 23.003 [3].

NOTE: In earlier releases of this specification, the coding of VLR Name was not clear. Implementations based on earlier releases that encode VLR Name as a string with labels separated by dot can exist.

	8	7	6	5	4	3	2	1					
Octet 1		IEI											
Octet 2		Length Indicator											
Octet 3		Length field of the 1st label of the VLR Name											
Octet 4		Leftmost character of the 1st label of the VLR name											
Octet 5		-											
Octet m Octet m+1 Octet m+2		Length field of the i-th label of the VLR Name Leftmost character of the i-th label of the VLR name -											
- Octet n	F	Rightmos	t charact	er of the	last labe	of the \	/LR Nam	ie					

Figure 9.4.22.1: VLR name information element

#### 9.4.23 Channel needed

See subclause 18.4.2 in 3GPP TS 29.018 [16].

#### 9.4.24 eMLPP priority

See subclause 18.4.4 in 3GPP TS 29.018 [16].

#### 9.4.25 Additional paging indicators

The Additional paging indicators information element provides additional information during the paging procedure. The Additional paging indicators information element is coded as shown in figure 9.4.25.1 and table 9.4.25.1.

The Additional paging indicators is a type 4 information element with a length of 3 octets.

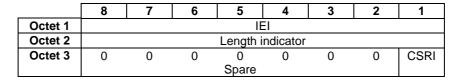


Figure 9.4.25.1: Additional paging indicators information element

Table 9.4.25.1: Additional paging indicators value

Additional paging indicators value (octet 3, bit 1)

Bits
1
0 CS restoration indicator (CSRI) is not set
1 CS restoration indicator (CSRI) is set

Bits 8 to 2 of octet 3 are spare and shall be all coded as zero.

#### 9.4.26 TMSI based NRI container

See subclause 18.4.28 in 3GPP TS 29.018 [16].

## 9.4.27 Selected CS domain operator

The selected CS domain operator information element indicates the selected CS domain operator by the MME when CS domain is configured for gateway core network (GWCN), the preferred RAT of the selected PLMN for CS fallback is

GERAN, and the UE does not support GERAN network sharing. The selected CS domain operator information element is coded as shown in figure 9.4.27.1.

	8	7	6	5	4	3	2	1	
Octet 1				IE	ΞI				
Octet 2		Length indicator							
Octet 3	Octe	ts 3 to 5	contain	the value	part of	the selec	ted PLM	N ID	
-	info	information element defined in subclause 8.50 of 3GPP TS							
Octet 5			29.274 [	17A] (sta	rting wit	h octet 5)	)		

Figure 9.4.27.1: Selected CS domain operator information element

## 10 List of system variables

#### 10.1 Timers

This subclause lists the management timers specified for the operation of the SGsAP protocol. All the implementation shall support the range of values specified in table 10.1.1 or table 10.1.2 as appropriate. The specific value of the timers is under the control of the operator.

Table 10.1.1: Management timers - MME side

Timer name	Default value	Timer range	Granularity	Notes	Relation to other timers
Ts6-1	-	10 s to 90 s	1 s	Guards the Location Update procedure.	It is expected to take a value greater than 2 times the maximum transmission time in the SGs interface, plus the supervision timer of the Update Location procedure (as defined in 3GPP TS 29.002 [15])
Ts8	4 s	1s to 30 s	1 s	Guards the Explicit IMSI detach from EPS services procedure.	None.
Ts9	4 s	1-30 s	1 s	Guards the Explicit IMSI detach from non-EPS services procedure.	None.
Ts10	4 s	1-30 s	1 s	Guards the Implicit IMSI detach from non-EPS services procedure.	None.
Ts12-1	1	8 - 60x384+8 s	1 min	Controls the resetting of the 'MME-Reset' variable.	It is expected to take a value greater than the longest periodic tracking area update timer running on the MME, plus the transmission delay on the radio interface.
Ts12-2	4 s	1-120 s	1 s	Guards the MME reset procedure. There is one Ts12-2 timer per VLR for which the MME has a SGs association.	None.
Ts13	4 s	1-30 s	1 s	Guards the Implicit IMSI detach from EPS services procedure.	None.
NOTE:	The De	fault value is	the recommer	nded value.	

Table 10.1.2: Management timers - VLR side

Timer name	Default value	Timer range	Granularity	Notes	Relation to other timers
Ts5	-	2 s to 20 s	100 ms	Guards the Paging procedure at the VLR.	Value is correlated to paging cycle. The default is set according to maximum paging cycle supported by the MME (operator choice) as defined in 3GPP TS 36.331 [19].
Ts6-2	40 s	5 s to 60 s	1 s	Guards the TMSI reallocation procedure.	It is expected to take a value greater than 2 times the maximum transmission time in the SGs interface, plus 4 times T3450 (as defined in 3GPP TS 24.301 [14])
Ts7	4 s	1 s to 30 s	1 s	Guards the Non-EPS alert procedure.	None.
Ts11	4 s	1-120 s	1 s	Guards the VLR reset procedure. There is one Ts11 timer per MME for which the VLR has a SGs association.	None.
NOTE:	The De	fault value is	the recommer	nded value.	

## 10.2 Retry counters

This subclause lists the management retry counters specified for the operation of the SGsAP protocol. The values in table 10.2.1 and table 10.2.2 are recommended values.

Table 10.2.1: Management retry counters - VLR side

Retry counter name	Retry value
Ns7	2
Ns11	2

Table 10.2.2: Management retry counters - MME side

Retry counter name	Retry value
Ns8	2
Ns9	2
Ns10	2
Ns12	2

# Annex A (informative): Change history

	1			_	Change history		
Date	TSG #	TSG Doc.	CR		Subject/Comment	Old	New
				e v			
2008-06				<b>†</b>	Draft skeleton provided by rapporteur.	-	0.0.0
2008-06	CT1#54				Includes the following contributions agreed by CT1:	0.0.0	0.1.0
					C1-082435, C1-082710		
2008-08	CT1#55				Includes the following contributions agreed by CT1:	0.1.0	0.2.0
					C1-083518, C1-083519, C1-083520, C1-083521, C1-083523,		
					C1-083586		
2008-09	e-mail				Added newly assigned TS number and updated title and scope for	0.2.0	0.2.1
2008-10	review CT1#55				correct definition of VLR acronym. Includes the following contributions agreed by CT1:	0.2.1	0.3.0
2006-10	bis				C1-083821, C1-083822, C1-083824, C1-084195, C1-084199,	0.2.1	0.3.0
	DIO				C1-084300, C1-084301, C1-084302, C1-084303, C1-084304,		
					C1-084305, C1-084306, C1-084307, C1-084312, C1-084314,		
					C1-084483, C1-084485, C1-084486, C1-084487, C1-084488		
2008-11	CT1#56				Includes the following contributions agreed by CT1:	0.3.0	0.4.0
					C1-084709, C1-084719, C1-084722, C1-085182, C1-085194,		
					C1-085195, C1-085196, C1-085197, C1-085301, C1-085302,		
					C1-085303, C1-085311, C1-085522		
					Changes by the rapporteur: - correction of title for 3GPP TS 22.101 and 3GPP TS 32.422 in		
					references subclause		
					- information element identifiers for LCS client identity, LCS		
					indicator, MM information and SS code added to table 9.3.1		
					- details for coding of LCS client identity moved to figure 9.4.9.1		
					and details for coding of SS code moved to figure 9.4.19.1		
					- editorial corrections to align with drafting rules		
2008-11					Version 1.0.0 created for presentation to CT#42 for information and	0.4.0	1.0.0
					approval		
2008-12	CT#42			<u> </u>	Version 8.0.0 created after approval in CT#42	1.0.0	8.0.0
2009-03	CT#43	CP-090154		2	Handle of CSFB paging procedure when UE is in connected mode	8.0.0	8.1.0
2009-03	CT#43	CP-090154			SGs paging with access control in E-UTRAN	8.0.0	8.1.0
2009-03	CT#43	CP-090154		2	Clarifications of paging procedure in MME	8.0.0	8.1.0
2009-03	CT#43	CP-090154 CP-090154		1	Consistent usage of HSS	8.0.0	8.1.0
2009-03	C1#43	CP-090154	0005		Location update for non-EPS services procedure: failure and abnormal cases	8.0.0	8.1.0
2009-03	CT#43	CP-090154	0006	1	Clarifications for MM information procedure	8.0.0	8.1.0
2009-03	CT#43	CP-090154		1	VLR number derivation	8.0.0	8.1.0
2009-03	CT#43	CP-090154			Abnormal conditions for UL and DL Unitdata procedures	8.0.0	8.1.0
2009-03	CT#43	CP-090154		1	MME behaviour when receiving paging for SMS	8.0.0	8.1.0
2009-03	CT#43	CP-090154	0010	1	Adding IE details	8.0.0	8.1.0
2009-03	CT#43	CP-090154	0011	2	Corrections in state models for VLR/MME	8.0.0	8.1.0
2009-03	CT#43	CP-090154		2	SS handling details in VLR	8.0.0	8.1.0
2009-03	CT#43	CP-090154	0013	2	IE of paging request	8.0.0	8.1.0
2009-03	CT#43	CP-090154	0014	1	Corrections and additions for procedures for SMS delivery over	8.0.0	8.1.0
					SGs		
2009-06	CT#44	CP-090421			Removing Editor"s note on EPS location update type	8.1.0	8.2.0
2009-06	CT#44	CP-090421		1	Correction of the location update initiation	8.1.0	8.2.0
2009-06	CT#44	CP-090421		1	Paging Procedure when MME restarts	8.1.0	8.2.0
2009-06	CT#44	CP-090421		<u> </u>	Forward of CS paging to the SGSN when ISR is activated	8.1.0	8.2.0
2009-09	CT#45	CP-090674	0023		Correction to the Location update for non-EPS services procedure	8.2.0	8.3.0
2000 22	CT#45	CD 000071	0004	1	in the MME	0.0.0	0.0.0
2009-09	CT#45	CP-090674		1	Support multiple SCTP associations	8.2.0	8.3.0
2009-09	CT#45	CP-090674		1	Port number and payload protocol identifier for SGsAP	8.2.0	8.3.0
2009-09 2009-09	CT#45 CT#45	CP-090674 CP-090674		1	The usage of timer Ns12 Corrections for the length of IE	8.2.0	8.3.0
2009-09	CT#45	CP-090674 CP-090674		2	Clarification of Location Update	8.2.0 8.2.0	8.3.0 8.3.0
2009-09	CT#45	CP-090674 CP-090675		2	Update for "SMS-only" behaviour	8.2.0	8.3.0
2009-09	CT#45	CP-090675		2	Clarify the condition for starting the location update for non-EPS	8.2.0	8.3.0
2000-09	01#40	31 330074	3031	<b> </b>	services procedure	0.2.0	0.0.0
2009-09	CT#45	CP-090675	0033	1	SMS over SGs charging and authority enquiry parameters	8.2.0	8.3.0
2009-09	CT#46	CP-090916		1	Paging procedure in MME for supporting SMS only	8.3.0	8.4.0
2009-09	CT#46	CP-090916		1	Location update initiation for SMS over SGs only	8.3.0	8.4.0
2009-09	CT#46	CP-090915		6	Corrections for SGs Service Request	8.3.0	8.4.0
_000 00	2 10	3. 300010	,,,,,		1	5.5.0	

2009-09	O T :: 10	00 000010		_			1
	CT#46	CP-090916		2	Correction for Online and offline charging parameters	8.3.0	8.4.0
0000 00	CT#46	CP-090915	0040	1	Correction of definition of MME name	8.3.0	8.4.0
2009-09	CT#46	CP-090915		1	Implicit detach procedure in VLR correction	8.3.0	8.4.0
2009-09	CT#46	CP-090916		<u> </u>	Remove use case of UE not supporting combined attach for "SMS	8.3.0	8.4.0
2009-09	C1#40	CF-090916	0042			0.3.0	0.4.0
					only"		
2009-09	CT#46	CP-090915	0043	1	Handling of EPS detach indication	8.3.0	8.4.0
2009-09	CT#46	CP-090915	0044		Correction of reference to TS 23.195	8.3.0	8.4.0
2009-09	CT#46	CP-090915			MME executing the HSS location updating procedure and location	8.3.0	8.4.0
2009-09	C1#40	CF-090913	0046			0.3.0	0.4.0
					update procedure for non-EPS services		
2009-09	CT#46	CP-090915	0047	1	Correction of values of IMSI detach from EPS service type IE and	8.3.0	8.4.0
					IMSI detach from non-EPS service type IE		
2009-09	CT#46	CP-090922	0024	1		8.4.0	9.0.0
					Paging signalling optimization after MME failure		
2009-09	CT#46	CP-090922	0035	2	Paging clarifications	8.4.0	9.0.0
2009-09	CT#46	CP-090922	0048	1	Add UE EMM Mode IE in SGsAP-SERVICE-REQUEST message	8.4.0	9.0.0
2010-03	CT#47	CP-100126		2	MME Name octet length correction	9.0.0	9.1.0
				_			
2010-03	CT#47	CP-100126	0052		Alignment term "CSFB and SMS over SGs" with TS23.401 (Part III)	9.0.0	9.1.0
2010-03	CT#47	CP-100134	0053	2	Modification of the paging procedure	9.0.0	9.1.0
2010-03	CT#47	CP-100126			Clarification of paging procedure for SMS	9.0.0	9.1.0
2010-03	CT#47	CP-100126		1	Paging for SMS on S3 and no paging retransmission in the MME	9.0.0	9.1.0
2010-06	CT#48	CP-100348	0065	2	Alert MME Notification / UE Activity Notification procedure on S3	9.1.0	9.2.0
	1	1		-	interface		
2042.22	OT#40	OD 400040	0000	^		0.4.0	0.0.0
2010-06	CT#48	CP-100348		3	Paging Procedures in the MME for SMS Service Type	9.1.0	9.2.0
2010-06	CT#48	CP-100348	0072	l -	Removal of reference to TS 23.195	9.1.0	9.2.0
2010-06	CT#48	CP-100354		1	New LAI derivation at MME	9.1.0	9.2.0
2010-06							
	CT#48	CP-100370		2	Message Name and Miscellaneous Editorial changes	9.2.0	10.0.0
2010-06	CT#48	CP-100370	0073	l	Update to service request procedure	9.2.0	10.0.0
2010-09	CT#49	CP-100518		1	Location Update Retry on LAIs of other RATs	10.0.0	10.1.0
2010-09	CT#49	CP-100520		_	Add Timezone IE in Location Update Request		10.1.0
2010-09	CT#49	CP-100518	0083	1	MME Name	10.0.0	10.1.0
2010-09	CT#49	CP-100501	0086	2	Correction to LAI derivation for default SGs scenario	10.0.0	10 1 0
2010-09	CT#49	CP-100518		3	Call cancellation for CSFB MT		10.1.0
2010-09	CT#49	CP-100495	0091	1	IMSI detach from EPS and Non-EPS services	10.0.0	10.1.0
2010-09	CT#49	CP-100518	0098	2	MME State Diagram Correction	10.0.0	10.1.0
2010-09	CT#49	CP-100518		2			10.1.0
					VLR Abnormal Case Handling for SMS-MO Call		
2010-09	CT#49	CP-100518	0103	2	Data Restoration and SGs Association Recovery	10.0.0	10.1.0
2010-09	CT#49	CP-100518	0105		Where to page for the UE for a mobile terminated CS call when no	10.0.0	10.1.0
	00	0000.0	0.00		NAS signalling connection exists		
	07::40	05 100510					
2010-09	CT#49	CP-100518	0106		SGsAP-SERVICE-REQUEST message is not sent when UE is in	10.0.0	10.1.0
					EMM-IDLE mode		
2010-09	CT#49	CP-100518	0111		Behavior of the recipient upon receipt of an erroneous SGsAP-	10.0.0	10.1.0
2010 03	01#45	01 100010	0111			10.0.0	10.1.0
					Status message		
2010-09	CT#49	LCD 100E10	0112		Corrections related to use of location area identifier IE at MME	10.0.0	10.1.0
		CP-100518			upon receiving SGsAP-PAGING-REQUEST message		
		CF-100516					
2010 12	CT#50		0000	2	IVI D Egilura Handling	10 1 0	1020
2010-12	CT#50	CP-100763			VLR Failure Handling		10.2.0
2010-12 2010-12	CT#50 CT#50				VLR Failure Handling MME Failure Handling	10.1.0	
2010-12	CT#50	CP-100763 CP-100763	0100		MME Failure Handling	10.1.0	10.2.0
		CP-100763	0100		MME Failure Handling VLR name is not configured locally in the MME for SGsAP-Paging-		10.2.0
2010-12 2010-12	CT#50 CT#50	CP-100763 CP-100763 CP-100763	0100 0107	2	MME Failure Handling VLR name is not configured locally in the MME for SGsAP-Paging-Request	10.1.0	10.2.0 10.2.0
2010-12 2010-12 2010-12	CT#50 CT#50	CP-100763 CP-100763 CP-100763 CP-100763	0100 0107 0112	2 2 1	MME Failure Handling VLR name is not configured locally in the MME for SGsAP-Paging-Request Correction of use of release procedure	10.1.0 10.1.0 10.1.0	10.2.0 10.2.0 10.2.0
2010-12 2010-12	CT#50 CT#50	CP-100763 CP-100763 CP-100763	0100 0107 0112	2	MME Failure Handling VLR name is not configured locally in the MME for SGsAP-Paging-Request	10.1.0 10.1.0 10.1.0	10.2.0 10.2.0
2010-12 2010-12 2010-12 2010-12	CT#50 CT#50 CT#50 CT#50	CP-100763 CP-100763 CP-100763 CP-100763 CP-100763	0100 0107 0112 0114	2 2 1 3	MME Failure Handling VLR name is not configured locally in the MME for SGsAP-Paging-Request Correction of use of release procedure CS PLMN determination for CSFB	10.1.0 10.1.0 10.1.0 10.1.0	10.2.0 10.2.0 10.2.0 10.2.0
2010-12 2010-12 2010-12 2010-12 2010-12	CT#50 CT#50 CT#50 CT#50 CT#50	CP-100763 CP-100763 CP-100763 CP-100763 CP-100763 CP-100763	0100 0107 0112 0114 0117	2 2 1 3 1	MME Failure Handling VLR name is not configured locally in the MME for SGsAP-Paging-Request Correction of use of release procedure CS PLMN determination for CSFB CS domain access rights check in CSFB	10.1.0 10.1.0 10.1.0 10.1.0 10.1.0	10.2.0 10.2.0 10.2.0 10.2.0 10.2.0
2010-12 2010-12 2010-12 2010-12 2010-12 2010-12	CT#50 CT#50 CT#50 CT#50 CT#50 CT#50	CP-100763 CP-100763 CP-100763 CP-100763 CP-100763 CP-100763 CP-100740	0100 0107 0112 0114 0117 0122	2 2 1 3	MME Failure Handling  VLR name is not configured locally in the MME for SGsAP-Paging-Request  Correction of use of release procedure  CS PLMN determination for CSFB  CS domain access rights check in CSFB  Paging failure on SGs	10.1.0 10.1.0 10.1.0 10.1.0 10.1.0 10.1.0	10.2.0 10.2.0 10.2.0 10.2.0 10.2.0 10.2.0
2010-12 2010-12 2010-12 2010-12 2010-12	CT#50 CT#50 CT#50 CT#50 CT#50	CP-100763 CP-100763 CP-100763 CP-100763 CP-100763 CP-100763	0100 0107 0112 0114 0117 0122	2 2 1 3 1	MME Failure Handling  VLR name is not configured locally in the MME for SGsAP-Paging-Request  Correction of use of release procedure  CS PLMN determination for CSFB  CS domain access rights check in CSFB  Paging failure on SGs  Length indicator in SGsAP information elements	10.1.0 10.1.0 10.1.0 10.1.0 10.1.0 10.1.0	10.2.0 10.2.0 10.2.0 10.2.0 10.2.0
2010-12 2010-12 2010-12 2010-12 2010-12 2010-12 2010-12	CT#50 CT#50 CT#50 CT#50 CT#50 CT#50 CT#50	CP-100763 CP-100763 CP-100763 CP-100763 CP-100763 CP-100763 CP-100760 CP-100763	0100 0107 0112 0114 0117 0122 0123	2 2 1 3 1	MME Failure Handling  VLR name is not configured locally in the MME for SGsAP-Paging-Request  Correction of use of release procedure  CS PLMN determination for CSFB  CS domain access rights check in CSFB  Paging failure on SGs  Length indicator in SGsAP information elements	10.1.0 10.1.0 10.1.0 10.1.0 10.1.0 10.1.0 10.1.0	10.2.0 10.2.0 10.2.0 10.2.0 10.2.0 10.2.0 10.2.0
2010-12 2010-12 2010-12 2010-12 2010-12 2010-12	CT#50 CT#50 CT#50 CT#50 CT#50 CT#50	CP-100763 CP-100763 CP-100763 CP-100763 CP-100763 CP-100763 CP-100740	0100 0107 0112 0114 0117 0122 0123	2 2 1 3 1	MME Failure Handling  VLR name is not configured locally in the MME for SGsAP-Paging-Request  Correction of use of release procedure  CS PLMN determination for CSFB  CS domain access rights check in CSFB  Paging failure on SGs  Length indicator in SGsAP information elements  Adding location area identity to SGs location update reject	10.1.0 10.1.0 10.1.0 10.1.0 10.1.0 10.1.0	10.2.0 10.2.0 10.2.0 10.2.0 10.2.0 10.2.0
2010-12 2010-12 2010-12 2010-12 2010-12 2010-12 2010-12 2010-12	CT#50 CT#50 CT#50 CT#50 CT#50 CT#50 CT#50 CT#50	CP-100763 CP-100763 CP-100763 CP-100763 CP-100763 CP-100763 CP-100763 CP-100763	0100 0107 0112 0114 0117 0122 0123 0124	2 2 1 3 1 1 2	MME Failure Handling  VLR name is not configured locally in the MME for SGsAP-Paging-Request  Correction of use of release procedure  CS PLMN determination for CSFB  CS domain access rights check in CSFB  Paging failure on SGs  Length indicator in SGsAP information elements  Adding location area identity to SGs location update reject message	10.1.0 10.1.0 10.1.0 10.1.0 10.1.0 10.1.0 10.1.0	10.2.0 10.2.0 10.2.0 10.2.0 10.2.0 10.2.0 10.2.0 10.2.0
2010-12 2010-12 2010-12 2010-12 2010-12 2010-12 2010-12 2010-12 2010-12	CT#50 CT#50 CT#50 CT#50 CT#50 CT#50 CT#50 CT#50 CT#50	CP-100763 CP-100763 CP-100763 CP-100763 CP-100763 CP-100763 CP-100763 CP-100763 CP-100763	0100 0107 0112 0114 0117 0122 0123 0124 0127	2 2 1 3 1	MME Failure Handling  VLR name is not configured locally in the MME for SGsAP-Paging-Request  Correction of use of release procedure  CS PLMN determination for CSFB  CS domain access rights check in CSFB  Paging failure on SGs  Length indicator in SGsAP information elements  Adding location area identity to SGs location update reject message  DST, Universal time and local time zone handling at the MME	10.1.0 10.1.0 10.1.0 10.1.0 10.1.0 10.1.0 10.1.0 10.1.0	10.2.0 10.2.0 10.2.0 10.2.0 10.2.0 10.2.0 10.2.0 10.2.0
2010-12 2010-12 2010-12 2010-12 2010-12 2010-12 2010-12 2010-12	CT#50 CT#50 CT#50 CT#50 CT#50 CT#50 CT#50 CT#50	CP-100763 CP-100763 CP-100763 CP-100763 CP-100763 CP-100763 CP-100763 CP-100763	0100 0107 0112 0114 0117 0122 0123 0124 0127	2 2 1 3 1 1 2	MME Failure Handling  VLR name is not configured locally in the MME for SGsAP-Paging-Request  Correction of use of release procedure  CS PLMN determination for CSFB  CS domain access rights check in CSFB  Paging failure on SGs  Length indicator in SGsAP information elements  Adding location area identity to SGs location update reject message  DST, Universal time and local time zone handling at the MME	10.1.0 10.1.0 10.1.0 10.1.0 10.1.0 10.1.0 10.1.0 10.1.0	10.2.0 10.2.0 10.2.0 10.2.0 10.2.0 10.2.0 10.2.0 10.2.0
2010-12 2010-12 2010-12 2010-12 2010-12 2010-12 2010-12 2010-12 2010-12	CT#50 CT#50 CT#50 CT#50 CT#50 CT#50 CT#50 CT#50 CT#50	CP-100763 CP-100763 CP-100763 CP-100763 CP-100763 CP-100763 CP-100763 CP-100763 CP-100763	0100 0107 0112 0114 0117 0122 0123 0124 0127	2 2 1 3 1 1 2	MME Failure Handling  VLR name is not configured locally in the MME for SGsAP-Paging-Request  Correction of use of release procedure  CS PLMN determination for CSFB  CS domain access rights check in CSFB  Paging failure on SGs  Length indicator in SGsAP information elements  Adding location area identity to SGs location update reject message  DST, Universal time and local time zone handling at the MME  Call Forwarding on No Reply Triggering in EMM-CONNECTED	10.1.0 10.1.0 10.1.0 10.1.0 10.1.0 10.1.0 10.1.0 10.1.0	10.2.0 10.2.0 10.2.0 10.2.0 10.2.0 10.2.0 10.2.0 10.2.0
2010-12 2010-12 2010-12 2010-12 2010-12 2010-12 2010-12 2010-12 2010-12	CT#50	CP-100763	0100 0107 0112 0114 0117 0122 0123 0124 0127 0128	2 2 1 3 1 1 2	MME Failure Handling  VLR name is not configured locally in the MME for SGsAP-Paging-Request  Correction of use of release procedure  CS PLMN determination for CSFB  CS domain access rights check in CSFB  Paging failure on SGs  Length indicator in SGsAP information elements  Adding location area identity to SGs location update reject message  DST, Universal time and local time zone handling at the MME  Call Forwarding on No Reply Triggering in EMM-CONNECTED  Mode	10.1.0 10.1.0 10.1.0 10.1.0 10.1.0 10.1.0 10.1.0 10.1.0 10.1.0	10.2.0 10.2.0 10.2.0 10.2.0 10.2.0 10.2.0 10.2.0 10.2.0 10.2.0
2010-12 2010-12 2010-12 2010-12 2010-12 2010-12 2010-12 2010-12 2010-12 2010-12	CT#50	CP-100763	0100 0107 0112 0114 0117 0122 0123 0124 0127 0128 0136	2 2 1 3 1 1 2 3 1	MME Failure Handling  VLR name is not configured locally in the MME for SGsAP-Paging-Request  Correction of use of release procedure  CS PLMN determination for CSFB  CS domain access rights check in CSFB  Paging failure on SGs  Length indicator in SGsAP information elements  Adding location area identity to SGs location update reject message  DST, Universal time and local time zone handling at the MME  Call Forwarding on No Reply Triggering in EMM-CONNECTED Mode  Removal of VLR number derivation by the MME	10.1.0 10.1.0 10.1.0 10.1.0 10.1.0 10.1.0 10.1.0 10.1.0 10.1.0 10.1.0	10.2.0 10.2.0 10.2.0 10.2.0 10.2.0 10.2.0 10.2.0 10.2.0 10.2.0 10.2.0
2010-12 2010-12 2010-12 2010-12 2010-12 2010-12 2010-12 2010-12 2010-12	CT#50	CP-100763	0100 0107 0112 0114 0117 0122 0123 0124 0127 0128 0136	2 2 1 3 1 1 2	MME Failure Handling  VLR name is not configured locally in the MME for SGsAP-Paging-Request  Correction of use of release procedure  CS PLMN determination for CSFB  CS domain access rights check in CSFB  Paging failure on SGs  Length indicator in SGsAP information elements  Adding location area identity to SGs location update reject message  DST, Universal time and local time zone handling at the MME  Call Forwarding on No Reply Triggering in EMM-CONNECTED  Mode	10.1.0 10.1.0 10.1.0 10.1.0 10.1.0 10.1.0 10.1.0 10.1.0 10.1.0 10.1.0	10.2.0 10.2.0 10.2.0 10.2.0 10.2.0 10.2.0 10.2.0 10.2.0 10.2.0
2010-12 2010-12 2010-12 2010-12 2010-12 2010-12 2010-12 2010-12 2010-12 2010-12 2010-12 2010-12	CT#50	CP-100763	0100 0107 0112 0114 0117 0122 0123 0124 0127 0128 0136 0137	2 2 1 3 1 1 2 3 1	MME Failure Handling  VLR name is not configured locally in the MME for SGsAP-Paging-Request  Correction of use of release procedure  CS PLMN determination for CSFB  CS domain access rights check in CSFB  Paging failure on SGs  Length indicator in SGsAP information elements  Adding location area identity to SGs location update reject message  DST, Universal time and local time zone handling at the MME  Call Forwarding on No Reply Triggering in EMM-CONNECTED Mode  Removal of VLR number derivation by the MME  Additional MME Abnormal Cases	10.1.0 10.1.0 10.1.0 10.1.0 10.1.0 10.1.0 10.1.0 10.1.0 10.1.0 10.1.0 10.1.0 10.1.0	10.2.0 10.2.0 10.2.0 10.2.0 10.2.0 10.2.0 10.2.0 10.2.0 10.2.0 10.2.0 10.2.0 10.2.0
2010-12 2010-12 2010-12 2010-12 2010-12 2010-12 2010-12 2010-12 2010-12 2010-12 2010-12 2010-12 2010-12	CT#50	CP-100763 CP-100763 CP-100763 CP-100763 CP-100763 CP-100763 CP-100763 CP-100763 CP-100763 CP-100763 CP-100763 CP-100763	0100 0107 0112 0114 0117 0122 0123 0124 0127 0128 0136 0137 0142	2 2 1 3 1 1 2 3 1	MME Failure Handling  VLR name is not configured locally in the MME for SGsAP-Paging-Request  Correction of use of release procedure  CS PLMN determination for CSFB  CS domain access rights check in CSFB  Paging failure on SGs  Length indicator in SGsAP information elements  Adding location area identity to SGs location update reject message  DST, Universal time and local time zone handling at the MME  Call Forwarding on No Reply Triggering in EMM-CONNECTED Mode  Removal of VLR number derivation by the MME  Additional MME Abnormal Cases  Removing unused stored parameters in the VLR	10.1.0 10.1.0 10.1.0 10.1.0 10.1.0 10.1.0 10.1.0 10.1.0 10.1.0 10.1.0 10.1.0 10.1.0 10.1.0	10.2.0 10.2.0 10.2.0 10.2.0 10.2.0 10.2.0 10.2.0 10.2.0 10.2.0 10.2.0 10.2.0 10.2.0 10.2.0
2010-12 2010-12 2010-12 2010-12 2010-12 2010-12 2010-12 2010-12 2010-12 2010-12 2010-12 2010-12	CT#50	CP-100763	0100 0107 0112 0114 0117 0122 0123 0124 0127 0128 0136 0137 0142	2 2 1 3 1 1 2 3 1 1	MME Failure Handling  VLR name is not configured locally in the MME for SGsAP-Paging-Request  Correction of use of release procedure  CS PLMN determination for CSFB  CS domain access rights check in CSFB  Paging failure on SGs  Length indicator in SGsAP information elements  Adding location area identity to SGs location update reject message  DST, Universal time and local time zone handling at the MME  Call Forwarding on No Reply Triggering in EMM-CONNECTED Mode  Removal of VLR number derivation by the MME  Additional MME Abnormal Cases  Removing unused stored parameters in the VLR  Requirement for inclusion of LCS client identity IE in SGsAP-	10.1.0 10.1.0 10.1.0 10.1.0 10.1.0 10.1.0 10.1.0 10.1.0 10.1.0 10.1.0 10.1.0 10.1.0 10.1.0	10.2.0 10.2.0 10.2.0 10.2.0 10.2.0 10.2.0 10.2.0 10.2.0 10.2.0 10.2.0 10.2.0 10.2.0
2010-12 2010-12 2010-12 2010-12 2010-12 2010-12 2010-12 2010-12 2010-12 2010-12 2010-12 2010-12 2010-12 2010-12 2010-13 2010-12	CT#50	CP-100763	0100 0107 0112 0114 0117 0122 0123 0124 0127 0128 0136 0137 0142	2 2 1 3 1 1 2 3 1 1	MME Failure Handling  VLR name is not configured locally in the MME for SGsAP-Paging-Request  Correction of use of release procedure  CS PLMN determination for CSFB  CS domain access rights check in CSFB  Paging failure on SGs  Length indicator in SGsAP information elements  Adding location area identity to SGs location update reject message  DST, Universal time and local time zone handling at the MME  Call Forwarding on No Reply Triggering in EMM-CONNECTED Mode  Removal of VLR number derivation by the MME  Additional MME Abnormal Cases  Removing unused stored parameters in the VLR  Requirement for inclusion of LCS client identity IE in SGsAP-PAGING-REQUEST message	10.1.0 10.1.0 10.1.0 10.1.0 10.1.0 10.1.0 10.1.0 10.1.0 10.1.0 10.1.0 10.1.0 10.1.0 10.1.0	10.2.0 10.2.0 10.2.0 10.2.0 10.2.0 10.2.0 10.2.0 10.2.0 10.2.0 10.2.0 10.2.0 10.2.0 10.2.0 10.3.0
2010-12 2010-12 2010-12 2010-12 2010-12 2010-12 2010-12 2010-12 2010-12 2010-12 2010-12 2010-12 2010-12 2010-12 2010-13 2010-12	CT#50	CP-100763 CP-100763 CP-100763 CP-100763 CP-100763 CP-100763 CP-100763 CP-100763 CP-100763 CP-100763 CP-100763 CP-100763	0100 0107 0112 0114 0117 0122 0123 0124 0127 0128 0136 0137 0142	2 2 1 3 1 1 2 3 1 1	MME Failure Handling  VLR name is not configured locally in the MME for SGsAP-Paging-Request  Correction of use of release procedure  CS PLMN determination for CSFB  CS domain access rights check in CSFB  Paging failure on SGs  Length indicator in SGsAP information elements  Adding location area identity to SGs location update reject message  DST, Universal time and local time zone handling at the MME  Call Forwarding on No Reply Triggering in EMM-CONNECTED Mode  Removal of VLR number derivation by the MME  Additional MME Abnormal Cases  Removing unused stored parameters in the VLR  Requirement for inclusion of LCS client identity IE in SGsAP-PAGING-REQUEST message	10.1.0 10.1.0 10.1.0 10.1.0 10.1.0 10.1.0 10.1.0 10.1.0 10.1.0 10.1.0 10.1.0 10.1.0 10.1.0	10.2.0 10.2.0 10.2.0 10.2.0 10.2.0 10.2.0 10.2.0 10.2.0 10.2.0 10.2.0 10.2.0 10.2.0 10.2.0
2010-12 2010-12 2010-12 2010-12 2010-12 2010-12 2010-12 2010-12 2010-12 2010-12 2010-12 2010-12 2010-12 2011-03	CT#50 CT#51 CT#51	CP-100763 CP-1100763 CP-100763 CP-100763 CP-100763 CP-100763 CP-100763 CP-100763	0100 0107 0112 0114 0117 0122 0123 0124 0127 0128 0136 0137 0142 0143	2 2 1 3 1 1 2 3 1 1	MME Failure Handling  VLR name is not configured locally in the MME for SGsAP-Paging-Request  Correction of use of release procedure  CS PLMN determination for CSFB  CS domain access rights check in CSFB  Paging failure on SGs  Length indicator in SGsAP information elements  Adding location area identity to SGs location update reject message  DST, Universal time and local time zone handling at the MME  Call Forwarding on No Reply Triggering in EMM-CONNECTED Mode  Removal of VLR number derivation by the MME  Additional MME Abnormal Cases  Removing unused stored parameters in the VLR  Requirement for inclusion of LCS client identity IE in SGsAP-PAGING-REQUEST message  Correction of handling of call forwarding	10.1.0 10.1.0 10.1.0 10.1.0 10.1.0 10.1.0 10.1.0 10.1.0 10.1.0 10.1.0 10.1.0 10.1.0 10.1.0 10.1.0	10.2.0 10.2.0 10.2.0 10.2.0 10.2.0 10.2.0 10.2.0 10.2.0 10.2.0 10.2.0 10.2.0 10.2.0 10.3.0
2010-12 2010-12 2010-12 2010-12 2010-12 2010-12 2010-12 2010-12 2010-12 2010-12 2010-12 2010-12 2010-12 2011-03 2011-03	CT#50 CT#51 CT#51 CT#51	CP-100763 CP-1100763 CP-100763	0100 0107 0112 0114 0117 0122 0123 0124 0127 0128 0136 0137 0142 0143 0144 0145	2 2 1 3 1 1 2 3 1 1 1 1	MME Failure Handling  VLR name is not configured locally in the MME for SGsAP-Paging-Request  Correction of use of release procedure  CS PLMN determination for CSFB  CS domain access rights check in CSFB  Paging failure on SGs  Length indicator in SGsAP information elements  Adding location area identity to SGs location update reject message  DST, Universal time and local time zone handling at the MME  Call Forwarding on No Reply Triggering in EMM-CONNECTED Mode  Removal of VLR number derivation by the MME  Additional MME Abnormal Cases  Removing unused stored parameters in the VLR  Requirement for inclusion of LCS client identity IE in SGsAP-PAGING-REQUEST message  Correction of handling of call forwarding  Implicit detach handling for EPS and non-EPS services	10.1.0 10.1.0 10.1.0 10.1.0 10.1.0 10.1.0 10.1.0 10.1.0 10.1.0 10.1.0 10.1.0 10.1.0 10.1.0 10.1.0 10.1.0	10.2.0 10.2.0 10.2.0 10.2.0 10.2.0 10.2.0 10.2.0 10.2.0 10.2.0 10.2.0 10.2.0 10.2.0 10.3.0 10.3.0
2010-12 2010-12 2010-12 2010-12 2010-12 2010-12 2010-12 2010-12 2010-12 2010-12 2010-12 2010-12 2010-12 2011-03	CT#50 CT#51 CT#51	CP-100763 CP-1100763 CP-100763 CP-100763 CP-100763 CP-100763 CP-100763 CP-110197 CP-110197 CP-110197	0100 0107 0112 0114 0117 0122 0123 0124 0127 0128 0136 0137 0142 0143 0144 0145 0148	2 2 1 3 1 1 2 3 1 1	MME Failure Handling  VLR name is not configured locally in the MME for SGsAP-Paging-Request  Correction of use of release procedure  CS PLMN determination for CSFB  CS domain access rights check in CSFB  Paging failure on SGs  Length indicator in SGsAP information elements  Adding location area identity to SGs location update reject message  DST, Universal time and local time zone handling at the MME  Call Forwarding on No Reply Triggering in EMM-CONNECTED Mode  Removal of VLR number derivation by the MME  Additional MME Abnormal Cases  Removing unused stored parameters in the VLR  Requirement for inclusion of LCS client identity IE in SGsAP-PAGING-REQUEST message  Correction of handling of call forwarding  Implicit detach handling for EPS and non-EPS services  Explicit IMSI detach from EPS services triggered by PTAU reject	10.1.0 10.1.0 10.1.0 10.1.0 10.1.0 10.1.0 10.1.0 10.1.0 10.1.0 10.1.0 10.1.0 10.1.0 10.1.0 10.1.0 10.1.0	10.2.0 10.2.0 10.2.0 10.2.0 10.2.0 10.2.0 10.2.0 10.2.0 10.2.0 10.2.0 10.2.0 10.2.0 10.3.0 10.3.0
2010-12 2010-12 2010-12 2010-12 2010-12 2010-12 2010-12 2010-12 2010-12 2010-12 2010-12 2010-12 2011-03 2011-03 2011-03	CT#50 CT#51 CT#51 CT#51 CT#51	CP-100763 CP-1100763 CP-100763	0100 0107 0112 0114 0117 0122 0123 0124 0127 0128 0136 0137 0142 0143 0144 0145 0148	2 2 1 3 1 1 2 3 1 1 1 1	MME Failure Handling  VLR name is not configured locally in the MME for SGsAP-Paging-Request  Correction of use of release procedure  CS PLMN determination for CSFB  CS domain access rights check in CSFB  Paging failure on SGs  Length indicator in SGsAP information elements  Adding location area identity to SGs location update reject message  DST, Universal time and local time zone handling at the MME  Call Forwarding on No Reply Triggering in EMM-CONNECTED Mode  Removal of VLR number derivation by the MME  Additional MME Abnormal Cases  Removing unused stored parameters in the VLR  Requirement for inclusion of LCS client identity IE in SGsAP-PAGING-REQUEST message  Correction of handling of call forwarding  Implicit detach handling for EPS and non-EPS services  Explicit IMSI detach from EPS services triggered by PTAU reject	10.1.0 10.1.0 10.1.0 10.1.0 10.1.0 10.1.0 10.1.0 10.1.0 10.1.0 10.1.0 10.1.0 10.1.0 10.1.0 10.1.0 10.1.0 10.1.0 10.1.0	10.2.0 10.2.0 10.2.0 10.2.0 10.2.0 10.2.0 10.2.0 10.2.0 10.2.0 10.2.0 10.2.0 10.3.0 10.3.0
2010-12 2010-12 2010-12 2010-12 2010-12 2010-12 2010-12 2010-12 2010-12 2010-12 2010-12 2010-12 2010-12 2011-03 2011-03	CT#50 CT#51 CT#51 CT#51	CP-100763 CP-1100763 CP-100763 CP-100763 CP-100763 CP-100763 CP-100763 CP-110197 CP-110197 CP-110197	0100 0107 0112 0114 0117 0122 0123 0124 0127 0128 0136 0137 0142 0143 0144 0145 0148	2 2 1 3 1 1 1 1 1 1 1 1	MME Failure Handling  VLR name is not configured locally in the MME for SGsAP-Paging-Request  Correction of use of release procedure  CS PLMN determination for CSFB  CS domain access rights check in CSFB  Paging failure on SGs  Length indicator in SGsAP information elements  Adding location area identity to SGs location update reject message  DST, Universal time and local time zone handling at the MME  Call Forwarding on No Reply Triggering in EMM-CONNECTED Mode  Removal of VLR number derivation by the MME  Additional MME Abnormal Cases  Removing unused stored parameters in the VLR  Requirement for inclusion of LCS client identity IE in SGsAP-PAGING-REQUEST message  Correction of handling of call forwarding  Implicit detach handling for EPS and non-EPS services  Explicit IMSI detach from EPS services triggered by PTAU reject  Discarding LSA identity in MM INFORMATION REQUEST	10.1.0 10.1.0 10.1.0 10.1.0 10.1.0 10.1.0 10.1.0 10.1.0 10.1.0 10.1.0 10.1.0 10.1.0 10.1.0 10.1.0 10.1.0 10.1.0 10.1.0	10.2.0 10.2.0 10.2.0 10.2.0 10.2.0 10.2.0 10.2.0 10.2.0 10.2.0 10.2.0 10.2.0 10.3.0 10.3.0
2010-12 2010-12 2010-12 2010-12 2010-12 2010-12 2010-12 2010-12 2010-12 2010-12 2010-12 2010-12 2011-03 2011-03 2011-03 2011-03	CT#50 CT#51 CT#51 CT#51 CT#51 CT#51	CP-100763 CP-1100763 CP-100763 CP-100763 CP-100763 CP-110197 CP-110197 CP-110197	0100 0107 0112 0114 0117 0122 0123 0124 0127 0128 0136 0137 0142 0143 0144 0145 0148	2 2 1 3 1 1 2 3 1 1 1 1 1 2 3 1 1 2 2	MME Failure Handling  VLR name is not configured locally in the MME for SGsAP-Paging-Request  Correction of use of release procedure  CS PLMN determination for CSFB  CS domain access rights check in CSFB  Paging failure on SGs  Length indicator in SGsAP information elements  Adding location area identity to SGs location update reject message  DST, Universal time and local time zone handling at the MME  Call Forwarding on No Reply Triggering in EMM-CONNECTED Mode  Removal of VLR number derivation by the MME  Additional MME Abnormal Cases  Removing unused stored parameters in the VLR  Requirement for inclusion of LCS client identity IE in SGsAP-PAGING-REQUEST message  Correction of handling for EPS and non-EPS services  Explicit IMSI detach from EPS services triggered by PTAU reject  Discarding LSA identity in MM INFORMATION REQUEST message	10.1.0 10.1.0 10.1.0 10.1.0 10.1.0 10.1.0 10.1.0 10.1.0 10.1.0 10.1.0 10.1.0 10.2.0 10.2.0 10.2.0	10.2.0 10.2.0 10.2.0 10.2.0 10.2.0 10.2.0 10.2.0 10.2.0 10.2.0 10.2.0 10.2.0 10.3.0 10.3.0 10.3.0
2010-12 2010-12 2010-12 2010-12 2010-12 2010-12 2010-12 2010-12 2010-12 2010-12 2010-12 2010-12 2011-03 2011-03 2011-03	CT#50 CT#51 CT#51 CT#51 CT#51	CP-100763 CP-1100763 CP-100763 CP-100763 CP-100763 CP-100763 CP-100763 CP-110197 CP-110197 CP-110197	0100 0107 0112 0114 0117 0122 0123 0124 0127 0128 0136 0137 0142 0143 0144 0145 0148	2 2 1 3 1 1 1 1 1 1 1 1	MME Failure Handling  VLR name is not configured locally in the MME for SGsAP-Paging-Request  Correction of use of release procedure  CS PLMN determination for CSFB  CS domain access rights check in CSFB  Paging failure on SGs  Length indicator in SGsAP information elements  Adding location area identity to SGs location update reject message  DST, Universal time and local time zone handling at the MME  Call Forwarding on No Reply Triggering in EMM-CONNECTED Mode  Removal of VLR number derivation by the MME  Additional MME Abnormal Cases  Removing unused stored parameters in the VLR  Requirement for inclusion of LCS client identity IE in SGsAP-PAGING-REQUEST message  Correction of handling for EPS and non-EPS services  Explicit IMSI detach from EPS services triggered by PTAU reject  Discarding LSA identity in MM INFORMATION REQUEST message  Clarification about usage of eMLPP priority IE in SGsAP-PAGING-	10.1.0 10.1.0 10.1.0 10.1.0 10.1.0 10.1.0 10.1.0 10.1.0 10.1.0 10.1.0 10.1.0 10.2.0 10.2.0 10.2.0	10.2.0 10.2.0 10.2.0 10.2.0 10.2.0 10.2.0 10.2.0 10.2.0 10.2.0 10.2.0 10.2.0 10.3.0 10.3.0 10.3.0
2010-12 2010-12 2010-12 2010-12 2010-12 2010-12 2010-12 2010-12 2010-12 2010-12 2010-12 2010-12 2011-03 2011-03 2011-03 2011-03	CT#50 CT#51 CT#51 CT#51 CT#51 CT#51	CP-100763 CP-1100763 CP-100763 CP-100763 CP-100763 CP-110197 CP-110197 CP-110197	0100 0107 0112 0114 0117 0122 0123 0124 0127 0128 0136 0137 0142 0143 0144 0145 0148	2 2 1 3 1 1 2 3 1 1 1 1 1 2 3 1 1 2 2	MME Failure Handling  VLR name is not configured locally in the MME for SGsAP-Paging-Request  Correction of use of release procedure  CS PLMN determination for CSFB  CS domain access rights check in CSFB  Paging failure on SGs  Length indicator in SGsAP information elements  Adding location area identity to SGs location update reject message  DST, Universal time and local time zone handling at the MME  Call Forwarding on No Reply Triggering in EMM-CONNECTED Mode  Removal of VLR number derivation by the MME  Additional MME Abnormal Cases  Removing unused stored parameters in the VLR  Requirement for inclusion of LCS client identity IE in SGsAP-PAGING-REQUEST message  Correction of handling for EPS and non-EPS services  Explicit IMSI detach from EPS services triggered by PTAU reject  Discarding LSA identity in MM INFORMATION REQUEST message	10.1.0 10.1.0 10.1.0 10.1.0 10.1.0 10.1.0 10.1.0 10.1.0 10.1.0 10.1.0 10.1.0 10.2.0 10.2.0 10.2.0	10.2.0 10.2.0 10.2.0 10.2.0 10.2.0 10.2.0 10.2.0 10.2.0 10.2.0 10.2.0 10.2.0 10.3.0 10.3.0 10.3.0
2010-12 2010-12 2010-12 2010-12 2010-12 2010-12 2010-12 2010-12 2010-12 2010-12 2010-12 2010-12 2011-03 2011-03 2011-03 2011-03 2011-03	CT#50 CT#51 CT#51 CT#51 CT#51 CT#51 CT#51	CP-100763 CP-1100763 CP-100763 CP-100763 CP-110197 CP-110197 CP-110197 CP-110197 CP-110197	0100 0107 0112 0114 0117 0122 0123 0124 0127 0128 0136 0137 0142 0143 0144 0145 0148 0149	2 2 1 3 1 1 2 3 1 1 1 1 2 2 2 2	MME Failure Handling  VLR name is not configured locally in the MME for SGsAP-Paging-Request  Correction of use of release procedure  CS PLMN determination for CSFB  CS domain access rights check in CSFB  Paging failure on SGs  Length indicator in SGsAP information elements  Adding location area identity to SGs location update reject message  DST, Universal time and local time zone handling at the MME  Call Forwarding on No Reply Triggering in EMM-CONNECTED Mode  Removal of VLR number derivation by the MME  Additional MME Abnormal Cases  Removing unused stored parameters in the VLR  Requirement for inclusion of LCS client identity IE in SGsAP-PAGING-REQUEST message  Correction of handling for EPS and non-EPS services  Explicit IMSI detach from EPS services triggered by PTAU reject  Discarding LSA identity in MM INFORMATION REQUEST message  Clarification about usage of eMLPP priority IE in SGsAP-PAGING-REQUEST	10.1.0 10.1.0 10.1.0 10.1.0 10.1.0 10.1.0 10.1.0 10.1.0 10.1.0 10.1.0 10.1.0 10.1.0 10.1.0 10.1.0 10.2.0 10.2.0 10.2.0	10.2.0 10.2.0 10.2.0 10.2.0 10.2.0 10.2.0 10.2.0 10.2.0 10.2.0 10.2.0 10.2.0 10.3.0 10.3.0 10.3.0
2010-12 2010-12 2010-12 2010-12 2010-12 2010-12 2010-12 2010-12 2010-12 2010-12 2010-12 2010-12 2010-12 2011-03 2011-03 2011-03 2011-03 2011-03	CT#50 CT#51 CT#51 CT#51 CT#51 CT#51 CT#51 CT#51 CT#51	CP-100763 CP-1100763 CP-100763 CP-1100763 CP-110197 CP-110197 CP-110197 CP-110197 CP-110197 CP-110197	0100 0107 0112 0114 0117 0122 0123 0124 0127 0128 0136 0137 0142 0143 0144 0145 0148 0149 0150	2 2 1 3 1 1 2 3 1 1 1 1 1 2 3 1 1 2 2	MME Failure Handling  VLR name is not configured locally in the MME for SGsAP-Paging-Request  Correction of use of release procedure  CS PLMN determination for CSFB  CS domain access rights check in CSFB  Paging failure on SGs  Length indicator in SGsAP information elements  Adding location area identity to SGs location update reject message  DST, Universal time and local time zone handling at the MME  Call Forwarding on No Reply Triggering in EMM-CONNECTED Mode  Removal of VLR number derivation by the MME  Additional MME Abnormal Cases  Removing unused stored parameters in the VLR  Requirement for inclusion of LCS client identity IE in SGsAP-PAGING-REQUEST message  Correction of handling for EPS and non-EPS services  Explicit IMSI detach from EPS services triggered by PTAU reject  Discarding LSA identity in MM INFORMATION REQUEST message  Clarification about usage of eMLPP priority IE in SGsAP-PAGING-REQUEST  Implicit detach procedure in VLR when MME goes detached	10.1.0 10.1.0 10.1.0 10.1.0 10.1.0 10.1.0 10.1.0 10.1.0 10.1.0 10.1.0 10.1.0 10.1.0 10.1.0 10.1.0 10.2.0 10.2.0 10.2.0 10.2.0	10.2.0 10.2.0 10.2.0 10.2.0 10.2.0 10.2.0 10.2.0 10.2.0 10.2.0 10.2.0 10.2.0 10.3.0 10.3.0 10.3.0 10.3.0
2010-12 2010-12 2010-12 2010-12 2010-12 2010-12 2010-12 2010-12 2010-12 2010-12 2010-12 2010-12 2011-03 2011-03 2011-03 2011-03 2011-03	CT#50 CT#51 CT#51 CT#51 CT#51 CT#51 CT#51	CP-100763 CP-1100763 CP-100763 CP-100763 CP-110197 CP-110197 CP-110197 CP-110197 CP-110197	0100 0107 0112 0114 0117 0122 0123 0124 0127 0128 0136 0137 0142 0143 0144 0145 0148 0149 0150 0151 0153	2 2 1 3 1 1 2 3 1 1 1 1 2 2 2 2	MME Failure Handling  VLR name is not configured locally in the MME for SGsAP-Paging-Request  Correction of use of release procedure  CS PLMN determination for CSFB  CS domain access rights check in CSFB  Paging failure on SGs  Length indicator in SGsAP information elements  Adding location area identity to SGs location update reject message  DST, Universal time and local time zone handling at the MME  Call Forwarding on No Reply Triggering in EMM-CONNECTED Mode  Removal of VLR number derivation by the MME  Additional MME Abnormal Cases  Removing unused stored parameters in the VLR  Requirement for inclusion of LCS client identity IE in SGsAP-PAGING-REQUEST message  Correction of handling for EPS and non-EPS services  Explicit IMSI detach from EPS services triggered by PTAU reject  Discarding LSA identity in MM INFORMATION REQUEST message  Clarification about usage of eMLPP priority IE in SGsAP-PAGING-REQUEST	10.1.0 10.1.0 10.1.0 10.1.0 10.1.0 10.1.0 10.1.0 10.1.0 10.1.0 10.1.0 10.1.0 10.1.0 10.1.0 10.1.0 10.2.0 10.2.0 10.2.0 10.2.0 10.2.0	10.2.0 10.2.0 10.2.0 10.2.0 10.2.0 10.2.0 10.2.0 10.2.0 10.2.0 10.2.0 10.2.0 10.3.0 10.3.0 10.3.0

-							
2011-03	CT#51	CP-110197		1	Paging accept in SGs NULL state at MME		10.3.0
2011-03	CT#51	CP-110197		2	VLR behavior in SGs NULL state		10.3.0
2011-06	CT#52	CP-110464	0158	2	Correction on SGs UE unreachable handling	10.3.0	10.4.0
2011-06	CT#52	CP-110464		1	UE Paging Initiation after SGs association has been established	10.3.0	10.4.0
2011-06	CT#52	CP-110464	0160	1	Detach handling for Implicit IMSI detach from non-EPS services	10.3.0	10.4.0
2011-06	CT#52	CP-110457		1	Removal of CS PLMN reselection requirement for CSFB	10.3.0	10.4.0
2011-06	CT#52	CP-110464	0163	1	New Location Update Request during TMSI reallocation procedure	10.3.0	10.4.0
2011-06	CT#52	CP-110464	0165	1	Updating IMSI detach flag during explicit IMSI detach for non-EPS	10.3.0	10.4.0
					services		
2011-06	CT#52	CP-110464		1	SMS paging at MME failure	10.3.0	10.4.0
2011-06	CT#52	CP-110464			MME state diagram corrections	10.3.0	10.4.0
2011-09	CT#53	CP-110682	0174	2	MO SMS over SGs handling at VLR failure	10.4.0	10.5.0
2011-09	CT#53	CP-110684		2	MT SMS over SGs handling at VLR failure	10.4.0	10.5.0
2011-09	CT#53	CP-110682	0176	1	Correction on detach in SGs-NULL state for non-EPS service	10.4.0	10.5.0
2011-09	CT#53	CP-110694	0169	3	Abnormal case for SGs location update procedure	10.5.0	11.0.0
2011-09	CT#53	CP-110691	0179	1	Inclusion of SS Code in SGs Paging for Network initiated CISS Procedure	10.5.0	11.0.0
2011-09	CT#53	CP-110691	0182	2	Overlapping with TS 24.301 scope	10.5.0	11.0.0
2011-12	CT#54	CP-110886	0177	6	Restoration of CS Services during long MME failure	11.0.0	11.1.0
2011-12	CT#54	CP-110882	0180	4	Asynchronous display of network name in CSFB deployment	11.0.0	11.1.0
2011-12	CT#54	CP-110882	0181	1	Correction to references	11.0.0	11.1.0
2011-12	CT#54	CP-110888	0184	1	Editorial corrections	11.0.0	11.1.0
2011-12	CT#54	CP-110858		1	Inclusion of E-UTRAN location in SGs Location Update message	11.0.0	11.1.0
2011-12	CT#54	CP-110874	0194	1	Correction on trigger of EPS detach indication at the MME	11.0.0	11.1.0
2011-12	CT#54	CP-110888	0198	2	Correct the behaviors of the VLR during the implicit IMSI detach procedure	11.0.0	11.1.0
2011-12	CT#54	CP-110942	0402	6	Provide Subscriber Information handling for UE under LTE	11 0 0	11.1.0
2011-12	CT#54	CP-110942 CP-120113			SGs paging handling in the VLR and the MME failure cases		11.1.0
2012-03	CT#55	CP-120113					11.3.0
	CT#56			2	MME paging handling for "SMS Indicator" case		11.3.0
2012-06		CP-120293			Change to the detach message for implicit detach at MME		
2012-06	CT#56	CP-120293	0211	2	Clarification of MME behaviour in receiving CS Paging when MRT has expired but IDT is running while ISR is activated	11.2.0	11.3.0
2012-06	CT#56	CP-120309		2	SGs Support for MSC in Pool to avoid dual VLR registration	11.2.0	
2012-06	CT#56	CP-120318	0219	3	Support of MAP signalling in the MME (via IWF)	11.2.0	11.3.0
2012-06	CT#56	CP-120315	0201	6	Support of SMS in MME for PS-only subscription	11.2.0	11.3.0
2012-09	CT#57	CP-120572	0221	2	Partial VLR failure or VLR restart with CSFB while ISR is activated	11.3.0	11.4.0
2012-09	CT#57	CP-120594	0225	1	Clarification of MME Name and VLR Name format	11.3.0	11.4.0
2012-09	CT#57	CP-120594	0227	1	Transitioning to SGs-NULL upon Attach	11.3.0	11.4.0
2012-09	CT#57	CP-120584	0228	1	Avoiding dual VLR registration for legacy UEs	11.3.0	11.4.0
2012-09	CT#57	CP-120589		2	Additional condition for skipping VLR SGs registration		11.4.0
2012-12	CT#58	CP-120807		3	Handling of VLR failure without restart		11.5.0
2012-12	CT#58	CP-120803		5	SMS in MME registration indication from the HSS		11.5.0
2012-12	CT#58	CP-120807	0234	2	Configurations with multiple SCTP endpoints per MME/VLR pair	11.4.0	11.5.0
2012-12	CT#58	CP-120807		5	FQDN coding in VLR name and MME name	11.4.0	11.5.0
2012-12	CT#58	CP-120898	0230	7	Selected PLMN in network sharing for CSFB	11.4.0	11.5.0

## History

Document history						
V11.4.0	October 2012	Publication				
V11.5.0	January 2013	Publication				