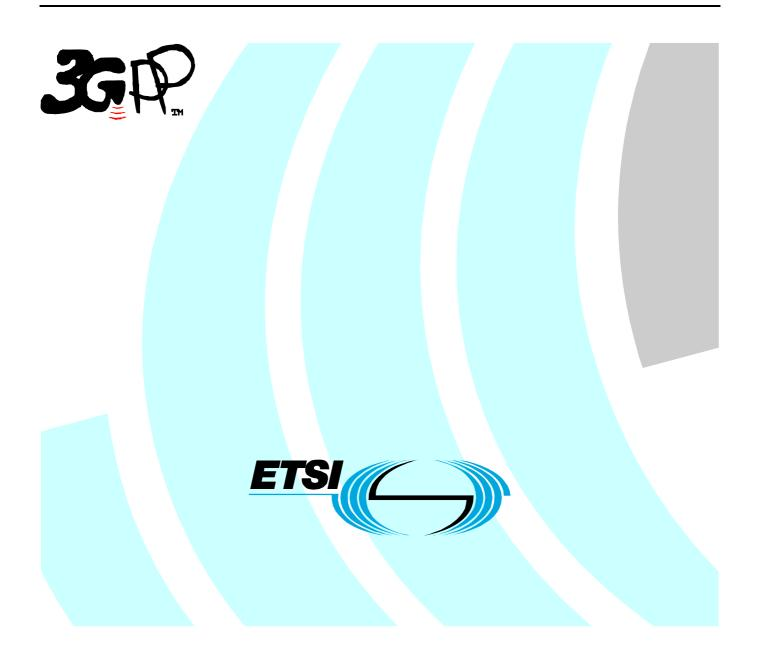
ETSI TS 129 205 V9.3.0 (2011-04)

Technical Specification

Universal Mobile Telecommunications System (UMTS); Application of Q.1900 series to bearer-independent Circuit Switched (CS) core network architecture; Stage 3 (3GPP TS 29.205 version 9.3.0 Release 9)



Reference RTS/TSGC-0429205v930

> Keywords UMTS

ETSI

650 Route des Lucioles F-06921 Sophia Antipolis Cedex - FRANCE

Tel.: +33 4 92 94 42 00 Fax: +33 4 93 65 47 16

Siret N° 348 623 562 00017 - NAF 742 C Association à but non lucratif enregistrée à la Sous-Préfecture de Grasse (06) N° 7803/88

Important notice

Individual copies of the present document can be downloaded from: http://www.etsi.org

The present document may be made available in more than one electronic version or in print. In any case of existing or perceived difference in contents between such versions, the reference version is the Portable Document Format (PDF). In case of dispute, the reference shall be the printing on ETSI printers of the PDF version kept on a specific network drive within ETSI Secretariat.

Users of the present document should be aware that the document may be subject to revision or change of status. Information on the current status of this and other ETSI documents is available at <u>http://portal.etsi.org/tb/status/status.asp</u>

If you find errors in the present document, please send your comment to one of the following services: http://portal.etsi.org/chaircor/ETSI_support.asp

Copyright Notification

No part may be reproduced except as authorized by written permission. The copyright and the foregoing restriction extend to reproduction in all media.

> © European Telecommunications Standards Institute 2011. All rights reserved.

DECTTM, **PLUGTESTSTM**, **UMTSTM**, **TIPHON**TM, the TIPHON logo and the ETSI logo are Trade Marks of ETSI registered for the benefit of its Members.

3GPP[™] is a Trade Mark of ETSI registered for the benefit of its Members and of the 3GPP Organizational Partners.

LTE[™] is a Trade Mark of ETSI currently being registered

for the benefit of its Members and of the 3GPP Organizational Partners.

GSM® and the GSM logo are Trade Marks registered and owned by the GSM Association.

Intellectual Property Rights

IPRs essential or potentially essential to the present document may have been declared to ETSI. The information pertaining to these essential IPRs, if any, is publicly available for **ETSI members and non-members**, and can be found in ETSI SR 000 314: "Intellectual Property Rights (IPRs); Essential, or potentially Essential, IPRs notified to ETSI in respect of ETSI standards", which is available from the ETSI Secretariat. Latest updates are available on the ETSI Web server (http://webapp.etsi.org/IPR/home.asp).

Pursuant to the ETSI IPR Policy, no investigation, including IPR searches, has been carried out by ETSI. No guarantee can be given as to the existence of other IPRs not referenced in ETSI SR 000 314 (or the updates on the ETSI Web server) which are, or may be, or may become, essential to the present document.

Foreword

This Technical Specification (TS) has been produced by ETSI 3rd Generation Partnership Project (3GPP).

The present document may refer to technical specifications or reports using their 3GPP identities, UMTS identities or GSM identities. These should be interpreted as being references to the corresponding ETSI deliverables.

The cross reference between GSM, UMTS, 3GPP and ETSI identities can be found under <u>http://webapp.etsi.org/key/queryform.asp</u>.

Contents

Intelle	ectual Property Rights	2			
Forew	Foreword				
Forew	/ord	4			
1	Scope	.5			
2	References	.5			
3	Definitions, symbols and abbreviations				
3.1	Definitions				
3.2	Symbols				
3.3	Abbreviations	.6			
4	Protocols	7			
4.1	Call control protocol (Nc interface)				
4.2	Interworking with other protocols				
4.3	Resource control protocol (G)MSC and MGW (Mc Interface)				
4.4	Bearer control protocol between MGWs (Nb interface)				
4.5 4.5.1	Signalling Transport Call Control protocols				
4.5.2	Resource control protocol (G)MSC and MGW (Mc Interface)				
4.5.3	Bearer control protocol between MGWs (Nb interface)				
	-				
Anne	x A: Void	9			
Anne	x B (normative): Transparent Support of Mobile Services1	.0			
B .1	Introduction1	0			
B.2	Mobile Service Transport (MST) – Format and Codes1	Δ			
В.2.1	Encapsulated Application Information				
B.2.1.					
B.2.1.					
B.2.1.					
B.2.2					
Anno	x C (informative): Change history1	1			
Histor	ry1	5			

Foreword

This Technical Specification has been produced by the 3rd Generation Partnership Project (3GPP).

The contents of the present document are subject to continuing work within the TSG and may change following formal TSG approval. Should the TSG modify the contents of the present document, it will be re-released by the TSG with an identifying change of release date and an increase in version number as follows:

Version x.y.z

where:

- x the first digit:
 - 1 presented to TSG for information;
 - 2 presented to TSG for approval;
 - 3 or greater indicates TSG approved document under change control.
- y the second digit is incremented for all changes of substance, i.e. technical enhancements, corrections, updates, etc.
- z the third digit is incremented when editorial only changes have been incorporated in the document.

1 Scope

The present document describes the protocols to be used when ITU-T Q.1902 "Bearer Independent Call Control" is used as call control protocol in a 3GPP Bearer Independent CS core network 3GPP TS 23.205 [1] The Q.1902 operates between (G)MSC servers .The BICC architecture as described in ITU-T Q.1902 [6]-[10] consists of a number of protocols. The following types of protocols are described: call control protocol, bearer control protocols and a resource control protocol for this architecture. The architecture complies with the requirements imposed by 3GPP TS 23.205 [1] and TS 23.153 [2].

The present document is valid for a 3rd generation PLMN (UMTS) complying with Release 4 and later.

Note: Q.1902 can be used in other network architectures than the one defined in 3GPP TS 23.205 [1]

2 References

The following documents contain provisions which, through reference in this text, constitute provisions of the present document.

- References are either specific (identified by date of publication, edition number, version number, etc.) or non-specific.
- For a specific reference, subsequent revisions do not apply.
- For a non-specific reference, the latest version applies. In the case of a reference to a 3GPP document (including a GSM document), a non-specific reference implicitly refers to the latest version of that document *in the same Release as the present document*.
- [1] 3GPP TS 23.205: "Bearer Independent CS Core Network Stage 2".
- [2] 3GPP TS 23153: "Out of Band Transcoder Control Stage 2".
- [3] 3GPP TS 29.232: "Media Gateway Controller (MGC) Media Gateway (MGW) Interface; Stage 3".
- [4] 3GGP TS 29.414: "Core Network Nb Data Transport and Signalling Transport".
- [5] ITU-T Recommendation Q.765.5 (06/2000): "Application Transport Mechanism".
- [6] ITU-T Recommendation Q.1902.1 (07/2001): "Bearer Independent Call Control CS2 Functional Description". Inclusive Amendment 3: "Support for the Customized Alerting Tone (CAT) service".
- [7] ITU-T Recommendation Q.1902.2 (07/2001): "Bearer Independent Call Control CS2 General functions of messages and parameters". Inclusive Amendment 5: "Support for the Customized Alerting Tone (CAT) service".
- [8] ITU-T Q.1902.3 (07/2001): "Bearer Independent Call Control CS2 Formats and Codes". Inclusive Amendment 5: "Support for the Customized Alerting Tone (CAT) service".
- [9] ITU-T Recommendation Q.1902.4 (07/2001): "Bearer Independent Call Control CS2 Basic Call Procedures".
- [10] ITU-T Recommendation Q.1902.5 (07/2001): "Exceptions to the Application Transport Mechanism in the Context of Bearer Independent Call Control".
- [11] ITU-T Recommendation Q.1902. 6 (07/2001): "Generic Signalling Procedures for the support of the ISDN User Part Supplementary Services and for bearer redirection".
- [12] ITU-T Recommendation Q.1950 (07/2001): "Call Bearer Control Protocol".
- [13] ITU-T Recommendations Q.2630.1 (12/1999), Q.2630.2 (12/2000): "AAL type 2 signalling protocol".

ITU-T Recommendation Q.1990 (07/2001): "BICC Bearer Control tunnelling protocol".
ITU-T Recommendation Q.1970 (07/2001): "BICC IP Bearer Control protocol".
ITU-T Recommendation Q.1912.1 (07/2001): "Interworking between Signalling System No. 7 ISDN user part and the Bearer Independent Call Control protocol".
ITU-T Recommendation Q.1912.2 (07/2001): "Interworking between selected Signalling System (PSTN Access DSS1, C5, R1, R2, TUP) and the Bearer Independent Call Control Protocol".
ITU-T Recommendation Q.2150.0 (05/2001): "Generic Signalling Transport Service".
ITU-T Recommendation Q.2150.1 (05/2001): "Signalling Transport Converter on SSCOP and SSCOPMCE".
ITU-T Recommendation Q.2150.3 (12/2002): "Signalling Transport Converter on SCTP".
ITU-T Recommendation H.248.4 (11/2000): "Gateway Control Protocol: Transport over SCTP".
3GPP TS 29.202: "SS7 signalling transport in core network".
ITU-T Recommendation H.248.5 (11/2000): "Gateway control protocol: Transport over ATM".
ITU-T Q.765 (06/2000): "Signalling system No. 7 – Application transport mechanism".
3GPP TS 23.003: "Numbering, addressing and identification".
3GPP TS 23.216: "Single Radio Voice Call Continuity (SRVCC); Stage 2".
3GPP TS 23.237: "IP Multimedia subsystem (IMS) Service Continuity; Stage 2".
3GPP TR 21.905: "Vocabulary for 3GPP Specifications".

3 Definitions, symbols and abbreviations

3.1 Definitions

3.2 Symbols

For the purposes of the present document, the following symbols apply:

Nc	Interface between the(G)MSC servers.
Mc	Interface between the server and the media gateway.
Nb	Interface between media gateways (MGW).

3.3 Abbreviations

For the purposes of the present document, the abbreviations as defined in 3GPP TR 21.905 [28] and the following apply. An abbreviation defined in the present document takes precedence over the definition of the same abbreviation, if any, in TR 21.905 [28].

APM	Application Transport Mechanism Application Transport Message
APP	Application Transport Parameter
BAT	Bearer Association Transport
BICC	Bearer Independent Call Control
C5	CCITT signalling system number 5
M3UA	MTP3 – User Adaptation Layer
MGC	Media Gateway Controller
MST	Mobile Service Transport

R1	Regional Signalling System 1
R2	Regional Signalling System 2
SCTP	Stream Control Transmission Protocol
TUP	Telephony User Part

4 Protocols

Implementations providing any of the interfaces or protocols identified in the subclauses below shall implement the requirements of the specifications identified in those subclauses.

4.1 Call control protocol (Nc interface)

Q.1902.1	BICC PROTOCOL (CS2) FUNCTIONAL DESCRIPTION [6]			
Q.1902.2	BICC PROTOCOL (CS2) AND SIGNALLING SUSTEM NO 7 ISUP			
	GENERAL FUNCTIONS OF MESSAGES AND PARAMETERS [7]			
Q.1902.3	BICC PROTOCOL (CS2) AND SIGNALLING SYSTEM NO 7 ISUP			
	FORMATS AND CODES [8] (NOTE)			
Q.1902.4	BICC (CS2) BASIC CALL PROCEDURES [9]			
Q.1902.5	EXCEPTIONS TO THE APM IN THE CONTEXT OF BICC [10]			
	AMENDMENT TO ITU-T Recommendation Q.765.5 FOR BICC CS2 [5]			
Q.1902.6	GENERIC SIGNALLING PROCEDURES AND SUPPORT OF THE ISDN USER PART SUPPLEMENTARY			
	SERVICES WITH THE BEARER INDEPENDENT CALL CONTROL PROTOCOL [11]			
NOTE: T	The 'Backward CAT indicators' parameter shall be encoded as an optional 3-octet parameter in the ACM,			
CPG and SEG messages rather than as a 1-octet parameter as incorrectly defined in Amendment 5 of ITU-T				
Recommendation Q.1902.3 [8].				

4.2 Interworking with other protocols

Q.1912.1	ISUP-BICC INTERWORKING [16]
Q.19.12.2	INTERWORKING BETWEEN SELECTED SIGNALLING SYSTEMS (PSTN ACCESS DSS1 C5 R1 R2 TUP)
	AND THE BEARER INDEPENDENT CALL CONTROL PROTOCOL [17]

4.3 Resource control protocol (G)MSC and MGW (Mc Interface)

3GPP TS 29.232 "Media Gateway Controller (MGC) – Media Gateway (MGW) Interface;Stage 3" [3]

4.4 Bearer control protocol between MGWs (Nb interface)

3GPP TS	"Core Network Nb Data Transport and Signalling Transport" [4]						
29.414	including ITU-T Recommendation Q.1970 "IP bearer control protocol" [15], ITU-T Recommendation						
	Q.1990 "BICC tunneling control protocol" [14], ITU-T Recommendation Q.2630.1-2 "AAL type 2 signalling						
	protocol" [13].						

4.5 Signalling Transport

4.5.1 Call Control protocols

Q.2150.0	Generic Signalling Transport Service [18]
Q.2150.1	Signalling Transport Converter on MTP3 and MTP3b [19]
Q.2150.3	Signalling Transport Converter on SCTP. [20]
3GPP TS 29.202	SS7 signalling transport in core network . [22] Annex A: SS7 MTP3-User Adaption Layer (M3UA).

4.5.2 Resource control protocol (G)MSC and MGW (Mc Interface)

1							
3GPP TS	"Media Gateway Controller (MGC) – Media Gateway (MGW) Interface:Stage 3" [3]						
29.232	including ITU-T Recommendation H.248.4 [21] "Transport over SCTP", ITU-T Recommendation H.248.5						
29.232	Including ITU-T Recommendation n.240.4 [21] Indisport over SCTP, ITU-T Recommendation n.240.3						
	[23] "Transport over ATM", and 3GPP TS 29.202 "SS7 signalling transport in core network" [22], Annex A:						
	The use of M3UA in 3GGP networks.						

4.5.3 Bearer control protocol between MGWs (Nb interface)

3GPP TS	"Core Network Nb Data Transport and signalling transport" [4]
29.414	including ITU-T Recommendation Q.2630.1-2: "AAL type 2 signalling protocol" [13] and the tunnel-up
	and tunnel-down procedure in 3GPP TS 29.232 [31]

Annex A: Void

9

Annex B (normative): Transparent Support of Mobile Services

B.1 Introduction

This Annex specifies a new mobile APM usage "Transparent support of mobile services".

In ITU-T Recommendation Q.1902.3 [8], for the Application Transport Parameter (APP), the following codepoint is defined to refer to this application context identifier (ACI):

0 0 0 0 1 1 1 MST <as defined in ETSI TS 129.205>

The text in ITU-T Recommendation Q.1902.5 [10] shall be followed when implementing this application with the following clarification:

- where the text refers to BAT ASE this shall be interpreted to mean Mobile Service Transport (MST) service.

The MST service shall use implicit addressing; see ITU-T Recommendation Q.765 [24].

B.2 Mobile Service Transport (MST) – Format and Codes

B.2.1 Encapsulated Application Information

B.2.1.1 General Layout

The general layout of the Encapsulated Application Information field of the Application Transport parameter as defined in ITU-T Recommendation Q.1902.3 [8] is shown in Table B.2.1.1.1.




Table B.2.1.1.1: Encapsulated application information field

Each information element within the Encapsulated Application Information field has the same structure. An information element consists of four fields which always appear in the following order: Identifier (one octet), Length indicator, Compatibility information, Contents.

The Identifier distinguishes one type from another one and governs the interpretation of the contents. There are two types of Identifiers: type "constructor" and type "simple", for which the contents are defined as follows:

- For a "constructor" type, the Contents field shall again consist of one or more information elements, each of which is structured as described above, i.e., Identifier, Length indicator, Compatibility information, Contents.
- For a "simple" type, the Contents field contains one value only.

When passing on an information element of type "constructor", the order of the information elements within this "constructor" shall be maintained.

The Length indicator specifies the length (i.e., integral number of octets in pure binary representation) of the Compatibility information and Contents. The length does not include the Identifier nor the Length indicator.

The format of the Length indicator is shown in Table B.2.1.1.2. Bit 8 is defined as Extension indicator and indicates whether or not the information on the length continues through the next octet. Value "0" of the Extension indicator means "*information continues through the next octet*", while value "1" means "*last octet*". The Length indicator itself has a maximum length of 2 octets, i.e., if octet 1a is needed, the Extension indicator of octet 1a is always set to value "1".

8	7	6	5	4	3	2	1	Octet
ext.							LSB	1
ext. 1	0	0	0	MSB				1a

Table B.2.1.1.2: Length indicator

The Compatibility information contains corresponding instructions for the case that the received information element is unrecognised. The format of this field is shown in Table B.2.1.1.3.

8	7	6	5	4	3	2	1	Octet
	pass-on not possible				general action			_
ext.	send notification indicator	otification instruction			send notificaton indicator	instructior	n indicator	1

Table B.2.1.1.3: Compatibility information

The following codes are used in the subfields of the Compatibility information field.

- Bits 21 Instruction indicator for general action
 - 00 Pass on information element
 - 01 Discard information element
 - 10 Discard MST data
 - 11 Release call
- Bit 3 Send notification indicator for general action
 - 0 Do not send notification
 - 1 Send notification
- Bit 4 reserved
- Bits 65 Instruction indicator for pass-on not possible
 - 00 Release call

0.1

12

	01	Discard information element
	10	Discard MST data
	11	reserved (interpreted as 00)
Bit	7	Send notification indicator for pass-on not possible
	0	Do not send notification
	1	Send notification
Bit	8	Extension indicator
	0	Information continues through the next octet

Discord information alamant

1 Last octet

The Contents field is the substance of the element and contains the information the element is intended to convey.

B.2.1.2 List of Identifiers

Table B.2.1.2.1 contains the list of Identifiers.


Value	Information element name	Туре	Reference
0000 0000	spare	-	
0000 0001	Mobile Equipment Identifier	simple	B.2.1.3
0000 0010 to 1101 1111	reserved for 3GPP use	-	
1110 0000 to 1111 1111	reserved for national use	-	

Table B.2.1.2.1: List of identifiers

B.2.1.3 Mobile Equipment Identifier

The format of the Mobile Equipment Identifier is shown in Table B.2.1.3.1.

Table B.2.1.3.1: Mobile Equipment Identifier



The MEI contains either the International Mobile station Equipment Identity (IMEI) or the International Mobile station Equipment Identity and Software Version Number (IMEISV) as defined in subclause 6.2 of 3GPP TS 23.003 [25].

Both IMEI and IMEISV are TBCD encoded where IMEI is 15 digits and IMEISV is 16 digits. Bits 5 to 8 of octet n+1 (where n represents the octet of the IMEI(SV) being encoded) encodes digit 2n, bits 1 to 4 of octet n+1 encodes digit

2n-1 (i.e. the order of digits is swapped in each octet compared to the digit order defined in 3GPP TS 23.003 [25]). For IMEI, bits 5 to 8 of the last octet shall be filled with an end mark coded as '1111'.

For the use of the Mobile Equipment Identifier (MEI) see 3GPP TS 23.216 [26] and 3GPP TS 23.237 [27].

B.2.2 Application Transport Instruction Indicators

For the MST service the Application Transport Instruction Indicators (ATII) shall be set as follows:

Bits 1	Release	call indicato	r (RCI)
Bits 1	Release	call indicato	r (RCI)

- 0 do not release call
- Bit 2 Send notification indicator (SNI)
 - 0 do not send notification

Annex C (informative): Change history

Change history							
Date	TSG #	TSG Doc.	CR	Rev	Subject/Comment	Old	New
17/1/01	CN3/CN4 #66 Beijing			0.1.	New Document approved	-	0.1.0
15/2/01	Ad hoc CN 4#6 in Madrid			0.2	Revised Document approved	0.1.0	0.2.0
01/3/01	CN 4 #7 Sophia— Antopolis			0.3	Forwarded to TSG CN Plenary meeting #11 for approval	0.2.0	2.0.0
03/2001	CN#11	NP-010083			Modifications made during CN#11	2.0.0	2.1.0
03/2001	CN#11	NP-010214			Approved in CN#11	2.1.0	4.0.0
06/2001	CN#12	NP-010285	0001	1	Changes to provide interworking between signalling tansport	4.0.0	4.1.0
09/2001	CN#13				Editorial clean up	4.1.0	4.2.0
09/2001	CN#13	NP-010452	0002		Mc signalling transport in IP environment	4.1.0	4.2.0
09/2001	CN#13	NP-010452	0003	1	BICC signalling transport in IP enviroment	4.1.0	4.2.0
09/2001	CN#13	NP-010452	0004		Status of ITU recommendation Q.2150.3	4.1.0	4.2.0
06/2002	CN#16				Rel-5 created after CN#16	4.2.0	5.0.0
06/2003	CN#20	NP-030220	0006	2	Alignment of references after renumbering of H248 by ITU-T	5.0.0	5.1.0
12/2004	CN#26				Rel-6 created after CN#26	5.1.0	6.0.0
06/2006	CT#32	CP-060298	0009	1		6.0.0	6.1.0
06/2007	CT#36				Upgraded unchanged from Rel-6	6.1.0	7.0.0
12/2008	CT#42				Upgraded unchanged from Rel-7	7.0.0	8.0.0
06/2009	CT#44	CP-090312	0011	2	Amendment for "multimedia Customized Alerting Tone (CAT) service in ITU ISUP/BICC	8.0.0	8.1.0
06/2009	CT#44	CP-090499	0013	1	Mobile Service Application Transport	8.1.0	9.0.0
12/2009	CT#46	CP-090801	0017	2	Introduction of IMEI IE to Mobile APM for SRVCC Emergency Call	9.0.0	9.1.0
06/2010	CT#48	CP-100267	0020	1	ITU amendments for Customized Alerting Tone (CAT)	9.1.0	9.2.0
06/2010	CT#48	CP-100278	0018		IPBCP version	9.1.0	9.2.0
03/2011	CT#51	CP-110041	0027	1	Correcting non-specific external references	9.2.0	9.3.0

History

	Document history					
V9.1.0 January 2010		Publication				
V9.2.0	June 2010	Publication				
V9.3.0	April 2011	Publication				