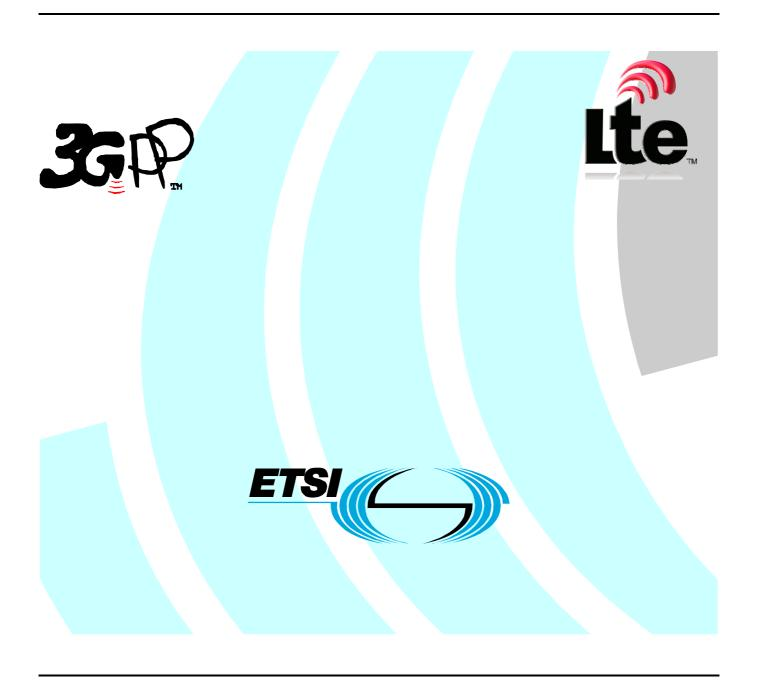
# ETSITS 129 212 V8.9.0 (2010-10)

Technical Specification

Universal Mobile Telecommunications System (UMTS); LTE; Policy and charging control over Gx reference point (3GPP TS 29.212 version 8.9.0 Release 8)



Reference
RTS/TSGC-0329212v890

Keywords
LTE, UMTS

#### **ETSI**

650 Route des Lucioles F-06921 Sophia Antipolis Cedex - FRANCE

Tel.: +33 4 92 94 42 00 Fax: +33 4 93 65 47 16

Siret N° 348 623 562 00017 - NAF 742 C Association à but non lucratif enregistrée à la Sous-Préfecture de Grasse (06) N° 7803/88

#### Important notice

Individual copies of the present document can be downloaded from: <u>http://www.etsi.org</u>

The present document may be made available in more than one electronic version or in print. In any case of existing or perceived difference in contents between such versions, the reference version is the Portable Document Format (PDF). In case of dispute, the reference shall be the printing on ETSI printers of the PDF version kept on a specific network drive within ETSI Secretariat.

Users of the present document should be aware that the document may be subject to revision or change of status.

Information on the current status of this and other ETSI documents is available at

<a href="http://portal.etsi.org/tb/status/status.asp">http://portal.etsi.org/tb/status/status.asp</a></a>

If you find errors in the present document, please send your comment to one of the following services: <u>http://portal.etsi.org/chaircor/ETSI\_support.asp</u>

### **Copyright Notification**

No part may be reproduced except as authorized by written permission. The copyright and the foregoing restriction extend to reproduction in all media.

© European Telecommunications Standards Institute 2010. All rights reserved.

**DECT**<sup>TM</sup>, **PLUGTESTS**<sup>TM</sup>, **UMTS**<sup>TM</sup>, **TIPHON**<sup>TM</sup>, the TIPHON logo and the ETSI logo are Trade Marks of ETSI registered for the benefit of its Members.

**3GPP**<sup>™</sup> is a Trade Mark of ETSI registered for the benefit of its Members and of the 3GPP Organizational Partners. **LTE**<sup>™</sup> is a Trade Mark of ETSI currently being registered

for the benefit of its Members and of the 3GPP Organizational Partners. **GSM**® and the GSM logo are Trade Marks registered and owned by the GSM Association.

# Intellectual Property Rights

IPRs essential or potentially essential to the present document may have been declared to ETSI. The information pertaining to these essential IPRs, if any, is publicly available for **ETSI members and non-members**, and can be found in ETSI SR 000 314: "Intellectual Property Rights (IPRs); Essential, or potentially Essential, IPRs notified to ETSI in respect of ETSI standards", which is available from the ETSI Secretariat. Latest updates are available on the ETSI Web server (http://webapp.etsi.org/IPR/home.asp).

Pursuant to the ETSI IPR Policy, no investigation, including IPR searches, has been carried out by ETSI. No guarantee can be given as to the existence of other IPRs not referenced in ETSI SR 000 314 (or the updates on the ETSI Web server) which are, or may be, or may become, essential to the present document.

# **Foreword**

This Technical Specification (TS) has been produced by ETSI 3rd Generation Partnership Project (3GPP).

The present document may refer to technical specifications or reports using their 3GPP identities, UMTS identities or GSM identities. These should be interpreted as being references to the corresponding ETSI deliverables.

The cross reference between GSM, UMTS, 3GPP and ETSI identities can be found under <a href="http://webapp.etsi.org/key/queryform.asp">http://webapp.etsi.org/key/queryform.asp</a>.

# Contents

Intelle	ectual Property Rights	2
Forew	word	2
Forew	word	8
1	Scope	9
2	References	9
3	Definitions and abbreviations.	10
3.1	Definitions	10
3.2	Abbreviations	11
4	Gx reference point	11
4.1	Overview	11
4.2	Gx Reference model	11
4.3	PCC Rules	12
4.3.1	PCC Rule Definition	12
4.3.2	Operations on PCC Rules	13
4.4	Functional elements	14
4.4.1	PCRF	14
4.4.2	PCEF	14
4.5	PCC procedures over Gx reference point	15
4.5.1	Request for PCC rules	
4.5.2	Provisioning of PCC rules	16
4.5.2.1	Selecting a PCC rule for Uplink IP packets	19
4.5.2.2		
4.5.2.3		
4.5.2.4		
4.5.3	Provisioning of Event Triggers	
4.5.4	Provisioning of charging related information for the IP-CAN session	
4.5.4.1		
4.5.4.2		
4.5.4.3		
4.5.5	Provisioning and Policy Enforcement of Authorized QoS	
4.5.5.0		
4.5.5.0		
4.5.5.1		
4.5.5.2	• 1	
4.5.5.3	· ·	
4.5.5.4		
4.5.5.5		
4.5.5.6		22
4.5.5.7		
4.5.5.8		
4.5.5.9		
4.5.5.1		
4.5.6	Indication of IP-CAN Bearer Termination Implications	
4.5.7	Indication of IP-CAN Session Termination	
4.5.8	Request of IP-CAN Bearer Termination	
4.5.9	Request of IP-CAN Session Termination	
4.5.10	•	
4.5.10 4.5.11		
4.5.11 4.5.12		
4.5.12 4.5.13		
4.5.13 4.5.14	• 1	
4a	Gxx reference points	
4a.1	Overview	26

4a.2	Gxx Reference model	27
4a.3	Quality of Service Control Rules	
4a.3.1	Quality of Service Control Rule Definition	27
4a.3.2	Operations on QoS Rules	28
4a.4	Functional elements	28
4a.4.1	PCRF	28
4a.4.2	BBERF	29
4a.5	PCC procedures over Gxx reference points	29
4a.5.1	Gateway control and QoS Rules Request	29
4a.5.2	Gateway control and QoS Rules Provision	31
4a.5.2.1	Overview	31
4a.5.3	Gateway Control Session Termination	32
4a.5.4	Request of Gateway Control Session Termination	32
4a.5.5	QoS Control Rule error handling	32
4a.5.6	Gateway Control session to Gx session linking	32
4a.5.7	Multiple BBF support	
4a.5.8	Provisioning of Event Triggers	34
4a.5.9	Bearer Control Mode Selection	35
4a.5.10	Provisioning and Policy Enforcement of Authorized QoS	35
4a.5.10.1	Provisioning of authorized QoS for the Default EPS Bearer	
4a.5.10.2	Policy enforcement for authorized QoS of the Default EPS Bearer	
4a.5.10.3	Provisioning of authorized QoS per APN	36
4a.5.10.4	Policy provisioning for authorized QoS per service data flow	
4a.5.10.5	Policy enforcement for authorized QoS per service data flow	
4a.5.11	Trace activation/deactivation	
4a.5.12	Time of the day procedures	
_ ~		
	rprotocol	
5.1	Protocol support	
5.2	Initialization, maintenance and termination of connection and session	
5.3	Gx specific AVPs	
5.3.1	Bearer-Usage AVP (3GPP-GPRS and 3GPP-EPS access types)	
5.3.2	Charging-Rule-Install AVP (All access types)	
5.3.3	Charging-Rule-Remove AVP (All access types)	
5.3.4	Charging-Rule-Definition AVP (All access types)	
5.3.5	Charging-Rule-Base-Name AVP (All access types)	
5.3.6	Charging-Rule-Name AVP (All access types)	
5.3.7	Event-Trigger AVP (All access types)	
5.3.8	Metering-Method AVP (All access types)	
5.3.9	Offline AVP (All access types)	
5.3.10	Online AVP (All access types)	
5.3.11	Precedence AVP (All access types)	
5.3.12	Reporting-Level AVP (All access types)	
5.3.13	TFT-Filter AVP (3GPP-GPRS access type only)	
5.3.14	TFT-Packet-Filter-Information AVP (3GPP-GPRS access type only)	
5.3.15	ToS-Traffic-Class AVP (All access types)	
5.3.16	QoS-Information AVP (All access types)	
5.3.17	QoS-Class-Identifier AVP (All access types)	
5.3.18	Charging-Rule-Report AVP (All access types)	
5.3.19	PCC-Rule-Status AVP (All access types)	
5.3.20	Bearer-Identifier AVP (Applicable access type 3GPP-GPRS)	
5.3.21	Bearer-Operation AVP (Applicable access type 3GPP-GPRS)	
5.3.22	Access-Network-Charging-Identifier-Gx AVP (All access types)	
5.3.23	Bearer-Control-Mode AVP	
5.3.24	Network-Request-Support AVP	
5.3.25	Guaranteed-Bitrate-DL AVP	
5.3.26	Guaranteed-Bitrate-UL AVP	
5.3.27	IP-CAN-Type AVP (All access types)	
5.3.28	QoS-Negotiation AVP (3GPP-GPRS Access Type only)	
5.3.29	QoS-Upgrade AVP (3GPP-GPRS Access Type only)	
5.3.30	Event-Report-Indication AVP (All access types)	
5 3 31	RAT-Type AVP	55

5.3.32	Allocation-Retention-Priority AVP (All access types)		
5.3.33	CoA-IP-Address AVP (All access types)		
5.3.34	71 /		
5.3.35	Tunnel-Header-Length AVP (All access types)		
5.3.36	\ \ \ \ \ \ \ \ \ \ \ \ \ \ \ \ \ \ \		
5.3.37	CoA-Information AVP (All access types)		
5.3.38	Rule-Failure-Code AVP (All access types)		
5.3.39	APN-Aggregate-Max-Bitrate-DL AVP (Applicable to all access types except 3GPP-GPRS access)	58	
5.3.40			
5.3.41	Revalidation-Time (ALL Access Types)		
5.3.42 5.3.43	Rule-Deactivation-Time (ALL Access Types)		
5.3.44	Session-Release-Cause (All access types)		
5.3.45	Priority-Level AVP (All access types)		
5.3.46	Pre-emption-Capability AVP (Applicable access type 3GPP-EPS)	59 50	
5.3.47	Pre-emption-Vulnerability AVP (Applicable access type 3GPP-EPS)	60	
5.3.48	Default-EPS-Bearer-QoS AVP		
5.3.49			
5.3.50			
5.3.51	Security-Parameter-Index AVP (All access types)		
5.3.52	Flow-Label AVP (All access types)		
5.3.53	Flow-Information AVP (All access types)		
5.3.54	Packet-Filter-Content AVP		
5.3.55	Packet-Filter-Identifier AVP		
5.3.56	Packet-Filter-Information AVP	62	
5.3.57	Packet-Filter-Operation AVP	62	
5.3.58	Charging-Correlation-Indicator AVP (All access types)		
5.4	Gx re-used AVPs		
5.4.1	Use of the Supported-Features AVP on the Gx reference point	66	
5.5	Gx specific Experimental-Result-Code AVP values		
5.5.1	General	67	
5.5.2	Success		
5.5.3	Permanent Failures		
5.5.4	Transient Failures		
5.6	Gx Messages		
5.6.1	Gx Application		
5.6.2	CC-Request (CCR) Command		
5.6.3	CC-Answer (CCA) Command		
5.6.4	Re-Auth-Request (RAR) Command		
5.6.5	Re-Auth-Answer (RAA) Command	71	
5a	Gxx protocols	71	
5a.1	Protocol support		
5a.2	Initialization, maintenance and termination of connection and session.		
5a.3	Gxx specific AVPs	72	
5a.3.1	QoS-Rule-Install AVP (All access types)	72	
5a.3.2	QoS-Rule-Remove AVP (All access types)	73	
5a.3.3	QoS-Rule-Definition AVP (All access types)	73	
5a.3.4	QoS-Rule-Name AVP (All access types)	73	
5a.3.5	QoS-Rule-Report AVP (All access types)	73	
5a.3.6	Session-Linking-Indicator AVP (All access types)		
5a.4	Gxx re-used AVPs		
5a.4.1	Use of the Supported-Features AVP on the Gxx reference point		
5a.5	Gxx specific Experimental-Result-Code AVP values		
5a.6	Gxx Messages		
5a.6.1	Gxx Application		
5a.6.2	CC-Request (CCR) Command		
5a.6.3	CC-Answer (CCA) Command		
5a.6.4	Re-Auth-Request (RAR) Command		
5a.6.5	Re-Auth-Answer (RAA) Command	80	
Anno	x A (normative): Access specific aspects (GPRS)	Q1	
Anne	x A (normative): Access specific aspects (GPRS)	01	

A.1	Scope	81
A.2	Reference Model	81
A.2	Functional Elements	81
A.2.1	PCRF	
A.3	PCC procedures	81
A.3.1	Request for PCC rules	
A.3.2	Provisioning of PCC rules	
A.3.2.	S .	
A.3.2.		
A.3.3	Provisioning and Policy Enforcement of Authorized QoS	
A.3.3.		
A.3.3.	Policy enforcement for authorized QoS per service data flow	85
A.3.3.		
A.3.3.	5 · · · · · · · · · · · · · · · · · · ·	
A.3.3.		
A.3.4	Indication of IP-CAN Bearer Termination Implications	
A.3.5	Indication of IP-CAN Session Termination	
A.3.6	Request of IP-CAN Bearer Termination	
A.3.7	Request of IP-CAN Session Termination	
A.3.8	Bearer Control Mode Selection	
A.3.9	Bearer Binding Mechanism	
A.3.10		
A.3.11	PCC Rule Error Handling	8
A.4	QoS Mapping	88
A.4.1	GPRS QCI to UMTS QoS parameters mapping	
Anne B.1	x B (normative): Access specific aspects, 3GPP (GERAN/UTRAN/E-UTRAN) EPS  Scope	
	•	
B.2	Functional Elements	
B.2.1	PCRF	
B.2.2	PCEF	
B.2.3	BBERF	90
B.3	PCC procedures	
B.3.1	Request for PCC and/or QoS rules	
B.3.2	Provisioning of PCC and/or QoS rules	
B.3.3	Provisioning and Policy Enforcement of Authorized QoS	
B.3.3.		
B.3.3.		
B.3.3.		
B.3.4	Packet-Filter-Information AVP	u.
D 2 5	Decree Control Meda Calactica	
B.3.5	Bearer Control Mode Selection	93
	Bearer Control Mode Selection  Trace activation/deactivation at P-GW	93
B.3.6		93 93
B.3.6 <b>Anne</b>	Trace activation/deactivation at P-GW	93 93
B.3.6 Anne Anne	Trace activation/deactivation at P-GW  x C (Informative): Mapping table for type of access networks	93 93 94
B.3.6 <b>Anne Anne</b> D.1	Trace activation/deactivation at P-GW	93 93 94 95
B.3.6 Anne Anne D.1 D.2	Trace activation/deactivation at P-GW	93 94 95 95
B.3.6 <b>Anne Anne</b> D.1 D.2 D.2.1	Trace activation/deactivation at P-GW	93 94 95 95
B.3.6 <b>Anne</b> <b>Anne</b> D.1 D.2 D.2.1 D.2.2	Trace activation/deactivation at P-GW	93 94 95 95
B.3.6 <b>Anne Anne</b> D.1 D.2 D.2.1	Trace activation/deactivation at P-GW	93 94 95 95 95

D.2.2.3	Provisioning and Policy Enforcement of Authorized QoS	96
D.2.2.3.1	Provisioning of authorized QoS	
D.2.2.3.2	Policy enforcement for authorized QoS	96
D.2.3	·	
D.2.4	QoS Mapping	97
D.2.4.1	QCI to eHRPD QoS parameter mapping	
Annex E (informative): Change history98		
History		102

# **Foreword**

This Technical Specification has been produced by the 3<sup>rd</sup> Generation Partnership Project (3GPP).

The contents of the present document are subject to continuing work within the TSG and may change following formal TSG approval. Should the TSG modify the contents of the present document, it will be re-released by the TSG with an identifying change of release date and an increase in version number as follows:

Version x.y.z

#### where:

- x the first digit:
  - 1 presented to TSG for information;
  - 2 presented to TSG for approval;
  - 3 or greater indicates TSG approved document under change control.
- y the second digit is incremented for all changes of substance, i.e. technical enhancements, corrections, updates, etc.
- z the third digit is incremented when editorial only changes have been incorporated in the document.

# 1 Scope

The present document provides the stage 3 specification of the Gx and Gxx reference points for the present release. The functional requirements and the stage 2 specifications of the Gx and Gxx reference point are contained in 3GPP TS 23.203 [7]. The Gx reference point lies between the Policy and Charging Rule Function and the Policy and Charging Enforcement Function. The Gxx reference point lies between the Policy and Charging Rule Function and the Bearer Binding and Event Reporting Function.

Whenever it is possible the present document specifies the requirements for the protocol by reference to specifications produced by the IETF within the scope of Diameter. Where this is not possible, extensions to Diameter are defined within the present document.

# 2 References

The following documents contain provisions which, through reference in this text, constitute provisions of the present document.

- References are either specific (identified by date of publication and/or edition number or version number) or non-specific.
- For a specific reference, subsequent revisions do not apply.

Record (CDR) transfer".

• For a non-specific reference, the latest version applies. In the case of a reference to a 3GPP document (including a GSM document), a non-specific reference implicitly refers to the latest version of that document in the same Release as the present document.

[1]	3GPP TR 21.905: "Vocabulary for 3GPP Specifications".
[2]	3GPP TS 29.210: "Charging Rule Provisioning over Gx Interface".
[3]	3GPP TS 29.207: "Policy control over Go interface".
[4]	3GPP TS 29.208: "End-to-end Quality of Service (QoS) signalling flows".
[5]	IETF RFC 3588: "Diameter Base Protocol".
[6]	IETF RFC 3556: "Session Description Protocol (SDP) Bandwidth Modifiers for RTP Control Protocol (RTCP) Bandwidth".
[7]	3GPP TS 23.203: "Policy Control and Charging architecture".
[8]	3GPP TS 29.213: "Policy and charging control signalling flows and Quality of Service (QoS) parameter mapping".
[9]	IETF RFC 4006: "Diameter Credit Control Application".
[10]	3GPP TS 29.214: "Policy and Charging Control over Rx reference point".
[11]	3GPP TS 29.061: "Interworking between the Public Land Mobile Network (PLMN) supporting packet based services and Packet Data Networks (PDN)".
[12]	IETF RFC 4005: "Diameter Network Access Server Application".
[13]	3GPP TS 24.008: "Mobile radio interface Layer 3 specification".
[14]	3GPP TS 29.229: "Cx and Dx interfaces based on Diameter protocol; Protocol details".
[15]	IETF RFC 3162: "Radius and IPv6".
[16]	3GPP TS 32.295: "Telecommunication management; Charging management; Charging Data

[17]	3GPP TS 23.060: "General Packet Radio Service (GPRS); Service description; Stage 2".
[18]	3GPP TS 29.060: "General Packet Radio Service (GPRS); GPRS Tunnelling Protocol (GTP) across the Gn and Gp interface".
[19]	3GPP TS 32.299: "Telecommunication management; Charging management; Diameter charging applications ".
[20]	3GPP2 X.S0011-D v2.0: "cdma2000 Wireless IP Network Standard".
[21]	3GPP TS 32.240: "Telecommunication management; Charging management; Charging architecture and principles".
[22]	3GPP TS 29.274: "3GPP Evolved Packet System. Evolved GPRS Tunnelling Protocol for EPS (GTPv2)".
[23]	3GPP TS 23.402: "Architecture enhancements for non-3GPP accesses".
[24]	3GPP2 X.S0057-0 v2.0: "E-UTRAN – eHRPD Connectivity and Interworking: Core Network Aspects".
[25]	3GPP TS 23.003: "Numbering, addressing and identification".
[26]	3GPP TS 29.272: "3GPP Evolved Packet System. Mobility Management Entity (MME) and Serving GPRS Support Node (SGSN) related interfaces based on Diameter protocol".
[27]	3GPP TS 32.422: "Telecommunication management; Subscriber and equipment trace; Trace control and configuration management".
[28]	3GPP TS 29.275: "Proxy Mobile IPv6 (PMIPv6) based Mobility and Tunnelling Protocols; Stage $3$ ".
[29]	3GPP TS 43.318: "Generic access to the A/Gb interface; Stage 2".
[30]	3GPP2 X.S0062-0 v1.0: "PCC for cdma 1x and HRPD Networks ".
	nis version has not yet been published. The latest draft X.P0062 is available at tp.3gpp2.org/TSGX/Projects/X.P0062%20PCC%20for%20cdma2000%201x%20and%20HRPD/
[31]	3GPP TS 23.228: "IP multimedia subsystem; Stage 2".
[32]	3GPP TS 23.401: "General Packet Radio Service (GPRS) enhancements for Evolved Universal Terrestrial Radio Access Network (E-UTRAN) access".

# 3 Definitions and abbreviations

# 3.1 Definitions

For the purposes of the present document, the terms and definitions given in 3GPP TR 21.905 [1] and the following apply:

**IP-CAN bearer:** IP transmission path of defined capacity, delay and bit error rate, etc. See 3GPP TS 21.905 [1] for the definition of bearer.

**IP-CAN session:** association between a UE and an IP network.

The association is identified by one UE IPv4 address and/or one IPv6 prefix together with an UE identity information, if available, and a PDN represented by a PDN ID (e.g. an APN). An IP-CAN session incorporates one or more IP-CAN bearers. Support for multiple IP-CAN bearers per IP-CAN session is IP-CAN specific. An IP-CAN session exists as long as the related UE IPv4 address or IPv6 prefix are assigned and announced to the IP network.

**IP flow:** unidirectional flow of IP packets with the same source IP address and port number and the same destination IP address and port number and the same transport protocol. Port numbers are only applicable if used by the transport protocol.

**Gateway Control Session:** An association between a BBERF and a PCRF (when GTP is not used in the EPC), used for transferring access specific parameters, BBERF events and QoS rules between the PCRF and BBERF. In the context of this specification this is implemented by use of the Gxx procedures.

### 3.2 Abbreviations

For the purpose of the present document, the abbreviations given in 3GPP TR 21.905 [1] and the following apply:

AF Application Function

AMBR Aggregate Maximum Bit Rate

BBERF Bearer Binding and Event Reporting Function

GBR Guaranteed Bit Rate
OCS Online charging system
OFCS Offline charging system

PCEF Policy and Charging Enforcement Function

PCRF Policy and Charging Rule Function

# 4 Gx reference point

### 4.1 Overview

The Gx reference point is located between the Policy and Charging Rules Function (PCRF) and the Policy and Charging Enforcement Function (PCEF). The Gx reference point is used for provisioning and removal of PCC rules from the PCRF to the PCEF and the transmission of traffic plane events from the PCEF to the PCRF. The Gx reference point can be used for charging control, policy control or both by applying AVPs relevant to the application.

The stage 2 level requirements for the Gx reference point are defined in 3GPP TS 23.203 [7].

Signalling flows related to the both Rx and Gx interfaces are specified in 3GPP TS 29.213 [8].

### 4.2 Gx Reference model

The Gx reference point is defined between the PCRF and the PCEF. The relationships between the different functional entities involved are depicted in figure 4.1.

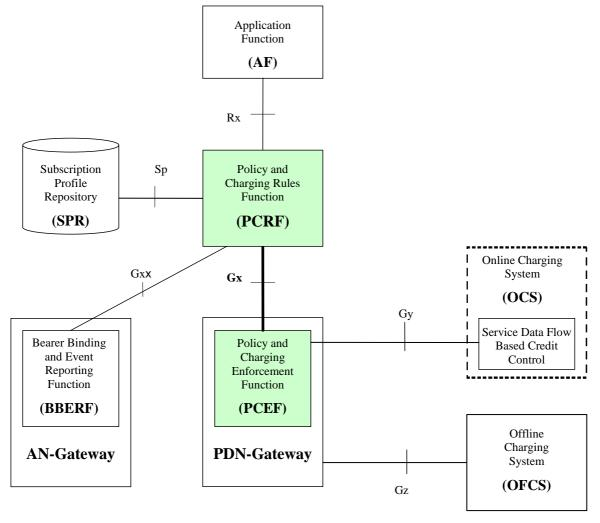


Figure 4.1: Gx reference point at the Policy and Charging Control (PCC) architecture

NOTE: The details associated with the Sp reference point are not specified in this Release. The SPR"s relation to existing subscriber databases is not specified in this Release.

### 4.3 PCC Rules

### 4.3.1 PCC Rule Definition

The purpose of the PCC rule is to:

- Detect a packet belonging to a service data flow.
  - The service data flow filters within the PCC rule are used for the selection of downlink IP CAN bearers.
  - The service data flow filters within the PCC rule are used for the enforcement that uplink IP flows are transported in the correct IP CAN bearer.
- Identify the service the service data flow contributes to.
- Provide applicable charging parameters for a service data flow.
- Provide policy control for a service data flow.

The PCEF shall select a PCC rule for each received packet by evaluating received packets against service data flow filters of PCC rules in the order of the precedence of the PCC rules. When a packet matches a service data flow filter, the packet matching process for that packet is completed, and the PCC rule for that filter shall be applied.

There are two different types of PCC rules as defined in [7]:

- Dynamic PCC rules. Dynamically provisioned by the PCRF to the PCEF via the Gx interface. These PCC rules
  may be either predefined or dynamically generated in the PCRF. Dynamic PCC rules can be installed, modified
  and removed at any time.
- Predefined PCC rules. Preconfigured in the PCEF. Predefined PCC rules can be activated or deactivated by the PCRF at any time. Predefined PCC rules within the PCEF may be grouped allowing the PCRF to dynamically activate a set of PCC rules over the Gx reference point.

NOTE: The operator may define a predefined PCC rule, to be activated by the PCEF. Such a predefined rule is not explicitly known in the PCRF.

#### A PCC rule consists of:

- a rule name;
- service identifier;
- service data flow filter(s);
- precedence;
- gate status;
- QoS parameters;
- charging key (i.e. rating group);
- other charging parameters.

The rule name shall be used to reference a PCC rule in the communication between the PCEF and the PCRF.

The service identifier shall be used to identify the service or the service component the service data flow relates to.

The service flow filter(s) shall be used to select the traffic for which the rule applies. It shall be possible to define wildcarded service data flow filter(s), both for the dynamic and predefined PCC rules.

The gate status indicates whether the service data flow, detected by the service data flow filter(s), may pass (gate is open) or shall be discarded (gate is closed) in uplink and/or in downlink direction.

The QoS information includes the QoS class identifier (authorized QoS class for the service data flow), the Allocation and Retention Priority (ARP) and authorized bitrates for uplink and downlink.

The charging parameters define whether online and offline charging interfaces are used, what is to be metered in offline charging, on what level the PCEF shall report the usage related to the rule, etc.

For different PCC rules with overlapping service data flow filter, the precedence of the rule determines which of these rules is applicable. When a dynamic PCC rule and a predefined PCC rule have the same precedence, the dynamic PCC rule takes precedence.

PCC rule also includes Application Function record information for enabling charging correlation between the application and bearer layer if the AF has provided this information via the Rx interface. For IMS this includes the IMS Charging Identifier (ICID) and flow identifiers.

# 4.3.2 Operations on PCC Rules

For dynamic PCC rules, the following operations are available:

- Installation: to provision a PCC rules that has not been already provisioned.
- Modification: to modify a PCC rule already installed.
- Removal: to remove a PCC rule already installed.

For predefined PCC rules, the following operations are available:

- Activation: to allow the PCC rule being active.
- Deactivation: to disallow the PCC rule.

The procedures to perform these operations are further described in clause 4.5.2.

### 4.4 Functional elements

#### 4.4.1 PCRF

The PCRF (Policy Control and Charging Rules Function) is a functional element that encompasses policy control decision and flow based charging control functionalities. These 2 functionalities are the heritage of the release 6 logical entities PDF and CRF respectively. The PCRF provides network control regarding the service data flow detection, gating, QoS and flow based charging (except credit management) towards the PCEF. The PCRF receives session and media related information from the AF and informs AF of traffic plane events.

The PCRF shall provision PCC Rules to the PCEF via the Gx reference point. Particularities for the Gxx reference point are specified in clause 4a.4.1.

The PCRF PCC Rule decisions may be based on one or more of the following:

- Information obtained from the AF via the Rx reference point, e.g. the session, media and subscriber related information.
- Information obtained from the PCEF via the Gx reference point, e.g. IP-CAN bearer attributes, request type and subscriber related information.
- Information obtained from the SPR via the Sp reference point, e.g. subscriber and service related data.

NOTE: The details associated with the Sp reference point are not specified in this Release. The SPR"s relation to existing subscriber databases is not specified in this Release.

- Information obtained from the BBERF via the Gxx reference point.
- Own PCRF pre-configured information.

If the information from the PCEF contains traffic mapping information not matching any service data flow filter known to the PCRF, and the PCRF allows the UE to request enhanced QoS for services not known to the PCRF, the PCRF shall add this traffic mapping information as service data flow filters to the corresponding authorized PCC Rule. The PCRF may wildcard missing filter parameters, e.g. missing uplink TFT address and port information in case of GPRS.

The PCRF shall report events to the AF via the Rx reference point.

The PCRF shall inform the PCEF through the use of PCC rules on the treatment of each service data flow that is under PCC control, in accordance with the PCRF policy decision(s).

The PCRF shall be able to select the bearer control mode that will apply for the IP-CAN session and provide it to the PCEF via the Gx reference point.

Upon subscription to loss of AF signalling bearer notifications by the AF, the PCRF shall request the PCEF to notify the PCRF of the loss of resources associated to the PCC Rules corresponding with AF Signalling IP Flows, if this has not been requested previously.

### 4.4.2 PCEF

The PCEF (Policy and Charging Enforcement Function) is the functional element that encompasses policy enforcement and flow based charging functionalities. These 2 functionalities are the heritage of the release 6 logical entities PEP and TPF respectively. This functional entity is located at the Gateway (e.g. GGSN in the GPRS case, and PDG in the WLAN case). It provides control over the user plane traffic handling at the Gateway and its QoS, and provides service data flow detection and counting as well as online and offline charging interactions.

For a service data flow that is under policy control the PCEF shall allow the service data flow to pass through the Gateway if and only if the corresponding gate is open.

For a service data flow that is under charging control the PCEF shall allow the service data flow to pass through the Gateway if and only if there is a corresponding active PCC rule and, for online charging, the OCS has authorized the applicable credit with that Charging key. The PCEF may let a service data flow pass through the Gateway during the course of the credit re-authorization procedure.

If requested by the PCRF, the PCEF shall report to the PCRF when the status of the related service data flow changes. This procedure can be used to monitor an IP-CAN bearer dedicated for AF signalling traffic.

In case the SDF is tunnelled at the BBERF, the PCEF shall inform the PCRF about the mobility protocol tunnelling header of the service data flows at IP-CAN session establishment or IP-CAN session modification when the tunnelling header information is changed.

# 4.5 PCC procedures over Gx reference point

# 4.5.1 Request for PCC rules

The PCEF shall indicate, via the Gx reference point, a request for PCC rules in the following instances.

- 1) At IP-CAN session establishment:
  - The PCEF shall send a CC-Request with CC-Request-Type AVP set to the value "INITIAL\_REQUEST". The PCEF shall supply user identification within the Subscription-Id AVP and other attributes to allow the PCRF to identify the rules to be applied. The other attributes shall include the type of IP-CAN within the IP-CAN-Type AVP, the type of the radio access technology within the RAT-Type AVP, the PDN information, if available, within the Called-Station-ID AVP, the UE IPv4 address within the Framed-IP-Address and/or the UE IPv6 prefix within the Framed-IPv6-Prefix AVP and the UE time zone information within 3GPP-MS-TimeZone AVP, if available. The PCEF may also include the Access-Network-Charging-Address and Access-Network-Charging-Identifier-Gx AVPs in the CC-Request. Furthermore, if applicable for the IP-CAN type, the PCEF may indicate the support of network-initiated bearer request procedures by supplying the Network-Request-Support AVP. The PCEF shall also include the APN-AMBR if available using the APN-Aggregate-Max-Bitrate-DL/UL AVPs. If available, the PCEF shall also provide an indication if the default bearer is requested to be used for IMS signalling using the Bearer-Usage AVP.

For IP-CAN types that support multiple IP-CAN bearers, the PCEF may provide the Default-EPS-Bearer-QoS AVP including the ARP and QCI values corresponding to the Default EPS Bearer QoS.

For 3GPP-EPS and 3GPP2 accesses, the PCEF shall provide the IP address(es) (IPv4 or IPv6, if available) of the SGW/AGW within the AN-GW-Address AVP.

#### 2) At IP-CAN session modification:

IP-CAN session modification with PCEF-requested rules can occur in the following cases:

- When a new IP-CAN bearer is being established, modified or terminated;
- When UE-initiated resource modification occurs;
- When an Event trigger is met.

The PCEF shall send a CC-Request with CC-Request-Type AVP set to the value "UPDATE\_REQUEST". The PCEF may include the Access-Network-Charging-Address and Access-Network-Charging-Identifier-Gx AVPs in the CC-Request. For an IP-CAN Session modification where an existing IP-CAN Bearer is modified, the PCEF shall supply within the PCC rule request the specific event which caused the IP-CAN session modification (within the Event-Trigger AVP) and any previously provisioned PCC rule(s) affected by the IP-CAN session modification. The PCC rules and their status shall be supplied to PCRF within the Charging-Rule-Report AVP.

In the case that the UE initiates a resource modification procedure, the PCEF shall include within the CC-Request the Event-Trigger AVP set to RESOURCE\_MODIFICATION\_REQUEST and shall include the Packet-Filter-Operation AVP set as follows:

- When the UE requests to allocate new resources the PCEF shall set the Packet-Filter-Operation AVP to "ADDITION", and shall include within the CC-Request a Packet-Filter-Information AVP for each packet filter requested by the UE and the QoS-Information AVP to indicate the requested QoS for the affected

packet filters. Each Packet-Filter-Information AVP shall include the packet filter precedence information within the Precedence AVP and the Packet-Filter-Content AVP set to the value of the packet filter provided by the UE. If the UE has specified a reference to an existing packet filter, the PCEF shall include an additional Packet-Filter-Information AVP with only the Packet-Filter-Identifier AVP, set to the value for the referred existing filter. If the PCC rule is authorized for a GBR QCI, the PCRF shall update the existing PCC rule by adding the new packet filter(s).

- When the UE requests to modify existing resources the PCEF shall set the Packet-Filter-Operation AVP to "MODIFICATION", and shall include within the CC-Request a Packet-Filter-Information AVP for each affected packet filter. A packet filter is affected by the modification if QoS associated with it is modified or if its filter value or precedence is modified. If the UE request includes modified QoS information the PCEF shall also include the QoS-Information AVP within the CC-Request to indicate the updated QoS for the affected packet filters. Each Packet-Filter-Information AVP shall include a packet filter identifier as provided by the PCRF in the PCC rule within the Packet-Filter-Identifier AVP identifying the previously requested packet filter being modified and, if the precedence value is modified, shall include packet filter precedence information within the Precedence AVP. For each packet filter that the UE has requested to modify the filter value (if any), the PCEF shall provide the Packet-Filter-Content AVP set to the value of the updated packet filter provided by the UE.
- When the UE requests to delete resources the PCEF shall set the Packet-Filter-Operation AVP to "DELETION", and shall include within the CC-Request a Packet-Filter-Information AVP for each packet filter deleted by the UE. Each Packet-Filter-Information AVP shall include a packet filter identifier as provided by the PCRF in the PCC rule within the Packet-Filter-Identifier AVP identifying the previously requested packet filter being deleted. If the deletion of the packet filters changes the QoS associated with the resource, the PCEF shall include the QoS-Information AVP to indicate the QoS associated with the deleted packet filters to allow the PCRF to modify the QoS accordingly.

PCC rules can also be requested as a consequence of a failure in the PCC rule installation/activation or enforcement without requiring an Event-Trigger. See clause 4.5.12.

If the PCRF is, due to incomplete, erroneous or missing information (e.g. QoS, SGSN address, RAT type, TFT, subscriber information) not able to provision a policy decision as response to the request for PCC rules by the PCEF, the PCRF may reject the request using a CC Answer with the Gx experimental result code DIAMETER\_ERROR\_INITIAL\_PARAMETERS (5140). If the PCEF receives a CC Answer with this code, the PCEF shall reject the IP-CAN session establishment or modification that initiated the CC Request.

If the PCRF detects that the packet filters in the request for new PCC rules received from the PCEF is covered by the packet filters of outstanding PCC rules that the PCRF is provisioning to the PCEF, the PCRF may reject the request using a CC-Answer with the Gx experimental result code DIAMETER\_ERROR\_CONFLICTING\_REQUEST (5147). If the PCEF receives a CC-Answer with this code, the PCEF shall reject the IP-CAN session modification that initiated the CC-Request.

If the PCRF does not accept one or more of the traffic mapping filters provided by the PCEF in a CC Request (e.g. because the PCRF does not allow the UE to request enhanced QoS for services not known to the PCRF), the PCRF shall reject the request using a CC Answer with the Gx experimental result code DIAMETER\_ERROR\_TRAFFIC\_MAPPING\_INFO\_REJECTED (5144). If the PCEF receives a CC Answer with this

code, the PCEF shall reject the IP-CAN session establishment or modification that initiated the CC Request.

# 4.5.2 Provisioning of PCC rules

The PCRF shall indicate, via the Gx reference point, PCC rules to be applied at the PCEF. This may be using one of the following procedures:

- PULL procedure (Provisioning solicited by the PCEF): In response to a request for PCC rules being made by the PCEF, as described in the preceding section, the PCRF shall provision PCC rules in the CC-Answer; or
- PUSH procedure (Unsolicited provisioning): The PCRF may decide to provision PCC rules without obtaining a request from the PCEF, e.g. in response to information provided to the PCRF via the Rx reference point, or in response to an internal trigger within the PCRF. To provision PCC rules without a request from the PCEF, the PCRF shall include these PCC rules in an RA-Request message. No CCR/CCA messages are triggered by this RA-Request.

For each request from the PCEF or upon the unsolicited provision the PCRF shall provision zero or more PCC rules. The PCRF may perform an operation on a single PCC rule by one of the following means:

- To activate or deactivate a PCC rule that is predefined at the PCEF, the PCRF shall provision a reference to this PCC rule within a Charging-Rule-Name AVP and indicate the required action by choosing either the Charging-Rule-Install AVP or the Charging-Rule-Remove AVP.
- To install or modify a PCRF-provisioned PCC rule, the PCRF shall provision a corresponding Charging-Rule-Definition AVP within a Charging-Rule-Install AVP.
- To remove a PCC rule which has previously been provisioned by the PCRF, the PCRF shall provision the name of this PCC rule as value of a Charging-Rule-Name AVP within a Charging-Rule-Remove AVP.
- If, for certain accesses, the PCRF performs the bearer binding, the PCRF may move previously installed or activated PCC rules from one IP CAN bearer to another IP CAN bearer. See annex A for further details.

As an alternative to providing a single PCC rule, the PCRF may provide a Charging-Rule-Base-Name AVP within a Charging-Rule-Install AVP or the Charging-Rule-Remove AVP as a reference to a group of PCC rules predefined at the PCEF. With a Charging-Rule-Install AVP, a predefined group of PCC rules is activated. With a Charging-Rule-Remove AVP, a predefined group of PCC rules is deactivated.

The PCRF may combine multiple of the above PCC rule operations in a single command.

When the UE initiates a resource modification procedure, the PCRF shall provision PCC rule(s) that are only related to the UE"s resource modification in the corresponding CCA command.

To activate a predefined PCC rule at the PCEF, the rule name within a Charging-Rule-Name AVP shall be supplied within a Charging-Rule-Install AVP as a reference to the predefined rule. To activate a group of predefined PCC rules within the PCEF (e.g. gold users or gaming services) a Charging-Rule-Base-Name AVP shall be supplied within a Charging-Rule-Install AVP as a reference to the group of predefined PCC rules.

To install a new or modify an already installed PCRF defined PCC rule, the Charging-Rule-Definition AVP shall be used. If a PCC rule with the same rule name, as supplied in the Charging-Rule-Name AVP within the Charging-Rule-Definition AVP, already exists at the PCEF, the new PCC rule shall update the currently installed rule. If the existing PCC rule already has attributes also included in the new PCC rule definition, the existing attributes shall be overwritten. Any attribute in the existing PCC rule not included in the new PCC rule definition shall remain valid.

Upon installation or activation of a PCC rule, the PCEF shall then perform the bearer binding based on the QCI and ARP of the PCC rule and select the IP CAN bearer where the provisioned new PCC rule is applied.

Further details of the binding mechanism can be found in 3GPP TS 29.213 [8].

For deactivating single predefined or removing PCRF-provided PCC rules, the Charging-Rule-Name AVP shall be supplied within a Charging-Rule-Remove AVP. For deactivating a group of predefined PCC rules, the Charging-Rule-Base-Name AVP shall be supplied within a Charging-Rule-Remove AVP.

NOTE 1: When deactivating a predefined PCC rule that is activated in more than one IP-CAN bearers, the predefined PCC rule is deactivated simultaneously in all the IP-CAN bearers where it was previously activated.

The PCRF may request the PCEF to confirm that the resources associated to a PCC rule are successfully allocated. To do so the PCRF shall provide the Event-Trigger AVP with the value SUCCESSFUL\_RESOURCE\_ALLOCATION (22). In addition the PCRF shall install the rules that need resource allocation confirmation by including the Resource-Allocation-Notification AVP with the value ENABLE\_NOTIFICATION within the corresponding Charging-Rule-Install AVP. If a Charging-Rule-Install AVP does not include the Resource-Allocation-Notification AVP, the resource allocation shall not be notified by the PCEF even if this AVP was present in previous installations of the same rule.

NOTE 1A: The PCEF reporting the successful installation of PCC rules using RAA command means that the PCC rules are installed but the bearer binding or QoS resource reservation may not yet be completed, see 3GPP TS 29.213 [8].

If the provisioning of PCC rules fails, the PCEF informs the PCRF as described in Clause 4.5.12 PCC Rule Error Handling. Depending on the cause, the PCRF may decide if re-installation, modification, removal of PCC rules or any other action applies.

If the PCRF is unable to create a PCC rule for the response to the CC Request by the PCEF, the PCRF may reject the request as described in subclause 4.5.1.

If the PCRF receives a request for PCC rules for an IP-CAN session from the PCEF, or a request for QoS rules for a gateway control session from the BBERF, while no suitable authorized PCC rules are configured in the PCRF or can be derived from service information provisioned by an AF, the PCRF shall check the set of services the user is allowed to access.

If the user is not allowed to access AF session based services, the PCRF shall check whether the user is allowed to request resources for services not known to the PCRF and whether the requested QoS and/or packet filters can be authorized. If this is the case, the PCRF shall provide a PCC rule to authorize the UE requested QoS and packet filters that were received as part of the request for PCC/QoS rules. The service data flow description shall be derived from the packet filter information. If the user is not allowed to request resources for services not known to the PCRF, the PCRF shall reject the request.

If the user is allowed to access AF session based services, the PCRF may, depending e.g. on the user"s subscription details or operator policy, authorise the requested QoS for a timer supervised grace period (the timer started by the PCRF either by the request from the PCEF or from the BBERF) to wait for AF service information. If an AF session bound to the same IP-CAN session is ongoing and only preliminary service information was received within this AF session, the PCRF shall base the authorization of the requested QoS on the preliminary service information.

- NOTE 2: This scenario may for instance be encountered for a UE terminated IMS session establishment or modification with UE initiated resource reservation, refer to 3GPP TS 29.214 [10]. If the PCRF does not authorize a request for PCC/QoS rules in this scenario, the IMS session setup may fail.
- NOTE 3: During the grace period, the QoS and packet filters requested by the UE need to be authorized even if the user is not allowed to request for resources for services not known to the PCRF or if the requested QCI is not allowed for services not known to the PCRF as it is not clear at this point in time whether the UE resource request belongs to an AF session or to a service not known to the PCRF.

If the preliminary service information is insufficient to construct appropriate PCC rules or no preliminary service information is available, the PCRF shall provide preliminary PCC rules to authorize the UE requested QoS and packet filters. Therefore, the preliminary PCC rules shall contain wildcarded flow description or flow description derived from possible packet filters received as part of the request for PCC/QoS rules. The PCRF may apply a dedicated charging key value to indicate to the charging subsystem that the charging key is preliminary and may be corrected later on.

- NOTE 4: With the dedicated charging key, the PCRF instructs the charging subsystem to recalculate the applicable charge for the time when the dedicated charging key value was applied once the dedicated charging key value is replaced with some other value in a new provisioning of PCC rules. For example, if online charging applies, Session Charging with Unit Reservation (SCUR) can be used .When the charging key changes, the PCEF will return initially reserved credit units and the OCS then can recalculate the consumed credit units applying the rate derived from the new other charging key value and update the user"s credit accordingly.
- NOTE 5: A preliminary PCC rule is a normal PCC rule containing preliminary information.

If the PCRF receives AF service information while the timer-supervised grace period is running, the PCRF shall stop the timer and may derive authorized PCC rules from this service information and update or replace the preliminary PCC rules that were previously provided for the UE requested QoS and packet filters, for instance by choosing service specific QoS parameters and charging keys.

NOTE 6: The dedicated preliminary charging key value that was previously provided by the PCRF instructs the charging subsystem to recalculate the applicable charge when the new service specific charging key is provided. The recalculation covers the time when the previous dedicated charging key value was active. The new service specific charging key is applied from that time onwards.

If the timer expires and the PCRF has not received any AF service information, the PCRF should apply the policy for services not known to the PCRF and may downgrade or revoke the authorization for the preliminary PCC/QoS rules (previously provided for the UE requested QoS and packet filters) in accordance with the policy for services not known to the PCRF. The PCRF should adjust the charging keys within the PCC rules and should downgrade the authorized QoS to the allowed value for the services not known to the PCRF, if required.

For the case where the BBERF requests QoS rules from the PCRF, the PCRF derives the QoS rules from the PCC rules and provisions the QoS rules to the BBERF according to clause 4a.5.2.

### 4.5.2.1 Selecting a PCC rule for Uplink IP packets

If PCC is enabled, the PCEF shall select the applicable PCC rule for each received uplink IP packet within an IP CAN bearer by evaluating the packet against uplink service data flow filters of PCRF-provided or predefined active PCC rules of this IP CAN bearer in the order of the precedence of the PCC rules. When a PCRF-provided PCC rule and a predefined PCC rule have the same precedence, the uplink service data flow filters of the PCRF-provided PCC rule shall be applied first. When a packet matches a service data flow filter, the packet matching process for that packet is completed, and the PCC rule for that filter shall be applied. Uplink IP packets which do not match any PCC rule of the corresponding IP CAN bearer shall be silently discarded.

#### 4.5.2.2 Selecting a PCC rule and IP CAN Bearer for Downlink IP packets

If PCC is enabled, the PCEF shall select a PCC rule for each received downlink IP packet within an IP CAN session by evaluating the packet against downlink service data flow filters of PCRF-provided or predefined active PCC rules of all IP CAN bearers of the IP CAN session in the order of the precedence of the PCC rules. When a PCRF-provided PCC rule and a predefined PCC rule have the same precedence, the downlink service data flow filters of the PCRF-provided PCC rule shall be applied first. When a packet matches a service data flow filter, the packet matching process for that packet is completed, and the PCC rule for that filter shall be applied. The Downlink IP Packet shall be transported within the IP CAN bearer where the selected PCC rule is mapped. Downlink IP packets which do not match any PCC rule of the IP CAN session shall be silently discarded.

#### 4.5.2.3 Gate function

The Gate Function represents a user plane function enabling or disabling the forwarding of service flow packets. A gate is described within a PCC rule. If the PCC rule contains Flow-Information AVP(s) applicable for uplink IP flows, it shall describe a gate for the corresponding uplink IP flows. If the PCC rule contains Flow-Information AVP(s) applicable for downlink IP flows, it shall describe a gate for the corresponding downlink IP flows. The Flow Status AVP of the PCC rule shall describe if the possible uplink and possible downlink gate is opened or closed.

The commands to open or close the gate shall lead to the enabling or disabling of the passage for corresponding IP packets. If the gate is closed all packets of the related IP flows shall be dropped. If the gate is opened the packets of the related IP flows are allowed to be forwarded.

### 4.5.2.4 Policy enforcement for "Authorized QoS" per PCC Rule

The PCRF can provide the authorized QoS for a PCC rule to the PCEF. The Provisioning of authorized QoS per PCC Rule shall be performed using the PCC rule provisioning procedure. For a PCRF-provided PCC rule, the "Authorized QoS" shall be encoded using a QoS-Information AVP within the Charging-Rule-Definition AVP of the PCC rule. If "Authorized QoS" is provided for a PCC rule, the PCEF shall enforce the corresponding policy.

See also Clause 4.5.5.

# 4.5.3 Provisioning of Event Triggers

The PCRF may provide one or several event triggers within one or several Event-Trigger AVP to the PCEF using the PCC rule provision procedure. Event triggers may be used to determine which IP-CAN session modification or specific event causes the PCEF to re-request PCC rules. Although event trigger reporting from PCEF to PCRF can apply for an IP CAN session or bearer depending on the particular event, provisioning of event triggers will be done at session level. The Event-Trigger AVP may be provided in combination with the initial or subsequent PCC rule provisioning.

The PCRF may add new event triggers or remove the already provided ones at each request from the PCEF or upon the unsolicited provision from the PCRF. In order to do so, the PCRF shall provide the new complete list of applicable event triggers including the needed provisioned Event-Trigger AVPs in the CCA or RAR commands.

The PCRF may remove all previously provided event triggers by providing the Event-Trigger AVP set to the value NO\_EVENT\_TRIGGERS. When an Event-Trigger AVP is provided with this value, no other Event-Trigger AVP shall be provided in the CCA or RAR command. Upon reception of an Event-Trigger AVP with this value, the PCEF shall not inform PCRF of any event except for those events that are always reported and do not require provisioning from the PCRF.

If no Event-Trigger AVP is included in a CCA or RAR operation, any previously provisioned event trigger will be still applicable.

There are event triggers that are required to be unconditionally reported from the PCEF to the PCRF as specified in clause 5.3.7 eventhough the PCRF has not provisioned them to the PCEF.

# 4.5.4 Provisioning of charging related information for the IP-CAN session

#### 4.5.4.1 Provisioning of Charging Addresses

In combination with the initial PCC rule provisioning only, the PCRF may provide OFCS and/or OCS addresses within a Charging-Information AVP to the PCEF defining the offline and online charging system addresses respectively. These shall overwrite any predefined addresses at the PCEF. Both primary and secondary addresses for OFCS and/or OCS shall be provided simultaneously. Provisioning OFCS or OCS addresses without PCC rules for offline or online charged service data flows, respectively, shall not be considered as an error since such PCC rules may be provided in later provisioning.

### 4.5.4.2 Provisioning of Default Charging Method

The default charging method indicates what charging method shall be used for every PCC rule where the charging method is omitted. The PCEF may have a pre-configured Default charging method.

Upon the initial interaction with the PCRF, the PCEF shall provide the pre-configured Default charging method if available within the Online AVP and/or Offline AVP embedded directly within the CCR command to the PCRF.

Upon the initial interaction with the PCEF, the PCRF may provide default charging method within the Online AVP or Offline AVP embedded directly within the CCA command to the PCEF. The default charging method provided by the PCRF shall overwrite any predefined default charging method at the PCEF.

### 4.5.4.3 Provisioning of Access Network Charging Identifier

When the Access-Network-Charging-Identifier-Gx AVP is unknown to the PCRF, the PCRF may request the PCEF to provide the Access-Network-Charging-Identifier-Gx AVP associated to dynamic PCC rules. To do so, the PCRF shall provide the Event-Trigger AVP with the value CHARGING\_CORRELATION\_EXCHANGE (28) and the Charging-Correlation-Indicator AVP indicating CHARGING\_IDENTIFIER\_REQUIRED within the Charging-Rule-Install AVP.

If the Event-Trigger AVP with the value CHARGING\_CORRELATION\_EXCHANGE (28) has been provided to the PCEF, the PCEF shall include the access network charging identifier that the PCEF has assigned for the dynamic PCC Rules within the Access-Network-Charging-Identifier-Gx where the Charging-Correlation-Indicator AVP indicated CHARGING\_IDENTIFIER\_REQUIRED.

# 4.5.5 Provisioning and Policy Enforcement of Authorized QoS

#### 4.5.5.0 Overview

The PCRF may provide authorized QoS to the PCEF.

The authorized QoS shall be provisioned within a CCA or RAR Diameter message as QoS-Information AVP. The provisioning of the authorized QoS (which is composed of QCI, ARP and bitrates) is performed from the PCRF to the PCEF. The authorized QoS can refer to a PCC rule, to an IP CAN bearer, to a QCI or to an APN.

- When the authorized QoS applies to an IP CAN bearer, it shall be provisioned outside a Charging-Rule-Definition AVP and it shall also include the Bearer-Identifier AVP to indicate what bearer it applies to.
- When the authorized QoS applies to a PCC rule, it shall be provisioned within the corresponding PCC rule by including the QoS-Information AVP within the Charging-Rule-Definition AVP. The QoS-Information AVP shall not contain a Bearer-Identifier AVP.
- When the authorized QoS applies to QCI, authorised MBR per QCI is supplied. In such a case the authorized QoS shall be provisioned outside a Charging-Rule-Definition AVP at the command level. This case applies only

for IP-CAN types that support non-GBR bearers that have a separate MBR (i.e. 3GPP-GPRS access). Its applicability is specified in annex A.

- When the authorized QoS applies to an APN, authorised APN-Aggregate-Max-Bitrate UL/DL is supplied. In such a case the authorized QoS shall be provisioned outside a Charging-Rule-Definition AVP at command level.
- When the authorized QoS applies to the default EPS bearer it shall be provisioned within the Default-EPS-Bearer-QoS AVP.

Authorized QoS at IP-CAN bearer level is access specific. See Annex A for further details.

The authorized QoS provides appropriate values for the resources to be enforced.

The authorized QoS for a PCC rule is a request for allocating the corresponding resources, and the authorized QoS for a QCI is a request for an upper limit for the MBR that the PCEF assigns to non-GBR bearers with that QCI.

The Provisioning of authorized QoS per PCC rule is a part of PCC rule provisioning procedure.

If the PCEF cannot allocate any of the resources as authorized by the PCRF, the PCEF informs the PCRF and acts as described in Clause 4.5.12 PCC Rule Error handling.

The PCEF is responsible for enforcing the policy based authorization.

QoS authorization information may be dynamically provisioned by the PCRF or it can be a pre-defined PCC rule in the PCEF.

The PCEF shall make sure that the total QoS information of the PCC rules for one IP-CAN bearer does not exceed the authorized QoS information, i.e. the information received from the PCRF.

If the PCRF is unable to make a decision for the response to the CC-Request by the PCEF, the PCRF may reject the request as described in subclause 4.5.1.

#### 4.5.5.0a Provisioning of authorized QoS per IP CAN bearer

The authorized QoS per IP-CAN bearer is used if the bearer binding is performed by the PCRF (as defined in [8]). Provisioning of authorized QoS per IP-CAN bearer is access specific. See Annex A for further details.

#### 4.5.5.1 Policy enforcement for authorized QoS per IP CAN bearer

The PCEF is responsible for enforcing the policy based authorization, i.e. to ensure that the requested QoS is in-line with the "Authorized QoS" per IP CAN Bearer. Policy enforcement of authorized QoS per IP-CAN bearer is access specific. See Annex A for further details.

#### 4.5.5.2 Policy provisioning for authorized QoS per service data flow

The Provisioning of authorized QoS per service data flow is a part of PCC rule provisioning procedure, as described in Clause 4.5.2.

The authorized QoS per service data flow shall be provisioned within the corresponding PCC rule by including the QoS-Information AVP within the Charging-Rule-Definition AVP in the CCA or RAR commands. This QoS-Information AVP shall not contain a Bearer-Identifier AVP.

#### 4.5.5.3 Policy enforcement for authorized QoS per service data flow

If an authorized QoS is defined for a PCC rule, the PCEF shall limit the data rate of the service data flow corresponding to that PCC rule not to exceed the maximum authorized bandwidth for the PCC rule by discarding packets exceeding the limit.

The PCEF shall reserve the resources necessary for the guaranteed bitrate for the PCC rule upon receipt of a PCC rule provisioning including QoS information. For GBR bearers the PCEF should set the bearer's GBR to the sum of the GBRs of all PCC rules that are active/installed and bound to that GBR bearer. For GBR bearers the PCEF should set the bearer's MBR to the sum of the MBRs of all PCC rules that are active/installed and bound to that GBR bearer. For non-GBR bearers, when the IP-CAN type supports non-GBR bearers that have a separate MBR (i.e 3GPP-GPRS), the PCEF

may also set the bearer"s MBR to the sum of the MBRs of all PCC rules that are active and bound to that non-GBR bearer unless that sum exceeds a possibly provisioned authorized QoS per QCI for the bearer's QCI (see Clause 4.5.5.6). If an authorized QoS per QCI has been provisioned for the bearer's QCI, the PCEF should set the bearer"s MBR to the corresponding MBR. The access-specific BS Manager (as included in [8]) within the PCEF receives the authorised access-specific QoS information from the Translation/mapping function. Then the PCEF shall start the needed procedures to ensure that the provisioned resources are according to the authorized values. This may imply that the PCEF needs to request the establishment of new IP CAN bearer(s) or the modification of existing IP CAN bearer(s). If the enforcement is not successful, the PCEF shall inform the PCRF as described in subclause 4.5.5.0.

Upon deactivation or removal of a PCC rule, the PCEF shall free the resources reserved for that PCC rule.

#### 4.5.5.4 Coordination of authorized QoS scopes in mixed mode

Coordination of authorized QoS scopes in mixed mode is access specific. See Annex A for further details.

### 4.5.5.5 Provisioning of authorized QoS per QCI

When the IP-CAN type supports non-GBR bearers that have a separate MBR (i.e. 3GPP-GPRS) the PCRF may provision an authorized QoS per QCI for non-GBR bearer QCI values. The PCRF shall not provision an authorized QoS per QCI for GBR bearer QCI values.

The authorized QoS per QCI shall be provisioned at RAR or CCA command level using the QoS-Information AVP with the QoS-Class-Identifier AVP and the Maximum-Requested-Bandwidth-UL AVP and/or the Maximum-Requested-Bandwidth-DL AVP. The Guaranteed Bitrate values shall not be filled up. Multiple QoS-Information AVPs can be used for assigning authorized QoS for several QCIs with one command. The authorized QoS per QCI may be provisioned before or in connection with the activation of the first PCC rule with a certain QCI. The PCRF may also provision a changed authorized QoS per QCI at any time.

#### 4.5.5.6 Policy enforcement for authorized QoS per QCI

The PCEF can receive an authorized QoS per QCI for non GBR-bearer QCI values for those IP-CAN types that support non-GBR bearers that have a separate MBR (i.e. 3GPP-GPRS). It sets an upper limit for the MBR that the PCEF may assign to a non-GBR bearer with that QCI. If the PCEF receives an authorized QoS per QCI for a non-GBR bearer QCI value, it shall not set a higher MBR for that bearer than the provisioned MBR. The PCEF should assign the authorized MBR per QCI to a non-GBR bearer with that QCI to avoid frequent IP-CAN bearer modifications as PCC rules can be dynamically activated and deactivated.

If multiple IP-CAN bearers within the same IP-CAN session are assigned the same QCI, the authorized MBR per QCI applies independently to each of those IP-CAN bearers.

The access-specific BS Manager (as included in [8]) within the PCEF receives the authorized access-specific QoS information from the Translation/mapping function.

#### 4.5.5.7 Provisioning of authorized QoS per APN

The PCRF may provision the authorized QoS per APN as part of the IP-CAN session establishment procedure and may be modified at any time as long as there is an IP-CAN session active for that APN. The authorized QoS per APN may be modified as part of the IP-CAN session establishment or modification of any of the IP-CAN sessions active for a UE within that APN. The last provided value replaces the old value associated with a certain UE and APN aggregate regardless of which IP-CAN session is modified in case multiple IP-CAN sessions exist for the same APN.

The authorized QoS per APN shall be provisioned at RAR or CCA command level using the QoS-Information AVP including the APN-Aggregate-Max-Bitrate-UL AVP and/or the APN-Aggregate-Max-Bitrate- DL AVP. When APN-Aggregate-Max-Bitrate- DL AVP are provided, the Max-Requested-Bandwidth values, and the Guaranteed Bitrate values shall not be included.

NOTE: The QoS per APN limits the aggregate bit rate of all Non-GBR bearers of the same APN, i.e. the GBR bearers are outside the scope of QoS per APN.

The PCRF may provision the authorized QoS per APN, based on information obtained from the SPR or internal policies.

### 4.5.5.8 Policy enforcement for authorized QoS per APN

The PCEF shall be able to enforce the AMBR per APN.

The PCEF may receive an authorized QoS per APN at IP-CAN session establishment and also at IP-CAN session modification. It sets an upper limit for the bandwidth usage for all the non-GBR bearers for that APN. The PCEF shall limit to that value the aggregated traffic of all SDFs of the same APN that are associated with Non-GBR QCIs.

#### 4.5.5.9 Provisioning of authorized QoS for the Default EPS Bearer

The PCRF may provision the authorized QoS for the default EPS bearer. The authorized QoS may be obtained upon interaction with the SPR.

The default EPS bearer QoS information shall be provisioned at RAR or CCA command level using the Default-EPS-Bearer-QoS AVP including the QoS-Class-Identifier AVP and the Allocation-Retention-Priority AVP. The provided QoS-Class-Identifier AVP shall include a non-GBR corresponding value.

#### 4.5.5.10 Policy enforcement for authorized QoS of the Default EPS Bearer

The PCEF may receive the authorized QoS for the default bearer over Gx interface. The PCEF enforces it which may lead to the upgrade or downgrade of the subscribed default EPS Bearer QoS.

### 4.5.6 Indication of IP-CAN Bearer Termination Implications

This procedure applies to those IP-CAN networks that support multiple bearers. This procedure applies only to dedicated bearers. For 3GPP-GPRS IP-CAN network, see annex A.

If the last IP CAN bearer within an IP CAN session is being terminated, the PCEF shall apply the procedures in clause 4.5.7 to indicate the IP CAN session termination.

When the PCEF detects that a dedicated IP-CAN bearer could not be activated or has been terminated it shall remove the affected PCC rules and send a CCR command to the PCRF with CC-Request-Type AVP set to the value "UPDATE\_REQUEST", including the Charging-Rule-Report AVP specifying the affected PCC rules with the PCC-Rule-Status set to inactive and including the Rule-Failure-Code AVP assigned to the value RESOURCE\_ALLOCATION\_FAILURE (10).

This shall be done whenever one of these conditions applies:

- The PCEF is requested to initiate the deactivation of a bearer,
- PCC rule(s) are removed/deactivated (e.g. due to unsuccessful reservation of resources to satisfy the bearer binding).

NOTE: The PCEF will not initiate the deactivation of the bearer upon reception of the UE-initiated resource modification procedure indicating packet filter deletion. If all the PCC rules associated to a bearer have been deleted as a consequence of the PCRF interaction, the PCEF will initiate the bearer termination procedure towards the IP-CAN network.

The PCRF is not aware that it requests the termination of an IP CAN bearer by removing certain PCC rules. If upon removal of the PCC rules, there are no more PCC rules active in the PCEF for an IP-CAN bearer, the PCEF shall initiate the bearer termination procedure.

Signalling flows for the IP-CAN bearer termination and details of the binding mechanism are presented in 3GPP TS 29.213 [8].

### 4.5.7 Indication of IP-CAN Session Termination

The PCEF shall contact the PCRF when the IP-CAN session is being terminated. The PCEF shall send a CC-Request with CC-Request-Type AVP set to the value "TERMINATION\_REQUEST".

When the PCRF receives the CC-Request, it shall acknowledge this message by sending a CC-Answer to the PCEF.

NOTE: According to DCC procedures, the Diameter Credit Control session is being terminated with this message exchange.

Signalling flows for the IP-CAN session termination are presented in 3GPP TS 29.213 [8].

# 4.5.8 Request of IP-CAN Bearer Termination

This procedure applies to those IP-CAN networks that support multiple bearers. This procedure applies only to dedicated bearers. For 3GPP-GPRS IP-CAN network, see annex A.

As a consequence of the removal of PCC rules initiated by the PCRF, the PCEF may require the termination of an existing bearer. The PCRF may not be aware that it requests the termination of an IP-CAN bearer by removing certain PCC rules.

The PCRF may request the removal of the PCC rules by using the PCC rule provisioning procedures in clause 4.5.2 to remove all PCRF-provisioned PCC rules and deactivate all PCC rules predefined within the PCEF.,The PCRF may either completely remove these PCC rules from the IP CAN session or reinstall them (e.g. by changing the QoS or charging information) within the IP CAN session. When all the PCC rules applied to one bearer have been deleted and/or deactivated, the PCEF will instantly start the bearer termination procedure.

If the selected Bearer Control Mode (BCM) is UE-only, and the PCRF receives a trigger for the removal of all PCC rules from the AF, the following steps apply. In order to avoid race conditions, the PCRF should start a timer to wait for the UE-initiated resource release message. If a UE-initiated resource release is performed before timer expiry, the PCRF will receive an Indication of IP-CAN Bearer Termination Implications according to Clause 4.5.6 and shall then not perform the removal of the PCC rules. Otherwise, if the timer expires, the PCRF shall remove/deactivate the affected PCC rules that have been previously installed/activated.

If the selected BCM is UE-only, and the PCRF decides to remove one or more PCC rules due to an internal trigger or trigger from the SPR, the PCRF shall instantly remove/deactivate the affected PCC rules that have been previously installed/activated.

If the selected BCM is UE/NW, and the PCRF removes/deactivates at the PCEF, all PCC rules bound to an IP CAN bearer (due to any trigger), the PCEF shall instantly start the procedures to terminate the related IP-CAN bearer.

If no more PCC rules are applied to an IP CAN bearer, the PCEF shall apply IP CAN specific procedures to terminate the IP CAN bearer, if such procedures exist for this IP CAN type. Furthermore, the PCEF shall apply the indication of IP CAN Bearer Termination procedure in clause 4.5.6.

# 4.5.9 Request of IP-CAN Session Termination

If the PCRF decides to terminate an IP CAN session due to an internal trigger or trigger from the SPR, the PCRF shall send an RAR command including the Session-Release-Cause AVP to the PCEF. The PCEF shall acknowledge the command by sending an RAA command to the PCRF and instantly remove/deactivate all the PCC rules that have been previously installed or activated on that IP-CAN session.

The PCEF shall apply IP CAN specific procedures to terminate the IP CAN session. Furthermore, the PCEF shall apply the indication of IP CAN Session Termination procedure in clause 4.5.7.

See Annex A for 3GPP-GPRS access type.

### 4.5.10 Bearer Control Mode Selection

The PCEF may indicate, via the Gx reference point, a request for Bearer Control Mode (BCM) selection at IP-CAN session establishment or IP-CAN session modification (e.g. as a consequence of an SGSN change). It will be done using the PCC rule request procedure.

NOTE: For the cases where Gxx is deployed in the network, the Bearer Control Mode selection may occur either in the Gxx reference point or Gx reference point, depending on the IP-CAN type. See access specific annexes.

When applicable for the IP-CAN type, if information about the support of network-initiated procedures is available, the PCEF shall supply at IP-CAN Session Establishment, the Network-Request-Support AVP in the CC-Request with a CC-Request-Type AVP set to the value "INITIAL\_REQUEST". At IP-CAN Session Modification, the PCEF shall

supply, if available, the Network-Request-Support AVP in the CC-Request with a CC-Request-Type AVP set to the value "UPDATE\_REQUEST". The Network-Request-Support AVP indicates the access network support of the network requested bearer control.

The PCRF derives the selected Bearer-Control-Mode AVP based on the received Network-Request-Support AVP, access network information, subscriber information and operator policy. If the selected bearer control mode is UE\_NW, the PCRF shall decide what mode (UE or NW) shall apply for every PCC rule.

NOTE: For operator-controlled services, the UE and the PCRF may be provisioned with information indicating which mode is to be used.

When applicable for the IP-CAN type, the selected Bearer-Control-Mode AVP shall be provided to the PCEF using the PCC Rules provision procedure at IP-CAN session establishment. The selected value will be applicable for the whole IP-CAN session.

When the bearer binding function is changed from the BBERF to the PCEF, the PCEF may indicate, via the Gx reference point, a request for Bearer Control Mode (BCM) selection at IP-CAN session modification as described above.

NOTE: The bearer binding function can be changed from the BBERF to the PCEF when the UE moves from a case 2a) system or a case 2b) system to a case 1) system (see 3GPP TS 29.213 [8]).

# 4.5.11 Provisioning of Event Report Indication

For the cases where Gxa and/or Gxc are deployed in the network, the PCEF may indicate the PCRF to be informed about specific changes occurred in the access network. In this case, the PCRF shall subscribe to the appropriate event triggers in the BBERF according to clause 4a.5.8. After receiving the reply of the event subscription from the BBERF, the PCRF shall send the event related information to the PCEF by using a RAR command. The Event Report concept is defined in 3GPP TS 23.203 [7] clause 3.1.

When PCRF is notified that an event is triggered in the BBERF, if the PCEF has previously requested to be informed of the specific event, the PCRF shall notify the PCEF about the event occurred together with additional related information. This notification will be done by using the Event-Report-Indication AVP. There may be neither PCC Rules nor Event Triggers in this message.

# 4.5.12 PCC Rule Error Handling

If the installation/activation of one or more PCC rules fails, the PCEF shall include one or more Charging-Rule-Report AVP(s) in either a CCR or an RAA command as described below for the affected PCC rules. Within each Charging-Rule-Report AVP, the PCEF shall identify the failed PCC rule(s) by including the Charging-Rule-Name AVP(s) or Charging-Rule-Base-Name AVP(s), shall identify the failed reason code by including a Rule-Failure-Code AVP, and shall include the PCC-Rule-Status AVP as described below:

- If the installation/activation of one or more PCC rules fails using a PUSH mode (i.e., the PCRF installs/activates a rule using RAR command), the PCEF shall communicate the failure to the PCRF in the RAA response to the RAR if the validation of the PCC Rule was unsuccessful or in a CCR command if the resource allocation for the PCC Rule was unsuccessful.
- If the installation/activation of one or more PCC rules fails using a PULL mode (i.e., the PCRF installs/activates a rule using a CCA command) the PCEF shall send the PCRF a new CCR command and include the Rule-Failure-Code AVP.

If the installation/activation of one or more new PCC rules (i.e., rules which were not previously successfully installed) fails, the PCEF shall set the PCC-Rule-Status to INACTIVE for both the PUSH and the PULL modes.

If the modification of a currently active PCC rule using PUSH mode fails, the PCEF shall retain the existing PCC rule as active without any modification unless the reason for the failure has an impact also on the existing PCC rule. The PCEF shall report the modification failure to the PCRF using the RAA command when the validation of the PCC Rule installation was unsuccessful or using the CCR command when the resource allocation for the corresponding PCC Rule was unsuccessful.

If the modification of a currently active PCC rule using PULL mode fails, the PCEF shall retain the existing PCC rule as active without any modification unless the reason for the failure has an impact also on the existing PCC rule. The PCEF shall report the modification failure to the PCRF using the CCR command.

Depending on the value of the Rule-Failure-Code for PULL and PUSH mode, the PCRF may decide whether retaining of the old PCC rule, re-installation, modification, removal of the PCC rule or any other action applies. If a PCC rule was successfully installed/activated, but can no longer be enforced by the PCEF, the PCEF shall send the PCRF a new CCR command and include a Charging-Rule-Report AVP. The PCEF shall include the Rule-Failure-Code AVP within the Charging-Rule-Report AVP and shall set the PCC-Rule-Status to INACTIVE.

# 4.5.13 Time of the day procedures

PCEF shall be able to perform PCC rule request as instructed by the PCRF. Revalidation-Time when set by the PCRF, shall cause the PCEF to trigger a PCRF interaction to request PCC rules from the PCRF for an established IP CAN session. The PCEF shall stop the timer once the PCEF triggers an REVALIDATION\_TIMEOUT event.

PCRF shall be able to provide a new value for the revalidation timeout by including Revalidation-Time in CCA or RAR

PCRF shall be able to stop the revalidation timer by disabling the REVALIDATION TIMEOUT event trigger.

If Rule-Activation-Time is specified, then the PCEF shall set the PCC rule active after that time.

If Rule-Deactivation-Time is specified, then the PCEF shall set the PCC rule to be inactive after that time.

PCC Rule Activation or Deactivation will not generate any CCR commands with Charging-Rule-Report since PCRF is already aware of the state of the rules.

If Rule-Activation-Time or Rule-Deactivation-Time is specified in the Charging-Rule-Install then it will replace the previously set values for the specified PCC rules.

The PCC rule shall be inactive when the rule is installed.

The 3GPP-MS-TimeZone AVP, if available, may be used by the PCRF to derive the Rule-Activation-Time and Rule-Deactivation-Time.

#### 4.5.14 Trace activation/deactivation

Trace activation/deactivation at the P-GW takes place via the PCRF and is 3GPP-EPS access specific. See Annex B for further information.

# 4a Gxx reference points

### 4a.1 Overview

The Gxx reference point is located between the Policy and Charging Rules Function (PCRF) and the Bearer Binding and Event Reporting Function (BBERF). Gxc applies when the BBERF is located in the S-GW and Gxa applies when the BBERF is located in a trusted non-3GPP access. The Gxx reference point is used for:

- Provisioning, update and removal of QoS rules from the PCRF to the BBERF
- Transmission of traffic plane events from the BBERF to the PCRF.

The stage 2 level requirements for the Gxx reference point are defined in 3GPP TS 23.203 [7] and 3GPP TS 23.402 [23].

Signalling flows related to Rx, Gx and Gxx interfaces are specified in 3GPP TS 29.213 [8].

Gxx reference point does not apply for 3GPP-GPRS Access Type.

### 4a.2 Gxx Reference model

The Gxx reference point is defined between the PCRF and the BBERF. The BBERF is located in the AN-Gateway. The AN-Gateway is the S-GW when Gxc applies and it is the trusted non-3GPP access gateway when Gxa applies. The relationships between the different functional entities involved are depicted in figure 4a.2.1

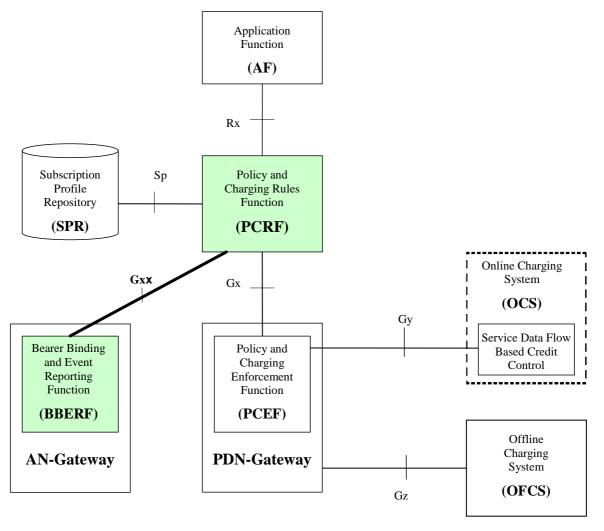


Figure 4a.2.1: Gxx reference point at the Policy and Charging Control (PCC) architecture

NOTE: The details associated with the Sp reference point are not specified in this Release. The SPR"s relation to existing subscriber databases is not specified in this Release.

# 4a.3 Quality of Service Control Rules

# 4a.3.1 Quality of Service Control Rule Definition

The purpose of the Quality of Service Control rule (QoS rule) for the BBERF is to:

- Detect a packet belonging to a service data flow.
  - The service data flow filters within the QoS rule are used for the selection of downlink IP CAN bearers.
  - The service data flow filters within the QoS rule are used for the enforcement that uplink IP flows are transported in the correct IP CAN bearer.
- Identify the service the service data flow contributes to.

For an IP-CAN session, the QoS rules are derived from the PCC rules. The QoS rule shall contain the same service data flow template, precedence and QoS information as the corresponding PCC rule. For case 2a (as defined in [8]), the QoS rules that are derived from a PCC rule shall contain the applicable tunnelling header information.

NOTE: During the course of a BBERF relocation procedure, the QoS rules in the non-primary BBERF might not be consistent with the PCC rules in the PCEF.

For case 2a (as defined in [8]) there can be also QoS rules that do not apply to the IP-CAN session and that are local to the access system, thus not having any corresponding PCC rule. These QoS rules shall not have any associated tunnelling header information.

The BBERF shall select a QoS rule for each received packet by evaluating received packets against in this order:

- if present, the tunnelling header information
- the service data flow filters of QoS rules, associated with the matching tunnelling header information, in their order of the precedence.
- service data flows filters of QoS rules not associated with any tunnelling header info.

When a packet matches a service data flow filter, the packet matching process for that packet is completed, and the QoS rule for that filter shall be applied.

A QoS rule consists of:

- a rule name;
- service data flow filter(s);
- precedence;
- QoS parameters;

The rule name shall be used to reference a QoS rule in the communication between the BBERF and the PCRF.

The service flow filter(s) shall be used to select the traffic for which the rule applies.

The QoS information includes the QoS class identifier (authorized QoS class for the service data flow), the ARP and authorized bitrates for uplink and downlink.

For different QoS rules with overlapping service data flow filter, the precedence of the rule determines which of these rules is applicable.

# 4a.3.2 Operations on QoS Rules

The following operations are available:

- Installation: to provision a QoS rule that has not been already provisioned.
- Modification: to modify a QoS rule already installed.
- Removal: to remove a QoS rule already installed.

The procedures to perform these operations are further described in clause 4a.5.2.

### 4a.4 Functional elements

#### 4a.4.1 PCRF

The PCRF has been already specified in clause 4.4.1. Particularities for the Gxx reference point are specified in this clause.

The PCRF shall provision QoS Rules to the BBERF via the Gxx reference point.

The PCRF shall provide QoS rules with identical service data flow templates as provided to the PCEF in the PCC rules. If the service data flow is tunnelled at the BBERF, the PCRF shall provide the BBERF with mobility protocol tunnelling header information received from the PCEF to enable the service data flow detection in the mobility tunnel at the BBERF

The PCRF QoS Rule decisions may be based on one or more of the following:

- Information obtained from the AF via the Rx reference point, e.g. the session, media and subscriber related information.
- Information obtained from the PCEF via the Gx reference point, e.g. IP-CAN bearer attributes, request type and subscriber related information.
- Information obtained from the SPR via the Sp reference point, e.g. subscriber and service related data.
- Information obtained from the BBERF via the Gxx reference point.

The PCRF shall inform the BBERF through the use of QoS rules on the treatment of each service data flow that is under PCC control, in accordance with the PCRF policy decision(s).

Upon subscription to loss of AF signalling bearer notifications by the AF, the PCRF shall request to BBERF to be notified of the loss of resources associated to the QoS Rules corresponding with AF Signalling IP Flows, if this has not been requested previously to the BBERF. In this case, PCRF will not subscribe to this event in the PCEF.

The PCRF shall, based on information reported from BBERF and PCEF, determine the Gx session(s) that shall be linked with a Gateway Control session.

#### 4a.4.2 BBERF

The BBERF (Bearer Binding and Event Reporting Function) is a functional element located in the S-GW when Gxc applies and in a trusted non-3GPP access when Gxa applies. It provides control over the user plane traffic handling and encompasses the following functionalities:

- Bearer binding: For a service data flow that is under QoS control, the Bearer Binding Function (BBF) within BBERF shall ensure that the service data flow is carried over the bearer with the appropriate QoS class. The ARP, GBR, MBR and QCI are used by the BBERF in the same way as in the PCEF for resource reservation.
- Uplink bearer binding verification.
- Event reporting: The BBERF shall report events to the PCRF based on the event triggers installed by the PCRF.
- Service data flow detection for tunnelled and untunnelled SDFs: The BBERF uses service data flow filters received from the PCRF for service data flow detection.
- Service data flow detection for tunnelled SDFs: For the selection of the service data flow filters to apply the BBERF shall use a match with the tunnelling associated tunnelling header information received from the PCRF as a prerequisite.

If requested by the PCRF, the BBERF shall report to the PCRF when the status of the related service data flow changes.

# 4a.5 PCC procedures over Gxx reference points

# 4a.5.1 Gateway control and QoS Rules Request

The BBERF shall indicate, via the Gxx reference point, a request for QoS rules in the following instances:

1) At Gateway Control Session Establishment:

The BBERF shall send a CCR command with the CC-Request-Type AVP set to the value "INITIAL\_REQUEST". The CCR command shall include the IMSI within the Subscription-Id AVP and the access network gateway address within the AN-GW-Address AVP. If available and applicable, the BBERF shall supply one or more of the following additional parameters to allow the PCRF to identify the rules to be applied: the type of IP-CAN within the IP-CAN-Type AVP, the type of the radio access technology within the RAT-Type AVP, the PDN information

within the Called-Station-ID AVP, the PLMN id within the 3GPP-SGSN-MCC-MNC AVP, the UE IPv4 address within the Framed-IP-Address AVP and/or the UE IPv6 prefix within the Framed-IPv6-Prefix AVP, information about the user equipment within User-Equipment-Info AVP, QoS information within QoS-Information-AVP, user location information within the 3GPP-User-Location-Info AVP or 3GPP2-BSID AVP, the access network gateway address, and the UE time zone information within 3GPP-MS-TimeZone AVP. Furthermore, if applicable for the IP-CAN type, the BBERF may indicate the support of network-initiated bearer request procedures by supplying the Network-Request-Support AVP. The BBERF shall also send the APN-AMBR if available using the APN-Aggregate-Max-Bitrate-DL/UL AVPs.

For case 2b, the BBERF may provide the Session-Linking-Indicator AVP to indicate whether the PCRF shall perform the linking of the new Gateway Control Session with an existing Gx session immediately or not.

For IP-CAN types that support multiple IP-CAN bearers, the BBERF may provide the Default-EPS-Bearer-QoS AVP including the ARP and QCI values corresponding to the Default EPS Bearer QoS.

#### 2) At Gateway Control Session Modification:

The BBERF shall send a CC-Request with CC-Request-Type AVP set to the value "UPDATE\_REQUEST". For a Gateway Control and QoS Rules request where an existing IP-CAN resource is modified, the BBERF shall supply within the QoS rule request the specific event which caused such request (within the Event-Trigger AVP) and any previously provisioned QoS rule(s) affected by the gateway control and QoS Rules request. The affected QoS Rules and their status shall be supplied to the PCRF within the QoS-Rule-Report AVP.

In the case that the UE initiates a resource modification procedure, the BBERF shall include within the CC-Request the Event-Trigger AVP set to RESOURCE\_MODIFICATION\_REQUEST and shall include the Packet-Filter-Operation AVP set as follows:

- When the UE requests to allocate new resources the BBERF shall set the Packet-Filter-Operation AVP to "ADDITION", and shall include within the CC-Request a Packet-Filter-Information AVP for each packet filter requested by the UE and the QoS-Information AVP to indicate the requested QoS for the affected packet filters. Each Packet-Filter-Information AVP shall include the packet filter precedence information within the Precedence AVP and the Packet-Filter-Content AVP set to the value of the packet filter provided by the UE. If the UE has specified a reference to an existing packet filter, the BBERF shall include an additional Packet-Filter-Information AVP with only the Packet-Filter-Identifier AVP, set to the value for the referred existing filter. If the QoS rule is generated for a GBR QCI, the PCRF shall update the existing QoS rule by adding the new packet filter(s).
- When the UE requests to modify existing resources the BBERF shall set the Packet-Filter-Operation AVP to "MODIFICATION", and shall include within the CC-Request a Packet-Filter-Information AVP for each affected packet filter. A packet filter is affected by the modification if QoS associated with it is modified or if its filter value or precedence is modified. If the UE request includes modified QoS information the BBERF shall also include the QoS-Information AVP within the CC-Request to indicate the updated QoS for the affected packet filters. Each Packet-Filter-Information AVP shall include a packet filter identifier as provided by the PCRF in the QoS rule within the Packet-Filter-Identifier AVP identifying the previously requested packet filter being modified and, if the precedence value is changed, shall include packet filter precedence information within the Precedence AVP. For each packet filter that the UE has requested to modify the filter value (if any), the BBERF shall provide the Packet-Filter-Content AVP set to the value of the updated packet filter provided by the UE.
- When the UE requests to delete resources the BBERF shall set the Packet-Filter-Operation AVP to "DELETION", and shall include within the CC-Request a Packet-Filter-Information AVP for each packet filter deleted by the UE. Each Packet-Filter-Information AVP shall include a packet filter identifier as provided by the PCRF within the QoS rule within the Packet-Filter-Identifier AVP identifying the previously requested packet filter being deleted. If the deletion of the packet filters changes the QoS associated with the resource, the BBERF shall include the QoS-Information AVP to indicate the QoS associated with the deleted packet filters to allow the PCRF to modify the QoS accordingly.

QoS rules can also be requested as a consequence of a failure in the QoS rule installation or enforcement without requiring an Event-Trigger. See clause 4a.5.4.

If the PCRF is, due to incomplete, erroneous or missing information (e.g. subscription related information not available or authorized QoS exceeding the subscribed bandwidth) not able to provision a policy decision as response to the request for QoS Rules by the BBERF, the PCRF may reject the request using a CC Answer with the Gx experimental result code DIAMETER\_ERROR\_INITIAL\_PARAMETERS (5140). If the BBERF receives a CC Answer with this

code, the BBERF shall reject the access network specific request that has resulted in this gateway control and QoS Rules request.

If the PCRF detects that the packet filters in the request for new QoS rules by the BBERF is covered by the packet filters of outstanding PCC/QoS rules that the PCRF is provisioning to the PCEF/BBERF, the PCRF may reject the request using a CC-Answer with the Gx experimental result code DIAMETER\_ERROR\_CONFLICTING\_REQUEST (5147). If the BBERF receives a CC-Answer with this code, the BBERF shall reject the modification that initiated the CC-Request.

# 4a.5.2 Gateway control and QoS Rules Provision

#### 4a.5.2.1 Overview

The PCRF may decide to operate on QoS Rules without obtaining a request from the BBERF, e.g. in response to information provided to the PCRF via the Rx reference point, or in response to an internal trigger within the PCRF, or from a trigger by the SPR. To operate on QoS Rules without a request from the BBERF, the PCRF shall include these QoS Rules in an RA-Request message within either the QoS-Rule-Install AVP or the QoS-Rule-Remove AVP.

The BBERF shall reply with an RA-Answer. If the corresponding IP-CAN resource cannot be established or modified to satisfy the bearer binding, then the BBERF shall reject the activation of a QoS rule using the Gxx experimental result code DIAMETER\_BEARER\_EVENT and a proper Event-Trigger value. Depending on the cause, the PCRF can decide if re-installation, modification, removal of QoS Rules or any other action apply.

The PCRF shall indicate, via the Gxx reference point, QoS rules to be applied at the BBERF. This may be using one of the following procedures:

- PULL procedure (Provisioning solicited by the BBERF): In response to a request for QoS rules being made by the BBERF, as described in the preceding section, the PCRF shall provision QoS rules in the CC-Answer; or
- PUSH procedure (Unsolicited provisioning): The PCRF may decide to provision QoS rules without obtaining a request from the BBERF, e.g. in response to information provided to the PCRF via the Rx reference point, or in response to an internal trigger within the PCRF, or from a trigger by the SPR. To provision QoS rules without a request from the BBERF, the PCRF shall include these QoS rules in an RA-Request message.

For each request from the BBERF or upon the unsolicited provision the PCRF shall provision zero or more QoS rules. The PCRF may perform an operation on a single QoS rule by one of the following means:

- To install or modify a PCRF-provisioned QoS rule, the PCRF shall provision a corresponding QoS-Rule-Definition AVP within a QoS-Rule-Install AVP.
- To remove a QoS rule which has previously been provisioned by the PCRF, the PCRF shall provision the name of this rule as value of a QoS-Rule-Name AVP within a QoS-Rule-Remove AVP.

The PCRF may combine multiple of the above QoS rule operations in a single CC-Answer command or RA-Request command.

To install a new or modify an already installed PCRF defined QoS rule, the QoS-Rule-Definition AVP shall be used. If a QoS rule with the same rule name, as supplied in the QoS-Rule-Name AVP within the QoS-Rule-Definition AVP, already exists at the BBERF, the new QoS rule shall update the currently installed rule. If the existing QoS rule already has attributes also included in the new QoS rule definition, the existing attributes shall be overwritten. Any attribute in the existing QoS rule not included in the new QoS rule definition shall remain valid.

In case 2a, if the PCRF has received the access network charging identifier information within Access-Network-Charging-Identifier-Gx AVP from the PCEF, the PCRF shall include the Access-Network-Charging-Identifier-Value AVP within the QoS-Rule-Install AVP to inform the BBERF about the charging identifier information for the related QoS rules. The charging identifier information is used by the BBERF for charging correlation.

The PCRF may request the BBERF to confirm that the resources associated to a QoS rule are successfully allocated. To do so the PCRF shall provide the Event-Trigger AVP with the value SUCCESSFUL\_RESOURCE\_ALLOCATION (22). In addition the PCRF shall install the rules that need resource allocation confirmation by including the Resource-Allocation-Notification AVP with the value ENABLE\_NOTIFICATION within the corresponding Charging-Rule-Install AVP. If a Charging-Rule-Install AVP does not include the Resource-Allocation-Notification AVP, the resource allocation shall not be notified by the BBERF even if this AVP was present in previous installations of the same rule.

NOTE: The BBERF reporting the successful installation of QoS rules using RAA command means that the QoS rules are installed but the bearer binding or QoS resource reservation may not yet be completed, see 3GPP TS 29.213 [8]. The BBERF informs the PCRF about the successful resource reservation only if the PCRF has provided the Event-Trigger AVP indicating SUCCESSFUL\_RESOURCE\_ALLOCATION.

If the provisioning of QoS rules fails or provisioning of QoS rules succeed and then QoS resource reservation failed, the BBERF informs the PCRF as described in Clause 4a.5.4 QoS Rule Error Handling. Depending on the cause, PCRF can decide if re-installation, modification, removal of QoS rules or any other action apply.

If the PCRF is unable to create a QoS rule for the response to the CC Request by the PCEF, the PCRF may reject the request as described in subclause 4a5.1.

# 4a.5.3 Gateway Control Session Termination

The BBERF shall contact the PCRF when the gateway control session is being terminated (e.g. detach). The BBERF shall send a CC-Request with CC-Request-Type AVP set to the value "TERMINATION\_REQUEST".

When the PCRF receives the CC-Request, it shall acknowledge this message by sending a CC-Answer to the BBERF.

# 4a.5.4 Request of Gateway Control Session Termination

The PCRF may request the termination of a gateway control session.

If the PCRF decides to terminate a gateway control session due to an internal trigger or trigger from the SPR, the PCRF shall send an RAR command including the Session-Release-Cause AVP to the BBERF. When the BBERF receives the RAR Command, it shall acknowledge the command by sending an RAA command to the PCRF and instantly remove all the QoS rules that have been previously installed on that gateway control session. And then the BBERF shall apply the gateway control session termination procedure in Clause 4a.5.3.

# 4a.5.5 QoS Control Rule error handling

The same error handling behaviour as defined in clause 4.5.12 shall apply for QoS control rules,. However, QoS-Rule-Report AVP shall be used to report the affected QoS rules instead of Charging-Rule-Report AVP.

# 4a.5.6 Gateway Control session to Gx session linking

For the cases where Gxx is deployed in the network, the PCRF shall determine at IP-CAN session establishment, which open Gateway Control session applies to the new established IP-CAN session.

If the already established Gateway Control session for that subscriber is not related with a PDN identifier (i.e. the Called-Station-Id AVP was not received at Gateway Control Session Establishment), the PCRF shall determine that the IP-CAN session being established corresponds to that Gateway Control Session if the following conditions are fulfilled:

- The CoA-IP-Address AVP received in the IP-CAN session establishment matches the Framed-IP-Address or Framed-IPv6-Prefix received during the Gateway Control Session Establishment and
- Optionally, the Subscription-Id AVP received in the IP-CAN session establishment matches the Subscription-Id AVP received during the Gateway Control Session Establishment

In this case, the PCRF may have more than one IP-CAN Gx session linked to the Gateway Control session.

If the already established Gateway Control session for that subscriber is related with a PDN identifier (i.e. the Called-Station-Id AVP was received during the Gateway Control Session Establishment), the PCRF shall determine that the IP-CAN session being established corresponds to that Gateway Control Session if the following conditions are fulfilled:

- The Called-Station-Id AVP received in the IP-CAN session establishment matches the Called-Station-Id AVP received during the Gateway Control Session Establishment and
- The Subscription-Id AVP received in the IP-CAN session establishment matches the Subscription-Id AVP received during the Gateway Control Session Establishment

In this case, the PCRF shall have only one IP-CAN Gx session linked to the Gateway Control session.

Upon reception of a Gateway Control Session Establishment where there are already active Gx sessions for that UE in the PCRF (i.e. BBERF relocation and BBERF pre-registration), the PCRF may be able to determine the Gx session(s) that apply to the new established Gateway Control session as follows:

- If the new Gateway Control session for that subscriber is not related with a PDN identifier (i.e. the Called-Station-Id AVP was not received at Gateway Control Session Establishment), the PCRF shall determine the Gx session(s) that correspond to that Gateway Control Session upon reception of IP-CAN session modification. In this case, the same conditions as for the IP-CAN session establishment must be fulfilled.
- If the new Gateway Control session for that subscriber is related with a PDN identifier (i.e. the Called-Station-Id AVP is received) the PCRF shall check the Session-Linking-Indicator AVP. If it is not received, or it indicates SESSION\_LINKING\_IMMEDIATE the PCRF shall determine the Gx session that correspond to the Gateway Control Session if at least two of the following conditions are fulfilled:
  - The Called-Station-Id AVP is received in the Gateway Control Session Establishment and it matches the APN of the Gx session and
  - The Subscription-Id AVP received in the Gateway Control Session Establishment matches the Subscription-Id for the IP-CAN session(s) and
  - If received, the Framed-IP-Address AVP and/or Framed-IPv6-Prefix AVP included in the Gateway Control Session Establishment matches the Framed-IP-Address AVP and/or Framed-IPv6-Prefix AVP, of the Gx session. If both Framed-IP-Address AVP and Framed-IPv6-Prefix AVP are present in the Gateway Control Session Establishment, both of them must also be present in the Gx session.

NOTE: The Subscription-Id AVP used for the session linking may be in the form IMSI or IMSI based NAI as defined in 3GPP TS 23.003 [25].

In this case, the PCRF shall link the Gateway Control Session to the Gx session.

When the Session-Linking-Indicator AVP is received and indicates SESSION\_LINKING\_DEFERRED, the PCRF shall keep the new Gateway Control Session pending and shall defer linking until an IP-CAN Session Establishment or Modification is received including the Subscription-Id AVP, Called-Station-Id AVP and IP-CAN-Type AVP with the same values as those received during the Gateway Control Session establishment.

# 4a.5.7 Multiple BBF support

This procedure takes place during the handover situations where one or more BBF can be part of a pre-registration procedure. The two BBFs can be located in two separate BBERFs, or one BBF is located in the PCEF and the other one in a BBERF.

The PCRF, based on IP-CAN type information received from the BBERF and PCEF, shall identify the BBERF as primary or non-primary.

Upon receiving a Gateway Control Session Establishment request from a new BBERF and if the PCRF identifies multiple Gateway Control sessions involved for a particular IP-CAN session (i.e. multiple BBERF connections during handovers) the PCRF shall carry out the following procedures:

- The PCRF shall identify the Gateway Control session that reported the same IP-CAN type as reported by PCEF and classify the BBERF that initiated that Gateway Control session as "primary".
- In the case where more that one Gateway Control sessions reported the same IP-CAN type as reported by PCEF the PCRF shall classify the BBERF that initiated the last Gateway Control session as "primary".
- The remaining BBERF connections shall be classified by the PCRF as "non-primary".

Additionally, the PCRF may update the PCC rules, derive corresponding QoS rules and provide the updated QoS rules to the new BBERF to accommodate the capabilities of the target access network (e.g. based on RAT and IP-CAN types).

During the Gateway Control and QoS Rule Request, the PCRF shall act as follows with regards to the Gxx reference point:

- In the response to a CCR command with the CC-Request-Type AVP set to the value "INITIAL\_REQUEST", if the BCM selected by the PCRF for that BBERF (primary/non-primary) indicates UE\_NW, the PCRF shall

provision the applicable active QoS rules for the linked IP-CAN session in the QoS-Rule-Install AVP in the CC-Answer command. In the case of non-primary BBERF, only those that do not require any modification for the active PCC rules will be provided.

- In the response of a CCR command with the CC-Request-Type set to the value "INITIAL\_REQUEST", if the BCM selected by the PCRF for that BBERF (primary/non-primary) that initiated the Gateway Control session indicates UE\_ONLY, the PCRF shall only include QoS rules applicable to the default bearer in the CC-Answer command.
- In the response to a CCR command with the CC-Request-Type set to the value "UPDATE\_REQUEST" initiated by a BBERF that the PCRF has classified as non-primary, indicating UE-initiated resource modification request as described in clause 4a.5.1, the PCRF shall create the QoS rules based on the traffic mapping information received in the request and check whether there are aligned PCC rules installed in the PCEF. If the aligned PCC rules active in the PCEF require no modification, the PCRF shall provision the QoS rules within the QoS-Rule-Install AVP to the non-primary BBERF that created the request. Otherwise, the PCRF shall reject the request using the Gxx experimental result code DIAMETER ERROR TRAFFIC MAPPING INFO REJECTED.
- In the response to a CCR command with the CC-Request-Type set to the value "UPDATE\_REQUEST" initiated by a BBERF including any other event trigger within the Event-Trigger AVP, the PCRF shall provision/modify/remove the applicable QoS rules in the CC-Answer command when the BBERF is selected as primary. Otherwise, only QoS rules with aligned active PCC rules will be provided.

NOTE: The PCRF operates on the PCC rules towards the PCEF when the CCR command was received from a primary BBERF.

When the PCRF receives a CCR command with the CC-Request-Type set to the value "TERMINATION\_REQUEST" initiated by a BBERF, the PCRF shall apply the procedure described in clause 4a.5.3.

For unsolicited provisioning of QoS rules, the PCRF shall provision the applicable QoS rules (those that are Nw-init) to those BBERFs where the Bearer Control Mode is UE NW.

For the case where the primary BBERF rejects the installation of one or more QoS rule(s) in a RA-Answer command, the PCRF shall remove the impacted QoS rules from all the non-primary BBERFs in a RAR message including the removed QoS rules in the QoS-Rule-Remove AVP. If a non-primary BBERF rejects the installation of one or more QoS rules the PCRF shall not take any action towards the PCEF and BBERFs regarding the rejected rules.

If a primary BBERF reported the failure in a new CC-Request command, the PCRF shall remove the impacted QoS rules in the CC-Answer command and shall initiate a RA-Request command towards all the non-primary BBERFs including the removed QoS rules in the QoS-Rule-Remove AVP. If the BBERF that reported the failure is a non-primary BBERF, the PCRF shall acknowledge the Diameter CCR with a CCA command and shall not take further action towards the PCEF and BBERFs regarding the failed rules.

Upon reception of a CCR command over the Gx interface indicating "UPDATE\_REQUEST" with Event-Trigger AVP value indicating IP-CAN\_CHANGE and AN\_GW\_CHANGE, the PCRF shall reclassify the BBERFs based on the classification procedures described above. After re-classification of the BBERFs, the PCRF shall perform necessary update to the QoS rules in the new primary BBERF based on the status of the PCC rules and the Bearer Control Mode supported.

When the PCEF subscribes to events by using the Event-Report-Indication AVP, the PCRF shall provision those events only in the primary BBERF.

# 4a.5.8 Provisioning of Event Triggers

The PCRF may provide one or several event triggers within one or several Event-Trigger AVP to the BBERF using the Gateway Control and QoS rule provision procedure. Event triggers may be used to determine which specific event causes the BBERF to re-request QoS rules. Provisioning of event triggers will be done at Gateway Control session level. The Event-Trigger AVP may be provided either in combination with the initial or subsequent QoS rule provisioning.

The PCEF may request the PCRF to be informed about specific changes occurred in the access network as indicated in clause 4.5.11. In this case, the PCRF shall additionally subscribe to the corresponding event triggers at the BBERF.

The PCRF may add new event triggers or remove the already provided ones at each request from the BBERF or upon the unsolicited provision from the PCRF. In order to do so, the PCRF shall provide the new complete list of applicable

event triggers related to the Gateway Control session including the needed provisioned Event-Trigger AVPs in the CCA or RAR commands.

The BBERF shall include the initial information related to the event trigger that has been provisioned in the Event-Trigger AVP in the response to the Gateway Control and QoS rule provisioning procedure. The initial information related to the event trigger is included within a RAA command.

The PCRF may remove all previously provided event triggers by providing the Event-Trigger AVP set to the value NO\_EVENT\_TRIGGERS. When an Event-Trigger AVP is provided with this value, no other Event-Trigger AVP shall be provided in the CCA or RAR command. Upon reception of an Event-Trigger AVP with this value, the BBERF shall not inform PCRF of any event that requires to be provisioned from the PCRF except for those events that are always reported and do not require provisioning from the PCRF.

If no Event-Trigger AVP is included in a CCA or RAR operation, any previously provisioned event trigger will be still applicable.

#### 4a.5.9 Bearer Control Mode Selection

When bearer binding is performed at the BBERF, the BBERF may indicate, via the Gxx reference point, a request for Bearer Control Mode (BCM) selection at Gateway Control session establishment. It will be done using the Gateway Control and QoS rule request procedure.

When applicable for the IP-CAN type, the BBERF shall supply at Gateway Control Session Establishment, if information about the support of network initiated procedures is available, the Network-Request-Support AVP in the CC-Request with a CC-Request-Type AVP set to the value "INITIAL\_REQUEST". The Network-Request-Support AVP indicates the access network support of the network requested bearer control.

The PCRF derives the selected Bearer-Control-Mode AVP based on the received Network-Request-Support AVP, access network information, subscriber information and operator policy. If the selected bearer control mode is UE\_NW, the PCRF shall decide what mode (UE or NW) shall apply for every QoS rule.

NOTE: For operator-controlled services, the UE and the PCRF may be provisioned with information indicating which mode is to be used.

The selected Bearer-Control-Mode AVP shall be provided to the BBERF using the Gateway Control and QoS Rules provision procedure at Gateway Control session establishment. The selected value will be applicable for the whole Gateway Control session.

When the bearer binding function is changed from the PCEF to the BBERF, the BBERF may indicate, via the Gxx reference point, a request for Bearer Control Mode (BCM) selection at Gateway Control Session Establishment as described above.

In multiple BBERFs case, each BBERF may indicate a request for Bearer Control Mode selection independently and the BCM selected for each BBERF may be different.

# 4a.5.10 Provisioning and Policy Enforcement of Authorized QoS

#### 4a.5.10.1 Provisioning of authorized QoS for the Default EPS Bearer

The PCRF may provision the authorized QoS for the default EPS bearer. The authorized QoS may be obtained upon interaction with the SPR.

The default EPS bearer QoS information shall be provisioned at RAR or CCA command level using the Default-EPS-Bearer-QoS AVP including the QoS-Class-Identifier AVP and the Allocation-Retention-Priority AVP. The provided QoS-Class-Identifier AVP shall include a non-GBR corresponding value.

#### 4a.5.10.2 Policy enforcement for authorized QoS of the Default EPS Bearer

The BBERF may receive the authorized QoS for the default bearer over Gxx interface. The BBERF enforces it which may lead to the upgrade or downgrade of the subscribed default EPS Bearer QoS.

### 4a.5.10.3 Provisioning of authorized QoS per APN

The PCRF may provision the authorized QoS per APN as part of the Gateway Control and QoS rules provision procedure.

The authorized QoS per APN may be modified at Gateway Control session establishment and also at Gateway Control session modification. The last provided value replaces the old value associated with a certain UE and APN.

The authorized QoS per APN shall be provisioned at RAR or CCA command level using the QoS-Information AVP including the APN-Aggregate-Max-Bitrate-UL AVP and/or the APN-Aggregate-Max-Bitrate- DL AVP. When APN-Aggregate-Max-Bitrate- DL AVP and/or the APN-Aggregate-Max-Bitrate- DL AVP are provided, the Max-Requested-Bandwidth values, and the Guaranteed Bitrate values shall not be included.

NOTE: The QoS per APN limits the aggregate bit rate of all Non-GBR bearers of the same APN, i.e. the GBR bearers are outside the scope of QoS per APN.

Upon receiving the subscribed AMBR per APN from the BBERF, the PCRF shall be able to provision the AMBR per APN to the PCEF for enforcement using the provisioning of authorized QoS per APN procedure specified in clause 4.5.5.7.

### 4a.5.10.4 Policy provisioning for authorized QoS per service data flow

The Provisioning of authorized QoS per service data flow is a part of QoS rule provisioning procedure, as described in Clause 4a.5.2.

The authorized QoS per service data flow shall be provisioned within the corresponding QoS rule by including the QoS-Information AVP within the QoS-Rule-Definition AVP in the CCA or RAR commands. This QoS-Information AVP shall not contain a Bearer-Identifier AVP.

### 4a.5.10.5 Policy enforcement for authorized QoS per service data flow

The BBERF shall reserve the resources necessary for the guaranteed bitrate for the QoS rule upon receipt of a QoS rule provisioning including QoS information. The BBERF shall start the needed procedures to ensure that the provisioned resources are according to the authorized values. This may imply that the BBERF needs to request the establishment of new IP CAN bearer(s) or the modification of existing IP CAN bearer(s). If the enforcement is not successful, the BBERF shall inform the PCRF as described in subclause 4a.5.5.

Upon deactivation or removal of a QoS rule, the BBERF shall free the resources reserved for that QoS rule.

### 4a.5.11 Trace activation/deactivation

Trace activation/deactivation at the P-GW takes place via the PCRF and is 3GPP-EPS access specific. See Annex B for further information.

### 4a.5.12 Time of the day procedures

If the PCRF includes the activation time in Rule-Activation-Time and/or the deactivation time in Rule-Deactivation-Time when the PCRF provision the PCC rules to the PCEF, the PCRF shall set the same activation time in Rule-Activation-Time and/or the deactivation time in Rule-Deactivation-Time when the PCRF provision the corresponding QoS rules to the BBERF.

If Rule-Activation-Time is specified, then the BBERF shall set the QoS rule active after that time.

If Rule-Deactivation-Time is specified, then the BBERF shall set the QoS rule to be inactive after that time.

If Rule-Activation-Time or Rule-Deactivation-Time is specified in the QoS-Rule-Install then it will replace the previously set values for the specified QoS rules.

The QoS rule shall be inactive when the rule is installed.

The 3GPP-MS-TimeZone AVP, if available, may be used by the PCRF to derive the Rule-Activation-Time and Rule-Deactivation-Time.

# 5 Gx protocol

### 5.1 Protocol support

The Gx protocol in the present release is based on Gx protocol defined for Release 6 as specified in 3GPP TS 29.210 [2]. However, due to a new paradigm (DCC session for an IP-CAN session) between Release 6 and the present release, the Gx application in the present release has an own vendor specific Diameter application.

The Gx application is defined as a vendor specific Diameter application, where the vendor is 3GPP and the Application-ID for the Gx Application in the present release is 16777238. The vendor identifier assigned by IANA to 3GPP (<a href="http://www.iana.org/assignments/enterprise-numbers">http://www.iana.org/assignments/enterprise-numbers</a>) is 10415.

NOTE: A route entry can have a different destination based on the application identification AVP of the message. Therefore, Diameter agents (relay, proxy, redirection, translation agents) must be configured appropriately to identify the 3GPP Gx application within the Auth-Application-Id AVP in order to create suitable routeing tables.

Due to the definition of the commands used in Gx protocol, there is no possibility to skip the Auth-Application-Id AVP and use the Vendor-Specific-Application-Id AVP instead. Therefore the Gx application identification shall be included in the Auth-Application-Id AVP.

With regard to the Diameter protocol defined over the Gx interface, the PCRF acts as a Diameter server, in the sense that it is the network element that handles PCC Rule requests for a particular realm. The PCEF acts as the Diameter client, in the sense that is the network element requesting PCC rules in the transport plane network resources.

# 5.2 Initialization, maintenance and termination of connection and session

The initialization and maintenance of the connection between each PCRF and PCEF pair is defined by the underlying protocol. Establishment and maintenance of connections between Diameter nodes is described in RFC 3588 [5].

After establishing the transport connection, the PCRF and the PCEF shall advertise the support of the Gx specific Application by including the value of the application identifier in the Auth-Application-Id AVP and the value of the 3GPP (10415) in the Vendor-Id AVP of the Vendor-Specific-Application-Id AVP contained in the Capabilities-Exchange-Request and Capabilities-Exchange-Answer commands. The Capabilities-Exchange-Request and Capabilities-Exchange-Answer commands are specified in the Diameter Base Protocol (RFC 3588 [5]).

The termination of the Diameter user session is specified in RFC 3588 [5] in clauses 8.4 and 8.5. The description of how to use of these termination procedures in the normal cases is embedded in the procedures description.

# 5.3 Gx specific AVPs

Table 5.3.1 describes the Diameter AVPs defined for the Gx reference point, their AVP Code values, types, possible flag values, whether or not the AVP may be encrypted, what access types (e.g. 3GPP-GPRS, etc.) the AVP is applicable to, the applicability of the AVPs to charging control, policy control or both, and which supported features the AVP is applicable to. The Vendor-Id header of all AVPs defined in the present document shall be set to 3GPP (10415).

Table 5.3.1: Gx specific Diameter AVPs

				ΔVP	Flagr	rules (note 1)			ī	ī
Attribute Name	AVP Code	Clause defined	Value Type (note 2)	Must		Should not		May Encr.	Acc. type	Applic ability (notes 3, 8)
Access-Network-Charging- Identifier-Gx	1022	5.3.22	Grouped	M,V	Р			Υ	All	CC
Allocation-Retention-Priority	1034	5.3.32	Grouped	V	Р		M	Υ	All	Both Rel8
AN-GW-Address	1050	5.3.49	Address	V	Р		М	Υ	All	Both Rel8
APN-Aggregate-Max-Bitrate-DL	1040	5.3.39	Unsigned32	V	Р		M	Υ	All (NOTE 5)	PC Rel8
APN-Aggregate-Max-Bitrate-UL	1041	5.3.40	Unsigned32	V	Р		M	Υ	All (NOTE 5)	PC Rel8
Bearer-Control-Mode	1023	5.3.23	Enumerated	M,V	Р			Y	3GPP- GPRS 3GPP- EPS 3GPP2 (NOTE 6)	PC
Bearer-Identifier	1020	5.3.20	OctetString	M,V	Р			Υ	3GPP- GPRS	Both
Bearer-Operation	1021	5.3.21	Enumerated	M,V	Р			Υ	3GPP- GPRS	Both
Bearer-Usage	1000	5.3.1	Enumerated	M,V	Р			Υ	3GPP- GPRS 3GPP- EPS	Both
Charging-Rule-Install	1001	5.3.2	Grouped	M,V	Р			Υ	All	Both
Charging-Rule-Remove	1002	5.3.3	Grouped	M,V	Р			Υ	All	Both
Charging-Rule-Definition	1003	5.3.4	Grouped	M,V	Р			Υ	All	Both
Charging-Rule-Base-Name		5.3.5	UTF8String	M,V	Р			Υ	All	Both
Charging-Rule-Name	1005	5.3.6	OctetString	M,V	Р			Υ	All	Both
Charging-Rule-Report	1018	5.3.18	Grouped	M,V	Р			Y	All	Both
Charging-Correlation-Indicator		5.3.58	Enumerated	V	Р		М	Y	All	CC Rel8
CoA-IP-Address	1035	5.3.33	Address	V	Р		M	Υ	All (NOTE 7)	Both Rel8
CoA-Information	1039	5.3.37	Grouped	V	Р		М	Υ	All (NOTE 7)	Both Rel8
Default-EPS-Bearer-QoS	1049	5.3.48	Grouped	V	Р		М	Υ	All (NOTE 5)	PC Rel8
Event-Report-Indication	1033	5.3.30	Grouped	V	Р		М	Υ	All	Both Rel8
Event-Trigger		5.3.7	Enumerated	M,V	Р			Υ	All	Both
Flow-Information		5.3.53	Grouped	V	Р		M	Υ	All	Both
Flow-Label	1057	5.3.52	OctetString	V	Р		М	Υ	All	Both
IP-CAN-Type		5.3.27	Enumerated	M,V	Р			Υ	All	Both
Guaranteed-Bitrate-DL		5.3.25	Unsigned32	M,V	Р			Υ	All	PC
Guaranteed-Bitrate-UL		5.3.26	Unsigned32	M,V	Р			Υ	All	PC
Metering-Method		5.3.8	Enumerated	M,V	Р			Υ	All	CC
Network-Request-Support	1024	5.3.24	Enumerated	M,V	P			Υ	3GPP- GPRS 3GPP- EPS 3GPP2 (NOTE 6)	PC

Offline	1008	5.3.9	Enumerated	M,V	Р		Υ	All	СС
Online	1009	5.3.10	Enumerated	M,V	P		Y	All	CC
Packet-Filter-Content	1059	5.3.54	IPFilterRule	V	P	М	Y	All (NOTE 5)	Both
Packet-Filter-Identifier	1060	5.3.55	OctetString	V	Р	M	Y	AII (NOTE 5)	Both Rel8
Packet-Filter-Information	1061	5.3.56	Grouped	V	Р	M	Y	AII (NOTE 5)	Both Rel8
Packet-Filter-Operation	1062	5.3.57	Enumerated	V	Р	M	Y	ÁII (NOTE 5)	
Precedence	1010	5.3.11	Unsigned32	M,V	P		Υ	All	Both
Pre-emption-Capability	1047	5.3.46	Enumerated	V	Р	M	Y	3GPP- EPS	Both Rel8
Pre-emption-Vulnerability	1048	5.3.47	Enumerated	V	Р	M	Y	3GPP- EPS	Both Rel8
Priority-Level	1046	5.3.45	Unsigned32	V	Р	M	Y	All	Both Rel8
Reporting-Level	1011	5.3.12	Enumerated	M,V	Р		Υ	All	CC
PCC-Rule-Status	1019	5.3.19	Enumerated	M,V	Р		Υ	All	Both
Session-Release-Cause	1045	5.3.44	Enumerated	M,V	Р		Υ	All	Both
QoS-Class-Identifier	1028	5.3.17	Enumerated	M,V	Р		Υ	All	Both
QoS-Information	1016	5.3.16	Grouped	M.V	P		Υ	All	Both
QoS-Negotiation	1029	5.3.28	Enumerated	M,V	Р		Υ	3GPP- GPRS	PC
Qos-Upgrade	1030	5.3.29	Enumerated	M.V	Р		Y	3GPP- GPRS	PC
Resource-Allocation- Notification	1063	5.3.50	Enumerated	V	Р	M	Y	All	Both Rel8
Rule-Failure-Code	1031	5.3.38	Enumerated	M.V	Р		Υ	All	Both
Security-Parameter-Index TFT-Filter	1056 1012	5.3.51 5.3.13	OctetString IPFilterRule	M,V	P P	M	Y	All 3GPP- GPRS	Both Both
TFT-Packet-Filter-Information	1013	5.3.14	Grouped	M,V	Р		Y	3GPP- GPRS	Both
ToS-Traffic-Class	1014	5.3.15	OctetString	M,V	Р		Υ	All	Both
Tunnel-Header-Filter	1036	5.3.34	IPFilterRule	V	Р	М	Y	All (NOTE 7)	Both
Tunnel-Header-Length	1037	5.3.35	Unsigned32	V	Р	M	Υ	All (NOTE 7)	Both Rel8
Tunnel-Information	1038	5.3.36	Grouped	V	Р	M	Υ	AII (NOTE 7)	Both Rel8
RAT-Type	1032	5.3.31	Enumerated	V	Р	M	Y	All (NOTE 4)	
Revalidation-Time	1042	5.3.41	Time	M,V	Р		Υ	All	Both
Rule-Activation-Time	1043	5.3.42	Time	M,V	Р		Υ	All	Both
Rule-DeActivation-Time	1044	5.3.43	Time	M,V	Р		Υ	All	Both

- Rule-DeActivation-Time | 1044 | 5.3.43 | Time | M,V | P | | Y | All | Both NOTE 1: The AVP header bit denoted as 'M', indicates whether support of the AVP is required. The AVP header bit denoted as 'V', indicates whether the optional Vendor-ID field is present in the AVP header. For further details, see RFC 3588 [4].
- NOTE 2: The value types are defined in RFC 3588 [4].
- NOTE 3: AVPs marked with 'CC' are applicable to charging control, AVPs marked with 'PC' are applicable to policy control and AVPs marked with 'Both' are applicable to both charging control and policy control.
- NOTE 4: RAT-Type AVP applies to 3GPP, Non-3GPP-EPS, and 3GPP2 access types.
- NOTE 5: This AVP does not apply to 3GPP-GPRS access type.
- NOTE 6: The 3GPP2 usage is defined in 3GPP2 X.S0062 [30].
- NOTE 7: This AVP only applies to case 2a as defined in 3GPP TS 29.213 [8]
- NOTE 8: AVPs marked with "Rel8" are applicable as described in clause 5.4.1.

### 5.3.1 Bearer-Usage AVP (3GPP-GPRS and 3GPP-EPS access types)

The Bearer-Usage AVP (AVP code 1000) is of type Enumerated, and it shall indicate how the bearer is being used. If the Bearer-Usage AVP has not been previously provided, its absence shall indicate that no specific information is available. If the Bearer-Usage AVP has been provided, its value shall remain valid until it is provided the next time. The following values are defined:

```
GENERAL (0)
```

This value shall indicate no specific bearer usage information is available.

```
IMS_SIGNALLING (1)
```

This value shall indicate that the bearer is used for IMS signalling only.

Editor's Note: It is for further study whether this AVP applies to I-WLAN or not.

### 5.3.2 Charging-Rule-Install AVP (All access types)

The Charging-Rule-Install AVP (AVP code 1001) is of type Grouped, and it is used to activate, install or modify PCC rules as instructed from the PCRF to the PCEF.

For installing a new PCC rule or modifying a PCC rule already installed, Charging-Rule-Definition AVP shall be used.

For activating a specific PCC rule predefined at the PCEF, Charging-Rule-Name AVP shall be used as a reference for that PCC rule. The Charging-Rule-Base-Name AVP is a reference that may be used for activating a group of PCC rules predefined at the PCEF.

For GPRS scenarios where the bearer binding is performed by the PCRF, the Bearer Identifier AVP shall be included as part of Charging-Rule-Install AVP.

If present within Charging-Rule-Install AVP, the Bearer-Identifier AVP indicates that the PCC rules within this Charging-Rule-Install AVP shall be installed or activated within the IP CAN bearer identified by the Bearer-Identifier AVP.

If no Bearer-Identifier AVP is included within the Charging-Rule-Install AVP, the PCEF shall select an IP CAN bearer for each of the PCC rules within this Charging-Rule-Install AVP, were the PCC rule is installed or activated.

If Rule-Activation-Time or Rule-Deactivation-Time is specified then it applies to all the PCC rules within the Charging-Rule-Install

If Resource-Allocation-Notification AVP is included then it applies to all the rules within the Charging-Rule-Install AVP. If a Charging-Rule-Install AVP does not include the Resource-Allocation-Notification AVP, the resource allocation shall not be notified by the PCEF even if this AVP was present in previous installations of the same rule.

If the Charging-Correlation-Indicator AVP is included within the Charging-Rule-Install AVP, it indicates that the PCEF shall provide the assigned access network charging identifier for the dynamic PCC Rules that are provided in the Charging-Rule-Definition AVP(s) within the Access-Network-Charging-Identifier-Gx AVP.

#### **AVP Format:**

# 5.3.3 Charging-Rule-Remove AVP (All access types)

The Charging-Rule-Remove AVP (AVP code 1002) is of type Grouped, and it is used to deactivate or remove PCC rules from an IP CAN session.

Charging-Rule-Name AVP is a reference for a specific PCC rule at the PCEF to be removed or for a specific PCC rule predefined at the PCEF to be deactivated. The Charging-Rule-Base-Name AVP is a reference for a group of PCC rules predefined at the PCEF to be deactivated.

#### **AVP Format:**

### 5.3.4 Charging-Rule-Definition AVP (All access types)

The Charging-Rule-Definition AVP (AVP code 1003) is of type Grouped, and it defines the PCC rule for a service flow sent by the PCRF to the PCEF. The Charging-Rule-Name AVP uniquely identifies the PCC rule and it is used to reference to a PCC rule in communication between the PCEF and the PCRF within one IP CAN session. The Flow-Information AVP(s) determines the traffic that belongs to the service flow.

If the PCEF had not advertised any supported features during session establishment as defined in clause 5.4.1, and the PCRF had not received any of the IPSec SPI or the Flow Label in the TFT-Packet-Filter-Information AVP from the PCEF, the Flow-Description AVP shall be used, otherwise, the Flow-Information AVP shall be used.

If optional AVP(s) within a Charging-Rule-Definition AVP are omitted, but corresponding information has been provided in previous Gx messages, the previous information remains valid. If Flow-Information AVP(s) are supplied, they replace all previous Flow-Information AVP(s). If Flows AVP(s) are supplied, they replace all previous Flows AVP(s).

Flows AVP may appear if and only if AF-Charging-Identifier AVP is also present.

#### **AVP Format:**

```
Charging-Rule-Definition ::= < AVP Header: 1003 >
                                 { Charging-Rule-Name }
                                   Service-Identifier ]
                                   Rating-Group ]
                                * [ Flow-Description ]
                                * [ Flow-Information ]
                                 [ Flow-Status ]
                                 [ QoS-Information ]
                                 [ Reporting-Level ]
                                 [ Online ]
                                 [ Offline ]
                                 [ Metering-Method ]
                                 [ Precedence ]
                                 [ AF-Charging-Identifier ]
                                 [ Flows ]
                                * [ AVP ]
```

# 5.3.5 Charging-Rule-Base-Name AVP (All access types)

The Charging-Rule-Base-Name AVP (AVP code 1004) is of type UTF8String, and it indicates the name of a pre-defined group of PCC rules residing at the PCEF.

# 5.3.6 Charging-Rule-Name AVP (All access types)

The Charging-Rule-Name AVP (AVP code 1005) is of type OctetString, and it defines a name for PCC rule. For PCC rules provided by the PCRF it uniquely identifies a PCC rule within one IP CAN session. For PCC rules pre-defined at the PCEF it uniquely identifies a PCC rule within the PCEF.

# 5.3.7 Event-Trigger AVP (All access types)

The Event-Trigger AVP (AVP code 1006) is of type Enumerated. When sent from the PCRF to the PCEF the Event-Trigger AVP indicates an event that shall cause a re-request of PCC rules. When sent from the PCEF to the PCRF the Event-Trigger AVP indicates that the corresponding event has occurred at the gateway.

- NOTE 1: An exception to the above is the Event Trigger AVP set to NO\_EVENT\_TRIGGERS that indicates that PCEF shall not notify PCRF of any event that requires to be provisioned.
- NOTE 2: There are events that do not require to be provisioned by the PCRF, according to the value definition included in this clause. These events will always be reported by the PCEF even though the PCRF has not provisioned them in a RAR or CCA command.

Whenever the PCRF subscribes to one or more event triggers by using the RAR command, the PCEF shall send the corresponding currently applicable values (e.g. 3GPP-SGSN-Address AVP or 3GPP-SGSN-IPv6-Address AVP, RAT-Type, 3GPP-User-Location-Info, etc.) to the PCRF in the RAA if available, and in this case, the Event-Trigger AVPs shall not be included.

Whenever one of these events occurs, the PCEF shall send the related AVP that has changed together with the event trigger indication.

Unless stated for a specific value, the Event-Trigger AVP applies to all access types.

The values 8, 9 and 10 are obsolete and shall not be used.

The following values are defined:

### SGSN\_CHANGE (0)

This value shall be used in CCA and RAR commands by the PCRF to indicate that upon the change of the serving SGSN PCC rules shall be requested. When used in a CCR command, this value indicates that the PCEF generated the request because the serving SGSN changed. The new value of the serving SGSN shall be indicated in either 3GPP-SGSN-Address AVP or 3GPP-SGSN-IPv6-Address AVP. Applicable only to 3GPP-GPRS and 3GPP-EPS access types.

### QOS\_CHANGE (1)

This value shall be used in CCA and RAR commands by the PCRF to indicate that upon any QoS change (even within the limits of the current authorization) at bearer or APN level PCC rules shall be requested. When used in a CCR command, this value indicates that the PCEF generated the request because there has been a change in the requested QoS for a specific bearer (e.g. the previously maximum authorized QoS has been exceeded) or APN. The Bearer-Identifier AVP shall be provided to indicate the affected bearer. QoS-Information AVP is required to be provided in the same request with the new value. When applicable at APN level, this event trigger shall be reported when the corresponding event occurs, even if the event trigger is not provisioned by the PCRF.

#### RAT\_CHANGE (2)

This value shall be used in CCA and RAR commands by the PCRF to indicate that upon a RAT change PCC rules shall be requested. When used in a CCR command, this value indicates that the PCEF generated the request because of a RAT change. The new RAT type shall be provided in the RAT-Type AVP.

### TFT\_CHANGE (3)

This value shall be used in CCA and RAR commands by the PCRF to indicate that upon a TFT change at bearer level PCC rules shall be requested. When used in a CCR command, this value indicates that the PCEF generated the request because of a change in the TFT. The Bearer-Identifier AVP shall be provided to indicate the affected bearer. All the TFT values for this bearer shall be provided in TFT-Packet-Filter-Information AVP. This event trigger shall be provisioned by the PCRF at the PCEF. Applicable only to 3GPP-GPRS.

#### PLMN\_CHANGE (4)

This value shall be used in CCA and RAR commands by the PCRF to indicate that upon a PLMN change PCC rules shall be requested. When used in a CCR command, this value indicates that the PCEF generated the request because there was a change of PLMN. 3GPP-SGSN-MCC-MNC AVP shall be provided in the same request with the new value.

#### LOSS OF BEARER (5)

This value shall be used in CCA and RAR commands by the PCRF to indicate that upon loss of bearer, GW should inform PCRF. When used in a CCR command, this value indicates that the PCEF generated the request because the bearer associated with the PCC rules indicated by the corresponding Charging-Rule-Report AVP was lost. The PCC-Rule-Status AVP within the Charging-Rule-Report AVP shall indicate that these PCC rules

are temporarily inactive. Applicable to those access-types that handle multiple bearers within one single IP-CAN session (e.g. GPRS).

The mechanism of indicating loss of bearer to the GW is IP-CAN access type specific. For GPRS, this is indicated by a PDP context modification request with Maximum Bit Rate (MBR) in QoS profile changed to 0 kbps.

When the PCRF performs the bearer binding, the PCEF shall provide the Bearer-Identifier AVP to indicate the bearer that has been lost.

### RECOVERY\_OF\_BEARER (6)

This value shall be in CCA and RAR commands by the PCRF used to indicate that upon recovery of bearer, GW should inform PCRF. When used in a CCR command, this value indicates that the PCEF generated the request because the bearer associated with the PCC rules indicated by the corresponding Charging-Rule-Report AVP was recovered. The PCC-Rule-Status AVP within the Charging-Rule-Report AVP shall indicate that these rules are active again. Applicable to those access-types that handle multiple bearers within one single IP-CAN session (e.g. GPRS).

The mechanism for indicating recovery of bearer to the GW is IP-CAN access type specific. For GPRS, this is indicated by a PDP context modification request with Maximum Bit Rate (MBR) in QoS profile changed from 0 kbps to a valid value.

When the PCRF performs the bearer binding, the PCEF shall provide the Bearer-Identifier AVP to indicate the bearer that has been recovered.

#### IP-CAN\_CHANGE (7)

This value shall be used in CCA and RAR commands by the PCRF to indicate that upon a change in the IP-CAN type PCC rules shall be requested. When used in a CCR command, this value indicates that the PCEF generated the request because there was a change of IP-CAN type. IP-CAN-Type AVP shall be provided in the same request with the new value. The RAT-Type AVP shall also be provided when applicable to the specific IP-CAN Type (e.g. 3GPP IP-CAN Type)

#### QOS\_CHANGE\_EXCEEDING\_AUTHORIZATION (11)

This value shall be used in CCA and RAR commands by the PCRF to indicate that only upon a requested QoS change beyond the current authorized value(s) at bearer level PCC rules shall be requested. When used in a CCR command, this value indicates that the PCEF generated the request because there has been a change in the requested QoS beyond the authorized value(s) for a specific bearer. The Bearer-Identifier AVP shall be provided to indicate the affected bearer. QoS-Information AVP is required to be provided in the same request with the new value.

#### RAI\_CHANGE (12)

This value shall be used in CCA and RAR commands by the PCRF to indicate that upon a change in the RAI, PCEF shall inform the PCRF. When used in a CCR command, this value indicates that the PCEF generated the request because there has been a change in the RAI. The new RAI value shall be provided in the RAI AVP. If the user location has been changed but the PCEF can not get the detail location information (e.g. handover from 3G to 2G network), the PCEF shall send the RAI AVP to the PCRF by setting the LAC of the RAI to value 0x0000. Applicable only to 3GPP-GPRS and 3GPP-EPS access types.

#### USER\_LOCATION\_CHANGE (13)

This value shall be used in CCA and RAR commands by the PCRF to indicate that upon a change in the user location (i.e. applicable for CGI/SAI/RAI/TAI/ECGI), the PCEF shall inform the PCRF. When used in a CCR command, this value indicates that the PCEF generated the request because there has been a change in the user location. The new location value shall be provided in the 3GPP-User-Location-Info AVP. If the user location has been changed but the PCEF can not get the detail location information (e.g. handover from 3G to 2G network), the PCEF shall send the 3GPP-User-Location-Info AVP to the PCRF by setting the LAC of the CGI/SAI to value 0x0000, LAC of the RAI to value 0x0000 for GPRS access, and setting the TAC of the TAI to value 0x0000, setting the ECI of the ECGI to value 0x0000 for the EPS access. Applicable only to 3GPP-GPRS and 3GPP-EPS access types.

### NO EVENT TRIGGERS (14)

This value shall be used in CCA and RAR commands by the PCRF to indicate that PCRF does not require any Event Trigger notification except for those events that do not require subscription and are always provisioned.

#### OUT\_OF\_CREDIT (15)

This value shall be used in CCA and RAR commands by the PCRF to indicate that the PCEF shall inform the PCRF about the PCC rules for which credit is no longer available, together with the applied termination action. When used in a CCR command, this value indicates that the PCEF generated the request because the PCC rules indicated by the corresponding Charging-Rule-Report AVP have run out of credit, and that the termination action indicated by the corresponding Final-Unit-Indication AVP applies (3GPP TS 32.240 [21] and 3GPP TS 32.299 [19]).

#### REALLOCATION\_OF\_CREDIT (16)

This value shall be used in CCA and RAR commands by the PCRF to indicate that the PCEF shall inform the PCRF about the PCC rules for which credit has been reallocated after the former out of credit indication. When used in a CCR command, this value indicates that the PCEF generated the request because the PCC rules indicated by the corresponding Charging-Rule-Report AVP have been reallocated credit after the former out of credit indication (3GPP TS 32.240 [21] and 3GPP TS 32.299 [19]).

#### REVALIDATION\_TIMEOUT (17)

This value shall be used in CCA and RAR commands by the PCRF to indicate that upon revalidation timeout, PCEF shall inform the PCRF. When used in a CCR command, this value indicates that the PCEF generated the request because there has been a PCC revalidation timeout.

#### UE IP ADDRESS ALLOCATE (18)

When used in a CCR command, this value indicates that the PCEF generated the request because a UE IPv4 address is allocated. The Framed-IP-Address AVP shall be provided in the same request. This event trigger does not require to be provisioned by the PCRF. This event trigger shall be reported when the corresponding event occurs, even if the event trigger is not provisioned by the PCRF. Applicable to functionality introduced with the Rel8 feature as described in clause 5.4.1.

#### UE\_IP\_ADDRESS\_RELEASE (19)

When used in a CCR command, this value indicates that the PCEF generated the request because a UE IPv4 address is released. The Framed-IP-Address AVP shall be provided in the same request. This event trigger does not require to be provisioned by the PCRF. This event trigger shall be reported when the corresponding event occurs, even if the event trigger is not provisioned by the PCRF. Applicable to functionality introduced with the Rel8 feature as described in clause 5.4.1.

#### DEFAULT\_EPS\_BEARER\_QOS\_CHANGE (20)

This value shall be used in CCA and RAR commands by the PCRF to indicate that upon a change in the default EPS Bearer QoS, PCEF shall inform the PCRF. When used in a CCR command, this value indicates that the PCEF generated the request because there has been a change in the default EPS Bearer QoS. The new value shall be provided in the Default-EPS-Bearer-QoS AVP. This event trigger shall be reported when the corresponding event occurs, even if the event trigger is not provisioned by the PCRF. Not applicable in 3GPP-GPRS access type. Applicable to functionality introduced with the Rel8 feature as described in clause 5.4.1.

### AN\_GW\_CHANGE (21)

This value shall be used in CCA and RAR commands by the PCRF to indicate that upon the change of the serving Access Node Gateway, PCC rules shall be requested. When used in a CCR command, this value indicates that the PCEF generated the request because the serving Access Node gateway changed. The new value of the serving Access Node gateway shall be indicated in the AN-GW-Address AVP. Applicable to functionality introduced with the Rel8 feature as described in clause 5.4.1.

#### SUCCESSFUL RESOURCE ALLOCATION (22)

This value shall be used in CCA and RAR commands by the PCRF to indicate that the PCEF can inform the PCRF of successful resource allocation for those rules that requires so.

When used in a CCR or RAA command, this value indicates that the PCEF informs the PCRF that the resources for a rule have been successfully allocated. The affected rules are indicated within the Charging-Rule-Report AVP with the PCC-Rule-Status AVP set to the value ACTIVE (0). Applicable to functionality introduced with the Rel8 feature as described in clause 5.4.1.

#### RESOURCE\_MODIFICATION\_REQUEST (23)

This value shall be used in a CCR command to indicate that PCC rules are requested for a resource modification request initiated by the UE. The Packet-Filter-Operation and Packet-Filter-Information AVPs shall be provided in the same request. This event trigger does not require to be provisioned by the PCRF. It shall be reported by the PCEF when the corresponding event occurs even if the event trigger is not provisioned by the PCRF. Applicable to functionality introduced with the Rel8 feature as described in clause 5.4.1.

#### PGW\_TRACE\_CONTROL (24)

This value indicates that the command contains a trace activation or deactivation request for the P-GW. Trace activation is indicated with the presence of the Trace-Data AVP with the relevant trace parameters. Trace deactivation is indicated with the presence of the Trace-Reference AVP. This event trigger needs no subscription. Applicable to functionality introduced with the Rel8 feature as described in clause 5.4.1.

#### UE TIME ZONE CHANGE (25)

This value shall be used in CCA and RAR commands by the PCRF to indicate that upon a change to the time zone the UE is currently located in, PCC rules shall be requested. When used in a CCR command, this value indicates that the PCEF generated the request because the time zone the UE is currently located in has changed. The new value of the UE's time zone shall be indicated in the 3GPP-MS-TimeZone AVP.

#### TAI CHANGE (26)

This value shall be used in CCA and RAR commands by the PCRF to indicate that upon a change in the TAI, PCEF shall inform the PCRF. When used in a CCR command, this value indicates that the PCEF generated the request because there has been a change in the TAI. The new TAI value shall be provided in the 3GPP-User-Location-Info AVP. If the user tracking area location has been changed but the PCEF can not get the detail location information, the PCEF shall send the 3GPP-User-Location-Info AVP to the PCRF by setting the TAC of the TAI to value 0x0000. Applicable only to 3GPP-EPS access type and to functionality introduced with the Rel8 feature as described in clause 5.4.1.

#### ECGI\_CHANGE (27)

This value shall be used in CCA and RAR commands by the PCRF to indicate that upon a change in the ECGI, PCEF shall inform the PCRF. When used in a CCR command, this value indicates that the PCEF generated the request because there has been a change in the ECGI. The new ECGI value shall be provided in the 3GPP-User-Location-Info AVP. If the ECGI has been changed but the PCEF can not get the detail location information, the PCEF shall send the 3GPP-User-Location-Info AVP to the PCRF by setting the ECI of the ECGI to value 0x0000. Applicable only to 3GPP-EPS access type and to functionality introduced with the Rel8 feature as described in clause 5.4.1.

### CHARGING\_CORRELATION\_EXCHANGE (28)

The PCRF shall use this value in CCA and RAR commands to indicate that the PCEF shall report the access network charging identifier associated to one or more dynamic PCC Rules within the Access-Network-Charging-Identifier-Gx AVP. The Charging-Correlation-Indicator AVP with value CHARGING\_IDENTIFIER\_REQUIRED shall be provided.

When used in a CCR command, this value indicates that an access network charging identifier has been assigned. The actual value shall be reported with the Access-Network-Charging-Identifier-Gx AVP. Applicable to functionality introduced with the Rel8 feature as described in clause 5.4.1.

# 5.3.8 Metering-Method AVP (All access types)

The Metering-Method AVP (AVP code 1007) is of type Enumerated, and it defines what parameters shall be metered for offline charging. The PCEF may use the AVP for online charging in case of decentralized unit determination, refer to 3GPP TS 32.299 [19].

The following values are defined:

### DURATION (0)

This value shall be used to indicate that the duration of the service flow shall be metered.

VOLUME (1)

This value shall be used to indicate that volume of the service flow traffic shall be metered.

**DURATION VOLUME (2)** 

This value shall be used to indicate that the duration and the volume of the service flow traffic shall be metered.

If the Metering-Method AVP is omitted but has been supplied previously, the previous information remains valid. If the Metering-Method AVP is omitted and has not been supplied previously, the metering method pre-configured at the PCEF is applicable as default metering method.

### 5.3.9 Offline AVP (All access types)

The Offline AVP (AVP code 1008) is of type Enumerated.

If the Offline AVP is embedded within a Charging-Rule-Definition AVP it defines whether the offline charging interface from the PCEF for the associated PCC rule shall be enabled. The absence of this AVP within the first provisioning of the Charging-Rule-definition AVP of a new PCC rule indicates that the default charging method for offline shall be used.

If the Offline AVP is embedded within the initial CCR on command level, it indicates the default charging method for offline pre-configured at the PCEF is applicable as default charging method for offline. The absence of this AVP within the initial CCR indicates that the charging method for offline pre-configured at the PCEF is not available.

If the Offline AVP is embedded within the initial CCA on command level, it indicates the default charging method for offline. The absence of this AVP within the initial CCA indicates that the charging method for offline pre-configured at the PCEF is applicable as default charging method for offline.

The default charging method provided by the PCRF shall take precedence over any pre-configured default charging method at the PCEF.

The following values are defined:

DISABLE\_OFFLINE (0)

This value shall be used to indicate that the offline charging interface for the associated PCC rule shall be disabled.

**ENABLE OFFLINE (1)** 

This value shall be used to indicate that the offline charging interface for the associated PCC rule shall be enabled.

### 5.3.10 Online AVP (All access types)

The Online AVP (AVP code 1009) is of type Enumerated.

If the Online AVP is embedded within a Charging-Rule-Definition AVP, it defines whether the online charging interface from the PCEF for the associated PCC rule shall be enabled. The absence of this AVP within the first provisioning of the Charging-Rule-Definition AVP of a new PCC rule indicates that the default charging method for online shall be used.

If the Online AVP is embedded within the initial CCR on command level, it indicates the default charging method for online pre-configured at the PCEF is applicable as default charging method for online. The absence of this AVP within the initial CCR indicates that the charging method for online pre-configured at the PCEF is not available.

If the Online AVP is embedded within the initial CCA on command level, it indicates the default charging method for online. The absence of this AVP within the initial CCA indicates that the charging method for online pre-configured at the PCEF is applicable as default charging method for online.

The default charging method provided by the PCRF shall take precedence over any pre-configured default charging method at the PCEF.

The following values are defined:

#### DISABLE\_ONLINE (0)

This value shall be used to indicate that the online charging interface for the associated PCC rule shall be disabled.

#### ENABLE\_ONLINE (1)

This value shall be used to indicate that the online charging interface for the associated PCC rule shall be enabled.

### 5.3.11 Precedence AVP (All access types)

The Precedence AVP (AVP code 1010) is of type Unsigned32.

Within the Charging Rule Definition AVP, the Precedence AVP determines the order, in which the service data flow templates are applied at service data flow detection at the PCEF. A PCC rule with the Precedence AVP with lower value shall be applied before a PCC rule with the Precedence AVP with higher value.

- NOTE 1: For PCRF-initiated IP-CAN session modification cases where the PCEF creates new service data flow filters (e.g. new TFT-UL filters), the PCEF need to make an appropriate mapping between the value of the Precedence AVP from the PCC rule and the precedence information of the service data flow filter. The PCEF have to maintain the order of the precedence information provided by the PCRF with the precedence information of the new service data flow filters. For UE-initiated IP-CAN session modification cases, according to 3GPP TS 23.060 [17], the precedence of the service data flow filter provided by the UE is not modified by the PCEF.
- NOTE 2: The precedence value range defined within the PCC rule is operator configurable and can be set based on the IP-CAN type.

The Precedence AVP is also used within the TFT-Packet-Filter-Information AVP to indicate the evaluation precedence of the Traffic Mapping Information filters (for GPRS the TFT packet filters) as received from the UE. The PCEF shall assign a lower value in the corresponding Precedence AVP to a Traffic Mapping Information filter with a higher evaluation precedence than to a Traffic Mapping Information filter with a lower evaluation precedence.

# 5.3.12 Reporting-Level AVP (All access types)

The Reporting-Level AVP (AVP code 1011) is of type Enumerated, and it defines on what level the PCEF reports the usage for the related PCC rule. The following values are defined:

#### SERVICE\_IDENTIFIER\_LEVEL (0)

This value shall be used to indicate that the usage shall be reported on service id and rating group combination level, and is applicable when the Service-Identifier and Rating-Group have been provisioned within the Charging-Rule-Definition AVP.

#### RATING\_GROUP\_LEVEL (1)

This value shall be used to indicate that the usage shall be reported on rating group level, and is applicable when the Rating-Group has been provisioned within the Charging-Rule-Definition AVP.

If the Reporting-Level AVP is omitted but has been supplied previously, the previous information remains valid. If the Reporting-Level AVP is omitted and has not been supplied previously, the reporting level pre-configured at the PCEF is applicable as default reporting level.

# 5.3.13 TFT-Filter AVP (3GPP-GPRS access type only)

The TFT-Filter AVP (AVP code 1012) is of type IPFilterRule, and it contains the flow filter for one TFT packet filter. The TFT-Filter AVP is derived from the Traffic Flow Template (TFT) defined in 3GPP TS 24.008 [13]. The following information shall be sent:

- Action shall be set to "permit".
- Direction shall be set to "out".

- Protocol shall be set to the value provided within the TFT packet filter parameter "Protocol Identifier/Next Header Type". If the TFT packet filter parameter "Protocol Identifier/Next Header Type" is not provided within the TFT packet filter, Protocol shall be set to "ip".
- Source IP address (possibly masked). The source IP address shall be derived from TFT packet filter parameters "Source address" and "Subnet Mask". The source IP address shall be set to "any", if no such information is provided in the TFT packet filter.
- Source and destination port (single value, list or ranges). The information shall be derived from the corresponding TFT packet filter parameters. Source and/or destination port(s) shall be omitted if such information is not provided in the TFT packet filter.
- The Destination IP address shall be set to "assigned".

The IPFilterRule type shall be used with the following restrictions:

- No options shall be used.
- The invert modifier "!" for addresses shall not be used.

The direction "out" refers to downlink direction.

### 5.3.14 TFT-Packet-Filter-Information AVP (3GPP-GPRS access type only)

The TFT-Packet-Filter-Information AVP (AVP code 1013) is of type Grouped, and it contains the information from a single TFT packet filter including the evaluation precedence, the filter and the Type-of-Service/Traffic Class sent from the PCEF to the PCRF. The PCEF shall include one TFT-Packet-Filter-Information AVP for each TFT packet filters applicable at a PDP context in separate TFT-Packet-Filter-Information AVPs within each PCC rule request corresponding to that PDP context. TFT-Packet-Filter-Information AVPs are derived from the Traffic Flow Template (TFT) defined in 3GPP TS 24.008 [13].

#### **AVP Format:**

# 5.3.15 ToS-Traffic-Class AVP (All access types)

The ToS-Traffic-Class AVP (AVP code 1014) is of type OctetString, and is encoded on two octets. The first octet contains the IPv4 Type-of-Service or the IPv6 Traffic-Class field and the second octet contains the ToS/Traffic Class mask field. One example is that of a TFT packet filter as defined in 3GPP TS 24.008 [13].

# 5.3.16 QoS-Information AVP (All access types)

The QoS-Information AVP (AVP code 1016) is of type Grouped, and it defines the QoS information for resources requested by the UE, an IP-CAN bearer, PCC rule, QCI or APN. When this AVP is sent from the PCEF to the PCRF, it indicates the requested QoS information associated with resources requested by the UE, an IP CAN bearer or the subscribed QoS information at APN level. When this AVP is sent from the PCRF to the PCEF, it indicates the authorized QoS for:

- an IP CAN bearer (when appearing at CCA or RAR command level or
- a service flow (when included within the PCC rule) or
- a QCI (when appearing at CCA or RAR command level with the QoS-Class-Identifier AVP and the Maximum-Requested-Bandwidth-UL AVP and/or the Maximum-Requested-Bandwidth-DL AVP) or
- an APN (when appearing at CCA or RAR command level with APN-Aggregate-Max-Bitrate-DL and APN-Aggregate-Max-Bitrate-DL).

The QoS class identifier identifies a set of IP-CAN specific QoS parameters that define QoS, excluding the applicable bitrates and ARP. It is applicable both for uplink and downlink direction.

The Max-Requested-Bandwidth-UL defines the maximum bit rate allowed for the uplink direction.

The Max-Requested-Bandwidth-DL defines the maximum bit rate allowed for the downlink direction.

The Guaranteed-Bitrate-UL defines the guaranteed bit rate allowed for the uplink direction.

The Guaranteed-Bitrate-DL defines the guaranteed bit rate allowed for the downlink direction.

The APN-Aggregate-Max-Bitrate-UL defines the total bandwidth usage for the uplink direction of non-GBR QCIs at the APN. This AVP applies to all access types except 3GPP-GPRS access.

The APN-Aggregate-Max-Bitrate-DL defines the total bandwidth usage for the downlink direction of non-GBR QCIs at the APN. This AVP applies to all access types except 3GPP-GPRS access.

The Bearer Identifier AVP shall be included as part of the QoS-Information AVP if the QoS information refers to an IP CAN bearer initiated by the UE and the PCRF performs the bearer binding. The Bearer Identifier AVP identifies this bearer. Several QoS-Information AVPs for different Bearer Identifiers may be provided per command.

When the QoS-Information AVP is provided within the CCR command along with the RESOURCE\_MODIFICATION\_REQUEST event trigger, the QoS-information AVP includes only the QoS-Class-Identifier AVP and Guaranteed-Bitrate-UL and/or Guaranteed-Bitrate-DL AVPs.

The Allocation-Retention-Priority AVP is an indicator of the priority of allocation and retention for the Service Data Flow.

If the QoS-Information AVP has been supplied previously but is omitted in a Diameter message or AVP, the previous information remains valid. If the QoS-Information AVP has not been supplied from the PCRF to the PCEF previously and is omitted in a Diameter message or AVP, no enforcement of the authorized QoS shall be performed.

#### **AVP Format:**

# 5.3.17 QoS-Class-Identifier AVP (All access types)

QoS-Class-Identifier AVP (AVP code 1028) is of type Enumerated, and it identifies a set of IP-CAN specific QoS parameters that define the authorized QoS, excluding the applicable bitrates and ARP for the IP-CAN bearer or service flow. The allowed values for the nine standard QCIs are defined in Table 6.1.7 of 3GPP TS 23.203 [7].

The following values are defined:

```
QCI 1(1)
```

This value shall be used to indicate standardized characteristics associated with standardized QCI value 1 from 3GPP TS 23.203 [7].

```
QCI 2(2)
```

This value shall be used to indicate standardized characteristics associated with standardized QCI value 2 from 3GPP TS 23.203 [7].

```
QCI_3 (3)
```

This value shall be used to indicate standardized characteristics associated with standardized QCI value 3 from 3GPP TS 23.203 [7].

#### QCI\_4 (4)

This value shall be used to indicate standardized characteristics associated with standardized QCI value 4 from 3GPP TS 23.203 [7].

#### QCI 5 (5)

This value shall be used to indicate standardized characteristics associated with standardized QCI value 5 from 3GPP TS 23.203 [7].

### QCI\_6 (6)

This value shall be used to indicate standardized characteristics associated with standardized QCI value 6 from 3GPP TS 23.203 [7].

#### QCI\_7 (7)

This value shall be used to indicate standardized characteristics associated with standardized QCI value 7 from 3GPP TS 23.203 [7].

#### QCI\_8 (8)

This value shall be used to indicate standardized characteristics associated with standardized QCI value 8 from 3GPP TS 23.203 [7].

#### QCI\_9 (9)

This value shall be used to indicate standardized characteristics associated with standardized QCI value 9 from 3GPP TS 23.203 [7].

The QCI values 0, 10 - 255 are divided for usage as follows:

0: Reserved

10-127: Reserved

128-254: Operator specific

255: Reserved

#### Table 5.3.17.1: Void

# 5.3.18 Charging-Rule-Report AVP (All access types)

The Charging-Rule-Report AVP (AVP code 1018) is of type Grouped, and it is used to report the status of PCC rules.

Charging-Rule-Name AVP is a reference for a specific PCC rule at the PCEF that has been successfully installed, modified or removed (for dynamic PCC rules), or activated or deactivated (for predefined PCC rules) because of trigger from the MS. Charging-Rule-Base-Name AVP is a reference for a group of PCC rules predefined at the PCEF that has been successfully activated or deactivated because of trigger from the MS.

The Charging-Rule-Report AVP can also be used to report the status of the PCC rules which cannot be installed/activated or enforced at the PCEF. In this condition, the Charging-Rule-Name AVP is used to indicate a specific PCC rule which cannot be installed/activated or enforced, and the Charging-Rule-Base-Name AVP is used to indicate a group of PCC rules which cannot be activated. The Rule-Failure-Code indicates the reason that the PCC rules cannot be successfully installed/activated or enforced.

The Charging-Rule-Report AVP can also be used to report the status of the PCC rules for which credit is no longer available or credit has been reallocated after the former out of credit indication. When reporting an out of credit condition, the Final-Unit-Indication AVP indicates the termination action the PCEF applies to the PCC rules as instructed by the OCS.

For GPRS scenarios where the bearer binding is performed by the PCRF, the Bearer-Identifier AVP may be included within the Charging-Rule-Report AVP.

#### **AVP Format:**

Multiple instances of Charging-Rule-Report AVPs shall be used in the case it is required to report different PCC-Rule-Status or Rule-Failure-Code values for different groups of rules within the same Diameter command.

### 5.3.19 PCC-Rule-Status AVP (All access types)

The PCC-Rule-Status AVP (AVP code 1019) is of type Enumerated, and describes the status of one or a group of PCC Rules.

The following values are defined:

#### ACTIVE (0)

This value is used to indicate that the PCC rule(s) are successfully installed (for those provisioned from PCRF) or activated (for those pre-provisioned in PCEF)

#### INACTIVE (1)

This value is used to indicate that the PCC rule(s) are removed (for those provisioned from PCRF) or inactive (for those pre-provisioned in PCEF)

#### TEMPORARILY INACTIVE (2)

This value is used to indicate that, for some reason (e.g. loss of bearer), already installed or activated PCC rules are temporarily disabled.

# 5.3.20 Bearer-Identifier AVP (Applicable access type 3GPP-GPRS)

The Bearer-Identifier AVP (AVP code 1020) is of type OctetString, and it indicates the bearer to which specific information refers.

When present within a CC-Request Diameter command, subsequent AVPs within the CC-Request refer to the specific bearer identified by this AVP.

The bearer identifier of an IP CAN bearer shall be unique within the corresponding IP CAN session. The bearer identifier shall be selected by the PCEF.

# 5.3.21 Bearer-Operation AVP (Applicable access type 3GPP-GPRS)

The Bearer-Operation AVP (AVP code 1021) is of type of Enumerated, and it indicates the bearer event that causes a request for PCC rules. This AVP shall be supplied if the bearer event relates to an IP CAN bearer initiated by the UE.

The following values are defined:

#### TERMINATION (0)

This value is used to indicate that a bearer is being terminated.

#### ESTABLISHMENT (1)

This value is used to indicate that a new bearer is being established.

#### MODIFICATION (2)

This value is used to indicate that an existing bearer is being modified.

### 5.3.22 Access-Network-Charging-Identifier-Gx AVP (All access types)

The Access-Network-Charging-Identifier-Gx AVP (AVP code 1022) is of type Grouped. It contains a charging identifier (e.g. GCID) within the Access-Network-Charging-Identifier-Value AVP and the related PCC rule name(s) within the Charging-Rule-Name AVP(s) and/or within the Charging-Rule-Base-Name AVP(s). If the charging identifier applies to the entire IP CAN session, no Charging-Rule-Name AVPs or Charging-Rule-Base-Name AVPs need to be provided. Otherwise, all the Charging-Rule-Name AVPs or Charging-Rule-Base-Name AVPs corresponding to PCC rules associated to the provided Access-Network-Charging-Identifier-Value shall be included.

NOTE: For Case 1 and GPRS, the charging identifier for an IP-CAN bearer is provided together with all the Charging-Rule-Name AVPs or Charging-Rule-Base-Name AVPs corresponding to PCC rules activated or installed within the IP-CAN bearer.

The Access-Network-Charging-Identifier-Gx AVP can be sent from the PCEF to the PCRF. The PCRF may use this information for charging correlation towards the AF.

#### **AVP Format:**

```
Access-Network-Charging-Identifier-Gx ::= < AVP Header: 1022 > 
{ Access-Network-Charging-Identifier-Value} 
*[ Charging-Rule-Base-Name ] 
*[ Charging-Rule-Name ]
```

### 5.3.23 Bearer-Control-Mode AVP

The Bearer-Control-Mode AVP (AVP code 1023) is of type of Enumerated. It is sent from PCRF to PCEF and indicates the PCRF selected bearer control mode.

The following values are defined:

```
UE ONLY (0)
```

This value is used to indicate that the UE shall request any resource establishment, modification or termination.

#### RESERVED (1)

This value is not used in this Release.

```
UE_NW (2)
```

This value is used to indicate that both the UE and PCEF may request any resource establishment, modification or termination by adding, modifying or removing traffic flow information.

See Annex A.3.8 for particularities in 3GPP-GPRS access.

# 5.3.24 Network-Request-Support AVP

The Network-Request-Support AVP (AVP code 1024) is of type of Enumerated and indicates the UE and network support of the network initiated procedures.

If the Network Request Support AVP has not been previously provided, its absence shall indicate the value NETWORK\_REQUEST NOT SUPPORTED. If the Network Request Support AVP has been provided, its value shall remain valid until it is provided the next time.

The following values are defined:

```
NETWORK REQUEST NOT SUPPORTED (0)
```

This value is used to indicate that the UE and the access network do not support the network initiated bearer establishment request procedure.

```
NETWORK_REQUEST SUPPORTED (1)
```

This value is used to indicate that the UE and the access network support the network initiated bearer establishment request procedure.

### 5.3.25 Guaranteed-Bitrate-DL AVP

The Guaranteed-Bitrate-DL AVP (AVP code 1025) is of type Unsigned32, and it indicates the guaranteed bitrate in bits per second for a downlink service data flow. The bandwidth contains all the overhead coming from the IP-layer and the layers above, e.g. IP, UDP, RTP and RTP payload.

### 5.3.26 Guaranteed-Bitrate-UL AVP

The Guaranteed –Bitrate-UL AVP (AVP code 1026) is of type Unsigned32, and it indicates the guaranteed bitrate in bits per second for an uplink service data flow. The bandwidth contains all the overhead coming from the IP-layer and the layers above, e.g. IP, UDP, RTP and RTP payload.

### 5.3.27 IP-CAN-Type AVP (All access types)

The IP-CAN-Type AVP (AVP code 1027) is of type Enumerated, and it shall indicate the type of Connectivity Access Network in which the user is connected.

The IP-CAN-Type AVP shall always be present during the IP-CAN session establishment. During an IP-CAN session modification, this AVP shall be present when there has been a change in the IP-CAN type and the PCRF requested to be informed of this event. The Event-Trigger AVP with value IP-CAN\_CHANGE shall be provided together with the IP-CAN-Type AVP.

NOTE: The informative Annex C presents a mapping between the code values for different access network types.

The following values are defined:

#### 3GPP-GPRS (0)

This value shall be used to indicate that the IP-CAN is associated with a 3GPP GPRS access that is connected to the GGSN based on the Gn/Gp interfaces and is further detailed by the RAT-Type AVP. RAT-Type AVP will include applicable 3GPP values, except EUTRAN.

### DOCSIS (1)

This value shall be used to indicate that the IP-CAN is associated with a DOCSIS access.

#### **xDSL** (2)

This value shall be used to indicate that the IP-CAN is associated with an xDSL access.

### WiMAX (3)

This value shall be used to indicate that the IP-CAN is associated with a WiMAX access (IEEE 802.16).

#### 3GPP2 (4)

This value shall be used to indicate that the IP-CAN is associated with a 3GPP2 access connected to the 3GPP2 packet core as specified in 3GPP2 X.S0011 [20] and is further detailed by the RAT-Type AVP.

#### 3GPP-EPS (5)

This value shall be used to indicate that the IP-CAN is associated with a 3GPP EPS access and is further detailed by the RAT-Type AVP.

#### Non-3GPP-EPS (6)

This value shall be used to indicate that the IP-CAN is associated with an EPC based non-3GPP access and is further detailed by the RAT-Type AVP.

# 5.3.28 QoS-Negotiation AVP (3GPP-GPRS Access Type only)

The QoS-Negotiation AVP (AVP code 1029) is of type Enumerated. The value of the AVP indicates for a single PCC rule request if the PCRF is allowed to negotiate the QoS by supplying in the answer to this request an authorized QoS different from the requested QoS.

The following values are defined:

```
NO_QoS_NEGOTIATION (0)
```

This value indicates that a QoS negotiation is not allowed for the corresponding PCC rule request.

```
QoS_NEGOTIATION_SUPPORTED (1)
```

This value indicates that a QoS negotiation is allowed for the corresponding PCC rule request. This is the default value applicable if this AVP is not supplied

### 5.3.29 QoS-Upgrade AVP (3GPP-GPRS Access Type only)

The QoS-Upgrade AVP (AVP code 1030) is of type Enumerated. The value of the AVP indicates whether the SGSN supports that the GGSN upgrades the QoS in a Create PDP context response or Update PDP context response. If the SGSN does not support a QoS upgrade, the PCRF shall not provision an authorized QoS which is higher than the requested QoS for this IP CAN bearer. The setting is applicable to the bearer indicated in the request within the Bearer-Identifier AVP.

If no QoS-Upgrade AVP has been supplied for an IP CAN bearer, the default value QoS\_UPGRADE\_NOT\_SUPPORTED is applicable. If the QoS-Upgrade AVP has previously been supplied for an IP CAN bearer but is not supplied in a new PCC rule request, the previously supplied value remains applicable.

The following values are defined:

```
QoS_UPGRADE_NOT_SUPPORTED (0)
```

This value indicates that the IP-CAN bearer does not support the upgrading of the requested QoS. This is the default value applicable if no QoS-Upgrade AVP has been supplied for an IP CAN bearer.

```
QoS UPGRADE SUPPORTED (1)
```

This value indicates that the IP-CAN bearer supports the upgrading of the requested QoS.

# 5.3.30 Event-Report-Indication AVP (All access types)

The Event-Report-Indication AVP (AVP code 1033) is of type Grouped. When sent from the PCRF to the PCEF, it is used to report an event coming from the Access Network GW (BBERF) and relevant info to the PCEF. When sent from the PCEF to the PCRF, it is used to provide the information about the required event triggers to the PCRF. Only Event-Trigger AVP will be supplied in this case.

The PCEF may require adding new event triggers or removing the already provided ones. In order to do so, the PCEF shall provide the new complete list of applicable event triggers within the Event-Trigger AVP included in the Event-Report-Indication AVP to the PCRF.

The PCEF may require removing all previously provided event triggers by providing the Event-Trigger AVP set to the value NO\_EVENT\_TRIGGERS included in the Event-Report-Indication AVP to the PCRF.

If the event triggers required by the PCEF are associated with certain parameter values, the PCRF shall provide those values to the PCEF.

The PCEF may provide the following Event-Trigger values to the PCRF: QOS\_CHANGE, RAI\_CHANGE, RAI\_CHANGE, USER\_LOCATION\_CHANGE, UE\_TIME\_ZONE\_CHANGE, SGSN\_CHANGE, TAI\_CHANGE and ECGI\_CHANGE.

Event-Trigger value QOS\_CHANGE shall be used to report a change in APN-Aggregate-Max-Bitrate-DL AVP and/or APN-Aggregate-Max-Bitrate-UL AVP included within the QoS-Information AVP.

Applicability of the Event-Triggers to the different accesses is defined in clause 5.3.7.

#### **AVP Format:**

[QoS-Information]
[RAI]
[3GPP-User-Location-Info]
[Trace-Data]
[Trace-Reference]
[3GPP2-BSID]
[3GPP-MS-TimeZone]
[3GPP-SGSN-Address]

### 5.3.31 RAT-Type AVP

The RAT-Type AVP (AVP code 1032) is of type Enumerated and is used to identify the radio access technology that is serving the UE.

- NOTE 1: Values 0-999 are used for generic radio access technologies that can apply to different IP-CAN types and are not IP-CAN specific.
- NOTE 2: Values 1000-1999 are used for 3GPP specific radio access technology types.
- NOTE 3: Values 2000-2999 are used for 3GPP2 specific radio access technology types.
- NOTE 4: The informative Annex C presents a mapping between the code values for different access network types.

The following values are defined:

#### WLAN(0)

This value shall be used to indicate that the RAT is WLAN.

#### UTRAN (1000)

This value shall be used to indicate that the RAT is UTRAN. For further details refer to 3GPP TS 29.060 [18].

#### GERAN (1001)

This value shall be used to indicate that the RAT is GERAN. For further details refer to 3GPP TS 29.060 [18].

#### GAN (1002)

This value shall be used to indicate that the RAT is GAN. For further details refer to 3GPP TS 29.060 [18] and 3GPP TS 43.318 [29].

#### HSPA\_EVOLUTION (1003)

This value shall be used to indicate that the RAT is HSPA Evolution. For further details refer to 3GPP TS 29.060 [18].

#### EUTRAN (1004)

This value shall be used to indicate that the RAT is EUTRAN. For further details refer to 3GPP TS 29.274 [22]

#### CDMA2000\_1X (2000)

This value shall be used to indicate that the RAT is CDMA2000 1X. For further details refer to 3GPP2 X.S0011 [20].

#### HRPD (2001)

This value shall be used to indicate that the RAT is HRPD. For further details refer to 3GPP2 X.S0011 [20].

#### UMB (2002)

This value shall be used to indicate that the RAT is UMB. For further details refer to 3GPP2 X.S0011 [20].

#### EHRPD (2003)

This value shall be used to indicate that the RAT is eHRPD. For further details refer to 3GPP2 X.S0057 [24].

### 5.3.32 Allocation-Retention-Priority AVP (All access types)

The Allocation-Retention-Priority AVP (AVP code 1034) is of type Grouped, and it is used to indicate the priority of allocation and retention, the pre-emption capability and pre-emption vulnerability for the SDF if provided within the QoS-Information-AVP or for the EPS default bearer if provided within the Default-EPS-Bearer-QoS AVP.

NOTE: The Priority-Level AVP of the default bearer will be set to a sufficiently high level of priority to minimize the risk for unexpected PDN disconnection or UE detach from the network according to operator specific policies.

#### **AVP Format:**

### 5.3.33 CoA-IP-Address AVP (All access types)

The CoA-IP-Address AVP (AVP Code 1035) is of type Address and contains the mobile node"s care-of-address. The care-of-address type may be IPv4 or IPv6.

### 5.3.34 Tunnel-Header-Filter AVP (All access types)

The Tunnel-Header-Filter AVP (AVP code 1036) is of type IPFilterRule, and it defines the tunnel (outer) header filter information of a MIP tunnel where the associated QoS rules apply for the tunnel payload.

The Tunnel-Header-Filter AVP shall include the following information:

- Action shall be set to "permit";
- Direction (in or out);
- Protocol
- Source IP address;.
- Source port (single value) for UDP tunneling;
- Destination IP address;
- Destination port (single value) for UDP tunneling.

The IPFilterRule type shall be used with the following restrictions:

- Options shall not be used.
- The invert modifier "!" for addresses shall not be used.

The direction "out" refers to downlink direction.

The direction "in" refers to uplink direction.

# 5.3.35 Tunnel-Header-Length AVP (All access types)

The Tunnel-Header-Length AVP (AVP code 1037) is of type Unsigned32. This AVP indicates the length of the tunnel header in octets.

### 5.3.36 Tunnel-Information AVP (All access types)

The Tunnel-Information AVP (AVP code 1038) is of type Grouped, and it contains the tunnel (outer) header information from a single IP flow. The Tunnel-Information AVP is sent from the PCEF to the PCRF and from the PCRF to the BBERF.

The Tunnel-Information AVP may include only the Tunnel-Header-Length AVP, only the Tunnel-Header-Filter AVP, or both.

The Tunnel-Header-Length AVP provides the length of the tunnel header and identifies the offset where the tunnelled payload starts. The BBERF uses the length value provided in Tunnel-Header-Length AVP to locate the inner IP header and perform service data flow detection and related QoS control.

The Tunnel-Header-Filter AVP identifies the tunnel (outer) header information in the downlink and uplink directions.

#### **AVP Format:**

### 5.3.37 CoA-Information AVP (All access types)

The CoA-Information AVP (AVP code 1039) is of type Grouped, and it contains care-of-address and the tunnel information related to the care of address. The CoA-Information AVP is sent from the PCEF to the PCRF.

When used, the CoA-Information AVP shall include a CoA-IP-Address AVP. The CoA-Information AVP shall also include a Tunnel-Information AVP, which provides the tunnel header length and tunnel header filter information related to the specific care-of-address.

#### **AVP Format:**

# 5.3.38 Rule-Failure-Code AVP (All access types)

The Rule-Failure-Code AVP (AVP code 1031) is of type Enumerated. It is sent by the PCEF to the PCRF within a Charging-Rule-Report AVP to identify the reason a PCC Rule is being reported.

The following values are defined:

```
UNKNOWN_RULE_NAME (1)
```

This value is used to indicate that the pre-provisioned PCC rule could not be successfully activated because the Charging-Rule-Name or Charging-Rule-Base-Name is unknown to the PCEF.

```
RATING_GROUP_ERROR (2)
```

This value is used to indicate that the PCC rule could not be successfully installed or enforced because the Rating-Group specified within the Charging-Rule-Definition AVP by the PCRF is unknown or, invalid.

```
SERVICE_IDENTIFIER_ERROR (3)
```

This value is used to indicate that the PCC rule could not be successfully installed or enforced because the Service-Identifier specified within the Charging-Rule-Definition AVP by the PCRF is invalid, unknown, or not applicable to the service being charged.

```
GW/PCEF MALFUNCTION (4)
```

This value is used to indicate that the PCC rule could not be successfully installed (for those provisioned from the PCRF) or activated (for those pre-provisioned in PCEF) or enforced (for those already successfully installed) due to GW/PCEF malfunction.

#### RESOURCES\_LIMITATION (5)

This value is used to indicate that the PCC rule could not be successfully installed (for those provisioned from PCRF) or activated (for those pre-provisioned in PCEF) or enforced (for those already successfully installed) due to a limitation of resources at the PCEF.

#### MAX\_NR\_BEARERS\_REACHED (6)

This value is used to indicate that the PCC rule could not be successfully installed (for those provisioned from PCRF) or activated (for those pre-provisioned in PCEF) or enforced (for those already successfully installed) due to the fact that the maximum number of bearers has been reached for the IP-CAN session.

#### UNKNOWN\_BEARER\_ID (7)

This value is used to indicate that the PCC rule could not be successfully installed or enforced at the PCEF because the Bearer-Id specified within the Charging-Rule-Install AVP by the PCRF is unknown or invalid. Applicable only for GPRS in the case the PCRF performs the bearer binding.

#### MISSING\_BEARER\_ID (8)

This value is used to indicate that the PCC rule could not be successfully installed or enforced at the PCEF because the Bearer-Id is not specified within the Charging-Rule-Install AVP by the PCRF. Applicable only for GPRS in the case the PCRF performs the bearer binding.

#### MISSING\_FLOW\_DESCRIPTION (9)

This value is used to indicate that the PCC rule could not be successfully installed or enforced because the Flow-Information AVP is not specified within the Charging-Rule-Definition AVP by the PCRF during the first install request of the PCC rule.

#### RESOURCE\_ALLOCATION\_FAILURE (10)

This value is used to indicate that the PCC rule could not be successfully installed or maintained since the bearer establishment/modification failed, or the bearer was released.

### UNSUCCESSFUL\_QOS\_VALIDATION (11)

This value is used to indicate that the QoS validation has failed.

# 5.3.39 APN-Aggregate-Max-Bitrate-DL AVP (Applicable to all access types except 3GPP-GPRS access)

The APN-Aggregated-Max-Bitrate-DL AVP (AVP code 1040) is of type Unsigned32, and it indicates the maximum aggregate bit rate in bits per seconds for the downlink direction across all non-GBR bearers related with the same APN.

When provided in a CC-Request, it indicates the subscribed maximum bitrate. When provided in a CC-Answer, it indicates the maximum bandwidth authorized by PCRF.

# 5.3.40 APN-Aggregate-Max-Bitrate-UL AVP (Applicable to all access types except 3GPP-GPRS access)

The APN-Aggregated-Max-Bitrate-UL AVP (AVP code 1041) is of type Unsigned32, and it indicates the maximum aggregate bit rate in bits per seconds for the uplink direction across all non-GBR bearers related with the same APN.

When provided in a CC-Request, it indicates the subscribed maximum bandwidth. When provided in a CC-Answer, it indicates the maximum bandwidth authorized by PCRF.

# 5.3.41 Revalidation-Time (ALL Access Types)

The Revalidation-Time AVP (AVP code 1042) is of type Time. This value indicates the NTP time before which the PCEF will have to re-request PCC rules. This value shall be provided with the event trigger when REVALIDATION\_TIMEOUT is provisioned via CCA or RAR.

### 5.3.42 Rule-Activation-Time (ALL Access Types)

The Rule-Activation-Time AVP (AVP code 1043) is of type Time. This value indicates the NTP time at which the PCC rule has to be enforced. The AVP is included in Charging-Rule-Install AVP and is applicable for all the PCC rules included within the Charging-Rule-Install AVP

### 5.3.43 Rule-Deactivation-Time (ALL Access Types)

The Rule-Deactivation-Time AVP (AVP code 1044) is of type Time. This value indicates the NTP time at which the PCEF has to stop enforcing the PCC rule . The AVP is included in Charging-Rule-Install AVP and is applicable for all the PCC rules included within the Charging-Rule-Install AVP

### 5.3.44 Session-Release-Cause (All access types)

Session-Release-Cause AVP (AVP code 1045) is of type Enumerated, and determines the cause of release the IP-CAN session by the PCRF. The following values are defined:

#### UNSPECIFIED\_REASON (0)

This value is used for unspecified reasons.

#### UE\_SUBSCRIPTION\_REASON (1)

This value is used to indicate that the subscription of UE has changed (e.g. removed) and the session needs to be terminated.

### INSUFFICIENT\_SERVER\_RESOURCES (2)

This value is used to indicate that the server is overloaded and needs to abort the session.

### 5.3.45 Priority-Level AVP (All access types)

The Priority-Level AVP (AVP code 1046) is of type Unsigned 32. The AVP is used for deciding whether a bearer establishment or modification request can be accepted or needs to be rejected in case of resource limitations (typically used for admission control of GBR traffic). The AVP can also be used to decide which existing bearers to pre-empt during resource limitations. The priority level defines the relative importance of a resource request.

Values 1 to 15 are defined, with value 1 as the highest level of priority.

Values 1 to 8 should only be assigned for services that are authorized to receive prioritized treatment within an operator domain. Values 9 to 15 may be assigned to resources that are authorized by the home network and thus applicable when a UE is roaming.

# 5.3.46 Pre-emption-Capability AVP (Applicable access type 3GPP-EPS)

The Pre-emption-Capability AVP (AVP code 1047) is of type Enumerated. The AVP defines whether a service data flow can get resources that were already assigned to another service data flow with a lower priority level.

The following values are defined:

#### PRE-EMPTION\_CAPABILITY\_ENABLED (0)

This value indicates that the service data flow is allowed to get resources that were already assigned to another service data flow with a lower priority level.

#### PRE-EMPTION\_CAPABILITY\_DISABLED (1)

This value indicates that the service data flow is not allowed to get resources that were already assigned to another service data flow with a lower priority level. This is the default value applicable if this AVP is not supplied.

### 5.3.47 Pre-emption-Vulnerability AVP (Applicable access type 3GPP-EPS)

The Pre-emption Vulnerability AVP (AVP code 1048) is of type Enumerated. The AVP defines whether a service data flow can lose the resources assigned to it in order to admit a service data flow with higher priority level.

The following values are defined:

```
PRE-EMPTION VULNERABILITY ENABLED (0)
```

This value indicates that the resources assigned to the service data flow can be pre-empted and allocated to a service data flow with a higher priority level. This is the default value applicable if this AVP is not supplied.

```
PRE-EMPTION_VULNERABILITY_DISABLED (1)
```

This value indicates that the resources assigned to the service data flow shall not be pre-empted and allocated to a service data flow with a higher priority level.

### 5.3.48 Default-EPS-Bearer-QoS AVP

The Default-EPS-Bearer-QoS AVP (AVP code 1049) is of type Grouped, and it defines the QoS information for the EPS default bearer. When this AVP is sent from the PCEF to the PCRF, it indicates the subscribed QoS for the default EPS bearer. When this AVP is sent from the PCRF to the PCEF, it indicates the authorized QoS for the default EPS bearer.

The QoS class identifier identifies a set of IP-CAN specific QoS parameters that define QoS, excluding the applicable bitrates and ARP. When included in the Default-EPS-Bearer-QoS AVP, it shall include only non-GBR values.

The Allocation-Retention-Priority AVP is an indicator of the priority of allocation and retention for the default bearer.

**AVP Format:** 

# 5.3.49 AN-GW-Address AVP (All access types)

The AN-GW-Address AVP (AVP code 1050) is of type Address, and it contains the IPv4 and/ or IPv6 (if available) address(es) of the access node gateway (SGW for 3GPP and AGW for non-3GPP networks).

NOTE: If both IPv4 and IPv6 addresses are provided then two instances of this AVP are required in Diameter commands

# 5.3.50 Resource-Allocation-Notification AVP (All access types)

The Resource-Allocation-Notification AVP (AVP code 1063) is of type Enumerated.

If the Resource-Allocation-Notification AVP is included within a Charging-Rule-Install AVP it defines whether the rules included within the Charging-Rule-Install AVP need be notified.

The following values are defined:

```
ENABLE_NOTIFICATION (0)
```

This value shall be used to indicate that the allocation of resources for the related PCC rules shall be confirmed.

# 5.3.51 Security-Parameter-Index AVP (All access types)

The Security-Parameter-Index AVP (AVP code 1056) is of type OctetString, and it contains the security parameter index of the IPSec packet. One example is that of a TFT packet filter as defined in 3GPP TS 24.008 [13].

### 5.3.52 Flow-Label AVP (All access types)

The Flow-Label AVP (AVP code 1057) is of type OctetString, and it contains the IPv6 flow label header field. One example is that of a TFT packet filter as defined in 3GPP TS 24.008 [13].

### 5.3.53 Flow-Information AVP (All access types)

The Flow-Information AVP (AVP code 1058) is of type Grouped, and it is sent from the PCRF to the PCEF and contains the information from a single IP flow packet filter.

For PCC rules created as a result of UE-initiated resource allocation, the PCRF shall assign and include the packet filter identifier in the Packet-Filter-Identifier AVP.

The Flow-Information AVP may also include the Type-of-Service/Traffic Class, the IPSec SPI, and the Flow Label. The value of these AVPs is obtained from the packet filter information provided by the PCEF.

#### **AVP Format:**

### 5.3.54 Packet-Filter-Content AVP

The Packet-Filter-Content AVP (AVP code 1059) is of type IPFilterRule, and it contains the content of the packet filter as requested by the UE and required by the PCRF to create the PCC rules. The following information shall be sent:

- Action shall be set to "permit".
- Direction shall be set to "out" for downlink or "in" for uplink.
- Protocol shall be set to the value provided within the packet filter provided by the UE. If not provided, Protocol shall be set to "ip".
- Source IP address (possibly masked). The source IP address shall be derived from the packet filter parameters sent by the UE. If the direction is "in", this field shall be either set to the source IP address provided by the UE or to the "assigned" value, to refer to the IPv4 address and/or IPv6 prefix of the UE as indicated by the Framed-IP-Address and/or Framed-IPv6-Prefix AVPs. If the direction is "out" and the source IP address is not provided by the UE, this field shall be set to "any".
- Source and destination port (single value, list or ranges). The information shall be derived from the corresponding packet filter parameters. Source and/or destination port(s) shall be omitted if such information is not provided in the packet filter.
- Destination IP address (possibly masked). The Destination IP address shall be derived from the packet filter parameters sent by the UE. If the direction is "out", this field shall be either set to the destination IP address provided by the UE or to the "assigned" value, to refer to the IPv4 address and/or IPv6 prefix of the UE as indicated by the Framed-IP-Address and/or Framed-IPv6-Prefix AVPs. If the direction is "in" and the source IP address is not provided by the UE, this field shall be set to "any".

The IPFilterRule type shall be used with the following restrictions:

- No options shall be used.
- The invert modifier "!" for addresses shall not be used.

### 5.3.55 Packet-Filter-Identifier AVP

The Packet-Filter-Identifier AVP (AVP code 1060) is of type OctetString, and it indicates the identity of the packet filter. The packet filter identifier is assigned by the PCRF and within the scope of the PCRF is unique per UE.

### 5.3.56 Packet-Filter-Information AVP

The Packet-Filter-Information AVP (AVP code 1061) is of type Grouped, and it contains the information from a single packet filter sent from the PCEF to the PCRF. Depending on the Packet-Filter-Operation included within the CCR command it may include the packet filter identifier, evaluation precedence, filter value, Type-of-Service/Traffic Class, the IPSec SPI, and the Flow Label.

When the Packet-Filter-Operation AVP included within the CCR command indicates DELETION, only the Packet-Filter-Identifier AVP shall be provided.

See annex B.3.4 for E-UTRAN specific details.

#### **AVP Format:**

### 5.3.57 Packet-Filter-Operation AVP

The Packet-Filter-Operation AVP (AVP code 1062) is of type of Enumerated, and it indicates a UE initiated resource operation that causes a request for PCC rules.

The following values are defined:

```
DELETION (0)
```

This value is used to indicate that the resources reserved for the provided packet filter identifiers are to be deleted and are no longer used by the UE.

```
ADDITION (1)
```

This value is used to indicate that the UE requests resources allocated for the provided packet filters.

```
MODIFICATION (2)
```

This value is used to indicate that the reserved QoS, the filter, the precedence, or any of the fields for the provided packet filter identifiers are being modified.

# 5.3.58 Charging-Correlation-Indicator AVP (All access types)

The Charging-Correlation-Indicator AVP (AVP code 1063) is of type Enumerated.

If the Charging-Correlation-Indicator AVP is included within a Charging-Rule-Install AVP it indicates that the Access-Network-Charging-Identifier-Gx AVP assigned to the dynamic PCC rules need to be provided.

The following values are defined:

```
CHARGING_IDENTIFIER_REQUIRED (0)
```

This value shall be used to indicate that the Access-Network-Charging-Identifier-Gx AVP for the dynamic PCC rule(s) shall be reported to the PCRF by the PCEF.

### 5.4 Gx re-used AVPs

Table 5.4 lists the Diameter AVPs re-used by the Gx reference point from existing Diameter Applications, reference to their respective specifications, short description of their usage within the Gx reference point, the applicability of the AVPs to charging control, policy control or both, and which supported features the AVP is applicable to. Other AVPs from existing Diameter Applications, except for the AVPs from Diameter base protocol, do not need to be supported.

The AVPs from Diameter base protocol are not included in table 5.4, but they are re-used for the Gx reference point. Unless otherwise stated, re-used AVPs shall maintain their 'M', 'P' and 'V' flag settings. Where 3GPP Radius VSAs are re-used, unless otherwise stated, they shall be translated to Diameter AVPs as described in RFC 4005 [12] with the exception that the 'M' flag shall be set and the 'P' flag may be set.

**Table 5.4: Gx re-used Diameter AVPs** 

Attribute Name	Reference	Description	Acc. type	Applicability (notes 1, 4)
3GPP-RAT-Type (note 3)	3GPP TS 29.061 [11]	Indicate which Radio Access Technology is currently serving the UE.	3GPP- GPRS	Both
3GPP-SGSN- Address	3GPP TS 29.061 [11]	The IPv4 address of the SGSN	3GPP- GPRS, 3GPP- EPS	Both
3GPP-SGSN-IPv6- Address	3GPP TS 29.061 [11]	The IPv6 address of the SGSN	3GPP- GPRS. 3GPP- EPS	Both
3GPP-SGSN- MCC-MNC	3GPP TS 29.061 [11]	For GPRS the MCC and the MNC of the SGSN. For 3GPP/non-3GPP accesses the MCC and the MNC provided by the serving gateway (SGW or AGW). Not applicable for WLAN accesses	All	Both
3GPP-User- Location-Info	3GPP TS 29.061 [11]	Indicates details of where the UE is currently located (e.g. SAI or CGI)	3GPP- GPRS. 3GPP- EPS	Both
3GPP2-BSID	3GPP2 X.S0057-0 [24]	For 3GPP2 indicates the BSID of where the UE is currently located (e.g. Cell-Id, SID, NID).  The Vendor-Id shall be set to 3GPP2 (5535) [24]. The support of this AVP shall be advertised in the capabilities exchange mechanisms (CER/CEA) by including the value 5535, identifying 3GPP2, in a Supported-Vendor-Id AVP.	3GPP2	Both Rel8
Access-Network- Charging-Address	3GPP TS 29.214 [10]	Indicates the IP Address of the network entity within the access network performing charging (e.g. the GGSN IP address).	All	CC
Access-Network- Charging-Identifier- Value	3GPP TS 29.214 [10]	Contains a charging identifier (e.g. GCID).	All	CC
AF-Charging- Identifier	3GPP TS 29.214 [10]	The AF charging identifier that may be used in charging correlation. For IMS the ICID. This AVP may only be included in a Charging-Rule-Definition AVP if the SERVICE_IDENTIFIER_LEVEL reporting is being selected with the Reporting-Level AVP.	All	СС
Called-Station-ID	IETF RFC 4005 [12]	The address the user is connected to. For GPRS the APN.	All	Both
CC-Request- Number	IETF RFC 4006 [9]	The number of the request for mapping requests and answers	All	Both
CC-Request-Type	IETF RFC 4006 [9]	The type of the request (initial, update, termination)	All	Both
Charging- Information	3GPP TS 29.229 [14]	<ul> <li>The Charging-Information AVP is of type Grouped, and contains the addresses of the charging functions in the following AVPs:         <ul> <li>Primary-Event-Charging-Function-Name is of type DiameterURI and defines the address of the primary online charging system. The protocol definition in the DiameterURI shall be either omitted or supplied with value "Diameter".</li> <li>Secondary-Event-Charging-Function-Name is of type DiameterURI and defines the address of the secondary online charging system for the bearer. The protocol definition in the DiameterURI shall be either omitted or supplied with value "Diameter".</li> <li>Primary-Charging-Collection-Function-Name is of type DiameterURI and defines the address of the primary offline charging system for the bearer. If the GTP' protocol is applied on the Gz interface as specified in 3GPP TS 32.295 [16], the protocol definition in the DiameterURI shall be omitted. If</li> </ul> </li> </ul>	All	CC

Attribute Name	Reference	Description	Acc. type	Applicability (notes 1, 4)
		Diameter is applied on the Gz interface, the protocol definition in DiameterURI shall be either omitted or supplied with value "Diameter". The choice of the applied protocol on the Gz interface depends upon configuration in the PCEF.  • Secondary-Charging-Collection-Function-Name is of type DiameterURI and defines the address of the secondary offline charging system for the bearer. If the GTP' protocol is applied on the Gz interface as specified in 3GPP TS 32.295 [16], the protocol definition in the DiameterURI shall be omitted. If Diameter is applied on the Gz interface, the protocol definition in DiameterURI shall be either omitted or supplied with value "Diameter". The choice of the applied protocol on the Gz interface depends upon configuration in the PCEF.		
Final-Unit- Indication	IETF RFC 4006 [9]	The action applied by the PCEF, and the related filter parameters and redirect address parameters (if available), when the user's account cannot cover the service cost.	All	CC
Flow-Description	3GPP TS 29.214 [10]	Defines the service flow filter parameters for a PCC rule. The following rules apply to Gx:  - Only the Action "permit" shall be used The invert modifier "!" for addresses shall not be used The keyword 'assigned' may be used Source and destination port values are optional and, if present, they shall be either single value, list or range.	All	Both
Flows	3GPP TS 29.214 [10]	The flow identifiers of the IP flows related to a PCC rule as provided by the AF. May be only used in charging correlation together with AF-Charging-Identifier AVP.	All	СС
Flow-Status	3GPP TS 29.214 [10]	Defines whether the service flow is enabled or disabled. The value "REMOVED" is not applicable to Gx.	All	Both
Framed-IP- Address	IETF RFC 4005 [12]	The IPv4 address allocated for the user.	All	Both
Framed-IPv6-Prefix	IETF RFC 4005 [12]	The IPv6 prefix allocated for the user. The encoding of the value within this Octet String type AVP shall be as defined in IETF RFC 3162 [15], Clause 2.3. The "Reserved", "Prefix-Length" and "Prefix" fields shall be included in this order.	All	Both
Max-Requested- Bandwidth-UL (note 2)	3GPP TS 29.214 [10]	Defines the maximum authorized bandwidth for uplink.	All	PC
Max-Requested- Bandwidth-DL (note 2)	3GPP TS 29.214 [10]	Defines the maximum authorized bandwidth for downlink.	All	PC
RAI	3GPP TS 29.061 [11]	Contains the Routing Area Identity of the SGSN where the UE is registered	3GPP- GPRS. 3GPP- EPS	Both
Rating-Group	IETF RFC 4006 [9]	The charging key for the PCC rule used for rating purposes	All	СС
Service-Identifier	IETF RFC 4006 [9]	The identity of the service or service component the service data flow in a PCC rule relates to.	All	CC
Subscription-Id	IETF RFC 4006 [9]	The identification of the subscription (IMSI, MSISDN, etc)	All	Both
Supported- Features	3GPP TS 29.229 [14]	If present, this AVP informs the destination host about the features that the origin host requires to successfully complete this command exchange.	All	Both Rel8

Attribute Name	Reference	Description	Acc. type	Applicability (notes 1, 4)
Trace-Data	3GPP TS 29.272 [26]	Contains trace control and configuration parameters, specified in 3GPP TS 32.422 [27]. This AVP shall have the 'M' bit cleared.	3GPP- EPS	Both Rel8
Trace-Reference	3GPP TS 29.272 [26]	Contains the trace reference parameter, specified in 3GPP TS 32.422 [27]. This AVP shall have the 'M' bit cleared.	3GPP- EPS	Both Rel8
User-Equipment- Info	IETF RFC 4006 [9]	The identification and capabilities of the terminal (IMEISV, etc.) When the User-Equipment-Info-Type is set to IMEISV(0), the value within the User-Equipment-Info-Value shall be a UTF-8 encoded decimal.	All	Both
3GPP-MS- TimeZone	3GPP TS 29.061 [11]	Indicate the offset between universal time and local time in steps of 15 minutes of where the MS currently resides.	All	Both

- NOTE 1: AVPs marked with 'CC' are applicable to charging control, AVPs marked with 'PC' are applicable to policy control and AVPs marked with 'Both' are applicable to both charging control and policy control.
- NOTE 2: When sending from the PCRF to the PCEF, the Max-Requested-Bandwidth-UL/DL AVP indicate the maximum allowed bit rate for the uplink/downlink direction; when sending from the PCEF to the PCRF, the Max-Requested-Bandwidth-UL/DL AVP indicate the maximum requested bit rate for the uplink/downlink direction.
- NOTE 3: This AVP is included for backward compatibility purposes when the PCEF only supports features that are not required for the successful operation of the session.
- NOTE 4: AVPs marked with "Rel8" are applicable as described in clause 5.4.1.

# 5.4.1 Use of the Supported-Features AVP on the Gx reference point

The Supported-Features AVP is used during session establishment to inform the destination host about the required and optional features that the origin host supports. The client shall, in the first request of a Diameter session indicate the set of features required for the successul processing of the session. If there are features supported by the client that are not advertised as part of the required set of features, the client shall provide in the same request this set of features that are optional for the successful processing of the session. The server shall, in the first answer within the Diameter session indicate the set of features that it has in common with the client and that the server shall support within the same Diameter session. Any further command messages shall always be compliant with the list of supported features indicated in the Supported-Features AVPs during session establishment. Features that are not advertised as supported shall not be used to construct the command messages for that Diameter session. Unless otherwise stated, the use of the Supported-Features AVP on the Gx reference point shall be compliant with the requirements for dynamic discovery of supported features and associated error handling on the Cx reference point as defined in clause 7.2.1 of 3GPP TS 29.229 [14].

The base functionality for the Gx reference point is the 3GPP Rel-7 standard and a feature is an extension to that functionality. If the origin host does not support any features beyond the base functionality, the Supported-Features AVP shall be absent from the Gx commands. As defined in clause 7.1.1 of 3GPP TS 29.229 [14], when extending the application by adding new AVPs for a feature, the new AVPs shall have the 'M' bit cleared and the AVP shall not be defined mandatory in the command ABNF.

As defined in 3GPP TS 29.229 [14], the Supported-Features AVP is of type grouped and contains the Vendor-Id, Feature-List-ID and Feature-List AVPs. On the Gx reference point, the Supported-Features AVP is used to identify features that have been defined by 3GPP and hence, for features that are defined in this document, the Vendor-Id AVP shall contain the vendor ID of 3GPP (10415). If there are multiple feature lists defined for the Gx reference point, the Feature-List-ID AVP shall differentiate those lists from one another.

On receiving an initial request application message, the destination host shall act as defined in clause 7.2.1 of 3GPP TS 29.229 [14]. The following exceptions apply to the initial CCR/CCA command pair:

- If the PCEF supports features that are required for the successful operation of the session, the CCR shall include these required features within Supported-Features AVP(s) with the 'M' bit set.
- If the PCEF supports features that are not required for the successful operation of the session, the CCR shall include these optional features within Supported-Features AVP(s) with the 'M' bit cleared.

- If the CCR command does not contain any Supported-Features AVP(s) and the PCRF supports Rel-7 Gx functionality, the CCA command shall not include the Supported-Features AVP. In this case, both PCEF and PCRF shall behave as specified in the Rel-7 version of this document.
- If the CCR command contains the Supported-Features AVP(s) and the PCRF supports all the features advertised in the CCR command within Supported-Features AVP(s) with the 'M' bit set, the CCA from the PCRF shall include the Supported-Features AVP(s), with the 'M' bit cleared, indicating only the features that both the PCRF and PCEF support.

Once the PCRF and PCEF have negotiated the set of supported features during session establishment, the set of common features shall be used during the lifetime of the Diameter session.

The table below defines the features applicable to the Gx interfaces for the feature list with a Feature-List-ID of 1.

Table 5.4.1.1: Features of Feature-List-ID 1 used in Gx

Feature bit	Feature	M/O	Description				
0	Rel8	M	This feature indicates the support of base 3GPP Rel-8 Gx functionality, including the AVPs and corresponding procedures supported by the base 3GPP Rel-7 Gx standard, but excluding those features represented by separate feature bits. AVPs introduced with this feature are marked with "Rel8" in Table 5.3.1 and Table 5.4.				
	Feature bit: The order number of the bit within the Feature-List AVP where the least significant bit is assigned number '0'.						
Feature: A	Feature: A short name that can be used to refer to the bit and to the feature. e.g. "EPS".						

M/O: Defines if the implementation of the feature is mandatory ("M") or optional ("O") in this 3GPP Release.

Description: A clear textual description of the feature.

#### 5.5 Gx specific Experimental-Result-Code AVP values

#### 5.5.1 General

RFC 3588 [5] specifies the Experimental-Result AVP containing Vendor-ID AVP and Experimental-Result-Code AVP. The Experimental-Result-Code AVP (AVP Code 298) is of type Unsigned32 and contains a vendor-assigned value representing the result of processing a request. The Vendor-ID AVP shall be set to 3GPP (10415).

#### 5.5.2 Success

Result Codes that fall within the Success category are used to inform a peer that a request has been successfully completed.

The Result-Code AVP values defined in Diameter BASE RFC 3588 [5] shall be applied.

#### Permanent Failures 5.5.3

Errors that fall within the Permanent Failures category shall be used to inform the peer that the request failed, and should not be attempted again.

The Result-Code AVP values defined in Diameter BASE RFC 3588 [5] are applicable. Also the following specific Gx Experimental-Result-Codes values are defined:

#### DIAMETER\_ERROR\_INITIAL\_PARAMETERS (5140)

This error shall be used when the set of bearer or session or subscriber information needed by the PCRF for rule selection is incomplete or erroneous or not available for the decision to be made. (e.g. QoS, SGSN address, RAT type, TFT, subscriber information)

DIAMETER ERROR TRIGGER EVENT (5141)

This error shall be used when the set of bearer/session information sent in a CCR originated due to a trigger event been met is incoherent with the previous set of bearer/session information for the same bearer/session. (e.g event trigger met was RAT changed, and the RAT notified is the same as before)

#### DIAMETER\_PCC\_RULE\_EVENT (5142)

This error shall be used when the PCC rules cannot be installed/activated. Affected PCC-Rules will be provided in the Charging-Rule-Report AVP including the reason and status as described in Clause 4.5.12. Absence of the Charging-Rule-Report means that all provided PCC rules for that specific bearer/session are affected.

### DIAMETER\_ERROR\_BEARER\_NOT\_AUTHORIZED (5143)

This error shall be used when the PCRF cannot authorize an IP-CAN bearer (e.g. the authorized QoS would exceed the subscribed QoS) upon the reception of an IP-CAN bearer authorization request coming from the PCEF. The affected IP-CAN bearer is the one that triggered the corresponding CCR. The PCEF shall reject the attempt to initiate or modify the bearer indicated in the related CCR command.

### DIAMETER\_ERROR\_TRAFFIC\_MAPPING\_INFO\_REJECTED (5144)

This error shall be used when the PCRF does not accept one or more of the traffic mapping filters (e.g. TFT filters for GPRS) provided by the PCEF in a CC Request.

### DIAMETER\_ERROR\_CONFLICTING\_REQUEST (5147)

This error shall be used when the PCRF cannot accept the UE-initiated resource request as a network-initiated resource allocation is already in progress that has packet filters that cover the packet filters in the received UE-initiated resource request. The PCEF shall reject the attempt for UE-initiated resource request.

### 5.5.4 Transient Failures

Errors that fall within the transient failures category are used to inform a peer that the request could not be satisfied at the time it was received, but may be able to satisfy the request in the future.

The Result-Code AVP values defined in Diameter Base RFC 3588 [5] are applicable. Also the following specific Gx Experimental-Result-Code value is defined for transient failures:

#### DIAMETER PCC BEARER EVENT (4141)

This error shall be used when for some reason a PCC rule cannot be enforced or modified successfully in a network initiated procedure. Affected PCC-Rules will be provided in the Charging-Rule-Report AVP including the reason and status as described in Clause 4.5.12.

# 5.6 Gx Messages

### 5.6.1 Gx Application

Gx Messages are carried within the Diameter Application(s) described in clause 5.1.

Existing Diameter command codes from the Diameter base protocol RFC 3588 [5] and the Diameter Credit Control Application RFC 4006 [9] are used with the Gx specific AVPs specified in clause 5.3. The Diameter Credit Control Application AVPs and AVPs from other Diameter applications that are re-used are defined in clause 5.4. Due to the definition of these commands there is no possibility to skip the Auth-Application-Id AVP and use the Vendor-Specific-Application-Id AVP instead. Therefore the Gx application identifier shall be included in the Auth-Application-Id AVP.

In order to support both PULL and PUSH procedures, a diameter session needs to be established for each IP-CAN session. For IP-CAN types that support multiple IP-CAN bearers (as in the case of GPRS), the diameter session is established when the very first IP-CAN bearer for the IP-CAN session is established.

NOTE: Some of the AVPs included in the messages formats below are in bold to highlight that these AVPs are used by this specific protocol and do not belong to the original message definition in the DCC Application RFC 4006 [9] or Diameter Base Protocol RFC 3588 [5].

### 5.6.2 CC-Request (CCR) Command

The CCR command, indicated by the Command-Code field set to 272 and the 'R' bit set in the Command Flags field, is sent by the PCEF to the PCRF in order to request PCC rules for a bearer. The CCR command is also sent by the PCEF to the PCRF in order to indicate bearer or PCC rule related events or the termination of the IP CAN bearer and/or session.

#### Message Format:

```
<CC-Request> ::= < Diameter Header: 272, REQ, PXY >
                 < Session-Id >
                 { Auth-Application-Id }
                   Origin-Host }
                  Origin-Realm }
                  { Destination-Realm }
                  { CC-Request-Type }
                  { CC-Request-Number }
                  [ Destination-Host ]
                  [ Origin-State-Id ]
                *[ Subscription-Id ]
                *[ Supported-Features ]
                 [ Network-Request-Support ]
                *[ Packet-Filter-Information ]
                 [ Packet-Filter-Operation ]
                 [ Bearer-Identifier ]
                 [ Bearer-Operation ]
                 [ Framed-IP-Address ]
                  [ Framed-IPv6-Prefix ]
                  [ IP-CAN-Type ]
                  [ 3GPP-RAT-Type ]
                 [ RAT-Type ]
                  [ Termination-Cause ]
                  [ User-Equipment-Info ]
                  [ QoS-Information ]
                  [ OoS-Negotiation ]
                  [ QoS-Upgrade ]
                  [ Default-EPS-Bearer-QoS ]
              0*2[ AN-GW-Address ]
                 [ 3GPP-SGSN-MCC-MNC ]
                  [ 3GPP-SGSN-Address ]
                  [ 3GPP-SGSN-IPv6-Address ]
                  [ RAI ]
                  [ 3GPP-User-Location-Info]
                 [ 3GPP-MS-TimeZone ]
                  [ Called-Station-ID ]
                  [ Bearer-Usage ]
                  [ Online ]
                 [ Offline ]
                *[ TFT-Packet-Filter-Information ]
                *[ Charging-Rule-Report]
                *[ Event-Trigger]
                 [ Event-Report-Indication]
                 [ Access-Network-Charging-Address ]
                *[ Access-Network-Charging-Identifier-Gx ]
                *[ CoA-Information ]
                * [ Proxv-Info ]
                * [ Route-Record ]
                * [ AVP ]
```

# 5.6.3 CC-Answer (CCA) Command

The CCA command, indicated by the Command-Code field set to 272 and the 'R' bit cleared in the Command Flags field, is sent by the PCRF to the PCEF in response to the CCR command. It is used to provision PCC rules and event triggers for the bearer/session and to provide the selected bearer control mode for the IP-CAN session. If the PCRF performs the bearer binding, PCC rules will be provisioned at bearer level. The primary and secondary CCF and/or primary and secondary OCS addresses may be included in the initial provisioning.

#### Message Format:

```
{ Origin-Realm }
 [ Result-Code ]
 [ Experimental-Result ]
  CC-Request-Type }
 { CC-Request-Number
*[ Supported-Features ]
[ Bearer-Control-Mode ]
*[ Event-Trigger ]
 [ Origin-State-Id ]
*[ Redirect-Host ]
 [ Redirect-Host-Usage ]
 [ Redirect-Max-Cache-Time ]
*[ Charging-Rule-Remove ]
*[ Charging-Rule-Install ]
 [ Charging-Information ]
 [ Online ]
 [ Offline ]
*[ QoS-Information ]
 [ Revalidation-Time ]
 [ Default-EPS-Bearer-QoS ]
 [ Bearer-Usage ]
 [ Error-Message ]
 [ Error-Reporting-Host ]
*[Failed-AVP]
*[ Proxy-Info ]
*[ Route-Record ]
*[ AVP ]
```

### 5.6.4 Re-Auth-Request (RAR) Command

The RAR command, indicated by the Command-Code field set to 258 and the 'R' bit set in the Command Flags field, is sent by the PCRF to the BBERF/PCEF in order to provision QoS/PCC rules using the PUSH procedure initiate the provision of unsolicited QoS/PCC rules. It is used to provision QoS/PCC rules, event triggers and event report indications for the session. If the PCRF performs the bearer binding, PCC rules will be provisioned at bearer level.

#### Message Format:

```
<RA-Request> ::= < Diameter Header: 258, REQ, PXY >
                 < Session-Id >
                 { Auth-Application-Id }
                  Origin-Host }
                   Origin-Realm }
                  Destination-Realm }
                 { Destination-Host }
                 { Re-Auth-Request-Type }
                 [ Session-Release-Cause ]
                 [ Origin-State-Id ]
                *[ Event-Trigger ]
                [ Event-Report-Indication ]
                *[ Charging-Rule-Remove ]
                *[ Charging-Rule-Install ]
                 [ Default-EPS-Bearer-QoS ]
                *[ QoS-Information ]
                 [ Revalidation-Time ]
                *[ Proxy-Info ]
                *[ Route-Record ]
                *[ AVP]
```

### 5.6.5 Re-Auth-Answer (RAA) Command

The RAA command, indicated by the Command-Code field set to 258 and the 'R' bit cleared in the Command Flags field, is sent by the PCEF to the PCRF in response to the RAR command.

Message Format:

```
<RA-Answer> ::= < Diameter Header: 258, PXY >
                     < Session-Id >
                     { Origin-Host }
                     { Origin-Realm }
                     [ Result-Code ]
                     [ Experimental-Result ]
                     [ Origin-State-Id ]
                     [ IP-CAN-Type ]
                     [ RAT-Type ]
                        [ AN-GW-Address ]
                     [ 3GPP-SGSN-MCC-MNC ]
                     [ 3GPP-SGSN-Address ]
                     [ 3GPP-SGSN-IPv6-Address ]
                     [ RAI ]
                     [ 3GPP-User-Location-Info ]
                     [ 3GPP-MS-TimeZone ]
                   * [ Charging-Rule-Report]
                     [ Error-Message ]
                     [ Error-Reporting-Host ]
                   * [ Failed-AVP ]
                   * [ Proxy-Info ]
                   * [ AVP ]
```

# 5a Gxx protocols

# 5a.1 Protocol support

The Gxx application is defined as a vendor specific Diameter application, where the vendor is 3GPP and the Application-ID for the Gxx Application in the present release is 16777266. The vendor identifier assigned by IANA to 3GPP (<a href="http://www.iana.org/assignments/enterprise-numbers">http://www.iana.org/assignments/enterprise-numbers</a>) is 10415.

NOTE: A route entry can have a different destination based on the application identification AVP of the message. Therefore, Diameter agents (relay, proxy, redirection, translation agents) must be configured appropriately to identify the 3GPP Gxx application within the Auth-Application-Id AVP in order to create suitable routeing tables.

Due to the definition of the commands used in Gxx protocol, there is no possibility to skip the Auth-Application-Id AVP and use the Vendor-Specific-Application-Id AVP instead. Therefore the Gxx application identification shall be included in the Auth-Application-Id AVP.

With regard to the Diameter protocol defined over the Gxx interface, the PCRF acts as a Diameter server, in the sense that it is the network element that handles QoS Rule requests for a particular realm. The BBERF acts as the Diameter client, in the sense that it is the network element requesting QoS rules in the transport plane network resources.

# 5a.2 Initialization, maintenance and termination of connection and session

The initialization and maintenance of the connection between the BBERF and PCRF (visited or home) are defined by the underlying protocol. Establishment and maintenance of connections between Diameter nodes are described in IETF RFC 3588 [5].

After establishing the transport connection, the PCRF and the BBERF shall advertise the support of the Gxx specific Application by including the value of the application identifier in the Auth-Application-Id AVP and the value of the 3GPP (10415) in the Vendor-Id AVP of the Vendor-Specific-Application-Id AVP contained in the Capabilities-Exchange-Request and Capabilities-Exchange-Answer commands. The Capabilities-Exchange-Request and Capabilities-Exchange-Answer commands are specified in the Diameter Base Protocol (RFC 3588 [5]).

The termination of the Diameter user session is specified in RFC 3588 [5] in clauses 8.4 and 8.5. The description of how to use of these termination procedures in the normal cases is embedded in the procedures description.

## 5a.3 Gxx specific AVPs

Table 5a.3.1 describes the Diameter AVPs defined for the Gxx reference point, their AVP Code values, types, possible flag values, whether or not the AVP may be encrypted and what access types (e.g. 3GPP-EPS, etc.) the AVP is applicable to. The Vendor-Id header of all AVPs defined in the present document shall be set to 3GPP (10415).

AVP Flag rules (note 1) **AVP** May Should Must **Attribute Name** Clause Value Type Must May Acc. defined (note 2) not not Code Encr. type QoS-Rule-Install M,V 1051 5a.3.1 Grouped ΑII M,V Р 1052 5a.3.2 ΑII QoS-Rule-Remove Grouped M,V Р 1053 ΑII QoS-Rule-Definition 5a.3.3 Grouped QoS-Rule-Name 1054 5a.3.4 M.V OctetString ΑII QoS-Rule-Report 1055 5a.3.5 Grouped M,V Ρ ΑII Ρ Session-Linking-Indicator 1064 5a.3.6 Enumerated M,V ΑII (NOT E4)

Table 5a.3.1: Gxx specific Diameter AVPs

NOTE 1: The AVP header bit denoted as 'M', indicates whether support of the AVP is required. The AVP header bit denoted as 'V', indicates whether the optional Vendor-ID field is present in the AVP header. For further details, see RFC 3588 [4].

NOTE 2: The value types are defined in RFC 3588 [4].

NOTE 3: The Gxx specific AVPs do not apply to 3GPP-GPRS Access Type.

NOTE 4: This AVP only applies to case 2b as defined in 3GPP TS 29.213 [8]

#### 5a.3.1 QoS-Rule-Install AVP (All access types)

The QoS-Rule-Install AVP (AVP code 1051) is of type Grouped, and it is used to activate, install or modify QoS rules as instructed from the PCRF to the BBERF.

For installing a new QoS rule or modifying a QoS rule already installed, QoS-Rule-Definition AVP shall be used.

When Tunnel-Information AVP is provided it applies to all the QoS rules included within the QoS-Rule-Install AVP. When QoS rules are being modified, the newly provided Tunnel-Information AVP replaces previously provided Tunnel-Information AVP for the modified QoS rules. If Resource-Allocation-Notification AVP is included then it applies to all the rules within the QoS-Rule-Install AVP. If a QoS-Rule-Install AVP does not include the Resource-Allocation-Notification AVP, the resource allocation shall not be notified by the BBERF even if this AVP was present in previous installations of the same rule.

In case 2a, the QoS-Rule-Install AVP may also contain a charging identifier within the Access-Network-Charging-Identifier-Value AVP. The charging identifier information is used by the BBERF for charging correlation. When the Access-Network-Charging-Identifier-Value AVP is included, the identifier applies to all the QoS rules included within the QoS-Rule-Install AVP. The charging identifier value for a QoS rule shall be the same as that for the corresponding PCC rule. When a QoS rule is being modified and no new charging identifier is provided, then the previously provided charging identifier shall apply for the modified QoS rules.

#### **AVP Format:**

#### 5a.3.2 QoS-Rule-Remove AVP (All access types)

The QoS-Rule-Remove AVP (AVP code 1052) is of type Grouped, and it is used to deactivate or remove QoS rules from a Gateway Control session.

QoS-Rule-Name AVP is a reference for a specific QoS rule at the BBERF to be removed. AVP Format:

#### 5a.3.3 QoS-Rule-Definition AVP (All access types)

The QoS-Rule-Definition AVP (AVP code 1053) is of type Grouped, and it defines the QoS rule for a service flow sent by the PCRF to the BBERF. The QoS-Rule-Name AVP uniquely identifies the QoS rule and it is used to reference to a QoS rule in communication between the BBERF and the PCRF within one Gateway Control session. The Flow-Information AVP(s) determines the traffic that belongs to the service flow.

If optional AVP(s) within a QoS-Rule-Definition AVP are omitted, but corresponding information has been provided in previous Gxx messages, the previous information remains valid. If Flow-Information AVP(s) are supplied, they replace all previous Flow-Information AVP(s).

#### **AVP Format:**

#### 5a.3.4 QoS-Rule-Name AVP (All access types)

The QoS-Rule-Name AVP (AVP code 1054) is of type OctetString, and it defines a name for QoS rule. For QoS rules provided by the PCRF it uniquely identifies a QoS rule within one Gateway Control session.

## 5a.3.5 QoS-Rule-Report AVP (All access types)

The QoS-Rule-Report AVP (AVP code 1055) is of type Grouped, and it is used to report the status of QoS rules.

QoS-Rule-Name AVP is a reference for a specific QoS rule at the BBERF that has been successfully installed, modified or removed.

The QoS-Rule-Report AVP can also be used to report the status of the QoS rules which cannot be installed or enforced at the BBERF. In this condition, the QoS-Rule-Name AVP is used to indicate a specific QoS rule which cannot be installed or enforced. The Rule-Failure-Code AVP indicates the reason that the QoS rules cannot be successfully installed or enforced.

#### **AVP Format:**

Multiple instances of QoS-Rule-Report AVPs shall be used in the case it is required to report different PCC-Rule-Status or Rule-Failure-Code values for different rules within the same Diameter command.

## 5a.3.6 Session-Linking-Indicator AVP (All access types)

The Session-Linking-Indicator AVP (AVP code 1064) is of type Enumerated and indicates whether the session linking between the Gateway Control Session and the Gx session must be deferred. The absence of this AVP in case 2b as defined in 3GPP TS 29.213 [8] shall indicate the value SESSION\_LINKING\_IMMEDIATE.

The following values are defined:

#### SESSION\_LINKING\_IMMEDIATE (0)

This value shall be used to indicate that the PCRF shall perform the linking between the new Gateway Control Session with an existing Gx session immediately.

#### SESSION\_LINKING\_DEFERRED (1)

This value shall be used to indicate that the PCRF shall not attempt linking the new Gateway Control Session with an existing Gx session immediately.

#### 5a.4 Gxx re-used AVPs

Table 5a.4.1 lists the Diameter AVPs re-used by the Gxx reference point from Gx reference point and other existing Diameter Applications, reference to their respective specifications, short description of their usage within the Gxx reference point and the applicability of the AVPs to a specific access. When reused from Gx reference point, the specific clause in the present specification is referred. Other AVPs from existing Diameter Applications, except for the AVPs from Diameter base protocol, do not need to be supported. The AVPs from Diameter base protocol are not included in table 5a.4, but they are re-used for the Gxx reference point. Unless otherwise stated, re-used AVPs shall maintain their 'M', 'P' and 'V' flag settings. Where RADIUS VSAs are re-used, unless otherwise stated, they shall be translated to Diameter AVPs as described in RFC 4005 [12] with the exception that the "M" flag shall be set and the "P" flag may be set.

Table 5a.4.1: Gxx re-used Diameter AVPs

Attribute NameReferenceDescription3GPP-MS- TimeZone3GPP TS 29.061 [11]Indicate the offset between universal time ar time in steps of 15 minutes of where the MS resides.3GPP-SGSN- Address3GPP TS 29.061 [11]The IPv4 address of the SGSNAddress[11]The IPv6 address of the SGSNAddress[11]AN-GW-Address53.49Carries the address of the AN-GW (S-GW/A-GW)3GPP-SGSN- MCC-MNC[11]Carries the MCC/MNC information of the AN-GW-CAMNC information	GW) All I-GW
TimeZone  [11] time in steps of 15 minutes of where the MS resides.  3GPP-SGSN- Address [11]  3GPP-SGSN-IPv6- Address [11]  AN-GW-Address [11]  AR-GW-Address [11]  AR-GW-AM-CRAM-AN-GW-AR-GW-AR-GW-AR-GW-AR-GW-AR-GW-AR-GW-AR-GW-AR-GW-AR-GW-AR-GW-AR-GW-AR-GW-AR-GW-AR-G	GW) All I-GW
3GPP-SGSN-   3GPP TS 29.061   The IPv4 address of the SGSN   Address   [11]   3GPP-SGSN-IPv6-   3GPP TS 29.061   The IPv6 address of the SGSN   Address   [11]   AN-GW-Address   5.3.49   Carries the address of the AN-GW (S-GW/A 3GPP-SGSN-   3GPP TS 29.061   Carries the MCC/MNC information of the AN MCC-MNC   [11]   Indicates details of where the UE is currently (e.g. SAI or CGI)   3GPP-User-   Location-Info   [11]   Indicates details of where the UE is currently (e.g. SAI or CGI)   For 3GPP2 indicates the BSID of where the currently located (e.g. Cell-Id, SID, NID).   The Vendor-Id shall be set to 3GPP2 (5535)   The support of this AVP shall be advertised in capabilities exchange mechanisms (CER/CE including the value 5535, identifying 3GPP2, Supported-Vendor-Id AVP.   Contains a charging identifier.   Contains a charging identifier.   Indicates a priority for accepting or rejecting establishment or modification request and dreating the capabilities are priority for accepting or rejecting establishment or modification request and dreating the capabilities are priority for accepting or rejecting establishment or modification request and dreating the capabilities are priority for accepting or rejecting establishment or modification request and dreating the capabilities are priority for accepting or rejecting establishment or modification request and dreating the capabilities are priority for accepting or rejecting establishment or modification request and dreating the capabilities are priority for accepting or rejecting establishment or modification request and dreating the capabilities are priority for accepting or rejecting establishment or modification request and dreating the capabilities are priority for accepting or rejecting establishment or modification request and dreating the capabilities are priority for accepting or rejecting establishment or modification request and dreating the capabilities are priority for accepting or rejecting establishment or modification request and dreating the capabilities a	3GPP-EPS  GW) All I-GW All I-GW All I located 3GPP-EPS  UE is 3GPP2, Non-3GPP-EPS  [24]. in the EA) by, in a  All (See NOTE 4)  a bearer All
The IPv6 address of the SGSN   Address   [11]   AN-GW-Address   5.3.49   Carries the address of the AN-GW (S-GW/A)   Garries the MCC/MNC information of the AN   Carries the AN-GW (S-GW/A)   Carries the AN-GW (S-GW/A)   Carries the ACC/MNC information of the AN   Carries the MCC/MNC information of the AN   Carries the ACC/MNC i	GW) All I-GW
Address [11]  AN-GW-Address 5.3.49 Carries the address of the AN-GW (S-GW/ADG)  3GPP-SGSN-MCC-MNC [11]  3GPP-User-Location-Info [11]  3GPP2-BSID 3GPP X.S0057 [24]  The Vendor-Id shall be set to 3GPP2 (5535)  The support of this AVP shall be advertised is capabilities exchange mechanisms (CER/CE including the value 5535, identifying 3GPP2, Supported-Vendor-Id AVP.  Access-Network-Charging-Identifier-Value  Allocation-and-Retention-Priority  ANGRED SID (Sarries the address of the AN-GW (S-GW/A)  Carries the MCC/MNC information of the AN (Carries the MCC/MNC information of the AN	GW) All I-GW
Carries the MCC/MNC information of the AN MCC-MNC   [11]   Carries the MCC/MNC information of the AN MCC-MNC   [11]   Indicates details of where the UE is currently (e.g. SAI or CGI)   SGPP2-BSID   3GPP2 X.S0057   For 3GPP2 indicates the BSID of where the currently located (e.g. Cell-Id, SID, NID).   The Vendor-Id shall be set to 3GPP2 (5535)   The support of this AVP shall be advertised in capabilities exchange mechanisms (CER/CE including the value 5535, identifying 3GPP2, Supported-Vendor-Id AVP.   Contains a charging identifier.   Contains a charging identifier.   Indicates a priority for accepting or rejecting establishment or modification request and drive bearer in case of resource limitations.	I-GW All I located 3GPP-EPS  UE is 3GPP2, Non-3GPP-EPS  [24]. in the EA) by, in a  All (See NOTE 4)  a bearer All
MCC-MNC   [11]   3GPP-User-  Location-Info   [11]   3GPP-S 29.061   Indicates details of where the UE is currently (e.g. SAI or CGI)   3GPP2-BSID   3GPP2 X.S0057   For 3GPP2 indicates the BSID of where the currently located (e.g. Cell-Id, SID, NID).   The Vendor-Id shall be set to 3GPP2 (5535)   The support of this AVP shall be advertised in capabilities exchange mechanisms (CER/CE including the value 5535, identifying 3GPP2, Supported-Vendor-Id AVP.   Contains a charging identifier.   [10]   Allocation-and-Retention-Priority   Signature   Indicates a priority for accepting or rejecting establishment or modification request and drive bearer in case of resource limitations.	Jocated 3GPP-EPS  UE is 3GPP2, Non-3GPP-EPS  [24]. in the EA) by in a All (See NOTE 4)  a bearer All
Location-Info  [11] (e.g. SAI or CGI)  3GPP2-BSID  3GPP2 X.S0057 [24]  For 3GPP2 indicates the BSID of where the currently located (e.g. Cell-Id, SID, NID).  The Vendor-Id shall be set to 3GPP2 (5535) The support of this AVP shall be advertised i capabilities exchange mechanisms (CER/CE including the value 5535, identifying 3GPP2, Supported-Vendor-Id AVP.  Access-Network- Charging-Identifier- Value  Allocation-and- Retention-Priority  5.3.32  Indicates a priority for accepting or rejecting establishment or modification request and dribearer in case of resource limitations.	UE is 3GPP2, Non-3GPP-EPS  [24]. in the EA) by in a All (See NOTE 4)
[24] currently located (e.g. Cell-Id, SID, NID).  The Vendor-Id shall be set to 3GPP2 (5535) The support of this AVP shall be advertised icapabilities exchange mechanisms (CER/CE including the value 5535, identifying 3GPP2, Supported-Vendor-Id AVP.  Access-Network-Charging-Identifier-Value  Allocation-and-Retention-Priority  [10]  Indicates a priority for accepting or rejecting establishment or modification request and dribearer in case of resource limitations.	[24]. in the EA) by in a  All (See NOTE 4)  a bearer All
The support of this AVP shall be advertised in capabilities exchange mechanisms (CER/CE including the value 5535, identifying 3GPP2, Supported-Vendor-Id AVP.  Access-Network-Charging-Identifier-Value  Allocation-and-Retention-Priority  The support of this AVP shall be advertised in capabilities exchange mechanisms (CER/CE including the value 5535, identifying 3GPP2, Supported-Vendor-Id AVP.  Contains a charging identifier.  Indicates a priority for accepting or rejecting establishment or modification request and drubearer in case of resource limitations.	All (See NOTE 4)
Charging-Identifier- Value  Allocation-and- Retention-Priority  5.3.32  Indicates a priority for accepting or rejecting establishment or modification request and dr bearer in case of resource limitations.	a bearer All
Retention-Priority establishment or modification request and dr bearer in case of resource limitations.	
Max-Bitrate-DL downlink direction for all non-GBR bearers o	the All f the
APN-Aggregate- 5.3.40 Indicates the aggregate maximum bitrate for Max-Bitrate-UL uplink direction for all non-GBR bearers of the	the All
Bearer-Control- Mode    Indicates the PCRF selected bearer control in the property of the prop	mode. All (See NOTE 3)
Called-Station-ID IETF RFC 4005 The address the user is connected to (i.e. the identifier).	e PDN All
CC-Request- IETF RFC 4006 [9] The number of the request for mapping requestions answers	ests and All
CC-Request-Type   IETF RFC 4006 [9]   The type of the request (initial, update, termi	nation) All
Reports the event that occurred on the BBEF For Event-Trigger LOSS_OF_BEARER, BBE include the impacted QoS rules within the Qo Report.  For Event-Trigger RECOVERY_OF_BEARE will include the impacted QoS rules within the Rule-Report.  For 3GPP2 access USER_LOCATION_CHA used to report and request changes to the 30 BSID.  For the Event-Trigger UE_TIME_ZONE_CHANGE to the BBERF includes the new value of the UE zone within the 3GPP-MS-TimeZone AVP. The following values are not applicable:  PLMN_CHANGE (4), IP-CAN_CHANGE (7), QOS_CHANGE_EXCEEDING_AUTHORIZA (11), OUT_OF_CREDIT (15),  REALLOCATION_OF_CREDIT (16),  UE_IP_ADDRESS_ALLOCATE (18),UE_IP_ADDRESS_RELEASE (19) and  AN_GW_CHANGE (21).	RF. All ERF will oS-Rule- R BBERF e QoS- ANGE is GPP2- ANGE, E time
Flow-Description 3GPP TS 29.214 Defines the service flow filter parameters for rule.  The Gx specifics, defined in Table 5.4, apply	
Flow-Information  5.3.53  Defines the service flow filter parameters for rule and may include flow description, packe identifier, ToS/Traffic Class, SPI and Flow La information	a QoS All et filter
Flow-Label 5.3.52 Defines the IPv6 flow label	

Attribute Name	Reference	Description	Acc. type
Framed-IP-	IETF RFC 4005	The IPv4 address allocated for the user.	All
Address	[12]		
Framed-IPv6-Prefix	IETF RFC 4005 [12]	The IPv6 prefix allocated for the user. The encoding of the value within this Octet String type AVP shall be as defined in IETF RFC 3162 [15], Clause 2.3. The 'Reserved', 'Prefix-Length' and 'Prefix' fields shall be included in this order.	All
Guaranteed- Bitrate-DL (NOTE 1)	5.3.25	Defines the guaranteed bitrate for downlink.	All
Guaranteed- Bitrate-UL (NOTE 1)	5.3.26	Defines the guaranteed bitrate for uplink.	All
IP-CAN-Type	5.3.27	the user is connected to.	All
Max-Requested- Bandwidth-UL (NOTE 2)	3GPP TS 29.214 [10]	Defines the maximum authorized bandwidth for uplink.	All
Max-Requested- Bandwidth-DL (NOTE 2)	3GPP TS 29.214 [10]	Defines the maximum authorized bandwidth for downlink.	All
Packet-Filter- Content	5.3.54	Indicates the content of the packet filter.	All
Packet-Filter- Identifier	5.3.55	The identity of the packet filter.	All
Packet-Filter- Information	5.3.56	Information related to the packet filters that the BBERF provides to the PCRF.	All
Packet-Filter- Operation	5.3.57	Indicates the operation that the terminal is requesting over the packet filters provided by the Packet-Filter-Information AVPs.	All
Network-Request- Support	5.3.24	Indicates whether the UE and access network supports the network requested bearer control mode or not.	All (See NOTE 3)
Precedence	5.3.11	Indicates the precedence of QoS rules or packet filters.	All
PCC-Rule-Status	5.3.19	Describes the status of one or a group of QoS rules.	All
QoS-Class- Identifier	5.3.17	Identifies a set of IP-CAN specific QoS parameters	AII
QoS-Information	5.3.16	Defines the QoS information for a resource or QoS rule.	All
Default-EPS- Bearer-QoS	5.3.48	Defines the QoS information of the default bearer	All
RAI	3GPP TS 29.061 [11]	Contains the Routing Area Identity of the SGSN where the UE is registered	3GPP-EPS
RAT-Type	5.3.31	Identifies the radio access technology that is serving the UE.	All
Resource- Allocation- Notification	5.3.50	Indicates whether successful resource allocation notification for rules is needed or not.	All
Rule-Activation- Time	5.3.41	Indicates the NTP time at which the QoS rules has to be enforced.	All
Rule-Deactivation- Time	5.3.42	Indicates the NTP time at which the BBERF has to stop enforcing the QoS rules.	All
Rule-Failure-Code	5.3.38	Identifies the reason a QoS rule is being reported.	All
Security- Parameter-Index	5.3.51	Defines the IPSec SPI	All
Paraméter-Index Session-Release- Cause	5.3.44	Indicate the reason of termination initiated by the PCRF. Only the reason code UNSPECIFIED_REASON is applicable for the PCRF-initiated Gxx session termination.	All
Subscription-Id	IETF RFC 4006 [9]	The identification of the subscription (i.e.IMSI)	All
Supported- Features	3GPP TS 29.229 [14]	If present, this AVP informs the destination host about the features that the origin host requires to successfully complete this command exchange	All
ToS-Traffic-Class	5.3.15	Defines the IPv4 ToS or IPv6 Traffic Class	All

Attribute Name	Reference	Description	Acc. type
Trace-Data	3GPP TS 29.272 [26]	Contains trace control and configuration parameters, specified in 3GPP TS 32.422 [27]. This AVP shall have the 'M' bit cleared.	3GPP-EPS
Trace-Reference	3GPP TS 29.272 [26]	Contains the trace reference parameter, specified in 3GPP TS 32.422 [27]. This AVP shall have the 'M' bit cleared.	3GPP-EPS
Tunnel-Header- Filter	5.3.34	Defines the tunnel (outer) header filter information of a tunnelled IP flow.	All (see NOTE 3 and NOTE 4)
Tunnel-Header- Length	5.3.35	Indicates the length of the tunnel (outer) header.	All (see NOTE 3 and NOTE 4)
Tunnel-Information	5.3.36	Defines the tunnel (outer) header information for an IP flow.	All (see NOTE 3 and NOTE 4)
User-Equipment- Info	IETF RFC 4006 [9]	The identification and capabilities of the terminal (IMEISV, etc.) When the User-Equipment-Info-Type is set to IMEISV(0), the value within the User-Equipment-Info-Value shall be a UTF-8 encoded decimal.	All

- NOTE 1: When sending from the PCRF to the BBERF, the Guaranteed-Bitrate-UL/DL AVP indicate the allowed guaranteed bit rate for the uplink/downlink direction; when sending from the BBERF to the PCRF, the Guaranteed-Bitrate-UL/DL AVP indicate the requested guaranteed bit rate for the uplink/downlink direction.
- NOTE 2: When sending from the PCRF to the BBERF, the Max-Requested-Bandwidth-UL/DL AVP indicate the maximum allowed bit rate for the uplink/downlink direction; when sending from the BBERF to the PCRF, the Max-Requested-Bandwidth-UL/DL AVP indicate the maximum requested bit rate for the uplink/downlink direction.
- NOTE 3: This AVP does not apply to 3GPP-EPS Access Types.
- NOTE 4: This AVP only applies to case 2a as defined in 3GPP TS 29.213 [8].

#### 5a.4.1 Use of the Supported-Features AVP on the Gxx reference point

The Supported-Features AVP is used during session establishment to inform the destination host about the required and optional features that the origin host supports. The client shall, in the first request of a Diameter session indicate the set of features required for the successul processing of the session. If there are features supported by the client that are not advertised as part of the required set of features, the client shall provide in the same request this set of features that are optional for the successful processing of the session. The server shall, in the first answer within the Diameter session indicate the set of features that it has in common with the client and that the server shall support within the same Diameter session. Any further command messages shall always be compliant with the list of supported features indicated in the Supported-Features AVPs during session establishment. Features that are not advertised as supported shall not be used to construct command messages for that Diameter session. Unless otherwise stated, the use of the Supported-Features AVP on the Gxx reference point shall be compliant with the requirements for dynamic discovery of supported features on the Cx reference point as defined in clause 7.2.1 of [14].

The base functionality for the Gxx reference point is the 3GPP Rel-8 standard and a feature is an extension to that functionality. If the origin host does not support any features beyond the base functionality, the Supported-Features AVP shall be absent from the Gxx commands. As defined in clause 7.1.1 of 3GPP TS 29.229 [14], when extending the application by adding new AVPs for a feature, the new AVPs shall have the 'M' bit cleared and the AVP shall not be defined mandatory in the command ABNF.

As defined in [14], the Supported-Features AVP is of type grouped and contains the Vendor-Id, Feature-List-ID and Feature-List AVPs. On the Gxx reference point, the Supported-Features AVP is used to identify features that have been defined by 3GPP and hence, for features that are defined in this document, the Vendor-Id AVP shall contain the vendor ID of 3GPP (10415). If there are multiple feature lists defined for the Gxx reference point, the Feature-List-ID AVP shall differentiate those lists from one another.

On receiving an initial request application message, the destination host shall act as defined in clause 7.2.1 of 3GPP TS 29.229 [14]. The following exceptions apply to the initial CCR/CCA command pair:

- If the BBERF supports features that are required for the successful operation of the session, the CCR shall include these required features within Supported-Features AVP(s) with the 'M' bit set.
- If the BBERF supports features that are not required for the successful operation of the session, the CCR shall include these optional features within Supported-Features AVP(s) with the 'M' bit cleared.

- If the CCR command does not contain any Supported-Features AVP(s) and the PCRF supports Rel-8 Gxx functionality, the CCA command shall not include the Supported-Features AVP. In this case, both BBERF and PCRF shall behave as specified in this document.
- If the CCR command contains the Supported-Features AVP(s) and the PCRF supports all the features advertised in the CCR command within Supported-Features AVP(s) with the 'M' bit set, the CCA from the PCRF shall include the Supported-Features AVP(s), with the 'M' bit cleared, indicating only the features that both the PCRF and BBERF support.

Once the PCRF and BBERF have negotiated the set of supported features during session establishment, the set of common features shall be used during the lifetime of the Diameter session.

## 5a.5 Gxx specific Experimental-Result-Code AVP values

The same codes specified in clause 5.5 apply here with the following exceptions:

The following permanent Experimental-Result-Code shall be used instead of DIAMETER\_PCC\_RULE\_EVENT (5142):

```
DIAMETER_QOS_RULE_EVENT (5145)
```

This error shall be used when the QoS rules cannot be installed/activated. Affected QoS-Rules will be provided in the QoS-Rule-Report AVP including the reason and status as described in Clause 4a.5.5.

The following transient Experimental-Result-Code shall be used instead of DIAMETER\_PCC\_BEARER\_EVENT (4141):

```
DIAMETER BEARER EVENT (4142)
```

This error shall be used when for some reason a QoS rule cannot be enforced or modified successfully in a network initiated procedure. Affected QoS Rules will be provided in the QoS-Rule-Report AVP including the reason and status as described in Clause 4a.5.5.

## 5a.6 Gxx Messages

#### 5a.6.1 Gxx Application

Gxx Messages are carried within the Diameter Application(s) described in clause 5a.1.

Existing Diameter command codes from the Diameter base protocol RFC 3588 [5] and the Diameter Credit Control Application RFC 4006 [9] are used with the Gxx specific AVPs specified in clause 5a.3. The Diameter Credit Control Application AVPs and AVPs from other Diameter applications that are re-used are defined in clause 5a.4. Due to the definition of these commands there is no possibility to skip the Auth-Application-Id AVP and use the Vendor-Specific-Application-Id AVP instead. Therefore the Gxx application identifier shall be included in the Auth-Application-Id AVP. A diameter session needs to be established for each Gateway Control session.

NOTE: Some of the AVPs included in the messages formats below are in bold to highlight that these AVPs are used by this specific protocol and do not belong to the original message definition in the DCC Application RFC 4006 [9] or Diameter Base Protocol RFC 3588 [5].

## 5a.6.2 CC-Request (CCR) Command

The CCR command, indicated by the Command-Code field set to 272 and the 'R' bit set in the Command Flags field, is sent by the BBERF to the PCRF in order to request QoS rules. The CCR command is also sent by the BBERF to the PCRF in order to indicate QoS rule related events or the termination of the Gateway Control session.

#### Message Format:

```
{ Origin-Realm }
    Destination-Realm }
   CC-Request-Type }
   { CC-Request-Number }
   [ Destination-Host ]
   [ Origin-State-Id ]
  *[ Supported-Features ]
  *[ Subscription-Id ]
  [ Network-Request-Support ]
  *[ Packet-Filter-Information ]
   [ Packet-Filter-Operation ]
   [ Framed-IP-Address ]
   [ Framed-IPv6-Prefix ]
   [ IP-CAN-Type ]
   [ RAT-Type ]
   [ Termination-Cause ]
   [ User-Equipment-Info ]
   [ QoS-Information ]
   [ Default-EPS-Bearer-QoS ]
0*2[ AN-GW-Address ]
   [ 3GPP-SGSN-MCC-MNC ]
   [ 3GPP-SGSN-Address ]
   [ 3GPP-SGSN-IPv6-Address ]
   [ RAI ]
   [ 3GPP-User-Location-Info]
   [ 3GPP-MS-TimeZone ]
   [ 3GPP2-BSID ]
   [ Called-Station-ID ]
  *[ TFT-Packet-Filter-Information ]
 *[ QoS-Rule-Report]
  *[ Event-Trigger]
  [ Session-Linking-Indicator ]
   [ Trace-Data ]
   [ Trace-Reference ]
 *[ Proxy-Info ]
  *[ Route-Record ]
  *[ AVP ]
```

#### 5a.6.3 CC-Answer (CCA) Command

The CCA command, indicated by the Command-Code field set to 272 and the 'R' bit cleared in the Command Flags field, is sent by the PCRF to the BBERF in response to the CCR command. It is used to provision QoS rules and event triggers for the bearer/session and to provide the selected bearer control mode for the Gateway Control session.

#### Message Format:

```
<CC-Answer> ::= < Diameter Header: 272, PXY >
                 < Session-Id >
                 { Auth-Application-Id }
                  { Origin-Host }
                 (Origin-Realm)
                 [ Result-Code ]
                 [ Experimental-Result ]
                 { CC-Request-Type }
                  CC-Request-Number
                * [ Supported-Features ]
                 [ Bearer-Control-Mode ]
                *[ Event-Trigger ]
                 [ Origin-State-Id ]
                * [ Redirect-Host ]
                 [ Redirect-Host-Usage ]
                 [ Redirect-Max-Cache-Time ]
                *[ QoS-Rule-Remove ]
                *[ QoS-Rule-Install ]
                 [ QoS-Information ]
                 [ Default-EPS-Bearer-QoS ]
                 [ Error-Message ]
                 [ Error-Reporting-Host ]
                *[ Failed-AVP ]
                *[ Proxy-Info ]
                *[ Route-Record ]
                *[ AVP ]
```

#### 5a.6.4 Re-Auth-Request (RAR) Command

The RAR command, indicated by the Command-Code field set to 258 and the 'R' bit set in the Command Flags field, is sent by the PCRF to the BBERF in order to provision QoS rules using the PUSH procedure initiate the provision of unsolicited QoS rules. It is used to provision QoS rules, event triggers and event report indications for the session.

#### Message Format:

```
<RA-Request> ::= < Diameter Header: 258, REQ, PXY >
                  < Session-Id >
                 { Auth-Application-Id }
                   Origin-Host }
                  Origin-Realm }
                  { Destination-Realm }
                   Destination-Host }
                 { Re-Auth-Request-Type }
                 [ Session-Release-Cause ]
                 [ Origin-State-Id ]
                *[ Event-Trigger ]
                *[ QoS-Rule-Remove ]
                *[ QoS-Rule-Install ]
                 [ QoS-Information ]
                 [ Default-EPS-Bearer-QoS ]
                *[ Proxy-Info ]
                *[ Route-Record ]
                *[ AVP]
```

#### 5a.6.5 Re-Auth-Answer (RAA) Command

The RAA command, indicated by the Command-Code field set to 258 and the 'R' bit cleared in the Command Flags field, is sent by the BBERF to the PCRF in response to the RAR command.

#### Message Format:

```
<RA-Answer> ::= < Diameter Header: 258, PXY >
                     < Session-Id >
                     { Origin-Host }
                     { Origin-Realm }
                     [ Result-Code ]
                     [ Experimental-Result ]
                     [ Origin-State-Id ]
                     [ RAT-Type ]
                     [ 3GPP-SGSN-MCC-MNC ]
                     [ 3GPP-SGSN-Address ]
                     [ 3GPP-SGSN-IPv6-Address ]
                     [ RAI ]
                     [ 3GPP-User-Location-Info ]
                     [ 3GPP-MS-TimeZone ]
                     [ 3GPP2-BSID ]
                   * [ QoS-Rule-Report]
                      Error-Message ]
                     [ Error-Reporting-Host ]
                   * [ Failed-AVP ]
                   * [ Proxy-Info ]
                   * [ AVP ]
```

# Annex A (normative): Access specific aspects (GPRS)

# A.1 Scope

This annex defines access specific aspects procedures for use of Gx/Gxx between PCRF and a GPRS IP-CAN.

#### A.2 Reference Model

In GPRS IP-CAN, the BBERF does not apply. The Gxx reference point is not applicable.

#### A.2 Functional Elements

#### A.2.1 PCRF

For GPRS it shall be possible to support policy control, i.e. access control and QoS control, on a per-PDP context basis for the UE initiated bearer control case.

# A.3 PCC procedures

# A.3.1 Request for PCC rules

At IP-CAN session establishment as described in clause 4.5.1, information about the user equipment (e.g. IMEISV), QoS negotiated and further QoS related information as detailed in Clause A.3.3.1, user location information (e.g. RAI, CGI/SAI) SGSN Address, SGSN country and network codes, APN and indication if the bearer is used as IMS signalling PDP context shall be provided. The PCEF shall provide the Bearer-Identifier AVP at the IP-CAN session establishment. In this case, the PCEF shall also include the Bearer-Operation AVP set to the value "Establishment". If information about the support of network-initiated bearer procedures is available, the Network-Request-Support AVP shall be provided.

NOTE: 3GPP TS 29.060 [18] appears to define the RAT type as optional over Gn/Gp interface. In fact the optionality is introduced solely for maintaining backwards compatibility at the protocol level between different versions of the protocol. It is mandatory for the RAT Type IE to be sent from the SGSN to the GGSN, as this is only for compatibility and it is also mandatory to be sent by the SGSN to the GGSN for Flow Based Charging as defined in 3GPP TS 23.060 [17]. For these reasons RAT Type is also mandatory to be included in the initial CC-Request as described in clause 4.5.1 of the current specification.

IP-CAN session modification with PCEF-requested rules, as described in clause 4.5.1, can occur in the following cases:

- When a new PDP Context is being established by the UE in an already existing IP-CAN Session.
- When a PDP context is being modified and an Event trigger is met.
- When a PDP context is being terminated.

In the case the PCRF performs the bearer binding (i.e. selected bearer control mode is UE\_ONLY) and:

- a new IP-CAN bearer is being established, the PCEF shall assign a new bearer identifier to this IP-CAN bearer, include this identifier within the Bearer-Identifier AVP, and include the Bearer-Operation AVP set to the value "Establishment", and supply QoS related information as detailed in Clause 4.5.5.0a;

- an existing IP-CAN bearer is being modified, the PCEF shall include the Bearer-Identifier AVP and the Bearer-Operation AVP set to the value "Modification", and supply QoS related information as detailed in Clause 4.5.5.0a. If the Event trigger that caused the IP-CAN bearer modification applies at session level (i.e. it is common to all the bearers belonging to that IP-CAN session), PCEF shall send a single CC-Request for all the affected bearers. In this case, the Bearer-Identifier AVP shall not be included to indicate that it applies to all the IP-CAN bearers in the IP-CAN session.

In the case both the PCRF and the PCEF may perform the bearer binding (i.e. selected bearer control mode is UE\_NW):

- If the UE request the establishment of a new IP-CAN bearer, the PCEF shall assign a new bearer identifier to this IP-CAN bearer, include this identifier within the Bearer-Identifier AVP, and include the Bearer-Operation AVP set to the value "Establishment", the UE-provided TFT filters and the requested QoS of the new IP-CAN bearer and further QoS related information as detailed in Clause 4.5.5.0a.
- If an existing IP-CAN bearer is being modified:
  - If the PCEF has not yet notified the PCRF about this IP CAN bearer and the UE assigns one or more Traffic Flow template(s) within an IP CAN Bearer modification request, the PCEF shall assign a new bearer identifier to this IP-CAN bearer, and shall include the Bearer-Identifier AVP and the Bearer-Operation AVP set to the value "Establishment", the UE-provided TFT filters and the requested QoS of the new IP-CAN bearer and further QoS related information as detailed in Clause 4.5.5.0a. The PCEF shall modify the received requested QoS by removing the bandwidth required for PCC rules the PCEF has previously bound to this IP CAN bearer and indicate this modified requested QoS to the PCRF.

NOTE: The details how the bandwidth required for PCC rules the PCEF has previously bound to this IP CAN bearer are calculated are ffs, e.g. the significance of the maximum and guaranteed bandwidth per PCC rule in this calculation.

- If the PCEF has already notified the PCRF about this IP CAN bearer, the PCEF shall include the Bearer-Identifier AVP and the Bearer-Operation AVP set to the value "Modification" and QoS related information as detailed in Clause 4.5.5.0a. If the PCEF has received a new requested QoS as part of an IP CAN bearer modification request, the PCEF shall modify this received requested QoS by removing the bandwidth required for PCC rules the PCEF has previously bound to this IP CAN bearer and indicate this modified requested QoS to the PCRF.

NOTE: The details how the bandwidth required for PCC rules the PCEF has previously bound to this IP CAN bearer are calculated are ffs, e.g. the significance of the maximum and guaranteed bandwidth per PCC rule in this calculation.

If the Event trigger that caused the IP-CAN bearer modification applies at session level (i.e. it is common to all the bearers belonging to that IP-CAN session), PCEF shall send a single CC-Request for all the affected bearers. In this case, the Bearer-Identifier AVP shall not be included to indicate that it applies to all the IP-CAN bearers in the IP-CAN session. If the Event trigger that caused the IP CAN bearer modification applies at bearer level, the Charging-Rule-Report AVP shall include all the affected PCC rules.

If the PCRF does not accept one or more of the TFT filters provided by the PCEF in a CC Request (e.g. because the PCRF does not allow the UE to request enhanced QoS for services not known to the PCRF), the PCRF shall reject the request using a CC Answer with the Gx experimental result code TRAFFIC\_MAPPING\_INFO\_REJECTED (5144). If the PCEF receives a CC Answer with this code, the PCEF shall reject the IP-CAN session establishment or modification that initiated the CC Request by applying a proper cause code and other parameters as per 3GPP TS 29.060 [18].

## A.3.2 Provisioning of PCC rules

If the PCRF performs the bearer binding and installs or activates a new PCC rule, the PCRF shall indicate the IP CAN bearer where the new rule shall be installed or activated using a Bearer-Identifier AVP within the Charging-Rule-Install AVP. If the PCRF modifies an already installed PCC rule, the PCRF does not need to indicate the bearer. If the PCEF obtains an updated definition of a PCC rule within a Charging-Rule-Install AVP without a Bearer-Identifier AVP, the PCEF shall continue to apply the PCC rule to the IP CAN bearer that has previously been indicated.

If the PCRF does not perform the bearer binding and installs or activates a new PCC rule, the PCRF does not indicate the bearer within the Charging-Rule-Install AVP. The PCEF shall then perform the bearer binding and select the IP CAN bearer where the provisioned new PCC rule is applied.

If the PCRF performs the bearer binding, the PCRF may move previously installed or activated PCC rule(s) from one IP CAN bearer to another IP CAN bearer. To move such PCC rule(s), the PCRF shall indicate the new bearer using the Bearer-Identifier AVP within a Charging-Rule-Install AVP and shall indicate the charging rules(s) to be moved using Charging-Rule name AVP(s), and/or a Charging-Rule-Base-Name AVP(s), and/or Charging-Rule-Definition AVP(s) (for PCC rule(s) that are modified at the same time). The PCEF shall then apply these PCC rules at the new indicated IP CAN bearer and shall remove them from the IP CAN bearer where the rules previously had been applied.

The PCRF may request the establishment of a bearer dedicated to IMS signalling by providing the applicable PCC rules to the PCEF.

When the PCEF includes the Bearer-Usage AVP required for the bearer within the CCR command during the IP-CAN session establishment procedure, the PCRF shall provide the Bearer-Usage AVP back in the response with the authorized usage. If the PCEF includes IMS\_SIGNALLING within the Bearer-Usage AVP and the PCRF accepts that the default bearer is dedicated to IMS signalling, the PCRF shall include the IMS\_SIGNALLING within the Bearer-Usage AVP. In this case, the PCRF shall restrict the bearer to only be used for IMS signalling as specified in 3GPP TS 23.228 [31] by applying the applicable QCI for IMS signalling.

If the PCEF include the IMS\_SIGNALLING within the Bearer-Usage AVP in the CCR command, but the PCRF does not include the IMS\_SIGNALLING within the Bearer-Usage AVP in the CCA command, the PCC Rules provided by the PCRF shall have a QCI value different from the QCI value for IMS signalling.

When the PCRF performs the bearer binding and the UE initiates a Secondary PDP Context Activation, if the PCEF includes the Bearer-Usage AVP indicating IMS\_SIGNALLING and the PCRF accepts that a bearer dedicated to IMS signalling shall be used, the PCRF shall return the IMS\_SIGNALLING within the Bearer-Usage AVP. The provided PCC rules shall have the QCI applicable for IMS signalling.

#### A.3.2.1 PCC rule request for services not known to PCRF

When the PCRF receives a request for PCC rules while no suitable authorized PCC rules are configured in the PCRF, and if the user is not allowed to access AF session based services but is allowed to request resources for services not known to the PCRF, refer to subclause 4.5.2, the PCRF may downgrade the bitrate parameters and the QCI according to PCC internal policies when authorizing the request.

## A.3.2.2 Selecting a PCC rule and IP CAN Bearer for Downlink IP packets

TFT filters shall not be applied to assign downlink IP packets to PDP contexts if PCC is enabled for an APN.

## A.3.3 Provisioning and Policy Enforcement of Authorized QoS

For 3GPP-GPRS, default EPS bearer QoS provisioning and enforcement is not applicable.

#### A.3.3.0 Overview

The PCRF may provide the authorized QoS that applies to a bearer to the PCEF. When the authorized QoS applies to an IP CAN bearer, it shall be provisioned outside a Charging-Rule-Definition AVP and it shall also include the Bearer-Identifier AVP to indicate what bearer it applies to.

If the PCRF performs the bearer binding, the authorized QoS per IP CAN bearer presents the QoS for this IP CAN bearer. Authorized QoS per QCI is not applicable. If the PCEF performs the bearer binding, the authorized QoS per IP CAN bearer is not applicable.

The Provisioning of authorized QoS per IP CAN bearer may be performed separate or in combination with the PCC rule provisioning procedure in Clause 4.5.2.

In case the PCRF provides PCC rules dynamically, authorised QoS information for the IP-CAN bearer (combined QoS) may be provided. For a predefined PCC rule within the PCEF the authorized QoS information shall take affect when the PCC rule is activated.

The PCEF shall make sure that the total QoS information of the PCC rules for one IP-CAN bearer does not exceed the authorized QoS information, i.e. the information received from the PCRF.

#### A.3.3.1 Provisioning of authorized QoS per IP CAN bearer

The authorized QoS per IP-CAN bearer is used if the bearer binding is performed by the PCRF (as defined in [8]).

The PCEF will request the authorization of an IP CAN bearer establishment or modification by the PCRF using the "Request for PCC rules" procedure if the related conditions outlined in Clause 4.5.1 apply. While executing this procedure, the PCEF shall apply the following QoS related procedures:

When the UE request the establishment of a new IP-CAN bearer, the PCEF shall derive the requested QoS information. The PCEF shall use Table A.4.1.1 to map the requested QoS within the IP CAN bearer establishment request to the QoS-Information AVP. If the PCEF receives the 'upgrade QoS Supported' flag set to '1' in the Common Flag Information element within the corresponding Create PDP context request (3GPP TS 29.060[18]), the PCEF shall supply the QoS-Upgrade AVP with value QoS\_UPGRADE\_SUPPORTED. The PCEF shall request a new PCC decisions using a CCR command including the requested QoS information within the QoS-Information AVP, in the CCR command to be sent to the PCRF.

The PCEF shall then wait for the corresponding CCA before replying to the IP-CAN bearer establishment request.

- If at any point of time the PCEF receives a request for a modification of an already existing IP-CAN bearer that matches event triggers supplied by the PCRF for the IP CAN session, the PCEF shall also request a new PCC decisions using a CCR command including the corresponding event triggers in the Event-Trigger AVP. If a QoS change for the existing IP-CAN bearer is requested the PCEF shall include the requested QoS information within the QoS-Information AVP in the CCR. If the PCEF receives within the corresponding Update PDP context request the 'upgrade QoS Supported' flag in the Common Flag Information element (3GPP TS 29.060[18]) set to a different value than previously communicated to the PCRF, the PCEF shall supply the QoS-Upgrade AVP indicating the new value. If the PCEF receives within the Update PDP context request the 'No QoS negotiation' flag set to '1' in the Common Flag Information element (3GPP TS 29.060[18]), the PCEF shall supply the QoS-Negotiation AVP with the value NO\_QoS\_NEGOTIATION.

The PCEF shall wait for the corresponding CCA before replying to the IP-CAN bearer modification request.

When receiving a CCR with a QoS-Information AVP, the PCRF shall decide upon the requested QoS information within the CCR command.

- The PCRF may compare the authorized QoS derived according to Clause 6.3 of 3GPP TS 29.213 with the requested QoS. If the requested QoS is less than the authorised QoS, the PCRF may either request to upgrade the IP CAN QoS by supplying that authorised QoS in the QoS-Information AVP to the PCEF (e.g. if the PCRF has exact knowledge of the required QoS for the corresponding service), or the PCRF may only authorise the requested QoS by supplying the requested QoS in the QoS-Information AVP to the PCEF (e.g. if the PCRF only derives upper limits for the authorized QoS for the corresponding service). If the requested QoS is higher than the authorised QoS, the PCRF shall downgrade the IP CAN QoS by supplying the authorised QoS in the QoS-Information AVP to the PCEF.

The following restrictions apply to the PCRF QoS authorization process:

- If the QoS-Negotiation AVP is received by the PCRF indicating that QoS negotiation is not allowed, the PCRF shall provision the requested QoS as authorized QoS.
- If the QoS-Upgrade AVP has been received by the PCRF indicating that QoS upgrade is not supported, the PCRF shall not provision an authorized QoS that is higher than the requested QoS

If for any reason the PCRF cannot authorize the requested QoS (e.g. authorized QoS would exceed the subscribed QoS), the PCRF shall indicate to the PCEF that the request is rejected by answering with a CCA command including the Experimental-Result-Code AVP set to the value DIAMETER\_ERROR\_BEARER\_NOT\_AUTHORIZED (5143) together with the bearer-identifier AVP. Otherwise, the PCRF shall provide a response for the CCR to the PCEF by issuing a CCA command without this experimental result code. The PCRF may use this CCA at the same time for the solicited PCC rule provisioning procedure in Clause 4.5.2. The CCA command shall include a QoS-Information AVP at command level including the Bearer-Identifier AVP used in the corresponding CCR and the authorized QCI and

bitrates. If PCRF decides to move rules between bearers, the CCA command shall also include the QoS-Information AVP(s) for the impacted bearers.

The PCRF may also decide to modify the authorized QoS per IP CAN bearer if it receives a CCR with other event triggers, for instance if the PCRF moves PCC rules from one IP-CAN bearer to another (e.g. in GPRS due to a TFT change). The PCRF shall then provision the updated authorized QoS per IP CAN bearer in the CCA within a QoS-Information AVP at command level including the corresponding Bearer-Identifier AVP.

The PCRF may decide to modify the authorized QoS per IP CAN bearer at any time. However, if the QoS-Upgrade AVP has been received by the PCRF indicating that QoS upgrade is not supported, the PCRF shall not upgrade the authorized QoS. To modify the authorized QoS per IP CAN bearer, The PCRF shall send an unsolicited authorization to the PCEF. The unsolicited authorization shall be performed by sending a RAR command to the PCEF and including the QoS-Information AVP(s) with the new authorized values per IP CAN bearer. The PCRF may use this RAR at the same time for the unsolicited PCC rule provisioning procedure in Clause 4.5.2. If the trigger to modify the authorized QoS comes from the AF, before starting an unsolicited provisioning, the PCRF may start a timer to wait for a UE requested corresponding PDP context modification. At the expiry of the timer, if no PCC rule request has previously been received by the PCRF, the PCRF should go on with the unsolicited authorization as explained above.

In addition to a provisioning of the "Authorized QoS" per IP CAN Bearer, the PCRF may also provide an authorized QoS per PCC rule.

#### A.3.3.2 Policy enforcement for authorized QoS per IP CAN bearer

The PCEF is responsible for enforcing the policy based authorization, i.e., to ensure that the requested QoS is in-line with the 'Authorized QoS' per IP-CAN bearer, as described in Clause 4.5.5.1.

Upon reception of an authorized QoS per IP-CAN bearer within a CCA or RAR command, the PCEF shall perform the mapping from that "Authorised QoS" information for the IP-CAN bearer into authorised UMTS QoS information according to Table A.4.1.1. The authorised UMTS QoS information is further processed by the UMTS BS Manager within the GGSN.

If the PCEF receives a solicited authorization decision from the PCRF (i.e. a decision within a CCA) and the requested QoS received within the IP-CAN bearer establishment or modification request that triggered the corresponding request for the authorization decision does not match the authorised QoS, the PCEF shall adjust the requested QoS information to the authorised QoS information within the IP-CAN bearer establishment or modification response.

The PCEF may store the authorized QoS of an active IP-CAN bearer in order to be able to make local decisions, when the UE requests for an IP-CAN bearer modification.

When the PCEF receives an unsolicited authorisation decision from the PCRF (i.e. a decision within a RAR) with updated QoS information for an IP-CAN bearer, the PCEF shall update the stored authorised QoS. If the existing QoS of the IP-CAN bearer does not match the updated authorised QoS the PCEF shall perform a network initiated IP-CAN bearer modification to adjust the QoS to the authorised level.

If the PCEF provide authorized QoS for both, the IP-CAN bearer and PCC rule(s), the enforcement of authorized QoS of the individual PCC rules shall take place first.

## A.3.3.2a Policy provisioning for authorized QoS per service data flow

If the PCRF performs the bearer binding for a service data flow, the PCRF may optionally provision an authorized QoS for that service data flow.

#### A.3.3.3 Policy enforcement for authorized QoS per service data flow

If the PCRF provides authorized QoS for both, the IP-CAN bearer and PCC rule(s), the enforcement of authorized QoS of the individual PCC rules shall take place first.

The mapping from the authorized QoS parameters to the UMTS QoS parameters shall be performed according to Table A.4.1.1.

#### A.3.3.3a Coordination of authorized QoS scopes in mixed mode

For mixed mode the PCEF will request the authorization of an IP CAN bearer establishment or modification by the PCRF using the "Request for PCC rules" procedure if the related conditions outlined in Clause 4.5.1 apply. The PCEF shall then substract the guaranteed bitrate for the PCC rule it has bound to that IP CAN bearer from the requested QoS of that IP CAN bearer and request the authorization of the remaining QoS from the PCRF within the within the QoS-Information AVP.

The PCRF shall authorize the bandwidth for an IP CAN bearer which is required for the PCC rules it has bound to this IP CAN bearer. The PCEF shall add to the PCRF-provisioned authorized bandwidth of an IP CAN bearer the required bandwidth of all PCC rules it has bound to that IP CAN bearer unless the derived MBR value exceeds a possibly provisioned authorized QoS per QCI for the bearerer's QCI (see Clause 4.5.5.6).

#### A.3.3.3b Provisioning of authorized QoS per QCI

If the PCRF performs the bearer binding the PCRF shall not provision an authorized QoS per QCI.

Policy provisioning for authorized QoS per QCI may apply when the IP-CAN type is 3GPP-GPRS. It shall be performed according to clause 4.5.5.5.

#### A.3.3.4 Policy enforcement for authorized QoS per QCI

Policy enforcement for authorized QoS per QCI may apply when the IP-CAN type is 3GPP-GPRS. It shall be performed according to clause 4.5.5.6.

The mapping from the authorized QoS parameters to the UMTS QoS parameters shall be performed according to Table A.4.1.1.

### A.3.4 Indication of IP-CAN Bearer Termination Implications

When a PDP context is terminated, , the PCEF shall apply the "Indication of IP CAN Bearer Termination Implications" procedure to inform the PCRF about implications of this bearer termination if any of the following conditions apply while the IP-CAN Session remains active:

- A PDP Context is terminated, which has been initiated by the UE.
- A PDP Context is terminated, which has been initiated by the network (e.g. SGSN).

Editor's Note: It is ffs if the indication of bearer termination is also applicable if the provisioned total QoS is reduced compared to what has been provisioned in the Authorized-QoS AVP on session level.

The following exceptions to clause 4.5.6 shall apply in 3GPP-GPRS.

When the PCRF performs bearer binding, the PCEF shall also supply the Bearer-Identifier and Bearer-Operation AVPs to indicate "Termination" of a specific bearer in a CC-Request with CC-Request-Type AVP set to the value "UPDATE\_REQUEST".

When the PCRF receives the CC-Request indicating the implications of a bearer termination, it shall acknowledge the message by sending a CC-Answer to the PCEF. The PCRF has the option to make a new PCC decision for the affected PCC Rules. Within the CC-answer, the PCRF may provision PCC rules as detailed in clause 4.5.2. When the PCRF performs the bearer binding, the PCRF may provision PCC rules e.g. to move PCC rules previously applied to the terminated IP CAN bearer to any of the remaining IP CAN bearer(s). The Bearer-Identifier of the selected bearer(s) will be provided. The PCEF shall remove all PCC rules previously applied to the terminated IP CAN bearer, which have not been moved.

The PCEF shall remove all PCC rules previously applied to the terminated IP CAN bearer, which have not been moved.

If the last PDP context within an IP CAN session is being terminated, the PCEF shall apply the procedures in clause A.3.5 to indicate the IP CAN session termination

#### A.3.5 Indication of IP-CAN Session Termination

For GPRS, an IP-CAN session is terminated when the last PDP Context within the IP-CAN session is being terminated. The procedure described in clause 4.5.7 applies here.

#### A.3.6 Request of IP-CAN Bearer Termination

If no more PCC rules are applied to an IP CAN bearer, the PCEF shall send a PDP context deactivation request.

If the termination of the last IP CAN bearer within an IP CAN session is requested, the PCRF and PCEF shall apply the procedures in clause A.3.7.

If the selected Bearer Control Mode is UE-only, the PCRF may request the termination of an existing IP CAN bearer within an IP CAN session by using the PCC rule provisioning procedures in clause 4.5.2 to remove all PCRF-provisioned PCC rules and deactivate all PCC rules predefined within the PCEF, which have been applied to this IP CAN bearer. The PCRF may either completely remove these PCC rules from the IP CAN session or move them to another IP CAN bearer within the IP CAN session.

If the PCEF performs the IP CAN bearer binding, the PCRF is not aware that it requests the termination of an IP CAN bearer by removing certain PCC rules. If upon removal of the PCC rules, there are no more PCC rules active in the PCEF for an IP-CAN bearer, the PCEF shall initiate the bearer termination procedure. Further details of the binding mechanism can be found in 3GPP TS 29.213 [8].

If the selected Bearer Control Mode (BCM) is UE-only, and the PCRF receives a trigger for the removal of all PCC rules bound to an IP CAN bearer from the AF, the following steps apply. In order to avoid race conditions, the PCRF should start a timer to wait for the UE-initiated termination message. If a UE-initiated termination of an IP CAN bearer is performed before timer expiry, the PCRF will receive an Indication of IP-CAN Bearer Termination Implications according to Clause 4.5.6 and shall then not perform the network-initiated termination of that IP CAN bearer. Otherwise, if the timer expires, the PCRF shall remove/deactivate all the PCC rules that have been previously installed/activated for that IP-CAN bearer.

If the PCRF decides to remove all PCC rules bound to an IP CAN bearer due to an internal trigger or trigger from the SPR, the PCRF shall instantly remove/deactivate all the PCC rules that have been previously installed/activated on that IP-CAN bearer.

If no more PCC rules are applied to an IP CAN bearer, the PCEF shall terminate the IP CAN bearer.

## A.3.7 Request of IP-CAN Session Termination

The procedure described in clause 4.5.9 applies with the following changes:

If no more PCC rules are applied to an IP CAN session, the PCEF shall send a PDP context deactivation request with the teardown indicator set to indicate that the termination of the entire IP-CAN session is requested.

If the selected Bearer Control Mode (BCM) is UE-only, and the PCRF receives a trigger for the removal of all PCC rules bound to an IP CAN session from the AF, the following steps apply. In order to avoid race conditions, the PCRF should start a timer to wait for the UE-initiated bearer termination message. If a UE-initiated bearer termination of an IP CAN session is performed before timer expiry, the PCRF will receive an Indication of IP-CAN Session Termination according to Clause A.3.5 and shall then not perform the network-initiated termination of that IP CAN session. Otherwise, if the timer expires, the PCRF shall remove/deactivate all the PCC rules that have been previously installed or activated for that IP-CAN session.

#### A.3.8 Bearer Control Mode Selection

The GGSN shall only include the Network-Request-Support AVP if it supports this procedure and both the UE and the SGSN have previously indicated to the GGSN (refer to 3GPP TS 23.060 [17] and 29.060 [18]) that they also support it. The Network-Request-Support AVP shall be included if the GGSN received it from the SGSN.

The PCRF derives the Selected Bearer-Control-Mode AVP based on the received Network-Request-Support AVP, access network information, subscriber information and operator policy. The Selected Bearer-Control-Mode AVP shall

be provided to the GGSN using the PCC Rules provision procedure at IP-CAN session establishment. The GGSN should forward it to the UE. The selected value is applicable to all PDP Contexts within the activated PDP Address/APN pair.

The BCM selection procedure can also be triggered as a consequence of a change of SGSN.

The values defined in 5.3.23 for the Bearer-Control-Mode AVP apply with the following meaning:

UE\_ONLY (0)

This value is used to indicate that the UE shall request any additional PDP Context establishment.

RESERVED (1)

This value is not used in this Release.

UE\_NW (2)

This value is used to indicate that both the UE and PCEF may request any additional PDP Context establishment and add own traffic mapping information to a PDP Context.

## A.3.9 Bearer Binding Mechanism

There are no access specific procedures defined for bearer binding.

#### A.3.10 Void

#### A.3.11 PCC Rule Error Handling

In addition to the procedures described in clause 4.5.12 the following procedures apply:

If the PCRF performs the bearer binding, for predefined PCC rules that contain only uplink service data flow filters which are known to the PCRF, the PCEF may include the Bearer-Identifier AVP within the Charging-Rule-Report AVP to indicate the affected IP-CAN bearer from a failed PCC rule activation. If no Bearer-Identifier is provided then the PCRF shall assume that PCC rule failed to activate to all assigned IP-CAN bearers

NOTE: In such a case the same PCC rule can be activated to multiple IP-CAN bearers of the same IP-CAN session.

## A.4 QoS Mapping

## A.4.1 GPRS QCI to UMTS QoS parameters mapping

The mapping of GPRS QCI to UMTS QoS parameters is shown in the following table (coming from TS 23.203 [7] Annex A table A.3):

Table A.4.1.1: Mapping for GPRS QoS Class Identifier to/from UMTS QoS parameters

QoS-Class-	UMTS QoS parameters									
Identifier AVP Value	Traffic Class	THP	Signalling Indication	Source Statistics Descriptor						
1	Conversational	n/a	n/a	speech (NOTE)						
2	Conversational	n/a	n/a	unknown						
3	Streaming	n/a	n/a	speech (NOTE)						
4	Streaming	n/a	n/a	unknown						
5	Interactive	1	Yes	n/a						
6	Interactive	1	No	n/a						
7	Interactive	2	No	n/a						
8	Interactive	3	No	n/a						
9	Background	n/a	n/a	n/a						
	5 2001g.com 170 170 170									

NOTE: This table defines the mapping for GPRS QCI to/from UMTS QoS parameters for pre-release 8 GPRS. The characteristics of GPRS QCIs are independent from the standardized QCI characteristics for EPS.

# Annex B (normative):

# Access specific aspects, 3GPP (GERAN/UTRAN/E-UTRAN) EPS

## B.1 Scope

This annex defines access specific aspects procedures for use of Gx/Gxx between PCRF and a 3GPP EPC IP-CAN.

#### B.2 Functional Elements

#### B.2.1 PCRF

There are no access specific procedures defined.

#### B.2.2 PCEF

There are no access specific procedures defined.

#### B.2.3 BBERF

There are no access specific procedures defined.

# B.3 PCC procedures

# B.3.1 Request for PCC and/or QoS rules

This procedure is defined in clauses 4.5.1 and 4a.5.1 with some additions.

If information about the support of network-initiated bearer procedures is available in the PCEF, the Network-Request-Support AVP shall be provided via the Gx reference point.

For GERAN and UTRAN accesses, if the UE request includes modified QoS information, the QoS-Information AVP provided by the PCEF within the CC-Request may indicate the updated QCI and/or GBR change for the affected packet filters.

## B.3.2 Provisioning of PCC and/or QoS rules

For GTP-based 3GPP accesses, the PCRF may request the establishment of a bearer dedicated to IMS signalling by providing the applicable PCC rules to the PCEF.

For PMIP-based 3GPP accesses, the PCRF may request the establishment of a bearer dedicated to IMS signalling by providing the applicable QoS rules to the BBERF.

When the PCEF includes the Bearer-Usage AVP required for the default bearer within the CCR command during the IP-CAN session establishment procedure, the PCRF shall provide the Bearer-Usage AVP back in the response with the authorized usage.

If during IP-CAN session establishment procedure, the PCEF includes IMS\_SIGNALLING within the Bearer-Usage AVP and the PCRF accepts that the default bearer is dedicated to IMS signalling, the PCRF shall include the

IMS\_SIGNALLING within the Bearer-Usage AVP. In this case, the PCRF shall restrict the bearer to only be used for IMS signalling as specified in 3GPP TS 23.228 [31] by applying the applicable QCI for IMS signalling.

If the PCEF include the IMS\_SIGNALLING within the Bearer-Usage AVP in the CCR command, but the PCRF does not include the IMS\_SIGNALLING within the Bearer-Usage AVP in the CCA command, the PCC Rules provided by the PCRF shall have a QCI value different from the QCI value for the IMS signalling.

When UE initiates a resource modification request, if the PCEF includes the Bearer-Usage AVP indicating IMS\_SIGNALLING and the PCRF accepts that a bearer dedicated to IMS signalling shall be used, the PCRF shall return the IMS\_SIGNALLING within the Bearer-Usage AVP. The provided PCC rules shall have the QCI applicable for IMS signalling.

# B.3.3 Provisioning and Policy Enforcement of Authorized QoS

#### B.3.3.1 Provisioning of authorized QoS per APN

There are no access specific procedures defined.

#### B.3.3.2 Policy enforcement for authorized QoS per APN

There are no access specific procedures defined.

#### B.3.3.3 QoS handling for interoperation with Gn/Gp SGSN

When the PCEF receives the establishment or modification of an IP-CAN bearer from a Gn/Gp SGSN, the PCEF shall derive the requested QoS information in the CC-Request command following the mapping rules included in 3GPP TS 23.401 [32] Annex E as follows:

- Guaranteed-Bitrate-UL AVP and Guaranteed-Bitrate-DL AVP shall be obtained from the bearer parameter GBR received within the PDP-Context.
- APN-Aggregate-Max-Bitrate-UL AVP and APN-Aggregate-Max-Bitrate-DL AVP shall be mapped from the bearer parameter MBR received within the initial PDP-Context for the IP-CAN session. When the PCEF receives a request for modification of the MBR for this PDP context, the modified values shall be provided within the APN-Aggregate-Max-Bitrate-UL AVP and/or APN-Aggregate-Max-Bitrate-DL AVP.
- Default-EPS-Bearer-QoS AVP shall be derived based on the QoS bearer parameters included in the initial PDP-Context received for the IP-CAN session. When the PCEF receives a request for modification of this PDP context that modifies either the QoS-Class-Identifier AVP or Allocation-Retention-Priority AVP, the modified values shall be provided as part of the Default-EPS-Bearer-QoS AVP.
- The Allocation-Retention-Priority AVP shall be derived as follows:
  - The Pre-emption-Capability AVP and Pre-emption-Vulnerability AVP shall be set based on operator policies.
  - The Priority-Level AVP is derived as described in table B.3.3.3.1:

Table B.3.3.3.1: Mapping of ARP to Priority-Level AVP

ARP Value	Priority-Level AVP
1	1
2	H+1
3	M+1

NOTE: The values of H (high priority) and M (medium priority) can be set according to operator requirements to ensure proper treatment of users with higher priority level information. The minimum value of H is 1. The minimum value of M is H+1.

- QoS-Class-Identifier AVP may be derived based on table B.3.3.3.2:

Table B.3.3.3.2: Mapping between QoS-Class-Identifier AVP values and UMTS QoS parameter values

QoS- Class- Identifier AVP value	Traffic Class	Traffic Handling Priority	Signalling Indication	Source Statistics Descriptor					
1	Conversational	N/A	N/A	Speech					
2	Conversational	N/A	N/A	Unknown (NOTE 1)					
3	Conversational	N/A	N/A	Unknown (NOTE 2)					
4	Streaming	N/A	N/A	Unknown (NOTE 3)					
5	Interactive	1	Yes	N/A					
6	Interactive	1	No	N/A					
7	Interactive	2	No	N/A					
8	Interactive	3	No	N/A					
9	Background	N/A	N/A	N/A					
NOTE 1:	J								
NOTE 2:	When QCI 3 is mapped to UMTS QoS parameter values, the Transfer Delay parameter is set to 80 ms as the lowest possible value. When UMTS QoS parameter values are mapped to a QCI, QCI 3 is used for conversational/unknown if the Transfer Delay parameter is lower than 150 ms.								
NOTE 3:	When QCI 4 is mapped to U Streaming/Unknown. When Streaming/Unknown and St	JMTS QoS parame UMTS QoS param	eter values, it is ma neter values are ma	pped to apped to a QCI,					

The PCRF shall provide the authorized QoS information according to clause 4.5.5.2 (when the authorized QoS applies to the service data flow), clause 4.5.5.8 (when the authorized QoS applies at APN level) or 4.5.5.9 (when the authorized QoS applies to the default bearer).

When the PCEF receives the authorized QoS information applicable for the service data flow, the PCEF shall act according to clause 4.5.5.3. The PCEF shall then derive the QoS information of the PDP context from the calculated authorized QoS as follows:

- For non-GBR bearers, the bearer parameter MBR shall be set to the value of the authorized APN-Aggregate-Max-Bitrate-UL and APN-Aggregate-Max-Bitrate-DL AVPs. For GBR-bearers the MBR and GBR of the PDP-Context shall be mapped one-to-one from the MBR and GBR values calculated for that bearer according to clause 4.5.5.3.
- The Allocation-Retention-Priority AVP received as part of the PCC Rule shall be used to bind the PCC rules to the corresponding bearer.

NOTE: A mapping from the Allocation-Retention-Priority AVP into the pre-Rel-8 bearer parameter ARP is not required for a P-GW when connected to an SGSN via Gn/Gp as any change of the bearer ARP parameter may get overwritten by the SGSN due to subscription enforcement. However, the P-GW should not combine PCC rules with different Priority-Level AVP values onto the same PDP context to enable a modification of the bearer ARP without impacting the assignment of services to bearers after a handover to E-UTRAN.

- The PCEF may derive the Traffic Class, Traffic Handling Priority, Signalling Indication and Source Statistics Descriptor from the QoS-Class-Identifier AVP based on the table B.3.3.3.2. The standardized QCI characteristics may be derived from the QoS-Class-Identifier AVP according to table 6.1.7 in 3GPP TS 23.203[7].

NOTE: Derivation of other values received as part of the QoS-Class-Identifier AVP is not specified and will be based on operator specific policies.

When the PCEF receives the authorized QoS information applicable for the default bearer as part of the Default-EPS-Bearer-QoS AVP, the PCEF shall then derive the QoS information corresponding to the initial PDP Context from the QoS-Class-Identifier AVP and Allocation-Retention-Priority AVP, following the same derivation rules as when the QoS information is received as part of the PCC Rule.

When the PCEF receives the authorized QoS information applicable for the APN, the PCEF shall act according to clause 4.5.5.8. The PCEF shall modify the pre-Rel-8 MBR for the PDP contexts with Traffic Class "Interactive" and "Background".

When the PCEF receives the Secondary PDP Context Activation command, the PCEF shall derive the QoS information and packet filter information, and interact with PCRF by applying the UE initiated resource modification procedure as specified in clause 4.5.1.

#### B.3.4 Packet-Filter-Information AVP

In addition to the definition of the Packet-Filter-Information AVP in clause 5.3.55, for E-UTRAN the Packet-Filter-Information AVPs shall be derived from the information defined in 3GPP TS 24.008 [13].

#### B.3.5 Bearer Control Mode Selection

Bearer Control Mode Selection shall take place via the Gx reference point according to clause 4.5.10.

#### B.3.6 Trace activation/deactivation at P-GW

In case of a PMIP-based 3GPP access the S-GW sends the trace activation and deactivation to the P-GW via the PCRF. To activate the trace, the S-GW sends the Trace Information to the PCRF in a CCR message within a Trace-Data AVP and with an Event-Trigger AVP containing the value PGW\_TRACE\_CONTROL. The PCRF sends the Trace-Data and Event-Trigger AVPs within an Event-Report-Indication AVP further to the P-GW in a CCA message (upon IP-CAN session establishment) or RAR message. To deactivate the trace, the S-GW sends the Trace Reference to the PCRF in a CCR message within a Trace-Reference AVP and with an Event-Trigger AVP containing the value PGW\_TRACE\_CONTROL. The PCRF sends the Trace-Reference and Event-Trigger AVPs within an Event-Report-Indication AVP further to the P-GW in a RAR message.

# Annex C (Informative): Mapping table for type of access networks

PDN-GW can receive information about the access networks that are used by the UE to connect to EPS over several reference points. Table C-1 maps the values of the IANA registered Access Technology Types used for PMIP in 3GPP TS 29.275 [28] with the values of the RAT types specified for GTPv2 in 3GPP TS 29.274 [22] and with the values of the RAT types and IP-CAN types specified in this specification.

Table C-1: Mapping table for type of access network code values

regis	Technology Type tered with IANA, see PTS 29.275 [28]		elated RAT-Type, see subclause 5.3.31		Type specified for v2, see 3GPP TS 29.274 [22]	IP-CAN-Type, see subclause 5.3.27 (NOTE)		
Value		Value	Description	Value	Description	Volue	Description	
0	Reserved	value	Description	value 0	<reserved></reserved>	value	Description	
1	Virtual			-	<16261A60>			
2	PPP							
3	IEEE 802.3							
4	IEEE 802.11a/b/g	0	WLAN	3	WLAN			
5	IEEE 802.16e	U	WLAN	<u> </u>	VVLAIN	6 3	Non-3GPP-EPS WiMAX	
6	3GPP GERAN	1001	GERAN	2	GERAN	0	3GPP-GPRS	
						5	3GPP-EPS	
7	3GPP UTRAN	1000	UTRAN	1	UTRAN	0	3GPP-GPRS	
						5	3GPP-EPS	
8	3GPP E-UTRAN	1004	EUTRAN	6	EUTRAN	5	3GPP-EPS	
9	3GPP2 eHRPD	2003	EHRPD			6	Non-3GPP-EPS 3GPP2	
10	3GPP2 HRPD	2001	HRPD			6 4	Non-3GPP-EPS 3GPP2	
11	3GPP2 1xRTT	2000	CDMA2000_1X			6 4	Non-3GPP-EPS 3GPP2	
12	3GPP2 UMB	2002	UMB			6 4	Non-3GPP-EPS 3GPP2	
13-255	Unassigned							
		1002	GAN	4	GAN	0	3GPP-GPRS	
						5	3GPP-EPS	
		1003	HSPA_EVOLUTION	5	HSPA Evolution	0	3GPP-GPRS	
						5	3GPP-EPS	
						1	DOCSIS	
						2	xDSL	

NOTE: The mapping of RAT-Type and Access Technology Type parameters to IP-CAN-Type depends on the packet core the radio access network is connected to. Possible mappings are listed in the IP-CAN-Type column.

# Annex D (normative): Access specific aspects (EPC-based Non-3GPP)

# D.1 Scope

This annex defines access specific procedures for use of Gxx between PCRF and a Non-3GPP access connected to EPC. Gx interface applies between the PCRF and the PCEF and shall follow the procedures within the main body of this specification.

An EPC-based non-3GPP access (3GPP TS 23.402 [23]), which requires Gxx for dynamic QoS control, shall include the BBERF. The allocation of a BBERF to a node within the non-3GPP IP-CAN is out of 3GPP scope, unless otherwise specified in this Annex.

## D.2 EPC-based eHRPD Access

#### D.2.1 General

In case of EPC-based eHRPD access the BBERF is located in the HRPD Serving Gateway (HSGW) as defined in 3GPP2 X.S0057 [24].

The HSGW of an EPC-based eHRPD access that supports a Gxa interface shall support all the Gxa procedures defined in this specification.

During the pre-registration phase in case of optimised EUTRAN-to-HRPD handovers, the Serving GW and the HSGW are associated with the IP-CAN session(s) of the UE in the PCRF. The HSGW is the non-primary BBERF.

## D.2.2 Gxa procedures

#### D.2.2.1 Request for QoS rules

The procedures specified in clause 4a.5.1 apply with the following additions.

At gateway control session establishment as described in clause 4a.5.1, the information about the radio access technology shall be provided. The BBERF includes also the BSID if available. If information about the support of network-initiated QoS procedures is available, the Network-Request-Support AVP shall be provided.

When UE requests the establishment or modification of resources, the BBERF shall map the requested QoS information to the QoS-Information AVP following the guideline described in clause D.2.4.

## D.2.2.2 Provisioning of QoS rules

#### D.2.2.2.1 QoS rule request for services not known to PCRF

When the PCRF receives a request for QoS rules while no suitable authorized PCC/QoS rules are configured in the PCRF, and if the user is not allowed to access AF session based services but is allowed to request resources for services not known to the PCRF, the procedures specified in subclause 4.5.2 apply. In addition, the PCRF may downgrade the bitrate parameters and the QCI according to operator policies when authorizing the request.

#### D.2.2.3 Provisioning and Policy Enforcement of Authorized QoS

#### D.2.2.3.1 Provisioning of authorized QoS

When receiving a CCR with a QoS-Information AVP, the PCRF shall decide upon the requested QoS information within the CCR command.

- The PCRF may compare the authorized QoS derived according to Clause 6.3 of 3GPP TS 29.213 [8] with the requested QoS for the service data flow. If the requested QoS is less than the authorised QoS, the PCRF may either request to upgrade the IP CAN QoS by supplying that authorised QoS in the QoS-Information AVP within the QoS-Rule-Definition AVP to the BBERF (e.g. if the PCRF has exact knowledge of the required QoS for the corresponding service data flow), or the PCRF may only authorise the requested QoS by supplying the requested QoS in the QoS-Information AVP within the QoS-Rule-Definition AVP to the BBERF (e.g. if the PCRF only derives upper limits for the authorized QoS for the corresponding service data flow). If the requested QoS is higher than the authorised QoS, the PCRF shall downgrade the IP CAN QoS by supplying the authorised QoS in the QoS-Information AVP within the QoS-Rule-Definition AVP to the BBERF.

The PCRF may decide to modify the authorized QoS at any time. The PCRF shall send an unsolicited authorization to the BBERF as described in 4a.5.2. If the trigger to modify the authorized QoS comes from the AF, before starting an unsolicited provisioning, the PCRF may start a timer to wait for a UE requested corresponding QoS modification. At the expiry of the timer, if no QoS rule request has previously been received by the PCRF, the PCRF should go on with the unsolicited authorization as explained above.

#### D.2.2.3.2 Policy enforcement for authorized QoS

The procedures as described in 4a.5.10 apply with the following additions.

Upon reception of an authorized QoS within a CCA or RAR command, the BBERF shall perform the mapping from that "Authorised QoS" information into authorised access specific QoS information according to guidelines described in Clause D.2.4.

When the BBERF receives an unsolicited authorisation decision from the PCRF (i.e. a decision within a RAR) with updated QoS information, the BBERF shall update the stored authorised QoS. If the existing QoS of the IP-CAN bearer does not match the updated authorised QoS, the BBERF shall perform a network initiated QoS modification to adjust the QoS to the authorised level.

#### D.2.3 Bearer Control Mode Selection

Bearer Control Mode selection shall take place via Gxa reference point to the HSGW.

The HSGW shall only include the Network-Request-Support AVP if it supports the network-initiated bearer setup procedure and the UE has previously indicated to the HSGW that the UE also support it.

The PCRF derives the selected Bearer-Control-Mode AVP based on the received Network-Request-Support AVP, access network information, subscriber information and operator policy. The selected Bearer-Control-Mode AVP shall be provided to the HSGW using the QoS rule provision procedures at Gateway control session establishment.

The BCM selection procedure may also be triggered as a consequence of a change of HSGW.

The values defined in 5.3.23 for the Bearer-Control-Mode AVP apply with the following meaning:

UE\_ONLY(0)

This value is used to indicate that the UE shall request any additional resource establishment.

RESERVED (1)

This value is not used in this Release.

UE\_NW (2)

This value is used to indicate that both the UE and the BBERF may request any additional bearer establishment and add additional traffic mapping information to an existing bearer.

# D.2.4 QoS Mapping

# D.2.4.1 QCI to eHRPD QoS parameter mapping

The mapping of QCI to eHRPD QoS parameters follows the guidelines described 3GPP2 X.S0057 [24].

# Annex E (informative): Change history

Date	TSG #	TSG Doc.	CR	Rev	Subject/Comment	Old	New
11/11/2005					Includes the following TDOCs agreed at CT3#38:	0.0.0	0.1.0
1=1001000					C3-050692, C3-050834, C3-050835, C3-050843, C3-050846		
17/02/2006					Includes the following TDOCs agreed at CT3#39:	0.1.0	0.2.0
12/05/2006					C3-060130, C3-060131, C3-060132, C3-060140 Includes the following TDOCs agreed at CT3#40:	0.2.0	0.3.0
12/03/2000					C3-060199, C3-060200, C3-060255, C3-060259, C3-060260	0.2.0	0.5.0
13/09/2006					Includes the following TDOCs agreed at CT3#41:	0.3.0	0.4.0
					C3-060378, C3-060379, C3-060382, C3-060434, C3-060438,		
					C3-060439, C3-060441, C3-060443, C3-060445, C3-060536,		
					C3-060551		
09/11/2006					Includes the following TDOCs agreed at CT3#42:	0.4.0	0.5.0
					C3-060786, C3-060854, C3-060750, C3-060595, C3-060848, C3-060753, C3-060630, C3-060755, C3-060849, C3-060829,		
					C3-060866, C3-060756, C3-060700, C3-060851		
01/12/2006	TSG#33	CP-060636			Editorial update by MCC for presentation to TSG CT for information	0.3.0	1.0.0
22/02/2007	100000				Includes the following TDOCs agreed at CT3#43:	1.0.0	1.1.0
					C3-070050, C3-070084, C3-070137, C3-070166, C3-070175,		
					C3-070212, C3-070239, C3-070244, C3-070245, C3-070246,		
00/00/000	T00#07	00.0000			C3-070268		
28/02/2007	1SG#35	CP-060097			Editorial update by MCC for presentation to TSG CT for approval	1.1.0	2.0.0
03-2007	TCC#22	CD 070440	004	1	MCC update to version 7.0.0 after approval at TSG CT#35	2.0.0	7.0.0
06-2007 06-2007		CP-070419 CP-070420		11	IP-CAN session specific charging Handling of Authorized QoS	7.0.0	7.1.0 7.1.0
06-2007		CP-070420 CP-070419		2	Subscription to notification of Loss of AF signalling	7.0.0	7.1.0
06-2007		CP-070419		1	Routeing of Diameter commands - Gx	7.0.0	7.1.0
06-2007		CP-070420		5	QoS change event	7.0.0	7.1.0
06-2007		CP-070419		_	PCC rule without Flow-Description AVP	7.0.0	7.1.0
06-2007		CP-070419		1	Addition and removal of event triggers	7.0.0	7.1.0
06-2007		CP-070419		2	Metering-Method AVP	7.0.0	7.1.0
06-2007	TSG#36	CP-070419	011	2	Reporting-Level AVP	7.0.0	7.1.0
06-2007	TSG#36	CP-070419	012	1	PCC-Rule-Status AVP	7.0.0	7.1.0
06-2007		CP-070419			Charging-Information AVP	7.0.0	7.1.0
06-2007		CP-070419		1	PCC-Rule-Event AVP	7.0.0	7.1.0
06-2007		CP-070419			Corrections to Reused AVPs	7.0.0	7.1.0
06-2007		CP-070419		4	Precedence AVP	7.0.0	7.1.0
06-2007		CP-070419		6	Mixed Mode	7.0.0	7.1.0
06-2007 06-2007		CP-070419 CP-070420		2	Correction to where binding should be Alignment of the QoS information	7.0.0	7.1.0 7.1.0
09-2007		CP-070420		1	Usage of Event-Trigger AVP in RAA	7.0.0 7.1.0	7.1.0
09-2007		CP-070555			Correct inconsistent name of re-used AVPs	7.1.0	7.2.0
09-2007		CP-070555		2	Combine different sets of authorized QoS information	7.1.0	7.2.0
09-2007		CP-070555		1	Precedence of the PCC rule	7.1.0	7.2.0
09-2007		CP-070555		3	Experimental-Result-Code for the IP-CAN session rejection	7.1.0	7.2.0
09-2007	TSG#37	CP-070555	036	1	Several bearer QoS-Authorization AVP(s) in the same command	7.1.0	7.2.0
09-2007	TSG#37	CP-070555	037	2	Bearer Identifier handling in Event Trigger reporting	7.1.0	7.2.0
09-2007		CP-070555		2	Removal of Editor"s Notes	7.1.0	7.2.0
09-2007		CP-070555		2	Location based PCC decisions and Event Triggers	7.1.0	7.2.0
09-2007		CP-070555		1.	IP-CAN Type AVP missing in commands	7.1.0	7.2.0
09-2007		CP-070555		1	BCM change due to handover	7.1.0	7.2.0
09-2007		CP-070555		2	Support of Authorisation Token in Gx	7.1.0	7.2.0
09-2007		CP-070556		3	Extension of IP-CAN-Type AVP to specify non-3GPP IP-CANs	7.1.0	7.2.0
09-2007 09-2007		CP-070555 CP-070555		1	Authorized QoS per QCI Applicability to charging or policy control	7.1.0 7.1.0	7.2.0 7.2.0
09-2007		CP-070555		2	IP-CAN bearer operation failure	7.1.0	7.2.0
09-2007		CP-070555		_	Gx Application Id	7.1.0	7.2.0
12-2007		CP-070726			Add Bearer-Identifier AVP in RAA message	7.2.0	10
	1.2000		057		Alignment for the Indication of IP-CAN Bearer Termination	1	
			L	L	Implications		
			058	5	Correction of default charging method over Gx interface		
			061	2	Clarify the ambiguous name of Max-Requested-Bandwidth-UL/DL		
l				1	AVPs	1	<u></u>
			062	2	Authorized QoS per QCI provisioned in CCA		7.3.0

			064	3	Modify the description of Charging-Rule-Report AVP		
			067 068	2	Adding 3GPP-User-Location-Info AVP in CCR message Removing unnecessary and ambiguous text from the Charging-		
			069	1	Rule-Install section	_	
03-2008	TSG#39	CP-080040			AVP applicability to charging or policy control Adding clarification around the encoding of the IMEISV	7.3.0	7.4.0
03-2008				1	Reporting the current event related value by the event trigger	7.3.0	7.4.0
03-2008	TSG#39	CP-080040	073	1	PDP Session	7.3.0	7.4.0
03-2008	TSG#39	CP-080040	074		Metering method for online charging	7.3.0	7.4.0
03-2008		CP-080040		4	Support of access capabilities for QoS control in PCC	7.3.0	7.4.0
05-2008		CP-080292		2	Binding of PCC rules having no AF session	7.4.0	7.5.0
05-2008 05-2008	_	CP-080292 CP-080292		2	Rejection of traffic mapping information  Downgrading of QoS request	7.4.0 7.4.0	7.5.0 7.5.0
05-2008		CP-080292		1	Supporting tunneled and untunneled PCC rules	7.5.0	8.0.0
05-2008		CP-080299		·	IP CAN session definition update	7.5.0	8.0.0
05-2008	_	CP-080299		3	Event Report handling in Gx	7.5.0	8.0.0
05-2008		CP-080299			Introduction of Gxx reference points	7.5.0	8.0.0
05-2008		CP-080299		3	Gxx reference points overview	7.5.0	8.0.0
05-2008		CP-080299		2	Gxx reference model	7.5.0	8.0.0
05-2008 05-2008		CP-080299 CP-080299		2	Quality of Service Control rule definition and operations PCRF functional element for Gxx	7.5.0 7.5.0	8.0.0
05-2008	_	CP-080299		1	BBERF functional element for Gxx	7.5.0	8.0.0
05-2008		CP-080299		2	RAT type AVP	7.5.0	8.0.0
05-2008	TSG#40	CP-080299	98	1	IP-CAN session termination procedures at Gxx	7.5.0	8.0.0
05-2008		CP-080299		1	IP-CAN session modification procedures at Gxx	7.5.0	8.0.0
09-2008	_	CP-080651		9	PCC Error Handling Procedures	8.0.0	8.1.0
09-2008		CP-080650		3	Update Gxx interface for Gateway relocation scenarios	8.0.0	8.1.0
09-2008 09-2008		CP-080553 CP-080634		1	Removal of BCM=Nw-Init ARP Handling in Gx	8.0.0	8.1.0 8.1.0
09-2008		CP-080634		3	Completion of QoS rules request procedure in Gxx	8.0.0	8.1.0
09-2008		CP-080634			Error code misalignments	8.0.0	8.1.0
09-2008		CP-080634		3	Add CoA and tunnel related AVPs	8.0.0	8.1.0
09-2008		CP-080634		1	Separation of GPRS specific procedures	8.0.0	8.1.0
09-2008		CP-080649		4	Use 3GPP-SGSN-MCC-MNC AVP for all accesses	8.0.0	8.1.0
09-2008		CP-080648		4	Gxx Application Id	8.0.0	8.1.0
09-2008 09-2008		CP-080634 CP-080634		1	Removing the unnecessary subclause PCRF initiated gateway control session termination	8.0.0	8.1.0 8.1.0
09-2008		CP-080553		1	Missing AVP codes	8.0.0	8.1.0
09-2008		CP-080634		'	Updates on Gxx reference point	8.0.0	8.1.0
09-2008		CP-080652		3	Gxx reused/specific AVPs	8.0.0	8.1.0
09-2008	TSG#41	CP-080634	138	2	Gxx commands	8.0.0	8.1.0
09-2008		CP-080634		1	Add tunnel related AVPs	8.0.0	8.1.0
09-2008		CP-080553		2	Setting of Precedence in PCRF-initiated IP-CAN session modification	8.0.0	8.1.0
09-2008		CP-080553		1	Correction of RAA command	8.0.0	8.1.0
09-2008		CP-080553		4	Out of credit indication	8.0.0	8.1.0
12-2008 12-2008		CP-080920 CP-080920		2	Gx and Gxx linking session  APN-AMBR in Gx and Gxx	8.1.0 8.1.0	8.2.0 8.2.0
12-2008		CP-080920		1	New IP-CAN Type 3GPP-EPS and new RAT Type for E-UTRAN.	8.1.0	8.2.0
12-2008		CP-080920		4	QoS-Rule AVP correction	8.1.0	8.2.0
12-2008		CP-080920		2	Including QoS-Rules related AVPs in the procedures	8.1.0	8.2.0
12-2008		CP-080960		8	Time zone for Time Of Day	8.1.0	8.2.0
12-2008		CP-080920		5	IP-CAN session termination initiated by PCRF	8.1.0	8.2.0
12-2008		CP-080768		1	Use 3GPP-SGSN-MCC-MNC AVP for all accesses	8.1.0	8.2.0
12-2008 12-2008		CP-080920 CP-080920		1	Tunnel information Handling over Gxx  RAA command over Gxx	8.1.0 8.1.0	8.2.0 8.2.0
12-2008		CP-080920		1	Support for 3GPP2 BSID in Gx and Gxx	8.1.0	8.2.0
12-2008		CP-080920		4	Event Triggers handling in Gxx	8.1.0	8.2.0
12-2008		CP-080920		4	Change the format of ARP AVP	8.1.0	8.2.0
12-2008	TSG#42	CP-080920	187	2	PCRF-initiated Gxx session termination (29.212)	8.1.0	8.2.0
12-2008		CP-080920		2	Default QoS handling	8.1.0	8.2.0
12-2008		CP-080920		2	BCM Selection in Gx and Gxx reference points	8.1.0	8.2.0
12-2008 12-2008		CP-080920 CP-080920		2	Clean-up of QoS handling procedures  Gxx tunnelling information description and use	8.1.0 8.1.0	8.2.0 8.2.0
12-2008		CP-080920 CP-080751		1	Additional failure codes in Rule-Failure-Code AVP	8.1.0	8.2.0
12-2008		CP-080920		1	New AVP to convey SGW/AGW IP addresses over Gx/Gxx protocols	8.1.0	8.2.0
12-2008	TSG#42	CP-080920	199	1	Additional Event Trigger	8.1.0	8.2.0
12-2008		CP-080920		ľ	Clean-up of IP-CAN bearer and session termination procedures	8.1.0	8.2.0
12-2008	TSG#42	CP-080920	206	2	ARP Setting for Default Bearers	8.1.0	8.2.0
03-2009	TCC#42	CP-090084	209	1	Clarification for provisioning of Event Report Indication	8.2.0	8.3.0

03-2009	TOO // 40	00.0004	04.4	1	In a section of AVID and a state of A later westing AVID	0.00	0.00
		CP-090084		_	Inconsistent AVP code of CoA-Information AVP	8.2.0	8.3.0
03-2009	1SG#43	CP-090074	216	2	Correction of Policy enforcement for authorized QoS per service data flow	8.2.0	8.3.0
03-2009	TSG#43	CP-090084	217	3	Clarification on QoS control at the BBERF	8.2.0	8.3.0
03-2009	TSG#43	CP-090084	219		Termination-Cause on Gxx	8.2.0	8.3.0
03-2009		CP-090082		3	Adding Supported-Features AVP to Gx commands	8.2.0	8.3.0
		CP-090082		2	Adding Supported-Features AVP to Gxx commands	8.2.0	8.3.0
03-2009		CP-090084		2	Event Reporting procedures	8.2.0	8.3.0
03-2009		CP-090084		_	MBR per QCI	8.2.0	8.3.0
		CP-090084		6	Derivation of QoS rules from PCC rules	8.2.0	8.3.0
		CP-090084		U	Cleanup of PCC rules request and provisioning procedures	8.2.0	8.3.0
		CP-090084		2	Session linking for S2c case	8.2.0	8.3.0
		CP-090084		1	Removal of GPRS access type from Gxx	8.2.0	8.3.0
				7			
		CP-090084		1	Success Notification for Rule Installation	8.2.0	8.3.0
		CP-090084			QoS handling in GPRS	8.2.0	8.3.0
		CP-090084		4	AN-GW-Address AVP Over Gxx	8.2.0	8.3.0
03-2009		CP-090084		2	Sending APN-AMBR and Default QoS parameters to the PCRF	8.2.0	8.3.0
03-2009		CP-090074		3	Correction on Charging-Rule-Report AVP	8.2.0	8.3.0
		CP-090084		3	Clarification to AVP usage within CCR	8.2.0	8.3.0
03-2009	TSG#43	CP-090084	237	1	Clarification on bearer control mode selection	8.2.0	8.3.0
03-2009	TSG#43	CP-090074	238	1	Indication of IP-CAN bearer termination	8.2.0	8.3.0
03-2009		CP-090084		1	Error response for conflicting resource request	8.2.0	8.3.0
03-2009	TSG#43	CP-090084	240	4	Clarifications on event triggers	8.2.0	8.3.0
03-2009		CP-090083		1	Clarification on multiple BBERF handling	8.2.0	8.3.0
		CP-090074			TFT at initial CC Request	8.2.0	8.3.0
		CP-090096		2	IMS session setup with UE initiated resource reservation	8.2.0	8.3.0
03-2009		CP-090084		2	Gateway Control session	8.2.0	8.3.0
		CP-090084		1	Default bearer QoS provisioning	8.2.0	8.3.0
		CP-090084		1	Renaming ARP-Value AVP to Priority-Level	8.2.0	8.3.0
03-2009		CP-090268			Clarification for TFT operations	8.2.0	8.3.0
05-2009		CP-090337		2	Priority level for the default bearer	8.3.0	8.4.0
05-2009		CP-090337			QoS negotiation in 3GPP-EPS	8.3.0	8.4.0
05-2009		CP-090337		1	IMS signalling bearer handling for network initiated bearers	8.3.0	8.4.0
		CP-090337		3	Reporting event trigger value to the PCEF when Gxx is used	8.3.0	8.4.0
05-2009	TSG#44	CP-090337	258	1	Extend Rule-Failure-Code AVP with UNSUCCESSFUL-QoS-	8.3.0	8.4.0
					VALIDATION value		
05-2009		CP-090337			QoS per QCI	8.3.0	8.4.0
		CP-090337		3	QoS per APN, etc.	8.3.0	8.4.0
05-2009	TSG#44	CP-090337	262	3	Handling Multiple BBERF - BBERF Reclassification	8.3.0	8.4.0
		CP-090337		1	Correction to feature bit definition	8.3.0	8.4.0
05-2009	TSG#44	CP-090337	267	1	Additional filter parameters	8.3.0	8.4.0
05-2009	TSG#44	CP-090337	268	1	Charging ID for S2c	8.3.0	8.4.0
05-2009	TSG#44	CP-090334	270	2	Precedence based on IP-CAN type	8.3.0	8.4.0
05-2009		CP-090337		1	Corrections in multiple BBF procedures	8.3.0	8.4.0
		CP-090337			Correction of Gx CCR Message Format		8.4.0
05-2009		CP-090337			Correction to Gxx Experimental-Result-code	8.3.0	8.4.0
00 2000	100#11	0. 000007	2.0		DIAMETER_BEARER_EVENT	0.0.0	00
05-2009	TSG#44	$CD_1000227$	074	0			
05-2009		UF-U8U33/	2/4	2	UE-init Bearer Resource Modification Request	8.3.0	8.4.0
UU-2UU3	TSG#44	CP-090337 CP-090337		2	3GPP2 access specific annex including AMBR per APN	8.3.0 8.3.0	8.4.0 8.4.0
05-2009		CP-090337	275		3GPP2 access specific annex including AMBR per APN		8.4.0
			275		3GPP2 access specific annex including AMBR per APN Clarification of Precedence relation for UE-initiated IP-CAN session modification(R8 29.212)	8.3.0	
05-2009	TSG#44	CP-090337	275 278		3GPP2 access specific annex including AMBR per APN Clarification of Precedence relation for UE-initiated IP-CAN session	8.3.0	8.4.0
05-2009	TSG#44 TSG#44	CP-090337 CP-090334 CP-090337	275 278 281	2 4	3GPP2 access specific annex including AMBR per APN Clarification of Precedence relation for UE-initiated IP-CAN session modification(R8 29.212) Clarification on QoS rules provided during inter-BBERF handovers	8.3.0 8.3.0 8.3.0	8.4.0 8.4.0 8.4.0
05-2009 05-2009 05-2009	TSG#44 TSG#44 TSG#44	CP-090337 CP-090334 CP-090337 CP-090334	275 278 281 284	2 4 2	3GPP2 access specific annex including AMBR per APN Clarification of Precedence relation for UE-initiated IP-CAN session modification(R8 29.212) Clarification on QoS rules provided during inter-BBERF handovers Correction to the operation on dynamic PCC rules	8.3.0 8.3.0 8.3.0 8.3.0	8.4.0 8.4.0 8.4.0 8.4.0
05-2009 05-2009 05-2009 05-2009	TSG#44 TSG#44 TSG#44 TSG#44	CP-090337 CP-090334 CP-090337 CP-090334 CP-090334	275 278 281 284 285	2 4	3GPP2 access specific annex including AMBR per APN Clarification of Precedence relation for UE-initiated IP-CAN session modification(R8 29.212) Clarification on QoS rules provided during inter-BBERF handovers Correction to the operation on dynamic PCC rules IP Packets matching procedures handling	8.3.0 8.3.0 8.3.0 8.3.0 8.3.0	8.4.0 8.4.0 8.4.0 8.4.0 8.4.0
05-2009 05-2009 05-2009 05-2009 05-2009	TSG#44 TSG#44 TSG#44 TSG#44	CP-090337 CP-090334 CP-090337 CP-090334 CP-090337	275 278 281 284 285 288	2 2 2	3GPP2 access specific annex including AMBR per APN Clarification of Precedence relation for UE-initiated IP-CAN session modification(R8 29.212) Clarification on QoS rules provided during inter-BBERF handovers Correction to the operation on dynamic PCC rules IP Packets matching procedures handling Gxx Application ID	8.3.0 8.3.0 8.3.0 8.3.0 8.3.0 8.3.0	8.4.0 8.4.0 8.4.0 8.4.0 8.4.0 8.4.0
05-2009 05-2009 05-2009 05-2009 05-2009 09-2009	TSG#44 TSG#44 TSG#44 TSG#44 TSG#45	CP-090337 CP-090334 CP-090337 CP-090334 CP-090337 CP-090571	275 278 281 284 285 288 289	2 2 2 1	3GPP2 access specific annex including AMBR per APN Clarification of Precedence relation for UE-initiated IP-CAN session modification(R8 29.212) Clarification on QoS rules provided during inter-BBERF handovers Correction to the operation on dynamic PCC rules IP Packets matching procedures handling Gxx Application ID Deferred leg linking indicator in Gxx	8.3.0 8.3.0 8.3.0 8.3.0 8.3.0 8.3.0 8.4.0	8.4.0 8.4.0 8.4.0 8.4.0 8.4.0 8.4.0 8.5.0
05-2009 05-2009 05-2009 05-2009 05-2009 09-2009 09-2009	TSG#44 TSG#44 TSG#44 TSG#44 TSG#45 TSG#45	CP-090337 CP-090334 CP-090337 CP-090334 CP-090337 CP-090571 CP-090572	275 278 281 284 285 288 289 290	2 4 2 2 1 3	3GPP2 access specific annex including AMBR per APN Clarification of Precedence relation for UE-initiated IP-CAN session modification(R8 29.212) Clarification on QoS rules provided during inter-BBERF handovers Correction to the operation on dynamic PCC rules IP Packets matching procedures handling Gxx Application ID Deferred leg linking indicator in Gxx Supported features handling in Gx	8.3.0 8.3.0 8.3.0 8.3.0 8.3.0 8.3.0 8.4.0 8.4.0	8.4.0 8.4.0 8.4.0 8.4.0 8.4.0 8.5.0 8.5.0
05-2009 05-2009 05-2009 05-2009 05-2009 09-2009 09-2009	TSG#44 TSG#44 TSG#44 TSG#44 TSG#45 TSG#45 TSG#45	CP-090337 CP-090334 CP-090337 CP-090334 CP-090337 CP-090571 CP-090572 CP-090572	275 278 281 284 285 288 289 290 291	2 4 2 2 1 3 2	3GPP2 access specific annex including AMBR per APN Clarification of Precedence relation for UE-initiated IP-CAN session modification(R8 29.212) Clarification on QoS rules provided during inter-BBERF handovers Correction to the operation on dynamic PCC rules IP Packets matching procedures handling Gxx Application ID Deferred leg linking indicator in Gxx Supported features handling in Gx Indication of QoS reservation result over Gx and Gxx	8.3.0 8.3.0 8.3.0 8.3.0 8.3.0 8.3.0 8.4.0 8.4.0 8.4.0	8.4.0 8.4.0 8.4.0 8.4.0 8.4.0 8.5.0 8.5.0 8.5.0
05-2009 05-2009 05-2009 05-2009 05-2009 09-2009 09-2009 09-2009 09-2009	TSG#44 TSG#44 TSG#44 TSG#44 TSG#45 TSG#45 TSG#45 TSG#45	CP-090337 CP-090334 CP-090337 CP-090334 CP-090337 CP-090571 CP-090572 CP-090572 CP-090572	275 278 281 284 285 288 289 290 291 292	2 2 2 1 3 2	3GPP2 access specific annex including AMBR per APN Clarification of Precedence relation for UE-initiated IP-CAN session modification(R8 29.212) Clarification on QoS rules provided during inter-BBERF handovers Correction to the operation on dynamic PCC rules IP Packets matching procedures handling Gxx Application ID Deferred leg linking indicator in Gxx Supported features handling in Gx Indication of QoS reservation result over Gx and Gxx Dual IP address allocation	8.3.0 8.3.0 8.3.0 8.3.0 8.3.0 8.4.0 8.4.0 8.4.0 8.4.0	8.4.0 8.4.0 8.4.0 8.4.0 8.4.0 8.5.0 8.5.0 8.5.0 8.5.0
05-2009 05-2009 05-2009 05-2009 05-2009 09-2009 09-2009 09-2009 09-2009 09-2009	TSG#44 TSG#44 TSG#44 TSG#44 TSG#45 TSG#45 TSG#45 TSG#45 TSG#45	CP-090337 CP-090334 CP-090337 CP-090334 CP-090337 CP-090571 CP-090572 CP-090572 CP-090572 CP-090571	275 278 281 284 285 288 289 290 291 292 293	2 4 2 2 1 3 2	3GPP2 access specific annex including AMBR per APN Clarification of Precedence relation for UE-initiated IP-CAN session modification(R8 29.212) Clarification on QoS rules provided during inter-BBERF handovers Correction to the operation on dynamic PCC rules IP Packets matching procedures handling Gxx Application ID Deferred leg linking indicator in Gxx Supported features handling in Gx Indication of QoS reservation result over Gx and Gxx Dual IP address allocation ARP priority level values in intra-operator domain	8.3.0 8.3.0 8.3.0 8.3.0 8.3.0 8.3.0 8.4.0 8.4.0 8.4.0 8.4.0	8.4.0 8.4.0 8.4.0 8.4.0 8.4.0 8.4.0 8.5.0 8.5.0 8.5.0 8.5.0 8.5.0
05-2009 05-2009 05-2009 05-2009 05-2009 09-2009 09-2009 09-2009 09-2009 09-2009 09-2009	TSG#44 TSG#44 TSG#44 TSG#44 TSG#45 TSG#45 TSG#45 TSG#45 TSG#45 TSG#45	CP-090337 CP-090334 CP-090337 CP-090334 CP-090337 CP-090571 CP-090572 CP-090572 CP-090572 CP-090572 CP-090572	275 278 281 284 285 288 289 290 291 292 293 295	2 2 2 1 3 2	3GPP2 access specific annex including AMBR per APN Clarification of Precedence relation for UE-initiated IP-CAN session modification(R8 29.212) Clarification on QoS rules provided during inter-BBERF handovers Correction to the operation on dynamic PCC rules IP Packets matching procedures handling Gxx Application ID Deferred leg linking indicator in Gxx Supported features handling in Gx Indication of QoS reservation result over Gx and Gxx Dual IP address allocation ARP priority level values in intra-operator domain BCM in Gxx for 3gpp accesses	8.3.0 8.3.0 8.3.0 8.3.0 8.3.0 8.3.0 8.4.0 8.4.0 8.4.0 8.4.0 8.4.0 8.4.0	8.4.0 8.4.0 8.4.0 8.4.0 8.4.0 8.5.0 8.5.0 8.5.0 8.5.0 8.5.0 8.5.0 8.5.0
05-2009 05-2009 05-2009 05-2009 05-2009 09-2009 09-2009 09-2009 09-2009 09-2009 09-2009 09-2009	TSG#44 TSG#44 TSG#44 TSG#45 TSG#45 TSG#45 TSG#45 TSG#45 TSG#45 TSG#45 TSG#45	CP-090337 CP-090334 CP-090337 CP-090334 CP-090337 CP-090571 CP-090572 CP-090572 CP-090572 CP-090572 CP-090572 CP-090572	275 278 281 284 285 288 289 290 291 292 293 295 296	2 2 2 1 3 2	3GPP2 access specific annex including AMBR per APN Clarification of Precedence relation for UE-initiated IP-CAN session modification(R8 29.212) Clarification on QoS rules provided during inter-BBERF handovers Correction to the operation on dynamic PCC rules IP Packets matching procedures handling Gxx Application ID Deferred leg linking indicator in Gxx Supported features handling in Gx Indication of QoS reservation result over Gx and Gxx Dual IP address allocation ARP priority level values in intra-operator domain BCM in Gxx for 3gpp accesses AVP code 1051 Reassignment	8.3.0 8.3.0 8.3.0 8.3.0 8.3.0 8.3.0 8.4.0 8.4.0 8.4.0 8.4.0 8.4.0 8.4.0	8.4.0 8.4.0 8.4.0 8.4.0 8.4.0 8.5.0 8.5.0 8.5.0 8.5.0 8.5.0 8.5.0 8.5.0 8.5.0
05-2009 05-2009 05-2009 05-2009 05-2009 09-2009 09-2009 09-2009 09-2009 09-2009 09-2009 09-2009 09-2009	TSG#44 TSG#44 TSG#44 TSG#45 TSG#45 TSG#45 TSG#45 TSG#45 TSG#45 TSG#45 TSG#45 TSG#45	CP-090337 CP-090334 CP-090337 CP-090334 CP-09037 CP-090571 CP-090572 CP-090572 CP-090572 CP-090572 CP-090572 CP-090572 CP-090572 CP-090572	275 278 281 284 285 288 289 290 291 292 293 295 296 298	2 2 2 1 3 2	3GPP2 access specific annex including AMBR per APN Clarification of Precedence relation for UE-initiated IP-CAN session modification(R8 29.212) Clarification on QoS rules provided during inter-BBERF handovers Correction to the operation on dynamic PCC rules IP Packets matching procedures handling Gxx Application ID Deferred leg linking indicator in Gxx Supported features handling in Gx Indication of QoS reservation result over Gx and Gxx Dual IP address allocation ARP priority level values in intra-operator domain BCM in Gxx for 3gpp accesses AVP code 1051 Reassignment Correction for 3GPP2 AVP BSID	8.3.0 8.3.0 8.3.0 8.3.0 8.3.0 8.3.0 8.4.0 8.4.0 8.4.0 8.4.0 8.4.0 8.4.0	8.4.0 8.4.0 8.4.0 8.4.0 8.4.0 8.5.0 8.5.0 8.5.0 8.5.0 8.5.0 8.5.0 8.5.0 8.5.0 8.5.0
05-2009 05-2009 05-2009 05-2009 05-2009 09-2009 09-2009 09-2009 09-2009 09-2009 09-2009 09-2009 09-2009 09-2009	TSG#44 TSG#44 TSG#44 TSG#45	CP-090337 CP-090334 CP-090334 CP-090334 CP-09037 CP-090571 CP-090572 CP-090572 CP-090572 CP-090572 CP-090572 CP-090572 CP-090572 CP-090572 CP-090572	275 278 281 284 285 288 290 291 292 293 295 296 298	2 2 2 1 3 2	3GPP2 access specific annex including AMBR per APN Clarification of Precedence relation for UE-initiated IP-CAN session modification(R8 29.212) Clarification on QoS rules provided during inter-BBERF handovers Correction to the operation on dynamic PCC rules IP Packets matching procedures handling Gxx Application ID Deferred leg linking indicator in Gxx Supported features handling in Gx Indication of QoS reservation result over Gx and Gxx Dual IP address allocation ARP priority level values in intra-operator domain BCM in Gxx for 3gpp accesses AVP code 1051 Reassignment Correction for 3GPP2 AVP BSID Fix the redirect procedure over the Gx interface	8.3.0 8.3.0 8.3.0 8.3.0 8.3.0 8.3.0 8.4.0 8.4.0 8.4.0 8.4.0 8.4.0 8.4.0	8.4.0 8.4.0 8.4.0 8.4.0 8.4.0 8.5.0 8.0 8.0 8.0 8.0 8.0 8.0 8.0 8
05-2009 05-2009 05-2009 05-2009 05-2009 09-2009 09-2009 09-2009 09-2009 09-2009 09-2009 09-2009 09-2009	TSG#44 TSG#44 TSG#44 TSG#45	CP-090337 CP-090334 CP-090337 CP-090334 CP-09037 CP-090571 CP-090572 CP-090572 CP-090572 CP-090572 CP-090572 CP-090572 CP-090572 CP-090572	275 278 281 284 285 288 290 291 292 293 295 296 298	2 2 2 1 3 2	3GPP2 access specific annex including AMBR per APN Clarification of Precedence relation for UE-initiated IP-CAN session modification(R8 29.212) Clarification on QoS rules provided during inter-BBERF handovers Correction to the operation on dynamic PCC rules IP Packets matching procedures handling Gxx Application ID Deferred leg linking indicator in Gxx Supported features handling in Gx Indication of QoS reservation result over Gx and Gxx Dual IP address allocation ARP priority level values in intra-operator domain BCM in Gxx for 3gpp accesses AVP code 1051 Reassignment Correction for 3GPP2 AVP BSID	8.3.0 8.3.0 8.3.0 8.3.0 8.3.0 8.3.0 8.4.0 8.4.0 8.4.0 8.4.0 8.4.0 8.4.0 8.4.0	8.4.0 8.4.0 8.4.0 8.4.0 8.4.0 8.5.0 8.5.0 8.5.0 8.5.0 8.5.0 8.5.0 8.5.0 8.5.0 8.5.0
05-2009 05-2009 05-2009 05-2009 05-2009 09-2009 09-2009 09-2009 09-2009 09-2009 09-2009 09-2009 09-2009 09-2009	TSG#44 TSG#44 TSG#44 TSG#45	CP-090337 CP-090334 CP-090334 CP-090334 CP-09037 CP-090571 CP-090572 CP-090572 CP-090572 CP-090572 CP-090572 CP-090572 CP-090572 CP-090572 CP-090572	275 278 281 284 285 288 289 290 291 292 293 295 296 298 299 303	2 2 2 1 3 2	3GPP2 access specific annex including AMBR per APN Clarification of Precedence relation for UE-initiated IP-CAN session modification(R8 29.212) Clarification on QoS rules provided during inter-BBERF handovers Correction to the operation on dynamic PCC rules IP Packets matching procedures handling Gxx Application ID Deferred leg linking indicator in Gxx Supported features handling in Gx Indication of QoS reservation result over Gx and Gxx Dual IP address allocation ARP priority level values in intra-operator domain BCM in Gxx for 3gpp accesses AVP code 1051 Reassignment Correction for 3GPP2 AVP BSID Fix the redirect procedure over the Gx interface	8.3.0 8.3.0 8.3.0 8.3.0 8.3.0 8.3.0 8.4.0 8.4.0 8.4.0 8.4.0 8.4.0 8.4.0 8.4.0 8.4.0	8.4.0 8.4.0 8.4.0 8.4.0 8.4.0 8.5.0 8.0 8.0 8.0 8.0 8.0 8.0 8.0 8
05-2009 05-2009 05-2009 05-2009 05-2009 09-2009 09-2009 09-2009 09-2009 09-2009 09-2009 09-2009 09-2009 09-2009	TSG#44 TSG#44 TSG#44 TSG#45	CP-090337 CP-090334 CP-090334 CP-090334 CP-09037 CP-090571 CP-090572 CP-090572 CP-090572 CP-090572 CP-090572 CP-090572 CP-090572 CP-090572 CP-090569 CP-090569	275 278 281 284 285 288 290 291 292 293 295 296 298 299 303 305	2 2 2 1 3 2	3GPP2 access specific annex including AMBR per APN Clarification of Precedence relation for UE-initiated IP-CAN session modification(R8 29.212) Clarification on QoS rules provided during inter-BBERF handovers Correction to the operation on dynamic PCC rules IP Packets matching procedures handling Gxx Application ID Deferred leg linking indicator in Gxx Supported features handling in Gx Indication of QoS reservation result over Gx and Gxx Dual IP address allocation ARP priority level values in intra-operator domain BCM in Gxx for 3gpp accesses AVP code 1051 Reassignment Correction for 3GPP2 AVP BSID Fix the redirect procedure over the Gx interface Alignment of TFT and PCC packet filters Adding the missed AVP in the RAA	8.3.0 8.3.0 8.3.0 8.3.0 8.3.0 8.3.0 8.4.0 8.4.0 8.4.0 8.4.0 8.4.0 8.4.0 8.4.0 8.4.0	8.4.0 8.4.0 8.4.0 8.4.0 8.4.0 8.5.0 8.0 8.0 8.0 8.0 8.0 8.0 8.0 8
05-2009 05-2009 05-2009 05-2009 05-2009 09-2009 09-2009 09-2009 09-2009 09-2009 09-2009 09-2009 09-2009 09-2009 09-2009 09-2009 09-2009	TSG#44 TSG#44 TSG#44 TSG#45	CP-090337 CP-090334 CP-090334 CP-090334 CP-09037 CP-090571 CP-090572 CP-090572 CP-090572 CP-090572 CP-090572 CP-090572 CP-090572 CP-090572 CP-090569 CP-090569 CP-090585	275 278 281 284 285 288 290 291 292 293 295 296 298 299 303 305 313	2 2 2 1 3 2 1 1 1 1 1 1 1 3	3GPP2 access specific annex including AMBR per APN Clarification of Precedence relation for UE-initiated IP-CAN session modification(R8 29.212) Clarification on QoS rules provided during inter-BBERF handovers Correction to the operation on dynamic PCC rules IP Packets matching procedures handling Gxx Application ID Deferred leg linking indicator in Gxx Supported features handling in Gx Indication of QoS reservation result over Gx and Gxx Dual IP address allocation ARP priority level values in intra-operator domain BCM in Gxx for 3gpp accesses AVP code 1051 Reassignment Correction for 3GPP2 AVP BSID Fix the redirect procedure over the Gx interface Alignment of TFT and PCC packet filters Adding the missed AVP in the RAA Clarification for the Gxx Gx linking	8.3.0 8.3.0 8.3.0 8.3.0 8.3.0 8.3.0 8.4.0 8.4.0 8.4.0 8.4.0 8.4.0 8.4.0 8.4.0 8.4.0 8.4.0 8.4.0 8.4.0	8.4.0 8.4.0 8.4.0 8.4.0 8.4.0 8.5.0 8.0 8.0 8.0 8.0 8.0 8.0 8.0 8
05-2009 05-2009 05-2009 05-2009 05-2009 09-2009 09-2009 09-2009 09-2009 09-2009 09-2009 09-2009 09-2009 09-2009 09-2009 09-2009 09-2009 09-2009 09-2009	TSG#44 TSG#44 TSG#44 TSG#45	CP-090337 CP-090334 CP-090337 CP-090334 CP-090337 CP-090571 CP-090572 CP-090572 CP-090572 CP-090572 CP-090572 CP-090572 CP-090572 CP-090572 CP-090569 CP-090569 CP-090585 CP-090572	275 278 281 284 285 288 290 291 292 293 295 296 298 299 303 305 313 318	2 4 2 2 1 3 2 1 2 1 1 1	3GPP2 access specific annex including AMBR per APN Clarification of Precedence relation for UE-initiated IP-CAN session modification(R8 29.212) Clarification on QoS rules provided during inter-BBERF handovers Correction to the operation on dynamic PCC rules IP Packets matching procedures handling Gxx Application ID Deferred leg linking indicator in Gxx Supported features handling in Gx Indication of QoS reservation result over Gx and Gxx Dual IP address allocation ARP priority level values in intra-operator domain BCM in Gxx for 3gpp accesses AVP code 1051 Reassignment Correction for 3GPP2 AVP BSID Fix the redirect procedure over the Gx interface Alignment of TFT and PCC packet filters Adding the missed AVP in the RAA Clarification for the Gxx Gx linking Trace (de)activation at P-GW	8.3.0 8.3.0 8.3.0 8.3.0 8.3.0 8.4.0 8.4.0 8.4.0 8.4.0 8.4.0 8.4.0 8.4.0 8.4.0 8.4.0 8.4.0 8.4.0 8.4.0	8.4.0 8.4.0 8.4.0 8.4.0 8.4.0 8.5.0 8.0 8.0 8.0 8.0 8.0 8.0 8.0 8
05-2009 05-2009 05-2009 05-2009 05-2009 09-2009 09-2009 09-2009 09-2009 09-2009 09-2009 09-2009 09-2009 09-2009 09-2009 09-2009 09-2009 09-2009 09-2009 09-2009	TSG#44 TSG#44 TSG#44 TSG#45	CP-090337 CP-090334 CP-090334 CP-090337 CP-090571 CP-090572 CP-090572 CP-090572 CP-090572 CP-090572 CP-090572 CP-090572 CP-090569 CP-090569 CP-090569 CP-090569 CP-090569	275 278 281 284 285 288 290 291 292 293 295 296 298 299 303 305 311 318 321	2 2 2 1 3 2 1 1 1 1 1 1 1 3	3GPP2 access specific annex including AMBR per APN Clarification of Precedence relation for UE-initiated IP-CAN session modification(R8 29.212) Clarification on QoS rules provided during inter-BBERF handovers Correction to the operation on dynamic PCC rules IP Packets matching procedures handling Gxx Application ID Deferred leg linking indicator in Gxx Supported features handling in Gx Indication of QoS reservation result over Gx and Gxx Dual IP address allocation ARP priority level values in intra-operator domain BCM in Gxx for 3gpp accesses AVP code 1051 Reassignment Correction for 3GPP2 AVP BSID Fix the redirect procedure over the Gx interface Alignment of TFT and PCC packet filters Adding the missed AVP in the RAA Clarification for the Gxx Gx linking Trace (de)activation at P-GW Error handling in authorized QoS enforcement	8.3.0 8.3.0 8.3.0 8.3.0 8.3.0 8.3.0 8.4.0 8.4.0 8.4.0 8.4.0 8.4.0 8.4.0 8.4.0 8.4.0 8.4.0 8.4.0 8.4.0 8.4.0	8.4.0 8.4.0 8.4.0 8.4.0 8.4.0 8.5.0 8.0 8.0 8.0 8.0 8.0 8.0 8.0 8.0 8.0 8
05-2009 05-2009 05-2009 05-2009 05-2009 09-2009 09-2009 09-2009 09-2009 09-2009 09-2009 09-2009 09-2009 09-2009 09-2009 09-2009 09-2009 09-2009 09-2009 09-2009 09-2009	TSG#44 TSG#44 TSG#44 TSG#45	CP-090337 CP-090334 CP-090334 CP-090337 CP-090571 CP-090572 CP-090572 CP-090572 CP-090572 CP-090572 CP-090572 CP-090572 CP-090569 CP-090569 CP-090569 CP-090569 CP-090569 CP-090569 CP-090572	275 278 281 284 285 288 290 291 292 293 295 296 298 299 303 305 311 311 321 323	2 2 2 1 3 2 1 1 1 1 1 1 1 1	3GPP2 access specific annex including AMBR per APN Clarification of Precedence relation for UE-initiated IP-CAN session modification(R8 29.212) Clarification on QoS rules provided during inter-BBERF handovers Correction to the operation on dynamic PCC rules IP Packets matching procedures handling Gxx Application ID Deferred leg linking indicator in Gxx Supported features handling in Gx Indication of QoS reservation result over Gx and Gxx Dual IP address allocation ARP priority level values in intra-operator domain BCM in Gxx for 3gpp accesses AVP code 1051 Reassignment Correction for 3GPP2 AVP BSID Fix the redirect procedure over the Gx interface Alignment of TFT and PCC packet filters Adding the missed AVP in the RAA Clarification for the Gxx Gx linking Trace (de)activation at P-GW Error handling in authorized QoS enforcement Correction to the table of Gxx re-used AVPs	8.3.0 8.3.0 8.3.0 8.3.0 8.3.0 8.4.0 8.4.0 8.4.0 8.4.0 8.4.0 8.4.0 8.4.0 8.4.0 8.4.0 8.4.0 8.4.0 8.4.0 8.4.0	8.4.0 8.4.0 8.4.0 8.4.0 8.4.0 8.5.0 8.0 8.0 8.0 8.0 8.0 8.0 8.0 8.0 8.0 8
05-2009 05-2009 05-2009 05-2009 05-2009 09-2009 09-2009 09-2009 09-2009 09-2009 09-2009 09-2009 09-2009 09-2009 09-2009 09-2009 09-2009 09-2009 09-2009 09-2009 09-2009 09-2009	TSG#44 TSG#44 TSG#44 TSG#45	CP-090337 CP-090334 CP-090334 CP-090337 CP-090571 CP-090572 CP-090572 CP-090572 CP-090572 CP-090572 CP-090572 CP-090572 CP-090569 CP-090569 CP-090569 CP-090569 CP-090569	275 278 281 284 285 288 290 291 292 293 295 296 298 299 303 305 311 311 321 323 324	2 2 2 1 3 2 1 1 1 1 1 1 1 3	3GPP2 access specific annex including AMBR per APN Clarification of Precedence relation for UE-initiated IP-CAN session modification(R8 29.212) Clarification on QoS rules provided during inter-BBERF handovers Correction to the operation on dynamic PCC rules IP Packets matching procedures handling Gxx Application ID Deferred leg linking indicator in Gxx Supported features handling in Gx Indication of QoS reservation result over Gx and Gxx Dual IP address allocation ARP priority level values in intra-operator domain BCM in Gxx for 3gpp accesses AVP code 1051 Reassignment Correction for 3GPP2 AVP BSID Fix the redirect procedure over the Gx interface Alignment of TFT and PCC packet filters Adding the missed AVP in the RAA Clarification for the Gxx Gx linking Trace (de)activation at P-GW Error handling in authorized QoS enforcement	8.3.0 8.3.0 8.3.0 8.3.0 8.3.0 8.3.0 8.4.0 8.4.0 8.4.0 8.4.0 8.4.0 8.4.0 8.4.0 8.4.0 8.4.0 8.4.0 8.4.0 8.4.0	8.4.0 8.4.0 8.4.0 8.4.0 8.4.0 8.5.0 8.0 8.0 8.0 8.0 8.0 8.0 8.0 8.0 8.0 8

09-2009	TSG#45	CP-090572	330	2	3GPP2-BSID over Gx	8.4.0	8.5.0
12-2009		CP-090836		1	Adding time zone event related AVP in the RAA	8.5.0	8.6.0
12-2009		CP-090836		2	RAT type in the initial CCR	8.5.0	8.6.0
12-2009		CP-090840		1	Mapping for GRPS QoS Class Identifier to from UMTS QoS	8.5.0	8.6.0
12 2000	1.00,, 10	0. 000010	007		parameters	0.0.0	0.0.0
12-2009	TSG#46	CP-090840	351	5	Mapping of access network codes	8.5.0	8.6.0
12-2009		CP-090840		4	Addition of allowed values for QCI AVP	8.5.0	8.6.0
12-2009		CP-090840		2	Corrections on setting of IP-CAN Type value	8.5.0	8.6.0
12-2009		CP-090840		1	Corrections to applicability of some AVPs	8.5.0	8.6.0
12-2009		CP-090836		1	Corrections to PCC rule provisioning	8.5.0	8.6.0
12-2009		CP-090840		2	Clarification of the Event-Report-Indication AVP	8.5.0	8.6.0
12-2009		CP-090836		1	Clarification and correction of IPv6 procedures over Gx	8.5.0	8.6.0
12-2009		CP-090840	_	3	Supported Features for Rel-8 Gx	8.5.0	8.6.0
12-2009		CP-090836		1	Correction for the missing Charging-Rule-Base-Name	8.5.0	8.6.0
12-2009		CP-090840		1	QCI change during an MS-Initiated EPS Bearer Modification	8.5.0	8.6.0
12-2009	130#40	C1 -030040	370	'	Procedure	0.5.0	0.0.0
12-2009	TSG#46	CP-090840	380	1	Cleaning of the Editor's Notes	8.5.0	8.6.0
12-2009		CP-090840		1	3GPP-RAT-Type support for backward compatibility	8.5.0	8.6.0
12-2009		CP-090840		3	EPC-based non-3GPP Annex	8.5.0	8.6.0
12-2009		CP-090840		1	Resolve editors note on MCC/MNC AVP	8.5.0	8.6.0
12-2009		CP-090840		2	PCC/QoS rule modification failure handling	8.5.0	8.6.0
03-2010		CP-100070		1	Usage reporting	8.6.0	8.7.0
03-2010		CP-100074		1	PCC supporting IMS signalling bearer	8.6.0	8.7.0
03-2010		CP-100074		1	Reporting the successful installation of PCC rules	8.6.0	8.7.0
03-2010		CP-100074		2	PCC rule for the UE-initiated resource modification	8.6.0	8.7.0
03-2010		CP-100074		1	TAI and ECGI location change event triggers	8.6.0	8.7.0
03-2010		CP-100074		2	AVPs applicability for case 2a	8.6.0	8.7.0
03-2010		CP-100074		1	QoS handling for 3GPP EPS with Gn/Gp SGSN	8.6.0	8.7.0
03-2010		CP-100076		1	Correction of Flow-Description AVP description	8.6.0	8.7.0
03-2010		CP-100080		1	BBERF interaction for time of the day procedures	8.6.0	8.7.0
03-2010		CP-100074			Correcting the Gxx interface function	8.6.0	8.7.0
03-2010		CP-100074		1	Reporting the mobility protocol tunnelling header	8.6.0	8.7.0
03-2010		CP-100074		1	Removal of Editor's Note on IP-CAN type for Gn/Gp SGSN	8.6.0	8.7.0
00 2010	1.00,,	0. 10007.1			connected to PGW in 29.212 R8	0.0.0	0.7.0
03-2010	TSG#47	CP-100074	440	2	RAT-type value for eHRPD 29.212 R8	8.6.0	8.7.0
03-2010		CP-100076		2	Supported-Feature feature bit definitions	8.6.0	8.7.0
03-2010		CP-100076			Removing Supported-Features in RAR and RAA	8.6.0	8.7.0
03-2010	TSG#47	CP-100074	447		Correcting Allocation-Retention-Priority AVP M bit setting	8.6.0	8.7.0
06-2010		CP-100309		1	Missing AVP code value	8.7.0	8.8.0
06-2010		CP-100309		2	Access Network Charging Identifier handling in Gx	8.7.0	8.8.0
06-2010		CP-100309		1	M-bit correction in some AVPs	8.7.0	8.8.0
06-2010		CP-100309		1	Flow-Description AVP to be syntactically optional	8.7.0	8.8.0
06-2010		CP-100309		1	AVPs applicability for case 2a	8.7.0	8.8.0
06-2010		CP-100309		1	QoS negotiation for 3GPP EPS access with GnGp SGSN	8.7.0	8.8.0
06-2010		CP-100399		3	Expandable QCI value	8.7.0	8.8.0
06-2010		CP-100309		1	Corrections to PCC procedures over Gx reference point	8.7.0	8.8.0
06-2010		CP-100309		2	Add SDF filter to an existing PCC rule	8.7.0	8.8.0
06-2010		CP-100309		1	AVPs applicability for case 2b	8.7.0	8.8.0
09-2010		CP-100544		1	Informing bearer termination to the PCRF	8.8.0	8.9.0
09-2010		CP-100544		1	Including two event triggers in Event-Report-Indication AVP	8.8.0	8.9.0
09-2010		CP-100548		1	Correcting unspecific external reference	8.8.0	8.9.0
103-2010							

# History

	Document history						
V8.0.0	October 2008	Publication					
V8.1.0	October 2008	Publication					
V8.2.0	February 2009	Publication					
V8.3.0	April 2009	Publication					
V8.4.0	June 2009	Publication					
V8.5.0	October 2009	Publication					
V8.6.0	January 2010	Publication					
V8.7.0	April 2010	Publication					
V8.8.0	June 2010	Publication					
V8.9.0	October 2010	Publication					