ETSI TS 129 228 V13.5.0 (2017-10)



Digital cellular telecommunications system (Phase 2+) (GSM); Universal Mobile Telecommunications System (UMTS); LTE;

IP Multimedia (IM) Subsystem Cx and Dx Interfaces; Signalling flows and message contents (3GPP TS 29.228 version 13.5.0 Release 13)







Reference RTS/TSGC-0429228vd50 Keywords GSM,LTE,UMTS

ETSI

650 Route des Lucioles F-06921 Sophia Antipolis Cedex - FRANCE

Tel.: +33 4 92 94 42 00 Fax: +33 4 93 65 47 16

Siret N° 348 623 562 00017 - NAF 742 C Association à but non lucratif enregistrée à la Sous-Préfecture de Grasse (06) N° 7803/88

Important notice

The present document can be downloaded from: http://www.etsi.org/standards-search

The present document may be made available in electronic versions and/or in print. The content of any electronic and/or print versions of the present document shall not be modified without the prior written authorization of ETSI. In case of any existing or perceived difference in contents between such versions and/or in print, the only prevailing document is the print of the Portable Document Format (PDF) version kept on a specific network drive within ETSI Secretariat.

Users of the present document should be aware that the document may be subject to revision or change of status.

Information on the current status of this and other ETSI documents is available at https://portal.etsi.org/TB/ETSIDeliverableStatus.aspx

If you find errors in the present document, please send your comment to one of the following services: https://portal.etsi.org/People/CommitteeSupportStaff.aspx

Copyright Notification

No part may be reproduced or utilized in any form or by any means, electronic or mechanical, including photocopying and microfilm except as authorized by written permission of ETSI.

The content of the PDF version shall not be modified without the written authorization of ETSI.

The copyright and the foregoing restriction extend to reproduction in all media.

© ETSI 2017. All rights reserved.

DECT[™], **PLUGTESTS**[™], **UMTS**[™] and the ETSI logo are trademarks of ETSI registered for the benefit of its Members. **3GPP**[™] and **LTE**[™] are trademarks of ETSI registered for the benefit of its Members and of the 3GPP Organizational Partners. **oneM2M** logo is protected for the benefit of its Members.

GSM® and the GSM logo are trademarks registered and owned by the GSM Association.

Intellectual Property Rights

IPRs essential or potentially essential to the present document may have been declared to ETSI. The information pertaining to these essential IPRs, if any, is publicly available for **ETSI members and non-members**, and can be found in ETSI SR 000 314: "Intellectual Property Rights (IPRs); Essential, or potentially Essential, IPRs notified to ETSI in respect of ETSI standards", which is available from the ETSI Secretariat. Latest updates are available on the ETSI Web server (https://ipr.etsi.org/).

Pursuant to the ETSI IPR Policy, no investigation, including IPR searches, has been carried out by ETSI. No guarantee can be given as to the existence of other IPRs not referenced in ETSI SR 000 314 (or the updates on the ETSI Web server) which are, or may be, or may become, essential to the present document.

Foreword

This Technical Specification (TS) has been produced by ETSI 3rd Generation Partnership Project (3GPP).

The present document may refer to technical specifications or reports using their 3GPP identities, UMTS identities or GSM identities. These should be interpreted as being references to the corresponding ETSI deliverables.

The cross reference between GSM, UMTS, 3GPP and ETSI identities can be found under http://webapp.etsi.org/key/queryform.asp.

Modal verbs terminology

In the present document "shall", "shall not", "should", "should not", "may", "need not", "will", "will not", "can" and "cannot" are to be interpreted as described in clause 3.2 of the <u>ETSI Drafting Rules</u> (Verbal forms for the expression of provisions).

"must" and "must not" are NOT allowed in ETSI deliverables except when used in direct citation.

Contents

Intelle	ectual Property Rights	2
Forew	vord	2
Moda	l verbs terminology	2
Forew	vord	7
1	Scope	8
2	References	8
3	Definitions, symbols and abbreviations	
3.1 3.2	Definitions	
4	Main Concept	10
5	General Architecture	10
5.1	Functional requirements of network entities	11
5.1.1	Functional requirements of P-CSCF	11
5.1.2	Functional requirements of I-CSCF	
5.1.3	Functional requirements of S-CSCF	
5.1.4	Functional requirements of HSS	
5.1.5	Functional classification of Cx interface procedures	
5.1.6	Functional Requirements of the Presentity Presence Proxy	11
6	Procedure Descriptions.	11
	Location management procedures	
6.1		
6.1.1	User registration status query	
6.1.1.1		
6.1.2	S-CSCF registration/deregistration notification.	
6.1.2.1		
6.1.3	Network initiated de-registration by the HSS, administrative	26
6.1.3.1	Detailed behaviour	27
6.1.4	User location query	
6.1.4.1		
6.2	User data handling procedures	
6.2.1	User Profile download	
6.2.2	HSS initiated update of User Information	
6.2.2.1		
6.3	Authentication procedures	
6.3.1	Detailed behaviour	
6.4	User identity to HSS resolution	38
6.5	Implicit registration	39
6.5.1	S-CSCF initiated procedures	39
6.5.1.1	<u>.</u>	
6.5.1.2		
6.5.1.3	S .	
6.5.1.4		
6.5.1.5		
6.5.2	HSS initiated procedures	
6.5.2.1	*	
6.5.2.2		
6.5.2.3		
6.5.2.4	Update of the SIP Digest Authentication Data	40
6.5.2.5		
6.6	Download of the Relevant User Profile and Charging Information and Allowed WAF and/or WWSF	
	Identities	41
6.6.1	HSS initiated update of User Profile	
6.6.2	S-CSCF operation	41 41

6.7	S-CSCF Assignment	41
7	Information element contents	44
7.1	Visited Network Identifier	
7.2	Public User Identity	
7.2a	Public Service Identity	
7.2b	Wildcarded Public Identity	
7.2c	Void	
7.3	Private User Identity.	
7.3a	Private Service Identity	
7.4	S-CSCF Name	
7.4a	AS Name	
7.5	S-CSCF Capabilities.	
7.6	Result	
7.7	User Profile	
7.8	Server Assignment Type	
7.9	Authentication Data	
7.9.1	Item Number	
7.9.2	Authentication Scheme	
7.9.3	Authentication Information	
7.9.4	Authorization Information	
7.9.5	Confidentiality Key	
7.9.6		
7.9.7		
7.9.8	Digest Authenticate	
7.9.8.1	.1 Digest Realm	46
7.9.8.2	.2 Void	46
7.9.8.3	.3 Digest Algorithm	46
7.9.8.4	.4 Digest QoP	46
7.9.8.5	$\boldsymbol{\varepsilon}$	
7.9.9		
7.9.10		
7.9.11		
7.9.12		
7.9.8.1		
7.9.8.2		
7.9.8.3		
7.9.8.4		
7.9.8.5		
7.9.9	Line Identifier	
7.10 7.11	Number Authentication Items	
7.11	Reason for de-registration	
7.12	Charging information	
7.13 7.14	Type of authorization	
7.15	Void	
7.16	User Data Already Available	
7.17	Associated Private Identities	
7.18	Originating-Request	
7.19	User Authorization Request Flags	
7.20	Loose-Route Indication	
7.21	S-CSCF Restoration Information	
7.22	Associated Registered Private Identities	
7.23	Multiple Registration Indication	
7.24	Session-Priority	
7.25	Identities with Emergency Registration	
7.26	Priviledged-Sender Indication	
7.27	LIA Flags	
7.28	Server Assignment Request Flags	
7.29	Allowed WAF and/or WWSF Identities	
Q	Freer handling procedures	40

8.1		ases							
8.1.1	Cancellation of	the old S-CSCF	49						
8.1.2		F name							
8.1.3	Error in S-CSCI	F assignment type	50						
9	Protocol version iden	ntification	50						
10	Operational Aspects		50						
Anne	x A (normative):	Mapping of Cx operations and terminology to Diameter							
A.1		mapping of the operations and terminology to Diameter immunity							
A.2		eter command mapping							
A.3	_	ers to Diameter AVP mapping							
A.4									
A.4.1		not registered							
A.4.2		currently registered							
A.4.3		istration							
A.4.4		e-registration							
A.4.4.		eout							
A.4.4.		de-registration							
A.4.4.	3 De-registration i	initiated by service platform	56						
A.4.5	UE Terminating SII	P session set-up	56						
A.4.6	Initiation of a session	on to a non-registered user	57						
A.4.6a	AS originating sess	ion on behalf of a non-registered user	57						
A.4.7	User Profile update		58						
Anne	x B (informative):	User profile UML model	59						
B.1		<u>-</u>							
B.2	•								
Б.2 В.2.1	*								
B.2.1 B.2.1 <i>A</i>		nice Authorization							
B.2.1 <i>P</i>		a							
B.2.3		er							
Anne	x C (informative):	Conjunctive and Disjunctive Normal Form	66						
Anne	x D (informative):	High-level format for the User Profile	69						
Anne	x E (normative):	XML schema for the Cx interface user profile	70						
Anne	x F (normative):	Definition of parameters for service point trigger matching	77						
Anne	x G (normative):	Emergency registrations	78						
Anne	x H (normative):	Diameter overload control mechanism	79						
H.1									
H.2	HSS behaviour		79						
H.3	I/S-CSCF behaviou	r	79						
Anne	x I (Informative):	Diameter overload node behaviour	80						
I.1	Message prioritizati	ion	80						
Anne	x J (normative):	Diameter message priority mechanism	81						
J.1	General		81						
J.2									
J.2.1									
J.2.2		F behaviour							
J.2.3		iour							
124	Interactions	Interactions							

Annex K (informative):	Change history83
History	88

6

3GPP TS 29.228 version 13.5.0 Release 13

ETSI TS 129 228 V13.5.0 (2017-10)

Foreword

This Technical Specification has been produced by the 3rd Generation Partnership Project (3GPP).

The contents of the present document are subject to continuing work within the TSG and may change following formal TSG approval. Should the TSG modify the contents of the present document, it will be re-released by the TSG with an identifying change of release date and an increase in version number as follows:

Version x.y.z

where:

- x the first digit:
 - 1 presented to TSG for information;
 - 2 presented to TSG for approval;
 - 3 or greater indicates TSG approved document under change control.
- y the second digit is incremented for all changes of substance, i.e. technical enhancements, corrections, updates, etc.
- z the third digit is incremented when editorial only changes have been incorporated in the document.

1 Scope

This 3GPP Technical Specification (TS) specifies:

- 1. The interactions between the HSS (Home Subscriber Server) and the CSCF (Call Session Control Functions), referred to as the Cx interface.
- 2. The interactions between the CSCF and the SLF (Server Locator Function), referred to as the Dx interface.
- 3. The interactions between the SIP Core and the SIP database, referred to as the Cx interface, for the Mission Critical Comminication Services, where this interface is named as AAA-1, as described in 3GPP TS 23.179 [28].

NOTE: In the 3GPP TS 23.179 [xx] the term SIP database is used for the HSS and the term SIP Core is used for the P-CSCF, the I-CSCF and the S-CSCF when compared to this specification.

The IP Multimedia (IM) Subsystem stage 2 is specified in 3GPP TS 23.228 [1] and the signalling flows for the IP multimedia call control based on SIP and SDP are specified in 3GPP TS 24.228 [2].

This document addresses the signalling flows for Cx and Dx interfaces.

This document also addresses how the functionality of Px interface is accomplished.

The Presence Service Stage 2 description (architecture and functional solution) is specified in 3GPP TS 23.141 [10].

2	References
[1]	3GPP TS 23.228: "IP Multimedia (IM) Subsystem – Stage 2".
[2]	3GPP TS 24.228: "Signalling flows for the IP multimedia call control based on SIP and SDP".
[3]	3GPP TS 33.203: "Access security for IP-based services".
[4]	3GPP TS 23.002: "Network architecture".
[5]	3GPP TS 29.229: "Cx Interface based on Diameter – Protocol details".
[6]	3GPP TS 23.218: "IP Multimedia (IM) Session Handling; IP Multimedia (IM) call model".
[7]	IETF RFC 2045 "Multipurpose Internet Mail Extensions (MIME) Part One: Format of Internet Message Bodies".
[8]	3GPP TS 24.229: "IP Multimedia Call Control Protocol based on SIP and SDP" – stage 3.
[9]	IETF RFC 3588 "Diameter Base Protocol".
[10]	3GPP TS 23.141: "Presence Service; Architecture and Functional Description".
[11]	IETF RFC 3261 "SIP: Session Initiation Protocol".
[12]	IETF RFC 4566 "SDP: Session Description Protocol".
[13]	IEEE 1003.1-2004, Part 1: Base Definitions.
[14]	IETF RFC 2486 "The Network Access Identifier".
[15]	IETF RFC 3966 "The tel URI for Telephone Numbers".
[16]	IETF RFC 2617 "HTTP Authentication: Basic and Digest Access Authentication".
[17]	3GPP TS 23.003: "Numbering, addressing and identification".
[18]	3GPP TS 23.008: "Organization of subscriber data".
[19]	3GPP TS 23.380: "IMS Restoration Procedures".

[20]	Void
[21]	IETF RFC 4005: "Diameter Network Access Server Application".
[22]	IETF RFC 4412: "Communications Resource Priority for the Session Initiation Protocol (SIP)".
[23]	3GPP TS 23.167: "IP Multimedia Subsystem (IMS) emergency sessions".
[24]	IETF RFC 7683: "Diameter Overload Indication Conveyance".
[25]	3GPP TS 22.153: "Multimedia Priority Service".
[26]	ANSI X3.4: "Coded Character Set - 7-bit American Standard Code for Information Interchange".
[27]	IETF RFC 7944: "Diameter Routing Message Priority".
[28]	3GPP TS 23.179: "Functional architecture and information flows to support mission critical communication services".

3 Definitions, symbols and abbreviations

3.1 Definitions

For the purposes of the present document, the following terms and definitions given in TS 23.003 [17] apply:

Distinct Public Service Identity

Distinct Public User Identity

Public Service Identity

Public User Identity

Wildcarded Public Service Identity

Wildcarded Public User Identity

For the purposes of the present document, the following terms and definitions apply.

Common Part (of a user profile): Contains Initial Filter Criteria instances that should be evaluated both for registered and unregistered Public User Identities, or for unregistered Public Service Identities in the S-CSCF.

Complete user profile: Contains the Initial Filter Criteria instances of all three different user profile parts; registered part, unregistered part and common part.

IP Multimedia session: IP Multimedia session and IP Multimedia call are treated as equivalent in this specification.

Authentication pending flag: A flag that indicates that the authentication of a Public User Identity - Private User Identity pair is pending and waiting for confirmation.

Charging information: Data that is sent in the Charging-Information AVP.

Allowed WAF and/or WWSF identities: A list of network addresses identifying WebRTC Authentication Functions (WAFs) and/or WebRTC Web Server Functions (WWSFs) allowed for a subscription.

Implicitly registered Public User Identity set: A set of Public User Identities, which are registered and de-registered simultaneously when any of the Public User Identities belonging to that set is registered or de-registered.

Not Registered State: Public Identity is not Registered and has no S-CSCF assigned.

Private Identity: Either a Private User Identity or a Private Service Identity.

Public Identity: Either a Public User Identity or a Public Service Identity.

Registered Part (of a user profile): Contains Initial Filter Criteria instances that should be evaluated only for registered Public User Identities in the S-CSCF. iFCs from the registered part need not be evaluated when the Public Identity is unregistered.

Registered State: Public User Identity is Registered at the request of the user and has an S-CSCF assigned.

S-CSCF reassignment pending flag: A flag that is handled only when IMS Restoration Procedures are supported and that indicates that the subscription may be reassigned to a new S-CSCF (i.e. the current S-CSCF is not responding)

Unregistered part (of a user profile): Contains Initial Filter Criteria instances that should be evaluated only for unregistered Public Identities in the S-CSCF. iFCs from the unregistered part need not be evaluated when the Public User Identity is registered.

Unregistered State: Public Identity is not Registered but has a serving S-CSCF assigned to execute Unregistered state services as a consequence of a terminating request, or an originating request from an AS on behalf of a user, or there is an S-CSCF keeping the user profile stored.

User information: The user related data that the S-CSCF requests from the HSS or HSS pushes to the S-CSCF, e.g. user profile, charging information, allowed WAF and/or WWSF identities and authentication information.

User profile: Data that is sent in the User-Data AVP.

3.2 Abbreviations

For the purposes of the present document, the following abbreviations apply:

AVP Attribute Value Pair

C Conditional

CSCF Call Session Control Function
DRMP Diameter Routing Message Priority
GIBA GPRS-IMS-Bundled-Authentication

HSS Home Subscriber Server
IE Information Element
IP Internet Protocol
I-CSCF Interrogating CSCF
IM IP Multimedia

IMS IP Multimedia Subsystem

M Mandatory

MPS Multimedia Priority Service
NASS Network Attachment SubSystem

O Optional P-CSCF Proxy CSCF

SIP Session Initiation Protocol SLF Server Locator Function

S-CSCF Serving CSCF

WAF WebRTC Authentication Function
WWSF WebRTC Web Server Function

4 Main Concept

This document presents the Cx interface related functional requirements of the communicating entities.

It gives a functional classification of the procedures and describes the procedures and message parameters.

Error handling flows, protocol version identification, etc. procedures are also included.

5 General Architecture

This clause further specifies the architectural assumptions associated with the Cx reference point, building on 3GPP TS 23.228 [1] and also the Px reference point building upon 3GPP TS 23.141 [10].

5.1 Functional requirements of network entities

5.1.1 Functional requirements of P-CSCF

There is no requirement for the interaction between the P-CSCF and the HSS.

5.1.2 Functional requirements of I-CSCF

The I-CSCF communicates with the HSS over the Cx interface.

For functionality of the I-CSCF refer to 3GPP TS 23.002 [4].

5.1.3 Functional requirements of S-CSCF

The S-CSCF communicates with the HSS over the Cx interface.

For functionality of the S-CSCF refer to 3GPP TS 23.002 [4].

5.1.4 Functional requirements of HSS

The HSS communicates with the I-CSCF and the S-CSCF over the Cx interface.

For functionality of the HSS refer to 3GPP TS 23.002 [4].

5.1.5 Functional classification of Cx interface procedures

Operations on the Cx interface are classified in functional groups:

- 1. Location management procedures
 - The operations regarding registration and de-registration.
 - Location retrieval operation.
- 2. User data handling procedures
 - The download of user information during registration and to support recovery mechanisms.
 - Operations to support the updating of user data and recovery mechanisms.
- 3. User authentication procedures
- 4. IMS Restoration Procedures (see 3GPP TS 23.380 [19]) to support S-CSCF service interruption

5.1.6 Functional Requirements of the Presentity Presence Proxy

The interaction between the Presentity Presence Proxy and the HSS, referred to as the Px interface, is handled using the mechanisms defined for the Cx interface.

6 Procedure Descriptions

In the tables that describe the Information Elements transported by each command, each Information Element is marked as (M) Mandatory, (C) Conditional or (O) Optional in the Category "Cat." column. The application level specification overrides the ABNF defining the presence of the AVPs to be included in the Diameter commands. The category defined by the Information Element table shall always be the same, i.e. Optional; or more restrictive, i.e. Mandatory or Conditional, than the presence requirements defined by the ABNF syntax, e.g. a required AVP in the ABNF shall not be overridden by an Optional IE but an Optional AVP in the ABNF may be overridden by the Mandatory or Conditional IE Category.

- A mandatory Information Element shall always be present in the command. If this Information Element is absent, an application error occurs at the receiver and an answer message shall be sent back to the originator of the request with the Result-Code set to DIAMETER_MISSING_AVP. This message shall also include a Failed-AVP AVP containing the missing Information Element i.e. the corresponding Diameter AVP defined by the AVP Code and the other fields set as expected for this Information Element.
- A conditional Information Element (marked as (C) in the table) shall be present in the command if certain conditions are fulfilled.
- If the receiver detects that those conditions are fulfilled and the Information Element is absent, an application error occurs and an answer message shall be sent back to the originator of the request with the Result-Code set to DIAMETER_MISSING_AVP. This message shall also include a Failed-AVP AVP containing the missing Information Element i.e. the corresponding Diameter AVP defined by the AVP Code and the other fields set as expected for this Information Element.
- If those conditions are not fulfilled, the Information Element shall be absent. If however this Information Element appears in the message, it shall not cause an application error and it may be ignored by the receiver if this is not explicitly defined as an error case. Otherwise, an application error occurs at the receiver and an answer message with the Result-Code set to DIAMETER_AVP_NOT_ALLOWED shall be sent back to the originator of the request. A Failed-AVP AVP containing a copy of the corresponding Diameter AVP shall be included in this message.
- An optional Information Element (marked as (O) in the table) may be present or absent in the command, at the discretion of the application at the sending entity. Absence or presence of this Information Element shall not cause an application error and may be ignored by the receiver.

When a procedure is required to determine whether two S-CSCF names are equal, the rules for SIP URI comparison specified in RFC 3261 chapter 19.1.4 shall apply.

When a procedure is required to determine the Public Identity used for an identity lookup in HSS and SLF, the HSS and SLF shall use the Public Identity from the SIP URI or Tel URI as contained in the Public-Identity AVP that is in canonical form as described by 3GPP TS 23.003 [17].

Unknown permanent failure error codes shall be treated in the same way as DIAMETER_UNABLE_TO_COMPLY. For unknown transient failure error codes the request may be repeated, or handled in the same way as DIAMETER_UNABLE_TO_COMPLY.

6.1 Location management procedures

6.1.1 User registration status query

This procedure is used between the I-CSCF and the HSS during SIP registrations. The procedure is invoked by the I-CSCF, corresponds to the combination of the functional level operations Cx-Query and Cx-Select-Pull (see 3GPP TS 23.228 [1]) and is used:

- To authorize the registration of the distinct Public User Identity, checking multimedia subsystem access permissions and roaming agreements.
- To perform a first security check, determining whether the distinct Public User Identity in the message is associated with the Private User Identity sent in the message.
- To obtain either the S-CSCF where the distinct Public User Identity is registered or unregistered (i.e. registered as a consequence of an originating or terminating request or there is a S-CSCF keeping the user profile stored), or the list of capabilities that the S-CSCF has to support.

This procedure is mapped to the commands User-Authorization-Request/Answer in the Diameter application specified in 3GPP TS 29.229 [5]. Tables 6.1.1.1 and 6.1.1.2 detail the involved information elements.

Table 6.1.1.1: User registration status query

Information element name	Mapping to Diameter AVP	Cat.	Description
Public User Identity (See 7.2)	Public-Identity	М	Public User Identity to be registered
Visited Network Identifier (See 7.1)	Visited- Network- Identifier	Μ	Identifier that allows the home network to identify the visited network
Type of Authorization (See 7.14)	User- Authorization- Type	O	Type of authorization requested by the I-CSCF. If the request corresponds to a de-registration, i.e. Expires field or expires parameter in Contact field in the REGISTER method is equal to zero, this AVP shall be present in the command and the value shall be set to DE-REGISTRATION. If the request corresponds to an initial registration or a re-registration, i.e. Expires field or expires parameter in Contact field in the REGISTER method is not equal to zero then this AVP may be absent from the command. If present its value shall be set to REGISTRATION. If the request corresponds to an initial registration or a re-registration or a de-registration and the I-CSCF explicitly queries the S-CSCF capabilities, then this AVP shall be present in the command and the value shall be set to REGISTRATION_AND_CAPABILITIES. The I-CSCF shall use this value when the S-CSCF currently assigned to the Public User Identity in the HSS, cannot be contacted and a new S-CSCF needs to be selected.
Private User Identity (See 7.3)	User-Name	M	Private User Identity
Routing Information (See 7.13)	Destination- Host, Destination- Realm	С	If the I-CSCF knows HSS name Destination-Host AVP shall be present in the command. Otherwise, only Destination-Realm AVP shall be present and the command shall be routed to the next Diameter node, e.g. SLF, based on the Diameter routing table in the I-CSCF.
UAR Flags (See 7.19)	UAR-Flags	0	This Information Element contains a set of indications. See 7.19 for the content of the information element.

Table 6.1.1.2: User registration status response

Information element name	Mapping to Diameter AVP	Cat.	Description
Result (See 7.6)	Result-Code / Experimental- Result	М	Result of the operation. Result-Code AVP shall be used for errors defined in the Diameter Base Protocol. Experimental-Result AVP shall be used for Cx/Dx errors. This is a grouped AVP which contains the 3GPP Vendor ID in the Vendor-Id AVP, and the error code in the Experimental-Result-Code AVP.
S-CSCF capabilities (See 7.5)	Server- Capabilities	0	Required capabilities of the S-CSCF to be assigned to the IMS Subscription.
S-CSCF Name (See 7.4)	Server-Name	С	Name of the assigned S-CSCF.

6.1.1.1 Detailed behaviour

The HSS shall, in the following order (if there is an error in any of the following steps the HSS shall stop processing and return the corresponding error code, see 3GPP TS 29.229 [5]):

0. If the HSS supports WebRTC as described in 3GPP TS 23.228 [1] subclause U.2.1.4, it shall check if the Private User Identity and the Public User Identity are managed by a third party, if so the HSS continues in step 4.

NOTE: How the HSS identifies that the Private User Identity and the Public User Identity are managed by a third party for WebRTC and how the HSS identifies the corresponding user profile are implementation specific.

- 1. Check that the Private User Identity and the Public User Identity exists in the HSS. If not Experimental-Result-Code shall be set to DIAMETER_ERROR_USER_UNKNOWN.
- 2. Check that the Public User Identity matches a distinct Public User Identity in the HSS. If it doesn't, the Experimental-Result-Code shall be set to DIAMETER_ERROR_USER_UNKNOWN.
- 3. Check that the Public User Identity received in the request is associated with the Private User Identity received in the request. If not Experimental-Result-Code shall be set to DIAMETER_ERROR _IDENTITIES_DONT_MATCH.
- 4. Check whether the Public User Identity received in the request is barred from the establishment of multimedia sessions.
 - If it is an IMS Emergency Registration (by checking the UAR Flags) or the Public User Identity received in the request is not barred, continue to step 5.
 - Otherwise, the HSS shall check whether there are other non-barred Public User Identities to be implicitly registered with that one.
 - If so, continue to step 5.
 - If not, Result-Code shall be set to DIAMETER_AUTHORIZATION_REJECTED.
- 5. Check the User-Authorization-Type received in the request:
 - If it is REGISTRATION or if User-Authorization-Type is absent from the request, the HSS shall check whether the UAR Flags indicate that this is an IMS Emergency Registration:
 - If it is not, and the Public User Identity is allowed to roam in the visited network (if not Experimental-Result-Code shall be set to DIAMETER_ERROR _ROAMING_NOT_ALLOWED) and authorized to register (if not Result-Code shall be set to DIAMETER_AUTHORIZATION_REJECTED) then continue to step 6.
 - If it is an IMS Emergency Registration, authorization shall be granted and the HSS shall not perform any check regarding roaming. Continue to step 6.
 - If it is DE_REGISTRATION, the HSS may not perform any check regarding roaming. Continue to step 6.
 - If it is REGISTRATION_AND_CAPABILITIES, the HSS shall check whether the UAR Flags indicate that this is an IMS Emergency Registration:
 - If it is not, and the Public User Identity is allowed to roam in the visited network (if not Experimental-Result-Code shall be set to DIAMETER_ERROR _ROAMING_NOT_ALLOWED) and authorized to register (if not Result-Code shall be set to DIAMETER_AUTHORIZATION_REJECTED). The HSS may return the Server-Capabilities AVP, which enables the I-CSCF to select an S-CSCF. The returned capabilities, if any, shall satisfy all the requirements of all the service profiles associated with the IMS Subscription. If Server-Capabilities AVP is absent, it indicates to the I-CSCF that it can select any available S-CSCF. If an S-CSCF is already assigned in the HSS and IMS Restoration Procedures are supported in the HSS, the HSS shall set the S-CSCF reassignment pending flag and shall allow overwriting of the S-CSCF name in the next SAR request. Result-Code shall be set to DIAMETER_SUCCESS. The HSS shall not return any S-CSCF name. Stop processing.
 - If it is an IMS Emergency Registration, authorization shall be granted and the HSS shall not perform any check regarding roaming. The HSS may return the Server-Capabilities AVP, which enables the I-CSCF to select an S-CSCF. The returned capabilities, if any, shall satisfy all the requirements of all the service profiles associated with the IMS Subscription. The Server-Capabilities AVP may be absent, to indicate to the I-CSCF that it can select any available S-CSCF. Result-Code shall be set to DIAMETER_SUCCESS. The HSS shall not return any S-CSCF name. Stop processing.
- 6. Check the state of the Public User Identity received in the request:
 - If it is registered, the HSS shall return the stored S-CSCF name. No S-CSCF capabilities shall be present in the response. If User-Authorization-Type is equal to REGISTRATION or is absent, Experimental-Result-Code shall be set to DIAMETER_SUBSEQUENT_REGISTRATION. If User-Authorization-Type is equal to DE-REGISTRATION, Result-Code shall be set to DIAMETER_SUCCESS.

- If it is unregistered (i.e. registered as a consequence of an originating or terminating request or there is an S-CSCF keeping the user profile stored) and User-Authorization-Type is equal to DE-REGISTRATION, the HSS shall return the stored S-CSCF name and the Result-Code shall be set to DIAMETER_SUCCESS. If the User-Authorization-Type is equal to REGISTRATION or is absent, then the HSS shall return the stored S-CSCF name and the Experimental-Result-Code set to DIAMETER_SUBSEQUENT_REGISTRATION. The HSS shall not return any S-CSCF capabilities.
- If it is not registered yet, the HSS shall check the value of User-Authorization-Type received in the request:
 - If the value of User-Authorization-Type is DE_REGISTRATION and the Authentication pending flag is set, the HSS shall return the stored S-CSCF name and Experimental-Result-Code set to DIAMETER_SUCCESS. The HSS shall not return any S-CSCF capabilities. Otherwise, if Authentication pending flag is not set, the HSS shall not return any S-CSCF name or S-CSCF capabilities. The HSS shall set the Experimental-Result-Code to DIAMETER_ERROR_IDENTITY_NOT_REGISTERED in the response.
 - If the value of User-Authorization-Type is REGISTRATION or is absent, then the HSS shall check if there is at least one Public User Identity within the IMS Subscription with an S-CSCF name assigned.
 - If there is at least one Public User Identity within the IMS Subscription that is registered, the HSS shall return the S-CSCF name assigned for that Public User Identity and Experimental-Result-Code set to DIAMETER_SUBSEQUENT_REGISTRATION. The HSS shall not return any S-CSCF capabilities.
 - If there is at least one Public User Identity within the IMS Subscription that is unregistered (i.e registered as a consequence of an originating or terminating request or there is an S-CSCF keeping the user profile stored), then the HSS shall return the stored S-CSCF name and the Experimental-Result-Code set to DIAMETER_SUBSEQUENT_REGISTRATION. The HSS shall not return any S-CSCF capabilities.
 - If there is no identity of the user within the same IMS Subscription that is registered or unregistered, the HSS shall check if there is an S-CSCF name stored for the user (e.g. the user is being authenticated by the S-CSCF as indicated by the Authentication pending flag). If it is, the HSS shall return the stored S-CSCF name and Experimental-Result-Code set to DIAMETER_SUBSEQUENT_REGISTRATION. The HSS shall not return any S-CSCF capabilities.
 - If there is not any Public User Identity within the IMS Subscription with an S-CSCF name assigned, then the HSS may return the Server-Capabilities AVP, which enables the I-CSCF to select an S-CSCF. The returned capabilities, if any, shall satisfy all the requirements of all the service profiles associated with the IMS Subscription. The Server-Capabilities AVP may be absent, to indicate to the I-CSCF that it may select any available S-CSCF. Experimental-Result-Code shall be set to DIAMETER_FIRST_REGISTRATION. The HSS shall not return any S-CSCF name.

If the HSS cannot fulfil received request, e.g. due to database error, it shall set Result-Code to DIAMETER_UNABLE_TO_COMPLY. No S-CSCF name or S-CSCF capabilities shall be present in the response.

6.1.2 S-CSCF registration/deregistration notification

This procedure is used between the S-CSCF and the HSS. The procedure is invoked by the S-CSCF, corresponds to the combination of the operations Cx-Put and Cx-Pull (see 3GPP TS 23.228 [1]) and is used:

- To assign an S-CSCF to a Public Identity, or to clear the name of the S-CSCF assigned to one or more Public Identities.
- To download from HSS the relevant user information for the S-CSCF.
- To backup and retrieve the S-CSCF Restoration Information (see 3GPP TS 23.380 [19]) in the HSS.
- To provide a P-CSCF Restoration Indication to the HSS and trigger P-CSCF Restoration mechanism.

This procedure is mapped to the commands Server-Assignment-Request/Answer in the Diameter application specified in 3GPP TS 29.229 [5]. Tables 6.1.2.1 and 6.1.2.2 describe the involved information elements.

Table 6.1.2.1: S-CSCF registration/deregistration notification request

Information element name	Mapping to Diameter AVP	Cat.	Description
Public User Identity / Public Service Identity (See 7.2 and 7.2a)	Public-Identity	С	Public Identity or list of Public Identities. One and only one Public Identity shall be present if the Server-Assignment-Type is any value other than TIMEOUT_DEREGISTRATION, USER_DEREGISTRATION, DEREGISTRATION_TOO_MUCH_DATA, TIMEOUT_DEREGISTRATION_STORE_SERVER_NAME, USER_DEREGISTRATION_STORE_SERVER_NAME or ADMINISTRATIVE_DEREGISTRATION. If Server-Assignment-Type indicates deregistration of some type and Private Identity is not present in the request, at least one Public Identity shall be present.
S-CSCF Name (See 7.4)	Server-Name	М	Name of the S-CSCF.
Private User Identity / Private Service Identity (See 7.3 and 7.3a)	User-Name	С	Private Identity. It shall be present if it is available when the S-CSCF issues the request. It may be absent during the initiation of a session to an unregistered Public Identity (Server-Assignment-Type shall contain the value UNREGISTERED_USER) or after S-CSCF recovery upon originating request different than REGISTER (Server-Assignment-Type shall contain the value NO_ASSIGNMENT). In case of de-registration, Server-Assignment-Type equal to TIMEOUT_DEREGISTRATION, ADMINISTRATIVE_DEREGISTRATION, DEREGISTRATION_TOO_MUCH_DATA or TIMEOUT_DEREGISTRATION_STORE_SERVER_NAME if no Public-Identity AVPs are present then User-Name AVP shall be present.
Server Assignment Type (See 7.8)	Server- Assignment- Type	M	Type of update, request or notification that the S-CSCF requests in the HSS (e.g. de-registration). See 3GPP TS 29.229 [5] for all the possible values.
User Data Already Available (See 7.16)	User-Data- Already- Available	M	This indicates if the user profile and charging information and, if supported and present in the subscription, allowed WAF and/or WWSF identities are already available in the S-CSCF. In the case where Server-Assignment-Type is not equal to NO_ASSIGNMENT, REGISTRATION, RE_REGISTRATION or UNREGISTERED_USER, the HSS shall not use User Data Already Available when processing the request.
Routing Information (See 7.13)	Destination- Host	С	If the S-CSCF knows the HSS name, the Destination-Host AVP shall be present in the command. This information is available if the request belongs to an already existing registration, e.g. in case of the re-registration, where the HSS name is stored in the S-CSCF. The HSS name is obtained from the Origin-Host AVP, which is received from the HSS, e.g. included in the MAA command. This information may not be available if the command is sent as a consequence of a session termination for an unregistered Public Identity. In this case the Destination-Host AVP is not present and the command is routed to the next Diameter node, e.g. SLF, based on the Diameter routing table in the S-CSCF.
Wildcarded Public Identity (See 7.2b)	Wildcarded- Public-Identity	0	If the request refers to a Wildcarded PSI or Wildcarded Public User Identity, and the Server-Asignment-Type is set to UNREGISTERED_USER, NO_ASSIGNMENT, TIMEOUT_DEREGISTRATION_STORE_SERVER_NAME, ADMINISTRATIVE_DEREGISTRATION, DEREGISTRATION_TOO_MUCH_DATA or TIMEOUT_DEREGISTRATION, the S-CSCF may include the corresponding Wildcarded PSI or Wildcarded Public User Identity in this information element. If this element is present, it shall be used by the HSS to identify the identity affected by the request. The terms Public Identity or Public Service Identity in the detailed behaviour refer then to the Wildcarded Public Identity.
S-CSCF Restoration Information (See 7.21)	SCSCF- Restoration- Info	С	When the S-CSCF supports IMS Restoration Procedures, if Server-Assignment-Type is REGISTRATION or RE_REGISTRATION, and any of the related restoration information changed compared to the previous one, the S-CSCF shall send this information element to the HSS. This information allows a later retrieval in case of an S-CSCF service interruption.

Multiple- Registration- Indication (See 7.23)	Multiple- Registration- Indication	С	When the S-CSCF supports IMS Restoration Procedures, if Server-Assignment-Type is REGISTRATION and the registration is a multiple registration and the Public User Identity is not stored as registered with the Private User Identity as in the request in the S-CSCF, the S-CSCF shall send this information element to the HSS.
Session- Priority (See 7.24)	Session- Priority	0	This information element, if present, shall indicate the session's priority to the HSS.
SAR Flags (See 7.28)	SAR-Flags	0	This Information Element contains a set of indications. See 7.28 for the content of the information element.

Table 6.1.2.2: S-CSCF registration/deregistration notification response

Information element name	Mapping to Diameter AVP	Cat.	Description
Private User Identity / Private Service Identity (See 7.3 and 7.3a)	User-Name	С	Private Identity. It shall be present if it is available when the HSS sends the response. It may be absent in the following error case: when the Server-Assignment-Type of the request is UNREGISTERED_USER and the received Public Identity is not known by the HSS.
Registration result (See 7.6)	Result-Code / Experimental- Result	M	Result of registration. Result-Code AVP shall be used for errors defined in the Diameter Base Protocol. Experimental-Result AVP shall be used for Cx/Dx errors. This is a grouped AVP which contains the 3GPP Vendor ID in the Vendor-Id AVP, and the error code in the Experimental-Result-Code AVP.
User Profile (See 7.7)	User-Data	С	Relevant user profile. It shall be present when Server-Assignment-Type in the request is equal to NO_ASSIGNMENT, REGISTRATION, RE_REGISTRATION or UNREGISTERED_USER according to the rules defined in section 6.6. If the S-CSCF receives more data than it is prepared to accept, it shall perform the de-registration of the Private Identity with Server-Assignment-Type set to DEREGISTRATION_TOO_MUCH_DATA and send back a SIP 3xx or 480 (Temporarily Unavailable) response, which shall trigger the selection of a new S-CSCF by the I-CSCF, as specified in 3GPP TS 24.229 [8].
Charging Information (See 7.12)	Charging- Information	С	Addresses of the charging functions. It shall be present when the User-Data AVP is sent to the S-CSCF according to the rules defined in section 6.6. When this parameter is included, either the Primary-Charging-Collection-Function-Name AVP or the Primary-Event-Charging-Function-Name AVP shall be included. All other elements shall be included if they are available.
Associated Private Identities	Associated- Identities	0	This AVP contains all Private Identities, which belong to the same IMS subscription as the Private Identity or Public Identity received in the SAR command. If the IMS subscription contains only single Private Identity this AVP shall not be present.
Loose-Route Indication	Loose-Route- Indication	С	This AVP indicates to the S-CSCF that loose-route mechanism shall be applied to the public identities contained in the user profile received from the HSS. If the loose-route mechanism is required, this AVP shall be present and set to LOOSE_ROUTE_REQUIRED. If the Loose-Route mechanism is not required, this AVP may be either absent or present. If present, it shall be set to LOOSE_ROUTE_NOT_REQUIRED.
S-CSCF Restoration Information (See 7.21)	SCSCF- Restoration- Info	С	This information shall be present if it was stored by the S-CSCF in the HSS and Server-Assignment-Type is either UNREGISTERED_USER or NO_ASSIGNMENT. This information shall also be present if it was stored by the S-CSCF in the HSS and the SAR indicates it is related to a multiple registration and Server-Assignment-Type is REGISTRATION.
Associated Registered Private Identities (See 7.22)	Associated- Registered- Identities	С	This AVP contains all Private Identities that were registered with the Public Identity received in the SAR command. The HSS shall send this information element if the IMS Restoration Procedures are supported and the value of Server-Assignment-Type in the request is REGISTRATION or RE_REGISTRATION and there are other Private Identities different from the Private Identity received in the SAR command being registered with the Public Identity received in the SAR command. Otherwise, this AVP shall not be present.
S-CSCF Name (See 7.4)	Server-Name	С	Name of the assigned S-CSCF. This AVP shall be present, if the requesting S-CSCF name is different from the previously assigned S-CSCF name stored in the HSS.

Wildcarded Public Identity (See 7.2b)	Wildcarded- Public-Identity	С	This AVP shall be present if: the value of Server-Assignment-Type in the request was UNREGISTERED_USER and the Wildcarded-Public-Identity AVP in the request was not present and the Public Identity in the request fell within the range of a Wildcarded Public User Identity in the HSS whose state is registered/unregistered. If this element is present, it shall be used by the S-CSCF to identify the identity affected by the request.
Priviledged- Sender Indication (See 7.26)	Priviledged- Sender- Indication	0	This AVP indicates if the Private User Identity shall be considered as a priviledged sender. If not present, it means that the Private User Identity is not considered a priviledged sender.
Allowed WAF and/or WWSF Identities (See 7.29)	Allowed-WAF- WWSF- Identities	С	Addresses of the WAFs and/or WWSFs the subscription is allowing to use. This AVP shall be present if both a) it is applicable for the subscription and b) the User-Data AVP is present.

6.1.2.1 Detailed behaviour

On registering/deregistering a Public Identity the S-CSCF shall inform the HSS. The same procedure is used by the S-CSCF:

- to get the user information which contains the user profile, the charging information and the allowed WAF and/or WWSF Identities. The relevant user profile downloaded is described in more detailed in sections 6.5.1 and 6.6.
- to provide a P-CSCF Restoration Indication to the HSS when the S-CSCF, supporting the HSS based P-CSCF restoration mechanism described in 3GPP TS 23.380 [19], has identified a P-CSCF failure for a given UE and then triggers the P-CSCF Restoration mechanism execution for this UE.

The Public-Identity AVP and User-Data AVPs in this command pair shall contain only one type of identities i.e. either only Public User Identities, or only Public Service Identities. User initiated registration/deregistration procedures (i.e. server-assignment-type is set to RE_REGISTRATION, USER_DEREGISTRATION, etc.) shall only be allowed for distinct Public User Identities.

The HSS holds information about the state of registration of all the identities related to an IMS Subscription. The S-CSCF uses this procedure to update such states. For Shared Public User Identities, the S-CSCF shall initiate this procedure towards the HSS for each Private User Identity undergoing a Registration or Deregistration related to the Shared Public User Identity. For implicitly registered identities, the rules defined in Section 6.5.1 shall apply.

When the request message was received because of a terminating session request, the HSS may prioritise the received request message according to priority level received within the Session-Priority AVP.

NOTE 1: Refer to Annex J for HSS procedures associated with the handling of both the Session-Priority AVP and DRMP AVP received in the request message.

The HSS shall, in the following order (in case of an error in any of the steps the HSS shall stop processing and return the corresponding error code, see 3GPP TS 29.229 [5]):

- 1. Check that the Public Identity and Private Identity exist in the HSS. If not Experimental-Result-Code shall be set to DIAMETER_ERROR_USER_UNKNOWN.
- 2. The HSS may check whether the Private and Public Identities received in the request are associated in the HSS. If not Experimental-Result-Code shall be set to DIAMETER_ERROR_IDENTITIES_DONT_MATCH.
- 3. If more than one Public-Identity AVP is present and the Server-Assignment-Type is one of the values defined in Table 6.1.2.1 as applying for only one identity, then the Result Code shall be set to DIAMETER_AVP_OCCURS_TOO_MANY_TIMES and no user information shall be returned.
- 4. The HSS shall check the Public Identity type received in the request.
 - If the identity in the request is a distinct Public User Identity, continue in step 5, otherwise the HSS shall check the server-assignment-type:

If it indicates REGISTRATION, RE_REGISTRATION, USER_DEREGISTRATION, USER_DEREGISTRATION_STORE_SERVER_NAME, AUTHENTICATION_FAILURE or AUTHENTICATION_TIMEOUT, Experimental-Result-Code shall be set to DIAMETER_ERROR_IN_ASSIGNMENT_TYPE.

- If the identity in the request is a Public Service Identity, then check if the PSI Activation State for that identity is active. If not, then the response shall contain Experimental-Result-Code set to DIAMETER_ERROR_USER_UNKNOWN.
- 5. Check the Server Assignment Type value received in the request:
 - If it indicates REGISTRATION or RE_REGISTRATION, the HSS shall check whether the Public Identity is assigned for the S-CSCF requesting the data.

If there is already an S-CSCF assigned to the user and the requesting S-CSCF is not the same as the previously assigned S-CSCF, and IMS restoration procedures are not supported or the S-CSCF reassignment pending flag is not set, the HSS shall include the name of the previously assigned S-CSCF in the response message and the Experimental-Result-Code shall be set to DIAMETER_ERROR_IDENTITY_ALREADY_REGISTERED.

If there is already an S-CSCF assigned to the user and the requesting S-CSCF is not the same as the previously assigned S-CSCF and IMS restoration procedures are supported, and the S-CSCF reassignment pending flag is set, the HSS shall overwrite the S-CSCF name and shall reset the S-CSCF reassignment pending flag.

If there is no S-CSCF assigned to the user or the requesting S-CSCF is the same as the previously assigned S-CSCF stored in the HSS, the HSS shall download the relevant user information taking into consideration the value set in the User-Data-Already-Available AVP (see sub-clause 6.6). The Result-Code shall be set to DIAMETER_SUCCESS and the HSS shall set the registration state of the Public User Identity as registered (if not already registered). If the S-CSCF Restoration Information is included in the request and the HSS implements IMS Restoration procedures, and if it is RE_REGISTRATION, the HSS shall store this information. If the Public User Identity's authentication pending flag which is specific for the Private User Identity is set, the HSS shall clear it. If there are multiple Private User Identities, which belong to the served IMS subscription the Associated-Identities AVP should be added to the answer message and it shall contain all Private User Identities associated to the IMS subscription. If the loose-route mechanism is required for the registered Public User Identities, the Loose-Route-Indication AVP shall be added to the answer message. If there are multiple Private User Identities being registered with the Public Identity received in the request message, and the IMS Restoration Procedures are supported in the HSS, the Associated-Registered-Identities AVP shall be added to the answer message and it shall contain all Private User Identities being registered with the Public Identity.

If it is REGISTRATION and the HSS implements IMS Restoration procedures, if multiple registration indication is included in the request and the Public User Identity is stored as registered in the HSS, and there is restoration information related to the Private User Identity, the HSS shall not overwrite the stored S-CSCF Restoration Information, instead, it shall send the stored S-CSCF restoration information together with the user profile in the SAA. The Experimental-Result-Code shall be set to DIAMETER_ERROR_IN_ASSIGNMENT_TYPE. Otherwise, the HSS shall store the received S-CSCF restoration information. The Result-Code shall be set to DIAMETER SUCCESS.

- If it indicates UNREGISTERED_USER, the following applies.

If the P-CSCF-Restoration-Indication is included in SAR-Flags AVP, the HSS supporting the P-CSCF-Restoration-mechanism feature shall check whether at least one of the serving node(s) for corresponding user support this feature. If none of the serving nodes support the feature, the HSS shall stop processing this request and the Result-Code shall be set to

DIAMETER_ERROR_SERVING_NODE_FEATURE_UNSUPPORTED.

The HSS shall check whether the Public Identity is assigned for the S-CSCF requesting the data:

- If there is already an S-CSCF assigned to the user and the requesting S-CSCF is not the same as the previously assigned S-CSCF, and IMS restoration procedures are not supported or the S-CSCF reassignment pending flag is not set and a P-CSCF-Restoration-Indication is not included in SAR-Flags AVP, the HSS shall include the name of the previously assigned S-CSCF in the response message and the

Experimental-Result-Code shall be set to DIAMETER_ERROR_IDENTITY_ALREADY_REGISTERED.

- If there is already an S-CSCF assigned to the user and the requesting S-CSCF is not the same as the
 previously assigned S-CSCF and IMS restoration procedures are supported, and the S-CSCF
 reassignment pending flag is set, the HSS shall overwrite the S-CSCF name and shall reset the S-CSCF
 reassignment pending flag.
- If there is no S-CSCF assigned to the user or the requesting S-CSCF is the same as the previously assigned S-CSCF stored in the HSS, the HSS shall store the S-CSCF name.

The HSS shall check the Public Identity registration state:

- If the registration state of the Public Identity is not registered or unregistered, the HSS shall set or keep the registration state of the Public Identity as unregistered, i.e. registered as a consequence of an originating or terminating request and if a P-CSCF-Restoration-Indication is not included in SAR-Flags AVP download the relevant user information. The Result-Code shall be set to DIAMETER_SUCCESS. If there are multiple Private User Identities associated to the Public User Identity in the HSS, the HSS shall arbitrarily select one of the Private User Identities and put it into the response message.
- If the registration state of the Public Identity is registered and IMS restoration procedures are not supported, the HSS shall set the registration state of the Public identity as unregistered, clear any S-CSCF Restoration Information associated with the Public User Identity (if any) and if a P-CSCF-Restoration-Indication is not included in SAR-Flags AVP download the relevant user information. The Result-Code shall be set to DIAMETER_SUCCESS. If there are multiple Private User Identities associated to the Public User Identity in the HSS, the HSS shall arbitrarily select one of the Private User Identities and put it into the response message.
- NOTE 2: The case where S-CSCF Restoration Information is stored in the HSS even though IMS Restoration Procedures are not supported corresponds to the situation where the HSS supports IMS Restoration Procedures but a new assigned S-CSCF does not, while the former S-CSCF supported this feature.
 - If the registration state of the Public Identity is registered and IMS restoration procedures are supported and a P-CSCF-Restoration-Indication is not included in SAR-Flags AVP, the HSS shall include in the response all S-CSCF Restoration Information related with the Public User Identity. If there is S-CSCF Restoration Information associated with several Private User Identities, the HSS shall include all the S-CSCF Restoration Information groups in the response. The Experimental-Result-Code shall be set to DIAMETER_ERROR_IN_ASSIGNMENT_TYPE.
 - If the registration state of the Public Identity is Registered and IMS Restoration Procedures are supported and a P-CSCF-Restoration-Indication is included in SAR-Flags AVP, the HSS shall set the registration state of the Public identity as Unregistered and clear any S-CSCF Restoration Information associated with the Public User Identity (if any). The Result-Code shall be set to DIAMETER_SUCCESS.

If there are multiple Private User Identities, which belong to the served IMS subscription the Associated-Identities AVP should be added to the answer message and it shall contain all Private User Identities associated to the IMS subscription.

If the S-CSCF receives a wildcarded public identity from the I-CSCF, the S-CSCF shall use this wildcarded public identity to fetch the user profile (i.e. by sending a Cx-SAR including Wildcarded-Public-Identity AVP if the profile is not available) and registration information locally stored.

If the S-CSCF does not receive a wildcarded public identity, the S-CSCF shall not perform wildcarded public identity matching and shall use the public identity received instead to fetch the user profile (i.e. by sending a Cx-SAR without including Wildcarded-Public-Identity AVP if the profile is not available) and registration information.

- NOTE 3: There may be SIP requests in which the S-CSCF does not receive information of a wildcarded public identity, e.g. originating call from an AS on behalf of a user.
- NOTE 4: Since a distinct public identity falling into the range of a wildcarded public identity can have a different service profile, the S-CSCF does not perform the wildcarded public identity matching against the public identity received to avoid using the wrong service profile.

If the Wildcarded-Public-Identity AVP is not received and if the Public Identity falls within the range of a wildcarded public identity whose registration state is registered and a P-CSCF-Restoration-Indication is not included in SAR-Flags AVP, the HSS shall not overwrite the registration state. The Result-Code shall be set to DIAMETER_ERROR_IN_ASSIGNMENT_TYPE and the HSS shall include the Wildcarded-Public-Identity AVP in the response. Upon reception of this error, the S-CSCF should behave as if it has received a wildcarded public identity in the first place.

If SAR-Flags AVP includes a P-CSCF-Restoration-Indication, the HSS supporting the P-CSCF-Restoration—mechanism feature shall send a P-CSCF restoration indication to the serving nodes where the IMSI associated to the received Private Identity is registered, i.e. SGSN and/or MME, using S6a/S6d IDR/IDA or Gr ISD request/answer as described in 3GPP TS 23.380 [19] clause 5.4. The Result-Code shall be set to DIAMETER_SUCCESS.

- If it indicates TIMEOUT_DEREGISTRATION, USER_DEREGISTRATION, DEREGISTRATION_TOO_MUCH_DATA or ADMINISTRATIVE_DEREGISTRATION, the following applies.

If it indicates ADMINISTRATIVE_DEREGISTRATION and if the P-CSCF-Restoration-Indication is included in SAR-Flags AVP, the HSS supporting the P-CSCF-Restoration-mechanism feature shall check whether at least one of the serving node(s) for corresponding user support this feature. If none of the serving nodes support the feature, the HSS shall stop processing this request and the Result-Code shall be set to DIAMETER_ERROR_SERVING_NODE_FEATURE_UNSUPPORTED.

The HSS shall check the registration state for all the Public Identities in the request.

- If a Private User Identity is present in the request, if the request did not contain Public Identities the HSS shall check the registration state of the Public Identities associated with the Private Identity identified in the request. For each Public Identity:
 - If the registration state of the Public User Identity is Registered, the HSS shall check if the Public User Identity is currently registered with one or more Private User Identities.
 - If the Public User Identity is currently registered with only one Private User Identity, the HSS shall set the registration state of the Public User Identity to Not Registered and clear the S-CSCF name and any S-CSCF Restoration Information associated with the Public User Identity.
 - If the Public User Identity is currently registered with more than one Private User Identity, the HSS shall keep the registration state of the Public User Identity as Registered and retain the S-CSCF name associated with the Public User Identity. The HSS shall remove any S-CSCF Restoration Information associated to the registration of this Public User Identity with this Private User Identity.
- If a Private User Identity is absent in the request, if the Public User Identity is currently registered with more than one Private User Identity, the HSS shall stop processing this request and shall set the Result-Code to DIAMETER_MISSING_AVP.
- if the registration state of the Public Identity is Unregistered, the HSS shall set the registration state of the Public Identity to Not Registered and clear the S-CSCF name associated with the Public Identity.

In case of ADMINISTRATIVE_DEREGISTRATION, if SAR-Flags AVP includes a P-CSCF-Restoration-Indication, the HSS supporting the P-CSCF-Restoration-mechanism feature shall send a P-CSCF restoration indication to the serving nodes where the IMSI associated to the received Private Identity is registered, i.e. SGSN and/or MME, using S6a/S6d IDR/IDA or Gr ISD request/answer as described in 3GPP TS 23.380 [19] clause 5.4.

The Result-Code shall be set to DIAMETER_SUCCESS

 If it indicates TIMEOUT_DEREGISTRATION_STORE_SERVER_NAME or USER_DEREGISTRATION_STORE_SERVER_NAME the HSS decides whether to keep the S-CSCF name associated to the Private User Identity stored or not for all the Public User Identities that the S-CSCF indicated in the request. If no Public User Identity is present in the request, the Private User Identity shall be present. - If the HSS decides to keep the S-CSCF name stored the HSS shall keep the S-CSCF name stored for all the Public User Identities associated to the Private User Identity. The Result-Code shall be set to DIAMETER_SUCCESS.

The HSS shall check if each Public User Identity in the request is currently registered with one or more Private User Identities. If the request did not contain Public User Identities the HSS shall check if each Public User Identity associated with the Private User Identity in the request is currently registered with one or more Private User Identities. For each Public User Identity;-

- If only one Private User Identity associated with the Public User Identity is currently registered with the Public User Identity, the HSS shall set the registration state of the Public User Identity to Unregistered and clear any S-CSCF Restoration Information associated with the Public User Identity
- If more than one Private User Identity that shares that Public User Identity is currently registered with the Public User Identity the HSS shall keep the registration state of the Public User Identity as Registered. The HSS shall remove any S-CSCF Restoration Information associated to the registration of this Public User Identity with the Private User Identity in the request.
- If the HSS decides not to keep the S-CSCF name the Experimental-Result shall be set to DIAMETER_SUCCESS_SERVER_NAME_NOT_STORED.

The HSS shall check if each Public User Identity in the request is currently registered with one or more Private User Identities. If the request did not contain Public User Identities the HSS shall check if each Public User Identity associated with the Private User Identity in the request is currently registered with one or more Private User Identities. For each Public User Identity;-

- If only one Private User Identity associated with the Public User Identity is currently registered with the Public User Identity, the HSS shall set the registration state of the Public User Identity to Not Registered and clear the S-CSCF name associated with Public User Identity.
- If more than one Private User Identity that shares that Public User Identity is currently registered with the Public User Identity the HSS shall keep the registration state of the Public User Identity as Registered.
- If it indicates NO_ASSIGNMENT, the HSS checks whether the Public Identity is assigned for the S-CSCF requesting the data. If the requesting S-CSCF is not the same as the assigned S-CSCF and the S-CSCF reassignment pending flag is not set, the Result-Code shall be set to DIAMETER_UNABLE_TO_COMPLY, otherwise the HSS shall download the relevant user information and the Result-Code shall be set to DIAMETER_SUCCESS. If relevant S-CSCF Restoration Information is stored in the HSS and IMS Restoration Procedures are supported, it shall be added to the answer message. If there is S-CSCF Restoration Information associated with several Private User Identities, the HSS shall include all the S-CSCF Restoration Information groups in the response. If there are multiple Private User Identities, which belong to the served IMS subscription the Associated-Identities AVP should be added to the answer message and it shall contain all Private User Identities associated to the IMS subscription.
- NOTE 5: the check of the S-CSCF reassignment pending flag is needed since an S-CSCF supporting restoration procedures can receive a user initiated de-registration for a Public Identity for which it does not have any registration data (see 3GPP TS 23.380 [19]). In such case, the S-CSCF indicates NO_ASSIGNMENT in Server-Assignment-Type to retrieve any possible restoration information from the HSS.
 - If it indicates AUTHENTICATION_FAILURE (e.g. there is a mismatch in IP-address secure binding information) or AUTHENTICATION_TIMEOUT (e.g. no response to Digest challenge), the HSS shall keep the registration state of the Public User Identity. The HSS shall check the registration state for the Public User Identity in the request and only if the registration state of the Public User Identity is Not Registered, the HSS shall clear the S-CSCF name associated with the Public User Identity.

If the Public User Identity's authentication pending flag which is specific for the Private User Identity is set, the HSS shall clear it. The Result-Code shall be set to DIAMETER_SUCCESS.

If the HSS cannot fulfil the received request, e.g. due to database error, it shall set the Result-Code to DIAMETER_UNABLE_TO_COMPLY. The HSS shall not modify any registration state nor download any Public Identity information to the S-CSCF.

See chapter 8.1.2 and 8.1.3 for the description of the handling of the error situations: reception of an S-CSCF name different from the one stored in the HSS and reception of a Server-Assignment-Type value not compatible with the registration state of the Public Identity.

6.1.3 Network initiated de-registration by the HSS, administrative

In case of network initiated de-registration of by the HSS, the HSS change the state of the Public Identities to Not Registered and send a notification to the S-CSCF indicating the identities that shall be de-registered. The procedure is invoked by the HSS, corresponds to the functional level operation Cx-Deregister (see 3GPP TS 23.228 [1]).

This procedure is mapped to the commands Registration-Termination-Request/Answer in the Diameter application specified in 3GPP TS 29.229 [5]. Tables 6.1.3.1 and 6.1.3.2 describe the involved information elements.

Table 6.1.3.1: Network Initiated Deregistration by HSS request

Information element name	Mapping to Diameter AVP	Cat.	Description
Public User Identity / Public Service Identity (See 7.2 and 7.2a)	Public-Identity	C	It contains the list of Public Identities that are de-registered, in the form of SIP URL or TEL URL. Public-Identity AVP shall be present if the de-registration reason code is NEW_SERVER_ASSIGNED. It may be present with the other reason codes.
Private User Identity / Private Service Identity (See 7.3 and 7.3a)	User-Name	M	It contains the Private Identity in the form of a NAI. The HSS shall always send a Private Identity that is known to the S-CSCF based on an earlier SAR/SAA procedure.
Reason for de- registration (See 7.11)	Deregistration- Reason	M	The HSS shall send to the S-CSCF a reason for the de-registration. The de-registration reason is composed of two parts: one textual message (if available) that is intended to be forwarded to the user that is de-registered, and one reason code (see 3GPP TS 29.229 [5]) that determines the behaviour of the S-CSCF.
Routing Information (See 7.13)	Destination- Host	M	It contains the name of the S-CSCF which originated the last update of the name of the multimedia server stored in the HSS for a given IMS Subscription. The address of the S-CSCF is the same as the Origin-Host AVP in the message sent from the S-CSCF.
Associated Private Identities	Associated- Identities	0	This AVP contains Private Identities, which belong to the same IMS subscription as the Private Identity in the User-Name AVP and should be de-registered together with that one. If the IMS subscription contains only a single Private Identity, this AVP shall not be present.

Table 6.1.3.2: Network Initiated Deregistration by HSS response

Information element name	Mapping to Diameter AVP	Cat.	Description
Result (See 7.6)	Result-Code / Experimental- Result	M	This information element indicates the result of de-registration. Result-Code AVP shall be used for errors defined in the Diameter Base Protocol. Experimental-Result AVP shall be used for Cx/Dx errors. This is a grouped AVP which contains the 3GPP Vendor ID in the Vendor-Id AVP, and the error code in the Experimental-Result-Code AVP.
Associated Private Identities	Associated- Identities	С	This AVP shall be present if the S-CSCF de-registered more than one Private Identity with the request. It contains all Private Identities that have been deregistered together with the one in the User-Name AVP of the request.
Identities with Emergency Registration (See 7.25)	Identity-with- Emergency- Registration	С	This information element indicates a list of pairs of private and public user identities which have not been de-registered due to emergency registration.

6.1.3.1 Detailed behaviour

The HSS shall de-register the affected identities and invoke this procedure to inform the S-CSCF. The S-CSCF shall remove all the information stored in the S-CSCF for the affected identities.

The HSS may de-register:

- One Public Identity or a list of Public Identities. HSS may include all Public User Identities associated with the User-Name AVP to the request. This option is applicable with all reason codes.
- One or more Private Identities of the IMS Subscription with all associated Public Identities. No Public-Identity
 AVPs shall be present in this case. This option is applicable with reason codes
 PERMANENT_TERMINATION, SERVER_CHANGE, and REMOVE_S-CSCF.
- All Public Service Identities that match a Wildcarded Public Service Identity. In this case the HSS may send one
 of the Public Service Identities that was received in the Server Assignment Request for that Wildcarded Public
 Service Identity and the associated Private Service Identity.
- A Wildcarded Public User Identity. In this case the HSS shall send a distinct Public User Identity that belongs to the same implicit registration set as the Wildcarded Public User Identity and the associated Private User Identity.

The HSS shall send in the Deregistration-Reason AVP the reason for the de-registration, composed by a textual message (if available) aimed for the user and a reason code that determines the action the S-CSCF has to perform. The possible reason codes are:

- PERMANENT_TERMINATION: The HSS indicates to the S-CSCF that the S-CSCF will no longer be assigned to the Public Identity and associated implicitly registered Public Identities for the Private Identity(ies) indicated in the request (e.g. due to an IMS subscription modification or a removal of IP-address secure binding information when GIBA is used).

The HSS shall check the registration state of the Public Identities. If no Public Identities are involved, the HSS shall check the registration state of the Public Identities associated with the Private User Identity identified. For each Public Identity:

- If the registration state of the Public Identity is Registered, the HSS shall check if the Public User Identity is currently registered with one or more Private User Identities.
 - If the Public User Identity is currently registered with only one Private User Identity, the HSS shall check whether the Public User Identity is included in the information element Identities with Emergency Registrations returned by S-CSCF in the response.
 - If included, the HSS shall keep the S-CSCF name associated with the Public User Identity and set the registration state of the Public User Identity to Unregistered.
 - If not included, the HSS shall clear the S-CSCF name associated with the Public User Identity, and set the registration state of the Public User Identity to Not Registered The S-CSCF initiates the de-registration of the Public User Identity unless it is emergency registered.
 - If the Public User Identity is currently registered with more than one Private User Identity, the HSS shall keep the registration state of the Public User Identity as Registered and retain the S-CSCF name associated with the Public User Identity. The S-CSCF initiates the de-registration of the Public User Identity unless it is emergency registered.
- If the registration state of the Public Identity is Unregistered, the HSS shall check whether this Public User Identity is included in the information element Identities with Emergency Registrations returned by S-CSCF in the response.
 - If included, the HSS shall keep the S-CSCF name associated with the Public User Identity.
 - If not included, the HSS shall set the registration state of the Public Identity to Not Registered and clear the S-CSCF name associated with the Public Identity.
- NEW_SERVER_ASSIGNED: The HSS indicates to the S-CSCF that a new S-CSCF has been allocated to the IMS Subscription e.g. because the previous assigned S-CSCF was unavailable during a registration procedure. The S-CSCF shall remove all information for all of the Public Identities indicated in the request.

- SERVER_CHANGE: The HSS indicates to the S-CSCF that the de-registration is requested to force the selection of new S-CSCF to assign to the IMS Subscription (e.g. when the S-CSCF capabilities are changed in the HSS or when the S-CSCF indicates that it has not enough memory for the updated User Profile). The HSS shall set the registration state to "Not Registered" and clear the S-CSCF name for all of the Public Identities affected by the request. If the S-CSCF does not indicate in the response all the Private Identities that were in the request, the HSS shall repeat this request for each of the remaining Private Identities in the IMS Subscription that are known to the S-CSCF. The S-CSCF should start the network initiated de-registration towards the user, i.e. all registrations within the IMS Subscription are de-registered and the user is asked to re-register to all existing registrations.
- REMOVE_S-CSCF: The HSS indicates to the S-CSCF that the S-CSCF will no longer be assigned to an unregistered Public Identity(ies) (i.e registered as a consequence of an originating or terminating request or there is a S-CSCF keeping the user profile stored) for a given IMS Subscription.

The HSS shall check if an emergency registration exists in the S-CSCF, checking for each Public Identity contained in the request whether it is present in the information element Identities with Emergency Registrations returned by S-CSCF.

- If an emergency registration does not exist in S-CSCF, for each Public Identity contained within the request, the HSS shall set the registration state of the Public Identity to Not Registered and clear the S-CSCF name associated with the Public Identity. The S-CSCF shall remove all information related to the Public User Identity contained within the request.
- If an emergency registration exists in S-CSCF for one or more Public User Identities contained in the request, the S-CSCF should include the corresponding Private Identity /Public User Identity pairs in the information element Identities with Emergency Registrations in the answer. The HSS, when receiving such an answer, shall not change the registration state of the Public User Identities present in the information element Identities with Emergency Registrations and shall keep unchanged the S-CSCF name associated with these Public User Identities.

Public Identities which are emergency registered in the S-CSCF shall not be de-registered when a Cx-Deregistration request with a -reason code of PERMANENT_TERMINATION or REMOVE_S-CSCF is received from the HSS. In this case

- if all to be de-registered identities are emergency registered, a Result-Code set to DIAMETER_UNABLE_TO_COMPLY and a list of Private / Public Identity pairs which are emergency registered shall be returned to the HSS
- if a proper subset of the to be de-registered identities are emergency registered, a Result-Code of DIAMETER_LIMITED_SUCCESS and a list of Private Identity / Public Identity pairs which are emergency registered shall be returned to the HSS.
- NOTE 1: If the Public Identity that is emergency registered has normal registration as well, then for the normal registration the S-CSCF will perform the detailed de-registration procedures towards the UE for each reason code as described in 3GPP TS 24.229 [8].
- NOTE 2: It is assumed that Public Identities which are implicitly registered along with an emergency registration are also emergency registered.

The detailed de-registration procedures performed by the S-CSCF are described in 3GPP TS 24.229 [8].

6.1.4 User location query

This procedure is used between the I-CSCF and the HSS to obtain the name of the S-CSCF assigned to a Public Identity, or the name of the AS hosting a PSI for direct routing. The procedure is invoked by the I-CSCF, is performed per Public Identity, and corresponds to the functional level operation Cx-Location-Query (see 3GPP TS 23.228 [1]).

This procedure is mapped to the commands Location Info Request/Answer in the Diameter application specified in 3GPP TS 29.229 [5]. Tables 6.1.4.1 and 6.1.4.2 detail the involved information elements.

Table 6.1.4.1: User Location query

Information element name	Mapping to Diameter AVP	Cat.	Description
Public User Identity / Public Service Identity (See 7.2 and 7.2a)	Public-Identity	M	Public Identity
Routing information (See 7.13)	Destination- Host, Destination- Realm	С	If the I-CSCF knows HSS name Destination-Host AVP shall be present in the command. Otherwise, only Destination-Realm AVP shall be present and the command shall be routed to the next Diameter node, e.g. SLF, based on the Diameter routing table in the I-CSCF.
Originating Request (See 7.18)	Originating- Request	0	It indicates that the request is related to an originating SIP message.
Type of Authorization (See 7.14)	User- Authorization- Type	С	This information element shall be present and set to REGISTRATION_AND_CAPABILITIES by the I-CSCF if IMS Restoration Procedures are supported and the S-CSCF currently assigned to the Public User Identity in the HSS cannot be contacted.
Session Priority (See 7.24)	Session- Priority	0	This information element, if present, shall indicate the session's priority to the HSS.

Table 6.1.4.2: User Location response

Information element name	Mapping to Diameter AVP	Cat.	Description
Result (See 7.6)	Result-Code / Experimental- Result	М	Result of the operation. Result-Code AVP shall be used for errors defined in the Diameter Base Protocol. Experimental-Result AVP shall be used for Cx/Dx errors. This is a grouped AVP which contains the 3GPP Vendor ID in the Vendor-Id AVP, and the error code in the Experimental-Result-Code AVP.
S-CSCF Name / AS name (See 7.4 and 7.4a)	Server-Name	С	Name of the assigned S-CSCF for basic IMS routing or the name of the AS for direct routing.
S-CSCF capabilities (See 7.5)	Server- Capabilities	0	It contains the information to help the I-CSCF in the selection of the S-CSCF.
Wildcarded Public Identity (See 7.2b)	Wildcarded- Public-Identity	0	If the requests refers to a Wildcarded PSI or Wildcarded Public User Identity (the Public Identity in the request matches a Wildcarded PSI or Wildcarded Public User Identity in the HSS), the HSS shall include the corresponding Wildcarded Public Identity in this information element. The matching of distinct Public Identies takes precedence over the matching of wildcarded public identities.
LIA Flags (See 7.27)	LIA-Flags	0	This information element contains a bit mask. See 7.27 for the meaning of the bits.

6.1.4.1 Detailed behaviour

The HSS may prioritise the received request message according to priority level received within the Session-Priority AVP.

NOTE 1: Refer to Annex J for HSS procedures associated with the handling of both the Session-Priority AVP and DRMP AVP received in the request message.

The HSS shall, in the following order (if an error occurs in any of the ste

The HSS shall, in the following order (if an error occurs in any of the steps the HSS shall stop processing and return the corresponding error code, see 3GPP TS 29.229 [5]):

- 1. Check that the Public Identity is known. If not the Experimental-Result-Code shall be set to DIAMETER_ERROR_USER_UNKNOWN.
- 2. Check the type of the Public Identity contained in the request:
 - If this is a Public User Identity, continue to step 2a.
 - If this is a Public Service Identity:
 - Check if the PSI Activation State for that identity is active. If not, then the response shall contain Experimental-Result-Code set to DIAMETER_ERROR_USER_UNKNOWN.
 - Check if the name of the AS hosting the Public Service Identity is stored in the HSS and that the request does not contain the Originating-Request AVP.
 - If this is the case, if IMS Restoration Procedures are supported, the HSS shall check if User-Authorization-Type was received in the request, and if the value is REGISTRATION_AND_CAPABILITIES:
 - If it is, the HSS shall reject the request with Result-Code set to DIAMETER_UNABLE_TO_COMPLY.
 - Otherwise, the HSS shall return the AS name and the Result-Code AVP shall be set to DIAMETER_SUCCESS. HSS may set PSI Direct Routing Indication bit in LIA-Flags AVP, then I-CSCF shall not perform IMS Restoration Procedures (see chapter 4.3.3 in 3GPP TS 23.380 [19]).
 - Otherwise, continue to step 2a.
 - 2a. If IMS Restoration procedures are supported, the HSS shall check if User-Authorization-Type was received in the request, and if the value is REGISTRATION_AND_CAPABILITIES:
 - If it is, then the HSS may return the Server-Capabilities AVP. The returned capabilities, if any, shall satisfy all the requirements of all the service profiles associated with the IMS Subscription. If Server-Capabilities AVP is absent, it indicates to the I-CSCF that it can select any available S-CSCF. Also the HSS shall set the S-CSCF reassignment pending flag and allow overwriting of the S-CSCF name in the next SAR request, which enables the I-CSCF to select an S-CSCF. The Result-Code shall be set to DIAMETER_SUCCESS. The HSS shall not return any S-CSCF name. Stop processing.
 - Otherwise, continue to step 3.
- 3. Check the state of the Public Identity received in the request, and where necessary, check if the Public Identity has terminating services related to the unregistered state.
 - If it is registered, the HSS shall return the stored S-CSCF name. The Server-Name AVP shall contain the SIP URI of the server. The Server-Capabilities AVP shall not be present. The Result-Code AVP shall be set to DIAMETER_SUCCESS.
 - If it is unregistered (i.e. registered as a consequence of an originating or terminating request or there is a S-CSCF keeping the user profile stored) the HSS shall return the S-CSCF name assigned for that Public Identity. The Server-Name AVP shall contain the SIP URI of the server. The Server-Capabilities AVP shall not be present. The Result-Code shall be set to DIAMETER_SUCCESS.
 - If it is not registered, but either it has terminating services related to unregistered state or the request contains the Originating-Request AVP, the HSS shall check if there is at least one Public Identity within the IMS Subscription with an S-CSCF name assigned:
 - If this is the case the HSS shall return the S-CSCF name assigned for that Public Identity. The Server-Name AVP shall contain the SIP URI of the server. The Server-Capabilities AVP shall not be present. The Result-Code shall be set to DIAMETER_SUCCESS.
 - If there is not any S-CSCF name assigned to a Public Identity within the IMS Subscription, the HSS may return information about the required S-CSCF capabilities, which enables the I-CSCF to select an S-CSCF. The Server-Capabilities AVP may be present. The HSS shall send the same server capability set that is sent in the user registration status response during the registration. If Server-Capabilities AVP is not present, the I-CSCF shall understand that any S-CSCF is suitable for the IMS Subscription. The

Server-Name AVP shall not be present. The Experimental-Result-Code shall be set to DIAMETER_UNREGISTERED_SERVICE.

- If it is not registered or unregistered, and the Public Identity has no terminating services related to the unregistered state and the request does not contain the Originating-Request AVP, the response shall contain Experimental-Result-Code set to DIAMETER_ERROR_IDENTITY_NOT_REGISTERED.

If the HSS cannot fulfil the received request, e.g. due to database error, it shall set Result-Code to DIAMETER_UNABLE_TO_COMPLY. No S-CSCF name or S-CSCF capabilities shall be present in the response.

6.2 User data handling procedures

6.2.1 User Profile download

As part of the registration procedure (3GPP TS 23.228 [1]) S-CSCF obtains user data and service related information by means of the Cx-Put Resp operation (see 6.1.2).

6.2.2 HSS initiated update of User Information

This procedure is initiated by the HSS to update at least one of the following user information in S-CSCF:

- User profile information and/or
- Charging information and/or
- Allowed WAF and/or WWSF Identities and/or
- SIP Digest authentication information in the S-CSCF.

This procedure shall not be used by the HSS to add, delete, or update the value of the IMSI.

This procedure corresponds to the functional level operation Cx-Update Subscr Data (see 3GPP TS 23.228 [1]).

This procedure is mapped to the commands Push-Profile-Request/Answer in the Diameter application specified in 3GPP TS 29.229 [5]. Tables 6.2.2.1 and 6.2.2.2 describe the involved information elements.

Table 6.2.2.1: User Profile Update request

Information element name	Mapping to Diameter AVP	Cat.	Description
Private User Identity / Private Service Identity (See 7.3 and 7.3a)	User-Name	M	Private Identity. The HSS shall always send a Private Identity that is known to the S-CSCF based on an earlier SAR/SAA procedure.
User profile (See 7.7)	User-Data	С	Updated user profile (see sections 6.5.2.1 and 6.6.1), with the format defined in chapter 7.7. It shall be present if the user profile is changed in the HSS. If the User-Data AVP is not present, the SIP-Auth-Data-Item or Charging-Information AVP or Allowed-WAF-WWSF-Identities AVP shall be present.
Authentication Data (See 7.9)	SIP-Auth- Data-Item	С	SIP Digest authentication information. It shall be present if the used authentication scheme is SIP Digest and when password change has occurred in the HSS. If the SIP-Auth-Data-Item AVP is not present, the Charging-Information or User-Data AVP or Allowed-WAF-WWSF-Identities AVP shall be present. See Table 6.3.6 for the contents of this information element.
Charging Information (See 7.12)	Charging- Information	С	Addresses of the charging functions. It shall be present if the charging addresses are changed in the HSS. If the Charging-Information AVP is not present, the SIP-Auth-Data-Item or User-Data AVP or Allowed-WAF-WWSF-Identities AVP shall be present. When this parameter is included, either the Primary-Charging-Collection-Function-Name AVP or the Primary-Event-Charging-Function-Name AVP shall be included. All other charging information shall be included if it is available.
Routing Information (See 7.13)	Destination- Host	M	It contains the name of the S-CSCF which originated the last update of the name of the multimedia server stored in the HSS for a given IMS Subscription. The address of the S-CSCF is the same as the Origin-Host AVP in the message sent from the S-CSCF.
Allowed WAF and/or WWSF Identities (See 7.29)	Allowed-WAF- WWSF- Identities	С	Addresses of the WAFs and/or WWSFs the subscription is allowing to use. It shall be present if the allowed WAF and/or WWSF identities are changed in the HSS.

Table 6.2.2.2: User Profile Update response

Information element name	Mapping to Diameter AVP	Cat.	Description
Result (See 7.6)	Result-Code / Experimental- Result	M	This information element indicates the result of the update of User Profile in the S-CSCF. Result-Code AVP shall be used for errors defined in the Diameter Base Protocol. Experimental-Result AVP shall be used for Cx/Dx errors. This is a grouped AVP which contains the 3GPP Vendor ID in the Vendor-Id AVP, and the error code in the Experimental-Result-Code AVP.

6.2.2.1 Detailed behaviour

The HSS shall make use of this procedure to update the relevant user information to the S-CSCF. See chapters 6.5.2.1 and 6.6.1 for the rules of user profile updating. See chapter 6.5.2.3 for the rules of Charging Information update. See chapter 6.5.2.4 for the rules of SIP Digest Authentication Data update. See chapter 6.5.2.5 for the rules of Allowed WAF and/or WWSF Identities update.

If there are multiple registered Private User Identities associated to the Public User Identity in the HSS, the HSS shall send only single request and select arbitrarily one of the Private User Identities and put it into the request. For updates of the profile of a Wildcarded Public Identity, the HSS shall send only one single request. That request shall contain the Wildcarded Public Identity.

The SIP-Auth-Data-Item AVP and/or Charging-Information AVP and/or the User-Data AVP shall be present in the request.

If the User-Data AVP is present in the request, the S-CSCF shall overwrite, for the Public Identities indicated in the User profile included in the request, current information with the information received from the HSS, except in the error situations detailed in table 6.2.2.1.1.

If the Charging-Information AVP is present in the request, the S-CSCF shall replace the existing charging information with the information received from the HSS.

The SIP-Auth-Data-Item AVP shall be present if the command is sent in order to update SIP Digest authentication information due to a password change.

If the S-CSCF receives data that it can not recognise, unsupported user data in a part of the request where it may not be ignored or more data than it can accept, it shall return the corresponding error code to the HSS as indicated in table 6.2.2.1.1. The S-CSCF shall not overwrite the data that it already has to give service to the IMS Subscription. The HSS shall initiate a network-initiated de-registration procedure towards the S-CSCF with Deregistration-Reason set to SERVER CHANGE, which will trigger the assignment of a new S-CSCF.

If the HSS receives DIAMETER_ERROR_USER_UNKNOWN from the S-CSCF in the Push-Profile-Answer, then the HSS shall re-send the request using another arbitrarily selected registered Private Identity (if any). If restoration procedures are not supported, the HSS shall set the unknown Private User Identity's registration status to "not registered"; this will allow the synchronization of the registration status in HSS and S-CSCF.

NOTE: If restoration procedures are supported, restoration procedures will ensure synchronization of the registration status in HSS and S-CSCF, i.e. the S-CSCF can either immediately retrieve the S-CSCF restoration information for the registered Public User Identity (sending SAR with Server Assignment Type set to NO_ASSIGNMENT), or wait for reception of a SIP request.

Table 6.2.2.1.1 details the valid result codes that the S-CSCF can return in the response.

Table 6.2.2.1.1: User information update response valid result codes

Result-Code AVP value	Condition
DIAMETER_SUCCESS	The request succeeded.
DIAMETER_ERROR_NOT_SUPPORTED_USER_DATA	The request failed. The S-CSCF informs the HSS that the received user information contained information, which was not recognised or supported by the S-CSCF due to unsupported S-CSCF capabilities.
DIAMETER_ERROR_USER_UNKNOWN	The request failed because the Private Identity is not found in S-CSCF.
DIAMETER_ERROR_TOO_MUCH_DATA	The request failed. The S-CSCF informs to the HSS that it tried to push too much data into the S-CSCF.
DIAMETER_UNABLE_TO_COMPLY	The request failed.

6.3 Authentication procedures

This procedure is used between the S-CSCF and the HSS to exchange information to support the authentication between the end user and the home IMS network. The procedure is invoked by the S-CSCF, corresponds to the combination of the operations Cx-AV-Req and Cx-AV-Req-Resp (see 3GPP TS 33.203 [3]) and is used:

- To retrieve authentication vectors from the HSS.
- To resolve synchronization failures between the sequence numbers in the UE and the HSS for authentication schemes that support this capability (e.g. IMS-AKA).
- To promote the result of the NASS-level authentication to the IMS level.
- To_retrieve the IP-address secure binding information for GPRS-IMS-Bundled Authentication (GIBA) from the HSS.

This procedure is mapped to the commands Multimedia-Auth-Request/Answer in the Diameter application specified in 3GPP TS 29.229 [5]. Tables 6.3.1 through 6.3.7 detail the involved information elements.

Table 6.3.1: Authentication Request

Information element name	Mapping to Diameter AVP	Cat.	Description
Public User Identity (See 7.2)	Public-Identity	М	This information element contains the Distinct Public User Identity of the user
Private User Identity (See 7.3)	User-Name	M	This information element contains the Private User Identity
Number Authentication Items (See 7.10)	SIP-Number- Auth-Items	M	This information element indicates the number of authentication vectors requested. Certain authentication schemes do not support more than one set of authentication vectors (e.g. SIP Digest, GIBA).
Authentication Data (See 7.9)	SIP-Auth- Data-Item	M	See Table 6.3.2 for the contents of this information element.
S-CSCF Name (See 7.4)	Server-Name	М	This information element contains the name (SIP URL) of the S-CSCF.
Routing Information (See 7.13)	Destination- Host	С	If the S-CSCF knows the HSS name this AVP shall be present. This information is available if the MAR belongs to an already existing registration, e.g. in case of the re-registration, where the HSS name is stored in the S-CSCF. The HSS name is obtained from the Origin-Host AVP, which is received from the HSS, e.g. included in the MAA command. This information may not be available if the command is sent in case of the initial registration. In this case the Destination-Host AVP is not present and the command is routed to the next Diameter node, e.g. SLF, based on the Diameter routing table in the client.

Table 6.3.2: Authentication Data content in Authentication Request

Information element name	Mapping to Diameter AVP	Cat.	Description
Authentication Scheme (See 7.9.2)	SIP- Authentication- Scheme	М	This information element indicates the authentication scheme. See 3GPP TS 29.229 [5] for a list of values
Authentication Context (See 7.9.7)	SIP- Authentication- Context	С	This information element shall contain authentication-related information relevant for performing the authentication. It shall be absent for IMS-AKA authentication schemes.
Authorization Information (See 7.9.4)	SIP- Authorization	С	This information element shall only be present for a request due to an IMS-AKA synchronization failure. If present, only IMS-AKA authentication schemes are allowed.

Table 6.3.3: Void

Table 6.3.4: Authentication Request Response

Information element name	Mapping to Diameter AVP	Cat.	Description
User Identity (See 7.2)	Public-Identity	С	Public User Identity. It shall be present when the result is DIAMETER_SUCCESS.
Private User Identity (See 7.3)	User-Name	С	Private User Identity. It shall be present when the result is DIAMETER_SUCCESS.
Number Authentication Items (See 7.10)	SIP-Number- Auth-Items	С	This information element indicates the number of authentication vectors delivered in the Authentication Data information element. It shall be present when the result is DIAMETER_SUCCESS. For SIP Digest, NASS Bundled authentication and GIBA this AVP shall be set to a value of 1.
Authentication Data (See 7.9)	SIP-Auth- Data-Item	С	If the SIP-Number-Auth-Items AVP is equal to zero or it is not present, then this information element shall not be present. See Table 6.3.5 for the contents of this information element.
Result (See 7.6)	Result-Code / Experimental- Result	М	This information element indicates the result of the operation. It shall be mapped to Result-Code AVP for errors defined in the Diameter Base Protocol. It shall be mapped to Experimental-Result AVP for Cx/Dx errors. This information element is mapped to a grouped AVP which contains the 3GPP Vendor ID in the Vendor-Id AVP, and the error code in the Experimental-Result-Code AVP.

Table 6.3.5: Authentication Data information element content in Authentication Request Response

Information element name	Mapping to Diameter AVP	Cat.	Description
Item Number (See 7.9.1)	SIP-Item- Number	С	This information element shall only be present for IMS-AKA authentication schemes. This information element shall be present when there are multiple occurrences of the Authentication Data information element in the Authentication Request Response, and the order in which they should be processed is significant. In this scenario, Authentication Data information elements with a low Item Number information element value should be processed before Authentication Data information elements with a high Item Number information element value.
Authentication Scheme (See 7.9.2)	SIP- Authentication- Scheme	М	This information element indicates the authentication scheme.
Authentication Information (See 7.9.3)	SIP- Authenticate	С	This information element shall only be present for IMS-AKA authentication schemes.
Authorization Information (See 7.9.4)	SIP- Authorization	С	This information element shall only be present for IMS-AKA authentication schemes.
Confidentiality Key (See 7.9.5)	Confidentiality- Key	С	This information element shall be present for IMS AKA authentication schemes. It shall contain the confidentiality key.
Integrity Key (See 7.9.6)	Integrity-Key	С	This information element shall only be present for IMS-AKA authentication schemes. This information element shall contain the integrity key.
Digest Authenticate (See 7.9.8)	SIP-Digest- Authenticate	С	This information element shall only be present for SIP Digest authentication scheme. See Table 6.3.7 for contents of this grouped AVP.
Line Identifier (See 7.9.9)	Line-Identifier	С	This information element shall only be present for NASS Bundled authentication scheme. This information element contains fixed broadband access line identifier associated to the user. This information element can be repeated.
Framed IP Address (See 7.9.10)	Framed-IP- Address	С	This information element shall only be present for GPRS-IMS-Bundled authentication scheme. If the IP Address of the User is an IPv4 address, this AVP shall be included.
Framed IPv6 Prefix (See 7.9.11)	Framed-IPv6- Prefix	С	This information element shall only be present for GPRS-IMS-Bundled authentication scheme. If the IP Address of the User is an IPv6 address, this AVP shall be included.
Framed Interface Id (See 7.9.12)	Framed- Interface-Id	С	This information element shall only be present for GPRS-IMS-Bundled authentication scheme. If and only if the IP Address of the User is an IPv6 address and the Framed-IPv6-Prefix AVP alone is not unique for the user this AVP shall be included.

Table 6.3.6: Void

Table 6.3.7: Digest Authenticate information element content – Response for SIP Digest

Information element name	Mapping to Diameter AVP	Cat.	Description
Digest Realm (See 7.9.8.1)	Digest-Realm	M	This information element corresponds to the Realm parameter as defined in IETF RFC 2617 [16].
Digest Algorithm (See 7.9.8.3)	Digest- Algorithm	0	This information element contains the algorithm as defined in IETF RFC 2617 [16]. If this information element is not present, then "MD5" is assumed. If this information element is present it shall contain "MD5".
Digest QoP (See 7.9.8.4)	Digest-QoP	М	This information element contains the QoP as defined in IETF RFC 2617 [16]. This information element shall be set to a value of "auth" by the HSS.
Digest HA1 (See 7.9.8.5)	Digest-HA1	М	This information element contains the H(A1) as defined in IETF RFC 2617 [16].

Table 6.3.8: Void

Table 6.3.9: Void

6.3.1 Detailed behaviour

The HSS shall, in the following order (in case of an error in any of the steps the HSS shall stop processing and return the corresponding error code, see 3GPP TS 29.229 [5]):

- 1. Check that the Private User Identity and the Public User Identity exist in the HSS. If not Experimental-Result-Code shall be set to DIAMETER ERROR USER UNKNOWN.
- 2. Check that the Public User Identity matches a distinct Public User Identity in the HSS. If it doesn't, the Experimental-Result-Code shall be set to DIAMETER_ERROR_USER_UNKNOWN.
- 3. Check whether the Private and Public User Identities in the request are associated in the HSS. If not Experimental-Result-Code shall be set to DIAMETER_ERROR_IDENTITIES_DONT_MATCH.
- 4. Check the authentication scheme indicated in the request, and
 - if it is "Unknown", check the authentication scheme stored in HSS. If it is neither NASS-Bundled authentication nor SIP Digest authentication, Experimental-Result-Code shall be set to DIAMETER ERROR AUTH SCHEME NOT SUPPORTED.
 - if not, check that the authentication scheme indicated in the request is supported. If not Experimental-Result-Code shall be set to DIAMETER_ERROR_AUTH_SCHEME_NOT_SUPPORTED.

This step is only applicable for IMS-AKA authentication. If the request indicates there is a synchronization failure, the HSS shall compare the S-CSCF name received in the request to the S-CSCF name stored in the HSS:

- If they are identical the HSS shall process AUTS as described in 3GPP TS 33.203 [3] and return the requested authentication information. The Result-Code shall be set to DIAMETER_SUCCESS.
- 5. Check the registration status of the Public User Identity received in the request:
 - If it is registered, the HSS shall compare the S-CSCF name received in the request to the S-CSCF name stored in the HSS:
 - If they are different, the HSS shall overwrite the S-CSCF name. If IMS restoration procedures are supported and the S-CSCF reassignment pending flag is set, the HSS shall reset the flag and keep the S-CSCF restoration information associated with the Public User Identity. The HSS shall download SIP-Auth-Data-Item stored up to a maximum specified in SIP-Number-Auth-Items received in the command Multimedia-Auth-Request. If authentication scheme is neither NASS-Bundled nor GIBA, the HSS shall set the Public User Identity's authentication pending flag which is specific to the Private User Identity received in the request. The Result-Code shall be set to DIAMETER_SUCCESS.

- If they are identical, the HSS shall download SIP-Auth-Data-Item stored up to a maximum specified in SIP-Number-Auth-Items received in the command Multimedia-Auth-Request. The Result-Code shall be set to DIAMETER_SUCCESS.
- If it is unregistered (i.e. registered as a consequence of an originating or terminating request or there is an S-CSCF keeping the user profile stored) or not registered, the HSS shall compare the S-CSCF name received in the request to the S-CSCF name stored in the HSS:
 - If they are different or if there is no S-CSCF name stored in the HSS for any Public User Identity of the IMS subscription, the HSS shall store the S-CSCF name. The HSS shall download SIP-Auth-Data-Item stored up to a maximum specified in SIP-Number-Auth-Items received in the command Multimedia-Auth-Request. If authentication scheme is neither NASS-Bundled nor GIBA, the HSS shall set the Public User Identity's authentication pending flag which is specific to the Private User Identity which was received in the request. The Result-Code shall be set to DIAMETER_SUCCESS.
 - If they are identical, the HSS shall download SIP-Auth-Data-Item stored up to a maximum specified in SIP-Number-Auth-Items received in the command Multimedia-Auth-Request. If authentication scheme is neither NASS-Bundled nor GIBA, the HSS shall set the Public User Identity's authentication pending flag which is specific to the Private User Identity that was received in the request. The Result-Code shall be set to DIAMETER_SUCCESS.

Exceptions to the cases specified here shall be treated by HSS as error situations, the Result-Code shall be set to DIAMETER_UNABLE_TO_COMPLY. No authentication information shall be returned.

6.4 User identity to HSS resolution

The User identity to HSS resolution mechanism enables the I-CSCF and the S-CSCF to find the identity of the HSS, that holds the subscriber data for a given Public Identity when multiple and separately addressable HSSs have been deployed by the network operator. The resolution mechanism is not required in networks that utilise a single HSS. An example for a single HSS solution is server farm architecture.

The resolution mechanism described in 3GPP TS 23.228 [1] shall use a Subscription Locator Function (SLF) or a Diameter Proxy Agent.

The I-CSCF and the S-CSCF accesses the SLF via the Dx interface. The Dx interface shall always be used in conjunction with the Cx interface. The Dx interface shall be based on Diameter. The SLF functionality shall use the routing mechanism provided by an enhanced Diameter redirect agent.

The SLF or the Diameter Proxy Agent shall be able to determine the HSS identity.

To get the HSS identity the I-CSCF and the S-CSCF shall send the Cx request normally destined to the HSS to a preconfigured Diameter address/name.

- If this Cx Request is received by an SLF (acting as a Diameter redirect agent), the SLF shall determine the HSS identity and sends to the I-CSCF or S-CSCF a notification of redirection towards the HSS identity, in response to the Cx request. Multiple HSS identities may be included in the response, as specified in IETF RFC 3588 [9]. In such a case, the I-CSCF or the S-CSCF shall send the Cx Request to the first HSS identity in the ordered list received in the Cx Response from the SLF. If the I-CSCF or S-CSCF does not receive a successful response to the Cx Request, the I-CSCF or S-CSCF shall send a Cx Request to the next HSS identity in the ordered list. This procedure shall be repeated until a successful response from an HSS is received.
- If this Cx Request is received by the Diameter Proxy Agent, the Diameter Proxy Agent shall determine the HSS identity and shall forward the Cx request directly to the HSS. The I-CSCF and S-CSCF shall determine the HSS identity from the response to the Cx request received from the HSS.

While the I-CSCF is stateless, the S-CSCF shall store the HSS identity/name/Realm, as specified in 3GPP TS 23.228 [1] and shall use it in further Cx requests associated to the same IMS Public Identity.

In networks where the use of the user identity to HSS resolution mechanism is required, each I-CSCF and S-CSCF shall be configured with the address/name of the SLF or the Diameter Proxy Agent to enable use of these resolution mechanisms.

6.5 Implicit registration

Implicit registration is the mechanism by which a user is allowed to register simultaneously more than one of his/her Public User Identities. The HSS knows the identities that are to be implicitly registered when it receives the indication of the registration of an individual identity.

What follows is an extension of the affected basic procedures.

6.5.1 S-CSCF initiated procedures

The result of the S-CSCF initiated procedures affects all the Public User Identities that are configured in the HSS to be in the same implicitly registered Public User Identity set with the targeted individual Public User Identity. Where the S-CSCF initiated procedure affects the Registration state of the targeted Public User Identity, the Registration states of the Public User Identities in the associated implicitly registered Public User Identity set are affected in the same way.

6.5.1.1 Registration

The notification of a registration of a Public User Identity implies the registration of the corresponding implicitly registered Public User Identity set. The user information downloaded in the response contains the Public User Identities of the implicitly registered Public User Identity set with the associated service profiles. This allows the S-CSCF to know which Public User Identities belong to the implicitly registered Public User Identity set. The S-CSCF shall take from the set of implicitly registered Public User Identities the first identity which is not barred, and use this as the default Public User Identity. The default Public User Identity shall be a distinct Public User Identity.

6.5.1.2 De-registration

The de-registration of a Public User Identity implies the de-registration of the corresponding implicitly registered Public User Identity set, both in the HSS and in the S-CSCF. The S-CSCF shall include in the request a single Public User Identity to deregister all the Public User Identities that belong to the corresponding implicitly registered Public User Identity set.

The de-registration of a Private User Identity implies the de-registration of all the corresponding Public User Identities, both in the HSS and in the S-CSCF.

6.5.1.3 Authentication

Setting the authentication pending flag for a Public User Identity implies setting the authentication pending flag for each corresponding implicitly registered Public User Identity in the HSS.

6.5.1.4 Downloading the user profile

If the S-CSCF requests to download a user profile from HSS, the user profile in the response shall contain the Public User Identities of the corresponding implicitly registered Public User Identity set with the associated service profiles.

6.5.1.5 Initiation of a session to a non-registered user

The change of a Public User Identity to the Unregistered state due to the initiation of a session from/to a Public Identity that was in Not Registered state and the opposite change from Unregistered state to Not Registered state implies the same change for all the Public User Identities in the same Implicit Registration Set.

6.5.2 HSS initiated procedures

6.5.2.1 Update of User Profile

A request sent by the HSS to update the user profile shall include only the Public User Identities of the implicitly registered Public User Identity set, with the associated service profiles (even if not updated). If other Public User Identities not associated with the implicitly registered Public User Identity set are affected, they shall be downloaded in separate commands.

This procedure shall be used by the HSS to add a newly provisioned or Not Registered Public User Identity or Identities to an existing implicitly registered Public User Identity set that is in the state Registered or Unregistered. The added Public User Identity gets the registration state of the set it is added to.

The HSS shall use this procedure if a Public User Identity or Identities are removed from the implicitly registered Public User Identity set that is in a state Registered or Unregistered. In practise, this is done by sending a PPR for the set without the removed identities. The S-CSCF shall remove all information stored in the S-CSCF for the removed identities.

The HSS shall not use this procedure if there is no Public User Identities left in the implicitly registered Public User Identity set after the removal. In that case HSS shall use the RTR command instead.

The HSS shall not use this procedure to change the default Public User Identity of the implicitly registered Public User Identity set that is in a state Registered. In that case the HSS shall use the RTR command to de-register the Public User Identity set.

Moving of a Public User Identity or Identities from one implicitly registered Public User Identity set to another set shall be done in two steps: First the identity or identities are removed from the "old" set as described above, then the identity or identities are added to the "new" set as described above.

6.5.2.2 De-registration

A request sent by the HSS to de-register any of the identities included in an implicitly registered Public User Identity set shall affect all the Public User Identities of the deregistered set.

The de-registration of a Private User Identity implies the de-registration of all the corresponding Public User Identities, both in the HSS and in the S-CSCF.

6.5.2.3 Update of the Charging information

A request sent by the HSS to update the charging information shall include the Private User Identity for whom the charging information changed.

If corresponding Public Identity is registered or unregistered (i.e. registered as a consequence of an originating or terminating request or there is a S-CSCF keeping the user profile stored) and charging information is changed, the HSS should immediately push this information to the S-CSCF.

6.5.2.4 Update of the SIP Digest Authentication Data

A request sent by the HSS to update the authentication data shall include the Private User Identity for whom the authentication data changed.

If corresponding Public Identity is registered and authentication data is changed, the HSS should immediately push this information to the S-CSCF.

If corresponding Public Identity is either not registered or unregistered (i.e. registered as a consequence of an originating or terminating request or there is a S-CSCF keeping the user profile stored), authentication pending flag is set and authentication data is changed, the HSS should immediately push this information to the S-CSCF.

6.5.2.5 Update of the Allowed WAF and/or WWSF Identities

A request sent by the HSS to update the WAF and/or WWSF identities allowed for the subscription shall include the Private User Identity for whom this information changed.

If corresponding Public Identity is registered and allowed WAF and/or WWSF identities are changed, the HSS should immediately push this information to the S-CSCF.

6.6 Download of the Relevant User Profile and Charging Information and Allowed WAF and/or WWSF Identities

The download of the relevant user profile, charging information and, if supported and part of subscription, allowed WAF and/or WWSF identities from the HSS to the S-CSCF depends on whether the user profile, charging information and, if supported and part of subscription, allowed WAF and/or WWSF identities are already stored in the S-CSCF. If the SiFC feature is supported by the HSS and S-CSCF, the HSS shall download the identifiers of the shared iFC sets. If either the HSS or the S-CSCF does not support the SiFC feature, the HSS shall download the complete iFCs, and SiFC identifiers shall not be downloaded by the HSS. The SiFC feature is defined in 3GPP TS 29.229 [5].

If User-Data-Already-Available is set to USER_DATA_NOT_AVAILABLE the HSS shall download the requested user profile, charging information and, if supported and part of subscription, allowed WAF and/or WWSF identities. If the Public User Identity in the request is included in an implicitly registered Public User Identity set, the HSS shall include in the response the service profiles associated with all Public User Identities within the implicitly registered Public User Identity set to which the received Public User Identity belongs.

If User-Data-Already-Available is set to USER_DATA_ALREADY_AVAILABLE, the HSS should not return any user profile or charging information data or allowed WAF and/or WWSF identities. The HSS may override User-Data-Already-Available set to USER_DATA_ALREADY_AVAILABLE and download the user profile, charging information and, if supported and part of subscription, allowed WAF and/or WWSF identities.

6.6.1 HSS initiated update of User Profile

The request to update the user profile in the S-CSCF includes only the Public User Identities of the implicitly registered Public User Identity set with the associated service profiles. See 6.5.2.1.

If the Public Identity is registered or unregistered (i.e. registered as a consequence of an originating or terminating request or there is a S-CSCF keeping the user profile stored) and there are changes in the user profile, the HSS should immediately push the complete user profile to the S-CSCF.

6.6.2 S-CSCF operation

At deregistration of a Public User Identity, the S-CSCF shall store the user information if it sends Server-Assignment-Request command including Server-Assignment-Type AVP set to value

 $USER_DEREGISTRATION_STORE_SERVER_NAME\ or$

TIMEOUT_DEREGISTRATION_STORE_SERVER_NAME and the HSS responds with DIAMETER_SUCCESS. Otherwise the S-CSCF shall not keep user information.

6.7 S-CSCF Assignment

The list of mandatory and optional capabilities received by an I-CSCF from the HSS allows operators to distribute users between S-CSCFs, depending on the different capabilities (e.g. features, role, geographical location) that each S-CSCF may have. Alternatively, an operator has the possibility to steer users to certain S-CSCFs.

The operator shall define (possibly based on the functionality offered by each S-CSCF installed in the network) the exact meaning of the S-CSCF mandatory and optional capabilities available in his network. It is an operator task to allocate a unique value to represent a single capability (e.g. support of "wildcarded PSI") or a set of capabilities (e.g. support of "alias" and "Shared IFC sets" and "wildcarded PSI") and to use these values to identify capabilities that are mandatory and/or optional to support for a given subscription. It is a configuration task for the operator to ensure that the I-CSCF has a correct record of the capabily values received from the HSS for each S-CSCF available in his network. The I-CSCF and the HSS do not need to know the semantic of these values. This semantic is exclusively an operator issue.

As a first choice, the I-CSCF shall select an S-CSCF that has all the mandatory and optional capabilities for the user. Only if that is not possible shall the I-CSCF apply a 'best-fit' algorithm. If more than one S-CSCF is identified that supports all mandatory capabilities the I-CSCF may then consider optional capabilities in selecting a specific S-CSCF. The 'best-fit' algorithm is implementation dependent and out of the scope of this specification.

It is the responsibility of the operator to ensure that there are S-CSCFs which have mandatory capabilities indicated by the HSS for any given user. However, configuration errors may occur. If such errors occur and they prevent the I-CSCF

from selecting an S-CSCF which meets the mandatory capabilities indicated by the HSS, the I-CSCF shall inform the operator via the O&M subsystem.

As an alternative to selecting an S-CSCF based on the list of capabilities received from the HSS, it is possible to steer users to certain S-CSCFs. To do this, the operator may include one or more S-CSCF names as part of the capabilities of the user profile. The reason for the selection (e.g. all the users belonging to the same company/group could be in the same S-CSCF to implement a VPN service) and the method of selection are operator issues and out of the scope of this specification. If this alternative is chosen, the HSS shall include Server-Name AVPs in the Server-Capabilities AVP and should not include Mandatory-Capability AVPs or Optional-Capability AVPs in the Server-Capabilities AVP, and the I-CSCF when receiving Server-Name AVPs within the Server-Capabilities AVP shall discard any Mandatory-Capability AVP and any Optional-Capability AVP received within the Server-Capabilities AVP.

The following table is a guideline for operators that records S-CSCF capabilities that need to be supported by an S-CSCF in order to serve a user or a service (identified by a Public User Identity or Public Service Identity), that cannot be served by an S-CSCF which is only compliant to a previous 3GPP release.

Table 6.7: Guidelines for S-CSCF Capabilities

Capability	Mandatory or Optional (NOTE 1)	Description
Support of "Wildcarded PSI"	M	This capability indicates that the assigned S-CSCF shall support the handling of Wildcarded PSIs.
Support of "OrigUnreg SPT"	М	This capability indicates that the assigned S-CSCF shall be able to process iFCs with a Session Case "Originating_Unregistered" received from the HSS in the user profile.
Support of "OrigCDIV SPT"	М	This capability indicates that the assigned S-CSCF shall be able to process iFCs with a Session Case "Originating_CDIV" received from the HSS in the user profile.
Support of "Shared iFC sets"	0	This capability indicates that the assigned S-CSCF may support the "SiFC" feature defined in the 3GPP TS 29.229 [5].
Support of "Display Name"	0	This capability indicates that the assigned S-CSCF may support the handling of "Display Name". The behaviour of the S-CSCF related to this missing data is the same as if the HSS did not send the Display Name.
Support of "Alias"	0	This capability indicates that the assigned S-CSCF may support the "AliasInd" feature defined in 3GPP TS 29.229 [5].
Support of "SIP Digest Authentication"	M	This capability indicates that the assigned S-CSCF shall support the handling of SIP Digest Authentication.
Support of "NASS Bundled Authentication"	M	This capability indicates that the assigned S-CSCF shall support the handling of NASS Bundled Authentication.
Support of "Wildcarded IMPUs"	М	This capability indicates that the assigned S-CSCF shall support the handling of Wildcarded Public User Identities.
Support of "Loose-Route "	М	This capability indicates that the assigned S-CSCF shall support the loose-route mechanism.
Support of "Priority Service"	М	This capability indicates that the S-CSCF shall support a network default pre-configured namespace (e.g. "wps") and the associated Service Priority Level. See IETF RFC 4412 [22] and 3GPP TS 24.229 [8].
Support of "Extended Priority " (NOTE 2)	М	This capability indicates that the S-CSCF shall support the Priority Namespaces and their associated Priority Levels. See IETF RFC 4412 [22] and 3GPP TS 24.229 [8].
Support of "Early IMS Security"	М	This capability indicates that the assigned S-CSCF shall support GIBA.
Support of "Reference Location"	М	This capability indicates that the assigned S-CSCF shall support the handling of reference location as defined in 3GPP TS 23.167 [23].
Support of "Priviledged-Sender"	M	This capability indicates that the S-CSCF shall support priviledged sender. See 3GPP TS 24.229 [8].
Support of "IMSI"	M	This capability indicates that the assigned S-CSCF shall support the handling of the IMSI.
Support of "Maximum Number of allowed simultaneous registrations"	М	This capability indicates that the assigned S-CSCF shall support the handling of maximum number of allowed simultaneous registrations per user as received from the HSS.

NOTE 1: Mandatory (M) corresponds to a Mandatory Capability that shall be supported by the assigned S-CSCF for a given user. The I-CSCF shall not select an S-CSCF that does not meet a mandatory capability. The selection of a S-CSCF not supporting this capability would lead to an unspecified network behaviour.

Optional (O) corresponds to an Optional Capability that may be supported by the assigned S-CSCF for a given user. The selection of a S-CSCF that would not support this capability will not significantly affect the network behaviour.

NOTE 2: Support of "Extended Priority" is backward compatible with continued support of the "Priority Service".

7 Information element contents

7.1 Visited Network Identifier

This information element contains the domain name of the visited network.

7.2 Public User Identity

This information element contains the Public User Identity. For definition of a Public User Identity, see 3GPP TS 23.003 [17].

When GPRS-IMS-Bundled Authentication (GIBA) is used, a Temporary Public User Identity is derived from the IMSI used for bearer network access according to the rules in 3GPP TS 23.003 [17].

7.2a Public Service Identity

This information element contains a Public Service Identity (PSI) that is hosted by an application server. For definition of a PSI, see 3GPP TS 23.003 [17].

7.2b Wildcarded Public Identity

This information element contains a Wildcarded PSI that is hosted by an application server or a Wildcarded Public User Identity. For definition of a Wildcarded PSI and a Wildcarded Public User Identity, see 3GPP TS 23.003 [17].

7.2c Void

7.3 Private User Identity

This information element contains the Private User Identity. For definition of a Private User Identity, see 3GPP TS 23.003 [17].

When GPRS-IMS-Bundled Authentication (GIBA) is used, the Private User Identity is derived from the IMSI as specified in 3GPP TS 33.203 [3].

7.3a Private Service Identity

This information element contains the Private Service Identity. For definition of a Private Service Identity, see 3GPP TS 23.003 [17].

7.4 S-CSCF Name

This information element contains the S-CSCF Name of the S-CSCF assigned to an IMS Subscription. For definition of a S-CSCF Name, see 3GPP TS 23.008 [18].

7.4a AS Name

This information element contains the AS Name of the AS hosting a Public Service Identity. For definition of AS Name, see 3GPP TS 23.008 [18].

7.5 S-CSCF Capabilities

This information element carries information to assist the I-CSCF during the process of selecting an S-CSCF for a certain IMS Subscription.

7.6 Result

This information element contains result of an operation. See 3GPP TS 29.229 [5] for the possible values.

7.7 User Profile

This information element contains the user profile in XML format. The user profile XML shall be valid against the user profile XML schema defined in Annex E.

Annex B specifies the UML logical model of the user profile downloaded via the Cx interface.

Annex D contains and informative, high level representation, of the wire representation of user profile data.

7.8 Server Assignment Type

Indicates the type of server assignment. See 3GPP TS 29.229 [5] for the list of existing values.

7.9 Authentication Data

This information element is composed of the following sub-elements.

7.9.1 Item Number

This information element indicates the order in which the authentication vectors are to be consumed. See 3GPP TS 29.229 [5] for coding details.

7.9.2 Authentication Scheme

This information element contains the authentication scheme, which is used to encode the authentication parameters. See 3GPP TS 29.229 [5] for a list of values.

7.9.3 Authentication Information

This information element is used to convey the challenge and authentication token used during the authentication procedure, see 3GPP TS 33.203 [3] for more information. See 3GPP TS 29.229 [5] for coding details.

7.9.4 Authorization Information

This information element is used, in an authentication request, to indicate a failure of synchronization. In a response, it is used to convey the expected response to the challenge used to authenticate the user, see 3GPP TS 33.203 [3] for more information. See 3GPP TS 29.229 [5] for coding details.

7.9.5 Confidentiality Key

This information element contains the confidentiality key, see 3GPP TS 33.203 [3] for more information. See 3GPP TS 29.229 [5] for coding details.

7.9.6 Integrity Key

This information element contains the integrity key, see 3GPP TS 33.203 [3] for more information. See 3GPP TS 29.229 [5] for coding details.

7.9.7 Authentication Context

This information element contains authentication-related information relevant for performing the authentication but that is not part of the SIP authentication headers. Some mechanisms (e.g. PGP, digest with quality of protection set to authint defined in IETF RFC 2617 [16], digest with predictive nonces or sip access digest) request that part or the whole SIP request (e.g. the SIP method) is passed to the entity performing the authentication. In such cases the SIPAuthentication-Context AVP shall be carrying such information.

See 3GPP TS 29.229 [5] for coding details.

7.9.8 Digest Authenticate

This information element is composed of the following sub-elements.

7.9.8.1 Digest Realm

This information element is part of the Digest authentication challenge, and corresponds to the Realm parameter as defined in IETF RFC 3261 [11]. This information element is used to convey the Realm to the S-CSCF during the SIP Digest authentication procedure. See 3GPP TS 29.229 [5] for coding details.

7.9.8.2 Void

7.9.8.3 Digest Algorithm

This information element is part of the Digest authentication challenge, defined in IETF RFC 2617 [16]. See 3GPP TS 29.229 [5] for coding details.

7.9.8.4 Digest QoP

This information element is part of the Digest authentication challenge, defined in IETF RFC 2617 [16]. It provides the Quality of Protection indication and has an effect on the digest computation. See 3GPP TS 29.229 [5] for coding details.

7.9.8.5 Digest HA1

This information element is part of the Digest authentication challenge, defined in IETF RFC 2617 [16]. See 3GPP TS 29.229 [5] for coding details.

7.9.9 Line Identifier

This information element contains the line identifier of the user's network termination. See 3GPP TS 29.229 [5] for coding details.

7.9.10 Framed IP Address

See 3GPP TS 29.229 [5] for more information.

7.9.11 Framed IPv6 Prefix

See 3GPP TS 29.229 [5] for more information.

7.9.12 Framed Interface Id

See 3GPP TS 29.229 [5] for more information.

7.9.8.1 Digest Realm

This information element is part of the Digest authentication challenge, and corresponds to the realm parameter as defined in IETF RFC 3261 [11]. This information element is used to convey the realm to the S-CSCF during the SIP Digest authentication procedure.

7.9.8.2 Void

7.9.8.3 Digest Algorithm

This information element is part of the Digest authentication challenge, defined in IETF RFC 2617 [16].

7.9.8.4 Digest QoP

This information element is part of the Digest authentication challenge, defined in IETF RFC 2617 [16]. It provides the Quality of Protection indication and has an effect on the digest computation.

7.9.8.5 Digest HA1

This information element is part of the Digest authentication challenge, defined in IETF RFC 2617 [16].

7.9.9 Line Identifier

This information element contains the line identifier of the user's network termination.

7.10 Number Authentication Items

This information element contains the number of authentication vectors requested or delivered.

7.11 Reason for de-registration

This information element contains the reason for a de-registration procedure.

7.12 Charging information

Addresses of the charging functions. See 3GPP TS 29.229 [5].

7.13 Routing information

Information to route requests.

7.14 Type of authorization

Type of authorization requested by the I-CSCF. See 3GPP TS 29.229 [5] for a list of values.

7.15 Void

Void

7.16 User Data Already Available

This information element indicates to the HSS if the user profile is already available in the S-CSCF. See 3GPP TS 29.229 [5] for a list of values.

7.17 Associated Private Identities

This information element indicates to the S-CSCF the Private Identities, which belong to the same IMS Subscription as the Private Identity received in the request command. See 3GPP TS 29.229 [5].

7.18 Originating-Request

This information element indicates to the HSS that the request is related to an originating SIP message. See 3GPP 29.229 [5].

7.19 User Authorization Request Flags

This information element carries the following indication (see 3GPP 29.229 [5] for coding details):

- IMS Emergency Registration.

7.20 Loose-Route Indication

This information element indicates to the S-CSCF that the loose-route mechanism shall be applied to the public identities contained in the user profile received from the HSS. See 3GPP TS 29.229 [5]. This information is static data for the duration of the subscription or the validity of the IMS identity. Modification of this data result in Network Initiated Deregistration (SERVER_CHANGE); see section 6.1.3.1.

7.21 S-CSCF Restoration Information

This information element contains information for the S-CSCF to handle traffic for a registered user. It <u>is</u> associated with the Private User Identity and the Implicit Registration Set that is affected by the SAR request. See 3GPP TS 29.229 [5] for the contents of this information element.

7.22 Associated Registered Private Identities

This information element indicates to the S-CSCF the Registered Private Identities, which were registered with the Public Identity received in the request command. See 3GPP TS 29.229 [5].

7.23 Multiple Registration Indication

This information element indicates to the HSS that this is related to a multiple registration. See 3GPP TS 29.229 [5].

7.24 Session-Priority

This information element indicates the session's priority level to the HSS. See 3GPP TS 29.229 [5].

7.25 Identities with Emergency Registration

This information element indicates to the HSS a list of pairs of Private / Public Identities that are emergency registered. See 3GPP TS 29.229 [5].

7.26 Priviledged-Sender Indication

This information element indicates to the S-CSCF that the Private User Identity shall be considered as a priviledged sender, as described in 3GPP TS 24.229 [8].

7.27 LIA Flags

This information element carries the following indications. See 3GPP TS 29.229 [5] for coding details.

- PSI Direct Routing Indication

7.28 Server Assignment Request Flags

This information element carries the following indication (see 3GPP 29.229 [5] for coding details):

- P-CSCF Restoration Indication

7.29 Allowed WAF and/or WWSF Identities

Addresses of the WebRTC Authentication Functions and/or WebRTC Web Server Functions allowed for a subscription. See 3GPP TS 33.203 [3].

8 Error handling procedures

8.1 Registration error cases

This section describes the handling of error cases, which can occur during the registration process. If the new and previously assigned S-CSCF names sent in the Multimedia-Auth-Request command are different and the Multimedia-Auth-Request is not indicating synchronisation failure (i.e. the request does not contain auts parameter), then the HSS shall overwrite the S-CSCF name.

If the new and previously assigned S-CSCF names sent in a command other than the Multimedia-Auth-Request command are different and the S-CSCF reassignment pending flag is not set, then the HSS shall not overwrite the S-CSCF name; instead it shall send a response to the S-CSCF indicating an error.

8.1.1 Cancellation of the old S-CSCF

It is possible that in certain situations the HSS receives a Multimedia-Auth-Request (MAR) command including a S-CSCF name, which is not the same as the previously assigned S-CSCF for the user. This can happen e.g. in case the new S-CSCF is selected due to a failure in the re-registration if the previously assigned S-CSCF does not respond to REGISTER message sent from the I-CSCF after a timeout.

In this case, the new S-CSCF is assigned for the user and if registrations in the previously assigned S-CSCF exist for the user, these registrations in the old S-CSCF are handled locally in the old S-CSCF, e.g. re-registration timers in the old S-CSCF shall cancel the registrations.

Additionally, the HSS should de-register the registrations in the old S-CSCF by using the Registration-Termination-Request command. In this case, the HSS shall first check whether the deregistration is really required by comparing the Diameter client address of the newly assigned S-CSCF received in the MAR command to the Diameter client address stored in the HSS. If the Diameter client addresses match, the deregistration shall not be initiated. Otherwise the deregistration should be initiated for all the registered Public User Identities for the corresponding IMS Subscription. HSS shall check whether IMS Restoration Procedures are supported to perform deregistration:

- If supported, Registration-Termination-Request shall be sent for all Public User Identities (with their associated Private User Identities), with Deregistration-Reason AVP value set to NEW_SERVER_ASSIGNED.

- Otherwise, Registration-Termination-Request shall be sent with different Deregistration-Reason AVP values, in the following order:
 - 1. Deregistration-Reason AVP value set to NEW_SERVER_ASSIGNED, for the Public User Identity (with its associated Private User Identity), which is registered in the new S-CSCF.
 - 2. Deregistration-Reason AVP value set to SERVER_CHANGE, for the user Public User Identities (with their associated Private User Identities), which are not yet registered in the new S-CSCF.

8.1.2 Error in S-CSCF name

If the S-CSCF name sent in the Server-Assignment-Request command and the previously assigned S-CSCF name stored in the HSS are different and the S-CSCF reassignment pending flag is not set, then the HSS shall not overwrite the S-CSCF name. If the Server Assignment Type indicates NO_ASSIGNMENT, the HSS shall send a response to the S-CSCF with Result-Code value set to DIAMETER_UNABLE_TO_COMPLY. For all other Server Assignment Types, the HSS shall send a response to the S-CSCF with Experimental-Result-Code value set to DIAMETER ERROR IDENTITY ALREADY REGISTERED.

If the S-CSCF name sent in the Server-Assignment-Request command and the previously assigned S-CSCF name stored in the HSS are different and IMS Restoration Procedures are supported and the S-CSCF reassignment pending flag is set, then the HSS shall allow overwriting of the S-CSCF name and proceed with the processing of the SAR command as defined in section 6.1.2.

8.1.3 Error in S-CSCF assignment type

If the Server-Assignment-Type in the Server-Assignment-Request command sent by the S-CSCF to the HSS is not allowed (i.e if the Server-Assignment-Type is not applicable based on the user state or it is not applicable based on the user identity type), the HSS shall send a response to the S-CSCF with the Experimental-Result-Code value set to DIAMETER_ERROR_IN_ASSIGNMENT_TYPE.

9 Protocol version identification

See 3GPP TS 29.229 [5].

10 Operational Aspects

See 3GPP TS 29.229 [5].

Annex A (normative): Mapping of Cx operations and terminology to Diameter

A.1 Introduction

This appendix gives mappings from Cx to Diameter protocol elements. Diameter protocol elements are defined in 3GPP TS 29.229 [5].

A.2 Cx message to Diameter command mapping

The following table defines the mapping between stage 2 operations and Diameter commands:

Table A.2.1: Cx message to Diameter command mapping

Cx message	Source	Destination	Command-Name	Abbreviation
Cx-Query + Cx-Select-Pull	I-CSCF	HSS	User-Authorization-Request	UAR
Cx-Query Resp + Cx-Select-Pull	HSS	I-CSCF	User-Authorization-Answer	UAA
Resp				
Cx-Put + Cx-Pull	S-CSCF	HSS	Server-Assignment-Request	SAR
Cx-Put Resp + Cx-Pull Resp	HSS	S-CSCF	Server-Assignment-Answer	SAA
Cx-Location-Query	I-CSCF	HSS	Location-Info-Request	LIR
Cx-Location-Query Resp	HSS	I-CSCF	Location-Info-Answer	LIA
Cx-AuthDataReq	S-CSCF	HSS	Multimedia-Authentication-	MAR
			Request	
Cx-AuthDataResp	HSS	S-CSCF	Multimedia-Authentication-Answer	MAA
Cx-Deregister	HSS	S-CSCF	Registration-Termination-Request	RTR
Cx-Deregister Resp	S-CSCF	HSS	Registration-Termination-Answer	RTA
Cx-Update_Subscr_Data	HSS	S-CSCF	Push-Profile-Request	PPR
Cx-Update_Subscr_Data Resp	S-CSCF	HSS	Push-Profile-Answer	PPA

A.3 Cx message parameters to Diameter AVP mapping

The following table gives an overview about the mapping:

Table A.3.1: Cx message parameters to Diameter AVP mapping

Cx parameter	AVP Name		
Visited Network Identifier	Visited-Network-Identifier		
Public Identity	Public-Identity		
Private Identity	User-Name		
S-CSCF Name	Server-Name		
AS Name			
S-CSCF capabilities	Server-Capabilities		
	Result-Code		
Result	Experimental-Result-Code		
User profile	User-Data		
Server Assignment Type	Server-Assignment-Type		
Authentication data	SIP-Auth-Data-Item		
Item Number	SIP-Item-Number		
Authentication Scheme	SIP-Authentication- Scheme		
Authentication Information	SIP-Authenticate		
Authorization Information	SIP-Authorization		
Confidentiality Key	Confidentiality-Key		
Integrity Key			
Number Authentication	Integrity-Key SIP-Number-Auth-Items		
Items Reason for de-registration	Deregistration-Reason		
	Charging-Information		
Charging Information Routing Information	Destination-Host		
Type of Authorization	Authorization-Type		
Associated Private	Associated-Identities		
Identities	Associated-identities		
Digest Authenticate	SIP-Digest-Authenticate		
Digest Realm	Digest-Realm		
Digest Algorithm	Digest-Algorithm		
Digest QoP	Digest-QoP		
Digest HA1	Digest-HA1		
Line Identifier	Line-Identifier		
Wildcarded Public Identity	Wildcarded-Public Identity		
Loose-Route Indication	Loose-Route-Indication		
S-CSCF Restoration	SCSCF-Restoration-Info		
Information			
Multiple Registration	Multiple-Registration-		
Indication	Indication		
Priviledged-Sender	Priviledged-Sender-		
Indication	Indication		
LIA Flags	LIA-Flags		
Allowed WAF and/or	Allowed-WAF-WWSF-		
WWSF Identities	Identities		

A.4 Message flows

The following message flows give examples regarding which Diameter messages shall be sent in scenarios described in 3GPP TS 23.228 [1].

A.4.1 Registration—user not registered

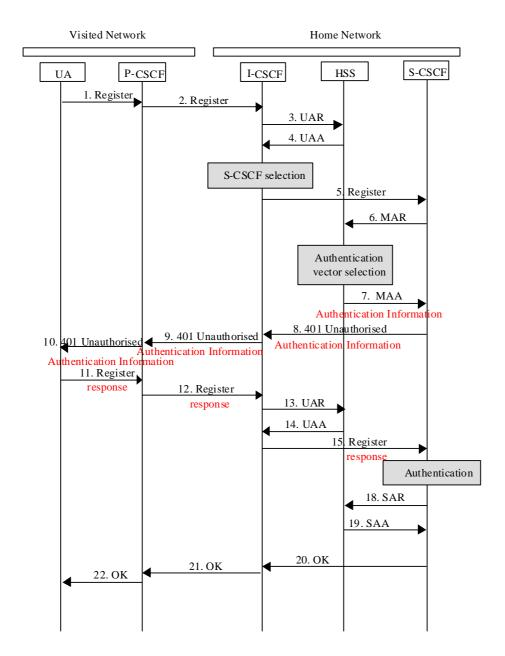


Figure A.4.1.1: Registration – user not registered

A.4.2 Registration – user currently registered

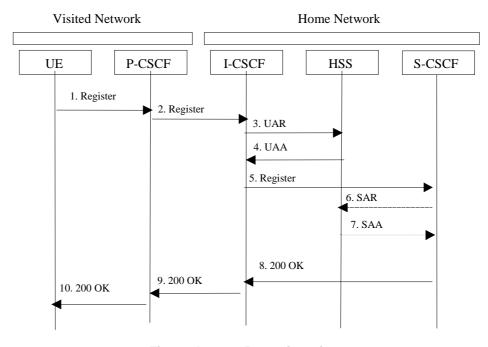


Figure A.4.2.1: Re-registration

A.4.3 UE initiated de-registration

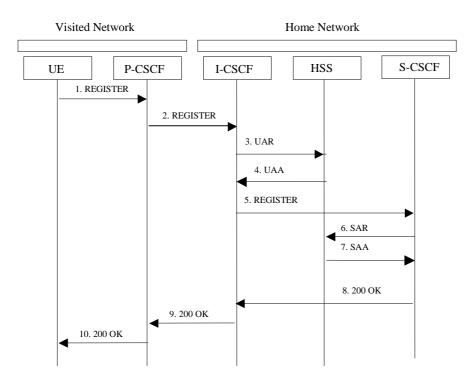


Figure A.4.3.1: UE initiated de-registration

A.4.4 Network initiated de-registration

A.4.4.1 Registration timeout

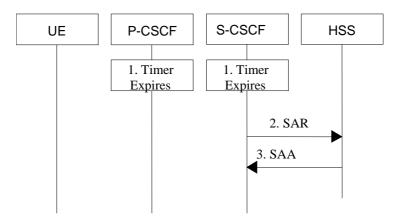


Figure A.4.4.1.1: Network initiated de-registration – registration timeout

A.4.4.2 Administrative de-registration

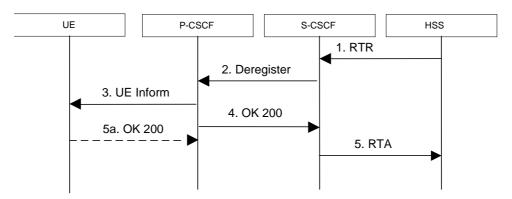


Figure A.4.4.2.1: Network initiated de-registration – administrative de-registration

A.4.4.3 De-registration initiated by service platform

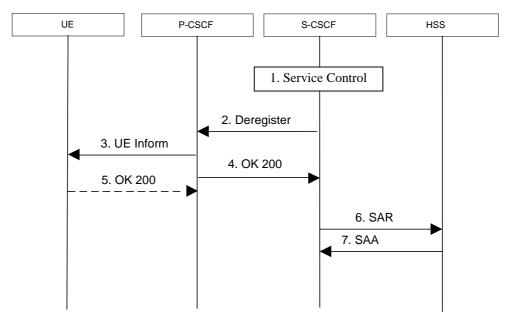


Figure A.4.4.3.1: Network initiated de-registration – initiated by service platform

A.4.5 UE Terminating SIP session set-up

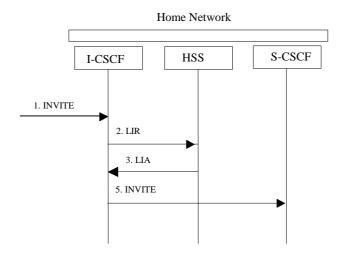


Figure A.4.5.1: UE Terminating SIP session set-up

A.4.6 Initiation of a session to a non-registered user

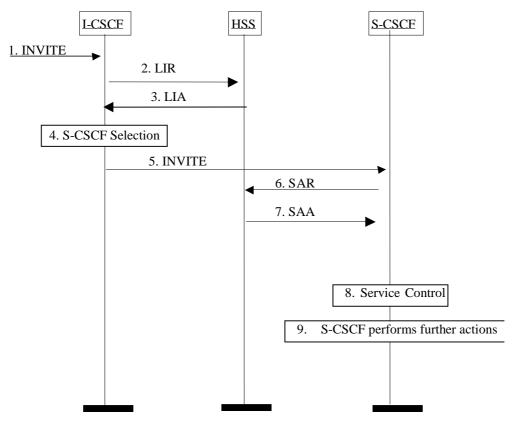


Figure A.4.6.1: Initiation of a session to a non-registered user

A.4.6a AS originating session on behalf of a non-registered user

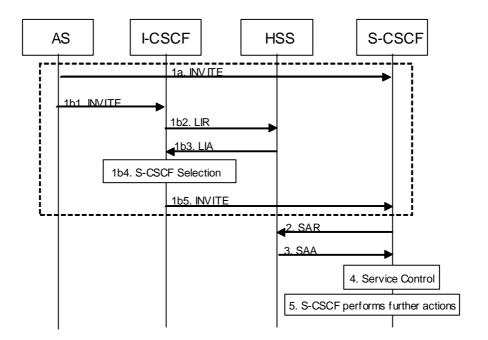


Figure A.4.6a.1: AS originating session on behalf of a non-registered user

A.4.7 User Profile update

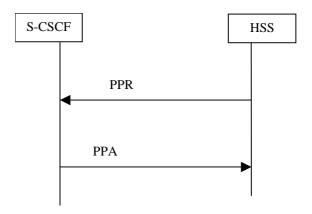


Figure A.4.7.1: User profile update

Annex B (informative): User profile UML model

The purpose of this UML model is to define in an abstract level the structure of the user profile downloaded over the Cx interface and describe the purpose of the different information classes included in the user profile.

B.1 General description

The following picture gives an outline of the UML model of the user profile, which is downloaded from HSS to S-CSCF:

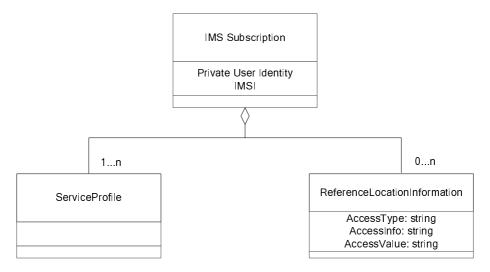


Figure B.1.1: User Profile

IMS Subscription class contains as a parameter the private user identity of the user in NAI format and the IMSI of the user, if available, as defined in 3GPP TS 23.003 [17].

Each instance of the IMS Subscription class contains zero or several instances of the class Reference Location Information.

Each class of Reference Location Information contains zero or one attribute AccessType, zero or one attribute AccessInfo, and zero or one attribute AccessValue.

The attribute AccessType indicates the type of access for which the reference location of the user is defined (e.g. ADSL). The attribute AccessInfo indicates the type of the access information defined for the reference location of the user (e.g. dsl-location). The attribute AccessValue contains the location information (e.g. line identifier in fixed access networks) as configured by the operator.

Each instance of the IMS Subscription class contains one or several instances of the class Service Profile.

B.2 Service profile

The following picture gives an outline of the UML model of the Service Profile class:

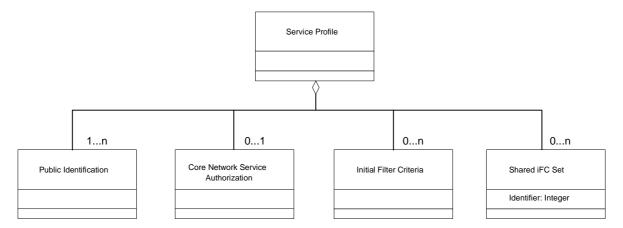


Figure B.2.1: Service Profile

Each instance of the Service Profile class consists of one or several instances of the class Public Identification. Public Identification class contains the Public Identities associated with that service profile. The information in the Core Network Service Authorization, Initial Filter Criteria, and Shared iFC Set classes apply to all Public Identification instances, which are included in one Service profile class.

Each instance of the Service Profile class contains zero or one instance of the class Core Network Service Authorization. If no instance of the class Core Network Service Authorization is present, no filtering related to subscribed media or restriction on IMS Communication Service Identifiers applies in S-CSCF.

Each instance of the class Service Profile contains zero or several instances of the class Initial Filter Criteria.

Each instance of the class Service Profile contains zero or more instances of the class Shared iFC Set. A Shared iFC Set points to a set of Initial Filter Criteria locally administered and stored at the S-CSCF. Shared iFC Sets may be shared by several Service Profiles.

B.2.1 Public Identification

The following picture gives an outline of the UML model of Public Identification class:

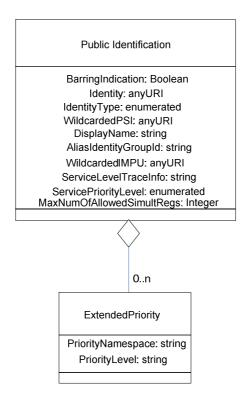


Figure B.2.1.1: Public Identification

The attribute BarringIndication is of type Boolean. If it is absent, or if it is present and set to FALSE, the S-CSCF shall not restrict the use of that public user identity in any IMS communications. If it is present and set to TRUE, the S-CSCF shall prevent that public identity from being used in any IMS communication except registrations and re-registrations, as specified in 3GPP TS 24.229 [8].

Public Identification class can contain an Identity attribute. The attribute IdentityType indicates the type of identity contained in each case. It could be either:

- A distinct Public User Identity
- A distinct Public Service Identity
- A Wildcarded Public Service Identity
- A non distinct Public User Identity, i.e. not explicitly provisioned in HSS.
- A Wildcarded Public User Identity

If the identity type is not present, it is assumed to be a distinct Public User Identity.

The attribute WildcardedPSI may be present (when IdentityType is WildcardedPSI) and contains the Wildcarded Public Service Identity that matched the Public Service Identity. This Wildcarded Public Service identity shall be sent as stored in the HSS, that is, including the delimiter described in 3GPP TS 23.003 [17].

The attribute DisplayName allows a name to be associated with a Public Identity.

The attribute AliasIdentityGroupID indicates the Alias Public User Identity Set to which the Public User Identity belongs. If the "AliasInd" feature is supported, all Public User Identities shall have an AliasIdentityGroupID allocated. Within an IMS subscription Public User Identities that have the same AliasIdentityGroupID allocated shall be in the same implicit registration sets, and shall share their service profile and the same service data for each and every service, and shall be regarded as aliases of each other, as defined in the3GPP TS 23.008 [18]. If the "AliasInd" feature is not supported, all Public User Identities within an IMS subscription that are within the same implicit registration set and share their service profile shall be regarded aliases of each other.

The attribute WildcardedIMPU shall be present when IdentityType is a non distinct IMPU or it may be optionally present when IdentityType is a Wildcarded IMPU. It contains the Wildcarded Public User Identity that matched the

Public User Identity. This Wildcarded Public User identity shall be sent as stored in the HSS, that is, including the delimiter described in 3GPP TS 23.003 [17].

The attribute ServiceLevelTraceInfo provides the Service Level Tracing Information that is related to the Public User Identity. If the ServiceLevelTraceInfo is present, service level tracing shall be enabled in the S-CSCF for the related Public User Identity according to the configuration data received. If the ServiceLevelTraceInfo is not present, service level tracing is disabled in the S-CSCF for the related Public User Identity.

The attribute ServicePriorityLevel provides the Priority Level allowed for the Public User Identity, which can be used by the S-CSCF and other network elements for Priority Service.

The attribute PriorityNamespace provides the Namespace as specified in IETF RFC 4412 [22] and to which the Extended Priority refers.

The attribute PriorityLevel provides the Priority Level allowed for the Public User Identity, for the Extended Priority. Its value depends on the PriorityNamespace.

The attribute MaxNumOfAllowedSimultRegs provides the maximum number of allowed simultaneous registrations for the Public User Identity.

B.2.1A Core Network Service Authorization

The following picture gives an outline of the UML model of Core Network Service Authorization class:

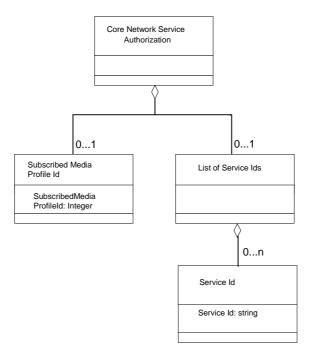


Figure B.2.1A.1: Core Network Service Authorization

Each instance of the Core Network Service Authorization class contains zero or one instance of the class Subscribed Media Profile Id. If no instance of the class Subscribed Media Profile Id is present, no filtering related to subscribed media applies in S-CSCF. The Subscribed Media Profile Id is of type Integer and identifies a media profile in the S-CSCF for the authorization of media parameters.

Each instance of the Core Network Service Authorization class contains zero or one instance of the class List of Service Ids. If no instance of the class List of Service Ids is present, no restriction on IMS Communication Service Identifiers related applies in S-CSCF. Each instance of the class List of Service Ids contains zero or more instances of the class Service Id. The Service Id is of type String and identifies an IMS Communication Service Identifier that the subscriber is authorized to use.

B.2.2 Initial Filter Criteria

The following picture gives an outline of the UML model of Initial Filter Criteria class:

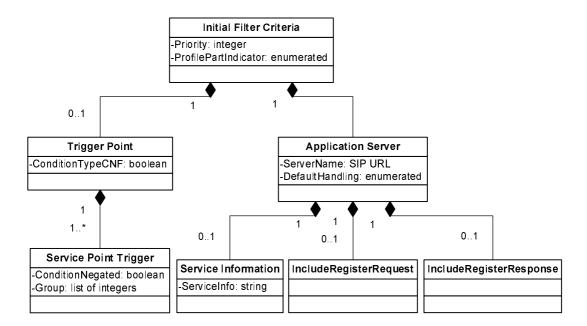


Figure B.2.2.1.1: Initial Filter Criteria

Each instance of the Initial Filter Criteria class is composed of zero or one instance of a Trigger Point class and one instance of an Application Server class. Priority indicates the priority of the Filter Criteria. The higher the Priority Number the lower the priority of the Filter Criteria is; i.e., a Filter Criteria with a higher value of Priority Number shall be assessed after the Filter Criteria with a smaller Priority Number have been assessed. The same priority shall not be assigned to more than one initial Filter Criterion.

ProfilePartIndicator attribute is an enumerated type, with possible values "REGISTERED and UNREGISTERED, indicating if the iFC is a part of the registered or unregistered user profile. If ProfilePartIndicator is missing from the iFC, the iFC is considered to be relevant to both the registered and unregistered parts of the user profile, i.e. belongs to the common part of the user profile.

Trigger Point class describes the trigger points that should be checked in order to find out if the indicated Application Server should be contacted or not. Each TriggerPoint is a boolean expression in Conjunctive or Disjunctive Normal form (CNF of DNF). The absence of Trigger Point instance will indicate an unconditional triggering to Application Server.

The attribute ConditionTypeCNF attribute defines how the set of SPTs are expressed, i.e. either an Ored set of ANDed sets of SPT statements or an ANDed set of Ored sets of statements. Individual SPT statements can also be negated. These combinations are termed, respectively, Disjunctive Normal Form (DNF) and Conjunctive Normal Form (CNF) for the SPT (see Annex C). Both DNF and CNF forms can be used. ConditionTypeCNF is a boolean that is TRUE when the Trigger Point associated with the FilterCriteria is a boolean expression in Conjunctive Normal Form (CNF) and FALSE if the Trigger Point is expressed in Disjunctive Normal Form (DNF) (see Annex C).

Each Trigger Point is composed by 1 to n instances of the class Service Point Trigger.

Application Server class defines the application server, which is contacted, if the trigger points are met. Server Name is the SIP URL of the application server to contact. Default Handling determines whether the dialog should be released if the Application Server could not be reached or not; it is of type enumerated and can take the values: SESSION_CONTINUED or SESSION_TERMINATED.

The Application Server class contains zero or one instance of the Service Information class, zero or one instance of the Include Register Response class. The Service Information class allows to download to S-CSCF information that is to be transferred transparently to an Application Server when the trigger points of a filter criterion are satisfied. ServiceInformation is a string conveying that

information. See 3GPP TS 23.218 [7] for a description of the use of this information element. The Include Register Request class indicates to the S-CSCF that the incoming SIP REGISTER request is to be transferred to an Application Server when the trigger points of a filter criterion are satisfied. See 3GPP TS 23.218 [7] for a description of the use of this information element. The Include Register Response class indicates to the S-CSCF that the final SIP response to the incoming SIP REGISTER request is to be transferred to an Application Server when the trigger points of a filter criterion are satisfied. See 3GPP TS 23.218 [7] for a description of the use of this information element.

B.2.3 Service Point Trigger

The following picture gives an outline of the UML model of Service Point Trigger class:

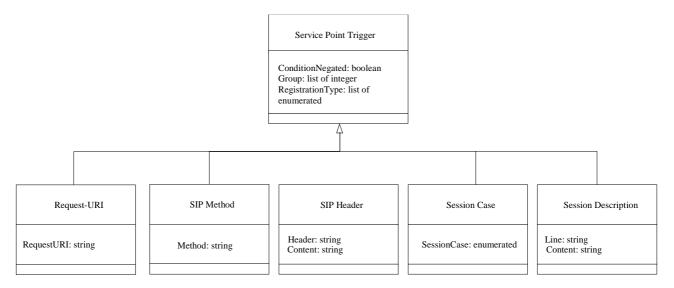


Figure B.2.3.1: Service Point Trigger

The attribute Group of the class Service Point Trigger allows the grouping of SPTs that will configure the sub-expressions inside a CNF or DNF expression. For instance, in the following CNF expression (A+B).(C+D), A+B and C+D would correspond to different groups.

In CNF, the attribute Group identifies the ORed sets of SPT instances. If the SPT belongs to different ORed sets, SPT can have more than one Group values assigned. At least one Group must be assigned for each SPT.

In DNF, the attribute Group identifies the ANDed sets of SPT instances. If the SPT belongs to different ANDed sets, SPT can have more than one Group values assigned. At least one Group must be assigned for each SPI.

The attribute ConditionNegated of the class Service Point Trigger defines whether the individual SPT instance is negated (i.e. NOT logical expression).

NOTE: The operator should be aware that a negated Session Case implies that all other available session cases are set. The list of session cases depends on the release and can even be increased in the future, then a negated Session Case may end up triggering ASs unexpectedly (e.g. NOT ORIGINATED_REGISTERED may trigger only TERMINATING_UNREGISTERED and TERMINATING_REGISTERED, or as well ORIGINATING_UNREGISTERED and ORIGINATING_CDIV).

The attribute RegistrationType of the class Service Point Trigger is relevant only to the SIP Method SPT with a value of "REGISTER" and its' support is optional in the HSS and in the S-CSCF. The RegistrationType may contain a list of values that define whether the SPT matches to REGISTER messages that are related to initial registrations, reregistrations, and/or de-registrations. If RegistrationTypes are given, the SIP Method SPT with a value of "REGISTER" shall match if any of the RegistrationTypes match and the S-CSCF supports the RegistrationType attribute. If the SIP Method SPT contains value "REGISTER", and no RegistrationType is given, or if the S-CSCF does not support the RegistrationType attribute, the SIP Method SPT matches to all REGISTER messages. The attribute RegistrationType may be discarded if it is present in an SPT other than SIP Method with value "REGISTER".

Request-URI class defines SPT for the Request-URI. Request-URI contains attribute RequestURI.

SIP Method class defines SPT for the SIP method. SIP Method contains attribute Method which holds the name of any SIP method.

SIP Header class defines SPT for the presence or absence of any SIP header or for the content of any SIP header. SIP Header contains attribute Header which identifies the SIP Header, which is the SPT, and the Content attribute defines the value of the SIP Header if required.

The absence of the Content attribute and ConditionNegated = TRUE indicates that the SPT is the absence of a determined SIP header.

Session Case class represents an enumerated type, with possible values "Originating", "Terminating_Registered", "Terminating_Unregistered", "Originating_CDIV" indicating whether the filter should be used by the S-CSCF handling the Originating, Terminating for a registered end user, Terminating for an unregistered end user, Originating for an unregistered end user, or Originating after Call Diversion services.

Session Description Information class defines SPT for the content of any SDP field within the body of a SIP Method. The Line attribute identifies the line inside the session description. Content is a string defining the content of the line identified by Line.

Annex C (informative): Conjunctive and Disjunctive Normal Form

A Trigger Point expression is constructed out of atomic expressions (i.e. Service Point Trigger) linked by Boolean operators AND, OR and NOT. Any logical expression constructed in that way can be transformed to forms called Conjunctive Normal Form (CNF) and Disjunctive Normal Form (DNF).

A Boolean expression is said to be in Conjunctive Normal Form if it is expressed as a conjunction of disjunctions of literals (positive or negative atoms), i.e. as an AND of clauses, each of which is the OR of one of more atomic expressions.

Taking as an example the following trigger:

```
Method = "INVITE" OR Method = "MESSAGE" OR (Method="SUBSCRIBE" AND NOT Header = "from" Content = "joe")
```

The trigger can be split into the following atomic expressions:

```
Method="INVITE"

Method="MESSAGE"

Method="SUBSCRIBE"

NOT header="from" Content ="joe"
```

Grouping the atomic expressions, the CNF expression equivalent to the previous example looks like:

```
(Method="INVITE" OR Method = "MESSAGE" OR Method="SUBSCRIBE") AND (Method="INVITE" OR Method = "MESSAGE" OR (NOT Header = "from" Content = "joe"))
```

This result in two "OR" groups linked by "AND" (CNF):

```
(Method="INVITE" OR Method = "MESSAGE" OR Method="SUBSCRIBE")

(Method="INVITE" OR Method = "MESSAGE" OR (NOT Header = "from" Content = "joe"))
```

The XML representation of the trigger is:

</SPT>

```
<?xml version="1.0" encoding="UTF-8"?>
<IMSSubscription xmlns:xsi="http://www.w3.org/2001/XMLSchema-instance"</p>
xsi:noNamespaceSchemaLocation="CxDataType.xsd">
         <PrivateID>IMPI1@homedomain.com</PrivateID>
         <ServiceProfile>
            <PublicIdentity>
               <BarringIndication>1</BarringIndication>
               <Identity> sip:IMPU1@homedomain.com </Identity>
            </PublicIdentity>
            <PublicIdentity>
                <Identity> sip:IMPU2@homedomain.com </Identity>
            </PublicIdentity>
            <InitialFilterCriteria>
                <Priority>0</Priority>
               <TriggerPoint>
                   <ConditionTypeCNF>1</ConditionTypeCNF>
                      <ConditionNegated>0</ConditionNegated>
                      <Group>0</Group>
                      <Method>INVITE</Method>
```

```
<SPT>
                    <ConditionNegated>0</ConditionNegated>
                    <Group>0</Group>
                    <Method>MESSAGE</Method>
                  </SPT>
                  <SPT>
                    <ConditionNegated>0</ConditionNegated>
                    <Group>0</Group>
                     <Method>SUBSCRIBE</Method>
                 </SPT>
                 <SPT>
                    <ConditionNegated>0</ConditionNegated>
                    <Group>1</Group>
                     <Method>INVITE</Method>
                 </SPT>
                 <SPT>
                    <ConditionNegated>0</ConditionNegated>
                    <Group>1</Group>
                     <Method>MESSAGE</Method>
                 </SPT>
                 <SPT>
                    <ConditionNegated>1</ConditionNegated>
                    <Group>1</Group>
                    <SIPHeader>
                        <Header>From</Header>
                        <Content>"joe"</Content>
                     </SIPHeader>
                 </SPT>
              </TriggerPoint>
              <ApplicationServer>
                  <ServerName>sip:AS1@homedomain.com</ServerName>
                  <DefaultHandling>0</DefaultHandling>
               </ApplicationServer>
            InitialFilterCriteria>
         </ServiceProfile>
</IMSSubscription>
```

A Boolean expression is said to be in Disjunctive Normal Form if it is expressed as a disjunction of conjunctions of literals (positive or negative atoms), i.e. as an OR of clauses, each of which is the AND of one of more atomic expressions.

The previous example is already in DNF, composed by the following groups:

Method="INVITE"

```
<Identity> sip:IMPU2@homedomain.com </Identity>
            </PublicIdentity>
            <InitialFilterCriteria>
               <Priority>0</Priority>
               <TriggerPoint>
                  <ConditionTypeCNF>0</ConditionTypeCNF>
                  <SPT>
                     <ConditionNegated>0</ConditionNegated>
                     <Group>0</Group>
                     <Method>INVITE</Method>
                  </SPT>
                  <SPT>
                     <ConditionNegated>0</ConditionNegated>
                     <Group>1</Group>
                     <Method>MESSAGE</Method>
                  </SPT>
                  <SPT>
                     <ConditionNegated>0</ConditionNegated>
                     <Group>2</Group>
                     <Method>SUBSCRIBE</Method>
                  </SPT>
                  <SPT>
                     <ConditionNegated>1</ConditionNegated>
                     <Group>2</Group>
                     <SIPHeader>
                        <Header>From</Header>
                        <Content>"joe"</Content>
                     </SIPHeader>
                  </SPT>
               </TriggerPoint>
               <ApplicationServer>
                  <ServerName>sip:AS1@homedomain.com</ServerName>
                  <DefaultHandling index="0">0</DefaultHandling>
               </ApplicationServer>
            InitialFilterCriteria>
         </ServiceProfile>
</IMSSubscription>
```

Annex D (informative): High-level format for the User Profile

The way the information shall be transferred through the Cx interface can be seen from a high-level point of view in the following picture:




Figure D.1: Example of in-line format of user profile

If more than one service profile is created, for example to assign a different set of filters to public identifiers 1 and 2 and public identity 3, the information shall be packaged in the following way:



Figure D.2: Example of in-line format of user profile

Annex E (normative): XML schema for the Cx interface user profile

The file CxDataType_Rel11.xsd, attached to this specification, contains the XML schema for the user profile that is sent over the Cx interface. The user profile XML schema defines that are used in the user profile XML. The data that is allowed to be sent in the user profile may vary depending on the features supported by the Diameter end points, see 3GPP TS 29.229 [5]. The user profile XML schema file is intended to be used by an XML parser. The version of the Cx application sending the user profile XML shall be the same as the version of the sent user profile XML and thus it implies the version of the user profile XML schema to be used to validate it.

Table E.1 describes the data types and the dependencies among them that configure the user profile XML schema.

Table E.1: XML schema for the Cx interface user profile: simple data types

Data type	Tag	Base type	Comments
tPriority	Priority	integer	>= 0
tProfilePartIndicator	ProfilePartIndicator	enumerated	Possible values:
			0 (REGISTERED)
			1 (UNREGISTERED)
tSharedIFCSetID	SharedIFCSetID	integer	>= 0
tGroupID	Group	integer	>= 0
tRegistrationType	RegistrationType	enumerated	Possible values:
			0 (INITIAL_REGISTRATION)
			1 (RE-REGISTRATION)
15 (141 11:	5 (101 111		2 (DE-REGISTRATION)
tDefaultHandling	DefaultHandling	enumerated	Possible values:
			0 (SESSION_CONTINUED) 1 (SESSION_TERMINATED)
tDirectionOfRequest	SessionCase	enumerated	Possible values:
ibilectionOrkequest	SessionCase	enumerateu	0 (ORIGINATING_REGISTERED)
			1 TERMINATING_REGISTERED
			2 (TERMINATING_UNREGISTERED)
			3 (ORIGINATING_UNREGISTERED)
			4 (ORIGINATING_CDIV)
tPrivateID	PrivateID	anyURI	Syntax described in IETF RFC 2486 [14]
tSIP_URL	Identity	anyURI	Syntax described in IETF RFC 3261 [11] or 3GPP TS
	•	-	23003 (See Note 1)
tTEL_URL	Identity	anyURI	Syntax described in IETF RFC 3966 [15] or 3GPP TS
			23003 (See Note 1)
tldentity	Identity	(union)	Union of tSIP_URL, and tTEL_URL
tIdentityType	IdentityType	enumerated	Possible values:
			0 (DISTINCT PUBLIC_USER_IDENTITY)
			1 (DISTINCT_PSI)
			2 (WILDCARDED_PSI) (See Note 2)
			3 (NON_DISTINCT_IMPU) (See Note 3) 4 (WILDCARDED_IMPU) (See Note 4)
tServiceInfo	ServiceInfo	string	4 (WILDCARDED_IMPO) (See Note 4)
tString	RequestURI, Method,	string	
toting	Header, Content,	String	
	Line, AccessType,		
	AccessInfo,		
	AccessValue		
tBool	ConditionTypeCNF,	boolean	Possible values:
	ConditionNegated,		0 (false)
	BarringIndication		1 (true)
tSubscribedMediaProfil	SubscribedMediaProfi	integer	>=0
eld	leld		
tDisplayName	DisplayName	string	
tAliasIdentityGroupID	AliasIdentityGroupID	string	N. d. I. d. I.
tServiceLevelTraceInfo	ServiceLevelTraceInf	string	Not used in this release
tConvice Priority Level	o ServicePriorityLevel	anumaratad	Possible values:
tServicePriorityLevel	ServicePriorityLever	enumerated	0 (Highest priority)
			1
			2
			3
			4 (Lowest priority)
tPriorityNamespace	PriorityNamespace	string	Possible values are those of the namespaces that are
'	, ,		defined in IETF RFC 4412 [22] or defined according
			to the IANA registration procedure described in IETF
			RFC 4412 [22] for Resource-Priority Namespaces.
tPriorityLevel	PriorityLevel	string	Possible values depend on the PriorityNamespace
			and are specified with the associated namespace that
			is defined in IETF RFC 4412 [22] or defined according
			to the IANA registration procedure described in IETF
		1	RFC 4412 [22] for Resource-Priority Namespaces
(18.40)	INACI		
tIMSI	IMSI	string	Syntax described in 3GPP TS 23.003 [17]. ASCII
		-	Syntax described in 3GPP TS 23.003 [17]. ASCII encoded according to ANSI X3.4 [26].
tIMSI tMaxNumOfAllowedSi multRegistrations	IMSI MaxNumOfAllowedSi multRegistrations	string integer	Syntax described in 3GPP TS 23.003 [17]. ASCII

- NOTE 1: Only when the "Identity" tag is a Wildcarded Identity the syntax is described in 3GPP TS 23.003. It applies to both WILDCARDED_IMPU and WILDCARDED_PSI.
- NOTE 2: Wildcarded PSI could optionally be included as well in tPublicIdentityExtension.
- NOTE 3: The IMPU is not explicitly provisioned in HSS. In this case, corresponding Wildcarded IMPU is included in tPublicIdentityExtension3.
- NOTE 4: WILDCARDED_IMPU indicates that the content of the identity in the "Identity" tag is a Wildcarded Public User Identity. In this case, Wildcarded IMPU could optionally be included as well in tPublicIdentityExtension3.

Table E.2: XML schema for the Cx interface user profile: complex data types

Data type	Tag			Compound of	
			Tag	Туре	Cardinality
tIMSSubscription	IMSSubscription	PrivateID)	tPrivateID	1
•		ServiceF	Profile	tServiceProfile	(1 to n)
		Extensio	n	tIMSSubscriptionExtension	(0 to 1)
tIMSSubscriptionExtensi	Extension	IMSI		tIMSI	(0 to 1)
on		Extensio		tIMSSubscriptionExtension2	(0 to 1)
tIMSSubscriptionExtensi	Extension		ceLocationInform	tReferenceLocationInformati	(0 to n)
on2 tReferenceLocationInfor	ReferenceLocatio	ation		on	(0.44)
mation	nInformation	AccessIr AccessIr		tString (NOTE 4)	(0 to 1)
Illation	Tillionnation	AccessV		tString (NOTE 4) tString (NOTE 4)	(0 to 1) (0 to 1)
tServiceProfile	ServiceProfile	PublicIde		tPublicIdentity	·
toervicer rollie	Oct vicer follie			· ·	(1 to n)
			workServicesAut	CoreNetworkServicesAuthori	(0 to 1)
		horizatio		zation	(O to m)
			erCriteria	tInitialFilterCriteria tServiceProfileExtension	(0 to n) (0 to 1)
tServiceProfileExtension	Extension	Extensio SharedIF		tSharedIFCSetID	(0 to 1)
tCoreNetworkServicesAu	CoreNetworkServi		edMediaProfileId	tSubscribedMediaProfileId	(0 to 1)
thorization	cesAuthorization				,
		Extensio	n	tCNServicesAuthorizationExt	(0 to 1)
(B.18.11.0)	D 18 11 49		P 4	ension	(0.1.1)
tPublicIdentity	PublicIdentity	BarringIr	ndication	tBool	(0 to 1)
		Identity	_	tIdentity	1
tInitialFilterCriteria	InitialFilterCriteria	Extensio Priority	n	tPublicIdentityExtension tPriority	(0 to 1)
timilairiitei Chteria	InitialFillerChiteria	TriggerP	oint	tTrigger	(0 to 1)
			onServer	tApplicationServer	1
			artIndicator	tProfilePartIndicator	(0 to 1)
tTrigger	TriggerPoint		nTypeCNF	tBool	1
i iiiggoi	Triggori omit	SPT	турооги	tSePoTri	(1 to n)
tSePoTri	SPT		nNegated	tBool	(0 to 1)
		Group	rogatou	tGroupID	(1 to n□
			RequestURI	tString	1
			Method	tString	1
		Choice of	SIPHeader	tHeader	1
		ioc	SessionCase	tDirectionOfRequest	1
		Ö	SessionDescripti	tSessionDescription	1
			on		(5
10. 5. 7:5.	. .	Extensio		tSePoTriExtension	(0 to 1)
tSePoTriExtension	Extension	Registra	tion i ype	tRegistrationType	(0 to 2)
tHeader	SIPHeader	Header Content		tString	(0 to 1)
tSessionDescription	SessionDescriptio	Line		tString tString	(0 to 1)
13essionDescription	n	Content		tString	(0 to 1)
tApplicationServer	ApplicationServer	ServerNa	ame	tSIP_URL	1
a application of ver	, ipplication oet vel	DefaultH		tDefaultHandling	(0 to 1)
		Servicelr		tServiceInfo	(0 to 1)
		Extensio		tApplicationServerExtension	(0 to 1)
tApplicationServerExtens	Extension		legisterRequest	tIncludeRegisterRequest	(0 to 1)
ion		IncludeR	RegisterRespons	tIncludeRegisterResponse	(0 to 1)
tIncludeRegisterRequest	IncludeRegisterRe quest	e (NOTE 2	2)	(NOTE 2)	(0 to 1)
tIncludeRegisterRespons e	tIncludeRegisterR esponse	(NOTE 2	2)	(NOTE 2)	(0 to 1)
tPublicIdentityExtension	Extension	IdentityT	vpe	tldentityType	(0 to 1)
		Wildcard		anyURI (NOTE 3)	(0 to 1)
		Extensio		tPublicIdentityExtension2	(0 to 1)
tPublicIdentityExtension2	Extension	DisplayN		tDisplayName	(0 to 1)
•			ntityGroupID	tAliasIdentityGroupID	(0 to 1)
		Extensio	n	tPublicIdentityExtension3	(0 to 1)
tPublicIdentityExtension3	Extension	Wildcard		anyURI (NOTE 3)	(0 to 1)
			.evelTraceInfo	tServiceLevelTraceInfo	(0 to 1)
		ServiceF	PriorityLevel	ServicePriorityLevel	(0 to 1)

		Extension	tPublicIdentityExtension4	(0 to 1)
tPublicIdentityExtension4	Extension	ExtendedPriority	tExtendedPriority	(0 to n)
		Extension	tPublicIdentityExtension5	(0 to 1)
tPublicIdentityExtension5	Extension	MaxNumOfAllowedSimult	tMaxNumOfAllowedSimultRe	(0 to 1)
		Registrations	gistrations	
tExtendedPriority	ExtendedPriority	PriorityNamespace	tPriorityNamespace	1
		PriorityLevel	tPriorityLevel	1
tCNServicesAuthorizatio	Extension	ListOfServiceIds	tListOfServiceIds	(0 to 1)
nExtension				
tListOfServiceIds	ListOfServiceIds	Serviceld	tString	(0 to n)

NOTE 1: "n" shall be interpreted as non-bounded.

NOTE 2: empty cells shall be interpreted as complex XML elements without defined content.

NOTE 3: the syntax of Wildcarded Public User Identity and Wildcarded Service Identity shall be as described in 3GPP TS 23.003 [17].

NOTE 4: the syntax of AccessType, AccessInfo and AccessValue is as described in 3GPP TS 24.229 [8] for P-Access-Network-Info header fields: AccessType corresponds to the "access-type" field whereas AccessInfo and AccessValue correspond to the type and associated value defined for the "access-info" field.

Annex F (normative): Definition of parameters for service point trigger matching

Table F.1 defines the parameters that are transported in the user profile XML.

Table F.1: Definition of parameters in the user profile XML

Tag	Description
RequestURI	RequestURI tag shall include a regular expression in a form of Extended Regular Expressions (ERE) as defined in chapter 9 in IEEE 1003.1-2004 Part 1 [13]. For SIP URI, the regular expression shall be matched against the hostport of the SIP-URI. For definition of SIP-URI and hostport, see IETF RFC 3261 [11]. For Tel URI, the regular expression shall be matched against the telephone-subscriber of the telephone-uri. For definition of telephone-subscriber and telephone-uri, see IETF RFC 3966 [15].
SIPHeader	A SIP Header SPT shall be evaluated separately against each header instance within the SIP message. The SIP Header SPT matches if at least one header occurrence matches the SPT.
Header (of SIPHeader)	Header tag shall include a regular expression in a form of Extended Regular Expressions (ERE) as defined in chapter 9 in IEEE 1003.1-2004 Part 1 [13]. The regular expression shall be matched against the header-name of the SIP header. For definition of header and header-name, see IETF RFC 3261 [11]. Before matching the header-name to the pattern, all SWSs shall be removed from the header-name and all LWSs in the header-name shall be reduced to a single white space character (SP). For definition of SWS and LWS, see IETF RFC 3261 [11].
Content (of SIPHeader)	Content tag shall include a regular expression in a form of Extended Regular Expressions (ERE) as defined in chapter 9 in IEEE 1003.1-2004 Part 1 [13]. The regular expression shall be matched against the header-value of the SIP header. For definition of header and header-value, see IETF RFC 3261 [11]. If the SIP header contains several header-values in a commaseparated list, each of the header-value shall be matched against the pattern for the Content separately. Before matching the header-value to the pattern, all SWSs shall be removed from the header-value and all LWSs in the header-value shall be reduced to a single white space character (SP). For definition of SWS and LWS, see IETF RFC 3261 [11].
SessionDescription	A Session Description SPT shall be evaluated separately against each SDP field instance within the SIP message. The Session Description SPT matches if at least one field occurrence matches the SPT.
Line (of SessionDescription)	Line tag shall include a regular expression in a form of Extended Regular Expressions (ERE) as defined in chapter 9 in IEEE 1003.1-2004 Part 1 [13]. The regular expression shall be matched against the type of the field inside the session description. For definition of type, see chapter 6 in IETF RFC 4566 [12].
Content (of SessionDescription)	Content tag shall include a regular expression in a form of Extended Regular Expressions (ERE) as defined in chapter 9 in IEEE 1003.1-2004 Part 1 [13]. The regular expression shall be matched against the value of the field inside the session description. For definition of value, see chapter 6 in IETF RFC 4566 [12].

Annex G (normative): Emergency registrations

S-CSCF and HSS shall handle emergency registrations as normal registrations with the following considerations:

- Upon emergency registration, following cases apply:
 - If a normal registration for the same user does not exist, the S-CSCF shall download corresponding user profile from HSS, ensure that the HSS allocates S-CSCF name to this subscriber and the registration status is set to UNREGISTERED.
 - Otherwise, the S-CSCF shall ensure that the registration status of the user is not changed in the HSS.
- Upon deregistration or expiration of the last normal session, if an emergency registration is still active for this subscriber, the S-CSCF shall ensure that the HSS keeps S-CSCF name allocated to this subscriber and the registration status is set to UNREGISTERED.
- Upon expiration of an emergency registration, the S-CSCF shall ensure the registration status of the user is not changed in the HSS if there are other normal registrations of the user. Otherwise, the S-CSCF may send SAR to the HSS to remove its name and set the registration status of the user to NOT REGISTERED.
- IMS Restoration procedures do not apply for IMS emergency sessions.

Annex H (normative): Diameter overload control mechanism

H.1 General

Diameter overload control mechanism is an optional feature.

IETF RFC 7683 [24] specifies a Diameter overload control mechanism which includes the definition and the transfer of related AVPs between Diameter nodes.

It is recommended to make use of IETF RFC 7683 02 [24] on the Cx interface where, when applied, the I/S-CSCF shall behave as reacting nodes and the HSS as a reporting node.

Depending on regional/national requirements and network operator policy, priority traffic (e.g. MPS as described in 3GPP TS 22.153 [25]) shall be exempted from throttling due to Diameter overload control up to the point where requested traffic reduction cannot be achieved without throttling the priority traffic.

H.2 HSS behaviour

The HSS requests traffic reduction from the I/S-CSCF when the HSS is in an overload situation, including OC-OLR AVP in answer commands as described in IETF RFC 7683 [24].

The HSS identifies that it is in an overload situation by implementation specific means. For example, the HSS may take into account the traffic over the Cx interfaces or other interfaces, the level of usage of internal resources (CPU, memory), the access to external resources, etc.

The HSS determines the specific contents of OC-OLR AVP in overload reports and the HSS decides when to send OC-OLR AVPs by implementation specific means.

H.3 I/S-CSCF behaviour

The I/S-CSCF applies required traffic reduction received in answer commands to subsequent applicable requests, as per IETF RFC 7683 [24].

The I/S-CSCF achieves requested traffic reduction by implementation specific means. For example, the I/S-CSCF may implement message throttling with prioritization or a message retaining mechanism for operations that can be postponed.

Diameter requests related to priority traffic (e.g. MPS) and emergency, detected via the presence of priority information (e.g., Resource-Priority header field for MPS) in SIP messages as described in 3GPP TS 24.229 [8], have the highest priority. Depending on regional/national regulatory and operator policies, these Diameter requests shall be the last to be throttled, when the I/S-CSCF has to apply traffic reduction. Relative priority amongst various priority traffic (e.g. MPS) and emergency traffic is subject to regional/national regulatory and operator policies.

Annex I (Informative): Diameter overload node behaviour

I.1 Message prioritization

This clause describes possible behaviours of the I/S-CSCF regarding message prioritisation in an informative purpose.

The I/S-CSCF may take the following into account when making throttling decisions:

- Identification of the procedures that can be deferred (e.g. Deregistration Request), so to avoid to drop non deferrable procedures;
- Prioritisation of certain types of request (e.g. between MAR and SAR for S-CSCF, and between LIR and UAR for I-CSCF) according to the context of their use, in particular:
 - Higher prioritisation of SAR commands for S-CSCF that are related to a registered user for a service, so to avoid the interruption of the registered service for the user;
 - Higher prioritisation of LIR commands for I-CSCF that are related to a requested service different from registration or deregistration, so to get more originating or terminating services provided to the user;
 - Skipping of optional authentication.
 - Priority level of a priority user (e.g., MPS user).

Annex J (normative): Diameter message priority mechanism

J.1 General

IETF draft-ietf-drmp-02 [27] specifies a Diameter message priority mechanism that allows Diameter nodes to indicate the relative priority of Diameter messages. With this information, other Diameter nodes may leverage the relative priority of Diameter messages into routing, resource allocation, and also abatement decisions when overload control is applied.

J.2 Cx/Dx interfaces

J.2.1 General

The Diameter message priority mechanism is an optional feature.

It is recommended to make use of IETF draft-ietf-drmp-02 [27] over the Cx/Dx interfaces of an operator network when the overload control defined in Annex H is applied on these Cx/Dx interfaces.

J.2.2 S-CSCF/I-CSCF behaviour

When the S-CSCF/I-CSCF supports the Diameter message priority mechanism, the S-CSCF/I-CSCF shall comply with IETF RFC 7944 [27].

The S-CSCF/I-CSCF sending a request shall determine the required priority according to its policies. When priority is required, the S-CSCF/I-CSCF shall include the DRMP AVP indicating the required priority level in the request it sends, and shall prioritise the request according to the required priority level.

When the S-CSCF/I-CSCF receives the corresponding response, it shall prioritise the received response according to the priority level received within the DRMP AVP if present in the response, otherwise according to the priority level of the corresponding request.

When the S-CSCF/I-CSCF receives a request, it shall handle the request according to the received DRMP AVP priority level. For the response, it may modify the priority level received in the DRMP AVP according to its policies and shall handle the response according to the required priority level. If the required priority level is different from the priority level received in the request, it shall include the DRMP AVP in the response.

Diameter requests related to priority traffic (e.g. MPS as identified by the S-CSCF/I-CSCF through SIP procedures, emergency) shall contain a DRMP AVP with a high priority of which the level value is operator dependent.

When not-explicitly requested, the inclusion and priority value of the DRMP AVP in Diameter messages are implementation specific.

J.2.3 HSS/SLF behaviour

When the HSS/SLF supports the Diameter message priority mechanism, the HSS/SLF shall comply with IETF RFC 7944 [27].

The HSS/SLF sending a request shall determine the required priority according to its policies. When priority is required, the HSS/SLF shall include the DRMP AVP indicating the required priority level in the request it sends, and shall prioritise the request according to the required priority level.

When the HSS/SLF receives the corresponding response, it shall prioritise the received response according to the priority level received within the DRMP AVP if present in the response, otherwise according to the priority level of the corresponding request.

When the HSS/SLF receives a request, it shall handle the request according to the received DRMP AVP priority level. For the response, it may modify the priority level received in the DRMP AVP according to its policies and shall handle

the response according to the required priority level. If the required priority level is different from the priority level received in the request, it shall include the DRMP AVP in the response.

When not-explicitly requested, the inclusion and priority value of the DRMP AVP in Diameter messages are implementation specific.

J.2.4 Interactions

If the HSS supporting the Diameter message priority mechanism receives the request message containing both the Session-Priority AVP and DRMP AVP, the HSS shall prioritize the request according to priority level received within the DRMP AVP.

Annex K (informative): Change history

	Change history								
Date	TSG #	TSG Doc.	CR	Rev	Subject/Comment	Old	New		
Jun 2002	CN#16	NP-020264			Version 2.0.0 approved at CN#16	2.0.0	5.0.0		
Sep 2002		NP-020449		2	Clarification of implicit registration	5.0.0	5.1.0		
Sep 2002		NP-020449		1	Clarification of user registration status query	5.0.0	5.1.0		
Sep 2002		NP-020449		1	Clarification of HSS initiated update of user profile	5.0.0	5.1.0		
Sep 2002		NP-020449		2	Clarification of MAR command	5.0.0	5.1.0		
Sep 2002		NP-020449		1	Conditionality of the SIP-Auth-Data-Item in MAA command	5.0.0	5.1.0		
Dec 2002		NP-020587	800	2	Rejection of registration of a Temporary Public Identity without active implicit registration	5.1.0	5.2.0		
Dec 2002		NP-020587	010	-	Removal of upper bounds in Cx i/f user profile	5.1.0	5.2.0		
Dec 2002		NP-020587	011	-	S-CSCF Assignment	5.1.0	5.2.0		
Dec 2002		NP-020587	012	-	NAS-Session-Key AVPs in MAA command	5.1.0	5.2.0		
Dec 2002		NP-020587	013	1	Correction to detailed behaviour of user registration status query	5.1.0	5.2.0		
Dec 2002		NP-020587	014	1	Removing the DDF dependencies from Cx interface	5.1.0	5.2.0		
Dec 2002		NP-020587	015	1	Clarification of SERVER_CHANGE de-registration reason code	5.1.0	5.2.0		
Dec 2002		NP-020589	016	1	Clarification of User-Authorization-Type AVP usage within the UAR	5.1.0	5.2.0		
Dec 2002		NP-020587	017	1	Correction to HSS initiated update of user profile	5.1.0	5.2.0		
Dec 2002		NP-020588		-	Correction in charging information	5.1.0	5.2.0		
Dec 2002		NP-020590		1	Error handling in S-CSCF when receiving too much data	5.1.0	5.2.0		
Dec 2002		NP-020587 NP-020591	021	1 -	Re-allocation of S-CSCF Correction of the SPI	5.1.0	5.2.0 5.2.0		
Dec 2002 Mar 2003		NP-020591	022	1		5.1.0 5.2.0	5.2.0		
				1	Clarification of service profile download at service profile modification				
Mar 2003		NP-030101	028	-	Filter ID field removal in InitialFilterCriteria class	5.2.0	5.3.0		
Mar 2003		NP-030101	030	1	Clarification of IMPU barring handling	5.2.0	5.3.0		
Mar 2003		NP-030101	032	1	The default public user identity in the Server-Assignment-Answer	5.2.0	5.3.0		
Mar 2003		NP-030101	034	2	Corrections to service profile	5.2.0	5.3.0		
Mar 2003	CN#19	NP-030101	037	3	Handling of non supported data in the S-CSCF when the profile is being updated	5.2.0	5.3.0		
Mar 2003	CN#19	NP-030101	024	1	Clarification of the HSS behaviour in REGISTRATION and DE_REGISTRATION procedures at IMPU checking time.	5.2.0	5.3.0		
Mar 2003	CN#19	NP-030101	027	-	Deletion of Annex F	5.2.0	5.3.0		
Mar 2003		NP-030101	029	-	Clarification of User-Authorization-Type AVP usage within UAR	5.2.0	5.3.0		
Mar 2003		NP-030101	031	1	Update TS 29.228 after Diameter has become RFC	5.2.0	5.3.0		
Mar 2003	CN#19	NP-030101	033	1	Replacement of the NAS-Session-Key AVP	5.2.0	5.3.0		
Mar 2003		NP-030101	035	2	Clarification on Re-allocation of S-CSCF	5.2.0	5.3.0		
Mar 2003	CN#19	NP-030101	038	1	Change of SPI to SPT	5.2.0	5.3.0		
Mar 2003	CN#19	NP-030101	040	1	Definition of the Subscribed Media Profile Identifier	5.2.0	5.3.0		
Mar 2003		NP-030101	026	-	Error in definition of Service Point of Interest class	5.2.0	5.3.0		
Jun 2003		NP-030215		-	Correct use of the Result-Code AVP	5.3.0	5.4.0		
Jun 2003		NP-030215		1	Conditionality of User-Name AVP in Server-Assignment-Answer	5.3.0	5.4.0		
Jun 2003		NP-030215		2	Corrections to the base 64 encoding examples	5.3.0	5.4.0		
Jun 2003		NP-030215		1	Deregistration of implicitly registered public user identities		5.4.0		
Jun 2003		NP-030215		-	Clarification on the Server-Assignment-Type NO_ASSIGNMENT	5.3.0	5.4.0		
Jun 2003		NP-030215	-	1	Incorrect use of result-code	5.3.0	5.4.0		
Jun 2003		NP-030215		1	Misalignment in the Public-User-Identity IE	5.3.0	5.4.0		
Jun 2003		NP-030215		1	Duplicated Destination-Host AVP within MAR command code	5.3.0	5.4.0		
Sep 2003		NP-030383		3	Error in S-CSCF Assignment Type	5.4.0	5.5.0		
Sep 2003		NP-030383		2	Mistakes in the XML schema of 29.228-540	5.4.0	5.5.0		
Sep 2003		NP-030383		1	Extensibility of the public identity structure in the XML schema	5.4.0	5.5.0		
Sep 2003		NP-030394		2	Introduction of Presence Stage 3 (Px) to the Cx interface	5.5.0	6.0.0		
Sep 2003		NP-030394		-	Sharing public identities across multiple UEs	5.5.0	6.0.0		
Dec 2003		NP-030585		3	Conditions for inclusion of Charging Information	6.0.0	6.1.0		
Dec 2003 Dec 2003		NP-030500 NP-030500		1	MAR in synchronisation failure case The S-CSCF name needs to be checked always in MAR	6.0.0	6.1.0 6.1.0		
Dec 2003		NP-030500		-	Conditional AVPs in answer commands	6.0.0	6.1.0		
Dec 2003				1	Server-Assignment-Request				
Dec 2003		NP-030500 NP-030500		-	Determination of User-Authorization-Type AVP based on	6.0.0	6.1.0 6.1.0		
Dec 2003	CN#22	NP-030500	069	2	registration expiration Not registered state after deregistration with S-CSCF deleted at the	6.0.0	6.1.0		
Dec 2003		NP-030500	071	_	HSS The extensibility of the XML schema	6.0.0	6.1.0		
Dec 2003	CN#22	141 -030300	0/1	-	Reference [9] updated	6.0.0	6.1.0		
Mar 2004		NP-040046	077	1	Clarification on S-CSCF-Name comparison	6.1.0	6.2.0		
IVIAI 2004	UIN#Z3	141 -040040	011	<u> </u>	Ciamication on 5-6561 -Name companson	0.1.0	0.2.0		

Mar 2004 CN#23 INP-940046 089								
Mar 2004 CNu23 Pk-040046 089 Correction to Serving the Charging-Information AVP 6.10 6.20	Mar 2004			081	-	Error for missing identification in SAR command	6.1.0	6.2.0
Mar 2004 CNM23 NP-040046 089 Correction to User-Authorization-Answer 6,1.0 6.2.0 3.0.0 Jun 2004 CNM24 NP-040215 097 2 Update of the charging addresses from HSS 6.2.0 6.3.0 3.0.0	Mar 2004	CN#23	NP-040046	085	1	Conditions for inclusion of Public Identity in SAR	6.1.0	6.2.0
Mar 2004 CNM23 NP-040046 089 Correction to User-Authorization-Answer 6,1.0 6.2.0 3.0.0 Jun 2004 CNM24 NP-040215 097 2 Update of the charging addresses from HSS 6.2.0 6.3.0 3.0.0	Mar 2004	CN#23	NP-040046	087	1	Correction to sending the Charging-Information AVP	6.1.0	6.2.0
Mar 2004 CN#23 NP-40096 091 Default handling of error cases during IMS registration 6.1.0 6.2.0								
Jun 2004 CNIEZA NP-040215 097 2 Update of the charging addresses from HSS 6.2 0 8.3 0 Jun 2004 CNIEZA NP-040215 095 1 Correction of Session/Case attribute ambiguity 6.2 0 8.3 0 Jun 2004 CNIEZA NP-040215 099 1 Correction of Session/Case attribute ambiguity 6.2 0 8.3 0 8.0 0 8.0 0 9.								
Jun 2004 CN#24 RP-040215 095 Content of the User Profile 6,20 6,30								
Jun 2004 CN824 NP-040215 099 . Correction of SessionCase attribute embiguity 6,2 0 6.3.0 8ep 2004 CN825 NP-040401 121 2 Triggering initial REGISTER messages 6,3.0 6.4.0 8ep 2004 CN825 NP-040401 121 2 Triggering initial REGISTER messages 6,3.0 6.4.0 8ep 2004 CN825 NP-040401 122 1 Optimization of User Profile Download 6,3.0 6.4.0 8ep 2004 CN825 NP-040401 122 1 Optimization of User Profile Download 6,3.0 6.4.0 8ep 2004 CN825 NP-040401 122 1 Distribution of User Profile Download 6,3.0 6.4.0 8ep 2004 CN826 NP-040401 122 1 Sep 100 Sep 2004 CN826 NP-040401 122 1 Distribution of User Profile Download 6,3.0 6.4.0 8ep 2004 CN826 NP-040401 122 1 Sep 100 Sep 2004 CN826 NP-040401 122 1 Sep 100 Sep 2004 CN826 NP-040401 122 1 Sep 100 Sep 2004 CN826 NP-040501 140 Sep 2004 CN826 NP-040503 140 Sep 2004 CN826 NP-040503 146 Sep 2004 CN826 NP-040503 150 Sep 2005 CN827 NP-050007 170 Sep 2004 CN826 NP-040503 150 Sep 2005 CN827 NP-050007 170 Sep 2004 CN826 NP-040503 150 Sep 2005 CN827 NP-050007 170 Sep 2004 CN826 NP-040503 150 Sep 2005 CN827 NP-050007 170 Sep 2004 CN826 NP-040503 150 Sep 2005 CN827 NP-050007 170 Sep 2004 CN826 NP-040503 Sep 2005 CN827 NP-050007 170 Sep 2004 CN826 NP-040503 Sep 2005 CN827 NP-050007 170 Sep 2004 CN826 NP-040503 Sep 2005 CN827 NP-050007 170 Sep 2004 CN826 NP-040503 Sep 2005 CN826 NP-04050						1 0		
Sep 2004 CNW25 NP-940401 109 1	Jun 2004	CN#24	NP-040215	095	1	Content of the User Profile	6.2.0	6.3.0
Sep 2004 CN#25 NP-940401 121 2 Triggering initial REGISTER messages 6.3.0 6.4.0 6.5.0 6.6.0 6.4.0 6.5.0 6.6.	Jun 2004	CN#24	NP-040215	099	-	Correction of SessionCase attribute ambiguity	6.2.0	6.3.0
Sep 2004 CN#25 NP-940401 121 2 Triggering initial REGISTER messages 6.3.0 6.4.0 6.5.0 6.6.0 6.4.0 6.5.0 6.6.	Sep 2004	CN#25	NP-040416	109	1	LIR and services related to unregistered state	6.3.0	6.4.0
Sep 2004 CN#25 INP-04001 118 J XML versioning 6.3.0 8.4.0 8.5.0 8.4.0 8.5.0 8.4.0 8.5.0 8.4.0 8.5.0 8.4.0 8.5.0 8.4.0 8.5.0 8.4.0 8.5.0 8.4.0 8.5.0 8.4.0 8.5.0 8.6.0 8.6.0								
Sep 2004 CN#25 NP-940901 122 1 Optimization of User Profile Download 6.3.0 6.4.0 6.5.0 6.5.0 6.5.0 6.5.0 6.5.0 6.5.0 6.5.0 6.5.0 6.5.0 6.5.0 6.5.0 6.5.0 6.5.0 6.5.0 6.5.0 6.5								
Sop 2004 CN#25 INP-940396 124 2 2 Simplification of the User Profile Split concept 6.3.0 6.4.0 6.5.0 6.4.0 6.5.0 6.4.0 6.5.0 6.4.0 6.5.0 6.4.0 6.5.0 6.4.0 6.5.0 6.0 6.5.0 6.0 6.5.0 6.0 6.5.0 6.0 6.5.0 6.0 6.5.0 6.0 6.5.0 6.0 6.5.0 6.0 6.5.0 6.0 6.5.0 6.0 6.5.0 6.0 6.5.0 6.0 6.5.0 6.0 6.5.0 6.0 6.5.0 6.0	•							
Sep 2004 CM*26 NP-040476 120 3 Use of regular expressions 6.30 6.40 6.50 Dec 2004 CM*26 NP-040530 14 15S initiated deregistration with hot registered registration state 6.40 6.50 Dec 2004 CM*26 NP-040530 14 15S initiated deregistration with user profile removal for permanent 6.40 6.50 Dec 2004 CM*26 NP-040530 146 1 HSS initiated deregistration with user profile removal for permanent 6.40 6.50 Dec 2004 CM*26 NP-040530 146 1 Clarification of R6 authentication scheme 6.40 6.50 Dec 2004 CM*26 NP-040530 155 1 Correction to XML Root Element 6.40 6.50 Dec 2004 CM*26 NP-040530 155 1 Correction to XML Root Element 6.40 6.50 Dec 2004 CM*26 NP-040530 155 1 Correction to XML Root Element 6.40 6.50 Dec 2004 CM*27 NP-050030 166 A Avoiding undersided deregistration procedures Avoiding undersided deregistration Avoiding undersided Avoiding undersided Avoiding undersided Avoiding undersided Avoiding undersided Avoiding undersided Avoiding unders					1			
Sep 2004 CN#26 IRP-404616 120 3 Use of regular expressions 6.3.0 6.4.0 6.5.0 Dec 2004 CN#26 NP-040530 14 11 HSS initiated deregistration with user profile removal for permanent (6.4.0 6.5.0 Dec 2004 CN#26 NP-040523 14 2 HSS initiated deregistration with user profile removal for permanent (6.4.0 6.5.0 Dec 2004 CN#26 NP-040533 15 2 HSS initiated deregistration using the network initiated deregistration procedure Dec 2004 CN#26 NP-040533 155 5 Regular Expressions 6.4.0 6.5.0 Dec 2004 CN#26 NP-040533 155 - Correction to XML Root Element 6.4.0 6.5.0 Dec 2004 CN#26 NP-040533 155 - Correction to XML Root Element 6.4.0 6.5.0 Dec 2004 CN#27 NP-050033 168 1 Correction to XML Root Element 6.4.0 6.5.0 Mar 2005 CN#27 NP-050033 168 1 Correction to XML Root Element	Sep 2004	CN#25	NP-040396	124	2	Simplification of the User Profile Split concept	6.3.0	6.4.0
Dec 2004 CN#26 NP-046523 138 1 HSS initiated deregistration with for registered registration state 6.4.0 6.5.0 Exercise 6.4.0 6.5.0 Exercise 6.4.0 Exercise	Sep 2004	CN#25	NP-040416	120	3		6.3.0	6.4.0
Dec 2004 CN#26 NP-040530 14 1 HSS initiated deregistration with user profile removal for permanent 6.4.0 6.5.0					1			
termination								
Dec 2004 CN#26 NP-040530 146 1 Clarification of R6 authentication scheme 6.4.0 6.5.0	Dec 2004	CIN#26	INP-040530	140	1		6.4.0	6.5.0
Pec 2004 CN#26 NP-040530 146 1 Clarification of R6 authentication scheme 6.4.0 6.5.0								
Dec 2004 CN#26 NP-040530 146 1 Clarification of R6 authentication scheme 6.4.0 6.5.0	Dec 2004	CN#26	NP-040523	142	2	HSS initiated deregistration using the network initiated de-	6.4.0	6.5.0
Dec 2004 CN#26 NP-040523 150 - Regular Expressions						registration procedure		
Dec 2004 CN#26 NP-040523 150 - Regular Expressions	Dec 2004	CN#26	NP-040530	146	1	Clarification of R6 authentication scheme	6.4.0	6.5.0
Dec 2004 CN#26 NP-040530 155 - Correction to XML Root Element 6.40 6.5.0								
Dec 2004 CNM26 NP-040530 56 1 Modification of User-Data-Aiready-Available in SAR command. 6.40 6.50								
Dec 2004 CN#26 NP-040523 159 2 Handling of Information Element marked as (M), (C) or (O) 6.4.0 6.5.0 Mar 2005 CN#27 NP-050030 168 1 Correction to authentication procedures in not registered case 6.5.0 6.6.0 Mar 2005 CN#27 NP-050037 170 3 Clarification of Dehaviour for Shared Public User Identities 6.5.0 6.6.0 Mar 2005 CN#27 NP-050037 172 3 Clarification of Dehaviour for Shared Public User Identities 6.5.0 6.6.0 Apr 2005 CN#27 NP-050037 172 3 Clarification of Dehaviour for Shared Public User Identities 6.5.0 6.6.0 Apr 2005 CN#27 NP-050037 172 5 Distribution of Cipher Key and Integrity Key 6.5.0 6.6.0 Apr 2005 CT#28 CP-050086 181 TEL_URI reference correction 6.6.1 6.7.0 Apr 2005 CT#28 CP-050086 185 Incorrect Implementation of CR172 6.6.1 6.7.0 Apr 2005 CT#28 CP-050086 185 Incorrect Implementation of CR172 6.6.1 6.7.0 Apr 2005 CT#28 CP-050086 185 Incorrect Implementation of SIP-Authentication-Context 6.6.1 6.7.0 Apr 2005 CT#28 CP-050086 192 Syntax correction for XML 6.6.1 6.7.0 Apr 2005 CT#29 CP-050422 196 Authentication Registration with synchronization failure, Data 6.5.0 Apr 2005 CT#29 CP-050440 202 Private Identifies on the Cx 6.7.0 6.8.0 Apr 2005 CT#29 CP-050440 202 Private Identifies on the Cx 6.7.0 6.8.0 Apr 2005 CT#29 CP-050442 208 Bahaviour of the Implicit Registration Set for the Unregistered state 6.7.0 6.8.0 Apr 2005 CT#29 CP-050442 208 Bahaviour of the Implicit Registration Set for the Unregistered state 6.7.0 6.8.0 Apr 2005 CT#29 CP-050249 201 Corrections to UAR and LHR for shared public Identities 6.7.0 6.8.0 Apr 2005 CT#29 CP-050249 201 Corrections to UAR and LHR for shared public Identities 6.7.0 6.8.0 Apr 2005 CT#29 CP-050249 201 Corrections to UAR and LHR for shared public Identities 6.7.0 6.8.0 Apr 2005 CT#29 CP-05024								
Mar 2005 CN#27 NP-050030 166 - Avoiding undesired deregistration 6.5.0 6.5.0 6.6.0 Mar 2005 CN#27 NP-050037 170 3 Clarification of behaviour for Shared Public User Identities 6.5.0 6.6.0 Mar 2005 CN#27 NP-050037 172 - Distribution of Cipher Key and Integrity Key 6.5.0 6.6.0 Apr 2005 CT#28 CP-050066 181 - TEL-URI reference correction 6.6.1 6.7.0 Jun 2005 CT#28 CP-050066 183 - TEL-URI reference correction 6.6.1 6.7.0 Jun 2005 CT#28 CP-050086 183 - Clarification on Server Capabilities 6.6.1 6.7.0 Jun 2005 CT#28 CP-050081 188 1 Clarification of the content of SIP-Authentication-Context 6.6.1 6.7.0 Jun 2005 CT#28 CP-050081 188 1 Clarification of the content of SIP-Authentication-Context 6.6.1 6.7.0 Sep 2005 CT#29 CP-050022 <td></td> <td></td> <td></td> <td></td> <td></td> <td></td> <td></td> <td></td>								
Mar 2005 CN#27 NP-050030 166 - Avoiding undesired deregistration 6.5.0 6.5.0 6.6.0 Mar 2005 CN#27 NP-050037 170 3 Clarification of behaviour for Shared Public User Identities 6.5.0 6.6.0 Mar 2005 CN#27 NP-050037 172 - Distribution of Cipher Key and Integrity Key 6.5.0 6.6.0 Apr 2005 CT#28 CP-050066 181 - TEL-URI reference correction 6.6.1 6.7.0 Jun 2005 CT#28 CP-050066 183 - TEL-URI reference correction 6.6.1 6.7.0 Jun 2005 CT#28 CP-050086 183 - Clarification on Server Capabilities 6.6.1 6.7.0 Jun 2005 CT#28 CP-050081 188 1 Clarification of the content of SIP-Authentication-Context 6.6.1 6.7.0 Jun 2005 CT#28 CP-050081 188 1 Clarification of the content of SIP-Authentication-Context 6.6.1 6.7.0 Sep 2005 CT#29 CP-050022 <td>Dec 2004</td> <td>CN#26</td> <td>NP-040523</td> <td>159</td> <td>2</td> <td></td> <td>6.4.0</td> <td>6.5.0</td>	Dec 2004	CN#26	NP-040523	159	2		6.4.0	6.5.0
Mar 2005 CN#27 NP-050030 168 1 Correction to authentication procedures in not registered case 6.50 6.6.0 Mar 2005 CN#27 NP-050037 172 - Distribution of Cipher Key and Integrity Key 6.50 6.60 Apr 2005 CR#27 NP-050037 172 - Distribution of Cipher Key and Integrity Key 6.60 6.61 Jun 2005 CT#28 CP-050086 181 - Tat Jun 201 6.61 6.70 Jun 2005 CT#28 CP-050086 181 - TEL-URI reference correction 6.61 6.70 Jun 2005 CT#28 CP-050086 185 - Incorrect Implementation of SIP-Authentication-Context 6.61 6.70 Jun 2005 CT#28 CP-050086 192 - Syntax correction for XML 6.61 6.70 Sep 2005 CT#29 CP-050442 196 - Authentication Registration with synchronization failure, Data requested from HSS 6.70 6.80 Sep 2005 CT#29 CP-050440 202 <td< td=""><td>Mar 2005</td><td></td><td></td><td>166</td><td>-</td><td></td><td>6.5.0</td><td></td></td<>	Mar 2005			166	-		6.5.0	
Mar 2005 CN#27 NP-050037 170 3 Clarification of behaviour for Shared Public User Identities 6.5.0 6.6.0								
Mar 2005 CN#27 NP-050037 172 Distribution of Cipher Key and Integrity Key 6.5.0 6.6.0 6.6.1						i ü		
Apr 2005								
Jun 2005		CN#27	NP-050037	1/2	-			
Jun 2005	Apr 2005					Editorial correction on figure figure A.4.1.1 and on clauses: 6.1.4.1,	6.6.0	6.6.1
Jun 2005						6.2.2, B.2.1 and 6.2.1.1		
Jun 2005	Jun 2005	CT#28	CP-050086	181	-		6.6.1	6.7.0
Jun 2005					_			
Jun 2005								
Jun 2005					-			
Sep 2005 CT#29 CP-050422 196 - Authentication Registration with synchronization failure, Data requested from HSS 6.7.0 6.8.0 Sep 2005 CT#29 CP-050296 200 Correction to XML Schema for SharedIFCSet 6.7.0 6.8.0 Sep 2005 CT#29 CP-050248 202 2 Private identities on the Cx 6.7.0 6.8.0 Sep 2005 CT#29 CP-050282 204 1 Charging-Information correction 6.7.0 6.8.0 Sep 2005 CT#29 CP-050296 207 1 Corrections to UAR and LIR for shared public identities 6.7.0 6.8.0 Sep 2005 CT#29 CP-050296 201 1 Behaviour of the Implicit Registration Set for the Unregistered state 6 6.7.0 6.8.0 Sep 2005 CT#29 CP-050296 211 - PSI Activation 6.7.0 6.8.0 Sep 2005 CT#29 CP-050296 216 - Error code clean up 6.7.0 6.8.0 Sep 2005 CT#29 CP-050296 216 - Error code	Jun 2005				1	Clarification of the content of SIP-Authentication-Context	6.6.1	
requested from HSS	Jun 2005	CT#28	CP-050086	192	-	Syntax correction for XML	6.6.1	6.7.0
requested from HSS	Sep 2005	CT#29	CP-050422	196		Authentication Registration with synchronization failure. Data	6.7.0	6.8.0
Sep 2005								
Sep 2005 CT#29 CP-050440 202 2 Private identities on the Cx 6.7.0 6.8.0 Sep 2005 CT#29 CP-050282 204 1 Charging-Information correction 6.7.0 6.8.0 Sep 2005 CT#29 CP-050296 207 1 Corrections to UAR and LIR for shared public identities 6.7.0 6.8.0 Sep 2005 CT#29 CP-050296 210 - Change of stage 2 reference from Release 5 to Release 6 6.7.0 6.8.0 Sep 2005 CT#29 CP-050296 211 - Change of stage 2 reference from Release 5 to Release 6 6.7.0 6.8.0 Sep 2005 CT#29 CP-050294 211 - Change of stage 2 reference from Release 5 to Release 6 6.7.0 6.8.0 Sep 2005 CT#29 CP-050294 211 - Error code clean up 6.7.0 6.8.0 Sep 2005 CT#29 CP-050296 217 1 Clarification of User Profile update 6.7.0 6.8.0 Sep 2005 CT#30 CP-050604 198	Son 2005	CT#20	CD 050206	200			670	680
Sep 2005 CT#29 CP-050282 204 1 Charging-Information correction 6.7.0 6.8.0 Sep 2005 CT#29 CP-050292 207 1 Corrections to UAR and LIR for shared public identities 6.7.0 6.8.0 Sep 2005 CT#29 CP-050422 208 1 Behaviour of the Implicit Registration Set for the Unregistered state 6.7.0 6.8.0 Sep 2005 CT#29 CP-050294 211 - Change of stage 2 reference from Release 5 to Release 6 6.7.0 6.8.0 Sep 2005 CT#29 CP-050294 211 - PSI Activation 6.7.0 6.8.0 Sep 2005 CT#29 CP-050296 216 - Error code clean up 6.7.0 6.8.0 Sep 2005 CT#30 CP-050296 217 1 Clarification of User Profile update 6.7.0 6.8.0 Sep 2005 CT#30 CP-050604 198 5 XML syntax correction 6.8.0 6.9.0 Dec 2005 CT#30 CP-050601 220 1 PSI impacts on the Cx Interface 6.8.0 6.9.0 Dec 2005					_			
Sep 2005 CT#29 CP-050296 207 1 Corrections to UAR and LIR for shared public identities 6.7.0 6.8.0 Sep 2005 CT#29 CP-050242 208 1 Behaviour of the Implicit Registration Set for the Unregistered state 6.7.0 6.8.0 Sep 2005 CT#29 CP-050294 211 - PSI Activation 6.7.0 6.8.0 Sep 2005 CT#29 CP-050297 213 2 Removal of redundant restrictions for one Public User Identity in SAR 6.7.0 6.8.0 Sep 2005 CT#29 CP-050296 216 - Error code clean up 6.7.0 6.8.0 Sep 2005 CT#29 CP-050296 217 1 Clarification of User Profile update 6.7.0 6.8.0 Sep 2005 CT#30 CP-050604 198 5 XML syntax correction 6.8.0 6.9.0 Dec 2005 CT#30 CP-050611 220 1 PSI impacts on the Cx Interface 6.8.0 6.8.0 6.9.0 Dec 2005 CT#30 CP-050611 221 <								
Sep 2005 CT#29 CP-050422 208 1 Behaviour of the Implicit Registration Set for the Unregistered state 6.7.0 6.8.0 Sep 2005 CT#29 CP-050294 210 - Change of stage 2 reference from Release 5 to Release 6 6.7.0 6.8.0 Sep 2005 CT#29 CP-050271 213 2 Removal of redundant restrictions for one Public User Identity in SAR 6.7.0 6.8.0 Sep 2005 CT#29 CP-050296 216 - Error code clean up 6.7.0 6.8.0 Sep 2005 CT#29 CP-050296 217 1 Clarification of User Profile update 6.7.0 6.8.0 Dec 2005 CT#30 CP-050601 122 1 PSI impacts on the Cx Interface 6.8.0 6.9.0 Dec 2005 CT#30 CP-050611 221 3 Routing for PSIs Matching a Wildcarded PSI 6.8.0 6.9.0 Dec 2005 CT#30 CP-050605 232 2 Removal of overhead in Private Identities handling in RTR 6.8.0 6.9.0 Dec 2005 CT#30 CP-0				204	1	0 0		6.8.0
Sep 2005 CT#29 CP-050294 210 - Change of stage 2 reference from Release 5 to Release 6 6.7.0 6.8.0 Sep 2005 CT#29 CP-050294 211 - PSI Activation 6.7.0 6.8.0 Sep 2005 CT#29 CP-050296 216 - Error code clean up 6.7.0 6.8.0 Sep 2005 CT#29 CP-050296 217 1 Clarification of User Profile update 6.7.0 6.8.0 Dec 2005 CT#30 CP-050604 198 5 XML syntax correction 6.8.0 6.9.0 Dec 2005 CT#30 CP-050601 220 1 PSI impacts on the Cx Interface 6.8.0 6.9.0 Dec 2005 CT#30 CP-050601 220 1 PSI impacts on the Cx Interface 6.8.0 6.8.0 6.9.0 Dec 2005 CT#30 CP-050601 221 3 Routing for PSIs Matching a Wildcarded PSI 6.8.0 6.9.0 Dec 2005 CT#30 CP-050605 232 2 Use-Data description corrections	Sep 2005	CT#29	CP-050296	207	1	Corrections to UAR and LIR for shared public identities	6.7.0	6.8.0
Sep 2005 CT#29 CP-050294 210 - Change of stage 2 reference from Release 5 to Release 6 6.7.0 6.8.0 Sep 2005 CT#29 CP-050294 211 - PSI Activation 6.7.0 6.8.0 Sep 2005 CT#29 CP-050296 216 - Error code clean up 6.7.0 6.8.0 Sep 2005 CT#29 CP-050296 217 1 Clarification of User Profile update 6.7.0 6.8.0 Dec 2005 CT#30 CP-050604 198 5 XML syntax correction 6.8.0 6.9.0 Dec 2005 CT#30 CP-050601 220 1 PSI impacts on the Cx Interface 6.8.0 6.9.0 Dec 2005 CT#30 CP-050601 220 1 PSI impacts on the Cx Interface 6.8.0 6.8.0 6.9.0 Dec 2005 CT#30 CP-050601 221 3 Routing for PSIs Matching a Wildcarded PSI 6.8.0 6.9.0 Dec 2005 CT#30 CP-050605 232 2 Use-Data description corrections	Sep 2005	CT#29	CP-050422	208	1	Behaviour of the Implicit Registration Set for the Unregistered state	6.7.0	6.8.0
Sep 2005 CT#29 CP-050294 211 - PSI Activation 6.7.0 6.8.0 Sep 2005 CT#29 CP-050271 213 2 Removal of redundant restrictions for one Public User Identity in SAR 6.7.0 6.8.0 Sep 2005 CT#29 CP-050296 216 - Error code clean up 6.7.0 6.8.0 Sep 2005 CT#29 CP-050296 217 1 Clarification of User Profile update 6.7.0 6.8.0 Dec 2005 CT#30 CP-050601 198 5 XML syntax correction 6.8.0 6.9.0 Dec 2005 CT#30 CP-050611 220 1 PSI impacts on the Cx Interface 6.8.0 6.9.0 Dec 2005 CT#30 CP-050611 221 3 Routing for PSIs Matching a Wildcarded PSI 6.8.0 6.9.0 Dec 2005 CT#30 CP-050601 222 2 Removal of overhead in Private Identities handling in RTR 6.8.0 6.9.0 Dec 2005 CT#30 CP-050605 232 2 S-CSCF assignment checking					-			
Sep 2005 CT#29 CP-050271 213 2 Removal of redundant restrictions for one Public User Identity in SAR 6.7.0 6.8.0 Sep 2005 CT#29 CP-050296 216 - Error code clean up 6.7.0 6.8.0 Sep 2005 CT#29 CP-050296 217 1 Clarification of User Profile update 6.7.0 6.8.0 Dec 2005 CT#30 CP-050604 198 5 XML syntax correction 6.8.0 6.9.0 Dec 2005 CT#30 CP-050611 220 1 PSI impacts on the Cx Interface 6.8.0 6.9.0 Dec 2005 CT#30 CP-050611 221 3 Routing for PSIs Matching a Wildcarded PSI 6.8.0 6.9.0 Dec 2005 CT#30 CP-050601 222 2 Removal of overhead in Private Identities handling in RTR 6.8.0 6.9.0 Dec 2005 CT#30 CP-050605 232 2 Use-Data description corrections 6.8.0 6.9.0 Dec 2005 CT#30 CP-050605 236 4 RTR correction 6.8.0								
SAR								
Sep 2005 CT#29 CP-050296 216 - Error code clean up 6.7.0 6.8.0 Sep 2005 CT#29 CP-050296 217 1 Clarification of User Profile update 6.7.0 6.8.0 Dec 2005 CT#30 CP-050604 198 5 XML syntax correction 6.8.0 6.9.0 Dec 2005 CT#30 CP-0506011 220 1 PSI impacts on the Cx Interface 6.8.0 6.9.0 Dec 2005 CT#30 CP-050611 221 3 Routing for PSIs Matching a Wildcarded PSI 6.8.0 6.9.0 Dec 2005 CT#30 CP-050601 222 2 Removal of overhead in Private Identities handling in RTR 6.8.0 6.9.0 Dec 2005 CT#30 CP-050605 222 2 Use-Data description corrections 6.8.0 6.9.0 Dec 2005 CT#30 CP-050605 232 2 S-CSCF assignment checking for notregistered state 6.8.0 6.9.0 Dec 2005 CT#30 CP-0506015 238 1 PPR correction	Sep 2005	C1#29	CP-050271	213	2		6.7.0	6.8.0
Sep 2005 CT#29 CP-050296 217 1 Clarification of User Profile update 6.7.0 6.8.0 Dec 2005 CT#30 CP-050604 198 5 XML syntax correction 6.8.0 6.9.0 Dec 2005 CT#30 CP-050611 220 1 PSI impacts on the Cx Interface 6.8.0 6.9.0 Dec 2005 CT#30 CP-050611 221 3 Routing for PSIs Matching a Wildcarded PSI 6.8.0 6.9.0 Dec 2005 CT#30 CP-050605 229 2 Use-Data description corrections 6.8.0 6.9.0 Dec 2005 CT#30 CP-050605 232 2 S-CSCF assignment checking for notregistered state 6.8.0 6.9.0 Dec 2005 CT#30 CP-050605 236 4 RTR correction 6.8.0 6.9.0 Dec 2005 CT#30 CP-0506011 239 1 Private User Id in RTR 6.8.0 6.9.0 Dec 2005 CT#30 CP-050611 239 1 Private User Id in RTR 6.8.0 6.9								
Sep 2005 CT#29 CP-050296 217 1 Clarification of User Profile update 6.7.0 6.8.0 Dec 2005 CT#30 CP-050604 198 5 XML syntax correction 6.8.0 6.9.0 Dec 2005 CT#30 CP-050611 220 1 PSI impacts on the Cx Interface 6.8.0 6.9.0 Dec 2005 CT#30 CP-050611 221 3 Routing for PSIs Matching a Wildcarded PSI 6.8.0 6.9.0 Dec 2005 CT#30 CP-050605 229 2 Use-Data description corrections 6.8.0 6.9.0 Dec 2005 CT#30 CP-050605 232 2 S-CSCF assignment checking for notregistered state 6.8.0 6.9.0 Dec 2005 CT#30 CP-050605 236 4 RTR correction 6.8.0 6.9.0 Dec 2005 CT#30 CP-0506011 239 1 Private User Id in RTR 6.8.0 6.9.0 Dec 2005 CT#30 CP-050611 239 1 Private User Id in RTR 6.8.0 6.9	Sep 2005	CT#29	CP-050296	216	-	Error code clean up	6.7.0	6.8.0
Dec 2005 CT#30 CP-050604 198 5 XML syntax correction 6.8.0 6.9.0 Dec 2005 CT#30 CP-050611 220 1 PSI impacts on the Cx Interface 6.8.0 6.9.0 Dec 2005 CT#30 CP-050611 221 3 Routing for PSIs Matching a Wildcarded PSI 6.8.0 6.9.0 Dec 2005 CT#30 CP-050605 229 2 Removal of overhead in Private Identities handling in RTR 6.8.0 6.9.0 Dec 2005 CT#30 CP-050605 229 2 Use-Data description corrections 6.8.0 6.9.0 Dec 2005 CT#30 CP-050605 232 2 S-CSCF assignment checking for notregistered state 6.8.0 6.9.0 Dec 2005 CT#30 CP-050605 238 1 PPR correction 6.8.0 6.9.0 Dec 2005 CT#30 CP-0506011 239 1 Private User Id in RTR 6.8.0 6.9.0 Dec 2005 CT#30 CP-050611 246 1 Server capabilities associations with feature		CT#29			1	'	6.7.0	
Dec 2005 CT#30 CP-050611 220 1 PSI impacts on the Cx Interface 6.8.0 6.9.0 Dec 2005 CT#30 CP-050611 221 3 Routing for PSIs Matching a Wildcarded PSI 6.8.0 6.9.0 Dec 2005 CT#30 CP-050611 222 2 Removal of overhead in Private Identities handling in RTR 6.8.0 6.9.0 Dec 2005 CT#30 CP-050605 229 2 Use-Data description corrections 6.8.0 6.9.0 Dec 2005 CT#30 CP-050605 232 2 S-CSCF assignment checking for notregistered state 6.8.0 6.9.0 Dec 2005 CT#30 CP-050605 238 4 RTR correction 6.8.0 6.9.0 Dec 2005 CT#30 CP-050601 238 1 PPR correction 6.8.0 6.8.0 6.9.0 Dec 2005 CT#30 CP-050611 239 1 Private User Id in RTR 6.8.0 6.8.0 6.9.0 Dec 2005 CT#30 CP-050611 249 1 Server								
Dec 2005 CT#30 CP-050611 221 3 Routing for PSIs Matching a Wildcarded PSI 6.8.0 6.9.0 Dec 2005 CT#30 CP-050611 222 2 Removal of overhead in Private Identities handling in RTR 6.8.0 6.9.0 Dec 2005 CT#30 CP-050605 229 2 Use-Data description corrections 6.8.0 6.9.0 Dec 2005 CT#30 CP-050605 232 2 S-CSCF assignment checking for notregistered state 6.8.0 6.9.0 Dec 2005 CT#30 CP-050605 238 1 PPR correction 6.8.0 6.9.0 Dec 2005 CT#30 CP-050601 239 1 Private User Id in RTR 6.8.0 6.9.0 Dec 2005 CT#30 CP-050611 239 1 Private User Id in RTR 6.8.0 6.9.0 Dec 2005 CT#30 CP-050611 246 1 Server capabilities associations with features 6.8.0 6.9.0 Mar 2006 CT#31 CP-060084 0243 1 SPT for mobile orig unregiste								
Dec 2005 CT#30 CP-050611 222 2 Removal of overhead in Private Identities handling in RTR 6.8.0 6.9.0 Dec 2005 CT#30 CP-050605 229 2 Use-Data description corrections 6.8.0 6.9.0 Dec 2005 CT#30 CP-050605 232 2 S-CSCF assignment checking for notregistered state 6.8.0 6.9.0 Dec 2005 CT#30 CP-050605 236 4 RTR correction 6.8.0 6.9.0 Dec 2005 CT#30 CP-0506011 239 1 PPR correction 6.8.0 6.9.0 Dec 2005 CT#30 CP-050611 239 1 Private User Id in RTR 6.8.0 6.9.0 Dec 2005 CT#30 CP-050611 246 1 Server capabilities associations with features 6.8.0 6.9.0 Dec 2005 CT#30 CP-050611 246 1 Server capabilities associations with features 6.8.0 6.9.0 Mar 2006 CT#31 CP-060084 0243 1 SPT for mobile orig unregistered								
Dec 2005 CT#30 CP-050605 229 2 Use-Data description corrections 6.8.0 6.9.0 Dec 2005 CT#30 CP-050605 232 2 S-CSCF assignment checking for notregistered state 6.8.0 6.9.0 Dec 2005 CT#30 CP-050605 238 1 PPR correction 6.8.0 6.9.0 Dec 2005 CT#30 CP-050601 239 1 Private User Id in RTR 6.8.0 6.9.0 Dec 2005 CT#30 CP-050611 239 1 Private User Id in RTR 6.8.0 6.9.0 Dec 2005 CT#30 CP-050611 246 1 Server capabilities associations with features 6.8.0 6.9.0 Dec 2005 CT#30 CP-050011 246 1 Server capabilities associations with features 6.8.0 6.9.0 Dec 2005 CT#31 CP-060084 0243 1 SPT for mobile orig unregistered 7.0.0 7.0.0 7.1.0 Mar 2006 CT#31 CP-060159 0247 2 Removal of the terms Mobil								
Dec 2005 CT#30 CP-050605 232 2 S-CSCF assignment checking for notregistered state 6.8.0 6.9.0 Dec 2005 CT#30 CP-050605 236 4 RTR correction 6.8.0 6.9.0 Dec 2005 CT#30 CP-050605 238 1 PPR correction 6.8.0 6.9.0 Dec 2005 CT#30 CP-050611 239 1 Private User Id in RTR 6.8.0 6.9.0 Dec 2005 CT#30 CP-050611 246 1 Server capabilities associations with features 6.8.0 6.9.0 Dec 2005 CT#30 CP-050611 246 1 Server capabilities associations with features 6.8.0 6.9.0 Dec 2005 CT#30 CP-050611 246 1 Server capabilities associations with features 6.8.0 6.9.0 Mar 2006 CT#31 CP-060084 0243 1 SPT for mobile orig unregistered 7.0.0 7.1.0 Mar 2006 CT#31 CP-060154 0254 - Alignment of Annex E with .xsd file								
Dec 2005 CT#30 CP-050605 232 2 S-CSCF assignment checking for notregistered state 6.8.0 6.9.0 Dec 2005 CT#30 CP-050605 236 4 RTR correction 6.8.0 6.9.0 Dec 2005 CT#30 CP-050605 238 1 PPR correction 6.8.0 6.9.0 Dec 2005 CT#30 CP-050611 239 1 Private User Id in RTR 6.8.0 6.9.0 Dec 2005 CT#30 CP-050611 246 1 Server capabilities associations with features 6.8.0 6.9.0 Dec 2005 CT#30 CP-050611 246 1 Server capabilities associations with features 6.8.0 6.9.0 Dec 2005 CT#30 CP-050611 246 1 Server capabilities associations with features 6.8.0 6.9.0 Mar 2006 CT#31 CP-060084 0243 1 SPT for mobile orig unregistered 7.0.0 7.1.0 Mar 2006 CT#31 CP-060154 0254 - Alignment of Annex E with .xsd file	Dec 2005	CT#30	CP-050605	229	2	Use-Data description corrections	6.8.0	6.9.0
Dec 2005 CT#30 CP-050605 236 4 RTR correction 6.8.0 6.9.0 Dec 2005 CT#30 CP-050605 238 1 PPR correction 6.8.0 6.9.0 Dec 2005 CT#30 CP-050611 239 1 Private User Id in RTR 6.8.0 6.9.0 Dec 2005 CT#30 CP-050611 246 1 Server capabilities associations with features 6.8.0 6.9.0 Dec 2005 CT#30 CP-050611 246 1 Server capabilities associations with features 6.8.0 6.9.0 Mar 2006 CT#31 CP-060084 0243 1 SPT for mobile orig unregistered 7.0.0 7.1.0 Mar 2006 CT#31 CP-060159 0247 2 Removal of the terms Mobile Originated and Mobile Terminated 7.0.0 7.1.0 Mar 2006 CT#31 CP-060154 0254 - Alignment of Annex E with .xsd file 7.0.0 7.1.0 Mar 2006 CT#31 CP-060154 0256 - Incorrect implementation of CR 0198					2			
Dec 2005 CT#30 CP-050605 238 1 PPR correction 6.8.0 6.9.0 Dec 2005 CT#30 CP-050611 239 1 Private User Id in RTR 6.8.0 6.9.0 Dec 2005 CT#30 CP-050611 246 1 Server capabilities associations with features 6.8.0 6.9.0 Dec 2005 CT#30 CP-060084 0243 1 SPT for mobile orig unregistered 7.0.0 7.1.0 Mar 2006 CT#31 CP-060159 0247 2 Removal of the terms Mobile Originated and Mobile Terminated 7.0.0 7.1.0 Mar 2006 CT#31 CP-060154 0254 - Alignment of Annex E with .xsd file 7.0.0 7.1.0 Mar 2006 CT#31 CP-060154 0256 - Incorrect implementation of CR 0198 7.0.0 7.1.0 Mar 2006 CT#31 CP-060065 0260 2 Handling of unknown errors 7.0.0 7.1.0 Mar 2006 CT#31 CP-060154 0263 2 Private User ID in PPR and RTR								
Dec 2005 CT#30 CP-050611 239 1 Private User Id in RTR 6.8.0 6.9.0 Dec 2005 CT#30 CP-050611 246 1 Server capabilities associations with features 6.8.0 6.9.0 Dec 2005 CT#30 Rel-7 version was created because of ETSI TISPAN references. 6.9.0 7.0.0 Mar 2006 CT#31 CP-060084 0243 1 SPT for mobile orig unregistered 7.0.0 7.1.0 Mar 2006 CT#31 CP-060159 0247 2 Removal of the terms Mobile Originated and Mobile Terminated 7.0.0 7.1.0 Mar 2006 CT#31 CP-060154 0254 - Alignment of Annex E with .xsd file 7.0.0 7.1.0 Mar 2006 CT#31 CP-060154 0256 - Incorrect implementation of CR 0198 7.0.0 7.1.0 Mar 2006 CT#31 CP-060065 0260 2 Handling of unknown errors 7.0.0 7.1.0 Mar 2006 CT#31 CP-060154 0263 2 Private User ID in PPR and RTR 7.0.0								
Dec 2005 CT#30 CP-050611 246 1 Server capabilities associations with features 6.8.0 6.9.0 Dec 2005 CT#30 Rel-7 version was created because of ETSI TISPAN references. 6.9.0 7.0.0 Mar 2006 CT#31 CP-060084 0243 1 SPT for mobile orig unregistered 7.0.0 7.1.0 Mar 2006 CT#31 CP-060159 0247 2 Removal of the terms Mobile Originated and Mobile Terminated 7.0.0 7.1.0 Mar 2006 CT#31 CP-060154 0254 - Alignment of Annex E with .xsd file 7.0.0 7.1.0 Mar 2006 CT#31 CP-060154 0256 - Incorrect implementation of CR 0198 7.0.0 7.1.0 Mar 2006 CT#31 CP-060065 0260 2 Handling of unknown errors 7.0.0 7.1.0 Mar 2006 CT#31 CP-060154 0263 2 Private User ID in PPR and RTR 7.0.0 7.1.0 Mar 2006 CT#31 CP-060065 0269 - Message flow correction 7.0.0								
Dec 2005 CT#30 Rel-7 version was created because of ETSI TISPAN references. 6.9.0 7.0.0 Mar 2006 CT#31 CP-060084 0243 1 SPT for mobile orig unregistered 7.0.0 7.1.0 Mar 2006 CT#31 CP-060159 0247 2 Removal of the terms Mobile Originated and Mobile Terminated 7.0.0 7.1.0 Mar 2006 CT#31 CP-060154 0254 - Alignment of Annex E with .xsd file 7.0.0 7.1.0 Mar 2006 CT#31 CP-060154 0256 - Incorrect implementation of CR 0198 7.0.0 7.1.0 Mar 2006 CT#31 CP-060065 0260 2 Handling of unknown errors 7.0.0 7.1.0 Mar 2006 CT#31 CP-060154 0263 2 Private User ID in PPR and RTR 7.0.0 7.1.0 Mar 2006 CT#31 CP-060065 0269 - Message flow correction 7.0.0 7.1.0 Mar 2006 CT#31 CP-060065 0274 - Default public-id and PPR 7.0.0 7.1.0 </td <td></td> <td></td> <td></td> <td></td> <td></td> <td>Private User Id in RTR</td> <td></td> <td></td>						Private User Id in RTR		
Dec 2005 CT#30 Rel-7 version was created because of ETSI TISPAN references. 6.9.0 7.0.0 Mar 2006 CT#31 CP-060084 0243 1 SPT for mobile orig unregistered 7.0.0 7.1.0 Mar 2006 CT#31 CP-060159 0247 2 Removal of the terms Mobile Originated and Mobile Terminated 7.0.0 7.1.0 Mar 2006 CT#31 CP-060154 0254 - Alignment of Annex E with .xsd file 7.0.0 7.1.0 Mar 2006 CT#31 CP-060154 0256 - Incorrect implementation of CR 0198 7.0.0 7.1.0 Mar 2006 CT#31 CP-060065 0260 2 Handling of unknown errors 7.0.0 7.1.0 Mar 2006 CT#31 CP-060154 0263 2 Private User ID in PPR and RTR 7.0.0 7.1.0 Mar 2006 CT#31 CP-060065 0269 - Message flow correction 7.0.0 7.1.0 Mar 2006 CT#31 CP-060065 0274 - Default public-id and PPR 7.0.0 7.1.0 </td <td></td> <td></td> <td>CP-050611</td> <td>246</td> <td>1</td> <td>Server capabilities associations with features</td> <td></td> <td>6.9.0</td>			CP-050611	246	1	Server capabilities associations with features		6.9.0
Mar 2006 CT#31 CP-060084 0243 1 SPT for mobile orig unregistered 7.0.0 7.1.0 Mar 2006 CT#31 CP-060159 0247 2 Removal of the terms Mobile Originated and Mobile Terminated 7.0.0 7.1.0 Mar 2006 CT#31 CP-060154 0254 - Alignment of Annex E with .xsd file 7.0.0 7.1.0 Mar 2006 CT#31 CP-060154 0256 - Incorrect implementation of CR 0198 7.0.0 7.1.0 Mar 2006 CT#31 CP-060065 0260 2 Handling of unknown errors 7.0.0 7.1.0 Mar 2006 CT#31 CP-060154 0263 2 Private User ID in PPR and RTR 7.0.0 7.1.0 Mar 2006 CT#31 CP-060065 0269 - Message flow correction 7.0.0 7.1.0 Mar 2006 CT#31 CP-060065 0274 - Default public-id and PPR 7.0.0 7.1.0 Jun 2006 CT#32 CP-060308 0290 3 Correction of the normative text in the							6.9.0	
Mar 2006 CT#31 CP-060159 0247 2 Removal of the terms Mobile Originated and Mobile Terminated 7.0.0 7.1.0 Mar 2006 CT#31 CP-060154 0254 - Alignment of Annex E with .xsd file 7.0.0 7.1.0 Mar 2006 CT#31 CP-060154 0256 - Incorrect implementation of CR 0198 7.0.0 7.1.0 Mar 2006 CT#31 CP-060065 0260 2 Handling of unknown errors 7.0.0 7.1.0 Mar 2006 CT#31 CP-060154 0263 2 Private User ID in PPR and RTR 7.0.0 7.1.0 Mar 2006 CT#31 CP-060065 0269 - Message flow correction 7.0.0 7.1.0 Mar 2006 CT#31 CP-060065 0274 - Default public-id and PPR 7.0.0 7.1.0 Jun 2006 CT#32 CP-060302 0285 - S-CSCF reselection removal 7.1.0 7.2.0 Jun 2006 CT#32 CP-060308 0290 3 Correction of the normative text in the table			CP-060084	0243	1			
Mar 2006 CT#31 CP-060154 0254 - Alignment of Annex E with .xsd file 7.0.0 7.1.0 Mar 2006 CT#31 CP-060154 0256 - Incorrect implementation of CR 0198 7.0.0 7.1.0 Mar 2006 CT#31 CP-060065 0260 2 Handling of unknown errors 7.0.0 7.1.0 Mar 2006 CT#31 CP-060154 0263 2 Private User ID in PPR and RTR 7.0.0 7.1.0 Mar 2006 CT#31 CP-060065 0269 - Message flow correction 7.0.0 7.1.0 Mar 2006 CT#31 CP-060065 0274 - Default public-id and PPR 7.0.0 7.1.0 Jun 2006 CT#32 CP-060302 0285 - S-CSCF reselection removal 7.1.0 7.2.0 Jun 2006 CT#32 CP-060308 0290 3 Correction of the normative text in the table 6.7 7.1.0 7.2.0 Sep 2006 CT#33 CP-060308 0292 2 Using SiFC feature to define optional S-CSCF capabilities 7.1.0 7.2.0 Sep 2006 CT#33 CP-060308								
Mar 2006 CT#31 CP-060154 0256 - Incorrect implementation of CR 0198 7.0.0 7.1.0 Mar 2006 CT#31 CP-060065 0260 2 Handling of unknown errors 7.0.0 7.1.0 Mar 2006 CT#31 CP-060154 0263 2 Private User ID in PPR and RTR 7.0.0 7.1.0 Mar 2006 CT#31 CP-060065 0269 - Message flow correction 7.0.0 7.1.0 Mar 2006 CT#31 CP-060065 0274 - Default public-id and PPR 7.0.0 7.1.0 Jun 2006 CT#32 CP-060302 0285 - S-CSCF reselection removal 7.1.0 7.2.0 Jun 2006 CT#32 CP-060308 0290 3 Correction of the normative text in the table 6.7 7.1.0 7.2.0 Jun 2006 CT#32 CP-060308 0292 2 Using SiFC feature to define optional S-CSCF capabilities 7.1.0 7.2.0 Sep 2006 CT#33 CP-060308 0296 - S-CSCF assignment correction 7.2.0<								
Mar 2006 CT#31 CP-060065 0260 2 Handling of unknown errors 7.0.0 7.1.0 Mar 2006 CT#31 CP-060154 0263 2 Private User ID in PPR and RTR 7.0.0 7.1.0 Mar 2006 CT#31 CP-060065 0269 - Message flow correction 7.0.0 7.1.0 Mar 2006 CT#31 CP-060065 0274 - Default public-id and PPR 7.0.0 7.1.0 Jun 2006 CT#32 CP-060302 0285 - S-CSCF reselection removal 7.1.0 7.2.0 Jun 2006 CT#32 CP-060308 0290 3 Correction of the normative text in the table 6.7 7.1.0 7.2.0 Jun 2006 CT#32 CP-060308 0292 2 Using SiFC feature to define optional S-CSCF capabilities 7.1.0 7.2.0 Sep 2006 CT#33 CP-060308 0296 - S-CSCF assignment correction 7.2.0 7.3.0					-			
Mar 2006 CT#31 CP-060065 0260 2 Handling of unknown errors 7.0.0 7.1.0 Mar 2006 CT#31 CP-060154 0263 2 Private User ID in PPR and RTR 7.0.0 7.1.0 Mar 2006 CT#31 CP-060065 0269 - Message flow correction 7.0.0 7.1.0 Mar 2006 CT#31 CP-060065 0274 - Default public-id and PPR 7.0.0 7.1.0 Jun 2006 CT#32 CP-060302 0285 - S-CSCF reselection removal 7.1.0 7.2.0 Jun 2006 CT#32 CP-060308 0290 3 Correction of the normative text in the table 6.7 7.1.0 7.2.0 Jun 2006 CT#32 CP-060308 0292 2 Using SiFC feature to define optional S-CSCF capabilities 7.1.0 7.2.0 Sep 2006 CT#33 CP-060308 0296 - S-CSCF assignment correction 7.2.0 7.3.0								
Mar 2006 CT#31 CP-060154 0263 2 Private User ID in PPR and RTR 7.0.0 7.1.0 Mar 2006 CT#31 CP-060065 0269 - Message flow correction 7.0.0 7.1.0 Mar 2006 CT#31 CP-060065 0274 - Default public-id and PPR 7.0.0 7.1.0 Jun 2006 CT#32 CP-060302 0285 - S-CSCF reselection removal 7.1.0 7.2.0 Jun 2006 CT#32 CP-060308 0290 3 Correction of the normative text in the table 6.7 7.1.0 7.2.0 Jun 2006 CT#32 CP-060308 0292 2 Using SiFC feature to define optional S-CSCF capabilities 7.1.0 7.2.0 Sep 2006 CT#33 CP-060308 0296 - S-CSCF assignment correction 7.2.0 7.3.0	Mar 2006	CT#31	CP-060065	0260	2	Handling of unknown errors	7.0.0	7.1.0
Mar 2006 CT#31 CP-060065 0269 - Message flow correction 7.0.0 7.1.0 Mar 2006 CT#31 CP-060065 0274 - Default public-id and PPR 7.0.0 7.1.0 Jun 2006 CT#32 CP-060302 0285 - S-CSCF reselection removal 7.1.0 7.2.0 Jun 2006 CT#32 CP-060308 0290 3 Correction of the normative text in the table 6.7 7.1.0 7.2.0 Jun 2006 CT#32 CP-060308 0292 2 Using SiFC feature to define optional S-CSCF capabilities 7.1.0 7.2.0 Sep 2006 CT#33 CP-060308 0296 - S-CSCF assignment correction 7.2.0 7.3.0								
Mar 2006 CT#31 CP-060065 0274 - Default public-id and PPR 7.0.0 7.1.0 Jun 2006 CT#32 CP-060302 0285 - S-CSCF reselection removal 7.1.0 7.2.0 Jun 2006 CT#32 CP-060308 0290 3 Correction of the normative text in the table 6.7 7.1.0 7.2.0 Jun 2006 CT#32 CP-060308 0292 2 Using SiFC feature to define optional S-CSCF capabilities 7.1.0 7.2.0 Sep 2006 CT#33 CP-060308 0296 - S-CSCF assignment correction 7.2.0 7.3.0					-			
Jun 2006 CT#32 CP-060302 0285 - S-CSCF reselection removal 7.1.0 7.2.0 Jun 2006 CT#32 CP-060308 0290 3 Correction of the normative text in the table 6.7 7.1.0 7.2.0 Jun 2006 CT#32 CP-060308 0292 2 Using SiFC feature to define optional S-CSCF capabilities 7.1.0 7.2.0 Sep 2006 CT#33 CP-060308 0296 - S-CSCF assignment correction 7.2.0 7.3.0					-			
Jun 2006 CT#32 CP-060308 0290 3 Correction of the normative text in the table 6.7 7.1.0 7.2.0 Jun 2006 CT#32 CP-060308 0292 2 Using SiFC feature to define optional S-CSCF capabilities 7.1.0 7.2.0 Sep 2006 CT#33 CP-060308 0296 - S-CSCF assignment correction 7.2.0 7.3.0								
Jun 2006 CT#32 CP-060308 0292 2 Using SiFC feature to define optional S-CSCF capabilities 7.1.0 7.2.0 Sep 2006 CT#33 CP-060308 0296 - S-CSCF assignment correction 7.2.0 7.3.0								
Jun 2006 CT#32 CP-060308 0292 2 Using SiFC feature to define optional S-CSCF capabilities 7.1.0 7.2.0 Sep 2006 CT#33 CP-060308 0296 - S-CSCF assignment correction 7.2.0 7.3.0	Jun 2006	CT#32	CP-060308	0290	3	Correction of the normative text in the table 6.7	7.1.0	7.2.0
Sep 2006 CT#33 CP-060308 0296 - S-CSCF assignment correction 7.2.0 7.3.0					2			
Sep 2000 0.1#33 0.5-000403 0.233 - Detault Public Oset ID etitlet SIF URI Of tel URI 7.2.0 7.3.0								
	3ep 2006	U I #33	CF-000405	0299	-	Delault Fublic Oser iD either SIF OKLOFTER UKL	1.2.0	1.3.0

Sep 2006 CT#33 CP-060399 0304 1 Barring Indication for public user identity Sep 2006 CT#33 CP-060417 0306 2 Deletion of description about Authentication-Data-Item Sep 2006 CT#33 CP-060399 0313 1 Registration message flow correction Sep 2006 CT#33 CP-060417 0314 4 AS originating requests on behalf of a user Sep 2006 CT#33 CP-060416 0317 2 Allowing a Display Name to be associated with a Public Identity. Sep 2006 CT#33 CP-060417 0320 - Update of the Table 6.7 "Guidelines for S-CSCF Capabilities" Dec 2006 CT#34 CP-060553 0325 1 SDP reference correction Dec 2006 CT#34 CP-060566 0326 1 New message flow about AS originating session Dec 2006 CT#34 CP-060566 0337 1 Correction of Private Identity description in SAR Dec 2006 CT#34 CP-060566 0330 3 Correction of error code in SAA Dec 2006 CT#34 <th>7.2.0 7.2.0 7.2.0 7.2.0 7.2.0 7.2.0 7.2.0 7.3.0</th> <th>7.3.0 7.3.0 7.3.0 7.3.0 7.3.0</th>	7.2.0 7.2.0 7.2.0 7.2.0 7.2.0 7.2.0 7.2.0 7.3.0	7.3.0 7.3.0 7.3.0 7.3.0 7.3.0
Sep 2006 CT#33 CP-060399 0313 1 Registration message flow correction Sep 2006 CT#33 CP-060417 0314 4 AS originating requests on behalf of a user Sep 2006 CT#33 CP-060416 0317 2 Allowing a Display Name to be associated with a Public Identity. Sep 2006 CT#33 CP-060417 0320 - Update of the Table 6.7 "Guidelines for S-CSCF Capabilities" Dec 2006 CT#34 CP-060553 0325 1 SDP reference correction Dec 2006 CT#34 CP-060566 0326 1 New message flow about AS originating session Dec 2006 CT#34 CP-060566 0327 1 Correction of Private Identity description in SAR Dec 2006 CT#34 CP-060566 0330 3 Correction of error code in SAA Dec 2006 CT#34 CP-060566 0332 1 Clarification on use of Authentication pending flag	7.2.0 7.2.0 7.2.0 7.2.0 7.3.0	7.3.0 7.3.0 7.3.0
Sep 2006 CT#33 CP-060417 0314 4 AS originating requests on behalf of a user Sep 2006 CT#33 CP-060416 0317 2 Allowing a Display Name to be associated with a Public Identity. Sep 2006 CT#33 CP-060417 0320 - Update of the Table 6.7 "Guidelines for S-CSCF Capabilities" Dec 2006 CT#34 CP-060553 0325 1 SDP reference correction Dec 2006 CT#34 CP-060566 0326 1 New message flow about AS originating session Dec 2006 CT#34 CP-060566 0327 1 Correction of Private Identity description in SAR Dec 2006 CT#34 CP-060566 0330 3 Correction of error code in SAA Dec 2006 CT#34 CP-060566 0332 1 Clarification on use of Authentication pending flag	7.2.0 7.2.0 7.2.0 7.3.0	7.3.0 7.3.0
Sep 2006 CT#33 CP-060416 0317 2 Allowing a Display Name to be associated with a Public Identity. Sep 2006 CT#33 CP-060417 0320 - Update of the Table 6.7 "Guidelines for S-CSCF Capabilities" Dec 2006 CT#34 CP-060553 0325 1 SDP reference correction Dec 2006 CT#34 CP-060566 0326 1 New message flow about AS originating session Dec 2006 CT#34 CP-060566 0327 1 Correction of Private Identity description in SAR Dec 2006 CT#34 CP-060566 0330 3 Correction of error code in SAA Dec 2006 CT#34 CP-060566 0332 1 Clarification on use of Authentication pending flag	7.2.0 7.2.0 7.3.0	7.3.0
Sep 2006 CT#33 CP-060416 0317 2 Allowing a Display Name to be associated with a Public Identity. Sep 2006 CT#33 CP-060417 0320 - Update of the Table 6.7 "Guidelines for S-CSCF Capabilities" Dec 2006 CT#34 CP-060553 0325 1 SDP reference correction Dec 2006 CT#34 CP-060566 0326 1 New message flow about AS originating session Dec 2006 CT#34 CP-060566 0327 1 Correction of Private Identity description in SAR Dec 2006 CT#34 CP-060566 0330 3 Correction of error code in SAA Dec 2006 CT#34 CP-060566 0332 1 Clarification on use of Authentication pending flag	7.2.0 7.3.0	
Sep 2006 CT#33 CP-060417 0320 - Update of the Table 6.7 "Guidelines for S-CSCF Capabilities" Dec 2006 CT#34 CP-060553 0325 1 SDP reference correction Dec 2006 CT#34 CP-060566 0326 1 New message flow about AS originating session Dec 2006 CT#34 CP-060566 0327 1 Correction of Private Identity description in SAR Dec 2006 CT#34 CP-060566 0330 3 Correction of error code in SAA Dec 2006 CT#34 CP-060566 0332 1 Clarification on use of Authentication pending flag	7.2.0 7.3.0	
Dec 2006 CT#34 CP-060553 0325 1 SDP reference correction Dec 2006 CT#34 CP-060566 0326 1 New message flow about AS originating session Dec 2006 CT#34 CP-060566 0327 1 Correction of Private Identity description in SAR Dec 2006 CT#34 CP-060566 0330 3 Correction of error code in SAA Dec 2006 CT#34 CP-060566 0332 1 Clarification on use of Authentication pending flag	7.3.0	7.3.0
Dec 2006 CT#34 CP-060566 0326 1 New message flow about AS originating session Dec 2006 CT#34 CP-060566 0327 1 Correction of Private Identity description in SAR Dec 2006 CT#34 CP-060566 0330 3 Correction of error code in SAA Dec 2006 CT#34 CP-060566 0332 1 Clarification on use of Authentication pending flag		7.4.0
Dec 2006 CT#34 CP-060566 0327 1 Correction of Private Identity description in SAR Dec 2006 CT#34 CP-060566 0330 3 Correction of error code in SAA Dec 2006 CT#34 CP-060566 0332 1 Clarification on use of Authentication pending flag	7.3.0	7.4.0
Dec 2006 CT#34 CP-060566 0330 3 Correction of error code in SAA Dec 2006 CT#34 CP-060566 0332 1 Clarification on use of Authentication pending flag		7.4.0
Dec 2006 CT#34 CP-060566 0332 1 Clarification on use of Authentication pending flag	7.3.0	
	7.3.0	7.4.0
IDag 2006 ICT#24 ICD 060566 [0226] 2 IOntimization of bandling of Mildondon DCI-	7.3.0	7.4.0
Dec 2006 CT#34 CP-060566 0336 3 Optimization of handling of Wildcarded PSIs	7.3.0	7.4.0
Dec 2006 CT#34 CP-060555 0338 1 Wildcarded PSI as key in PPR	7.3.0	7.4.0
Dec 2006 CT#34 CP-060553 0342 1 Correction of the HSS behaviour in UAR/UAA command pair	7.3.0	7.4.0
Dec 2006 CT#34 CP-060735 0343 3 Clarification regarding URI canonicalization – 29.228	7.3.0	7.4.0
Mar 2007 CT#35 CP-070020 0346 3 Clarification of the server name in LIA	7.4.0	7.5.0
Mar 2007 CT#35 CP-070020 0350 3 User profile data synchronisation	7.4.0	7.5.0
Mar 2007	7.4.0	7.5.0
Mar 2007 CT#35 CP-070019 0353 2 Removal of roaming restrictions for Emergency Registrations	7.4.0	7.5.0
Mar 2007 CT#35 CP-070020 0354 - Definition and use of the Wildcarded PSI information element	7.4.0	7.5.0
Jun 2007 CT#36 CP-070309 0358 1 Removal of editor's note on IMS Recovery Procedures	7.5.0	7.6.0
Jun 2007 CT#36 CP-070479 0359 2 Impacts of the IMS Communication Service Identifier	7.5.0	7.6.0
Jun 2007 CT#36 CP-070309 0361 2 Clarification on LIA	7.5.0	7.6.0
Jun 2007 CT#36 CP-070309 0365 1 Adding User-Authorization-Type is absent condition to UAR	7.5.0	7.6.0
Detailed behaviour		
Jun 2007 CT#36 CP-070312 0367 - Modification to the tag RegistrationType to RegistrationType in the	7.5.0	7.6.0
Annex E		
Sep 2007 CT#37 CP-070520 0374 1 Authentication failure and timeout handling	7.6.0	7.7.0
Sep 2007 CT#37 CP-070522 0378 - Incorrect implemented CR 120r3	7.6.0	7.7.0
Sep 2007 CT#37 CP-070527 0379 - User Data Already Available	7.6.0	7.7.0
Nov 2007 CT#38 CP-070743 0388 1 Handling of USER_UNKNOWN and	7.7.0	7.8.0
NOT_SUPPORTED_USER_DATA error in PPA		
Nov 2007 CT#38 CP-070744 0392 2 Alias	7.7.0	7.8.0
Nov 2007	7.8.0	8.0.0
Mar 2008 CT#39 CP-080019 0393 1 IMS Restoration after an S-CSCF failure	8.0.0	8.1.0
Mar 2008 CT#39 CP-080022 0395 2 Update for Supporting NASS-Bundled-Authentication	8.0.0	8.1.0
Mar 2008	8.0.0	8.1.0
Mar 2008 CT#39 CP-080019 0400 1 Wildcarded Public User Identities	8.0.0	8.1.0
Jun 2008 CT#40 CP-080261 0399 3 Originating services after call forwarding	8.1.0	8.2.0
Jun 2008 CT#40 CP-080261 0406 XML example	8.1.0	8.2.0
Jun 2008 CT#40 CP-080267 0408 Emergency Registration for REGISTRATION_AND_CAPABILITIES	8.1.0	8.2.0
Jun 2008 CT#40 CP-080267 0410 Removal of restriction for barred user at Emergency Registrations	8.1.0	8.2.0
Sep 2008 CT#41 CP-080456 0413 2 Emergency Public User Identity removal	8.2.0	8.3.0
Sep 2008 CT#41 CP-080460 0420 1 Support of "Loose-Route" indication from HSS	8.2.0	8.3.0
Sep 2008 CT#41 CP-080463 0421 Cx Impacts of IMS Restoration Procedures	8.2.0	8.3.0
Sep 2008 CT#41 CP-080460 0423 2 Filter Criteria enhancement for 3 rd party REGISTER	8.2.0	8.3.0
Sep 2008 CT#41 CP-080463 0425 1 Addition of Registered Private Identities in SAA	8.2.0	8.3.0
Sep 2008 CT#41 CP-080460 0426 1 Add Assigned S-CSCF name to SAA	8.2.0	8.3.0
Dec 2008 CT#42 CP-080698 0427 2 Service Restoration for Registered IMPU	8.3.0	8.4.0
Dec 2008 CT#42 CP-080707 0431 2 Support for IMS Service Level Trace	8.3.0	8.4.0
Dec 2008	8.3.0	8.4.0
Dec 2008 CT#42 CP-080696 0433 3 Diameter Proxy Agent - an alternative User Identity to HSS	8.3.0	8.4.0
resolution mechanism		<u>L</u>
Dec 2008 CT#42 CP-080708 0434 2 S-CSCF and AS procedures with Enhanced Filter Criteria	8.3.0	8.4.0
Mar 2009 CT#43 CP-090023 0435 1 Priority Service	8.4.0	8.5.0
Mar 2009 CT#43 CP-090026 0436 1 Multiple Registrations in Registration	8.4.0	8.5.0
Mar 2009 CT#43 CP-090036 0440 2 HSS Addresses	8.4.0	8.5.0
Mar 2009	8.4.0	8.5.0
Mar 2009 CT#43 CP-090028 0442 2 Support for GPRS IMS Bundled Authentication (GIBA) in Cx	8.4.0	8.5.0
Sep 2009 CT#45 CP-090728 0447 1 Incorrect CR implementation	8.5.0	8.6.0
Dec 2009 CT#46 0452 1 Unregistered user clarification	8.6.0	8.7.0
Dec 2009 CT#46 0456 2 Session-Priority AVP	8.6.0	8.7.0
Dec 2009 CT#46 0457 2 HSS behaviour after PPA with unknown user	8.6.0	8.7.0
200 2000 OTHER OTHER 2 I TOO DONAMON AREA I TA WILLI GIRLIOWI GOE	8.6.0	8.7.0
Dec 2009 CT#46 0458 1 Check of the S-CSCE Name	8.6.0	8.7.0
Dec 2009 CT#46 0458 1 Check of the S-CSCF Name		
Dec 2009 CT#46 0460 IMPI must be sent in SAR for UE initiated requests	8.7.0	9.0.0
Dec 2009 CT#46 0460 IMPI must be sent in SAR for UE initiated requests Dec 2009 CT#46 Upgraded unchanged from Rel-8		
Dec 2009 CT#46 0460 IMPI must be sent in SAR for UE initiated requests Dec 2009 CT#46 Upgraded unchanged from Rel-8 Mar 2010 CT#47 CP-100033 0462 Default IMPU	9.0.0	9.1.0
Dec 2009 CT#46 0460 IMPI must be sent in SAR for UE initiated requests Dec 2009 CT#46 Upgraded unchanged from Rel-8 Mar 2010 CT#47 CP-100033 0462 Default IMPU Mar 2010 CT#47 CP-100031 0468 1 Wildcarded Public Identity	9.0.0 9.0.0	9.1.0
Dec 2009 CT#46 0460 IMPI must be sent in SAR for UE initiated requests Dec 2009 CT#46 Upgraded unchanged from Rel-8 Mar 2010 CT#47 CP-100033 0462 Default IMPU Mar 2010 CT#47 CP-100031 0468 1 Wildcarded Public Identity Mar 2010 CT#47 CP-100033 0470 1 Priority service attribute	9.0.0 9.0.0 9.0.0	9.1.0 9.1.0
Dec 2009 CT#46 0460 IMPI must be sent in SAR for UE initiated requests Dec 2009 CT#46 Upgraded unchanged from Rel-8 Mar 2010 CT#47 CP-100033 0462 Default IMPU Mar 2010 CT#47 CP-100031 0468 1 Wildcarded Public Identity Mar 2010 CT#47 CP-100033 0470 1 Priority service attribute Mar 2010 CT#47 CP-100033 0474 1 User-Auth-Type not checked	9.0.0 9.0.0 9.0.0 9.0.0	9.1.0 9.1.0 9.1.0
Dec 2009 CT#46 0460 IMPI must be sent in SAR for UE initiated requests Dec 2009 CT#46 Upgraded unchanged from Rel-8 Mar 2010 CT#47 CP-100033 0462 Default IMPU Mar 2010 CT#47 CP-100031 0468 1 Wildcarded Public Identity Mar 2010 CT#47 CP-100033 0470 1 Priority service attribute	9.0.0 9.0.0 9.0.0	9.1.0 9.1.0

Mar 2010	CT#47	CD 100015	0490		Conver Conchilities	0.00	0.1.0
Mar 2010	CT#47				Server Capabilities PTP for wildcarded public upon identity	9.0.0	9.1.0
Mar 2010	CT#47	CP-100031	0466		RTR for wildcarded public user identity Xml-file corrected	9.0.0	9.1.0
May 2010 Jun 2010	CT#40	CP-100412	0494	3		9.1.0 9.1.1	9.1.1 9.2.0
Jun 2010	CT#48 CT#48			3	Table not aligned with XML schema for wildcarded identities SAR with NO_ASSIGNMENT correction	9.1.1	9.2.0
Jun 2010				2	Update of IETF Reference	9.1.1	9.2.0
Sep 2010			0493	2	Wildcarded Identities handling	9.2.0	9.3.0
Sep 2010			0495		Wrong order in table for XML schema	9.2.0	9.3.0
Sep 2010			0497	2	Cx-MAR handling correction in restoration procedures	9.2.0	9.3.0
Sep 2010	CT#49	CP-100447	500	1	Ambiguity of Presence Conditions of IEs and AVP ABNF	9.2.0	9.3.0
Sep 2010		CP-100447	507	-	Correction for de-registration procedure at restoration	9.2.0	9.3.0
Sep 2010			504	2	Mandatory and optional capabilities handling	9.2.0	9.3.0
Dec 2010	CT#50				Coding of SIP-Authorization AVP and SIP-Authenticate AVP	9.3.0	9.4.0
Dec 2010			0509	1	Clarification on Alias	9.4.0	10.0.0
Mar 2011	CT#51	CP-110044		-	Originating_CDIV Session Case including in XML		10.1.0
Mar 2011	CT#51	CP-110060		5	MPS over Cx		10.1.0
Jun 2011				2	Handling of RTR for Emergency Registration		10.2.0
Jun 2011	CT#52	CP-110356		1	Emergency Restoration		10.2.0
Jun 2011	CT#52			-	Incorrect Use of Result-Code AVP	10.1.0	
Jun 2011	CT#52			1	Error in assignment type for backward compatibility scenarios		10.2.0
Jun 2011	CT#52	CP-110383		4	Reference Location over Cx interface		11.0.0
Sep 2011					Priviledged sender	11.0.0	
Sep 2011	CT#53	CP-110566		1	Public Identity in canonical form		11.1.0
Dec 2011	CT#54		0552	1	Identity in the service profile		11.2.0
Dec 2011	CT#54	CP-110781	0557	2	Providing the IMSI to the S-CSCF	11.1.0	
Dec 2011	CT#54		0553	1	Behaviour of HSS not supported IMS Restoration Procedures to	11.1.0	
					LIR		
Mar 2012	CT#55	CP-120014	0562	1	Server-Capability AVP in LIA and UAA	11.2.0	11.3.0
Mar 2012	CT#55		0566	1	Update of charging information and authentication data		11.3.0
Jun 2012	CT#56			2	Maximum Number of simultaneous registrations	11.3.0	11.4.0
Sep 2012	CT#57			1	Emergency registrations do not affect registration status		11.5.0
Sep 2012	CT#57			1	Add RequestURI parameter to SPT matching		11.5.0
Nov 2012					The specification version number in the header corrected	11.5.0	
Dec 2012	CT#58	CP-120743	0578	-	Experimental-Result-Code correction		11.6.0
Dec 2012	CT#58	CP-120743	0582	3	PSI direct routing with restoration procedures	11.5.1	11.6.0
Dec 2012	CT#58	CP-120743	0583	-	Negated Session Case	11.5.1	11.6.0
Mar 2013	CT#59	CP-130011	0593	1	Identities with emergency registration in RTR	11.6.0	11.7.0
Mar 2013	CT#59	CP-130020	0599	1	Clarification on Reference Location information	11.6.0	11.7.0
Jun 2013	CT#60	CP-130374	0600	1	Absent User-Name after S-CSCF recovery	11.7.0	11.8.0
Sep 2013	CT#61	CP-130439	0606	2	Cancellation of the old S-CSCF for IMS Subscription and IMS	11.8.0	11.9.0
					Restoration Procedures		
Sep 2013	CT#61	CP-13046§	0601	-	Correction on Emergency Registration	11.9.0	
Dec 2013			0607	5	Cx Charging Information Download		12.1.0
Jun 2014				2	Wildcarded Public Identity in SAA		12.2.0
Jun 2014		CP-140243			Diameter Overload Control Over Cx		12.2.0
Sep 2014		CP-140506		2	P-CSCF Restoration indication		12.3.0
Sep 2014	CT#65	CP-140515	0626	-	Clarification on REGISTRATION_AND_CAPABILITIES for De-	12.2.0	12.3.0
					registration		
Sep 2014	CT#65			-	Clarification on Unregistered User		12.3.0
Dec 2014	CT#66			2	HSS behaviour when P-CSCF Restoration indication is received		12.4.0
Dec 2014		CP-140790		1	Priority Consideration for Diameter Overload Control		12.4.0
Dec 2014			0632	1	Addition of IMS-AKA based on HTTP Digest AKAv2 for WebRTC		12.4.0
Mar 2015	CT#67			1	IMSI Encoding over Cx		12.5.0
Jun 2015			0633	4	RTR handling when emergency registration		12.6.0
Jun 2015	CT#68		0642	1	"Digest-AKAv1-MD5" is used as well for other Digest-AKA versions		12.6.0
Jun 2015	CT#68		0643		Confidentiality-key is mandatory		12.6.0
Jun 2015	CT#68	CP-150261	0640	-	ADMINISTRATIVE_DEREGISTRATION with P-CSCF-Restoration-	12.5.0	12.6.0
July 2010					Indication Correction of type in provious line of history table	12.6.0	10.6.4
July 2016	CT#C0	CD 450400	0647	4	Correction of typo in previous line of history table.	12.6.0	
Sep 2015		CP-150428		1	Authentication tables and IE clarifications in MAR/MAA		12.7.0
Sep 2015	CT#69 CT#69	CP-150428		- 1	Wrong CR update S-CSCF Restoration Information deletion with		12.7.0
Sep 2015	01#09	CP-150432	U044	1		12.0.1	12.7.0
Son 2015	CT#60	CD 450430	0645		SAT=UNREGISTERED_USER D_CSCE Poeteration when IMS Poeteration is supported	12 6 4	1270
Sep 2015 Dec 2015	CT#69 CT#70			2	P-CSCF Restoration when IMS Restoration is supported Allowed WAF and/or WWSF Identities		12.7.0 12.8.0
				2			
Dec 2015		CP-150750 CP-150749		1	Authentication Information IE clarification De-registration without IMPI		12.8.0 12.8.0
11100 2016		100149					
Dec 2015			OGEG	4	IMSI chango	1270	
Dec 2015	CT#70	CP-150749		1	IMSI change	12.7.0	
Dec 2015 Dec 2015	CT#70 CT#70	CP-150749 CP-150759	0658	1	Update reference to DOIC new IETF RFC	12.7.0	12.8.0
Dec 2015	CT#70	CP-150749 CP-150759	0658		Update reference to DOIC new IETF RFC HSS supports IMS subscriptions corresponding to users managed		12.8.0
Dec 2015 Dec 2015	CT#70 CT#70	CP-150749 CP-150759 CP-150775	0658 0652	1	Update reference to DOIC new IETF RFC	12.7.0 12.8.0	12.8.0

Mar 2016	CT#71	CP-160031	0661	6	Introduction of AAA-1 interface	13.0.0	13.1.0
Mar 2016	CT#71	CP-160046	0662	-	De-registration of emergency registration correction	13.0.0	13.1.0
Jun 2016	CT#72	CP-160215	0665	-	Diameter requests for priority traffic during overload control mechanism	13.1.0	13.2.0
2016-07					Correction to spec version number on cover page. Insertion of new layout change history table.	13.2.0	13.2.1
2016-12	CT#74	CP-160664	0676	-	Correction to change IETF drmp draft version to official RFC 7944	13.2.1	13.3.0
2017-01					Content of zip-file 29.228-d30 was incorrect.	13.3.0	13.3.1
2017-06	CT#76	CP-171034	0681	1	IMS Trace (ISAT) Removal of Feature from Rel-13	13.3.1	13.4.0
2017-09	CT#77	CP-172013	0685	-	Correction of DRMP Procedures	13.4.0	13.5.0

History

	Document history									
V13.0.0	March 2016	Publication								
V13.1.0	April 2016	Publication								
V13.2.1	July 2016	Publication								
V13.3.1	January 2017	Publication								
V13.4.0	July 2017	Publication								
V13.5.0	October 2017	Publication								