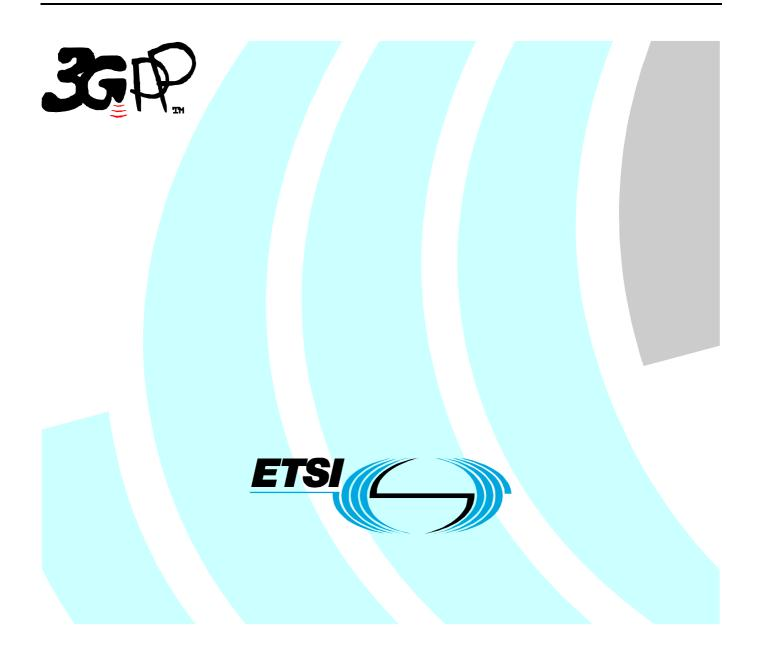
# ETSI TS 129 232 V5.14.0 (2006-03)

**Technical Specification** 

Universal Mobile Telecommunications System (UMTS); Media Gateway Controller (MGC) -Media Gateway (MGW) interface; Stage 3 (3GPP TS 29.232 version 5.14.0 Release 5)



Reference RTS/TSGC-0429232v5e0

> Keywords UMTS

#### ETSI

#### 650 Route des Lucioles F-06921 Sophia Antipolis Cedex - FRANCE

Tel.: +33 4 92 94 42 00 Fax: +33 4 93 65 47 16

Siret N° 348 623 562 00017 - NAF 742 C Association à but non lucratif enregistrée à la Sous-Préfecture de Grasse (06) N° 7803/88

#### Important notice

Individual copies of the present document can be downloaded from: http://www.etsi.org

The present document may be made available in more than one electronic version or in print. In any case of existing or perceived difference in contents between such versions, the reference version is the Portable Document Format (PDF). In case of dispute, the reference shall be the printing on ETSI printers of the PDF version kept on a specific network drive within ETSI Secretariat.

Users of the present document should be aware that the document may be subject to revision or change of status. Information on the current status of this and other ETSI documents is available at <u>http://portal.etsi.org/tb/status/status.asp</u>

If you find errors in the present document, please send your comment to one of the following services: http://portal.etsi.org/chaircor/ETSI\_support.asp

#### **Copyright Notification**

No part may be reproduced except as authorized by written permission. The copyright and the foregoing restriction extend to reproduction in all media.

> © European Telecommunications Standards Institute 2006. All rights reserved.

**DECT**<sup>TM</sup>, **PLUGTESTS**<sup>TM</sup> and **UMTS**<sup>TM</sup> are Trade Marks of ETSI registered for the benefit of its Members. **TIPHON**<sup>TM</sup> and the **TIPHON logo** are Trade Marks currently being registered by ETSI for the benefit of its Members. **3GPP**<sup>TM</sup> is a Trade Mark of ETSI registered for the benefit of its Members and of the 3GPP Organizational Partners.

# Intellectual Property Rights

IPRs essential or potentially essential to the present document may have been declared to ETSI. The information pertaining to these essential IPRs, if any, is publicly available for **ETSI members and non-members**, and can be found in ETSI SR 000 314: "Intellectual Property Rights (IPRs); Essential, or potentially Essential, IPRs notified to ETSI in respect of ETSI standards", which is available from the ETSI Secretariat. Latest updates are available on the ETSI Web server (http://webapp.etsi.org/IPR/home.asp).

Pursuant to the ETSI IPR Policy, no investigation, including IPR searches, has been carried out by ETSI. No guarantee can be given as to the existence of other IPRs not referenced in ETSI SR 000 314 (or the updates on the ETSI Web server) which are, or may be, or may become, essential to the present document.

# Foreword

This Technical Specification (TS) has been produced by ETSI 3rd Generation Partnership Project (3GPP).

The present document may refer to technical specifications or reports using their 3GPP identities, UMTS identities or GSM identities. These should be interpreted as being references to the corresponding ETSI deliverables.

The cross reference between GSM, UMTS, 3GPP and ETSI identities can be found under <u>http://webapp.etsi.org/key/queryform.asp</u>.

# Contents

Intelle	ellectual Property Rights	
Forew	Foreword	
Forew	/ord	7
1	Scope	8
2	References	8
3	Definitions, symbols and abbreviations	9
3.1	Definitions	9
3.2 3.3	Symbols Abbreviations	
4		
4 4.1	UMTS capability set Profile Identification	
4.2	Profile Registration	
5	Naming conventions	11
5.1	MGC/MGW naming conventions	
5.2	Termination names	
5.2.1 5.2.2	Termination naming convention	
6	Topology descriptor	
7	Transaction timers	
8	Transport	
	•	
9	Multiple Virtual MG.	
10	Formats and codes	13
11	Mandatory Support of SDP and H.248.1 annex C information elements	14
12	General on Packages and Transactions	15
13	BICC packages	16
13.1	Mandatory BICC packages	
13.2	Optional BICC packages	
14	H.248 standard packages	
14.1 14.1.1	Call independent H.248 transactions	
14.1.1	MGW Out of service/Maintenance Locking MGW Communication Up	
14.1.3	MGW Restoration	
14.1.4	MGW Register	.19
14.1.5	MGW Re-register	
14.1.6	(G)MSC Server Ordered Re-register	
14.1.7	(G)MSC Server Restoration	
14.1.8 14.1.9	Termination Out-of-Service	
14.1.9	Termination Restoration	
14.1.1		
14.1.1		
14.1.1	3 (G)MSC Server Out of Service	.22
14.1.14	0 0	
14.1.1	6 6	
14.2	Call related H.248 transactions	
14.2.1 14.2.2	Change Flow Direction Isolate Bearer Termination	

14.2.3	Join Bearer Termination	25
14.2.3	Establish Bearer	
14.2.4	Prepare Bearer	
	Change Through Connection	
14.2.6		
14.2.7	Activate Interworking Function	
14.2.8 14.2.8.1	Release procedures Release Bearer	
14.2.8.2	Release Termination	
14.2.8.2	Bearer Released	
14.2.9	Bearer Established	
14.2.10	Send Tone	
14.2.11	Play Announcement	
14.2.12	Send DTMF	
14.2.15	Detect DTMF	
14.2.14	Report DTMF	
14.2.15	Announcement Completed	
14.2.10	Activate Voice Processing Function	
14.2.17	Reserve Circuit	
14.2.19	Tunnel Information Up	
14.2.19	Tunnel Information Down	
14.2.20	Tone Completed	
14.2.21	Stop Announcement	
14.2.22	Stop Tone	
14.2.23	Stop DTMF Detection	
14.2.24	Stop DTMF Detection	
14.2.25	Confirm Char	
14.2.20	Modify Char	
14.2.27	Reserve Char	
14.2.28	Bearer Modified	
14.2.29	Bearer Modification Failed	
14.2.30	TFO Activation	
14.2.31	Optimal Codec and Distant List_Notify	
14.2.32	Codec Modify	
14.2.33	Distant Codec List	
14.2.34	Command Rejected	
14.2.36	Modify Bearer Characteristics	
14.2.30	Protocol Negotiation Result	
14.2.38	Rate Change	
14.2.39	Bearer Modification Support	
14.2.40	CTM report	
14.2.41	Prepare IP transport	
14.2.42	Modify IP transport address	
14.2.43	Reserve Bearer Characteristics	
14.2.44	Confirm Bearer Characteristics	
14.2.45	Emergency Call Indication	
	S packages	
15.1 Ma	andatory UMTS packages	
15.1.1	3GUP package.	
15.1.1.1	Properties	
15.1.1.2	Events	
15.1.1.3	Signals	
15.1.1.4	Statistics	
15.1.1.5	Procedures	
15.1.2	Void	
15.1.3	Void	
15.1.4	Void	
15.1.5	Void	
15.1.6	Void	
15.1.7	Void	
15.1.8	Void	
15.1.9	Void	44

15.2	Optional UMTS packages	
15.2.1	Circuit Switched Data package	
15.2.1		
15.2.1	*	
15.2.1		
15.2.1		
15.2.1		
15.2.2		
15.2.2		
15.2.2	1	
15.2.2		
15.2.2	e	
15.2.2		
15.2.3		
15.2.3	· · · · · · · · · · · · · · · · · · ·	
15.2.3		
15.2.3	- 0	
15.2.3		
15.2.3.		
15.2.4		
15.2.4	· · · · ·	
15.2.4.		
15.2.4.	- 0	
15.2.4.		
15.2.4	.5 Procedures	51
15.2.5	Enhanced Circuit Switched Data package	51
15.2.5	.1 Properties	51
15.2.5.	.2 Events	51
15.2.5.	.3 Signals	51
15.2.5.	.4 Statistics	51
15.2.5.	.5 Procedures	
15.2.6	Cellular Text telephone Modem Text Transport	
15.2.6.		
15.2.6.		
15.2.6		
15.2.6		
15.2.6		
15.2.7		
15.2.7.		
15.2.7		
15.2.7		
15.2.7	e	
15.2.7.		
15.2.7		
15.2.8	e	
	1	
15.2.8		
15.2.8	e	
15.2.8		
15.2.8.	.5 Procedures	
Anno	x A (informative): The Framing protocol Interworking Function (FPIF)	58
Anne	x A (mormative). The Framing protocol merworking Function (FI IF)	
A.1	Introduction	58
A.2	FPIF procedures with respect to Iu framing protocol	
A.2.1	Payload	59
A.2.2	RFCIs	
A.2.3	FQC	59
A.2.4	Frame number	59
Λ2	Relay of status information	50
A.3.1	Void	
A.3.2	Rate Control Frames	

History		65
Annex C (informat	tive): Change history	62
Annex B (informat	tive): Examples for Usage of the 3GUP Package "Initia Property	
A.3.2 Time Align	ment	60

# Foreword

This Technical Specification has been produced by the 3<sup>rd</sup> Generation Partnership Project (3GPP).

The contents of the present document are subject to continuing work within the TSG and may change following formal TSG approval. Should the TSG modify the contents of the present document, it will be re-released by the TSG with an identifying change of release date and an increase in version number as follows:

Version x.y.z

where:

- x the first digit:
  - 1 presented to TSG for information;
  - 2 presented to TSG for approval;
  - 3 or greater indicates TSG approved document under change control.
- y the second digit is incremented for all changes of substance, i.e. technical enhancements, corrections, updates, etc.
- z the third digit is incremented when editorial only changes have been incorporated in the document.

# 1 Scope

The present document describes the protocol to be used on the Media Gateway Controller (MGC) – Media Gateway (MGW) interface. The Media Gateway Controllers covered in this specification are the MSC server and the GMSC server. The basis for this interface profile is the H.248.1 [10] protocol as specified in ITU-T. The BICC architecture as described in 3GPP TS 23.205 [2] and 3GPP TS 29.205 [7] defines the usage of this protocol.

This specification describes the changes to H.248 which are needed to handle 3GPP specific traffic cases. This is done by using the H.248 standard extension mechanism. In addition certain aspects of the base protocol H.248 are not needed for this interface and thus excluded by this profile.

The present document is valid for a 3<sup>rd</sup> generation PLMN (UMTS) complying with Release 4 and later.

# 2 References

The following documents contain provisions which, through reference in this text, constitute provisions of the present document.

- References are either specific (identified by date of publication, edition number, version number, etc.) or non-specific.
- For a specific reference, subsequent revisions do not apply.
- For a non-specific reference, the latest version applies. In the case of a reference to a 3GPP document (including a GSM document), a non-specific reference implicitly refers to the latest version of that document *in the same Release as the present document*.
- [1] 3GPP TS 23.153: "Out of band transcoder control; Stage 2".
- [2] 3GPP TS 23.205: "Bearer independent circuit-switched core network; Stage 2".
- [3] 3GPP TS 24.008: "Mobile radio interface Layer 3 specification; Core network protocols; Stage 3".
- [4] 3GPP TS 25.415: "UTRAN Iu interface user plane protocols".
- [5] 3GPP TS 28.062: "Inband Tandem Free Operation (TFO) of speech codecs; Service description; Stage 3".
- [6] 3GPP TS 29.007: "General requirements on interworking between the Public Land Mobile Network (PLMN) and the Integrated Services Digital Network (ISDN) or Public Switched Telephone Network (PSTN)".
- [7] 3GPP TS 29.205: "Application of Q.1900 series to Bearer Independent circuit-switched network architecture; Stage 3".
- [8] 3GPP TS 29.415: "Core Network Nb interface user plane protocols".
- [9] 3GPP TS 48.008: "Mobile Switching Centre Base Station System (MSC BSS) interface; Layer 3 specification".
- [10] ITU-T Recommendation H.248.1 (03/02): "Gateway control protocol". Version 1
- [11] ITU-T Recommendation Q.2210 (1996): "Message transfer part level 3 functions and messages using the services of ITU-T Recommendation Q.2140".
- [12] IETF RFC 2960: "Stream control transmission protocol".
- [13] 3GPP TS 29.202: "Signalling System No. 7 (SS7) signalling transport in core network; Stage 3".
- [14] ITU-U Recommendation H.248.8: "Error codes and service change reason description".
- [15] ITU-U Recommendation H.248.10: "Media gateway resource congestion handling package".

[16] 3GPP TS 26.103: "Speech codec list for GSM and UMTS". [17] ITU-U Recommendation H.248.2: "Facsimile, text conversation and call discrimination packages". [18] 3GPP TS 26.226: "Cellular text telephony; Transport of text in the voice channel". [19] ITU-T Recommendation T.140: "Protocol for multimedia application text conversation". 3GPP TS 25.413: "UTRAN Iu interface RANAP signalling". [20] [21] 3GPP TS 25.414: "UTRAN Iu interface data transport and transport signalling". 3GPP TS 23.078: "Customized Applications for Mobile network Enhanced Logic (CAMEL); [22] Stage 2". [23] ITU-T Recommendation Q.1950: "Bearer independent call bearer control protocol". Note: Only H.248.1 v1 applies to the Mc Interface ITU-T Recommendation Q.765.5: "Signalling system No. 7 - Application transport mechanism: [24] Bearer Independent Call Control (BICC)". [25] ITU-T Recommendation G.711: "Pulse code modulation (PCM) of voice frequencies". 3GPP TS 26.102: "3rd Generation Partnership Project; Mandatory speech codec; AMR speech [26] codec; Interface to Iu, Uu and Nb" [27] 3GPP TS 23.014: "Technical Specification Group Core Network; Support of Dual Tone Multi-Frequency (DTMF) signalling". [28] ITU-T Recommendation H.248.7: "Generic Announcement Package". [29] 3GPP TS 29.414: "Core Network Nb data transport and transport signalling". [30] ITU-T Recommendation X.213 (11/95): "Information technology - Open systems interconnection - Network Service Definitions". [31] IETF RFC 2327: "Session Description Protocol". [32] 3GPP TS 43.045: "Technical Realization Of Facsimile Group 3 service - Transparent".

# 3 Definitions, symbols and abbreviations

# 3.1 Definitions

For the purposes of the present document, the following terms and definitions apply:

## context (H.248): association between a number of Terminations

The context describes the topology (who hears/sees whom) and the media mixing and/or switching parameters if more than two terminations are involved in the association.

**package (H.248):** different types of gateways may implement terminations which have differing characteristics Variations in terminations are accommodated in the protocol by allowing terminations to have optional properties. Such options are grouped into packages, and a termination may realise a set of such packages.

**termination** (**H.248**): logical entity on an MGW which is the source and/or sink of media and/or control streams A termination is described by a number of characterising properties, which are grouped in a set of descriptors which are included in commands. Each termination has a unique identity (TerminationID).

## termination property (H.248): used to describe terminations

Related properties are grouped into descriptors. Each termination property has a unique identity (PropertyID).

## 3.2 Symbols

For the purposes of the present document, the following symbols apply:

IuInterface between the RNS and the core network. It is also considered as a reference point.McInterface between the server and the media gateway.

## 3.3 Abbreviations

For the purposes of the present document, the following abbreviations apply:

BICC	Bearer Independent Call Control
M3UA	SS7 MTP3 – User Adaptation Layer
MGC	Media Gateway Controller
MTP3	Message Transfer Part layer 3
RFC	Request For Comment; this includes both discussion documents and specifications in the IETF domain
SCTP	Stream Control Transmission Protocol
TFO	Tandem Free Operation
TrFO	Transcoder Free Operation

# 4 UMTS capability set

The support of the Mc interface capability set may be identified by the Mc profile and support of this profile may then be indicated in ServiceChange procedure via the ServiceChangeProfile parameter as defined in H.248.1 [10] and clarified in section 4.2.The mandatory parts of this profile shall be used in their entirety.. Failure to do so will result in a non-standard implementation.

ITU-T Recommendation H.248.1 [10] shall be the basis for this profile. The compatibility rules for packages, signals, events, properties and statistics and the H.248 protocol are defined in ITU-T Recommendation H.248.1 [10] Their use or exclusion for this interface is clarified in clause 12.

# 4.1 Profile Identification

#### Table 4.1: Profile Identification

Profile name:	threegbicsn
Version:	1

# 4.2 Profile Registration

The reply to the ServiceChange Request containing the SCP parameter indicates if the MSC Server supports the requested profile or if it does not support it and wants to propose an alternative profile. The profile (name and version) is only returned in the reply if the MGC cannot support the specified profile in the ServiceChangeRequest. The returned reply shall indicate the profile and version supported or "NoProfile" if no profile is supported. Upon reception of a profile in the reply the MG may continue the relationship with the current MGC if it supports the indicated profile. In the instance that the MGW did not indicate a profile in the original ServiceChangeRequest and the MGC returned a profile in the reply, the MGW shall issue a new ServiceChangeRequest with the appropriate profile or "NoProfile" if no profile is supported. If the profile is not returned the MGC shall use the capabilities specified by the Profile indicated in the service change request.

# 5 Naming conventions

# 5.1 MGC/MGW naming conventions

The MGC shall be named according to the naming structure of the underlying transport protocol which carries the H.248 protocol.

## 5.2 Termination names

The Termination ID structure shall follow the guidelines of H.248 and the structure is either relevant or irrelevant for MGC and MGW.

The relevance depends on the utilized bearer type for termination. With ephemeral ATM/AAL2 and IP endpoint bearer types the internal structure of Termination ID is irrelevant for MGW and MGC and therefore Termination ID is only numeric identifier for termination. When bearer type is physical timeslot within TDM circuit the Termination ID structure shall follow the Termination naming convention for TDM circuit bearer.

## 5.2.1 Termination naming convention

The following general structure of termination ID shall be used:

#### **ASN.1 coding:**

4 octets shall be used for the termination ID. The following defines the general structure for the termination ID:

Termination	
type	Х

Termination type:

Length 3 bits

Values:

000 Reserved

001 Ephemeral termination

010 TDM termination

011 - 110 Reserved

111 Reserved for ROOT termination Id

#### X:

Length 29 bits.

Usage dependent on Termination type. TDM terminations specified below in subclause 5.2.2. Other usage unspecified.

#### **ABNF coding:**

TerminationID = "ROOT" / pathName / "\$" / "\*" ; According to H.248.1 annex B

With ephemeral termination:

pathName = EphTokenUNDERSCORE(EPHsystem/"\*") EphToken = "Ephemeral"

r r r

UNDERSCORE = %x5F ;"\_"

EPHsystem : Usage is not specified

## 5.2.2 Termination naming convention for TDM terminations

#### ASN.1 coding:

Termination	PCM system	Individual
type (=010)		

PCM system:

Length 24 bits

Usage unspecified. Uniquely identifies PCM interface in MGw

Individual:

Length: 5 bits

Max. of 32 individuals (timeslots) per PCM system (max. 24 for a 24 channel system)

#### **ABNF coding:**

pathName = TDMToken UNDERSCORE ((PCMsystem / "\*") SLASH (Individual / "\*"))

TDMToken = "TDM"

UNDERSCORE = % x5F ;"\_"

PCMsystem : Usage not specified

Individual = 1 \* 2 (DIGIT) ; 0-31

# 6 Topology descriptor

The Topology Descriptor shall be supported by the MGW and MGC for handover and lawful interception.

# 7 Transaction timers

All transaction timers specified in ITU-T Recommendation H.248.1 [10] shall be supported in this subset of the protocol.

# 8 Transport

Each implementation of the Mc interface should provide the appropriate protocol options: MTP3B as defined in ITU-T Recommendation Q.2210 [11] (for ATM signalling transport) or SCTP as defined in RFC 2960 [12] (for IP signalling transport) and in the case where the signalling relation consists of both ATM signalling transport and IP signalling transport the M3UA protocol layer (3GPP TS 29.202 [13]) shall be added to SCTP to provide interworking. M3UA layer may also be added to SCTP for pure IP signalling transport. As SCTP provides security mechanisms the use of IPsec shall not be used for the Mc interface. In summary:

- For pure IP connections, H.248/SCTP/IP should be used. .In addition, to allow for flexible implementations of gateways and controllers in order to offer efficient use of SCTP associations the M3UA layer may also be added on top of SCTP
- 2) For pure ATM connections, H.248/MTP3b/SSCF/SSCOP/AAL5/ATM should be used.
- 3) For mixed IP&ATM connections, H.248/M3UA/SCTP/IP shall be used as the IP transport.

If using SCTP as defined in IETF RFC 2960 [12] the MGW shall always be the node to perform the "Initiation".

For a BICC network with IP transport and IPBCP is transported within H.248 messages, text encoding is not recommended to be used on Mc interface until ITU has resolved the contradiction in RFC2327 [31] and H.248.1 [10] on the usage of CR (ASCII carriage return 0x0d) and/or LF (ASCII newline 0x0a) characters e.g. in SDP these Characters are missing when using the currently specified "quotedString" type.

# 9 Multiple Virtual MG.

If an MGW is connected to more than one (G)MSC, the MGW shall fulfil the requirements outlined in the subclause "Multiple virtual MGW" in ITU-T Recommendation H.248.1 [10].

# 10 Formats and codes

Table 1 shows the parameters which are required, in addition to those defined in the subclause "Formats and Codes" of ITU-T Recommendation Q.1950 [23] (see 3GPP TS 29.205 [7]).

The coding rules applied in ITU-T Recommendation H.248.1 [10] for the applicable coding technique shall be followed for the UMTS capability set.

Unsupported values of parameters or properties may be reported by the MGW and shall be supported by the MSC as such by using H.248.1 error code #449 "Unsupported or Unknown Parameter or Property Value". **Error Text in the error Descriptor**: The unsupported or unknown value is included in the error text in the error descriptor.

actprot	Signal descriptor	As for the signal "Activate protocol" in subclause 15. 2.1.3	
Mode	Local control	As for the property "UP mode of operation" in subclause 15.1.1.1	
Version	Local control	As for the property "Upversion" in subclause 15.1.1.1	
Value	Local control	As for the property " Delivery of erroneous SDUs" in subclause	
		15.1.1.1	
Interface	Local control	As for the property " Interface" in subclause 15.1.1.1	
Initdirection	Local control	As for the property " Initialization Direction" in subclause 15.1.1.1	
PLMN bearer capability	Local control	As for the property "PLMN BC" in subclause 15. 2.1.1	
Coding	Local control	As for the property " GSM channel coding" in subclause 15. 2.1.1	
tfoactvalue	Local control	As for the property " TFO activity control" in subclause 15. 2.2.1	
Codeclist	Local control	As for the property" TFO Codec List" in subclause 15. 2.2.1	
Result	ObservedEvent	As for the ObservedEventDescriptor parameter "Protocol Negotiation	
	descriptor	Result" in subclause 15. 2.1.2	
Cause	ObservedEvent	As for the ObservedEventDescriptor parameter "Protocol Negotiation	
	descriptor	Result" in subclause 15. 2.1.2	
Rate	ObservedEvent	As for the ObservedEventDescriptor parameter "Rate Change" in	
	descriptor	subclause 15. 2.1.2	
Optimalcodec	ObservedEvent	As for the ObservedEventDescriptor parameter "Optimal Codec	
•	descriptor	Type" in subclause 15. 2.2.2	
Distlist	ObservedEvent	As for the ObservedEventDescriptor parameter "Distant TFO List" in	
	descriptor	subclause 15. 2.2.2	
On/Off	Local control	As for the property "Echo cancelling" in subclause E.13.1 in ITU-T	
		Recommendation H.248.1 [10] . Default value is Off.	
		As defined in the subclause "Command error code" in ITU-T	
		Recommendation H.248.1 [10]	
MGW Resource	EventDescriptor	As for the EventDescriptor in subclause 4.2.1/H.248.10	
Congestion Handling -		"MGCongestion"	
Indication			
Reduction	ObservedEvent	As for the ObserverdEventDescriptor in subclause 4.2.1/H.248.10	
	descriptor	"MGCongestion".	
Bearer Modification	EventDescriptor	As for the EventsDescriptor in "Bearer Modification Support" in	
Support		subclause 15. 2.3.2.	
Bearer modification	ObservedEvent	As for the ObserverdEventDescriptor in "Bearer Modification	
possible	descriptor	Support" in subclause 15. 2.3.2.	
Ctmstate	TerminationState	As for the TerminationState "Text termination connection state" in	
		subclause 15. 2.6.1.	
Ctmtransport	Local control	As for the property "Text Transport" in subclause 15.2.6.1.	
Ctmtext version	Local control	As for the property " Text Protocol Version" in subclause 15.2.6.1.	
Connchng	ObservedEventDe	As for the ObservedEventDescriptor " Connection State Change in	
	scriptor	subclause 15.2.6.2	
Ctmbits	Statistics	As for the Statistics descriptor "Characters Transferred" in subclause	
	descriptor	15.2.6.4	
Bitrate	Local control	As for the property" Bitrate" in subclause 15.1.7.1	
Ipaddress	Local control	As for the property" IP transport address" in subclause 15.2.7.1	
UDPport	Local control	As for the property" UDP port " in subclause 15.2.7.1	
Flextone	Local control	As for the signal "Flexible Tone " in subclause 15.2.8.1	

# 11 Mandatory Support of SDP and H.248.1 annex C information elements

This section shall be in accordance with the subclause "Mandatory Support of SDP and H.248.1 annex C information elements" in ITU-T Recommendation Q.1950 [23] (see 3GPP TS 29.205 [7]) with the following requirements:

- Mc Single Codec encoding:

The ACodec property in H.248 binary encoding are set as defined in ITU-T Recommendation Q.765.5 [24], for single codec information (figure 14/Q.765.5), where the Codec Information is defined either in ITU-T Recommendation Q.765.5 [24] or in another specification for the given Organization Identifier. For 3GPP codecs

these are defined in 3GPP TS 26.103 [16]. The ACodec parameter contains the contents of the Single Codec IE, excluding the Single Codec Identifier, Length Indication and Compatibility Information.

Example of encoding of an AMR codec:

Acodec = 0206959504

- where the AMR parameters are: ETSI, UMTS\_AMR\_2, [ACS={4.75, 5.90, 7.4, 12.2}, SCS={4.75, 5.90, 7.4, 12.2}, OM=0, MACS=4]
- Note: The "Mc Single Codec IE" differs from the ITU-T defined "Single Codec IE", while on the Nc interface (i.e. in OoBTC) the ITU-T Single Codec IE is used without deviation.

The content of the RNC Transport Address or BIWF Address depends on the used transport interface but the principle is that NSAP format is used. See 3GPP TS 25.414 [21] for RNC and for core network see 3GPP TS 29.414 [29]. For IP the IANA ICP IDI format of the NSAP addressing format as specified in X.213 [30] shall be used. For Ipv4 networks the IPv4 format recommended by X.213 shall be adopted.

For this application the BIR length shall be fixed at 4 Octets and the NSAP length shall be fixed at 20 Octets.

# 12 General on Packages and Transactions

The base root package (0x0002) properties shall be provisioned in the MGW.

Event Buffering shall not be supported.

Error Descriptor in NotifyRequest shall not be used.

DigitMaps shall not be supported.

H.248 Statistics shall not be audited via the Mc interface and shall be suppressed in the replies to Subtract commands, except where specific 3GPP packages define their use.

Embedded Signals shall not be supported on the Mc interface.

Embedded Events shall not be supported on the Mc interface.

Only a single media stream per Termination shall be supported.

The use of "Overspecified" (e.g. range of values) and "Underspecified" (e.g. "?") parameter specification shall not be permitted except where explicitly indicated in or referenced by the Mc interface specification.

When a Service Change command on the Root termination with a method other than Graceful is sent, the command shall always be sent as the only command in a message. The sending node shall always wait for the reply to a Service Change command on the Root termination with a method other than Graceful before sending further command requests. A Service Change command on the Root termination with method Graceful may be combined with other commands in a single message.

ServiceChange Method "Failover" with the 'MG impending failure' reason shall not be used on this interface

ServiceChange Method "Handoff" involving more than 1 MSC or MGW shall not be used on this interface.

Note : This does not preclude the use of the MGCId in a ServiceChange (Handoff) scenario, nor does it change the expected MG behaviour upon receipt of such a message, as the MGW has actually no means to differentiate whether the ServiceChangeMgcId parameter that may be received in a ServiceChange (handoff) message relates to a logical MGC inside the same MSC server or is part of another MSC-Server.

The following MGW capabilities shall be supported by the Audit Capability procedure:

FFS

When ADD, MOD, or MOV commands exclude an Audit Descriptor, the MGW response shall only include descriptors which contained underspecified or overspecified properties in the command request, with the exception of the Error Descriptor. Furthermore, only those properties that were underspecified or overspecified in the request shall be sent in the reply.

Note1: This does not exclude tunnel information returned as part of the IPBCP tunnelling procedures.

Note2: The applicability of this restriction for text encoding is FFS.

The following Service Change Reasons are not supported:

- Modem Capability Failure (911)
- Mux Capability Failure (912).

Modem descriptor shall not be supported.

Multiplex descriptor shall not be supported.

An action request sent to a MG shall not include a request to audit attributes of a Context. Hence, for ASN.1 encoding ContextAttributeAuditReq shall not be used and for text encoding contextAudit attribute of a contextRequest shall not be used.

The ServiceState property within the TerminationState descriptor shall not take the value "Test".

The use of the Announcement Variant parameter is optional for both Fixed Announcements and Variable Announcements.

The use of wildcarding for the Termination Id shall be performed using 1 octet only.

Wildcarded responses shall only be used in Release procedures (Release Bearer and Release Termination), when multiple terminations are released with one command and in audit responses where multiple terminations are implied by the audit request.

Context Attribute Priority shall not be supported.

Stream Mode Loopback shall not be supported.

Parameter modification and event notification shall not be permitted on non-ROOT Terminations in the NULL Context.

Commands on ROOT Termination shall only use the NULL Context.

# 13 BICC packages

## 13.1 Mandatory BICC packages

The following BICCpackages shall be supported:

- Bearer Characteristics Package (see ITU-T Recommendation Q.1950 [23] annex A.3).
- Bearer Network Connection Cut Through Package (see ITU-T Recommendation Q.1950 [23] annex A.4).
- Generic Bearer Connection Package (see ITU-T Recommendation Q.1950 [23] annex A.6).

# 13.2 Optional BICC packages

The following BICC packages shall be supported as required by the network services deployed in the network:

- Basic Call Progress Tones Generator with Directionality, (see ITU-T Recommendation Q.1950 [23] annex A.8).
- Expanded Call Progress tones Generator Package (see ITU-T Recommendation Q.1950 [23] annex A.9).
- Basic Services Tones Generation Package, (see ITU-T Recommendation Q.1950 [23] annex A.10).
- Bearer Control Tunnelling Package (see ITU-T Recommendation Q.1950 [23] annex A.7).
- Expanded Services Tones Generation Package (see ITU-T Recommendation Q.1950 [23] annex A.11).

- Intrusion Tones Generation Package (see ITU-T Recommendation Q.1950 [23] annex A.12).
- Business Tones Generation Package (see ITU-T Recommendation Q.1950 [23] annex A.13).

# 14 H.248 standard packages

The following H.248 packages shall be supported by this UMTS Capability Set:

- Generic v1 (see ITU-T Recommendation H.248.1 [10] annex E.1).
- Base Root Package v1 (see ITU-T Recommendation H.248.1 [10] annex E.2).
- Tone Detection Package v1 (see ITU-T Recommendation H.248.1 [10] annex E.4). This package is "for extension only" and shall not be published over the Mc interface.
- Basic DTMF Generator Package v1 (see ITU-T Recommendation H.248.1 [10] annex E.5). Only the DTMF Signal Ids shall be used, not the Tone Ids within the PlayTone Signal Id.
- DTMF Detection Package v1 (see ITU-T Recommendation H.248.1 [10] annex E.6).
- Generic Announcement Package v1 (see ITU-T Recommendation H.248.7 [28]) Fixed Announcements.
- TDM Circuit Package v1 (see ITU-T Recommendation H.248.1 [10] annex E.13).
- Media Gateway Resource Congestion Handling Package v1 (see ITU-T Recommendation H.248.10 [15]).

The following H.248 packages may be supported by this UMTS Capability Set as required by the network services deployed in the network:

- Tone Generator Package v1 (see ITU-T Recommendation H.248.1 [10] annex E.3). This package is "for extension only" and shall not be published over the Mc interface.
- Generic Announcement Package v1 (see ITU-T Recommendation H.248.7 [28]) Variable Announcements.
- Text Telephony Package (see ITU-T Recommendation H.248.2 [17]).
- Call Discrimination package (see ITU-T Recommendation H.248.2 [17]).

# 14.1 Call independent H.248 transactions

Table 2 shows the relationship between each non call-related procedure in ITU-T Recommendation Q.1950 [23] (see 3GPP TS 29.205 [7]) and the corresponding stage 2 procedure defined in 3GPP TS 23.205 [2], as well as specifying the requirement for support of each procedure on the Mc interface.

For further description of error codes and service change reasons, refer to ITU-T Recommendation H.248.8 [14].

Transaction used in ITU-T Recommendation Q.1950 [23]	Procedure defined in 3GPP TS 23.205 [2]	Support	Comments
BIWF_Service_Cancellation_Indication	MGW Out of Service	Mandatory	
BIWF_Lost_Communication	MGW Communication Up	Mandatory	
BIWF_Service_Restoration_Indication	MGW Restoration	Mandatory	
BIWF_Registration	MGW Register	Mandatory	
BIWF_Re-Registration	MGW Re-register	Mandatory	
CCU Ordered BIWF Re-Registration	(G)MSC Server Ordered Re-register	Mandatory	
CCU Initiated Service Restoration	(G)MSC Server Restoration	Optional	
CCU Initiated Service Cancellation	(G)MSC Server Out of Service	Optional	
BIWF_Service_Cancellation_Indication	Termination Out-of-Service	Mandatory	Is a part of BIWF Service cancellation in Q.1950
BIWF_Service_Restoration_Indication	Termination Restoration	Mandatory	Is a part of BIWF Service cancellation in Q.1950
Audit_Values	Audit Value	Mandatory	Required for the audit of Termination State
Audit_Capabilities	Audit Capability	Optional	The capabilities to be audited shall be defined in clause 12.
BIWF_Capability_Change	Capability Update	Optional	
	MGW Resource Congestion Handling - Activate	Mandatory	
	MGW Resource Congestion Handling - Indication	Mandatory	

#### Table 2: Correspondence between ITU-T Recommendation Q.1950 [23] non call-related transactions and 3GPP TS 23.205 [2] procedures

# 14.1.1 MGW Out of service/Maintenance Locking

This procedure is the same as described in the subclause "BIWF Service Cancellation Indication" in ITU-T Recommendation Q.1950 [23] (see 3GPP TS 29.205 [7]), with the following clarification.

Address Information	Control information	Bearer information
	Transaction ID = z	
	Context ID = Null	
	Termination ID = Root	
	Service Change Reason =	
	MGW impending failure	
	Termination Taken out of service	
	Service Change Method =	
	Graceful / Forced	

Delay is not used.

NOTE: The termination that is taken out of service is a Media Gateway.

## 14.1.2 MGW Communication Up

This procedure is the same as described in the subclause "BIWF Lost Communication" in ITU-T Recommendation Q.1950 [23] (see 3GPP TS 29.205 [7]) with the following clarification.

Use of time stamps is optional.

Context Id value Null shall be used in this procedure.

## 14.1.3 MGW Restoration

This procedure is the same as described in the subclause "BIWF Service Restoration Indication" in ITU-T Recommendation Q.1950 [23] (see 3GPP TS 29.205 [7]) with the following clarification.

Address Information	Control information	Bearer information
	Transaction $ID = z$	
	Context ID = Null	
	Termination ID = Root	

Delay is not used.

## 14.1.4 MGW Register

This procedure is the same as that described in the subclause "BIWF Registration" in ITU-T Recommendation Q.1950 [23] (see 3GPP TS 29.205 [7]) with the following clarification.

Address Information	Control information	Bearer information
	If mcprofilename supported:	
	ServiceChangeProfile =	
	mcprofilename / version	

Use of time stamps is optional.

Context Id value Null shall be used in this procedure.

Non Standard Data is shall not be supported.

Service Change Address shall not be used.

## 14.1.5 MGW Re-register

This procedure is the same as that described in the subclause "BIWF Re-Registration" in ITU-T Recommendation Q.1950 [23] (see 3GPP TS 29.205 [7]) with the following clarification.

Address Information	Control information	Bearer information
	If mcprofilename supported:	
	ServiceChangeProfile =	
	mcprofilename / version	

Use of time stamps is optional.

Context Id value Null shall be used in this procedure.

Non Standard Data is shall not be supported.

Service Change Address shall not be used.

## 14.1.6 (G)MSC Server Ordered Re-register

This procedure is the same as described in the subclause "CCU Ordered BIWF Re-registration" in ITU-T Recommendation Q.1950 [23] (see 3GPP TS 29.205 [7]) with the following clarifications:

Context Id value Null shall be used in this procedure.

## 14.1.7 (G)MSC Server Restoration

This procedure is the same as described in the subclause "CCU Initiated Service Restoration" in ITU-T Recommendation Q.1950 [23] (see 3GPP TS 29.205 [7]) with the following clarification.

Address Information	Control information	Bearer information
	Context ID = Null	
	Termination ID =	
	Root Service Change Reason =	
	Cold Boot / Warm Boot	
	Service Change Method = Restart	

Delay is not used.

## 14.1.8 Termination Out-of-Service

This procedure is the same as described in the subclause "BIWF Service Cancellation Indication" in ITU-T Recommendation Q.1950 [23] (see 3GPP TS 29.205 [7]) with the following clarifications. This procedure may be used to inform the MSC Server of the Service State of Terminations after MGW Restart or Registration.

ServiceChange.req (Termination Out-of-Service)

#### MGW to MGC

Address Information	Control information	Bearer information
	Transaction ID = z	
	Context ID = Contexts / Null / All	
	Termination ID = ALL/Termination(s)	
	Service Change Reason =	
	Transmission failure /	
	Termination malfunctioning /	
	Loss of lower layer connectivity /	
	Termination taken out of service	
	Service Change Method =	
	Graceful / Forced	
	NOTE1: "All" shall refer to 1 TDM	
	group. 1 TDM group is at	
	a T1/E1.	

Delay is not used.

## 14.1.9 Termination Restoration

This procedure is the same as described in the subclause "BIWF Service Restoration Indication" in ITU-T Recommendation Q.1950 [23] (see 3GPP TS 29.205 [7]) with the following clarification. This procedure may be used to inform the MSC Server of the Service State of Terminations after MGW Restart or Registration and shall be used when individual trunks are commissioned.

Address Information	Control information	Bearer information
	Transaction ID = z	
	Context ID = Contexts / Null / All	
	Termination ID = ALL/Termination(s)	
	Service Change Reason =	
	Service Restored	
	Service Change Method = Restart	
	NOTE1: "All"shall refer to 1 TDM	
	group. 1 TDM group is at	
	a T1/E1.	

Delay shall not be used.

## 14.1.10 Audit Value

This procedure is the same as described in the subclause "Audit Values" in ITU-T Recommendation Q.1950 [23] (see 3GPP TS 29.205 [7]), with the following clarifications: . This procedure shall be used by the MSC Server to determine the service state of physical terminations when the MSC Server itself has restarted if it is subsequently unsure of the service state of terminations or when O&M procedures indicate new physical trunks have been commissioned to an in

service MGW. It shall also be used for determining the T erminationState after MGW R egistration (Cold Boot) prior to deblocking devices in the network if the MSC Server has not been informed specifically by Termination Restoration or Termination Out Of Service Procedure.

#### 1 AUD\_VAL.req (Audit\_Values) MGC to MGW

Address Information	Control information	Bearer information
	Transaction ID = z	
	Context ID = Null/Context	
	ID/ALL	
	Termination ID =	
	Termination/Root/ALL(see NOTE1)	
	Audit Descriptor =	
	Empty/	
	Audit Token = Media:	
	Service State	
	Packages (See Note2)	
	NOTE1: 'All' shall refer to 1 TDM group. 1 TDM group is at a T1/E1 level It shall not be used for ATM or IP termination. 'Termination' shall only be used for individual IP or ATM terminations, not TDM.	
	Note2: Packages is only for Null/Root Combination	

Upon reception of the command in the MGW:

The Service State returns the current Service State

When Packages are requested, the Package Names and Versions are returned

The following table illustrates the allowed combinations that can be obtained with the AuditValue Command:

ContextID	TerminationID	Information Obtained
Specific	Wildcard	Audit of matching Terminations in a Context
Specific	Specific	Audit of a single Termination in a Context
Null	Root	Audit of Media Gateway state and events
Null	Wildcard	Audit of all matching TDM T1/E1 level Terminations in the null Context
Null	Specific	Audit of a single Termination outside of any Context
All	Wildcard	Audit of all matching TDM T1/E1 level Terminations and the Context to which they are associated

All	Specific	(Non-null) ContextID in which the Termination currently
		exists

#### 2 AUD\_VAL.resp MGW to MGC

Address Information	Control information	Bearer information
	Transaction $ID = z$	
	Context ID = Null/Context ID	
	Termination ID =	
	Termination/Root/All(seeNO TE1)	
	Empty Audit Descriptor:	
	-	
	<u>AuditToken = Media:</u>	
	Service State = Current Service State	
	AuditToken = Packages:	
	Packages Descriptor =	
	Package Names + Versions	
	NOTE1: ALL may be returned for a TDM group.	

## 14.1.11 Audit Capability

This procedure is the same as described in the subclause "Audit Capabilities" in ITU-T Recommendation Q.1950 [23] (see 3GPP TS 29.205 [7]).

## 14.1.12 MGW Capability Change

This procedure is the same as described in the subclause "BIWF Capability Change" in ITU-T Recommendation Q.1950 [23] (see 3GPP TS 29.205 [7])

## 14.1.13 (G)MSC Server Out of Service

This procedure is the same as that described in the subclause "CCU Initiated Service Cancellation" in ITU-T Recommendation Q.1950 [23] (see 3GPP TS 29.205 [7]) with the clarification that Delay shall not be used.

# 14.1.14 MGW Resource Congestion Handling - Activate

If the procedure "MGW Resource Congestion Handling - Activate" is required the following procedure is initiated.

The MGC sends a MOD.req command with the following information.

## 1 MOD.req(MGW Resource Congestion Handling - Activate) MGC to MGW

Address Information	Control information	Bearer information
	Transaction ID = z Context ID = Null Termination ID = Root	
	NotificationRequested (Event ID = x, "MGW Resource Congestion Handling - Indication")	

When the processing of command (1) is complete, the MGW initiates the following procedure.

## 2 MOD.resp (MGW Resource Congestion Handling - Activate) MGW to MGC

Address Information	Control information	Bearer information
	Transaction ID = z	
	Context ID = Null	
	TerminationID = Root	

## 14.1.15 MGW Resource Congestion Handling - Indication

If the procedure "MGW Resource Congestion Handling - Indication" is required, the following procedure is initiated:

The MGW sends a NOT.req command with the following information.

## 1 NOT.req (MGW Resource Congestion Handling - Indication) MGW to MGC

Address Information	Control information	Bearer information
	Transaction ID = z Context ID = Null	
	Termination ID = Root	
	Event_ID (Event ID = x, "MGW Resource Congestion Handling - Indication (Reduction)")	

When the processing of command (1) is complete, the MGW initiates the following procedure.

## 2 NOT.resp (MGW Resource Congestion Handling - Indication) MGC to MGW

Address Information	Control information	Bearer information
	Transaction ID = z	
	Context ID = Null	
	Termination ID = Root	

# 14.2 Call related H.248 transactions

Table 3 shows the relationship between each call-related procedure in ITU-T Recommendation Q.1950 [23] (see 3GPP TS 29.205 [7]) and the corresponding stage 2 procedure defined in 3GPP TS 23.205 [2], as well as specifying the requirement for support of each procedure on the Mc interface.

#### Table 3: Correspondence between ITU-T Recommendation Q.1950 [23] call-related transactions and 3GPP TS 23.205 [2] and 3GPP TS 23.153 [1] procedures

Transaction used in Q.1950	Procedure defined in 3GPP TS 23.205 [2] and 23.153 [1]	Support	Comments
Change_Topology	Change Flow Direction	Mandatory	
Join	Join Bearer Termination	Mandatory	
solate	Isolate Bearer Termination	Mandatory	
Establish_BNC_Notify+(tunnel)	Establish Bearer	Mandatory	
Prepare_BNC_Notify+(tunnel)	Prepare Bearer	Mandatory	
Cut_Through	Change Through Connection	Mandatory	
Not defined in Q.1950	Activate Interworking Function	Optional	
Cut_BNC (include several procedures).	Release Bearer (Release	Mandatory	
	Bearer and Release termination)		
BNC Established	Bearer Established	Mandatory	
BNC Release	Bearer Released	Mandatory	
nsert_Tone	Send Tone	Mandatory	
nsert_Annoucement	Play Announcement	Mandatory	
Signal Completion	Announcement Completed	Mandatory	
Detect_Digit	Detect DTMF	Mandatory	
nsert_Digit	Send DTMF	Mandatory	
Digit Detected	Report DTMF	Mandatory	1
Confirm_Char	Confirm Char	Optional	1
Modify_Char	Modify Char	Optional	
Reserve_Char	Reserve Char	Optional	
BNC Modified	Bearer Modified	Optional	
Echo Canceller	Activate Voice Processing Function	Mandatory	
BNC Modification failed	Bearer Modified Failed	Optional	
Tunnel (MGC-MGW)	Tunnel Information Down	Optional	Shall be supported if the Nb
		Optional	interface transport protocol is IF
Tunnel (MGW-MGC)	Tunnel Information Up	Optional	Shall be supported if the Nb interface transport protocol is If
Insert _Tone	Stop Tone	Mandatory	
nsert_Announcement	Stop Announcement	Mandatory	
Detect_Digit	Stop DTMF Detection	Optional	
Insert_Digit	Stop DTMF	Mandatory	
Signal Completion	Tone Completed	Optional	
Not defined	Reserve Circuit	Mandatory	
Not defined	Command Rejected	Mandatory	
Not defined	TFO Activation	Optional	
Not defined	Codec Modify	Optional	
Not defined	Optimal Codec and Distant List_Notify	Optional	
Not defined	Distant Codec List	Optional	
Modify_Char	Modify Bearer Characteristics	Mandatory	
Not defined	Rate Change	Optional	
Not defined	Bearer Modification Support	Optional	1
Not defined	Protocol Negotiation Result	Optional	1
Reserve_Char	Reserve Bearer Characteristics	Optional	
Confirm_Char	Confirm Bearer Characteristics	Optional	
ECS_Indication	Emergency Call Indication	Optional	
Not Defined	Prepare IP Transport	Optional	Shall be supported if IP used of Iu interface
Not Defined	Modify IP Transport Address	Optional	Shall be supported if IP used of Iu interface

# 14.2.1 Change Flow Direction

This procedure is the same as that defined in the subclause "Change Connection Topology" in ITU-T Recommendation Q.1950 [23] (see 3GPP TS 29.205 [7]) with the following additions.

Address Information	Control information	Bearer information
	Context ID = c1,? Connection Configuration = (TerminationID= x1, ? TerminationID=x2,? [type = x]),	

This procedure shall not be used for Multiparty bridge contexts.

The Change Flow Direction response shall contain the Context ID.

# 14.2.2 Isolate Bearer Termination

This procedure is the same as that defined in the subclause "Isolate" in ITU-T Recommendation Q.1950 [23] (see 3GPP TS 29.205 [7]).

## 14.2.3 Join Bearer Termination

This procedure is the same as that defined in the subclause "Join" in ITU-T Recommendation Q.1950 [23] (see 3GPP TS 29.205 [7]).

## 14.2.4 Establish Bearer

This procedure is the same as that defined in the subclause "Establish BNC\_notify" in ITU-T Recommendation Q.1950 [23] (see 3GPP TS 29.205 [7]) except that the Command MOV shall not be used and with additions as shown below. If IPBCP Tunnel Option 1 is required then the Command Response shall always precede the IPBCP Notify Command.

Address Information	Control information	Bearer information
	UP mode = Mode	I If data call and Access
	UP version = version	Termination or Anchor MGW
	Delivery of erroneous SDUs = value	Network Termination:
	Interface = interface	PLMN bearer capability =
	If support mode:	PLMN capability(NOTE2)
	Initdirection = initdir	If GSM data call and (Access
		Termination or Anchor MGW
	If data call and Non-Anchor MGW	Network Termination):
	RAN-side termination:	GSM channel coding = coding
	Bitrate = bitrate (NOTE1)	
	<b></b>	
	If indication on Protocol Negotiation	
	Result requested:	
	NotificationRequested (Event $ID = x$ ,	
	"Prot Negotiation Result")	
	If indication on Data Change	
	If indication on Rate Change requested:	
	NotificationRequested (Event ID = $x$ ,	
	"RateChange")	
NOTE1 : Boaror Sonvice Character	5	arty is included except for the case
	ristics shall be excluded when this properties of the second second second second second second second second s	
	hen the data rate is 64k bits/s.	ay be moluded. Bitale is optional for
•	stics shall be excluded when this prope	arty is included

## 14.2.5 Prepare Bearer

This procedure is the same as that defined in the subclause "Prepare\_BNC\_notify" in ITU-T Recommendation Q.1950 [23] (see 3GPP TS 29.205 [7]) except that the Commands MOD and MOV shall not be used, the MGW shall not choose the BNC Characteristics, the BNC-cut-through-capability shall not be used and with additions as shown below.

Address Information	Control information	Bearer information
	UP mode = mode	If data call and Access Termination
	UP version = version	or Anchor MGW Network
	Delivery of erroneous SDUs = value	Termination:
	Interface = interface	PLMN bearer capability =
		PLMN capability (NOTE2)
	If support mode:	If GSM data call and (Access
	Initdirection = initdir	Termination or Anchor MGW
		Network Termination):
		GSM channel coding = coding
	State= ctmstate	
	Transport= ctmtransport	
	Version= ctmtext version	
	If data call and Non-Anchor MGW	
	RAN-side termination:	
	Bitrate = bitrate (NOTE1)	
	If indication on Protocol Negotiation	
	Result requested:	
	NotificationRequested (Event $ID = x$ ,	
	"Prot Negotiation Result")	
	If indication on Rate Change	
	requested:	
	NotificationRequested (Event $ID = x$ ,	
	"RateChange")	
	If indication on Bearer Modification	
	requested:	
	NotificationRequested (Event $ID = x$ ,	
	"Bearer Modification Support")	
	If notification on CTM negotiation	
	result requested:	
	NotificationRequested (Event ID = x, " connchange ")	
NOTE1 : Bearer Service Characte	ristics shall be excluded when this prop	erty is included except for the case
	then Bearer Service Characteristics m	
	hen the data rate is 64k bits/s.	,
	istics shall be excluded when this prope	erty is included.

# 14.2.6 Change Through Connection

This procedure is the same as that defined in the subclause "Cut Through" in ITU-T Recommendation Q.1950 [23] (see 3GPP TS 29.205 [7]) with the following clarification and deletion.

The BIWF controlled cut through, as defined in the subclause "Cut Through" - "BIWF controlled" in ITU-T Recommendation Q.1950 [23] (see 3GPP TS 29.205 [7]), is used as well as the MGC controlled cut through for the change through connection procedure.

NotificationRequested = (Event ID = x, "Cut Through") is deleted.

## 14.2.7 Activate Interworking Function

When the procedure "Activate Interworking Function" is required the following procedure is initiated:

The MGC sends a MOD.req command with the following information.

 Address Information
 Control information
 Bearer information

 Transaction ID = z
 Context ID = c1
 Termination ID = bearer1
 Signal=actpro

 If indication on Protocol Negotiation
 Result requested:
 NotificationRequested (Event ID = x, "Prot Negotiation Result")
 If indication on Rate Change

 If indication Requested (Event ID = x, "RateChange")
 If indicationRequested (Event ID = x, "RateChange")
 If indicationRequested (Event ID = x, "RateChange")

1	MOD.req	(Activate	Interworking	function	) MGC to MGW
---	---------	-----------	--------------	----------	--------------

27

When the processing of command (1) is complete, the MGW initiates the following procedure.

2	MOD.resp	(Activate Interworking function)	MGW to MGC
---	----------	----------------------------------	------------

Address Information	Control information	Bearer information
	Transaction ID = z	
	Context ID = c1	
	TerminationID = bearer1	

## 14.2.8 Release procedures

This subclause includes a number of procedures.

## 14.2.8.1 Release Bearer

This procedure is the same as that defined in the subclause "Release" in ITU-T Recommendation Q.1950 [23] (see 3GPP TS 29.205 [7]) including the Modify command in the transaction with the clarification that the Termination ID and/or Context ID may be wildcarded (ALL).

## 14.2.8.2 Release Termination

This procedure is the same as that defined in the subclause "Release" in ITU-T Recommendation Q.1950 [23] (see 3GPP TS 29.205 [7]) including a Subtract command in the transaction with the following additions.

#### 1 Sub.req (Release termination) MGC to MGW

Address Information	Control information	Bearer information
	Transaction ID = z	
	Context ID = $c1/ALL$	
	Termination ID = bearer1/ALL	

#### 2 Sub.resp (Release termination) MGW to MGC

Address Information	Control information	Bearer information
	Transaction ID = z	
	Context ID = c1 ALL	
	Termination ID = bearer1 ALL	
	If requested	
	Statistics= Ctmbits	

## 14.2.9 Bearer Released

This procedure is the same as that defined in the subclause "BNC Release" in ITU-T Recommendation Q.1950 [23] (see 3GPP TS 29.205 [7]) with the following clarification:

Termination ID shall be provided in the response.

## 14.2.10 Bearer Established

This procedure is the same as that defined in the subclause "BNC Established" in ITU-T Recommendation Q.1950 [23] (see 3GPP TS 29.205 [7]) with the following clarification:

Termination ID shall be provided in the response.

## 14.2.11 Send Tone

This procedure is the same as that defined in the subclause "Media Content Insertion" - "Insert Tone" in ITU-T Recommendation Q.1950 [23] (see 3GPP TS 29.205 [7]) with the following additions.

Address Information	Control information	Bearer information
	If CAMEL Prepaid Warning Tone	
	Signal = warning tone	
	Or	
	Signal = flextone	

Signal Direction shall be either "internal" or "external".

Only the Tone Signal Ids shall be used, not the Tone Ids within the PlayTone Signal Id.

## 14.2.12 Play Announcement

This procedure is the same as that defined in the subclause "Media Content Insertion" - "Insert Announcement" in ITU-T Recommendation Q.1950 [23] (see 3GPP TS 29.205 [7]) with the following clarification s:.

Signal Direction shall be either "internal" or "external".

Stream mode may be maintained as for the ongoing call or may be changed to "send only".

## 14.2.13 Send DTMF

This procedure is the same as that defined in the subclause "Media Content Insertion" - "Insert Digit" in ITU-T Recommendation Q.1950 [23] (see 3GPP TS 29.205 [7]). The MGW shall ensure the minimum duration timing and minimum interval timing is achieved in accordance with the DTMF timing defined in TS 23.014 [27]. Maximum duration shall also be controlled by the MGW if required by the network.

## 14.2.14 Detect DTMF

This procedure is the same as that defined in the subclause "Media Content Detection" - "Detect Digit" in ITU-T Recommendation Q.1950 [23] (see 3GPP TS 29.205 [7]) with the exception that "long tone detected" (Event Id ltd) shall not be used.

Parameter Duration shall not be used.

All digits shall be requested i.e. Tone\_Id shall be wildcarded.

## 14.2.15 Report DTMF

This procedure is the same as that defined in the subclause "Detected Digit" in ITU-T Recommendation Q.1950 [23] (see 3GPP TS 29.205 [7]) with the following clarification:

Termination ID shall be provided in the response.

# 14.2.16 Announcement Completed

This procedure is the same as that defined in the subclause "Signal Completion" in ITU-T Recommendation Q.1950 [23] (see 3GPP TS 29.205 [7]) with the following clarification:

Termination ID shall be provided in the response.

# 14.2.17 Activate Voice Processing Function

When the procedure "Activate Voice Processing Function" (VPF) is required the following procedure is initiated:

The MGC sends an ADD.req, MOD.req or MOV.req command with the following information.

## 1 ADD.req/MOD.req/MOV.req (..., Activate Voice Processing Function) MGC to MGW

Address Information	Control information	Bearer information
	Transaction ID = z	
	Context ID = c1	
	Termination ID = bearer1	
	ActivateVPF "ec"= on/off	

When the MGW receives the command, it shall associate the relevant voice processing function resources with the specified termination.

When the processing of command (1) is complete, the MGW may initiate the "Voice Processing Function Ack" procedure.

## 2 ADD.resp/MOD.resp/MOV.resp (Voice Processing Function Ack) MGW to MGC

Address Information	Control information	Bearer information
	Transaction ID = z Context ID = c1	
	Termination ID = bearer1	

## 14.2.18 Reserve Circuit

This procedure is activated when the "Reserve Circuit" procedure is initiated.

An ADD.req command is sent with the following information.

Address Information	Control information	Bearer information
	Transaction ID = z Termination ID = bearer1	Bearer Service Characteristics
	Context Requested:	If data call, Access Termination: PLMN capabilities
	Context ID = ? Context Provided:	If GSM data call, Access Termination:
	Context ID = c1	GSM channel coding = coding
	State= ctmstate Transport= ctmtransport Version= ctmtext version	
	If indication on Protocol Negotiation Result requested: NotificationRequested (Event ID = x, "Prot Negotiation Result")	
	<ul> <li>If indication on Rate Change requested:</li> <li>NotificationRequested (Event ID = x, "RateChange")</li> <li>If notification on CTM negotiation result requested:</li> <li>NotificationRequested (Event ID = x, " connchange ")</li> </ul>	
	If indication on Bearer Released requested: NotificationRequested (Event ID = x, "BNC Release (Cause)") – as defined in ITU-T Recommendation Q.1950 [23]	

1	ADD.req (Reserve	_Circuit)	CSM to	BIWF
---	------------------	-----------	--------	------

Upon completion of processing command (1) an ADD.resp command (2) is sent.

#### 2 ADD.resp BIWF to CSM

Address Information	Control information	Bearer information
	Transaction ID = z	
	Context ID = c1	
	TerminationID = bearer1	

## 14.2.19 Tunnel Information Up

This procedure is the same as that defined in the subclause "Tunnel" in ITU-T Recommendation Q.1950 [23] (see 3GPP TS 29.205 [7]) with the clarification that BT/TunOpt = ? and BT/TunOpt = NO shall not be used.

NOTE: This procedure is always initiated from the MGW.

## 14.2.20 Tunnel Information Down

This procedure is the same as that defined in the subclause "Tunnel" in ITU-T Recommendation Q.1950 [23] (see 3GPP TS 29.205 [7]) with the clarification that BT/TunOpt = ? and BT/TunOpt = NO shall not be used.

NOTE: This procedure is always initiated from the MGC.

# 14.2.21 Tone Completed

This procedure is the same as that defined in the subclause "Signal.Completion" in ITU-T Recommendation Q.1950 [23] (see 3GPP TS 29.205 [7]) with the following clarification:

Termination ID shall be provided in the response.

# 14.2.22 Stop Announcement

This procedure is the same as that defined in the subclause "Insert Announcement" in ITU-T Recommendation Q.1950 [23] (see 3GPP TS 29.205 [7]) with the following clarification. The signal descriptor shall not include any signal.

## 14.2.23 Stop Tone

This procedure is the same as that defined in the subclause "Insert Tone" in ITU-T Recommendation Q.1950 [23] (see 3GPP TS 29.205 [7]) with the following clarification. The signal descriptor shall not include any signal.

## 14.2.24 Stop DTMF Detection

This procedure is the same as that defined in the subclause "Detect Digit" in ITU-T Recommendation Q.1950 [23] (see 3GPP TS 29.205 [7]) with the following clarification. The eventDescriptor shall not include any event.

## 14.2.25 Stop DTMF

This procedure is the same as that defined in the subclause "Media Content Insertion" - "Insert Digit" in ITU-T Recommendation Q.1950 [23] (see 3GPP TS 29.205 [7]). The signal descriptor shall not include any signal. The MGW shall ensure the minimum duration timing and minimum interval timing is achieved in accordance with the DTMF timing defined in TS 23.014 [27]. Maximum duration shall also be controlled by the MGW if required by the network.

## 14.2.26 Confirm Char

This procedure is the same as that defined in the subclause "Confirm Char" in ITU-T Recommendation Q.1950 [23] (see 3GPP TS 29.205 [7]).

## 14.2.27 Modify Char

This procedure is the same as that defined in the subclause "Modify Char" in ITU-T Recommendation Q.1950 [23] (see 3GPP TS 29.205 [7]).

## 14.2.28 Reserve Char

This procedure is the same as that defined in the subclause "Reserve Char" in ITU-T Recommendation Q.1950 [23] (see 3GPP TS 29.205 [7]).

## 14.2.29 Bearer Modified

This procedure is the same as that defined in the subclause "BNC Modified" in ITU-T Recommendation Q.1950 [23] (see 3GPP TS 29.205 [7]).

## 14.2.30 Bearer Modification Failed

This procedure is the same as that defined in the subclause "BNC Modification failure" in ITU-T Recommendation Q.1950 [23] (see 3GPP TS 29.205 [7]).

## 14.2.31 TFO Activation

When the procedure "TFO activation" is required the following procedure is initiated:

The MGC sends a ADD.req, MOD.req or MOV.req command with the following information.

Address Information	Control information	Bearer information
	Transaction ID = z	
	Context ID = $c1$	
	Termination ID = bearer1	
	tfoenable = tfoactvalue	
	If TFO codec list:	
	Property= codeclist	

1 ADD.req/MOD.req/MOV.req (TFO activation) MGC to MGW

When the processing of command (1) is complete, the MGW initiates the following procedure.

2 ADD.resp/MOD.resp/MOV.resp (TFO activation) MGW to MGC
--

Address Information	Control information	Bearer information
	Transaction ID = z	
	Context ID = c1	
	TerminationID=bearer1	

## 14.2.32 Optimal Codec and Distant List\_Notify

When the procedure "Optimal Codec and Distant List" is required the following procedure is initiated:

The MGC sends a ADD.req, MOD.req or MOV req. command with the following information.

Address Information	Control information	Bearer information
	Transaction $ID = z$	
	Context ID = $c1$	
	Termination ID = bearer1	
	Property= codeclist	
	NotificationRequested (Event ID = $x$ ,	
	"Codec modify")	
	NotificationRequested (Event ID = $x$ ,	
	"Distant List")	

## 1 ADD.req/MOD.req/MOV.req (Codec modify and distant list) MGC to MGW

When the processing of command (1) is complete, the MGW initiates the following procedure.

Address Information	Control information	Bearer information
	Transaction ID = z	
	Context ID = c1	
	TerminationID= bearer1	

## 14.2.33 Codec Modify

When the procedure "Codec Modify" is required the following procedure is initiated:

The MGW sends a NOT.req command with the following information.

Address Information	Control information	Bearer information
	Transaction ID = $z$ Context ID = $c1$ Termination ID = bearer1	
	Event_ID (Event ID = x, "Optimal codec")	

#### 1 NOT.req (Codec modify) MGW to MGC

When the processing of command (1) is complete, the MGW initiates the following procedure.

## 2 NOT.resp (Codec modify) MGC to MGW

Address Information	Control information	Bearer information
	Transaction ID = $z$ Context ID = $c1$ Termination ID = bearer1	

## 14.2.34 Distant Codec List

When the procedure "Distant Codec List" is required the following procedure is initiated:

The MGW sends a NOT.req command with the following information.

#### 1 NOT.req (Distant codec list) MGW to MGC

Address Information	Control information	Bearer information
	Transaction ID = z Context ID = c1 Termination ID = bearer1	
	Event_ID (Event ID = x, "Distant list")	

When the processing of command (1) is complete, the MGW initiates the following procedure.

## 2 NOT.resp (Distant codec list) MGC to MGW

Address Information	Control information	Bearer information
	Transaction ID = z	
	Context ID = c1	
	Termination ID = bearer1	

## 14.2.35 Command Rejected

When the procedure "Command Reject" is required the following procedure is initiated:

The MGW/MGC sends .resp to any command.req with the following information.

## 1 ANYcommand.resp (command reject ) MGW/MGC to MGC/MGW

Address Information	Control information	Bearer information
	Transaction ID = z	
	Context ID = c1 or no context	
	Reason=Error	

# 14.2.36 Modify Bearer Characteristics

This procedure is the same as that defined in the subclause "Modify Char" in ITU-T Recommendation Q.1950 [23] (see 3GPP TS 29.205 [7]) with additions as shown below.

Address Information	Control information	Bearer information
	If framing protocol used:	If data call and Access Termination or Anchor MGW Network
	UP mode = mode	Termination:
	UPversion =version	PLMN bearer capbility =
	Delivery of erroneous SDUs=value	PLMN capability (NOTE2)
	Interface=interface	If GSM data call and (Access
		Termination or Anchor MGW
	If support mode:	Network Termination):
	Initdirection=initdir	GSM channel coding=coding
	If data call and Non-Anchor MGW RAN-side termination: Bitrate = bitrate (NOTE1)	
	If indication on Protocol Negotiation Result requested: NotificationRequested (Event ID = x, "Prot Negotiation Result")	
	If indication on Rate Change requested: NotificationRequested (Event ID = x, "RateChange")	

If the "Modify Bearer Characteristics" procedure contains a codec that is not currently in use at the Termination when it receives this procedure, and if the framing protocol is used in support mode, the MGW shall be prepared to handle a framing protocol initialisation. If the "Modify Bearer Characteristics" contains no codec or the codec that is already in use at the Termination when it receives this procedure, the MGW does not need to be prepared to handle a framing protocol initialisation.

# 14.2.37 Protocol Negotiation Result

When the procedure "Protocol Negotiation Result" is required the following procedure is initiated:

The MGW sends a NOT.req command with the following information.

Address Information	Control information	Bearer information
	Transaction ID = $z$	
	Context $ID = c1$	
	Termination ID = bearer1	
	Event_ID (Event ID = x, "Result",	
	"Cause")	

## 1 NOT.req (Protocol negotiation result) MGW to MGC

When the processing of command (1) is complete, the MGW initiates the following procedure.

#### 2 NOT.resp (Protocol negotiation result) MGC to MGW

Address Information	Control information	Bearer information
	Transaction ID = z	
	Context ID = c1	
	Termination ID = bearer1	

# 14.2.38 Rate Change

When the procedure "Rate Change" is required the following procedure is initiated:

The MGW sends a NOT.req command with the following information.

## 1 NOT.req (Rate change) MGW to MGC

Address Information	Control information	Bearer information
	Transaction ID = $z$ Context ID = $c1$ Termination ID = bearer1	
	Event_ID (Event ID = x, "Rate")	

When the processing of command (1) is complete, the MGW initiates the following procedure.

## 2 NOT.resp (Rate change) MGC to MGW

Address Information	Control information	Bearer information
	Transaction ID = z	
	Context $ID = c1$	
	Termination ID = bearer1	

# 14.2.39 Bearer Modification Support

When the procedure "Bearer Modification Support" is required, the following procedure is initiated:

The MGW sends a NOT.req command with the following information to indicate that the bearer can be modified.

## 1 NOT.req (Bearer Modification Support) MGW to MGC

Address Information	Control information	Bearer information
	Transaction ID = $z$ Context ID = $c1$ Termination ID = bearer1	
	Event_ID (Event ID = x, "Bearer modification possible")	

When the processing of command (1) is complete, the MGW initiates the following procedure.

2	NOT.resp (Bearer Modifi	cation Support)	MGC to MGW
---	-------------------------	-----------------	------------

Address Information	Control information	Bearer information
	Transaction ID = z	
	Context $ID = c1$	
	Termination ID = bearer1	

# 14.2.40 CTM report

When the procedure "CTM report" is required the following procedure is initiated:

The MGW sends a NOT.req command with the following information.

Address Information	Control information	Bearer information
	Transaction ID = z Context ID = c1 Termination ID = bearer1	
	Event_ID (Event ID = x, " connchng ")	

# 1 NOT.req (CTM report) MGW to MGC

When the processing of command (1) is complete, the MGC initiates the following procedure.

### 2 NOT.resp (CTM report) MGC to MGW

Address Information	Control information	Bearer information
	Transaction ID = z	
	Context $ID = c1$	
	Termination ID = bearer1	

# 14.2.41 Prepare IP transport

This procedure is activated when the "Prepare IP transport" procedure is initiated.

An ADD.req command is sent with the following information.

Address Information	Control information	Bearer information
IP Transport Address=?	Transaction ID = z	If data call, Access Termination:
	Termination ID = ?	PLMN bearer capability =
UDP port =?	Logical Port ID = y	PLMN capability(NOTE2)
	If Context Requested:	If GSM data call, Access
	Context ID = ?	Termination:
	If Context Provided:	GSM channel coding = coding
	Context ID = c1	
	UP mode = mode	If data call and Non-Achor RAN
	UP version = version	termination: Bearer Service Characteristics
	Delivery of erroneous SDUs = value	(NOTE 1)
	Interface = interface	
		If speech call, Access Termination:
	If support mode:	Codec
	Initdirection = initdir	
		Bearer Characteristics = "IP"
	State= ctmstate	
	Transport= ctmtransport	
	Version= ctmtext version	
	If data call and Non-Anchor RAN	
	termination:	
	Bitrate = bitrate (NOTE1)	
	Notification_Requested (Event ID =	
	x, "BNC Connected", "BNC Release	
	(Cause)","BNC Modifed", "BNC Mod	
	Failed")– as defined in ITU-T	
	Recommendation Q.1950 [23]	
NOTE1 : Bearer Service Characte	ristics shall be excluded when Bitrate is	s included except for the case when
bitrate = 6400 and then Bearer Service Characteristics may be included. Bitrate is optional for		
	hen the data rate is 64k bits/s.	-
NOTE2: Bearer Service Character	istics shall be excluded when this prope	erty is included.

# 1 ADD.req (Prepare IP transport) MGC to MGW

When the processing of command (1) is complete, the MGW initiates the following procedure.

Address Information	Control information	Bearer information
IP-Transport Address=Ipaddress	Transaction ID = z	
	Context ID = c1	
UDP port =UDPport	Termination ID = bearer1	

#### 2 ADD.resp (Prepare IP transport) MGW to MGC

# 14.2.42 Modify IP transport address

This procedure is activated when the "Modify IP transport address" procedure is initiated.

A MOD.req command is sent with the following information.

### 1 MOD.req (Modify IP transport address) MSC to MGW

Address Information	Control information	Bearer information
IP-Transport Address=Ipaddress	Transaction ID = z	
	Context ID = c1	
UDP port =UDP port	Termination ID = bearer1	

When the processing of command (1) is complete, the MGW initiates the following procedure.

### 2 MOD.resp (Modify Ip transport address) MGW to MGC

Address Information	Control information	Bearer information
	Transaction ID = z	
	Context $ID = c1$	
	TerminationID=bearer1	

# 14.2.43 Reserve Bearer Characteristics

This procedure is the same as that defined in the subclause "Reserve Char" in ITU-T Recommendation Q.1950 [23] (see 3GPP TS 29.205 [7]) with additions as shown below.

Address Information	Control information	Bearer information
	If framing protocol used:	
	UP mode = mode UPversion =version Delivery of erroneous SDUs=value Interface=interface Initdirerection=initdirection	

If the "Reserve Bearer Characteristics" procedure contains a codec that is not currently in use at the Termination when it receives this procedure, and if the framing protocol is used in support mode, the MGW shall be prepared to handle a framing protocol initialisation. If the "Reserve Bearer Characteristics" contains no codec or the codec that is already in use at the Termination when it receives this procedure, the MGW does not need to be prepared to handle a framing protocol initialisation.

# 14.2.44 Confirm Bearer Characteristics

This procedure is the same as that defined in the subclause "Confirm Char" in ITU-T Recommendation Q.1950 [23] (see 3GPP TS 29.205 [7]) with additions as shown below.

Address Information	Control information	Bearer information
	If framing protocol used:	
	UP mode = mode UPversion =version Delivery of erroneous SDUs=value Interface=interface Initdirerection=initdirection	

If the "Confirm Bearer Characteristics" procedure contains a codec that is not currently in use at the Termination when it receives this procedure, and if the framing protocol is used in support mode, the MGW shall be prepared to handle a framing protocol initialisation. If the "Confirm Bearer Characteristics" contains no codec or the codec that is already in use at the Termination when it receives this procedure, the MGW does not need to be prepared to handle a framing protocol initialisation.

# 14.2.45 Emergency Call Indication

This procedure is the same as that defined in the subclause " ECS\_Indication " in ITU-T Recommendation Q.1950 Annex F [23] (see 3GPP TS 29.205 [7]) with additions as shown below.

Address Information	Control information	<b>Bearer information</b>
Or as per flow 14.2.4	Or as per flow 14.2.4	Or as per flow 14.2.4
Establish Bearer	Establish Bearer	Establish Bearer
	With the following additions:	
Or as per flow 14.2.5	If Context Requested & Emergency Call:	Or as per flow 14.2.5
Prepare Bearer	Emergency Call Indication	Prepare Bearer
Or as per flow 14.2.12	Or as per flow 14.2.5	Or as per flow 14.2.12
Play Announcement	Prepare Bearer	Play Announcement
•	With the following additions:	-
Or as per flow 14.2.18	If Context Requested & Emergency Call:	Or as per flow 14.2.18
Reserve_Circuit	Emergency Call Indication	Reserve_Circuit
Or as per flow 14.2.41	Or as per flow 14.2.12	Or as per flow 14.2.41
Prepare_IP_transport	Play Announcement	Prepare_IP_transport
	With the following additions:	
	If Context Requested & Emergency Call:	
	Emergency Call Indication	
	Or as per flow 14.2.18	
	Reserve_Circuit	
	With the following additions:	
	If Context Requested & Emergency Call:	
	Emergency Call Indication	
	Or as per flow 14.2.41	
	Prepare IP transport	
	With the following additions:	
	If Context Requested & Emergency Call:	
	Emergency Call Indication	

# 15 UMTS packages

# 15.1 Mandatory UMTS packages

The following package shall be supported for the UMTS Bearer Independent Circuit-Switched Core Network:

- 3GUP (User Plane) package (see subclause 15.1.1).

# 15.1.1 3GUP package.

PackageID: threegup (0x002f) Version: 1

Extends: None

This package identifies that the User Plane package is used for the termination. It also contains some parameters for the User Plane functions in the MGW.

The UP Protocol operates independently of the stream mode property, i.e. type 14 UP PDUs (which are used for inband UP signalling) can be transported between UP peers, irrespective of the stream mode direction. However, other types of UP PDUs shall be handled according to the stream mode property.

### 15.1.1.1 Properties

UP Mode of operation:

PropertyID: mode (0x0001).

Description: Defines the mode of operation of the User Plane functions , for further definitions see 3GPP TS 25.415 [4] and 29.415 [8].

Type: Enumeration.

Possible Values:

- "Trans" (0x0001) Transparent mode.
- "Supp" (0x0002) Support mode for predefined SDU sizes.

Default: "Trans" (0x0001) Transparent mode.

Defined in: Local Control descriptor.

Characteristics: Read/Write.

UP versions:

PropertyID: upversions (0x0002).

Description: Defines the required versions of the UP mode of operation.

Type: Sub-list of enumeration.

Possible Values:

- "1" (0x01)	Version 1.
--------------	------------

- "2" (0x02) Version 2.
- "3" (0x03) Version 3.
- "4" (0x04) Version 4.
- "5" (0x05) Version 5.
- "6" (0x06) Version 6.
- "7" (0x07) Version 7.
- "8" (0x08) Version 8.
- "9" (0x09) Version 9.
- "10" (0x0A) Version 10.

- "11" (0x0B) Version 11.
- "12" (0x0C) Version 12.
- "13" (0x0D) Version 13.
- "14" (0x0E) Version 14.
- "15" (0x0F) Version 15.
- "16" (0x10) Version 16.
- Default: "1" (0x01) Version 1.

Defined in: Local Control descriptor.

Characteristics: Read/Write.

Delivery of erroneous SDUs:

PropertyID: delerrsdu (0x0003).

Description: Indicates how erroneous SDUs should be handled. If it is set to YES then the UP entity implements error checking and sets Frame Quality Classification (FQC) bits accordingly; bad frames are delivered to the UP layer. If it is set to NO then the UP entity performs error checking and if a bad frame is detected then it is discarded. These settings are required only when the payload is to be examined by upper layer services; an MGW may ignore the settings of this parameter if it passes frames transparently through the UP entities. If it is set to NA then no checking is performed.

Type: Enumeration.

Possible Values:

- "Yes" (0x0001) Yes.
- "No" (0x0002) No.
- "NA" (0x0003) Not Applicable.

Default: "NA" (0x0003) Not Applicable.

Defined in: Local Control descriptor.

Characteristics: Read/Write.

Interface:

PropertyID: interface (0x0004).

Description: Indicates the type of interface on which the termination is used.

Type: Enumeration.

Possible Values:

- "RAN" (0x0001) Iu interface.
- "CN" (0x0002) Nb interface.

Defined in: Local Control descriptor.

Characteristics: Read/Write.

Initialisation Direction:

PropertyID: initdir (0x0005).

Description: Indicates whether or not the termination in the MGW should expect initialisation information, or initiate UP initialisation itself.

For a termination with property "interface = CN":

- If Initialisation Direction is set to Incoming then the MGW shall expect to receive an initialisation either at this termination or from an other Nb or Iu termination in the same context.
- If Initialisation Direction is set to outgoing, then the MGW shall send out an initialisation procedure from this termination. If another termination in the same context is initialised with the same codec type and configuration the MGW should re-use the RFCI values for its Initialisation PDU, otherwise it must assign its own values.

For a termination with property "interface = RAN":

- If Initialisation Direction is set to "incoming", then the initialisation received at this termination is from the originating RAN and can be forwarded internally to other terminations for subsequent UP initialisations.
- If Initialisation Direction is set to "outgoing", then initialisations received are from the terminating RAN and cannot be forwarded internally. RFCI value correction can be performed at this termination, and initialisations can be sent out to the RAN.

Examples for the usage of this property are given in annex B.

Type: Enumeration.

Possible Values:

- "In" (0x0001) Incoming.
- "Out" (0x0002) Outgoing.

Defined in: Local Control descriptor.

Characteristics: Read/Write.

# 15.1.1.2 Events

None.

15.1.1.3 Signals

None.

15.1.1.4 Statistics

None.

### 15.1.1.5 Procedures

The MGC uses this package to indicate to the MGW that the Iu (or Nb) User Plane is used between the RNC (or distant MGW) and the MGW. The package is sent in the Establish bearer, Modify Bearer Characteristics and Prepare bearer procedures. For more information on the User Plane and for a description of 'UP mode of operation', 'UP versions' and 'Delivery of erroneous SDUs' see 3GPP TS 25.415 [4].

The following procedures are valid for UP in Support Mode:

- The MGW shall be able to initiate and respond to the UP control procedures (PDU type 14 frames) independently of the Stream Mode during the call establishment phase, i.e. when not in TrFO.

- Otherwise, during TrFO the MGW shall be able to forward UP control procedures (PDU type 14 frames) received at one termination to the other termination.
- The UP Initialisation procedure is always acknowledged between MGW peers. If an MGW receives a request for a notification for the bearer establishment then the MGW shall not send the notification until after it has either sent or received the acknowledgement for the UP initialisation.
- The MGW shall always store RFCI parameters against the MGW termination that received or that sent the UP initialisation.
- If an MGW has the UP termination property Initialisation Direction = Incoming then it expects to either receive an Initialisation (externally) or after receiving initialisation information internally send an initialisation (externally), based on what occurs first.
- If an MGW has UP termination property Initialisation Direction = Outgoing and interface CN, then it generates a network originated Initialisation PDU as soon as the bearer towards the succeeding node is successfully established, with RFCIs corresponding to the last codec configured on the termination. If another termination in the same context is initialised with the same codec type and configuration the MGW should re-use the RFCI values for its Initialisation PDU, otherwise it must assign its own values. The initialisation information sent by the MGW depends on the service that the bearer supports. For CSD service see 3GPP TS 29.007 [6] chapter 11.5. For speech service see 3GPP TS 26.102 [26] chapter 8.
- If an MGW has UP termination property Initialisation Direction = Outgoing and interface RAN, then it expects to receive an Initialisation externally. It shall not pass the initialisation parameters internally. It may initiate RFCI Value Correction out from this termination.
- A CN incoming or outgoing termination having already completed its UP initialisation towards a peer MGW shall not send externally any new UP initialisation except if a reserve / modify characteristic procedure occured on that termination since the last initialisation.
- RAN Outgoing termination may perform, during its lifetime, subsequent RFCI Value corrections, e.g. due to changes of RFCIs on other terminations.
- If an MGW has two terminations in the same context defined as supporting the UP package and with Initialisation Direction incoming, then when it receives an Initialisation procedure from one side (provided the bearer connection from the other termination to its peer MGW is established) it shall start the UP initialisation procedure towards the peer MGW. The MGW shall perform this procedure independently of the through-connection of the terminations in the context. The MGW shall relay control information from the first initialisation to the UP peer for use at the subsequent initialisation. Also, subsequent control procedures received on one UP shall be relayed to the other UP entity when the two UP entities are connected within the MGW. This behaviour is described in more detail in Annex A. When adding a new CN incoming termination to a context that has already a RAN or CN incoming termination, if the existing termination has already completed its UP initialisation, the MGW shall not start an initialisation procedure on the new termination based on the control information already stored at the initialised incoming termination in the context.
- If an MGW has one termination with properties "interface = RAN" and "initialisation direction = outgoing" and another termination with property "initialisation direction = Incoming" in the same context, then the MGW shall not forward the UP initialisation from the Incoming termination until it has received a UP initialisation at the "RAN"/"outgoing" side. If the codec type and codec modes configured on both terminations are identical, and if the RFCI values stored at the "incoming" termination do not match the RFCI values stored at the "outgoing" RAN side then "RFCI Value Correction" may be performed to the "outgoing" RAN side: The MGW starts UP initialisation with the RFCI values 'relayed' from the "Incoming" side. No "RFCI Value Correction" is permitted at an outgoing RAN termination whose Iu initialisation negotiates the version 1 of the support mode, at an "incoming" Iu termination.
- If a new RAN outgoing termination is added to a context that has already a RAN incoming or CN incoming termination, and if the existing termination has already completed its UP initialisation, the MGW may carry out a RFCI value correction on the new RAN outgoing termination., The control information to be used for the RFCI value correction shall be relayed from the initialised incoming termination in the context.
- No RFCI value correction shall be triggered for data call.
- As an implementation option, "RFCI Value Correction" may be delayed if terminations are not throughconnected; it will be triggered by connection modification. Otherwise it shall be performed immediately

- If "RFCI Value Correction" is not performed the MGW shall map the indexes for frames from one side to the RFCI indexes for frames from the other side. This behaviour is described in more detail in Annex A.
- If an MGW has two RAN terminations connected to the same context then the "RFCI Value Correction" is performed by the Outgoing termination.
- If an MGW has two terminations which support the UP package connected to the same context and both RFCI sets match then the MGW may pass frames transparently through the UP entities; no monitoring of the frames is performed, provided that the terminations are through-connected. This behaviour is described further in Annex A.
- If the MGW is passing frames transparently, no UP monitoring is performed. When the MGW receives an H.248 procedure request which requires interpretation or interaction with the UP, then it shall resume its UP protocol responsibilities, i.e. perform monitoring or termination of the UP protocol.
- If an MGW sends an FP UP initialization message from a termination, the MGW shall only offer versions of the FP UP, which are given in the property "UP versions" of this termination and which are supported by the MGW for this termination.
- If an MGW receives an FP UP initialization message at a termination, the MGW shall only positively acknowledge this initialization message, if versions of the FP UP are offered, which are given in the property "UP versions" and which are supported at the MGW for this termination. In the positive FP UP initialization acknowledge message, the MGW shall select one of these versions. If none of these versions are offered in the FP UP initialization message, the MGW shall send a negative FP UP acknowledge message and it shall not forward the initialization to a possible second FP UP termination in the same context.
- If PCM is used on the Nb then FP UP initialization shall be performed by the termination with property "Outgoing". If the termination property is "Incoming" then it shall receive the RFCI's from its IuFP peer (or from internal MGW termination with IuFP and same codec). If IuFP is defined on another termination in the MGW but the codec is different, i.e. not TrFO then the relaying of RFCI's shall not be performed. These IuFP peer connection shall be seen as completely separate.
- the UP initialisation information attached to a termination (RFCI values, codec type and mode(s), UP initialisation completed or not) are kept unchanged when the termination is moved to a new context.
- the initialisation direction may be changed during the lifetime of a termination ; upon such a change, the MGW shall apply the behaviour attached to the new initialisation direction.

The procedures for a termination configured in UP Transparent Mode are those described in 3GPP TS 25.415 [4].

- 15.1.2 Void
- 15.1.3 Void
- 15.1.4 Void
- 15.1.5 Void
- 15.1.6 Void
- 15.1.7 Void
- 15.1.8 Void
- 15.1.9 Void

#### **Optional UMTS packages** 15.2

The following packages may be supported by the UMTS Bearer Independent Circuit-Switched Core Network as required by the network services deployed in the network:

- Circuit Switched Data package (see subclause 15.2.1);
- TFO package (see subclause 15.2.2);
- 3G Expanded Call Progress Tones Generator package (see subclause 15.2.3);
- Modification of Link Characteristics Bearer Capability package (see subclause 15.2.4);
- Enhanced Circuit Switched Data package (see subclause 15.2.5);
- Cellular Text telephone Modem Text Transport package (see subclause 15.2.6); \_
- IP transport package (see subclause 15.2.7);
- Flexible Tone Generator Package (see subclause 15.2.8).

#### 15.2.1 Circuit Switched Data package

PackageID: threegcsd (0x0030) 1

Version:

Extends: None

This package contains the information needed to be able to support GSM and UMTS Circuit Switched Data from the media gateway.

#### 15.2.1.1 Properties

PLMN BC:

PropertyID: plmnbc (0x0001).

Description: The PLMN Bearer Capability.

Type: Octet string.

Possible values:

- Specified in the subclause "Bearer capability" in 3GPP TS 24.008 [3].

Defined in: Local Control Descriptor.

Characteristics: Read/Write.

GSM channel coding:

PropertyID: gsmchancod (0x0002).

Description: Channel information needed for GSM.

Type: Octet string.

Possible values:

- The second octet of Chosen Channel as specified in the subclause "Chosen Channel" in 3GPP TS 48.008 [9].

Defined in: Local Control Descriptor.

Characteristics: Read/Write.

# 15.2.1.2 Events

Protocol Negotiation Result:

EventID: protres (0x0001).

Description: This event is used to report the result of the protocol negotiation.

EventsDescriptor Parameters: None.

ObservedEventsDescriptor Parameters:

- Negotiation Result:
  - ParameterId: result (0x0001).
  - Description: reports whether the protocol negotiation has been successful.
  - Type: Enumeration.
  - Possible Values:
    - o "Success" (0x0001): the protocol negotiation on the termination has been successful.
    - "Failure" (0x0000): the protocol negotiation on the termination has failed.
- Possible Failure Cause:
  - ParameterId: cause (0x0002).
  - Description: indicates the possible failure cause.
  - Type: Enumeration.
  - Possible Values:
    - o "Unsp" (0x0001): the protocol negotiation has failed for an unspecified reason.
    - o "V8V34" (0x0002): the V.8 or the V.34 protocol negotiation has failed (modem termination only).

Rate Change:

EventID: ratechg (0x0002).

Description: This event is used to report a rate change. For example for GSM FAX if the detected rate does not match the channel rate the MGW shall use this to request a new channel rate. See CMM in 3GPP TS 43.045 [32].

EventsDescriptor Parameters: None.

ObservedEventsDescriptor Parameters:

- New Rate:
  - ParameterId: rate (0x0001).
  - Description: reports the new rate for the termination.
  - Type: Integer.
  - Possible Values: transmission rate in bits per second, rounded to the nearest integer value. The value must be a valid bitrate; one of the following rates: 2400, 4800, 9600, 14400, 28800, 57600. An invalid rate shall cause the call to be released by the MSC Server.

### 15.2.1.3 Signals

Activate Protocol:

SignalID: actprot (0x0001).

Description: Activate the higher layer protocol.

Signal type: Brief.

Duration: N/A.

Additional parameter:

- Local Peer Role:
  - ParameterID: localpeer (0x0001).
  - Type: Enumeration.
  - Possible values:
    - o "Orig" (0x0000): originating.
    - o "Term" (0x0001): terminating.
  - Description: This parameter is optional, but is required for modem and fax calls. It is used to inform the modem whether it should act as originating or terminating peer. This parameter is only included within signal towards the radio access.

## 15.2.1.4 Statistics

None.

### 15.2.1.5 Procedures

This package is used to set up data calls within the CS domain. For more information on the IWF, refer to 3GPP TS 29.007 [6].

When the Media Gateway Controller initiates the "Establish Bearer" procedure, the "Prepare Bearer" procedure, the "Modify Bearer" procedure or the "Reserve Circuit" procedure, it shall provide the PLMN BC ("plmnbc" property above) for the termination on the mobile side and the ISDN BC (standard H.248 properties, subclause "Bearer Capabilities") for the termination on the fixed side. For a mobile-to-mobile call, it shall provide the PLMN BC on both terminations.

The presence of the PLMN BC property may trigger the use of the IWF.

Once the bearer has been established, after B-answer, the "Activate Interworking Function" procedure is used to activate the IWF. The Activate Protocol signal ("actprot") will start the negotiation of the layer 2 protocols on both sides. If a modem or fax service is requested, the signal shall contain the Local Peer Role parameter ("localpeer"), to tell the modem whether it should act as originating or terminating peer.

NOTE: The Activate Protocol signal is needed only after B-answer as described above, to activate the protocol timers at the correct time. This is the only time when this signal is needed (specifically, the signal is not used after a handover sequence or for lawful interception).

The IWF Protocol Indication notifications are used by the MGW to inform the MSC server about IWF protocol events. The MSC has to request the detection of the events "Protocol Negotiation Result" and "Rate Change" in the "Activate IWF" procedure, the "Establish Bearer" procedure, the "Prepare Bearer" procedure, the "Modify Bearer" procedure or the "Reserve Circuit" procedure.

For handover to GSM, or change of channel characteristics within the GSM network, the property GSM Channel Coding ("gsmchancod"), which contains the information about the channel type and the number of channels, shall be transmitted to the termination on the mobile side in the "Establish Bearer", the "Prepare Bearer" and the "Reserve Circuit" procedures together with the PLMN BC. The presence of the GSM Channel Coding property also indicates that the termination is using a GSM access network.

If the MGW has requested a rate change due to GSM fax rate mismatch (CMM procedure see [32]) then it shall suspend transmission until it the MSC Server has modified the PLMN Bearer Capability and GSM Channel Coding property to match the required rate. If this occurs while other context manipulations are occurring the MGW shall only resume transmission when the streams are bothway connected and the PLMN Bearer Capability and Channel Coding are correct. The MGW shall not send subsequent rate change notifications while the outstanding rate change has not been performed by the MSC Server.

# 15.2.2 TFO package

The addition of text encoding for the TFO codec list is for further study.

PackageID:	threegtfoc (0x0031)
Version:	1
Extends:	None

This package defines events and properties for Tandem Free Operation (TFO) control. TFO uses inband signalling and procedures for Transcoders to enable compressed speech to be maintained between a tandem pair of transcoders. This package allows an MGW which has inserted a transcoder to support TFO.

# 15.2.2.1 Properties

**TFO Activity Control:** 

PropertyID: tfoenable (0x0001).

Description: Defines if TFO is enabled or not.

Type: Enumeration.

Possible Values:

- "On" (0x0001): TFO is enabled, TFO protocol is supported.
- "Off" (0x0002): TFO is not enabled, TFO protocol is not initiated or terminated.

Defined in: Local Control descriptor.

Characteristics: Read/Write.

TFO Codec List:

PropertyID: codeclist (0x0002).

Description: List of codecs for use in TFO protocol, the Local Used Codec (see 3GPP TS 28.062 [5]) is always the first entry in the list. The MSC Server may enable TFO without providing a TFO Codec List; in this case, the MGW shall behave as if it had received a TFO Codec List composed of the selected codec of the opposing termination within the Context.

Type: Sub-list of Octet string.

Possible Values:

- List of codec types; each entry:
  - Mc Single Codec, similar to as defined in ITU Recommendation Q.765.5 [24], for single codec information (Figure 14/Q.765.5), where the Codec Information is defined either in ITU Recommendation Q.765.5 [24] or in another specification for the given Organisation Identifier. For 3GPP codecs these are defined in 3GPP TS 26.103 [16]. The ACodec property contains the contents of the ITU-T Single Codec IE, excluding the Single Codec Identifier, Length Indication and Compatibility Information.

Defined in: Local Control descriptor.

Characteristics: Read/Write.

### 15.2.2.2 Events

Optimal Codec Event:

EventID: codec\_modify (0x0010).

Description: The event is used to notify the MGC that TFO negotiation has resulted in an optimal codec type being proposed.

EventsDescriptor Parameters: None.

ObservedEventsDescriptor Parameters:

- Optimal Codec Type.

ParameterID: optimalcodec (0x0011).

Description: indicates which is the proposed codec type for TFO.

Type: Octet string.

Possible Values:

Mc Single Codec:

Similar to as defined in ITU Recommendation Q.765.5 [24], for the ITU-T single codec information (Figure 14/Q.765.5), where the Codec Information is defined either in ITU Recommendation Q.765.5 [24] or in another specification for the given Organisation Identifier. For 3GPP codecs these are defined in 3GPP TS 26.103 [16]. The ACodec property contains the contents of the ITU-T Single Codec IE, excluding the Single Codec Identifier, Length Indication and Compatibility Information.

Codec List Event:

EventID: distant codec\_list (0x0012).

Description: The event is used to notify the MGC of the distant TFO partner's supported codec list.

EventsDescriptor Parameters: None.

ObservedEventsDescriptor Parameters:

- Distant Codec List:

ParameterID: distlist(0x0013).

Description: indicates the codec list for TFO.

Type: Sub-list of Octet string.

Possible Values:

List of codec types; each entry:

Mc Single Codec similar to as defined in ITU Recommendation Q.765.5 [24], for single codec information (Figure 14/Q.765.5), where the Codec Information is defined either in ITU Recommendation Q.765.5 [24] or in another specification for the given Organisation Identifier. For 3GPP codecs these are defined in 3GPP TS 26.103 [16]. The ACodec property contains the contents of the ITU-T Single Codec IE, excluding the Single Codec Identifier, Length Indication and Compatibility Information.

The first Codec Type in the list is the Distant Used Codec, received from the distant TFO partner (see 3GPP TS 28.062 [5]).

15.2.2.3 Signals

None.

### 15.2.2.4 Statistics

None.

### 15.2.2.5 Procedures

For the procedures for TFO see 3GPP TS 28.062 [5].

To enable TFO, the MSC Server shall configure the properties of this package on a MGW Termination with the media stream property for Codec Type set to ITU-T Recommendation G.711 [25] (see annex C of ITU-T Recommendation H.248 [10]) or Bearer Service Characteristics set to "Speech" or "3.1 kHz Audio" in TMR or USI due to Reserve Circuit Procedure, see in ITU-T Recommendation Q.1950 (see 3GPP TS 29.205 [7]).

The TFO protocol shall be disabled if the call configuration becomes no longer TFO compatible or if the Codec Type property of the media stream at the opposing termination in the Context is reconfigured to G.711 or if the Bearer Service Characteristics of the opposing Termination is reconfigured to "Speech" or "3.1 kHz Audio". The TFO protocol may be disabled either by the MSC Server by using the TFO Activity Control property of this package or by the MGW in accordance with the TFO rules as described in [5] when it detects that TFO operation is no longer possible (for example it has G.711 encoding at opposing Terminations).

# 15.2.3 3G Expanded Call Progress Tones Generator Package

PackageID:	threegxcg(0x0032)
Version:	1
Extends:	xcg version1

This package extends "Expanded Call Progress Tones Generator Package", as defined in ITU-T Recommendation Q.1950 [23] (see 3GPP TS 29.205 [7]). The package adds a new toneId for CAMEL prepaid warning tone.

15.2.3.1 Properties

None.

# 15.2.3.2 Events

None.

# 15.2.3.3 Signals

CAMEL Prepaid Warning Tone:

SignalID: cpwt (0x004f).

Description: Generate CAMEL prepaid warning tone to inform the party that the Max Call Period Duration is about to expire. CAMEL prepaid warning tone is defined in 3GPP TS 23.078 [22]. The physical characteristic of CAMEL prepaid warning tone is available in the gateway.

Signal type: Brief.

Duration: Provisioned, Not Auditable.

Additional parameters:

- Tone Direction.
- ParameterID: td (0x0010).
- Type: Enumeration.
- Values:
  - "Ext" (0x01): external.
  - "Int" (0x02): internal.
  - "Both" (0x03): Both.
- Default: "Ext".

### 15.2.3.4 Statistics

None.

# 15.2.3.5 Procedures

None.

# 15.2.4 Modification Of Link Characteristics Bearer Capability

PackageName:	Modification of Link Characteristics Bearer Capability
PackageID:	threegmlc(0x0046)
Description:	This package contains an event that when requested by the MGC will cause the MG to notify the MGC that modification of the link characteristics is allowed. This notification is typically generated when the bearer has been established.
Version:	1
Extends:	None

### 15.2.4.1 Properties

None.

# 15.2.4.2 Events

Bearer Modification Support Event.

EventID: mod\_link\_supp (0x0001).

Description: The event is used to notify the MGC that modification of the link characteristics of the current bearer connection is permitted.

EventsDescriptor Parameters: None.

ObservedEventsDescriptor Parameters: None.

# 15.2.4.3 Signals

None.

15.2.4.4 Statistics

None.

## 15.2.4.5 Procedures

If the MGC is interested in determining whether or not the bearer associated with a termination supports modification of its link characteristics it shall send a request (Add/Modify/Move) with the Bearer Modification Support Event. When the bearer is established the MG will indicate in a Notify request to the MGC if modification of link characteristics is supported. A notify will NOT be generated if modification is NOT supported on the bearer.

# 15.2.5 Enhanced Circuit Switched Data package

PackageID: threegcsden (0x0082)

1

Version:

Extends: threegesd (0x030) Version 1

This package extends "Circuit Switched Data Package", as defined in subclause 15.1.2. This package adds a new property to define the user bitrate at a Nb/Iu termination.

#### 15.2.5.1 Properties

Bitrate

PropertyID: bitrate (0x0003).

Description: user bitrate.

Type: Integer.

Possible Values: transmission rate in bits per second, rounded to the nearest integer value. The value must be a valid bitrate (e.g. 33 600, 28 800).

Defined in: Local Control Descriptor.

Characteristics: Read/Write.

15.2.5.2 Events

None.

15.2.5.3	Signals
----------	---------

None.

#### 15.2.5.4 Statistics

None.

# 15.2.5.5 Procedures

This package is used in addition to the 3GCSD package for CS data calls. It is used for indicating the user data rates for Inter-MSC SRNS Relocation and handover cases. If the Bitrate is not 64 kb/s at one termination in the MGW but its opposing termination has properties that define its bitrate to be 64 kb/s (e.g. TMR=UDI) then A-TRAU' protocol shall be applied by the MGW. For further details see 3GPP TS 29.007 [6].

# 15.2.6 Cellular Text telephone Modem Text Transport

- PackageName: CTM Text Transport
- PackageID: threegctm (0x0068)
- Description: The CTM text transport package is intended for enabling robust real time text conversation through a voice channel primarily intended for communication over mobile networks. This package includes the mechanisms needed to transport T.140 text conversation streams [19] in a voice channel environment, using the CTM Cellular Text Telephone Modem specified in 3GPP TS 26.226 [18]. The transport mechanism allows for alternating transport of voice and text.

Version:

Extends: None

### 15.2.6.1 Properties

Text termination connection state:

1

PropertyID: connstate (0x0001).

Description: The connection state property is used to reflect details of the achieved text connection. For each new session connstate should be reset to "Prepare".

Type: Enumeration.

Possible values:

- "Idle" (0x0001) meaning that CTM availability negotiation has failed; CTM is disabled except for monitoring the incoming line for CTM signals.
- "Prepare" (0x0002) for CTM being enabled, monitoring for CTM signals and ready to send CTM signals.
- "Connected" (0x0006) for CTM being enabled and to have detected CTM availability in the current session.

Defined in: TerminationState.

Characteristics: Read/Write.

Text Transport:

PropertyID: trpt (0x0002)

Description: The transport parameter reflects the transport mechanism selected for the Text Conversation termination. In 3GPP, one possible transport mechanism is the Cellular Text Telephone Modem as in 3GPP TS 26.226 [18]. It is used when it is desired to transport the text conversation in a voice channel. CTM enables alternating use of the voice channel for voice and text during the call.

Type: Enumeration.

Possible values:

- "ctm" (0x0008) for text transport in mobile voice channel as in 3GPP TS 26.226 [18].

Defined in: LocalControl.

Characteristics: Read/Write.

Text Protocol Version:

PropertyID: textproto (0x0003).

Description: The version of the ITU-T Recommendation T.140 [19] protocol used in the connection.

Type: Integer.

Possible values:

- Any integer corresponding to a T.140 version number (currently 1) as in ITU-T Recommendation H.248 .2 [17].

Defined in: LocalControl.

Characteristics: Read/Write.

# 15.2.6.2 Events

Connection State Change:

EventID: connchange (0x0001).

Description:

- This event will occur when the text connection state for the termination has changed.
- The parameter values are the same as the Connection State property.
- If a CTM availability request timed out, the state is returned to Idle.

EventDescriptorParameters:

None.

ObservedEventDescriptorParameters:

ParameterName: Connection Change.

ParameterID: connchng (0x0001).

Type: Enumeration.

Possible Values: As property threegctm/connstate.

# 15.2.6.3 Signals

None.

### 15.2.6.4 Statistics

Characters Transferred:

StatisticsID: chartrans (0x0001).

Description: Number of bytes of ITU-T Recommendation T.140 [19] data transferred through the termination.

Units: count.

### 15.2.6.5 Procedures

If the MGC detects a CTM indication it shall send a request (Add/Modify/Move) with the CTM Transport property. Upon receivable of it, the MGW shall allocate a termination with CTM capabilities. Normal usage is that the CTM enabled termination handles one text stream and one voice stream and alternates between transporting voice and text in the voice channel according to the functionality of CTM. This termination could for example be combined in a context

with a termination with the txp and ctyp packages for gateway functionality between PSTN text telephony and mobile CTM based text telephony. These packages are described in ITU-T Recommendation H.248.2 [17].

The CTM algorithm has states. The states defined in the text termination connection state property are mapped into CTM states in the following way:

- Idle: CTM disabled because of an unsuccessful CTM availability negotiation.
- Prepare: normal initial state with CTM monitoring active.
- Connected: CTM negotiation is completed.

For each new call, the CTM termination shall be put in the Prepare state.

When the CTM availability negotiation is completed, the state is Connected.

The state transitions are automatic, except for setting Prepare state as described above.

# 15.2.7 IP transport package

PackageID:	threegiptra (0x0083)
Version:	1
Extends:	None

This package contains the information needed to be able to support IP transport from RAN to the media gateway.

#### 15.2.7.1 Properties

IP transport address:

PropertyID: ipv4trans (0x0001).

Description: IP V4 transport address.

Type: Octet String.

Possible values:

- Specified as Transport Layer Address in 3GPP TS 25.413 [20].

Defined in: Local Control Descriptor.

Characteristics: Read/Write.

PropertyID: ipv6trans (0x0002).

Description: IP V6 transport address.

Type: Octet String .

Possible values:

- Specified as Transport Layer Address in 3GPP TS 25.413 [20].

Defined in: Local Control Descriptor.

Characteristics: Read/Write.

UDP port:

PropertyID: UDport (0x0003).

Description: UDP port.

Type: Unsigned integer.

Possible values: 0...65535.

- Specified as Iu transport Association in 3GPP TS 25.413 [20].

Defined in: Local Control Descriptor.

Characteristics: Read/Write.

#### 15.2.7.2 Events

None.

15.2.7.3 Signals

None.

15.2.7.4 Statistics

None3

### 15.2.7.5 Procedures

When the MSC Server knows that it shall apply the set up procedure in accordance with 3GPP TS 25.414 [21], this package is used to set up an IP transport between the RAN and the CN.

When the Media Gateway Controller initiates the "prepare IP bearer transport" procedure towards the RAN side, it shall request the IP transport address and the UDP port from the MGW. The MGW shall provide the MSC Server with the IP transport address of the MGW and an UDP Port. At the receipt of these information elements the MSC Server shall insert the information elements in the RAB Assignment/ Relocation message.

When the MSC Server receives the RAB assignment acknowledge or Iu relocation request response, (which includes the IP transport address of the RNC and the UDP port) and the User Plane mode is Transparent, it shall initiate the Modify IP transport address procedure towards the MGW before the first data packet is to be sent from the MGW.

The MGW shall use the IP address and UDP port if received from the MSC Server to route the user data to the RNC regardless if IP addresses and UDP ports were previously exchanged in the User Plane.

# 15.2.8 Flexible Tone Generator Package

PackageID:threegflex (0x0084)Version:1

Extends: threegxcg version 1

This package extends "3G Expanded Call Progress Tones Generator Package", as defined in chapter 15.1.4 above. This package adds a new tone for call duration control in CAMEL phase 4, supporting variable sequence of tones and burst list.

15.2.8.1 Properties

None.

15.2.8.2 Events

None.

### 15.2.8.3 Signals

Signal Name: Flexible Tone.

SignalID: ft (0x0050).

Description: Generate flexible 900 Hz tone. The physical characteristics of Flexible Tone is not described in the additional parameters. It shall be available in the Media Gateway.

SignalType: Brief.

Duration: Provisioned.

Additional Parameters:

- Parameter Name: Burst List Direction

Description: Used to indicate the direction the tone is to be sent. External indicates that the tone is sent from the MG to an external point. Internal indicates that the tone is played into the Context to the other terminations. Both way indicates both internal and external behaviour.

ParameterID: bld (0x0001).

Type: Enumeration.

Possible Values:

- "Ext" (0x01): External.
- "Int" (0x02): Internal.
- "Both" (0x03): Both way.
- Default: "Ext" (0x01).

Parameter Name: numberOfBursts.

Description: Number of bursts in the burst list.

ParameterID: nob (0x0002).

Type: Integer.

Possible values: 1 to 3.

Default: 1.

Parameter Name: burstInterval.

Description: Time interval between two consecutive bursts expressed in amount of 100 ms units.

ParameterID: bi (0x0003).

Type: Integer.

Possible values: 1 to 1200.

Default: 2.

Parameter Name: numberOfTonesInBurst.

Description: Number of tones to be played in each burst.

ParameterID: notib (0x0004).

Type: Integer.

Possible values: 1 to 3.

Default: 3.

Parameter Name: toneDuration.

Description: Duration of each tone in a burst expressed in amount of 100 ms units.

ParameterID: td (0x0005).

Type: Integer.

Possible values: 1 to 20.

Default: 2.

Parameter Name: toneInterval.

Description: Time interval between two consecutive tones in a burst expressed in amount of 100 ms units.

ParameterID: ti (0x0006).

Type: Integer.

Possible values: 1 to 20.

Default: 2.

# 15.2.8.4 Statistics

None.

# 15.2.8.5 Procedures

The MGW should generate the tones using the above mentioned parameters as specified in 3GPP TS 23.078 [22] subclause 4.5.7.1.2

In case MGC requests to generate a flexible tone specifying a signal type "Timeout" and a "Duration" longer than the time needed to play the whole Burst List no action will be taken on the incoming stream to fill the gap. I.e. if any user plane stream is received on one side of the termination after the end of the burst list, it will be present, unchanged, on the other side of the termination as well (transparent mode).

# Annex A (informative): The Framing protocol Interworking Function (FPIF)

# A.1 Introduction

SDUs transmitted over an Iu or Nb interface and received at a MGW whose outgoing UP is also Iu or Nb shall be relayed to the outgoing UP MGW termination. If no interworking function (other than the FPIF) or transcoder device is inserted by the MGW, and if UP terminations are present, then PDUs and control procedures are passed between MGW terminations by the FPIF. The FPIF is the functional entity responsible for aligning or mapping control procedures (including RFCIs, frame numbers etc) on the separate UP interfaces according to the package procedures described in the main text. The FPIF determines if the two UP configurations are identical and thus the UP PDUs may be passed transparently. If the FPIF determines that the two UP configurations are not identical it applies the required mapping. The relaying of PDUs transparently can also be considered as FPIF bypass.

NOTE: the implementation in the MGW can perform a more efficient processing of the PDUs in this case. The MGW switching and bypassing of the protocol functions during TrFO is left to the manufacturer's implementation.

UP initialisations are not handled by the FPIF, only receipt of the Subflow combinations and the RFCI allocations are received by the FPIF for each UP.

The RFCIs are relayed by the FPIF as described in main text for the UP package procedures.

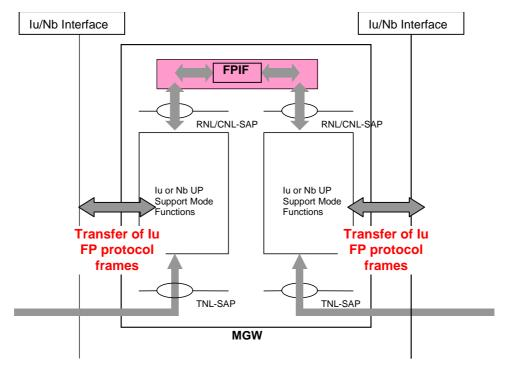


Figure A.1: The Framing Protocol Interworking Function

# A.2 FPIF procedures with respect to lu framing protocol

This clause handles relay of user data indicated to the FPIF in a Nb- or Iu-UP-data-indication message and transmitted between peer UP layer entities in PDU types 0 and 1. The FPIF passes this information to the UP layer on the sending side in a Nb- or Iu-UP-data-request message.

# A.2.1 Payload

Received SDUs shall be forwarded unmodified to the next MGW. Note that if "delivery of erroneous SDUs" is set to 'no', faulty SDUs are already discarded by the Iu or Nb support mode functions and, hence, not delivered to the FPIF.

# A.2.2 RFCIs

If the RFCI values on the outgoing UP interface match those initialised on the incoming UP interface then the RFCI indicated by the lower layer (i.e. Iu or Nb) on the receiving side shall be forwarded unmodified to lower layer on the sending side.

If the RFCI sets on the outgoing UP interface do not match those initialised on the incoming UP interface then the FPIF performs mapping between the RFCIs on each UP for the same initialised Subflow Combination.

The FPIF is the entity that may perform the RFCI value correction procedure as described in the main text, after this procedure then relaying of the received RFCI shall be performed.

# A.2.3 FQC

The FQC indicated by the lower layer (i.e. Iu or Nb) on the receiving side shall be forwarded unmodified to lower layer on the sending side.

# A.2.4 Frame number

The frame number indicated by the lower layer (i.e. Iu or Nb) on the receiving side shall be forwarded unmodified to lower layer on the sending side.

A discontinuity in framing protocol support mode frame numbers is allowed at the end of the TrFO break.

# A.3 Relay of status information

This clause handles relay of status information indicated to the FPIF in a Nb- or Iu-UP-status-indication message and transmitted between peer UP layer entities in PDU type 14. The FPIF in general passes this information to the UP layer on the sending side.

# A.3.1 Void

# A.3.2 Rate Control Frames

The FPIF shall pass rate control request and rate control acknowledgement frames transparently between incoming UP interface and outgoing UP interface.

Before a MGW reverts from TrFO break operation (for example during handover or relocation where the rate control procedures may have been operating independently between each UP interface) the FPIF may perform rate control procedures to each UP peer. It shall then use the Maximum rate and Current rate settings from the opposite UP configurations. This is performed to align the UP's on each side of the MGW to enable relaying of all subsequent PDUs as described above.

Optionally, the UP layer protocol entity on the sending side may substitute the frame number received in a status request by another number, but shall then substitute the initial number back in the status indication containing the acknowledgement. Figure A.2 shows an example of the relay of the rate control procedure.

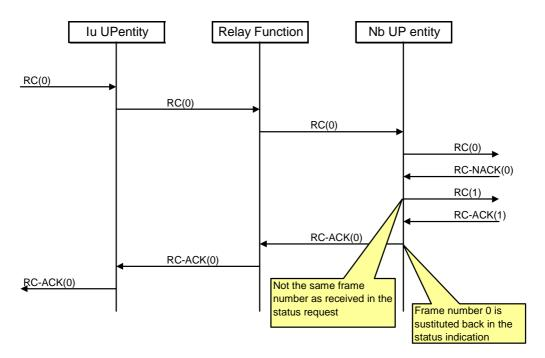
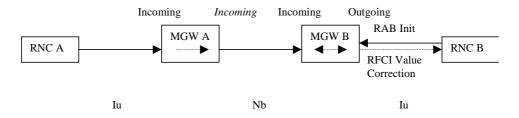


Figure A.2: Relay of a control procedure

# A.3.2 Time Alignment

Time alignment frames shall be relayed unmodified.

# Annex B (informative): Examples for Usage of the 3GUP Package "Initialization Direction" Property





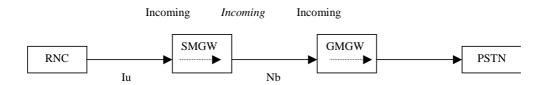


Figure B.2: Mobile Originating Call

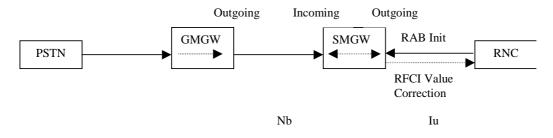


Figure B.3: Mobile Terminating Call

# Annex C (informative): Change history

					Change history		
Date	TSG #	TSG Doc.	CR	Rev	Subject/Comment	Old	New
Sep 2000					Initial draft created after N4#4 based on N4-000620	0.0.1	0.1.0
October					Updated after N4 R2000 Ad Hoc Stockholm based on N4-00823	0.1.0	0.2.0
2000					and N4-000842		
Nov 2000					Reference for MTP 3B corrected; RFC reference for SCTP added	0.2.0	0.3.0
Nov 2000					Updated according to N4-000996, N4-000998, N4-000999,	0.3.0	1.0.0
					N4-001000, N4-001021, N4-001028 & N4-001097 as agreed in		
NI 0000	01///				CN4 #5	4.0.0	4.4.0
Nov 2000	CN#10	-			To TSG-CN Plenary #10 for information	1.0.0	1.1.0
Jan 2001					Updated according to NJ-010069, NJ-010030, NJ-010098,	1.1.0	1.1.1
					NJ-010094, NJ-010033, NJ-010097, NJ-010095, NJ-010112 as		
1					agreed in the Joint CN3/CN4 Meeting held during the CN4#6	4 4 4	4.0.0
Jan 2001					References ordered by specification/recommendation number; references to 3GPP specifications include full titles as shown on	1.1.1	1.2.0
					the title page; literal reference numbers and references to		
					subclauses replaced with fields; all table cells outlined with 0.5pt		
					lines; appropriate 3GPP paragraph styles applied.		
Feb 2001		-			Updated according to N4-010245, N4-010248, N4-010249,	1.2.0	1.3.0
Feb 2001					N4-010303, N4-010304, N4-010305, agreed in CN4 Release 4 ad	1.2.0	1.3.0
					hoc. Madrid.		
					References to Q.1902.x replaced by references to 29.205; 3GPP		
					styles applied consistently; form for ITU-T recommendations in text		
					is now "ITU-T Recommendation A.NNNN".		
Mar 2001					Updated according to N4-010384, N4-010401 (part) & N4-010472,	1.3.0	2.0.0
10121001					agreed in CN4 in Sophia Antipolis.	1.5.0	2.0.0
					References to Q.1950, Q.1970 and Q.1990 replaced by reference		
					to 29.205. Reference to SIP-T deleted. Editor's note in 15.1.2.3		
					deleted.		
					Editorial clean-up.		
Mar 2001					Sent to TSG CN#11 for approval	2.0.0	2.1.0
Mar 2001	CN#11				References updated after comments in TSG CN #11	2.1.0	4.0.0
	•••••				Approved in CN#11		
Jun 2001	CN#12	NP-010284	1	1	Text encoding of codec information on Mc interface	4.0.0	4.1.0
Jun 2001		NP-010284		2	ATM-IP signalling transport Interworking	4.0.0	4.1.0
Jun 2001	CN#12	NP-010284		1	Alignment of Procedure names to TS 23.205 and Q.1950	4.0.0	4.1.0
Jun 2001		NP-010284		3	Clarifications in 3GUP package	4.0.0	4.1.0
Jun 2001	CN#12	NP-010284		1	Clarification of Use of UP version property in 3GUP package	4.0.0	4.1.0
Jun 2001	CN#12	NP-010284		1	Updates to UP Relay Function, Appendix A	4.0.0	4.1.0
Sep 2001		111-010204	0		Editorial clean up	4.1.0	4.2.0
Sep 2001		NP-010452	000		Addition of package numbers allocated by IANA	4.1.0	4.2.0
Sep 2001		NP-010452		1	Mc signalling transport in IP environment	4.1.0	4.2.0
Dec 2001		NP-010432		1	Inclusion of H.248 Annex L, "Error Codes and Service Change	4.1.0	4.2.0
Dec 2001	CIN#14	NP-010619	011	ļ.	Reason Description"	4.2.0	4.3.0
Dec 2001	CN#14	NP-010619	012		Removal of the Reuse Idle Package	4.2.0	4.3.0
Dec 2001		NP-010619			Correction of Release Procedures	4.2.0	4.3.0
Dec 2001 Dec 2001		NP-010619			Clarification Of Use Of 3GUP package For PCM Corrections to ABNF coding of PackageIDs	4.2.0	4.3.0
		NP-010619				4.2.0	4.3.0
Dec 2001		NP-010619		4	Correction of BICC packages	4.2.0	4.3.0
Dec 2001		NP-010619		1	Correction of 3GUP package sub-list type	4.2.0	4.3.0
Dec 2001		NP-010631		1	Introduction of MGW Congestion Handling	4.3.0	5.0.0
Dec 2001	CN#14	NP-010631	019	2	Maintenance locking of MG	4.3.0	5.0.0
Jan 2002					A coverdheet fixed	5.0.0	5.0.1
Mar 2002		NP-020029		2	Naming convention for TDM resources	5.0.1	5.1.0
Mar 2002		NP-020029		2	Correction of Bearer Modification Handling	5.0.1	5.1.0
Jun 2002		NP-020260		1	GTT enhancement on Mc	5.1.0	5.2.0
Jun 2002	CN#16	NP-020260	032		Update to TFO package to explicitly reference TS 26.103 for 3GPP	5.1.0	5.2.0
					codecs		
Jun 2002		NP-020260		2	CTM Text Transport package	5.1.0	5.2.0
Jun 2002		NP-020260			Allow the usage of logical port	5.1.0	5.2.0
Jun 2002		NP-020249			Correction subclause 14.1.6 of 3GPP TS 29.332	5.1.0	5.2.0
Sep 2002	CN#17	NP-020459	037	1	Misalignment between TS 23.226 and TS 29.232 for Global Text	5.2.0	5.3.0
					Telephony		
Sep 2002	CN#17	NP-020459	038	1	Alignment of text in TS 29.232 for Global Text Telephony	5.2.0	5.3.0
	CN#17	NP-020459	039	1	Alignment between prepare bearer and reserve bearer in TS	5.2.0	5.3.0
36p 2002							

_				_	Change history	_	
Date	TSG #	TSG Doc.	CR	Rev	Subject/Comment	Old	New
	CN#17	NP-020463		1	Missing Properties For Circuit Switched Data Calls	5.2.0	5.3.0
Dec 2002		NP-020579		2	Termination ID Correction	5.3.0	5.4.0
Dec 2002		NP-020597		3	New Procedures/Package for handling IP transport for Iu interface	5.3.0	5.4.0
Dec 2002		NP-020578		2	Updates to support Codec Modification	5.3.0	5.4.0
Dec 2002		NP-020594		2	CAMEL4 flexible tone package	5.3.0	5.4.0
Mar 2003		NP-030108			Update to 3GUP – clarification of IuUP Initialisation handling	5.4.0	5.5.0
Mar 2003	CN#19	NP-030108	054	1	Update to 3GUP – addition of reference to SDU format definition for	5.4.0	5.5.0
L	01//00		057		Nb interface	5 5 0	500
	CN#20	NP-030211		1	Alignment of references after renumbering of H248 by ITU-T	5.5.0	5.6.0
Jun 2003	CN#20	NP-030211	059		Clarification of handling of DTMF in split architecture – DTMF timing	5.5.0	5.6.0
Mar 2004	CN#23	NP-040052	061		Addition of Package Id for CTM	560	5.7.0
Mar 2004	GN#23	NF-040032	001		Addition of Package Ids allocated by IANA (0082 - 0084)	5.6.0 5.6.0	5.7.0
Sep 2004	CN#25	NP-040392	063		Correction of Procedure 'Activate Voice Processing Function'	5.7.0	5.8.0
Sep 2004 Sep 2004		NP-040392		2	3GUP package corrections	5.7.0	5.8.0
Sep 2004 Sep 2004		NP-040418		2	Provisioning Of Base Root package properties	5.7.0	5.8.0
Sep 2004 Sep 2004		NP-040418			Service Change Address	5.7.0	5.8.0
Sep 2004 Sep 2004		NP-040418			Use Of Event Buffers	5.7.0	5.8.0
Sep 2004 Sep 2004		NP-040418			Digit Maps		5.8.0
Sep 2004 Sep 2004					IP secured transport		
		NP-040418				5.7.0	5.8.0 5.8.0
Sep 2004		NP-040418 NP-040392		1	Termination Restoration	5.7.0	
Sep 2004 Dec 2004		NP-040392 NP-040521		1	Use Of Statistics Correction of distant codec list	5.7.0 5.8.0	5.8.0
							5.9.0
Dec 2004		NP-040528 NP-040529		1	IP transport package Duplicate property ID in ASN.1 encoding	5.8.0	5.9.0
Dec 2004		NP-040529 NP-040529			H.248 Scope		5.9.0
Dec 2004				1	Q.1950 reference	5.8.0	5.9.0
Dec 2004		NP-040529			Emdedded events	5.8.0	5.9.0
Dec 2004		NP-040529			Multiple streams	5.8.0	5.9.0
Dec 2004		NP-040529		1	Overspec/underspec parameters		5.9.0
Dec 2004		NP-040529		2	Procedures and Commands – removal of unwanted commands	5.8.0	5.9.0
Mar 2005	CN#27	NP-050029		1	Requirements for support of H.248 packages	5.9.0	5.10.0
		NP-050029		1	Completion of specification of UMTS Packages		
		NP-050036		_	Correction of implied option for Embedded Signals and Events		
		NP-050036	107	2	Removal of the "Test" ServiceStates value from the		
			440		TerminationState Descriptor		
		NP-050036		1	Removal of the usage of the ContextAttributeAuditReq construct		
		NP-050036			Removal of the Multiplex descriptor		
		NP-050036			Removal of the Modem descriptor		
		NP-050133		4	Requirements for support of procedures		
		NP-050034		2	Procedure for Emergency Call Indication		
		NP-050036			Removal of the Error Descriptor usage in NotifyRequest		
		NP-050036	129		Updating incomplete parameter definition for MGW Resource		
					congestion handling procedures		
		NP-050036			Directionality of tones and announcements		
		NP-050028		1	TFO activation without TFO Codec List		
		NP-050036		L	Service Change Reasons Not supported		
		NP-050036	-	1	Descriptors in command replies		
		NP-050036		1	Introduction of formal profile name for Mc interface		
		NP-050029			Removal Of VPFtype		
		NP-050029		<u> </u>	Alignment of TFO Actvation Procedure and associated parameters		
		NP-050028			TFO procedure clarification		
		NP-050036		5	Use Of Audit Value		
		NP-050036		4	Service Change for Failover not defined for Mc Interface		
		NP-050036		3	Commands on ROOT		
Jun 2005	CT#28	CP-050237		1	Correction to Profile registration procedures	5.10.0	5.11.0
			186	1	Format of IP address		
			189	1	Clarification to Profile Registration Negotiation Procedures		
			195	1	Clarification of Maintenance Procedures		
			197	1	Clarification of Use Of Topology and Multiparty		
			199		Removal of Option in Prepare Bearer that the MGW can chose the		
				L	BNC Characteristics		
			201	1	Clarification Of Use of Wildcarding		
			211	1	Definition of requirement for support of commands		
			215		Text encoding of IPBCP for IP transport on Mc interface		
Sep 2005	CT#29	CP-050435		2	Codec IE and Codec List on the Mc interface	5.11.0	5.12.0
		CP-050290	223		Value range for BIR/NSAP		
			228		Clarification of "extended only" packages		
			230	1	Correction to Prepare IP Transport procedure	I	l i
			230		Wildcarding of Release Procedures		

	Change history							
Date	TSG #	TSG Doc.	CR	Rev	Subject/Comment	Old	New	
			234		Clarification to use of local peer for CSD			
		CP-050280	237	2	Correction to clarify use of FAX and Channel Mode Modify			
		CP-050290	241	1	Clarification to use of PLMN-BC, GSM-Chanel Coding for CSD			
			243	1	Clarification to use of Init Dir parameter			
			245	1	Clarification to Termination Restoration and Termination Out Of Service			
			247		Remove provisioning of Resource Congestion Event			
			249		Remove Priority property			
			251		Notifications for IP Bearer Establishment			
			253	1	Clarification for Use of Stream Mode Property with Announcements			
			255		Removal of Stream Mode Loopback			
			257		Correction to IPBCP Tunnel Procedures			
			262		Exclusion of use of Signal ID Play Tone for DTMF			
			264	1	Miscellaneous Open Mc corrections			
		CP-050438	267	1	Restriction of Service Change Address in MGW Restriction			
			275		Defining a default value for "Echo cancelling" property			
		CP-050308	284		Removal of BNC-cut-through-capability from Prepare Bearer			
					procedure			
Dec 2005	CT#30	CP-050603			Correction to clarify TFO Package use	5.12.0	5.13.0	
		CP-050607	0287	1	Clarification to client/server behaviour with regards to SCTP Initiation			
		CP-050607	0295	1	Setting of CN/Outgoing Nb termination prior to bearer establishment			
		CP-050607	0303	1	Correction to use of BITRATE for CSD calls			
		CP-050607	0305		Allignment of flexible warning tone burst interval duration with 29.078			
		CP-050607	0321	1	Corrections to use of GSM-Channel Coding for CSD			
		CP-050607	0324		Bearer Released Event to Reserve Circuit procedure			
		CP-050607	0325		Inclusion of Error Code #449 for unsupported parameter value			
Mar 2006	CT#31	CP-060064	0285	3	Correction To Termination State Handling	5.13.0	5.14.0	
		CP-060064	0327	1	Send Tone procedure			
		CP-060064	0331	1	Correction to DTMF Detection			
		CP-060064	0343	2	Adding missing termination ID to Acknowledgement part of notification procedures			
		CP-060064	0346		Adding missing Codec, Bearer Characteristics and Bearer Service Characteristics to Prepare IP transport procedure	1		
		CP-060064	0360		ContextID in Change Flow Direction response	1		

	Document history					
V5.1.0	March 2002	Publication				
V5.2.0	June 2002	Publication				
V5.3.0	September 2002	Publication				
V5.4.0	December 2002	Publication				
V5.5.0	March 2003	Publication				
V5.6.0	June 2003	Publication				
V5.7.0	March 2004	Publication				
V5.8.0	September 2004	Publication				
V5.9.0	December 2004	Publication				
V5.10.0	March 2005	Publication				
V5.11.0	June 2005	Publication				
V5.12.0	September 2005	Publication				
V5.13.0	December 2005	Publication				
V5.14.0	March 2006	Publication				

# History