ETSITS 129 328 V12.10.0 (2016-01)



Digital cellular telecommunications system (Phase 2+); Universal Mobile Telecommunications System (UMTS); LTE;

IP Multimedia (IM) Subsystem Sh interface; Signalling flows and message contents (3GPP TS 29.328 version 12.10.0 Release 12)



Reference RTS/TSGC-0429328vca0 Keywords GSM,LTE,UMTS

ETSI

650 Route des Lucioles F-06921 Sophia Antipolis Cedex - FRANCE

Tel.: +33 4 92 94 42 00 Fax: +33 4 93 65 47 16

Siret N° 348 623 562 00017 - NAF 742 C Association à but non lucratif enregistrée à la Sous-Préfecture de Grasse (06) N° 7803/88

Important notice

The present document can be downloaded from: http://www.etsi.org/standards-search

The present document may be made available in electronic versions and/or in print. The content of any electronic and/or print versions of the present document shall not be modified without the prior written authorization of ETSI. In case of any existing or perceived difference in contents between such versions and/or in print, the only prevailing document is the print of the Portable Document Format (PDF) version kept on a specific network drive within ETSI Secretariat.

Users of the present document should be aware that the document may be subject to revision or change of status.

Information on the current status of this and other ETSI documents is available at

http://portal.etsi.org/tb/status/status.asp

If you find errors in the present document, please send your comment to one of the following services: https://portal.etsi.org/People/CommiteeSupportStaff.aspx

Copyright Notification

No part may be reproduced or utilized in any form or by any means, electronic or mechanical, including photocopying and microfilm except as authorized by written permission of ETSI.

The content of the PDF version shall not be modified without the written authorization of ETSI.

The copyright and the foregoing restriction extend to reproduction in all media.

© European Telecommunications Standards Institute 2016.
All rights reserved.

DECTTM, **PLUGTESTS**TM, **UMTS**TM and the ETSI logo are Trade Marks of ETSI registered for the benefit of its Members. **3GPP**TM and **LTE**TM are Trade Marks of ETSI registered for the benefit of its Members and of the 3GPP Organizational Partners.

GSM® and the GSM logo are Trade Marks registered and owned by the GSM Association.

Intellectual Property Rights

IPRs essential or potentially essential to the present document may have been declared to ETSI. The information pertaining to these essential IPRs, if any, is publicly available for **ETSI members and non-members**, and can be found in ETSI SR 000 314: "Intellectual Property Rights (IPRs); Essential, or potentially Essential, IPRs notified to ETSI in respect of ETSI standards", which is available from the ETSI Secretariat. Latest updates are available on the ETSI Web server (https://ipr.etsi.org/).

Pursuant to the ETSI IPR Policy, no investigation, including IPR searches, has been carried out by ETSI. No guarantee can be given as to the existence of other IPRs not referenced in ETSI SR 000 314 (or the updates on the ETSI Web server) which are, or may be, or may become, essential to the present document.

Foreword

This Technical Specification (TS) has been produced by ETSI 3rd Generation Partnership Project (3GPP).

The present document may refer to technical specifications or reports using their 3GPP identities, UMTS identities or GSM identities. These should be interpreted as being references to the corresponding ETSI deliverables.

The cross reference between GSM, UMTS, 3GPP and ETSI identities can be found under http://webapp.etsi.org/key/queryform.asp.

Modal verbs terminology

In the present document "shall", "shall not", "should", "should not", "may", "need not", "will", "will not", "can" and "cannot" are to be interpreted as described in clause 3.2 of the <u>ETSI Drafting Rules</u> (Verbal forms for the expression of provisions).

"must" and "must not" are NOT allowed in ETSI deliverables except when used in direct citation.

Contents

Intelle	ectual Property Rights	2
Forew	word	2
Moda	al verbs terminology	2
Forew	word	6
1	Scope	7
2	References	7
3	Definitions, symbols and abbreviations	8
3.1	Definitions	
3.2	Abbreviations	
4	Main Concept	9
5	General Architecture	g
5.1	Functional requirements of network entities	
5.1.1	Functional Requirements of the Application Server	
5.1.2	Functional requirements of HSS	
5.1.3	Functional Requirements of the Presence Network Agent	9
5.2	Functional classification of Sh interface procedures	10
6	Procedure Descriptions	10
6.1	User data handling procedures	
6.1.1	Data read (Sh-Pull)	
6.1.1.1		
6.1.2	Data Update (Sh-Update)	
6.1.2.1		
6.1.3	Subscription to notifications (Sh-Subs-Notif)	
6.1.3.1		
6.1.4	Notifications (Sh-Notif)	
6.1.4.1		
6.2	AS permissions list	
6.3	Void	
6.4	Void	
6.5	User identity to HSS resolution	
7	Information element contents	
7.1	User Identity	
7.1.1	IMS Public User Identity / Public Service Identity	
7.1.2	MSISDN	
7.1A	Wildcarded Pshii, User Identity	
7.1B 7.2	Wildcarded Public User Identity	
7.2 7.2A	Requested Nodes	
7.2A 7.2B	Serving Node Indication	
7.2 D	Requested Data	
7.4	Service Indication	
7.5	Result	
7.6	Data	
7.6.1	Repository Data	
7.6.2	IMSPublicIdentity	
7.6.3	IMS User State	
7.6.4	S-CSCF Name	31
7.6.5	Initial Filter Criteria	
7.6.6	Location Information	
7.6.6.1		
7.6.6.2	2 Location information for GPRS	32

7.6.6.3		
7.6.6.4		
7.6.7	User state	
7.6.8	Charging information	
7.6.9	MSISDN	
7.6.9 <i>A</i>		
7.6.10	PSIActivation	35
7.6.11	DSAI	35
7.6.12	Void	35
7.6.13	Service Level Trace Information	35
7.6.14	IP address secure binding information	35
7.6.15	Service Priority Level	36
7.6.15	A Extended Priority	36
7.6.16	SMSRegistrationInfo	36
7.6.17	UE reachability for IP	36
7.6.18	·	
7.6.19	Private Identity	36
7.6.20	STN-SR	36
7.6.21	UE SRVCC Capability	37
7.6.22		
7.6.23		
7.6.24	IMSI	37
7.6.25		
7.7	Subscription request type	
7.8	Current Location	
7.9	Application Server Identity	37
7.10	Application Server Name	
7.11	Requested Identity Set	38
7.12	Expiry Time	38
7.13	Send Data Indication	38
7.14	DSAI Tag	38
7.15	Session-Priority	38
7.16	One Time Notification	38
7.17	Repository Data ID	38
7.18	Pre-paging Supported	38
7.19	Local Time Zone Indication	38
7.20	UDR Flags	39
7.21	Call Reference Info	39
7.22	Call Reference Number	39
7.23	AS-Number	39
8	Protocol version identification	20
0		
9	Operational Aspects	39
Anne	ex A (normative): Mapping of Sh operations and terminology to Diameter	40
A.1	Introduction	40
A.2	Sh message to Diameter command mapping.	
A.3	Void	40
Anne	ex B (informative): Message flow	41
B.1	Message flows	
B.1.1	Data Update, Registration, Notification Subscription.	41
Anne	ex C (informative): UML model of the data downloaded over Sh interface	4 3
C.1	General description.	
C.2	PublicIdentifiers	45
C3	Sh_IMS_Data	16

Annex D (normative):	XML schema for the Sh interface user profile	48	
Annex E (informative):	T-ADS request handling in the HSS	56	
E.1 T-ADS request hand	lling in the HSS	56	
Annex F (normative):	Diameter overload control mechanism	63	
F.2 HSS behaviour		63	
F.3 AS behaviour		63	
Annex G (Informative):	Diameter overload node behaviour	64	
	tion		
Annex H (informative):	Change history	65	
History		69	

Foreword

This Technical Specification has been produced by the 3rd Generation Partnership Project (3GPP).

The contents of the present document are subject to continuing work within the TSG and may change following formal TSG approval. Should the TSG modify the contents of the present document, it will be re-released by the TSG with an identifying change of release date and an increase in version number as follows:

Version x.y.z

where:

- x the first digit:
 - 1 presented to TSG for information;
 - 2 presented to TSG for approval;
 - 3 or greater indicates TSG approved document under change control.
- y the second digit is incremented for all changes of substance, i.e. technical enhancements, corrections, updates, etc.
- z the third digit is incremented when editorial only changes have been incorporated in the document.

1 Scope

This 3GPP Technical Specification (TS) specifies:

- 1. The interactions between the HSS (Home Subscriber Server) and the SIP AS (Application Server) and between the HSS and the OSA SCS (Service Capability Server). This interface is referred to as the Sh reference point.
- 2. The interactions between the SIP AS and the SLF (Subscription Locator Function) and between the OSA SCS and the SLF. This interface is referred to as the Dh reference point.

The IP Multimedia (IM) Core Network Subsystem stage 2 is specified in 3GPP TS 23.228 [1] and the signalling flows for the IP multimedia call control based on SIP and SDP are specified in 3GPP TS 24.228 [2].

The IP Multimedia (IM) Session Handling with the IP Multimedia (IM) call model is specified in 3GPP TS 23.218 [4].

This document addresses the signalling flows and message contents for the protocol at the Sh and Dh interface.

This document also addresses how the functionality of Ph interface is accomplished.

The Presence Service Stage 2 description (architecture and functional solution) is specified in 3GPP TS 23.141 [18].

2	References
[1]	3GPP TS 23.228: "IP Multimedia (IM) Subsystem – Stage 2".
[2]	3GPP TS 24.228: "Signalling flows for the IP multimedia call control based on SIP and SDP (Release 5)".
[3]	3GPP TS 23.002: "Network architecture".
[4]	3GPP TS 23.218: "IP Multimedia (IM) Session Handling; IP Multimedia (IM) call model".
[5]	3GPP TS 29.329: "Sh Interface based on Diameter – Protocol details".
[6]	3GPP TS 29.228: "IP multimedia (IM) Subsystem Cx Interface; Signalling flows and Message Elements".
[7]	3GPP TS 29.229: "Cx and Dx Interfaces based on the Diameter protocol; Protocol details".
[8]	IETF RFC 3588: "Diameter Base Protocol".
[9]	ITU-T recommendation Q.763: "Signalling System No. 7 - ISDN User Part formats and codes".
[10]	3GPP TS 23.018: "Basic Call Handling; Technical realization".
[11]	3GPP TS 23.003: "Numbering, Addressing and Identification".
[12]	3GPP TS 23.032: "Universal Geographical Area Description (GAD)".
[13]	3GPP TS 29.002: "Mobile Application Part (MAP) specification".
[14]	3GPP TS 23.078: "Customised Applications for Mobile network Enhanced Logic (CAMEL) Phase 3 - Stage 2".
[15]	IETF RFC 2045: "Multipurpose Internet Mail Extensions (MIME) Part One: Format of Internet Message Bodies".
[16]	IETF RFC 3261: "SIP: Session Initiation Protocol".
[17]	IETF RFC 3966: "The tel URI for Telephone Numbers".
[18]	3GPP TS 23.141: "Presence Service; Architecture and Functional Description".

[19]	3GPP TS 23.012: "Location Management Procedures".					
[20]	ANSI X3.4: "Coded Character Set - 7-bit American Standard Code for Information Interchange"					
[21]	IETF draft-dawes-sipping-debug-02 (August 2010): "Private Extension to the Session Initiation Protocol (SIP) for Debugging".					
Editor's note: The above document cannot be formally referenced until it is published as an RFC.						
[22]	3GPP TS 33.203: "Access Security for IP-based services".					
[23]	IETF RFC 791: "Internet Protocol".					
[24]	IETF RFC 4291: "IP Version 6 Addressing Architecture".					
[25]	IETF RFC 4412: "Communications Resource Priority for the Session Initiation Protocol (SIP)".					
[26]	3GPP TS 29.272: "MME and SGSN Related Interfaces Based on Diameter Protocol ".					
[27]	3GPP TS 23.008: "Organization of subscriber data".					
[28]	3GPP TS 29.212: "Policy and Charging Control (PCC); Reference points".					
[29]	3GPP TS 23.060: "3rd Generation Partnership Project; Technical Specification Group Services and System Aspects; General Packet Radio Service (GPRS); Service description; Stage 2".					
[30]	3GPP TS 29.118: "SGs interface specification".					
[31]	3GPP TS 29.272: "Evolved Packet System; MME and SGSN Related Interfaces Based on Diameter Protocol".					
[32]	3GPP TS 23.237: "IP Multimedia Subsystem (IMS) Service Continuity; Stage 2".					
[33]	3GPP TS 23.292: "IP Multimedia Subsystem (IMS) centralized services; Stage 2".					
[34]	3GPP TS 29.273: "3GPP EPS AAA interfaces".					
[35]	IETF RFC 4776: "Dynamic Host Configuration Protocol (DHCPv4 and DHCPv6) Option for Civic Addresses Configuration Information".					
[36]	IETF RFC 7683: "Diameter Overload Indication Conveyance".					
[37]	ETSI ES 283 034: "e4 interface based on the DIAMETER protocol".					
[38]	3GPP TS 22.153: "Multimedia Priority Service".					
[39]	3GPP TS 24.229: "IP Multimedia Call Control Protocol based on SIP and SDP" – stage 3.					
[40]	Void.					
[41]	IETF RFC 5952: "A Recommendation for IPv6 Address Text Representation".					

3 Definitions, symbols and abbreviations

3.1 Definitions

For the purposes of the present document, the following terms and definitions apply.

IP Multimedia session: IP Multimedia session and IP Multimedia call are treated as equivalent in this specification.

Transparent data: Data that is understood syntactically but not semantically by the HSS. It is data that an AS may store in the HSS to support its service logic. One example is data that an AS stores in the HSS, using it as a repository.

Non-transparent data: Data that is understood both syntactically and semantically by the HSS.

AS (**Application Server**): a term used to denote either of a SIP Application Server or an OSA Service Capability Server.

3.2 Abbreviations

For the purposes of the present document, the following abbreviations apply:

AS Application Server C Conditional

CSCF Call Session Control Function CSG Closed Subscriber Group

GIBA GPRS-IMS-Bundled-Authentication

C Conditional

HSS Home Subscriber Server
IE Information Element
IP Internet Protocol
IM IP Multimedia

IMS IP Multimedia Subsystem

M Mandatory
O Optional

SIP Session Initiation Protocol SLF Subscription Locator Function

S-CSCF Serving CSCF

4 Main Concept

This document presents the Sh interface related functional requirements of the communicating entities.

It gives a functional classification of the procedures and describes the procedures and message parameters.

Error handling flows, protocol version identification, etc. procedures are also included.

5 General Architecture

This section further specifies the architectural assumptions associated with the Sh reference point, building on 3GPP TS 23.228 [1], 3GPP TS 23.218 [4] and also the Ph reference point building upon 3GPP TS 23.141 [18].

5.1 Functional requirements of network entities

5.1.1 Functional Requirements of the Application Server

The Application Server may communicate with the HSS over the Sh interface.

For functionality of the Application Server refer to 3GPP TS 23.002 [3], 3GPP TS 23.228 [1] and 3GPP TS 23.218 [4].

5.1.2 Functional requirements of HSS

The HSS may communicate with the Application Server over the Sh interface and with the Presence Network Agent over the Ph interface. The functionality of the Ph interface shall be the same as the functionality of the Sh interface.

For functionality of the HSS refer to 3GPP TS 23.002 [3], 3GPP TS 23.228 [1] and 3GPP TS 23.218 [4].

5.1.3 Functional Requirements of the Presence Network Agent

The Presence Network Agent may communicate with the HSS over the Ph interface. In this case, all references to an Application Server in this specification apply also to a Presence Network Agent.

5.2 Functional classification of Sh interface procedures

Operations on the Sh interface are classified in functional groups:

- 1. Data handling procedures
 - The download of data from the HSS to an AS.
 - The update of data in the HSS.
- 2. Subscription/notification procedures
 - An AS can subscribe to receive notifications from the HSS of changes in data.
 - The HSS can notify an AS of changes in data for which the AS previously had subscribed.

6 Procedure Descriptions

In the tables that describe the Information Elements transported by each command, each Information Element is marked as (M) Mandatory, (C) Conditional or (O) Optional.

- A mandatory Information Element (marked as (M) in the table) shall always be present in the command. If this Information Element is absent, an application error occurs at the receiver and an answer message shall be sent back to the originator of the request with the Result-Code set to DIAMETER_MISSING_AVP. This message shall also include a Failed-AVP AVP containing the missing Information Element i.e. the corresponding Diameter AVP defined by the AVP Code and the other fields set as expected for this Information Element.
- A conditional Information Element (marked as (C) in the table) shall be present in the command if certain conditions are fulfilled.
 - If the receiver detects that those conditions are fulfilled and the Information Element is absent, an application error occurs and an answer message shall be sent back to the originator of the request with the Result-Code set to DIAMETER_MISSING_AVP. This message shall also include a Failed-AVP AVP containing the missing Information Element i.e. the corresponding Diameter AVP defined by the AVP Code and the other fields set as expected for this Information Element.
 - If those conditions are not fulfilled, the Information Element shall be absent. If however this Information Element appears in the message, it shall not cause an application error and it may be ignored by the receiver if this is not explicitly defined as an error case. Otherwise, an application error occurs at the receiver and an answer message with the Result-Code set to DIAMETER_AVP_NOT_ALLOWED shall be sent back to the originator of the request. A Failed-AVP AVP containing a copy of the corresponding Diameter AVP shall be included in this message.
- An optional Information Element (marked as (O) in the table) may be present or absent in the command, at the discretion of the application at the sending entity. Absence or presence of this Information Element shall not cause an application error and may be ignored by the receiver.

When a procedure is required to determine the Public Identity used for an identity lookup in HSS and SLF, the HSS and SLF shall derive the Public Identity from the SIP URI or Tel URI contained in the Public-Identity AVP, if not already in canonical form as per 3GPP TS 23.003 [11], as described below:

- If the Public-Identity AVP contains a SIP URI, the HSS and SLF shall follow rules for conversion of SIP URI into canonical form as specified in IETF RFC 3261 [16] chapter 10.3.
- If the Public-Identity AVP contains a Tel URI in E.164 format, the HSS and SLF shall remove visual separators and remove all URI parameters.

When a command contains a ServiceData XML element with or without content (i.e. <ServiceData></ ServiceData>), the Service Data element is defined as present in the sub-clauses 6.1 to 6.4.

Unknown permanent failure error codes shall be treated in the same way as DIAMETER_UNABLE_TO_COMPLY. For unknown transient failure error codes the request may be repeated, or handled in the same way as DIAMETER_UNABLE_TO_COMPLY.

6.1 User data handling procedures

6.1.1 Data read (Sh-Pull)

This procedure is used between the AS and the HSS. The procedure is invoked by the AS and is used:

- To read transparent and/or non-transparent data for a specified user from the HSS.

This procedure is mapped to the commands User-Data-Request/Answer in the Diameter application specified in 3GPP TS 29.329 [5]. Tables 6.1.1.1 and 6.1.1.2 detail the involved information elements.

Table 6.1.1.1: Sh-Pull

Information element name	Mapping to Diameter AVP	Cat.	Description
User Identity (See 7.1)	User-Identity	М	IMS Public User Identity, Public Service Identity, or MSISDN of the user for whom the data is required. See section 7.1 for the content of this AVP.
Wildcarded PSI (See 7.1A)	Wildcarded- Public- Identity	0	If the request refers to a Wildcarded PSI, the AS may include the corresponding Wildcarded PSI in this information element. If this element is present, it should be used by the HSS to identify the identity
Wildcarded	Wildcarded-	0	affected by the request. If that is the case, the terms User Identity or Public Service Identity in the detailed behaviour refer to the Wildcarded PSI. If the request refers to a Wildcarded Public User Identity, the AS may include
Public User Identity (See 7.1B)	IMPU		the corresponding Wildcarded Public User Identity, the AS may include the corresponding Wildcarded Public User Identity in this information element. If this element is present, it should be used by the HSS to identify the identity affected by the request. If that is the case, the terms User Identity or Public User Identity in the detailed behaviour refer to the Wildcarded Public User Identity.
Requested data (See 7.3)	Data- Reference	М	This information element indicates the reference to the requested information. The set of valid reference values are defined in 7.6.
Requested Identity set (See 7.11)	Identity-Set	0	If Data-Reference indicates that IMS Public Identities is the requested data set to be downloaded, this information element should be included.
			When this information element takes the value IMPLICIT_IDENTITIES, the HSS shall provide all non-barred IMS Public Identities that belong to the same implicit registration set as the IMS Public Identity included in the message in the User-Identity AVP. The MSISDN user identity is not applicable for this value. If the User Identity is a Public Service Identity, the HSS shall return only the User Identity in the request.
			When this information element takes the value ALIAS_IDENTITIES, the HSS shall provide all non-barred IMS Public User Identities that are in the same Alias Public User Identity Set as the IMS Public User Identity included in the message in the User-Identity AVP (see 3GPP TS 23.008 [27] for the definition of Alias Public User Identity Set). The MSISDN user identity and the Public Service Identity are not applicable for this value.
			When this information element takes the value REGISTERED_IDENTITIES, the HSS shall provide all non-barred IMS Public Identities whose state is registered, belonging to all Private Identities that the IMS Public Identity or MSISDN in the User-Identity AVP is associated with. If the User Identity is a Public Service Identity, the HSS shall return no identities in the response.
			When this information element takes the value ALL_IDENTITIES, the HSS shall provide all non-barred IMS Public Identities, belonging to all Private Identities that the User Identity is associated with.
			If Data-Reference indicates that IMS Public Identities is the requested data set to be downloaded and this information element is not included, the HSS shall download the set of IMS Public Identities that would be downloaded if the value of this information element had been ALL_IDENTITIES.
Requested domain (See 7.2)	Requested- Domain	С	This information element indicates the domain to which the operation is applicable. Check table 7.6.1 to see when it is applicable.
Requested nodes (See 7.2A)	Requested- Nodes	0	This information element indicates the Node Types to which the operation is applicable. Check table 7.6.1 to see when it is applicable.
Current Location (See 7.8)	Current- Location	С	This information element indicates whether an active location retrieval has to be initiated or not. It shall be present if Location Information is requested. If this information element takes the value InitiateActiveLocationRetrieval (1) the HSS shall indicate to the MSC/VLR and/or SGSN and/or MME the need to initiate an active location retrieval. Check table 7.6.1 to see when it is applicable.

Service Indication (See 7. 4)	Service- Indication	С	IE that identifies, together with the User Identity included in the User-Identity AVP and Data-Reference, the set of service related transparent data that is being requested. Check table 7.6.1 to see when it is applicable.
Application Server Identity (See 7.9)	Origin-Host	M	IE that identifies the AS originator of the request and that is used to check the AS permission list.
Application Server Name (See 7.10)	Server-Name	С	IE that is used, together with the User Identity included in the User-Identity AVP and Data-Reference, as key to identify the filter criteria. Check table 7.6.1 to see when it is applicable.
DSAI Tag (See 7.14)	DSAI-Tag	O	IE that is used, together with the User Identity included in the User-Identity AVP and Data-Reference, as key to identify the instance of Dynamic Service Activation Info (DSAI) requested. Check table 7.6.1 to see when it is applicable.
Session Priority (see 7.15)	Session- Priority	0	This information element shall indicate the session's priority to the HSS. If it is not included, the request shall be treated as normal.
Private Identity (see 7.6.19)	User-Name	С	Private Identity of the user for whom the data is required. Check table 7.6.1 to see when it is applicable.
Serving Node Indication (See 7.2B)	Serving- Node- Indication	0	This information element shall indicate that only the serving node address/identity associated to the location data is required. Check table 7.6.1 to see when it is applicable.
Pre-paging Supported (See 7.18)	Pre-paging- Supported	0	This information element shall indicate whether the AS supports pre-paging or not. It indicates by its absence that the AS does not support pre-paging. For details see 3GPP TS 23.018 [10].
Local Time Zone Indication (See 7.19)	Local-Time- Zone- Indication	0	This information element shall indicate that the Local Time Zone is requested and shall indicate whether only the Local Time Zone is required or the Local Time Zone is required together with other location data. Check table 7.6.1 to see when it is applicable.
UDR Flags (See 7.20)	UDR-Flags	0	This Information Element contains a bit mask. See 7.x for the meaning of the bits.
Call-Reference- Info (See 7.21)	Call- Reference- Info	0	This Information Element contains a Call Reference Number and the AS- Number. May be present when Data Reference is CSRN. It allows a later retry of the call setup in the context of MTRR. See 3GPP TS 23.292 [33]

Table 6.1.1.2: Sh-Pull Resp

Information element name	Mapping to Diameter AVP	Cat.	Description
Result (See 7.5)	Result-Code / Experimental_Result	M	Result of the request. Result-Code AVP shall be used for errors defined in the Diameter Base Protocol. Experimental-Result AVP shall be used for Sh errors. This is a grouped AVP which contains the 3GPP Vendor ID in the Vendor-Id AVP, and the error code in the Experimental-Result-Code AVP.
Wildcarded PSI (See 7.1A)	Wildcarded-Public- Identity	0	If the request refers to a specific PSI matching a Wildcarded PSI and the Wildcarded PSI was not included in the request and is not included in the User-Data AVP, the HSS may include the corresponding Wildcarded PSI in this information element. This information may be used by the AS to identify the affected Wildcarded PSI.
Wildcarded Public User Identity (See 7.1B)	Wildcarded-IMPU	0	If the request refers to a Public User Identity matching a Wildcarded Public User Identity and the Wildcarded-IMPU AVP was not included in the request and is not included in the User-Data AVP, the HSS may include the corresponding Wildcarded Public User Identity in this information element. This information may be used by the AS to identify the affected Wildcarded Public User Identity.
Data (See 7.6)	User-Data	С	Requested data. This element shall be present if the requested data exists in the HSS and the AS has permissions to read it.

6.1.1.1 Detailed behaviour

The HSS may prioritise the received request message according to priority level received within the Session-Priority AVP.

The conditions for the inclusion of Requested-Domain and Requested-Node as an additional key to the requested data are described in table 7.6.1. If repository data is requested, Service-Indication shall be present in the request. If initial filter criteria are requested, the Server-Name AVP shall contain the SIP URL of the AS that initiates the request; requests for initial filter criteria are limited to those initial filter criteria which are relevant to the requesting AS. If DSAI information is requested, the DSAI-Tag AVP shall be present.

Upon reception of the Sh-Pull request, the HSS shall, in the following order:

- 1. In the AS permission list (see section 6.2) check that the requested user data is allowed to be read (Sh-Pull) by this AS by checking the combination of the identity of the AS sending the request (identified by the Origin-Host AVP) and the supplied Data-Reference.
 - If one or more Data References in the request are not allowed to be read, Experimental-Result shall be set to DIAMETER_ERROR_USER_DATA_CANNOT_BE_READ in the Sh-Pull Response.
- 2. Check that the User Identity for whom data is asked exists in HSS. If not, Experimental-Result shall be set to DIAMETER_ERROR_USER_UNKNOWN in the Sh-Pull Response.
- 2a. Check if the Private Identity (if received) corresponds to IMPU/MSISDN received in User-Identity. If not, Experimental-Result-Code shall be set to DIAMETER_ERROR_IDENTITIES_DONT_MATCH.
- 3. If the type of the User Identity (i.e. IMS Public User Identity or Public Service Identity or MSISDN) does not apply according to Table 7.6.1 as access key for the Data-Reference (if Notif-Eff is in use: for all the Data-References) indicated in the request, Experimental-Result shall be set to DIAMETER_ERROR_OPERATION_NOT_ALLOWED in the Sh-Pull Response.
- 3a. If data-reference is IPAddressSecureBindingInformation (22) and the User Identity is an IMS Public User Identity that is shared between multiple Private User Identities, Experimental-Result shall be set to DIAMETER_ERROR_OPERATION_NOT_ALLOWED in the Sh-Pull Response.
- 4. Check whether or not the data that is requested to be downloaded by the AS is currently being updated by another entity. If there is an update of the data in progress, the HSS may delay the Sh-Pull-Resp message until the update has been completed. The HSS shall ensure that the data returned is not corrupted by this conflict. If HSS is not able to delay the Sh-Pull-Resp message e.g. due to timeout the Experimental-Result-Code shall be set to DIAMETER_USER_DATA_NOT_AVAILABLE.
- 4a. If T-ADS Information is requested, the HSS shall take into account information possibly received from MME and/or SGSN during location update or notification procedure in order to decide whether MME and/or SGSN need to be contacted before a response is sent to the AS.
 - The HSS shall provide the most recent IMS Voice over PS Sessions support indication as indicated by the serving nodes. The HSS shall provide the RAT type, if available. The HSS may also provide the last UE activity time, if available. See Annex E.
 - If all serving nodes need to be contacted, and if at least one serving node does not support T-ADS Data Retrieval or did not successfully answer to the T-ADS request from the HSS, the HSS shall indicate that IMS Voice over PS Sessions support is unknown, i.e., the HSS shall not indicate support, or non-support, of IMS Voice over PS Sessions unless all registered serving nodes have provided indication of their support, non-support, or detached status.

If the HSS knows that one of the registered serving nodes is a Gn/Gp-SGSN, the HSS shall only contact the Gn/Gp-SGSN for T-ADS Data Retrieval if needed and shall provide the most recent IMS Voice over PS Sessions support indication as indicated by the Gn/Gp-SGSN. If the Gn/Gp-SGSN needs to be contacted and it does not support T-ADS Data Retrieval, the HSS shall indicate IMS Voice over PS Sessions support is unknown.

- NOTE 1: If the UE is registered with both MME and SGSN, and the HSS knows that the SGSN is a Gn/Gp-SGSN, the HSS does not need to know if the MME supports IMS Voice over PS Sessions or not. The HSS can determine that the SGSN registered is a Gn/Gp-SGSN by different ways, e.g. by configuration, or according to the information (e.g. EPS Subscription Data Not Needed Indicator) received in MAP_UpdateGPRSLocation request.
- NOTE 2: If the UE is registered with both MME and SGSN, and the HSS is unable to know that the SGSN is a Gn/Gp-SGSN, the HSS will indicate IMS Voice over PS Sessions support as unknown if the MME does not support T-ADS Data Retrieval or did not successfully answer to the T-ADS request from the HSS, even if the Gn/Gp-SGSN indicated IMS Voice over PS Sessions is supported.
 - If the serving node answers successfully to the T-ADS data request, but it does not include any of the T-ADS Information Elements (IMS Voice over PS Sessions Supported, RAT Type and Last UE Activity Time), the HSS shall indicate IMS Voice over PS Sessions support is not supported, unless the subscriber is attached in another node that indicates support (if applicable).
 - If at least one serving node provided T-ADS data to the HSS, the HSS may also provide the received last
 UE activity time and RAT type. If all serving nodes successfully answer to the T-ADS request from the
 HSS, the HSS shall provide the most recent IMS Voice over PS Sessions support indication as indicated by
 the serving nodes.
- 4b. If CSRN is requested but roaming number retrieval from the MSC/VLR fails, the HSS shall include an empty CSRN element in the xml document returned to the AS. In addition, if MTRR is applicable (see 3GPP TS 23.018 [10]), the HSS shall set an MTRR-Indication in the xml document. See 3GPP TS 23.292 [33].
- 5. The HSS shall include the data pertinent to the requested Data Reference in the User-Data AVP and if the HSS supports the Notif-Eff feature, the HSS shall include the data pertinent to all the requested Data References in the User-Data AVP. The HSS shall set the Result-Code to DIAMETER_SUCCESS. This includes cases where the data is not available to the HSS. The pertinent data included shall refer to the received IMPU/MSISDN and Private Identity (if present).
- NOTE 3: Data referred to a Private Identity (e.g. IMS Private User Identity) implies that only the data (e.g. Location Information) specific for that Private Identity is included, regardless of the type of User Identity received (e.g. IMS Public User Identity shared by multiple IMS Private User Identities).

If both the AS and the HSS have determined via mutual feature evaluation to not support the Notif-Eff feature and in the case that requested data is not available to the HSS, the HSS shall not include the User-Data AVP in the Sh-Pull Response. If both the AS and the HSS support the Notif-Eff feature and none of the requested data is available to the HSS, the HSS shall not include the User-Data AVP in the Sh-Pull Response.

If both the AS and the HSS support the Notif-Eff feature and some of the requested data is not available to the HSS, it shall be indicated as follows.

- Empty repository data shall be indicated with the RepositoryData element that contains a Service Indication and a Sequence Number but does not contain a ServiceData element (i.e. ServiceData is not present).
- Unavailable Public Identifiers shall be indicated with an empty PublicIdentifiers element.
- Unavailable location information shall be indicated by an empty CSLocationInformation and/or an empty PSLocationInformation element.
- Unavailable CS-UserState shall be indicated by a missing CSUserState element.
- Unavailable PS-UserState shall be indicated by a missing PSUserState element.
- Unavailable elements of Sh IMS Data shall be indicated as follows.
 - An unavailable S-CSCF name shall be indicated with empty SCSCFName element.
 - An unavailable IP Address Secure Binding Information shall be indicated with empty IPv4address element or empty IPv6prefix element.
 - If all iFCs for the user that are relevant for the AS are unavailable it shall be indicated with empty IFCs element.
 - Not available UE SRVCC capability shall be indicated with missing UE-SRVCC-Capability element.

- Not available STN-SR shall be indicated with empty STN-SR element.
- Not available CSRN shall be indicated with empty CSRN element.
- Not available IMSI shall be indicated with empty IMSI element.

NOTE 4: If there is no available STN-SR in the HSS, it indicates that the user is not SRVCC subscribed, as described in 3GPP TS 23.008 [27].

If there is an error in any of the above steps then the HSS shall stop processing and shall return the error code specified in the respective step (see 3GPP TS 29.329 [5] and 3GPP TS 29.229 [7] for an explanation of the error codes).

If the HSS cannot fulfil the received request for reasons not stated in the above steps, e.g. due to a database error or empty mandatory data elements, it shall stop processing the request and set Result-Code to DIAMETER_UNABLE_TO_COMPLY.

Otherwise, the requested operation shall take place and the HSS shall return the Result-Code AVP set to DIAMETER_SUCCESS. Result-Code DIAMETER_SUCCESS is used also if the requested data does not exist in the HSS i.e. when the HSS is indicating valid empty data elements.

6.1.2 Data Update (Sh-Update)

This procedure is used between the AS and the HSS. The procedure is invoked by the AS and is used:

- To allow the AS to update the transparent (repository) data stored at the HSS for each IMS Public User Identity (for Public User Identities matching a Wildcarded Public User Identity, the transparent data shall be stored per Wildcarded Public User Identity, and not for each specific Public User Identity matching that Wildcarded Public User Identity) or Public Service Identity (for Public Service Identities matching a Wildcarded PSI, the transparent data shall be stored per Wildcarded PSI, and not for each specific Public Service Identity matching that Wildcarded PSI).
- To allow the AS to update the PSI Activation State of a distinct Public Service Identity in the HSS.
- To allow the AS to update the Dynamic Service Activation Info stored at the HSS.
- To allow the AS to update the Short Message Service Registration Info stored at the HSS.

This procedure is mapped to the commands Profile-Update-Request/Answer in the Diameter application specified in 3GPP TS 29.329 [5]. Tables 6.1.2.1 and 6.1.2.2 detail the involved information elements.

Table 6.1.2.1: Sh-Update

Information element name	Mapping to Diameter AVP	Cat.	Description
User Identity	User-Identity	М	IMS Public User Identity or Public Service Identity or MSISDN for which
(See 7.1)			data is updated. See section 7.1 for the content of this AVP.
Wildcarded PSI (See 7.1A)	Wildcarded- Public-Identity	0	If the request refers to a Wildcarded PSI, the AS may include the corresponding Wildcarded PSI in this information element. If this element is present, it should be used by the HSS to identify the identity affected by the request. If that is the case, the terms User Identity or Public Service Identity in the detailed behaviour refer to the Wildcarded PSI.
Wildcarded Public User Identity (See 7.1B)	Wildcarded- IMPU	0	If the request refers to a Wildcarded Public User Identity, the AS may include the corresponding Wildcarded Public User Identity in this information element. If this element is present, it should be used by the HSS to identify the identity affected by the request. If that is the case, the terms User Identity or Public User Identity in the detailed behaviour refer to the Wildcarded Public User Identity.
Requested data (See 7.3)	Data-Reference	М	This information element includes the reference to the data on which updates are required (possible values of the Data Reference are defined in Table 7.6.1).
Data (See 7.6)	User-Data	М	Updated data.
Application Server Identity (See 7.9)	Origin-Host	М	IE that identifies the AS originator of the request and that is used to check the AS permission list.
Private identity (see 7.6.19)	User-Name	С	Private Identity of the user for whom the data is required. Check table 7.6.1 to see when it is applicable.
		l	Officer table 7.0.1 to see when it is applicable.

Table 6.1.2.2: Sh-Update Resp

Information element name	Mapping to Diameter AVP	Cat.	Description
Result	Result-Code /	М	Result of the update of data in the HSS.
(See 7.5)	Experimental- Result		Result-Code AVP shall be used for errors defined in the Diameter Base Protocol.
			Experimental-Result AVP shall be used for Sh errors. This is a grouped AVP which contains the 3GPP Vendor ID in the Vendor-Id AVP, and the error code in the Experimental-Result-Code AVP.
Wildcarded PSI	Wildcarded-	0	If the request refers to a specific PSI matching a Wildcarded PSI and the
(See 7.1A)	Public-Identity		Wildcarded-PSI was not included in the request, the HSS may include the corresponding Wildcarded PSI in this information element. This information may be used by the AS to identify the affected Wildcarded PSI.
Wildcarded Public User	Wildcarded- IMPU	0	If the request refers to a Public User Identity matching a Wildcarded Public User Identity and the Wildcarded-IMPU AVP was not included in
Identity (See	IIVIPU		the request, the HSS may include the corresponding Wildcarded Public
7.1B)			User Identity in this information element. This information may be used
Repository Data	Repository-Data-	0	by the AS to identify the affected Wildcarded Public User Identity. If the HSS and the AS support the Update-Eff feature or the Update-Eff-
ID (See 7.17)	ID ID		Enhance feature and if a Sh-Update Request with multiple repository
			data fails, this information element shall include the service indication and the sequence number of the repository data instance that has
			generated the error.
Requested data	Data-Reference	0	If the HSS and the AS support the Update-Eff-Enhance feature and if an
(See 7.3)			Sh-Update Request with multiple data references fails, this information element shall include the Data reference for the data instance that has
			generated the error.

6.1.2.1 Detailed behaviour

Within the Sh-Update Request, the keys to determine the updated data are part of the information element Data (See 7.6). When data in the repository is updated (i.e. added, modified or removed) Service-Indication and Sequence-Number are also sent as part of the information element Data.

Newly added transparent data shall be associated with a Sequence Number of 0 in the Sh-Update Request. Sequence Number value 0 is reserved exclusively for indication of newly added transparent data.

Modified and removed transparent data shall be associated within the Sh-Update Request with a Sequence Number of n+1 where n is the original Sequence Number associated with the transparent data before modification or removal. If n equals 65535, then the next modification or deletion of that transparent data shall be associated with a Sequence Number of 1.

Upon reception of the Sh-Update request, the HSS shall, in the following order:

- 1. In the AS permission list (see section 6.2) check that the data that is requested to be updated (Sh-Update) by this AS, is allowed to be updated by checking the combination of the identity of the AS sending the request (identified by the Origin-Host AVP) and the supplied Data-Reference.
 - If the data is not allowed to be updated, Experimental-Result shall be set to DIAMETER_ERROR_USER_DATA_CANNOT_BE_MODIFIED in the Sh-Update Response.
- 2. Check that the User Identity in the request exists in the HSS. If not, Experimental-Result shall be set to DIAMETER ERROR USER UNKNOWN in the Sh-Update Response.
- 2a. Check if the Private User Identity (if received) corresponds to the IMPU/MSISDN received in User-Identity. If not, Experimental-Result-Code shall be set to DIAMETER_ERROR_IDENTITIES_DONT_MATCH.
- 3. If the type of the User Identity (i.e. IMS Public User Identity or Public Service Identity or MSISDN) does not apply according to Table 7.6.1 as access key for the Data-Reference (if Update-Eff is in use: for all the Data-References) indicated in the request, Experimental-Result shall be set to DIAMETER_ERROR_OPERATION_NOT_ALLOWED in the Sh-Update Response.
- 4. If Data-Reference is PSIActivation (18), then the HSS shall check that the User Identity contains a distinct Public Service Identity. If it does, then the HSS shall update the corresponding PSI Activation State and return the Result-Code AVP set to DIAMETER_SUCCESS. If it does not, then the Experimental-Result shall be set to DIAMETER_ERROR_OPERATION_NOT_ALLOWED in the Sh-Update Response.
 - The change of a Public Service Identity from ACTIVE to INACTIVE shall trigger the network initiated deregistration of the Public Service Identity in the HSS.
- 4a. If Data-Reference is DSAI (19), check whether or not, for the Public Identity, there is an instance of DSAI matching the DSAI-Tag contained in the Sh-Update command. If so, then the HSS shall update the DSAI value and return the Result-Code AVP set to DIAMETER_SUCCESS. If not, Experimental-Result shall be set to DIAMETER_ERROR_DSAI_NOT_AVAILABLE.
 - The changes of DSAI value shall trigger the procedures described in section 7.14 in order to determine which initial filter criteria should be masked or unmasked. If these procedures change the set of unmasked initial filter criteria, the HSS should behave as if the initial filter criteria had been administratively changed, which implies e.g. sending Sh-Notif or Cx-Update_Subscr_Data messages (see 3GPP TS 29.228 [6]).
- 4b. If Data-Reference is SMSRegistrationInfo (24), check whether or not, for the IMS Public User Identity or MSISDN, IP-SM-GW number element contained in the Sh-Update command is empty. If it is empty, then the HSS shall delete the stored registered IP-SM-GW number (if any) and return the Result-Code AVP set to DIAMETER_SUCCESS. A preconfigured IP-SM-GW number shall not be deleted.

If it is not empty, the HSS shall store/update the registered IP-SM-GW number and return the Result-Code AVP set to DIAMETER SUCCESS. A preconfigured IP-SM-GW number shall not be overwritten.

The Service Centre Address in the HSS shall not be updated by this operation.

NOTE: The address of the Short Message Service Centre as defined in 7.6.16 is only applicable to Sh-Pull operation.

- 4c. If the Data-Reference indicates that repository data is present, and if the HSS and the AS supports the Update-Eff feature, check whether there are multiple repository data instances. If so, then repeat the steps 5 and 6 below for each instance of repository data ensuring that no repository data is changed until the checks done in the steps 5 and 6 have been successful for all the repository data instances.
- 4d. If the Data-Reference is STN-SR (27) and if the STN-SR is different from the one previously stored or provisioned, the HSS shall overwrite the STN-SR. If the Data-Reference is STN-SR (27), and if there is no stored STN-SR in the HSS, Experimental-Result shall be set to DIAMETER_ERROR_OPERATION_NOT_ALLOWED in the Sh-Update Response.

NOTE: If there is no stored STN-SR in the HSS, it indicates that the user is not SRVCC subscribed, as described in 3GPP TS 23.008 [27].

- 5. Check whether or not the data that is requested to be updated by the AS, as identified by the Service-Indication, is currently being updated by another entity. If there is an update of the data in progress, Experimental-Result shall be set to DIAMETER_PRIOR_UPDATE_IN_PROGRESS in the Sh-Update Response.
- 6. Check whether or not there is any repository data stored at the HSS already for the specified Service-Indication and the associated IMS Public User Identity (or group if the IMS Public User Identity is alias) or Public Service Identity.
 - If repository data identified by the Service-Indication is stored at the HSS for the specified IMS Public User Identity, IMS Public User Identity group or Public Service Identity, check the following premises:
 - 1. Sequence_Number_in_Sh_Update is not equal to 0
 - 2. (Sequence_Number_in_Sh_Update 1) is equal to (Sequence_Number_In_HSS modulo 65535)
 - If either of the above premises is false then Experimental-Result shall be set to DIAMETER_ERROR_TRANSPARENT_DATA_OUT_OF_SYNC in the Sh-Update Response.
 - If both of the above premises are true, then check whether or not Service Data is received within the Sh-Update Req.
 - If Service Data element is present in the Sh-Update Req, check whether or not the size of the data is greater than that which the HSS is prepared to accept.
 - If there is more data than the HSS is prepared to accept then Experimental-Result shall be set to DIAMETER_ERROR_TOO_MUCH_DATA and the new data shall be discarded.
 - If the HSS is prepared to accept the data, then the repository data stored at the HSS shall be updated with the repository data sent in the Sh-Update Req and the Sequence Number associated with that repository data shall be updated with that sent in the Sh-Update Req. This triggers the sending of Sh-Notif messages to any other ASs that are subscribed to Notifications for updates to the service data for that IMS Public User Identity or Public Service Identity (see 6.1.4).
 - If Service Data element is not present in the Sh-Update Req, the data stored in the repository at the HSS shall be removed, and as a consequence the Service Indication and the Sequence Number associated with the removed data shall also be removed. This triggers the sending of Sh-Notif messages with that Service Indication and Sequence Number to be deleted but with an absent Service Data element, to any other ASs that are subscribed to Notifications for updates to the service data for that IMS Public User Identity or Public Service identity (see 6.1.4). After sending Sh-Notif messages, the subscriptions to Notifications for the removed Repository Data shall be deleted.
 - If repository data identified by the Service-Indication is not stored for the IMS Public User Identity, IMS Public User Identity group or Public Service Identity i.e. the Sh-Update Req intends to create a new repository data, check whether or not the Sequence Number in the Sh-Update Req is 0.
 - If the sequence number is not set to 0, Experimental-Result shall be set to DIAMETER_ERROR_TRANSPARENT_DATA_OUT_OF_SYNC
 - If the sequence number is set to 0 check whether Service Data is included within the Sh-Update Req.

- If Service Data is not present in the Sh-Update Req, then Experimental-Result shall be set to DIAMETER_ERROR_OPERATION_NOT_ALLOWED and the operation shall be ignored by the HSS.
- If Service Data element is present in the Sh-Update Req, check whether or not the size of the data is greater than that which the HSS is prepared to accept.
 - If there is more data than the HSS is prepared to accept then Experimental-Result shall be set to DIAMETER_ERROR_TOO_MUCH_DATA and the new data shall be discarded.
 - If the HSS is prepared to accept the data included in the Sh-Update Req, then the data shall be stored in the data repository in the HSS.

If there is an error in any of the above steps then the HSS shall stop processing and shall return the error code specified in the respective step (see 3GPP TS 29.329 [5] and 3GPP TS 29.229 [7] for an explanation of the error codes).

If the HSS cannot fulfil the received request for reasons not stated in the above steps, e.g. due to database error, it shall stop processing the request and set Result-Code to DIAMETER_UNABLE_TO_COMPLY.

If the HSS and the AS support the Update-Eff feature, the Sh Update is successful only if it is successful for the update of all the repository data instances in the request. Otherwise the HSS shall keep or restore all the stored repository data as they were before receiving the Sh Update request. If the error occurs during the steps 5 or 6 and if there were several repository data instances in the request, the Sh Update response shall contain a Repository Data ID indicating the service indication and the sequence number of (one of) the repository data instance(s) for which an error occurred.

If the HSS and the AS support the Update-Eff-Enhance feature, the Sh Update is successful only if it is successful for the update of all the data instances in the request. Otherwise the HSS shall keep or restore all the stored data as they were before receiving the Sh Update request. If an error occurs during the steps 5 or 6 with any of the data instance in the request, the Sh Update response shall contain the corresponding Data Reference indicating the first data instance for which an error occurred. If there were several repository data instances in the request, the HSS shall behave the same as specified for Update-Eff feature.

Otherwise, the requested operation shall take place and the HSS shall return the Result-Code AVP set to DIAMETER SUCCESS.

NOTE: When an AS receives DIAMETER_ERROR_TRANSPARENT_DATA_OUT_OF_SYNC the AS may attempt to resolve the inconsistency between the version of the repository data that it holds and that stored at the HSS. It may execute a Sh-Pull to retrieve the current version of the data from the HSS or it may wait to receive a subsequent Sh-Notif message from the HSS for the affected repository data.

6.1.3 Subscription to notifications (Sh-Subs-Notif)

This procedure is used between the AS and the HSS. The procedure is invoked by the AS and is used:

- To subscribe to Notifications for when particular transparent and/or non-transparent data for a specified IMS Public User Identity or Public Service Identity is updated, from the HSS.
- Optionally to request the user data from the HSS in the same operation.

This procedure is mapped to the commands Subscribe-Notifications-Request/Answer in the Diameter application specified in 3GPP TS 29.329 [5]. Tables 6.1.3.1 and 6.1.3.2 detail the information elements involved.

Table 6.1.3.1: Sh-Subs-Notif

Information element name	Mapping to Diameter AVP	Cat.	Description
User Identity (See 7.1)	User-Identity	М	IMS Public User Identity or Public Service Identity or MSISDN for which notifications of data changes are requested. See section 7.1 for the content of this AVP.
Wildcarded PSI (See 7.1A)	Wildcarded- Public-Identity	0	If the request refers to a Wildcarded PSI, the AS may include the corresponding Wildcarded PSI in this information element.
			If this element is present, it should be used by the HSS to identify the identity affected by the request. If that is the case, the terms User Identity or Public Service Identity in the detailed behaviour refer to the Wildcarded PSI.
Wildcarded Public User Identity (See 7.1B)	Wildcarded- IMPU	0	If the request refers to a Wildcarded Public User Identity, the AS may include the corresponding Wildcarded Public User Identity in this information element.
			If this element is present, it should be used by the HSS to identify the identity affected by the request. If that is the case, the terms User Identity or Public User Identity in the detailed behaviour refer to the Wildcarded Public User Identity.
Requested Data (See 7.3)	Data-Reference	M	This information element includes the reference to the data on which notifications of change are required (valid reference values are defined in 7. 6).
Subscription request type (See 7.7)	Subs-Req-Type	М	This information element indicates the action requested on subscription to notifications.
Send Data Indication (See 7.13)	Send-Data- Indication	0	This information element requests that the data is sent in the response. Send Data Indication is not applicable to one time subscriptions to UE reachability for IP.
Service Indication (See 7.4)	Service- Indication	С	IE that identifies, together with the User Identity and Data-Reference, the set of service related transparent data for which notifications of changes are requested. Check table 7.6.1 to see when it is applicable.
Application Server Identity (See 7.9)	Origin-Host	М	IE that identifies the AS originator of the request and that is used to check the AS permission list.
Application Server Name (See 7.10)	Server-Name	С	IE that is used, together with the User Identity and Data-Reference, as key to identify the filter criteria. Check table 7.6.1 to see when it is applicable.
Expiry Time (See 7.12)	Expiry-Time	0	Gives the absolute time requested at which the subscription expires.
Dynamic Service Activation Information Tag (see 7.14)	DSAI-Tag	С	IE that identifies, together with the User Identity and Data-Reference, the instance of Dynamic Service Activation Info (DSAI) requested. Check table 7.6.1 to see when it is applicable.
Requested Identity set (See 7.11)	Identity-Set	С	If Data-Reference indicates that IMS Public Identities is the requested data set to be downloaded, this information element shall be included.
			For the values this information element can take and expected behaviour see table 6.1.1.1, with the exception for the default value that is not applicable in this case.
One time notification	One-Time-	0	Check table 7.6.1 to see when it is applicable. This information element indicates if subscription shall be ended by
(See 7.16)	Notification		the HSS after sending the first notification.
Private identity	User-Name	0	This IE is only applicable to UE reachability for IP. Private Identity of the user for whom the data is required.
(see 7.6.19)			Check table 7.6.1 to see when it is applicable.

Table 6.1.3.2: Sh-Subs-Notif Resp

Information element name	Mapping to Diameter AVP	Cat.	Description
Expiry Time (See 7.12)	Expiry-Time	0	Acknowledges the absolute time at which the subscription expires.
Data (See 7.6)	User-Data	0	Current values of the data for which notifications have been requested. It should be present if the Send-Data-Indication AVP is set to value USER_DATA_REQUESTED.
Wildcarded PSI (See 7.1A)	Wildcarded- Public-Identity	0	If the request refers to a specific PSI matching a Wildcarded PSI and the Wildcarded PSI was not included in the request and is not included in the User-Data AVP, the HSS may include the corresponding Wildcarded PSI in this information element. This information may be used by the AS to identify the affected Wildcarded PSI.
Wildcarded Public User Identity (See 7.1B)	Wildcarded- IMPU	0	If the request refers to a Public User Identity matching a Wildcarded Public User Identity and the Wildcarded-IMPU AVP was not included in the request, the HSS may include the corresponding Wildcarded Public User Identity in this information element. This information may be used by the AS to identify the affected Wildcarded Public User Identity.
Result (See 7.5)	Result-Code / Experimental- Result	M	Result of the request. Result-Code AVP shall be used for errors defined in the Diameter Base Protocol. Experimental-Result AVP shall be used for Sh errors. This is a grouped AVP which contains the 3GPP Vendor ID in the Vendor-Id AVP, and the error code in the Experimental-Result-Code AVP.

6.1.3.1 Detailed behaviour

The HSS shall take note of the subscription request on the data identified by User Identity and Data-Reference. If notifications on changes of repository data are requested, Service-Indication shall be present in the request. If notifications on changes of filter criteria are requested, the Server-Name AVP shall be used as key to the filter criteria. If the request contains a specific Public Service Identity matching a Wildcarded PSI, the HSS shall interpret that the subscription refers to the information associated to the Wildcarded PSI. The Server-Name AVP shall contain the SIP URL of the AS sending the request. If notifications on changes of DSAI are requested, the DSAI-Tag AVP shall be used as key of the DSAI whose changes are to be monitored.

Upon reception of the Sh-Subs-Notif request, the HSS shall, in the following order (if there is an error in any of the following steps the HSS shall stop processing and return the corresponding error code, see 3GPP TS 29.329 [5] and 3GPP TS 29.229 [7]), process the hereafter steps that, unless otherwise stated, apply both for the Subscription request type information element indicating the request is to subscribe or to unsubscribe:

- 1. In the AS permission list (see section 6.2) the HSS shall check that the AS is allowed to subscribe to notifications (Sh-Subs-Notif) for the requested data by checking the combination of the identity of the AS sending the request (identified by the Origin-Host AVP) and the supplied Data-Reference.
 - If this AS does not have Sh-Subs-Notif permission for the data referenced, Experimental-Result shall be set to DIAMETER_ERROR_USER_DATA_CANNOT_BE_NOTIFIED in the Sh-Subs-Notif Response.
- 2. The HSS shall check that the User Identity in the request exists in HSS. If not, Experimental-Result shall be set to DIAMETER_ERROR_USER_UNKNOWN in the Sh-Subs-Notif Response.
- 2a. Check if the Private Identity (if received) corresponds to IMPU/MSISDN received in User-Identity. If not, Experimental-Result-Code shall be set to DIAMETER_ERROR_IDENTITIES_DONT_MATCH.
- 3. If the type of the User Identity (i.e. IMS Public User Identity or Public Service Identity or MSISDN) does not apply according to Table 7.6.1 as access key for the Data-Reference (if Notif-Eff is in use: for all the Data-References) indicated in the request, Experimental-Result shall be set to DIAMETER_ERROR_OPERATION_NOT_ALLOWED in the Sh-Subs-Notif Response.

- 3a. If Data-Reference is DSAI (19), check whether or not, for the Public Identity, there is an instance of DSAI matching the DSAI-Tag contained in the Sh-Subs-Notif command. If not, Experimental-Result shall be set to DIAMETER_ERROR_DSAI_NOT_AVAILABLE.
- 4. If the Sh-Subs-Notif Request contains an Expiry Time, the HSS should also include in the Sh-Subs-Notif Response an Expiry Time IE with the absolute time at which the subscription expires in the case of a successful subscription. This time may be earlier than the requested expiry time. If the HSS includes this IE, then no notification shall be sent to the AS after the expiration time. If the HSS receives a Sh-Subs-Notif Request without the Expiry Time IE, the HSS should treat it as a request for an unlimited subscription.
 - If the HSS does not include this IE in the response, that indicates an unlimited subscription.
 - If a subsequent request is received by the HSS where the Expiry Time IE is present but different from what the HSS has previously stored, the HSS should replace the stored expiration time with what was received in the request.
- 5. If Data-Reference is RepositoryData(0) and the transparent data associated with the Service Indication does not exist in the HSS (i.e. Service Data is not present), then Experimental-Result shall be set to DIAMETER_ERROR_SUBS_DATA_ABSENT.
- 6. If the Subscription request type information element indicates that this is a request to subscribe, the HSS shall associate the Application Server Identity with the list of entities that need to be notified when the data identified by the request is modified and set the Result-Code to DIAMETER_SUCCESS in the Sh-Subs-Notify response. If the Subscription request type information element indicates that this is a request to unsubscribe, the HSS shall remove the association of the Application Server Identity with the same list. In this last case, the Result-Code shall be set to DIAMETER_SUCCESS if the operation is successful or if the Application Server Identity was not present in the list.
- 7. If the HSS and AS supports the Notif-Eff feature and if multiple Data-Reference AVPs occur in the Sh-Subs-Notif Request, each Data-Reference shall be treated as a request to establish a separate notification request. When multiple notification requests are requested, and all of them succeed, the HSS shall set the Result-Code to DIAMETER_SUCCESS in the Sh-Subs-Notify response. If one of them is unsuccessful, the HSS shall return the Result code with the relevant Diameter error indication and come back to the situation regarding to subscriptions as before the reception of the Sh-Subs-Notif Request.
- 8. If the HSS and AS supports the Notif-Eff feature and if multiple Service-Indication AVPs occur in the Sh-Subs-Notif Request, each Service-Indication shall be treated as a request to establish a separate notification request for change of Transparent data. When multiple notification requests are requested, and all of them are successful, the HSS shall return the Result-Code set to DIAMETER_SUCCESS in the Sh-Subs-Notify response. If one of them is unsuccessful, the HSS shall return the Result code with the relevant Diameter error value and come back to the situation regarding to subscriptions as before the reception of the Sh-Subs-Notif Request.
- 9. If the Send Data Indication information element is present in the request and the HSS supports the return of the User-Data in this request, check whether or not the data that is requested to be downloaded by the AS is currently being updated by another entity. If there is an update of the data in progress, the HSS may delay the response until the update has been completed. The HSS shall ensure that the data returned is not corrupted by this conflict.
- 10. If the Send Data Indication information element is present in the request, the HSS should include the data pertinent to the requested Data Reference in the User-Data AVP and if the HSS supports the Notif-Eff feature, the HSS should include the data pertinent to all the requested Data References in the User-Data AVP. The HSS shall set the Result-Code to DIAMETER_SUCCESS. This includes cases where the data is not available to the HSS and an empty tag is included as follows.
 - Unavailable elements of Sh IMS Data shall be indicated as follows.
 - An unavailable S-CSCF name shall be indicated with empty SCSCFName element.
 - If all iFCs for the user that are relevant for the AS are unavailable it shall be indicated with empty IFCs element.
 - Similarly for PSI activation information.

If the HSS cannot fulfil the received request for reasons not stated in the above steps, e.g. due to database error, it shall stop processing the request and set Result-Code to DIAMETER_UNABLE_TO_COMPLY.

6.1.4 Notifications (Sh-Notif)

This procedure is used between the HSS and the AS. The procedure is invoked by the HSS and is used:

- To inform the AS of changes in transparent and/or non-transparent data to which the AS has previously subscribed to receive Notifications for, using Sh-Subs-Notif (see 6.1.3).

This procedure is mapped to the commands Push-Notification-Request/Answer in the Diameter application specified in 3GPP TS 29.329 [5]. Tables 6.1.4.1 and 6.1.4.2 detail the involved information elements.

Table 6.1.4.1: Sh-Notif

Information element name	Mapping to Diameter AVP	Cat.	Description
User Identity (See 7.1)	User-Identity	M	IMS Public User Identity or Public Service Identity or MSISDN for which data has changed. If the request refers to a Wildcarded PSI, the HSS may include any PSI matching the corresponding Wildcarded PSI in this information element. The AS shall find the corresponding Wildcarded PSI with this information. See section 7.1 for the content of this AVP.
Wildcarded PSI (See 7.1A)	Wildcarded- Public-Identity	0	If the request refers to a Wildcarded PSI, the HSS shall include the corresponding Wildcarded PSI in this information element. If this element is present, it shall be used by the AS instead of the User Identity to identify the identity affected by the request.
Wildcarded Public User Identity (See 7.1B)	Wildcarded- IMPU	0	If the request refers to a Wildcarded Public User Identity, the HSS shall include the corresponding Wildcarded Public User Identity in this information element. If this element is present, it shall be used by the AS instead of the User Identity to identify the identity affected by the request.
Data (See 7.6)	User-Data	М	Changed data.
Private Identity (see 7.6.19)	User-Name	С	Private Identity of the user for whom the data is required. This information element shall be present only if the associated request included the Private Identity.

Table 6.1.4.2: Sh-Notif Resp

Information element name	Mapping to Diameter AVP	Cat.	Description
Result (See 7.5)	Result-Code / Experimental-Result	М	Result of the request.
,			Result-Code AVP shall be used for errors defined in the Diameter Base Protocol.
			Experimental-Result AVP shall be used for Sh errors. This is a grouped AVP which contains the 3GPP Vendor ID in the Vendor-Id AVP, and the error code in the Experimental-Result-Code AVP.

6.1.4.1 Detailed behaviour

The keys to the updated data are part of the information element User-Data AVP. When data repository is updated Service-Indication and Sequence Number shall also be part of the information element User-Data.

Since authentication pending is a transient state of normally very short duration, notification of an IMS user's state change, to and from the authentication pending state shall not be sent to Application Servers, when the previous state before authentication pending and next state after authentication pending are the same. If the states are different before the authentication pending state is entered and after the authentication pending state is left then notification is sent to the AS of this new state.

If the HSS and AS supports the Notif-Eff feature and if multiple subscriptions to notifications are associated with a Public User Identity, the HSS may combine the notifications for multiple Data References and Service Indications into a single notification message.

If the HSS supports the Update-Eff and Notif-Eff features, the HSS may generate only one notification message to be sent to the AS(s) supporting the Notif-eff feature, grouping the data change notifications according to the subscribed notifications and the resulting successful achievement of a Sh-Update procedure with multiple repository data instances, from an AS that supports the Update-Eff feature. This notification message may also include other notifications as described with the Notif-Eff feature.

Removal of the subscribed data is indicated with the content of User-Data AVP. The content shall be compliant with the XML-schema defined in Annex D. Removed repository data shall be indicated with RepositoryData element that does not contain ServiceData element. Removed S-CSCF name shall be indicated with empty SCSCFName element. Removed IP Address Secure Binding Information shall be indicated with empty IPv4Addres, or IPv6Prefix and/ or IPv6 interface element respectively. If all iFCs for the user that are relevant for the AS have been removed it shall be indicated with empty IFCs element.

Removal of Public Identity for which the AS has any active subscription other than IMSPublicIdentity (see table 7.6.1) shall be indicated in the DeletedIdentities element.

If One-Time-Notification AVP was included by the AS in Sh-Subs-Notif, the HSS shall remove the related subscription information after sending Sh-Notif, i.e. no subsequent notifications shall be sent to AS.

Notifications shall include the data updated for the received IMPU/MSISDN and Private Identity (if present).

NOTE: Data referred to a Private Identity (e.g. IMS Private User Identity) implies that only the data (e.g. UE reachability) specific for that Private Identity is included, regardless of the type of User Identity received (e.g. IMS Public User Identity shared by multiple IMS Private User Identities).

Table 6.1.4.1 details the valid result codes that the AS can return in the response.

Result-Code AVP value Condition DIAMETER SUCCESS The request succeeded. The request failed. The AS informs the HSS that the received DIAMETER_ERROR_USER_DATA_NOT_RECOGNIZED user information contained information, which was not recognized or supported by the AS. DIAMETER_ERROR_USER_UNKNOWN The request failed because the Public Identity or MSISDN are is not found in the AS. The request failed. The AS informs the HSS that it tried to DIAMETER ERROR TOO MUCH DATA push too much data into the AS. DIAMETER ERROR NO SUBSCRIPTION TO DATA The request failed. The AS informs the HSS that the notification refers to information to which the AS is not subscribed. DIAMETER_UNABLE_TO_COMPLY The request failed.

Table 6.1.4.1.1: Sh-Notif response valid result codes

If DIAMETER_ERROR_USER_UNKNOWN is received in the Sh-Notif response, the HSS shall remove all of the subscription to notification information subscribed by the AS related to the specific User Identity.

6.2 AS permissions list

In table 7.6.1, the contents of the Data-AVP are described. Some of the individual elements carried within Data-AVP may be requested by the AS from the HSS using the Sh-Pull command (see section 6.1.1) or may be updated at the HSS by the AS using the Sh-Update command (see section 6.1.2). The AS may also request that the HSS notifies the AS of changes to specific elements within the Data-AVP using the Sh-Subs-Notif command (see section 6.1.3). The HSS will only allow these operations to take place if the element of the Data-AVP is permitted to be included in the specific command requested by the AS, as indicated in table 7.6.1.

To manage whether an AS may request each element of Data-AVP with a specific command, the HSS shall maintain a list of AS permissions (the "AS Permissions List"). AS permissions are identified by AS identity and Data Reference with the possible permissions associated with each Data Reference being Sh-Pull, Sh-Update, Sh-Subs-Notif or any combination of these permissions (see table 7.6.1 for details of which permissions are allowed for each Data

Reference). The permissions apply to all users served by the HSS, they are not user specific. When an AS requests Sh-Pull, Sh-Update or Sh-Subs-Notif the HSS shall check permissions and return an error result if the AS does not have the required permission. If the AS permissions change in a later stage, i.e. the AS does not longer have the required permission, the HSS shall remove all the subscription to notifications for the AS for which required permissions have been prohibited.

6.3 Void

6.4 Void

6.5 User identity to HSS resolution

The User identity to HSS resolution mechanism enables the AS to find the identity of the HSS that holds the subscriber data for a given IMS Public User Identity or Public Service Identity when multiple and separately addressable HSSs have been deployed by the network operator. The resolution mechanism is not required in networks that utilise a single HSS or when an AS is configured to use pre-defined HSS.

The resolution mechanism described in 3GPP TS 23.228 [8] shall use a Subscription Locator Function (SLF) or a Diameter Proxy Agent.

The AS accesses the SLF via the Dh interface. The Dh interface shall always be used in conjunction with the Sh interface. The Dh interface shall be based on Diameter. The SLF functionality shall use the routing mechanism provided by an enhanced Diameter redirect agent.

The SLF or the Diameter Proxy Agent shall be to determine the HSS identity.

To get the HSS identity the AS shall send the Sh request normally destined to the HSS to a pre-configured Diameter address/name.

- If this Sh Request is received by an SLF (acting as a Diameter redirect agent), the SLF shall determine the HSS address and shall send to the AS a notification of redirection towards the HSS identity, in response to the Sh request. Multiple HSS identities may be included in the response, as specified in IETF RFC 3588 [9]. In such a case, the AS shall send the Sh Request to the first HSS identity in the ordered list received in the Sh Response from the SLF. If the AS does not receive a successful response to the Sh Request, the AS shall send a Sh Request to the next HSS identity in the ordered list. This procedure shall be repeated until a successful response from an HSS is received.
- If this Sh Request is received by the Diameter Proxy Agent, the Diameter Proxy Agent shall determine the HSS identity and shall forward the Sh request directly to the HSS. The AS shall determine the HSS identity from the response to the Sh request received from the HSS.

The AS should store the HSS identity/name/Realm and shall use it in further Sh requests associated to the same IMS Public Identity.

In networks where the use of the user identity to HSS resolution mechanism is required and the AS is not configured to use a predefined HSS, each AS shall be configured with the pre-configured address/name of the SLF or the Diameter Proxy Agent to enable use of these resolution mechanisms.

7 Information element contents

7.1 User Identity

This information element contains an IMS Public User Identity, Public Service Identity or MSISDN according to the conditions described in table 7.1.1.

Table 7.1.1: User Identity content

Information element name	Mapping to Diameter AVP	Cat.	Description
IMS Public User Identity / Public Service Identity (See 7.1.1)	Public- Identity	С	IMS Public User Identity or Public Service Identity for which data is required. If the MSISDN is not included in the User-Identity AVP, the Public-Identity AVP shall be included in Sh messages only for allowed Data References as described in Table 7.6.1.
MSISDN (See 7.1.2)	MSISDN	С	MSISDN for which data is required. If the Public-Identity AVP is not included in the User-Identity AVP, the MSISDN AVP shall be included in the Sh-Pull or Sh-Subs-Notif or Sh-Update messages only for allowed Data References as described in Table 7.6.1.

7.1.1 IMS Public User Identity / Public Service Identity

This information element contains an IMS Public User Identity / Public Service Identity (either SIP URI or tel URI). See 3GPP 23.003 [11].

7.1.2 MSISDN

This information element contains the MSISDN, or the Basic MSISDN if multinumbering is used (see 3GPP TS 23.012 [19]).

7.1A Wildcarded PSI

This information element contains a Wildcarded PSI that is hosted by an application server. For definition of a Wildcarded PSI, see 3GPP TS 23.003 [11].

7.1B Wildcarded Public User Identity

This information element contains a Wildcarded Public User Identity that is stored in the HSS. For definition of a Wildcarded Public User Identity, see 3GPP TS 23.003 [11].

7.2 Requested Domain

This information element details the access domains for which certain data (e.g. user state, location information) are requested. See 3GPP TS 29.329 [5] for the list of possible values.

7.2A Requested Nodes

This information element details the access node types for which certain data (e.g. user state, location information) are requested. See 3GPP TS 29.329 [5] for the list of possible values.

7.2B Serving Node Indication

This information element indicates that the sender does not require any location information other than the serving node address/identity (i.e. MME name and/or SGSN number, or VLR number) for the requested domain and the requested nodes (if included). Other location information (e.g. Global Cell ID, Tracking Area ID) may be absent.

This information element is only applicable to Location Information.

7.3 Requested Data

- Reference to the data that an AS is requesting from the HSS.
- Reference to the data which, an AS wants to be notified of, when changed.
- Reference to data for which subscription to notification of change is rejected.
- Reference to data for which updates are required.
- Reference to data for which update fails.

See section 7.6.

7.4 Service Indication

Identifier of one set of service related transparent data, which is stored in an HSS in an operator network per Public Identity. The HSS shall allocate memory space to implement a data repository to store transparent data per IMS Public User Identity or Public Service Identity and value of Service Indication with a Sequence Number for verification. For Public Service Identities matching a Wildcarded Public Service Identity, the repository data shall be stored per Wildcarded Public Service Identity and not for each specific Public Service Identity.

7.5 Result

This information element contains the result code of the operation. See 3GPP TS 29.329 [5] for the list of possible values.

7.6 Data

This information element contains an XML document conformant to the XML schema defined in Annex D.

Annex C specifies the UML logical model of the data downloaded via the Sh interface.

Table 7.6.1 defines the data reference values and tags, access key and recommended AS permissions (as described in section 6.2) for the operation(s) on data accessible via the Sh interface, i.e. the listed operation(s) in the Operations column are the only ones allowed to be used with this Data Ref value. It is a matter of operator policy to further restrict the AS permission rights defined in table 7.6.1.

An access key between square brackets is considered as optional, while when more than one access key is separated by logical OR and included between brackets, it means that one (and only one) of these access keys is mandatory.

Table 7.6.1: Data accessible via Sh interface

Data Ref.	XML tag	Defined in	Access key	Operations
0	RepositoryData	7.6.1	Data Reference + (IMS Public User Identity OR Public Service Identity) + Service Indication	Sh-Pull Sh-Update Sh-Subs-Notif (Note 1, Note 3)
10	IMSPublicIdentity	7.6.2	Data Reference + (IMS Public User Identiy OR Public Service Identity OR MSISDN) + [Requested Identity Set]	Sh-Pull Sh-Subs-Notif
11	IMSUserState	7.6.3	Data Reference + IMS Public User Identity	Sh-Pull Sh-Subs-Notif
12	S-CSCFName	7.6.4	Data Reference + (IMS Public User Identity OR Public Service Identity)	Sh-Pull Sh-Subs-Notif (Note 1)
13	InitialFilterCriteria	7.6.5	Data Reference + (IMS Public User Identity OR Public Service Identity) + Application Server Name	Sh-Pull Sh-Subs-Notif (Note 1)
14	LocationInformation	7.6.6	Data Reference + (IMS Public User Identity OR MSISDN) + [Private Identity] + Requested Domain + Current Location + [Serving Node Indication] + [Requested Nodes] + [Local Time Zone Indication] + [RAT-Type Requested]	Sh-Pull (Note 5) (Note 6) (Note 7)
15	UserState	7.6.7	Data Reference + (IMS Public User Identity OR MSISDN) + [Private Identity] + Requested Domain + [Requested Nodes]	Sh-Pull (Note 5) (Note 7)
16	Charging information	7.6.8	Data Reference + (IMS Public User Identity OR Public Service Identity OR MSISDN)	Sh-Pull Sh-Subs-Notif
17	MSISDN or MSISDN +ExtendedMSISDN	7.6.9	Data Reference + (IMS Public User Identity OR MSISDN) + [Private Identity]	Sh-Pull (Note 4)
18	PSIActivation	7.6.10	Data Reference + IMS Public Service Identity	Sh-Pull Sh-Update Sh-Subs-Notif (Note 1)
19	DSAI	7.6.11	Data Reference + (IMS Public User Identity OR Public Service Identity) + DSAI Tag + Application Server Name	Sh-Pull Sh-Update Sh-Subs-Notif (Note 1)
20	Reserved			
21	ServiceLevelTraceInfo	7.6.13	Data Reference + (IMS Public User Identity OR MSISDN)	Sh-Pull Sh-Subs-Notif
22	IP Address Secure Binding Information	7.6.14	Data Reference + IMS Public User Identity	Sh-Pull Sh-Subs-Notif
23	Service Priority Level	7.6.15	Data Reference + IMS Public User Identity	Sh-Pull Sh-Subs-Notif
24	SMSRegistrationInfo	7.6.16	Data Reference + (IMS Public User Identity OR MSISDN) + [Private Identity]	Sh-Pull Sh-Update (Note 5)
25	UE reachability for IP	7.6.17	Data Reference + (IMS Public User Identity OR MSISDN) + [Private Identity]	Sh-Subs-Notif (Note 5)
26	T-ADS Information	7.6.18	Data Reference + (IMS Public User Identity OR MSISDN) + [Private Identity]	Sh-Pull (Note 5)
27	STN-SR	7.6.20	Data Reference + (IMS Public User Identity OR MSISDN) + [Private Identity]	Sh-Pull Sh-Update (Note 5)
28	UE-SRVCC- Capability	7.6.21	Data Reference + (IMS Public User Identity OR MSISDN) + [Private Identity]	Sh-Pull Sh-Subs-Notif (Note 5)
29	ExtendedPriority	7.6.15A	Data Reference + (IMS Public User Identity OR MSISDN) + [Private Identity]	Sh-Pull Sh-Subs-Notif

30	CSRN	7.6.22	Data Reference	Sh-Pull			
			+ (IMS Public User Identity OR MSISDN	(Note 5)			
) `	,			
			+ [Private Identity]				
31	Reference Location Information	7.6.23	Data Reference	Sh-Pull			
			+ IMS Public User Identity	(Note 5)			
			+ [Private Identity]				
32	IMSI	7.6.24	Data Reference	Sh-Pull			
			+ IMS Public User Identity	(Note 5)			
			+ [Private Identity]	(Note 8)			
33	IMSPrivateUserIdentity	7.6.25	Data Reference	Sh-Pull			
			+ IMS Public User Identity	Sh-Subs-Notif			
				(Note 8)			
Note 1:			ded PSI, the notification shall be sent as if the s	ubscription was			
	made to the corresponding Wildcarded P						
	If an AS requires reading for a Specific PSI matching a Wildcarded PSI, the response shall be sent as if the request was						
	made to the corresponding Wildcarded P						
Note 2:	If not specified otherwise Public User Identity and Public Service Identity refer also to the wildcarded identities.						
Note 3:	Note 3: Any IMS Public User Identity in an Alias Public User Identity Set may be used as a key for the repository data of						
	All IMS Public User Identities within the same set shall be considered alias of each other and shall share the same						
	transparent data. See 3GPP TS 23.008 [2						
Note 4:			an AS shall be required to indicate the IMS Priv				
			PP TS 23.237 [32] for the definition of C-MSISD	N.			
	ExtendedMSISDN is returned in addition						
Note 5:			n a set of multiple Private identities associated				
			shall include this Private Identity as part of the a	ccess key.			
Note 6:	Serving Node Indication is optionally inclu	•	ent Location takes the value				
N1-1- 7	DoNotNeedInitiateActiveLocationRetrieval						
Note 7:	Requested Nodes is only applicable when						
Note 8:		e considered se	ensitive data, which not all ASs may be permitte	d to retrieve. See			
	clause 6.2.						

7.6.1 Repository Data

This information element contains transparent data. A data repository may be shared by more than one AS implementing the same service.

7.6.2 IMSPublicIdentity

This information element contains an IMS Public User Identity or a Public Service Identity. If a wildcarded PSI that is stored in the HSS matches the Public Service Identity received, the HSS shall return the wildcarded PSI in addition to the Public Service Identity that was received in the request. If a Wildcarded Public User Identity that is stored in the HSS matches the Public User Identity received, the HSS shall return the Wildcarded Public User Identity in addition to the Public User Identity that was received in the request.

An IMS Public Identity would be either:

- associated with the same Private User Identity or Private Service Identity as the User Identity included in the request or
- associated with the MSISDN present in the request.

Multiple instances of this information element may be included in the message.

7.6.3 IMS User State

This information element contains the IMS User State of the public identifier referenced. Its possible values are:

- REGISTERED,
- NOT_REGISTERED,
- AUTHENTICATION PENDING,
- REGISTERED_UNREG_SERVICES.

If the IMS Public User Identity is shared between multiple Private User Identities, HSS shall indicate the most registered state of the shared IMS Public User Identity to an AS. The most registered state of a shared IMS Public User Identity is defined as follows:

- If the shared IMS Public User Identity is registered with any of the Private User Identities, the most registered state of the shared IMS Public User Identity is REGISTERED.
- If the shared IMS Public User Identity is not currently registered with any of the Private User Identities, but it is in state REGISTERED_UNREG_SERVICES, then the most registered state of the shared IMS Public User Identity is REGISTERED_UNREG_SERVICES.
- If the shared IMS Public User Identity is not currently registered with any of the Private User Identities, and it is not in state REGISTERED_UNREG_SERVICES, but it is in the process of being authenticated with any of the Private User Identities, then the most registered state of the shared IMS Public User Identity is AUTHENTICATION PENDING.
- If the shared IMS Public User Identity is not currently registered with any of the Private User Identities, and it is not in state REGISTERED_UNREG_SERVICES, and it is not in the process of being authenticated with any of the Private User Identities, then the most registered state of the shared IMS Public User Identity is NOT_REGISTERED.

7.6.4 S-CSCF Name

This information element contains the name of the S-CSCF assigned to the IMS Subscription.

7.6.5 Initial Filter Criteria

This information element contains the triggering information for a service.

For a more detailed description, refer to 3GPP TS 23.218 [4] and 3GPP TS 29.228 [6].

7.6.6 Location Information

This information element contains:

- the location of the served subscriber in the MSC/VLR if the requested domain is CS, or
- the location of the served subscriber in the SGSN if the requested domain is PS and either the requested node is SGSN or the requested node is not present, or
- the location of the served subscriber in the MME if the requested domain is PS and the requested nodes is MME, or
- the locations of the served subscriber in the 3GPP AAA Server for TWAN if the requested domain is PS and the requested nodes indicates 3GPP AAA SERVER for TWAN, or
- the locations of the served subscriber in the MME and the SGSN and 3GPP AAA Server for TWAN if the requested domain is PS and the requested nodes are MME and SGSN and 3GPP AAA SERVER for TWAN, or
- the locations of the served subscriber in any of the two serving nodes among the MME, the SGSN and 3GPP AAA Server for TWAN if the requested domain is PS and the requested nodes indicates the corresponding nodes for which the location are to be requested.

If the HSS has to communicate with the MSC/VLR or SGSN and/or MME and/or 3GPP AAA Server to retrieve location information, it shall make use of the service MAP-PROVIDE-SUBSCRIBER-INFO or S6a/S6d-IDR or SWx-PPR. This information element shall contain the location information as received from the access nodes.

If the HSS cannot communicate with the VLR or SGSN or MME (e.g.because the UE is purged), the HSS shall provide the last known UE's location if available e.g. as received in the Purge message from VLR or SGSN or MME.

If the Serving Node Indication was present in the request, the location information shall contain the serving node address(es) as stored in the HSS, according to the requested domain and the requested nodes (if received). Other

location information may be absent, in order to eliminate unnecessary communication with the MSC/VLR or SGSN and/or MME and/or 3GPP AAA Server when the AS does not require these information elements.

For both Location Information for CS and Location Information for GPRS, the considerations described in 3GPP TS 23.078 [14] apply.

7.6.6.1 Location information for CS

This information element consists of the following subordinate information elements:

- Location number: defined in ITU-T Recommendation Q.763 [9]. Considerations described in 3GPP TS 23.018 apply [10].
- Service area ID: defined in 3GPP TS 23.003 [11].
- Global Cell ID: defined in 3GPP TS 23.003 [11].
- Location area ID: defined in 3GPP TS 23.003 [11].
- Geographical Information: defined in 3GPP TS 23.032 [12]. Considerations described in 3GPP TS 23.018 [10] and 3GPP TS 29.002 [13] apply.
- Geodetic Information: defined in ITU-T Recommendation Q.763 [9]. Considerations described in 3GPP TS 23.018 [10] and 3GPP TS 29.002 [13] apply.
- VLR Number: defined in 3GPP TS 23.003 [11].
- MSC Number: defined in 3GPP TS 23.003 [11].
- Age of location information: defined in 3GPP TS 23.018 [10].
- Current Location Retrieved: shall be present when location information was obtained after a successful paging
 procedure for Active Location Retrieval if the MS is in idle state or when the location was provided if the MS is
 in active state.
- User CSG information: defined in 3GPP TS 23.060 [29].
- E-UTRAN Cell Global ID: defined in 3GPP TS 23.003 [11].
- Tracking Area ID: defined in 3GPP TS 23.003 [11].

NOTE: When the MSC receives the location information via SGs interface as specified in 3GPP TS 29.118 [30], the ECGI and TAI are included, rather than Location number, Service area ID, Global Cell ID and Location area ID.

7.6.6.2 Location information for GPRS

This information element consists of the following subordinate information elements:

- Service area ID: defined in 3GPP TS 23.003 [11].
- Global Cell ID: defined in 3GPP TS 23.003 [11].
- Location area ID: defined in 3GPP TS 23.003 [11].
- Geographical Information: defined in 3GPP TS 23.032 [12]. Considerations described in 3GPP TS 23.018 [10] and 3GPP TS 29.002 [13] apply.
- Geodetic Information: defined in ITU-T Recommendation Q.763 [9]. Considerations described in 3GPP TS 23.018 [10] and 3GPP TS 29.002 [13] apply.
- SGSN Number: defined in 3GPP TS 23.003 [11].
- Routing Area ID: defined in 3GPP TS 23.003 [11].

- Current Location Retrieved: shall be present when location information was obtained after a successful paging
 procedure for Active Location Retrieval if the UE is in idle mode or when the location was provided if the UE is
 in connected mode.
- User CSG information: defined in 3GPP TS 23.060 [29].
- Visited PLMN ID: defined in 3GPP TS 23.003 [11].
- Local Time Zone: the Local Time Zone information (Time Zone and Daylight Saving Time) of the location in the visited network where the UE is attached, as defined in 3GPP TS 29.272 [26].

7.6.6.3 Location information for EPS

This information element consists of the following subordinate information elements:

- E-UTRAN Cell Global ID: defined in 3GPP TS 23.003 [11].
- Geographical Information: defined in 3GPP TS 23.032 [12]. Considerations described in 3GPP TS 23.018 [10] and 3GPP TS 29.002 [13] apply.
- Geodetic Information: defined in ITU-T Recommendation Q.763 [9]. Considerations described in 3GPP TS 23.018 [10] and 3GPP TS 29.002 [13] apply.
- MME Name: Diameter Identity of the MME as received by the HSS within the S6a ULR Origin-Host AVP; see 3GPP TS 29.272 [31].
- Tracking Area ID: defined in 3GPP TS 23.003 [11].
- Current Location Retrieved: shall be present when location information was obtained after a successful paging
 procedure for Active Location Retrieval if the UE is in idle mode or when the location was provided if the UE is
 in connected mode.
- Visited PLMN ID: defined in 3GPP TS 23.003 [11].
- User CSG information: defined in 3GPP TS 23.060 [29].
- Local Time Zone: the Local Time Zone of the location in the visited network where the UE is attached, as defined in 3GPP TS 29.272 [26].

7.6.6.4 Location Information for TWAN

This information element consists of the following subordinate information elements:

- TWAN SSID: defined in 3GPP TS 29.273 [34].
- TWAN BSSID: defined in 3GPP TS 29.273 [34].
- TWAN PLMN ID: defined in subclause 12.1 of 3GPP TS 23.003 [11] for PLMN Identifer.
- Civic Address: defined in subclause 3.1 of IETF RFC 4776 [35] excluding the first 3 octets.
- TWAN Operator Name: defined in subclause 19.8 of 3GPP TS 23.003 [11].
- Local Time Zone: the Local Time Zone of the location in the visited network where the UE is attached, as defined in 3GPP TS 29.272 [26].
- Logical Access ID defined in ETSI ES 283 034 [37].

NOTE: The location information defined for EPS in section 7.6.6.3 is not relevant to the TWAN location information.

7.6.7 User state

This information element indicates the state of the User Identity in the domain/node indicated by the Requested-Domain/Requested-Node (see 7.2), with the values specified in 3GPP TS 23.078 [14] for Subscriber State and PS Domain Subscriber State, and with the values specified in 3GPP TS 29.272 [31] for EPS User State.

- The HSS shall make use of the operation MAP-PROVIDE-SUBSCRIBER-INFO towards the MSC/VLR to obtain this information if the requested domain is CS.
- The HSS shall make use of the operation S6a-IDR towards the MME to obtain this information if the requested domain is PS and the requested node is MME.
- The HSS shall make use of the operation MAP-PROVIDE-SUBSCRIBER-INFO or S6d-IDR towards the SGSN to obtain this information if the requested domain is PS and either the requested node is SGSN or the requested node is not present.
- The HSS shall make use of the operation S6a-IDR towards the MME and MAP-PROVIDE-SUBSCRIBER-INFO or S6d-IDR towards the SGSN to obtain this information if the requested domain is PS and the Requested Nodes is MME and SGSN.

This information element shall contain the information as received from the access nodes.

7.6.8 Charging information

This information element contains the addresses of the charging functions: primary Online Charging Function (PrimaryEventChargingFunctionName), secondary Online Charging Function (SecondaryEventChargingFunctionName), primary Charging Data Function (PrimaryChargingCollectionFunctionName), and secondary Charging Data Function (SecondaryChargingCollectionFunctionName). When a clash occurs between the charging function address(es) received over the ISC interface and those received over the Sh interface, the address(es) received over the ISC interface should take precedence.

NOTE: The use of the Sh interface to retrieve charging function addresses is not intended as a general-purpose alternative to receiving charging function addresses from the ISC interfaces. Rather, it is meant to address a special case where the AS needs to interact with the charging system before initiating a request to a user when the AS has not received the third party REGISTER for that user.

The AS shall extract the FQDN of the DiameterURI in these information elements and may use it as content of the Destination-Host AVP for the Diameter accounting requests. The parent domain of the FQDN in the DiameterURI shall be used as Destination-Realm. The number of labels used for the Destination-Realm shall be determined before the Charging Information is provisioned and may be a configuration option.

NOTE: A FQDN is an absolute domain name including a subdomain and its parent domain. The subdomain and the parent domain contain one or more labels separated by dots.

7.6.9 MSISDN

This information element contains the MSISDN, or the Basic MSISDN if multinumbering is used, that is associated with the User Identity present in the request. See 3GPP TS 23.012 [19] for Basic MSISDN definition.

Multiple instances of this information element shall only occur if the Public User Identity is shared and no Private Identity was included in the request, otherwise only one instance shall be included in the message.

If Additional-MSISDN feature is supported by the HSS but the AS has indicated that it does not support it, it is up to operator policy to decide what information is returned by the HSS, either what is provisioned in MSISDN or in Additional MSISDN (A-MSISDN).

7.6.9A Extended MSISDN

This information element is returned in addition to MSISDN if Additional-MSISDN feature is supported by the HSS, the AS has indicated as well its support and an Additional MSISDN (A-MSISDN) is provisioned..

It contains the Additional-MSISDN that is associated with the User Identity present in the request.

All valid instances of this information element shall be included in the message.

7.6.10 PSIActivation

This information element contains the activation state of the Public Service Identity present in the request. Its possible values are:

- ACTIVE,
- INACTIVE.

7.6.11 DSAL

When a service is provisioned but not active, an Application Server is typically involved through the ISC interface in sessions where the Application Server is not supposed to perform any task but to proxy incoming transactions.

In order to avoid this disoptimization, a mechanism is provided for the Application Server to signal the HSS that a set of initial filter criteria should be 'masked' for a specific Public User Identity or Public Service Identity. This is, from the Application Server"s perspective, just an indication, and an Application Server must be prepared to be involved in sessions even if the trigger that caused its involvement has been masked by that Application Server.

This information element contains the activation state of a Service (identified by its DSAI-tag, see section 7.14, for a specific user identified by a Public User Identity or of a Service identified by its PSI). Its possible values are:

- ACTIVE.
- INACTIVE.

In the HSS the DSAI can also be associated to a wildcarded PSI. In that case, there is a set of identities matching a specific wildcarded PSI and all the identities in the set share the same DSAIs. Any change in these DSAIs masked from a single identity of the set will apply to all the identities associated to that wildcarded PSI.

Each DSAI is implicitly bound to a list of (at least one) initial filter criteria. The binding is not exclusive, i.e. one instance of initial filter criteria may be bound to zero or more DSAIs, however all the iFCs bound to a given DSAI should trigger to the same AS (i.e. they should share the same ServerName), which is the only one allowed to update it.

An instance of initial filter criteria shall be included into the Service-Profile sent through the Cx Interface according to the operations described in 3GPP TS 29.228 [6] if at least one of the following conditions applies:

- No DSAI is bound to those initial filter criteria;
- At least one of the DSAIs bound to those initial filter criteria is set to ACTIVE.

7.6.12 Void

7.6.13 Service Level Trace Information

This information element contains the Service Level Tracing Information (see IETF draft-dawes-sipping-debug [21]) that is related to a specific Public Identifier. If the ServiceLevelTraceInfo is present, service level tracing shall be enabled in the Application Server for the related Public Identifier according to the configuration data received. If the ServiceLevelTraceInfo is not present, service level tracing is disabled in the Application Server for the related Public Identifier.

7.6.14 IP address secure binding information

This information element contains the IP address (or the prefix in the case of IPv6 stateless autoconfiguration) at any given time. See 3GPP TS 33.203 [22], Annex T.

7.6.15 Service Priority Level

This information element contains the Priority Level allowed for the Public Identity for Priority Service. If the ServicePriority Level is present, priority services are allowed for the Public Identity. See IETF RFC 4412 [25].

7.6.15A Extended Priority

This information element contains the following information elements:

- The PriorityNamespace information element provides the namespace as specified in IETF RFC 4412 [25] and to which the Extended Priority refers.
- The PriorityLevel information element provides the Priority Level allowed for the Public User Identity for a given PriorityNamespace.

7.6.16 SMSRegistrationInfo

This information element contains an IP-SM-GW number and the address of a Short Message Service Centre, see 3GPP TS 29.002 [13]. For the definition of an IP-SM-GW number, see 3GPP TS 23.008[27].

7.6.17 UE reachability for IP

This information element reflects the change of URRP-MME and/or URRP-SGSN parameters and indicates whether the UE has become reachable, i.e. when the URRP-MME and/or URRP-SGSN parameters was set and has been cleared due to UE activity notification from the MME and/or the SGSN, see 3GPP TS 29.272 [26]. It consists of the following subordinate information elements:

- UE-IP-REACHABILITY-MME. Its possible values are:
 - REACHABLE (0)
- UE-IP-REACHABILITY-SGSN. Its possible values are:
 - REACHABLE (0)

7.6.18 T-ADS Information

This information element indicates the RAT type that is serving the UE and whether or not IMS voice over PS Session is supported at the current Routing Area/Tracking Area.

The HSS shall make use of the appropriate S6a operation towards the MME and/or S6d/MAP operation towards the SGSN to retrieve this information.

The possible values for IMS voice over PS Session support are:

- IMS-VOICE-OVER-PS-NOT-SUPPORTED (0)
- IMS-VOICE-OVER-PS-SUPPORTED (1)
- IMS-VOICE-OVER-PS-SUPPORT-UNKNOWN (2)

The possibles values of RAT type are specified in 3GPP TS 29.212 [28], subclause 5.3.31.

7.6.19 Private Identity

This information element contains the IMS Private User Identity or the IMSI. See 3GPP TS 23.003 [17]).

7.6.20 STN-SR

This information element indicates the Session Transfer Number for SRVCC (see 3GPP TS 23.003 [11]).

When STN-SR is updated, the HSS shall make use of the service S6a/S6d-IDR to update the STN-SR in the MME/SGSN.

7.6.21 UE SRVCC Capability

This information element indicates the SRVCC capability of the UE.

The possible values for the UE-SRVCC capability are:

- UE-SRVCC-CAPABILITY-NOT-SUPPORTED (0)
- UE-SRVCC-CAPABILITY-SUPPORTED (1)

7.6.22 CSRN

This information element contains a CS Domain Routeing Number (see 3GPP TS 23.003) associated to the user identity of the request.

The HSS shall make use of the operation MAP-PROVIDE-ROAMING-NUMBER towards the MSC/VLR to obtain this information and shall indicate the Suppression of Announcement to the MSC/VLR.

This information element is requested by AS when all terminating services have been already executed, then HSS is only interested in the CSRN received from MSC/VLR.

7.6.23 Reference Location Information

This information element contains the reference location of the user, e.g. the physical location of the fixed line in the case of a fixed line access, that is associated with the User Identity and Private Identity (if present) in the request. See 3GPP TS 23.008 [27].

7.6.24 IMSI

This information element contains the IMSI that is associated with the IMS Public User Identity present in the request. See 3GPP TS 23.003 [11] for IMSI definition.

7.6.25 IMSPrivateUserIdentity

This information element contains all IMS Private User Identities associated with the IMS Public User Identity present in the request. See 3GPP TS 23.003 [11] for Private User Identity definition.

7.7 Subscription request type

This information element indicates the action requested for subscription to notifications. See 3GPP TS 29.329 [5] for the list of valid values.

7.8 Current Location

This information element indicates whether an active location retrieval has to be initiated or not when an AS requested location information. See 3GPP TS 29.329 [5] for the list of possible values.

7.9 Application Server Identity

This information element contains the identity of the Application Server. It is used for the AS permission check (see 6.2).

7.10 Application Server Name

This information element indicates application server"s SIP URI. See 3GPP TS 29.229 [7] for the detailed definition of the AVP.

7.11 Requested Identity Set

This information element indicates the set of IMS Public Identities that the AS wishes to download. See 3GPP TS 29.329 [5] for the detailed definition of the AVP.

7.12 Expiry Time

This information element indicates the expiry time of the subscription to notifications in the HSS. See 3GPP TS 29.329 [5] for the detailed definition of this AVP.

7.13 Send Data Indication

This information element indicates the request that the User Data is sent in the response. See 3GPP TS 29.329 [5] for the detailed definition of this AVP.

7.14 DSAI Tag

An instance of Dynamic Service Activation Info is uniquely identified by the Public User/Service Identity and a DSAI tag. The same DSAI tag may be used for all the user profiles when indicating the same type of information, but not all the user profiles may contain the same set of tags.

Application Servers shall signal that they are not interested in being involved in new sessions by manipulating Dynamic Service Activation Info (DSAI) inside of dynamic service information data, see section 7.6.11.

7.15 Session-Priority

This information element indicates the session's priority level to the HSS. See 3GPP TS 29.229 [7].

7.16 One Time Notification

This information element indicates that the sender requests to be notified only one time. After the notification, the HSS shall remove the subscription. See 3GPP TS 29.329 [5] for the list of possible values.

7.17 Repository Data ID

This information element includes the service indication and the sequence number of a repository data. See 3GPP TS 29.329 [5] for the detailed definition of this AVP.

7.18 Pre-paging Supported

This information element indicates whether Pre-paging is supported by the AS. See 3GPP TS 29.329 [5] for the detailed definition of this AVP.

7.19 Local Time Zone Indication

This information element indicates that the Local Time Zone information (Time Zone and Daylight Saving Time) of the location in the visited network where the UE is attached for the requested domain and the requested nodes (if included) is requested and indicates whether only the Local Time Zone is required or the Local Time Zone is required together

with other location data. If only the Local Time Zone is required, other location information (e.g. Global Cell ID, Tracking Area ID) may be absent.

This information element is only applicable to Location Information.

7.20 UDR Flags

This information element carries the following indication (see 3GPP 29.329 [5] for coding details):

- Location Information EPS Supported

Location Information EPS Supported shall be only applicable if CS Location Information is requested.

- RAT Type Requested

RAT Type Requested shall be only applicable if PS Location Information is requested

7.21 Call Reference Info

This information element contains information used for MTRR (see 3GPP TS 23.018 [10]):

- Call Reference Number (see 7.22)
- AS-Number (see 7.23)

The HSS uses this information to populate the parameters callReferenceNumber and gmsc-Address within MAP-Provide-Roaming-Number.

7.22 Call Reference Number

This information element contains a temporary reference number identifying the call in progress (see 3GPP TS 23.018 [10]).

7.23 AS-Number

This information element contains the Application Server's E.164 Number.

8 Protocol version identification

See 3GPP TS 29.329 [5].

9 Operational Aspects

See 3GPP TS 29.329 [5].

Annex A (normative): Mapping of Sh operations and terminology to Diameter

A.1 Introduction

This appendix gives mappings from Sh to Diameter protocol elements. Diameter protocol elements are defined in 3GPP TS 29.329 [5].

A.2 Sh message to Diameter command mapping

The following table defines the mapping between stage 2 operations and Diameter commands:

Table A.2.1: Sh message to Diameter command mapping

Sh message	Source	Destination	Command-Name	Abbreviation
Sh-Pull	AS	HSS	User-Data-Request	UDR
Sh-Pull Resp	HSS	AS	User-Data-Answer	UDA
Sh-Update	AS	HSS	Profile-Update-Request	PUR
Sh-Update Resp	HSS	AS	Profile-Update-Answer	PUA
Sh-Subs-Notif	AS	HSS	Subscribe-Notifications-Request	SNR
Sh-Subs-Notif Resp	HSS	AS	Subscribe-Notifications-Answer	SNA
Sh-Notif	HSS	AS	Push-Notification-Request	PNR
Sh-Notif Resp	AS	HSS	Push-Notification-Answer	PNA

A.3 Void

Annex B (informative): Message flow

B.1 Message flows

The following message flows give examples regarding which Diameter messages shall be sent in scenarios described in 3GPP TS 23.218 [4].

B.1.1 Data Update, Registration, Notification Subscription.

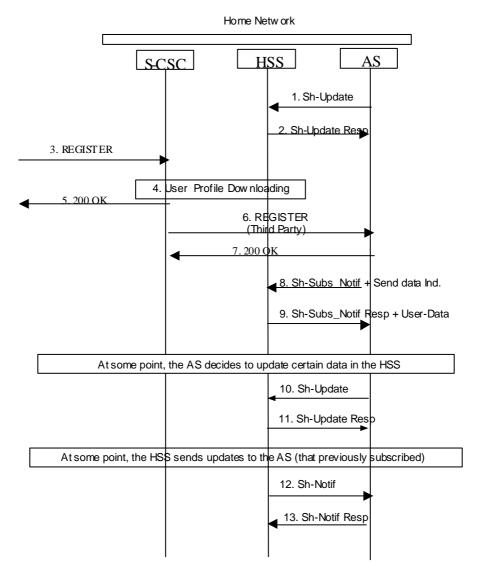


Figure B.1.1: Data Update, Registration, Notification Subscription

- 1. A user subscribes to a new service. The operator provisions the service in an AS. The AS stores some service data for a user in the HSS, Sh-Update (user identity, updated data) e.g. repository data.
- 2. HSS confirms the data is updated
- 3. Some time later, user registers with the network

- 4. S-CSCF downloads the data from the HSS (during the procedure S-CSCF Registration Notification on Cx interface). Filter criteria specify that the AS wants to be notified that the end user is registered.
- 5. 200 OK
- 6. S-CSCF sends third party registration message to the application server to notify that user is registered.
- 7. 200 OK
- 8. The AS subscribes to notifications and downloads data needed for providing service from HSS, by means of Sh-Subs-Notif (user identity, requested data, service information and send data indication).
- 9. HSS confirms the subscription request and sends data to AS
- 10. At some moment, the AS decides to update user"s service data e.g. repository data in the HSS, by means of Sh-Update (user identity, updated data).
- 11. The HSS confirms the service data is updated.
- 12. At some moment, user data is updated in the HSS. As the AS subscribed to notifications (step 8), the HSS sends to the AS the requested updates, by means of Sh-Notif (user identity, updated data).
- 13. The AS acknowledges the notification.

Annex C (informative): UML model of the data downloaded over Sh interface

The purpose of this UML model is to define in an abstract level the structure of the data downloaded over the Sh interface and describe the purpose of the different information classes included in it.

C.1 General description

The following picture gives an outline of the UML model of the user profile, which is exchanged between the HSS and an AS:

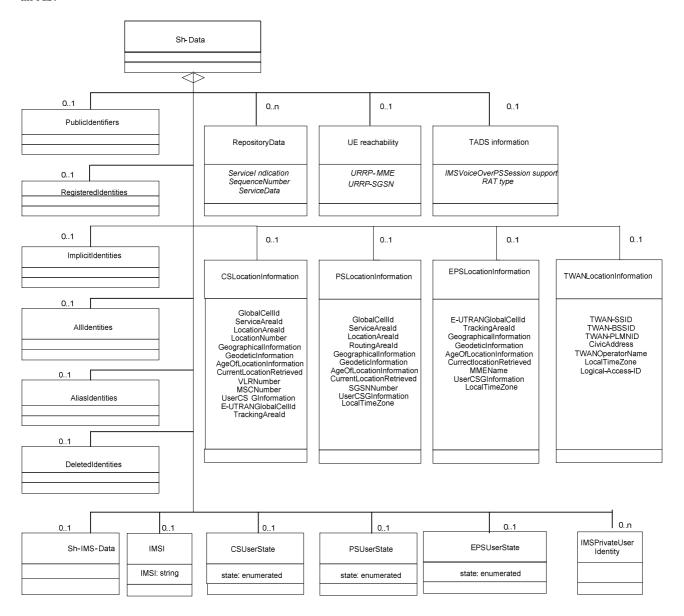


Figure C.1.1: Sh-Data

Each instance of the Sh-Data class contains 0 or 1 instance of the class PublicIdentifiers, 0 or n instance of the class IMSPrivateUserIdentity, 0 or n instances of the class RepositoryData, 0 or 1 instance of the class Sh-IMS-Data, 0 or 1 instance of the class CSUserState, 0 or 1 instance of the class PSUserState 0 or 1 instance of the class CSLocationInformation and 0 or 1 instance of the class PSLocationInformation, 0 or 1 instance of the class

RegisteredIdentities, 0 or 1 instance of the class ImplicitIdentities, 0 or 1 instance of the class AllIdentities, 0 or 1 instance of the class AliasIdentities, and 0 or 1 instance of the class DeletedIdentities.

If AS and HSS both support the Notif-Eff feature and AS requires more than one identity sets of a public identity, or it has subscribed to be notifed of changes to IMSPublicIdentity (see table 7.6.1), the class PublicIdentifiers shall not be used to convey IMS Public Identities (it shall however still be used to convey the MSISDNs if so requested). Instead the classes RegisteredIdentities, ImplicitIdentities, AllIdentities and AliasIdentities shall be used and they contain the REGISTERED_IDENTITIES, IMPLICIT_IDENTITIES, ALL_IDENTITIES and ALIAS_IDENTITIES associated with the IMS Public Identity included in the request respectively, See Table 6.1.1.1 for the detailed information. The class PublicIdentifiers or the one among the four which may be used to contain the corresponding identity set can both be used to convey IMS Public Identities when AS requires only one identity set of a public identity.

If AS or HSS do not support the Notif-Eff feature, the classes RegisteredIdentities, ImplicitIdentities and AllIdentities shall not be used. Instead the class PublicIdentifiers shall be used.

If Public Identity(ies) are deleted and the AS has subscribed to be notified of changes to IMSPublicIdentity(see table 7.6.1), the class DeletedIdentities shall not be used. If Public Identity(ies) are deleted and the AS has not subscribed to be notified of changes to IMSPublicIdentity but has any other subscription active for the deleted identity(ies), the HSS shall notify the AS of the deletion of the identity(ies) using the class DeletedIdentities.

Class RepositoryData contains repository data (transparent data) for a given service that are associated to a Public user Identity or a group of alias Public User Identities. It has attributes ServiceIndication, SequenceNumber and ServiceData.

Class CSUserState contains the state of a user in the CS domain. Its only attribute, State, is an enumeration whose possible values are defined in section 7.6.7.

Class PSUserState contains the state of a user in the PS domain (SGSN). Its only attribute, State, is an enumeration whose possible values are defined in section 7.6.7.

NOTE: the fact that attribute State is an enumeration is a difference from what can be carried in the MAP protocol.

Class EPSUserState contains the state of a user in the PS domain (MME). Its only attribute, State, is an enumeration whose possible values are defined in section 7.6.7.

Class CSLocationInformation has the attributes Location Number, Service Area ID, GlobalCellId, LocationAreaId, GeographicalInformation, GeodeticInformation, VLR Number, MSC Number, AgeOfLocationInformation, CurrentLocationRetrieved and UserCSGInformation. They are defined in 7.6.

Class PSLocationInformation has the attributes ServiceAreaId, GlobalCellId, LocationAreaID, RoutingAreaID, GeographicalInformation, GeodeticInformation, SGSN Number, AgeOfLocationInformation, CurrentLocationRetrieved, UserCSGInformation, VisitedPLMNID, LocalTimeZone and RAT-Type. They are defined in 7.6.

Class EPSLocationInformation has the attributes E-UTRANCellGlobalId, TrackingAreaID, GeographicalInformation, GeodeticInformation, MME Name, AgeOfLocationInformation, CurrentLocationRetrieved, UserCSGInformation, VisitedPLMNID and LocalTimeZone. They are defined in 7.6.

Class TWANLocationInformation has the attributes TWAN-SSID, TWAN-BSSID, TWAN-PLMNID, CivicAddress, TWANOperatorName, LocalTimeZone and Logical-Access-ID. They are defined in 7.6.

Class DeletedIdentities contains Public Identities (IMS Public User Identities or Public Service Identities) removed from the HSS.

Class UEReachabilityForIP contains the UE reachability for IP. Its attributes, UEIPReachabilityMME and UEIPReachabilitySGSN, are enumerations whose possible values are defined in section 7.6. 17.

Class IMSVoiceOverPSSessionsSupport contains the support of IMS voice over PS at the current access. Its only attribute, SupportIndication, is an enumeration whose possible values are defined in section 7.6.18.

Class IMSI contains the UE's IMSI. See subclause 7.6.24.

Class IMSPrivateUserIdentity contains an IMS Private Identity associated with the IMS Public Identity included in the request.

C.2 PublicIdentifiers

The following picture details the UML model of the class PublicIdentifiers:

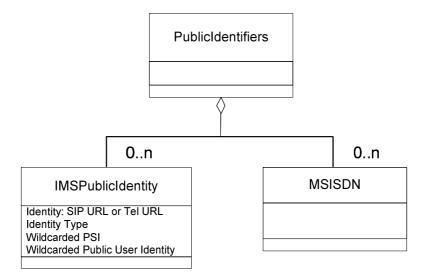


Figure C.2.1: The UML model of the class PublicIdentifiers

Class PublicIdentifiers contains 0 or more public user identities which may be either of class IMSPublicIdentity or of class MSISDN. The identifiers are of format SIP URL, tel URI or MSISDN. Instances of class IMSPublicIdentity shall contain a Public User Identity, a distinct PSI or an identity matching a Wildcarded PSI or a Wildcarded Public User Identity in the HSS. They shall contain the Identity Type and the wildcarded identity if the Identity in the request matches a wildcarded identity in the HSS.

When Additional-MSISDN feature is enabled, class PublicIdentifiers contains class ExtendedMSISDN in addition to MSISDN, as described in following figure:

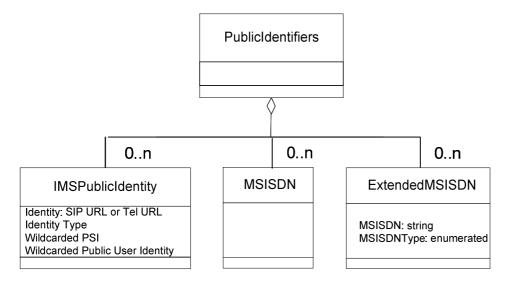


Figure C.2.2: The UML model of the class PublicIdentifiers (Additional-MSISDN feature)

Class ExtendedMSISDN contains one MSISDN and one attribute that indicates the MSISDN type as follows:

0: Additional MSISDN. See 3GPP TS 23.003 [11] for the definition of Additional-MSISDN.

C.3 Sh-IMS-Data

The following picture details the UML model of the class Sh-IMS-Data.

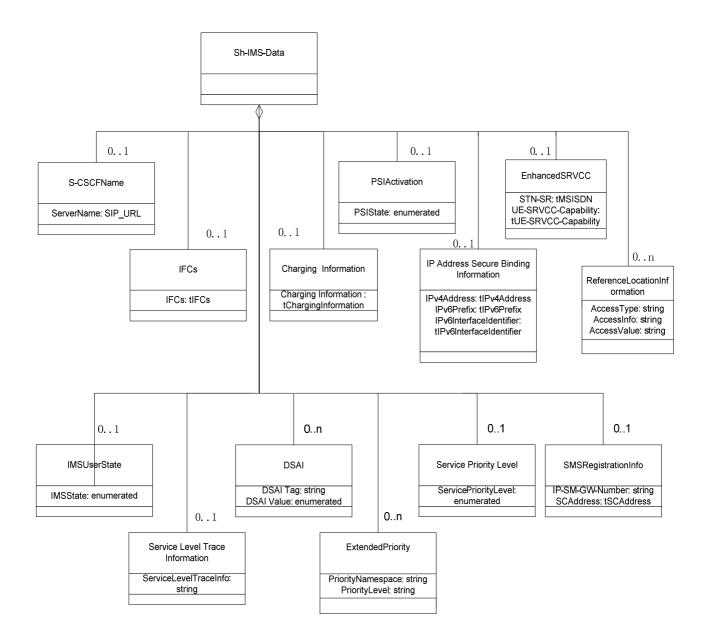


Figure C.3.1: Sh-IMS-Data

Each instance of the class Sh-IMS-Data contains 0 or 1 instance of the class S-CSCFName, 0 to 1 instance of the class IFCs, 0 or 1 instance of the class IMSUserState, 0 or 1 instance of the class ChargingInformation, 0 or 1 instance of the class PSIActivation, 0 or 1 instance of the class DSAI, 0 or 1 instance of the class ServiceLevelTraceInfo, 0 or 1 instance of the class IPAddressSecureBindingInformation, and 0 to n instances of the class ReferenceLocationInformation.

Class S-CSCFName contains a SIP URI. See section 7.6.4 for further details.

Class IFCs contains 0 to n instances of the initial filter criteria of the multimedia public identity that the AS included in the request. The initial filter criteria is defined in 3GPP TS 29.228 [6].

Class IMSUserState contains the registration state of the identity given by the attribute of class Sh-IMS-Data. See section 7.6 for possible values.

Class Charging Information contains the online and offline charging function addresses. See section 7.6 for possible values.

Class PSIActivation contains the activation state of the Public Service Identity given by the attribute of class Sh-IMS-Data. See section 7.6 for possible values.

Class DSAI contains the DSAI Tag and a DSAI Value (reflecting the activation state) for services the user is subscribed to. See section 7.14 for contents and usage.

Class ServiceLevelTraceInfo contains the Service Level Trace configuration information to enable the Application Server to perform service level tracing related to a specific Public Identifier. See section 7.6.13 for contents and usage.

Class IPAddressSecureBindingInformation contains either 0 or one IPv4 address, either 0 or one IPv6 prefix and/or IPv6 interface identifier. See section 7.6.14 for contents and usage.

Class ServicePriorityLevel contains the Service Priority Level allowed for the Public Identity to be used for priority services. See section 7.6.15 for contents and usage.

Class SMSRegistrationInfo contains the IP-SM-GW-Number and the Service Centre Address. See section 7.6.16 for further details.

Class Enhanced SRVCC contains the Session Transfer Number (see 3GPP TS 23.003 [11] and the SRVCC Capability of the UE (see 3GPP TS 23.237 [32]). See 7.6.20 and 7.6.21 respectively for further details.

Class ExtendedPriority contains the PriorityNamespace and the PriorityLevel information elements. See Section 7.6.15A for further details.

Class Reference Location Information contains zero or one attribute AccessType, zero or one attribute AccessInfo, and zero or one attribute AccessValue, see 3GPP TS 29.228 [6].

Annex D (normative): XML schema for the Sh interface user profile

The file ShDataType_Rel8.xsd, attached to this specification, contains the XML schema for the user profile that is sent over the Sh interface. The user profile XML schema defines the data types that are used in the user profile XML. The data that is allowed to be sent in the user profile may vary depending on the features supported by the Diameter end points, see 3GPP TS 29.329 [5]. The user profile XML schema file is intended to be used by an XML parser. The version of the Sh application sending the user profile XML shall be the same as the version of the sent user profile XML and thus it implies the version of the user profile XML schema to be used to validate it.

Tables D.1 and D.2 describe the data types and the dependencies among them that configure the user profile XML schema.

Table D.1: XML schema for the Sh user profile interface: simple data types

Data type	Tag	Base type	Comments
tPriority	Priority	integer	>= 0
tProfilePartIndicator	ProfilePartIndicator	enumerated	Possible values: 0 (REGISTERED) 1 (UNREGISTERED)
tGroupID	Group	integer	>= 0
tRegistrationType	RegistrationType	enumerated	Possible values: 0 (INITIAL_REGISTRATION) 1 (RE-REGISTRATION) 2 (DE-REGISTRATION)
tDefaultHandling	DefaultHandling	enumerated	Possible values: 0 (SESSION_CONTINUED) 1 (SESSION_TERMINATED)
tDirectionOfRequest	SessionCase	enumerated	Possible values: 0 (ORIGINATING_SESSION) 1 TERMINATING_SESSION 2 (TERMINATING_UNREGISTERED) 3 (ORIGINATING_UNREGISTERED) 4 (ORIGINATING_CDIV)
tlMSUserState	IMSUserState	Enumerated	Possible values: 0 (NOT_REGISTERED) 1 (REGISTERED) 2 (REGISTERED_UNREG_SERVICES) 3 (AUTHENTICATION_PENDING)
tCSUserState	CSUserState	Enumerated	Possible values (as defined in 3GPP TS 23.078 [14]): 0 (CAMELBusy) 1 (NetworkDeterminedNotReachable) 2 (AssumedIdle) 3 (NotProvidedfromVLR)
tPSUserState	PSUserState	Enumerated	Possible values (as defined in 3GPP TS 23.078 [14]): 0 (Detached) 1 (AttachedNotReachableForPaging) 2 (AttachedReachableForPaging) 3 (ConnectedNotReachableForPaging) 4 (ConnectedReachableForPaging) 5 (NotProvidedFromSGSN or MME) 6 (NetworkDeterminedNotReachable)
tLocationNumber	LocationNumber	string	Syntax described in ITU-T Q.763 [9] (Base64 encoded according to IETF RFC 2045 [15]). Length >=4 and <=16 (multiples of 4).
tCellGloballd	CellGloballd	string	Syntax described in 3GPP TS 29.002 [13] (Base64 encoded according to IETF RFC 2045 [15]). Length = 12.
tServiceAreald	ServiceAreald	string	Syntax described in 3GPP TS 29.002 [13] (Base64 encoded according to IETF RFC 2045 [15]). Length = 12.

tLocationAreald LocationAreald RoutingAreald RoutingAreald RoutingAreald RoutingAreald RoutingAreald RoutingAreald RoutingAreald RoutingAreald String GeographicalInformation GeographicalInformation GeographicalInformation GeographicalInformation GeodeticInformation GeodeticInformation GeodeticInformation GeodeticInformation GeodeticInformation String GeodeticInformation GeodeticInformation String GeodeticInformation String GeodeticInformation AgeOfLocationInformation Integer AgeOfLocationInformation GSGId String GSGId String String String GSGId String GSGId String GSGId String GSGId String First GeodeticInformation Integer AgeOfLocationInformation GSGId String Address String Address String MSISDN MSISDN	Data type	Tag	Base type	Comments
Classed encoded according to IETR RFC 2045 [15]. Length = 8.	7.	<u> </u>		Syntax described in 3GPP TS 29.002 [13]
RoutingAreald RoutingAreald String String Symiax described in 3GPP TS 29.002 [13] Based encoded according to IETF RFC 2045 [15].				(Base64 encoded according to IETF RFC
RoutingAreald RoutingAreald String Syriax described in 3GPP TS 20.002 [13] (Based encoded according to IETF RFC 2045 [15]). Length = 8. Length = 12. Le				
GeographicalInformation	tPouting A roold	Pouting A roold	otring	
CleographicalInformation CleographicalInformation String Syriax described in 3GPP TS 29.002 (base of encoded according to IETF RPC 2045). Length = 12. Length = 12. Syriax described in 3GPP TS 29.002 (13) Early = 12. Syriax described according to IETF RPC 2045]. Length = 12. Length = 16. Length =	tRoutingAreaid	RoutingAreaid	string	
Length = 8.				
GeographicalInformation GeographicalInformation String Syntax described in 3GPP TS 29.002 (245)				Length = 8.
Length = 12.	tGeographicalInformation	GeographicalInformation	string	Syntax described in 3GPP TS 29.002 (base
Ideacedeticinformation				
Glase64 encoded according to IETR RFC 2045 [15]. Length = 16.	tGoodaticInformation	GoodaticInformation	etrine	
2045 [15]). Length = 16.	Geodeticiniornation	Geodeticiniornation	Sumg	
Length = 16. Syntax described in 3GPP TS 29.002 [13] Length = 8. Length = 8. Syntax described in 3GPP TS 29.002 [13] Length = 8. Length = 8. Length = 16. Length = 16. Length = 16. Syntax described in 3GPP TS 29.002 [13] Length = 8. Length = 16. Syntax described in 3GPP TS 29.002 [13] Length = 16. Syntax described in 3GPP TS 29.002 [13] Length = 16. Syntax described in 3GPP TS 29.002 [13] Length = 16. Leng				
icSGld SSGld string Syntax described in 3GPP TS 29.002 [13] i.e. 5 octets BER encoded value of 27-bit BIT STRING (Base64 encoded according to IETF RFC 2045 [15]). Length = 8. ItAccessMode string Syntax described in 3GPP TS 29.002 [13] (Base64 encoded according to IETF RFC 2045 [15]). Length = 4. ItTrackingAreald string Syntax described in 3GPP TS 29.002 [13] (Base64 encoded according to IETF RFC 2045 [15]). Length = 8. ItE-UTRANCellGloballd E-UTRANCellGloballd string Syntax described in 3GPP TS 29.002 [13] (Base64 encoded according to IETF RFC 2045 [15]). Length = 8. ItE-UTRANCellGloballd String Syntax described in 3GPP TS 29.002 [13] (Base64 encoded according to IETF RFC 2045 [15]). Length = 12. ItAddressString Address string Syntax described in 3GPP TS 29.002 [13] (Base64 encoded according to IETF RFC 2045 [16]). Length = 12. ItAddressString Syntax described in 3GPP TS 29.002 [13] (Base64 encoded according to IETF RFC 2045 [16]). Length >= 4 and 4=28 (multiples of 4). Length >= 4 and 4=28 (multip				Length = 16.
Le. 5 octats BER encoded value of 27-bit BIT STRING (Baseld encoded according to IETF RFC 2046 16]). Length = 8.				
tAccessMode AccessMode Acces	tCSGId	CSGId	string	
Liter Length = 8. Syntax described in 3GPP TS 29.002 [13] Base64 encoded according to IETF RFC 2045 [15]). Length = 4. Length = 4. Syntax described in 3GPP TS 29.002 [13] Base64 encoded according to IETF RFC 2045 [15]). Length = 8. Length = 8. Syntax described in 3GPP TS 29.002 [13] Base64 encoded according to IETF RFC 2045 [15]). Length = 8. Syntax described in 3GPP TS 29.002 [13] Base64 encoded according to IETF RFC 2045 [15]). Length = 12. Leng				
tAccessMode AccessMode AccessMode AccessMode String Syntax described in 3GPP TS 29,002 [13] (Base64 encoded according to IETF RFC 2046 [15]). Length = 4. TrackingAreald TrackingAreald TrackingAreald String Syntax described in 3GPP TS 29,002 [13] (Base64 encoded according to IETF RFC 2046 [15]). Length = 8. Syntax described in 3GPP TS 29,002 [13] (Base64 encoded according to IETF RFC 2046 [15]). Length = 19. IAddressString Address String Syntax described in 3GPP TS 29,002 [13] (Base64 encoded according to IETF RFC 2046 [15]). Length = 12. IAddressString Address String Syntax described in 3GPP TS 29,002 [13] (Base64 encoded according to IETF RFC 2046 [15]). Length = 12. IAMSISDN MSISDN, STN-SR, CSRN String Syntax described in 3GPP TS 29,002 [13] (Base64 encoded according to IETF RFC 2046 [15]). Length = 24 and = 28 (multiples of 4). Number structure described in 3GPP TS 29,002 [13] (Base64 encoded according to IETF RFC 2046 [15]). Length = 24 and = 28 (multiples of 4). Number structure described in 3GPP TS 29,002 [13] (Base64 encoded according to IETF RFC 2046 [15]). Length > 24 and = 28 (multiples of 4). Number structure described in 3GPP TS 29,002 [13] (Base64 encoded according to IETF RFC 2046 [15]). Length > 2 and = 28 (multiples of 4). Number structure described in 3GPP TS 23,003 [11]. ASCII encoded according to ANSI X3.4 [20]. ISIP URL IMSPublicIdentity IDIA IM				
AccessMode				
tTrackingAreald TrackingAreald TrackingAreald TrackingAreald TrackingAreald TrackingAreald TrackingAreald TrackingAreald String Syntax described in 3GPP TS 29.002 [13] (Base64 encoded according to IETF RFC 2045 [16]). Length = 8. Te-UTRANCeliGloballd E-UTRANCeliGloballd E-UTRANCeliGloballd String Syntax described in 3GPP TS 29.002 [13] (Base64 encoded according to IETF RFC 2045 [16]). Length = 12. Length	tAccessMode	AccessMode	string	
Length = 4				(Base64 encoded according to IETF RFC
trackingAreald TrackingAreald				
tE-UTRANCeliGlobalid E-UTRANCeliGlobalid E-UTRANCeliGlobalid E-UTRANCeliGlobalid String Syntax described in 3GPP TS 29.002 [13] (Base64 encoded according to IETF RFC 2045 [15]). Length = 12. Length = 12. Syntax described in 3GPP TS 29.002 [13] (Base64 encoded according to IETF RFC 2045 [15]). Length = 12. ItAddressString Address String MSISDN, STN-SR, CSRN String MSPublicIdentity IMSPublicIdentity IMSPublicIdentity IMSPublicIdentity IMSPublicIdentity IMSPublicIdentity IIMSPublicIdentity IIMS	4Tracking A == = 1 d	TrackingArastd	otri	Length = 4.
tE-UTRANCeliGlobalid E-UTRANCeliGlobalid E-UTRANCeliGlobalid E-UTRANCeliGlobalid E-UTRANCeliGlobalid E-UTRANCeliGlobalid E-UTRANCeliGlobalid E-UTRANCeliGlobalid E-UTRANCeliGlobalid String Syntax described in 3GPP TS 29.002 [13] (Base64 encoded according to IETF RFC 2045 [15]). Length = 12. Syntax described in 3GPP TS 29.002 [13] (Base64 encoded according to IETF RFC 2045 [15]). Length >= 2 and <= 28 (multiples of 4). ItMSISDN MSISDN, STN-SR, CSRN String MSISDN, STN-SR, CSRN String IMSPublicIdentity IM	t i rackingAreald	i rackingAreaid	string	
tE-UTRANCeliGloballd				
tE-UTRANCeliGlobalid E-UTRANCeliGlobalid Interpretable in 3GPP TS 29.002 [13] Eased encoded according to 124 [15] Length >= 428 (multiples of 4). Number structure described in 3GPP TS 23.003 [11]. ESPURL encoded according to 280 [16]. Syntax described in 16TF RFC 2361 [6]. ETREC 2261 [16]. ETREC 2261 [16]. Syntax described in 1ETF RFC 2361 [16]. ETTER FC 2361 [8]. E-UTRANCeliGlobalidid I-ETTER FC 2361 [8]. INMSPublicIdentity Interpretable in 1ETF RFC 2361 [16]. ETTER FC 2261 [16]. ETTER C 2261 [16]. ETTER FC 2				Length = 8.
tAddressString Address Address String Address String Syntax described in 3GPP TS 29.002 [13] (Base64 encoded according to IETF RFC 2045 [15]). Length >= 4 and <=28 (multiples of 4). tMSISDN MSISDN, STN-SR, CSRN String MSISDN STN-SR, CSRN String MSISDN STN-SR, CSRN String Number structure described in 3GPP TS 23.003 [11]. SCI2 lencoded according to ANSI 3.4 [20]. ANSI 3.4 [20]. SYntax described in IETF RFC 3261 [16]. ANSI 3.4 [20]. SYntax described in IETF RFC 3261 [16]. TETE LURL IMSPublicIdentity IMSPublicIdentity IMSPublicIdentity IMSPublicIdentity IMSPublicIdentity IMSPublicIdentity IMSPublicIdentity IdentityType IdentityType IdentityType IdentityType IdentityType IdentityType IdentityType IdentityType IdentityType In I	tE-UTRANCellGlobalId	E-UTRANCellGloballd	string	Syntax described in 3GPP TS 29.002 [13]
Length = 12.			_	(Base64 encoded according to IETF RFC
Address String Syntax described in 3GPP TS 29.002 [13] (Baselé encoded according to IETF RFC 2045 [15]). Length >= 4 and <=28 (multiples of 4). tMSISDN MSISDN, STN-SR, CSRN String Number structure described in 3GPP TS 23.003 [11]. ASCII encoded according to ANSI X3 4 [20]. tSIP_URL IMSPublicIdentity anyURI Syntax described in IETF RFC 3261 [16] STEL_URL IMSPublicIdentity anyURI Syntax described in IETF RFC 3266 [17]. TEL_URL IMSPublicIdentity String Syntax of a Diameter URI as described in IETF RFC 3266 [17]. The importance of the importance o				
(Base64 encoded according to IETF RFC 2045 [15]). Length >= 4 and <=28 (multiples of 4). IMSISDN MSISDN, STN-SR, CSRN String MSISDN, STN-SR, CSRN String Number structure described in 3GPP TS 23.003 [11]. ASCII encoded according to ANSI X3.4 [20]. Syntax described in IETF RFC 3261 [16]. ITEL_URL IMSPublicIdentity IMSPUBLICIDENTITY) IDIATINCT_PSI) (WIIDCARDED_PSI) 3 (WILDCARDED_PSI) 3 (WILDCARDED_IMPU) IWVIIDCARDED_IMPU) IWVIIDCARDED_IMPU) IWVIIDCARDED_IMPU) IWVIIDCARDED_IMPU) IWVIIDCARDED_IMPU) IMVIIDCARDED_IMPU) IMSPUBLIC_USER_IDENTITY) IDISTINCT_PSI) 3 (WILDCARDED_IMPU) Syntax described in 3GPP TS 23.003 [11]. IMVIIDCARDED_IMPU) IMIDCARDED_IMPU) IMIDCARDED_IMPU IMIDCARDED_IMPU) IMIDCARDED_IMPU IM	tAddross String	Addross	string	Length = 12.
tMSISDN MSISDN, STN-SR, CSRN MSISDN, STN-SR, CSRN String Mumber structure described in 3GPP TS 23.003 [11]. ASCII encoded according to ANSIX.34 [20]. ISIP_URL IMSPublicIdentity IMSPublicIdentity IDiameterURI DiameterURI IMSPublicIdentity IMID on of ISP Just a described in IETF descr	tAddressoring	Address	suing	
tMSISDN MSISDN, STN-SR, CSRN string Number structure described in 3GPP TS 23.003 [11]. ASCII encoded according to ANSI X3.4 [20]. tSIP_URL IMSPublicIdentity anyURI Syntax described in IETF RFC 3261 [16] tTEL_URL IMSPublicIdentity anyURI Syntax described in IETF RFC 3261 [16] tTEL_URL IMSPublicIdentity anyURI Syntax described in IETF RFC 3966 [17] tDiameterURI DiameterURI String Syntax of a Diameter URI as described in IETF RFC 3966 [17] tString Syntax of a Diameter URI as described in IETF RFC 3966 [17] toliameterURI tidentityType Immerated Possible values: tIMSPublicIdentity (union) Union of tSIP_URL and tTEL_URL enumerated enumerated Possible values: tIdentityType Immerated Possible values: tWildcardedPSI WildcardedIMPU anyURI Syntax described in 3GPP TS 23.003 [11]. tWildcardedIMPU wildcardedIMPU anyURI Syntax described in 3GPP TS 23.003 [11]. tWildcardedIMPU anyURI Syntax described in 3GPP TS 23.003 [11]. tWildcardedIMPU anyURI Syntax described in 3GPP TS 23.003 [11]. twildcardedIMPU anyURI Syntax described in 3GPP TS 23.003 [11]. twildcardedIMPU anyURI Syntax described in 3GPP TS 23.003 [11]. twildcardedIMPU anyURI Syntax described in 3GPP TS 23.003 [11]. twildcardedIMPU anyURI Syntax described in 3GPP TS 23.003 [11]. twildcardedIMPU anyURI Syntax described in 3GPP TS 23.003 [11]. twildcardedIMPU anyURI Syntax described in 3GPP TS 23.003 [11]. twildcardedIMPU anyURI Syntax described in 3GPP TS 23.003 [11]. twildcardedIMPU anyURI Syntax described in 3GPP TS 23.003 [11]. twildcardedIMPU anyURI Syntax described in 3GPP TS 23.003 [11]. twildcardedIMPU anyURI Syntax described in 3GPP TS 23.003 [11]. twildcardedIMPU anyURI Syntax described in 3GPP TS 23.003 [11]. twildcardedIMPU anyURI Syntax described in 3GPP TS 23.003 [11]. twildcardedIMPU anyURI Syntax described in 3GPP TS 23.003 [11]. twildcardedIMPU anyURI Syntax described in 3GPP TS 23.003 [11]. twildcardedIMPU anyURI Syntax described in 3GPP TS 23.003 [11]. twildcardedIMPU anyURI Syntax described in 3GPP TS 23.003 [11]. twildcardedIMPU anyURI Syntax				2045 [15]).
ttispunt metalentity metalentity anyuri string syntax described in 3GPP TS 23.003 [11]. ASCII encoded according to ANSI X3.4 [20]. tispunt metalentity anyuri syntax described in IETF RFC 3266 [17] ttibumeterURI biameterURI string syntax described in IETF RFC 3966 [17] ttibumeterURI biameterURI string syntax described in IETF RFC 3966 [17] ttibumeterURI string syntax described in IETF RFC 3966 [17] ttibumeterURI string syntax described in IETF RFC 3966 [17] ttibumeterURI string syntax of a Diameter URI as described in IETF RFC 3966 [17] string syntax of a Diameter URI as described in IETF RFC 3968 [18] ttimeterURI as described in IETF RFC 3968 [18] ttimeterURI as described in IETF RFC 3968 [18] ttimeterURI as described in IETF RFC 3968 [17] ttimeterURI and ITET Luri and ITET Luri as described in IETF RFC 3968 [17] ttimeterURI and ITET Luri as described in IETF As a string and ITET Luri and				Length >= 4 and <=28 (multiples of 4).
ANSI X3.4 [20].	tMSISDN	MSISDN, STN-SR, CSRN	string	Number structure described in 3GPP TS
tSIP_URL IMSPublicIdentity anyURI Syntax described in IETF RFC 3261 [16] tTEL_URL IMSPublicIdentity anyURI Syntax of a Diameter URI as described in IETF RFC 3966 [17] tDiameterURI string Syntax of a Diameter URI as described in IETF RFC 3968 [8] tIMSPublicIdentity (union) Union of tSIP_URL and tTEL_URL tolentity (union) tIMSPublicIdentity (union) Union of tSIP_UR and tTEL_URL tolentity (union) tIMSPublicIdentity (union) Union of tSIP_UR and tTEL_URL tolentity (union) tIMSPublicIdentity (union) Union of tSIP_UR and tTEL_URL tolentity (union) tIdentityType enumerated Possible values:				
tTEL_URL IMSPublicIdentity anyURI Syntax described in IETF RFC 3966 [17] tDiameterURI string Syntax of a Diameter URI as described in IETF RFC 3968 [8] tIMSPublicIdentity IMSPublicIdentity (union) Union of tSIP_URL and tTEL_URL tIdentityType ldentityType enumerated Possible values: 0 (PUBLIC_USER_IDENTITY) 1 (DISTINCT_PSI) 2 (WILDCARDED_IMPU) tWildcardedPSI WildcardedIMPU anyURI Syntax described in 3GPP TS 23.003 [11]. tWildcardedIMPU wildcardedIMPU syntax described in 3GPP TS 23.003 [11]. tServiceInfo string string tString DSAI-Tag string tString string string tString RequestURI, Method, Header, Content, Line, MMEName, AccessType, AccessInfo, AccessValue boolean Possible values: 0 (false) 1 (true) tSequenceNumber SequenceNumber integer >=0, <=65535	tSIP LIRI	IMSPublicIdentity	anvl IRI	
timsprublicidentity tidentityType IdentityType IdentityT				
tlMSPublicIdentity				Syntax of a Diameter URI as described in
tldentityType IdentityType				IETF RFC 3588 [8]
ConditionTypeCNF, ConditionT				
tWildcardedPSI WildcardedPSI anyURI Syntax described in 3GPP TS 23.003 [11]. tWildcardedIMPU WildcardedIMPU anyURI Syntax described in 3GPP TS 23.003 [11]. tServiceInfo ServiceInfo ServiceInfo String tString tString RequestURI, Method, Header, Content, Line, MMEName, AccessType, AccessInfo, AccessValue tBool ConditionTypeCNF, ConditionNegated (ConditionNegated PSIActivation PSIActivation PSIActivation PSIActivation PSIActivation PSIActivation PSIActivation PSIActivation PSIActivation ServiceLevelTraceInfo ServiceLevelTraceInfo ServiceLevelTraceInfo ServiceLevelTraceInfo ServiceLevelTraceInfo String String PV4Address String PV4Address String PV4Address PV4 Respondence of four decimal numbers in the range 0 to 255, serviceLevel Trace of four decimal numbers in the range 0 to 255, serviceLevel Tour decimal numbers in the range 0 to 255,	tIdentityType	IdentityType	enumerated	
2 (WILDCARDED_PSI) 3 (WILDCARDED_IMPU)				
WildcardedPSI WildcardedPSI anyURI Syntax described in 3GPP TS 23.003 [11].				
tWildcardedPSI WildcardedPSI anyURI Syntax described in 3GPP TS 23.003 [11]. tWildcardedIMPU WildcardedIMPU anyURI Syntax described in 3GPP TS 23.003 [11]. tServiceInfo ServiceInfo string tDSAI-Tag DSAI-Tag string tString RequestURI, Method, Header, Content, Line, MMEName, AccessType, AccessInfo, AccessValue string tBool ConditionTypeCNF, ConditionNegated boolean Possible values: 0 (false) 1 (true) tSequenceNumber SequenceNumber integer >=0, <=65535				3 (WILDCARDED_IMPU)
tWildcardedIMPU WildcardedIMPU anyURI Syntax described in 3GPP TS 23.003 [11]. tServiceInfo ServiceInfo string tDSAI-Tag string tString RequestURI, Method, Header, Content, Line, MMEName, AccessValue string tBool ConditionTypeCNF, ConditionNegated boolean Possible values: 0 (false) 1 (true) tSequenceNumber SequenceNumber integer >=0, <=65535				Syntax described in 3GPP TS 23.003 [11].
tDSAI-Tag DSAI-Tag String tString RequestURI, Method, Header, Content, Line, MMEName, AccessType, AccessInfo, AccessValue tBool ConditionTypeCNF, ConditionNegated Discussion Possible values: tSequenceNumber SequenceNumber integer >=0, <=65535 tPSIActivation PSIActivation enumerated Possible Values: tDSAI-Value DSAI-Value enumerated Possible values: tO (INACTIVE) t(ACTIVE) t(INACTIVE) tServiceLevelTraceInfo ServiceLevelTraceInfo String Syntax described in clause 14 within IETF draft-dawes-sipping-debug [21] tIPv4Address IPv4Address String IPv4 address is represented in dotted-decimal numbers in the range 0 to 255,				Syntax described in 3GPP TS 23.003 [11].
tString RequestURI, Method, Header, Content, Line, MMEName, AccessType, AccessInfo, AccessValue tBool ConditionTypeCNF, ConditionNegated tSequenceNumber SequenceNumber tPSIActivation PSIActivation PSIActivation DSAI-Value DSAI-Value DSAI-Value DSAI-Value TServiceLevelTraceInfo ServiceLevelTraceInfo ServiceLevelTraceInfo TIPv4Address RequestURI, Method, Header, String Possible values: 0 (false) 1 (true) Possible Values: 0 (INACTIVE) 1 (ACTIVE) 1 (INACTIVE) 1 (INACTIVE) 1 (INACTIVE) 1 (INACTIVE) TServiceLevelTraceInfo String String String String IPv4 address is represented in dotted-decimal notation (a sequence of four decimal numbers in the range 0 to 255,			3	
Content, Line, MMEName, AccessType, AccessInfo, AccessValue tBool ConditionTypeCNF, ConditionNegated tSequenceNumber SequenceNumber tPSIActivation PSIActivation DSAI-Value DSAI-Value DSAI-Value DSAI-Value TServiceLevelTraceInfo ServiceLevelTraceInfo ServiceLevelTraceInfo String ConditionNegated Possible values: 0 (INACTIVE) 1 (ACTIVE) 1 (ACTIVE) 1 (INACTIVE) 1 (IN				
tBool ConditionTypeCNF, ConditionNegated tSequenceNumber tSequenceNumber tPSIActivation DSAI-Value DSAI-Value DSAI-Value DSAI-Value TServiceLevelTraceInfo tServiceLevelTraceInfo TIPv4Address AccessType, AccessInfo, AccessValue Doolean Possible values: 0 (false) 1 (true) Possible Values: 0 (INACTIVE) 1 (ACTIVE) 1 (ACTIVE) 1 (INACTIVE) 1 (IN	i String		string	
tBool ConditionTypeCNF, ConditionNegated EsquenceNumber SequenceNumber tPSIActivation DSAI-Value DSAI-Value TServiceLevelTraceInfo TServiceLevelTraceInfo TIPv4Address AccessValue Dossible values: 0 (false) 1 (true) >=0, <=65535 Possible Values: 0 (INACTIVE) 1 (ACTIVE) 1 (ACTIVE) 1 (INACTIVE) 1 (INACTIVE) 1 (INACTIVE) 1 (INACTIVE) 1 (INACTIVE) 1 (INACTIVE) Toring Type Address is represented in dotted-decimal notation (a sequence of four decimal numbers in the range 0 to 255,				
tSequenceNumber SequenceNumber integer >=0, <=65535 tPSIActivation PSIActivation PSAI-Value enumerated DSAI-Value enumerated Possible values are: t (ACTIVE) t (ACTI		AccessValue		
ConditionNegated ConditionNegated ConditionNegated O (false) 1 (true) tSequenceNumber tPSIActivation PSIActivation PSIActivation PSIActivation PSIActivation Possible Values: 0 (INACTIVE) 1 (ACTIVE) 1 (ACTIVE) tDSAI-Value Possible values are: 0 (ACTIVE) 1 (INACTIVE) tServiceLevelTraceInfo ServiceLevelTraceInfo String Syntax described in clause 14 within IETF draft-dawes-sipping-debug [21] tIPv4Address IPv4Address String IPv4 address is represented in dotted-decimal notation (a sequence of four decimal numbers in the range 0 to 255,	tBool	ConditionTypeCNF,	boolean	Possible values:
tSequenceNumber sequenceNumber seque				,
tPSIActivation PSIActivation enumerated Possible Values: 0 (INACTIVE) 1 (ACTIVE) 1 (ACTIVE) tDSAI-Value enumerated Possible values: 0 (INACTIVE) 1 (INACTIVE) tServiceLevelTraceInfo ServiceLevelTraceInfo String Syntax described in clause 14 within IETF draft-dawes-sipping-debug [21] tIPv4Address IPv4Address String IPv4 address is represented in dotted-decimal notation (a sequence of four decimal numbers in the range 0 to 255,			1.,	
tDSAI-Value DSAI-Value DSAI-Value enumerated Possible values are: 0 (ACTIVE) 1 (INACTIVE) 1 (INACTIVE) tServiceLevelTraceInfo ServiceLevelTraceInfo String Syntax described in clause 14 within IETF draft-dawes-sipping-debug [21] tIPv4Address IPv4Address String IPv4 address is represented in dotted-decimal notation (a sequence of four decimal numbers in the range 0 to 255,				
tDSAI-Value DSAI-Value enumerated Possible values are: 0 (ACTIVE) 1 (INACTIVE) tServiceLevelTraceInfo ServiceLevelTraceInfo String Syntax described in clause 14 within IETF draft-dawes-sipping-debug [21] tIPv4Address IPv4Address String IPv4 address is represented in dotted-decimal notation (a sequence of four decimal numbers in the range 0 to 255,	IPSIACTIVATION	PSIACTIVATION	enumerated	
tDSAI-Value DSAI-Value enumerated Possible values are: 0 (ACTIVE) 1 (INACTIVE) tServiceLevelTraceInfo ServiceLevelTraceInfo String Syntax described in clause 14 within IETF draft-dawes-sipping-debug [21] tIPv4Address IPv4Address String IPv4 address is represented in dotted-decimal notation (a sequence of four decimal numbers in the range 0 to 255,				
tServiceLevelTraceInfo ServiceLevelTraceInfo String Syntax described in clause 14 within IETF draft-dawes-sipping-debug [21] tIPv4Address IPv4Address String IPv4 address is represented in dotted-decimal notation (a sequence of four decimal numbers in the range 0 to 255,	tDSAI-Value	DSAI-Value	enumerated	
tServiceLevelTraceInfo ServiceLevelTraceInfo String Syntax described in clause 14 within IETF draft-dawes-sipping-debug [21] tIPv4Address String IPv4 address is represented in dotted-decimal notation (a sequence of four decimal numbers in the range 0 to 255,				0 (ACTIVE)
tlPv4Address IPv4Address String IPv4 address is represented in dotted-decimal notation (a sequence of four decimal numbers in the range 0 to 255,				
tlPv4Address IPv4Address String IPv4 address is represented in dotted-decimal notation (a sequence of four decimal numbers in the range 0 to 255,	tServiceLevelTraceInfo	ServiceLevelTraceInfo	String	
decimal notation (a sequence of four decimal numbers in the range 0 to 255,	tIDv4Addross	IDv4Addroop	String	
decimal numbers in the range 0 to 255,	urv4Audiess	IPV4Audiess	Suing	
				separated by ".", for example 192.168.1.1.

Data type	Tag	Base type	Comments
tlPv6Prefix	IPv6Prefix	String	ASCII encoded for the text representation
		ŭ	of the address prefix. Syntax described in IETF RFC 4291 [24] and IETF RFC 5952
			[41].
tIPv6InterfaceIdentifier	IPv6InterfaceIdentifier	String	ASCII encoded for the text representation
			of the address. Syntax described in IETF
tComico Drioritul ovol	Complete Driverty I avail	anum arata d	RFC 4291 [24] and IETF RFC 5952 [41]. Possible values:
tServicePriorityLevel	ServicePriorityLevel	enumerated	0 (Highest priority)
			1
			2
			3
tUEIPReachabilityMME	UEIPReachabilityMME	enumerated	4 (Lowest priority) Possible values:
to 2 ii rtodorido iiity wiwi 2	OZII Moderiasiiky WiWiZ	onamoratoa	0 (REACHABLE)
(UEIDD b - b 'l'to 000N	HEIDD I - I The OCON		Dani'l Income
tUEIPReachabilitySGSN	UEIPReachabilitySGSN	enumerated	Possible values: 0 (REACHABLE)
			(KEAGHABLE)
tIP-SM-GW-Number	IP-SM-GW-Number	String	Syntax described in 3GPP TS 23.008[27]
tIMSVoiceOverPSSessionSupport	IMSVoiceOverPSSessionSupport	enumerated	Possible Values: 0 (IMS-VOICE-OVER-PS-NOT-
			SUPPORTED)
			1 (IMS-VOICE-OVER-PS-SUPPORTED)
			2 (IMS-VOICE-OVER-PS-SUPPORT- UNKNOWN)
tRATtype	RATtype	enumerated	Possible Values are defined in 3GPP TS
			29.212 [28], subclause 5.3.31
tDateTime	LastUEActivityTime	dateTime	B 71 W 1
tUE-SRVCC-Capability	UE-SRVCC-Capability	enumerated	Possible Values: 0 (UE-SRVCC-CAPABILITY-NOT-
			SUPPORTED)
			1 (UE-SRVCC-CAPABILITY-SUPPORTED)
tPriorityNamespace	PriorityNamespace	string	Possible values are those of the
			namespaces that are defined in IETF RFC 4412 [25] or defined according to the IANA
			registration procedure described in IETF
			RFC 4412 [25] for Resource-Priority
tPriorityLevel	PriorityLevel	string	Namespaces. Possible values depend on the
triontyLevel	FilolityLevel	Stillig	PriorityNamespace and are specified with
			the associated namespace that is defined
			in IETF RFC 4412 [25] or defined according to the IANA registration procedure
			described in IETF RFC 4412 [25] for
			Resource-Priority Namespaces.
tSCAddress	SCAddress	string	Syntax described in 3GPP TS 29.002 [13]
tVisitedPLMNID	VisitedPLMNID	string	Consists of Mobile Country Code (MCC) and Mobile Network Code (MNC) as
			described in 3GPP TS 23.003 [11]. It is a
			string with 3 digits MCC and 2 or 3 digits
tTimeZone	TimeZone	etring	MNC. Syntax described in 3GPP TS 29.272 [26]
tDaylightSavingTime	DaylightSavingTime	string enumerated	Possible values are defined in 3GPP TS
Laying meaning in the		oao.a.oa	29.272 [26].
tMSISDNType	MSISDNType	enumerated	Possible values:
			0 (BASIC) 1 (ADDITIONAL)
tIMSI	IMSI	string	Number structure described in 3GPP TS
		3	23.003 [11]. ASCII encoded according to
+TMAN CCID	TWAN COID	atria a	ANSI X3.4 [20].
tTWAN-SSID tTWAN-BSSID	TWAN-SSID TWAN-BSSID	string string	Syntax described in 3GPP TS 29.273 [34]. Syntax described in 3GPP TS 29.273 [34].
tTWANOperatorName	TWANOperatorName	string	Syntax described in 3GPP TS 23.003 [11].
tCivicAddress	CivicAddress	base64Binary	Syntax described in subclause 3.1 of IETF
			RFC 4776 [35] excluding the first 3 octets
			(Base64 encoded according to IETF RFC 2045 [15]).
tLogicalAccessID	LogicalAccessID	string	Syntax described in ETSI ES 283 034 [37].
tIMSPrivateUserIdentity	IMSPrivateUserIdentity	string	Syntax described in 3GPP TS 23.003 [11]

Table D.2: XML schema for the Sh user profile interface: complex data types

Data tuma	Ton		Compound of					
Data type	Tag	Tag	Type	Cardinality				
		PublicIdentifiers	tPublicIdentity	0 to 1				
		RepositoryData	tTransparentData	0 to n				
		Sh-IMS-Data	tShIMSData	0 to 1				
tSh-Data	Sh-Data	CSLocationInformation	tCSLocationInformation	0 to 1				
ISH-Data	SII-Data	PSLocationInformation	tPSLocationInformation	0 to 1				
		CSUserState	tCSUserState	0 to 1				
		PSUserState	tPSUserState	0 to 1				
		Extension	tSh-Data-Extension	0 to 1				
		RegisteredIdentites	tPublicIdentity	0 to 1				
		ImplicitIdentities	tPublicIdentity	0 to 1				
tSh-Data-Extension	Extension	Alldentities	tPublicIdentity	0 to 1				
		AliasIdentities	tPublicIdentity tSh-Data-Extension2	0 to 1				
		Extension	tSn-Data-Extension2	0 to 1				
tSh-Data-Extension2	Extension	DeletedIdentities	tPublicIdentity	0 to 1				
ton bata ExtendionE	Extension	Extension	tSh-Data-Extension3	0 to 1				
tSh-Data-Extension3	Extension	TADSinformation	tTADSinformation	0 to 1				
	LAGUSIOU	Extension	tSh-Data-Extension4	0 to 1				
		EPSUserState	tPSUserState	0 to 1				
tSh-Data-Extension4	Extension	EPSLocationInformation	tEPSLocationInformation	0 to 1				
		Extension	tSh-Data-Extension5	0 to 1				
		IMSI	tIMSI	0 to 1				
tSh-Data-Extension5	Extension	TWANLocationInformation	tTWANLocationInformation	0 to 1				
		IMSPrivateUserIdentity	tIMSPrivateUserIdentity	0 to n				
		ServiceIndication	string	1				
tTransparentData	RepositoryData	SequenceNumber	tSequenceNumber	1				
		ServiceData	tServiceData	0 to 1				
tServiceData	any	any	any	1				
4150	150	L W IFW O Y	11.22.1534.0.22	2.1				
tIFCs	IFCs	InitialFilterCriteria SCSCFName	tInitialFilterCriteria	0 to n				
		IFCs	tSIP_URL tIFCs	0 to 1 0 to 1				
tShIMSData	Sh-IMS-Data	IMSUserState	tIMSUserState	0 to 1				
ioniivioDala	SII-IIVIS-Data	ChargingInformation	tChargingInformation	0 to 1				
		Extension	tShIMSDataExtension	(0 to 1)				
		PSIActivation	tPSIActivation	(0 to 1)				
tShIMSDataExtension	Extension	Extension	tShIMSDataExtension2	0 to 1				
(OLIMOD / E :		DSAI	tDSAI	0 to n				
tShIMSDataExtension2	Extension	Extension	tShIMSDataExtension3	(0 to 1)				

Data time	Tor	Compound of					
Data type	Tag	Tag	Туре	Cardinality			
		ServiceLevelTraceInfo	tServiceLevelTraceInfo	(0 to 1)			
tShIMSDataExtension3		IPv4Address	tlPv4Address	0 to 1			
		IPv6Prefix	tlPv6Prefix	0 to 1			
	Extension	IPv6InterfaceIdentifier	tlPv6InterfaceIdentifier	0 to 1			
ISHINISDAIAEXIEHSIOHS	Laterision	ServicePriorityLevel	tServicePriorityLevel	0 to 1			
		UEReachabilityForIP	tUEReachabilityForIP	0 to 1			
		SMSRegistrationInfo	tSMSRegistrationInfo	0 to 1			
		Extension	tShIMSDataExtension4	0 to 1			
tShIMSDataExtension4		STN-SR	tMSISDN	0 to 1			
		UE-SRVCC-Capability	tUE-SRVCC-Capability	0 to 1			
	Extension	ExtendedPriority	tExtendedPriority	0 to n			
		CSRN	tMSISDN	0 to 1			
		Extention	tShIMSDataExtension5	0 to 1			
tShIMSDataExtension5	Extension	ReferenceLocationInformation	tReferenceLocationInformation	0 to n			
ISHINISDAIAEXIEHSIOHS	Exterision	Extension	tShIMSDataExtension6	0 to 1			
tShIMSDataExtension6	Extension	MTRRIndication	tBool	0 to 1			
		AccessType	tString (NOTE 3)	0 to 1			
tReferenceLocationInformation	ReferenceLocationInformation	AccessInfo	tString (NOTE 3)	0 to 1			
		AccessValue	tString (NOTE 3)	0 to 1			

B. 4. 4				Compound of	
Data type	Tag		Tag	Type	Cardinality
		Location	onNumber	tLocationNumber	0 to 1
		0	CellGloballd	tCellGlobalId	0 to 1
		Choice	ServiceAreald	tServiceAreald	0 to 1
		Ö	LocationAreald	tLocationAreald	0 to 1
tCSLocationInformation		Geogra	aphicalInformation	tGeographicalInformation	0 to 1
	CSLocationInformation		ticInformation	tGeodeticInformation	0 to 1
		VLRN	ımber	tISDNAddress	0 to 1
		MSCN		tISDNAddress	0 to 1
		Curren	tLocationRetrieved	tBool	0 to 1
			LocationInformation	tAgeOfLocationInformation	0 to 1
		Extens		tCSLocationInformation- Extension	0 to 1
		UserC	SGInformation	tUserCSGInformation	0 to 1
tCSLocationInformation- Extension	CSLocationInformation- Extension	Extens		tCSLocationInformation- Extension2	0 to 1
tCSLocationInformation-	CSLocationInformation-	F-I ITR	ANCellGloballd	tE-UTRANCellGloballd	0 to 1
Extension2	Extension2		ngAreald	tTrackingAreald	0 to 1
EXICIOIOTE	EXICIOIOTE		CellGloballd	tCellGlobalId	0 to 1
		ej e	ServiceAreald	tServiceAreald	0 to 1
		Choice	LocationAreald	tLocationAreald	0 to 1
		Routin	gAreald	tRoutingAreald	0 to 1
	PSLocationInformation	Geogra	aphicalInformation	tGeographicalInformation	0 to 1
tPSLocationInformation			ticInformation	tGeodeticInformation	0 to 1
		SGSN	Number	tISDNAddress	0 to 1
		CurrentLocationRetrieved		tBool	0 to 1
		AgeOfLocationInformation		tAgeOfLocationInformation	0 to 1
		Extens		tPSLocationInformation- Extension	0 to 1
		UserC	SGInformation	tUserCSGInformation	0 to 1
tPSLocationInformation-	PSLocationInformation-	Extens		tPSLocationInformation-	0 to 1
Extension	Extension			Extension2	
(DOL ti late ti	DOLtitti	Visited	PLMNID	tVisitedPLMNID	0 to 1
tPSLocationInformation-	PSLocationInformation- Extension2	LocalT	imeZone	tLocalTimeZone	0 to 1
Extension2	Extension2	RATty	ое	tRATtype	0 to 1
U IT' 7	LacalTina Zana	TimeZ		tTimeZone	1
tLocalTimeZone	LocalTimeZone	Dayligh	ntSavingTime	tDaylightSavingTime	1
			ANCellGlobalId	tE-UTRANCellGloballd	0 to 1
			ngAreald	tTrackingAreald	0 to 1
			aphicalInformation	tGeographicalInformation	0 to 1
			ticInformation	tGeodeticInformation	0 to 1
4EDOL anation left area etter	EDOL anation in formation	MMEN	ame	tString	0 to 1
tEPSLocationInformation	EPSLocationInformation		tLocationRetrieved	tBool	0 to 1
			LocationInformation	tAgeOfLocationInformation	0 to 1
			SGInformation	tUserCSGInformation	
		Extens		tEPSLocationInformation-	0 to 1
				Extension	
tEPSLocationInformation-	EPSLocationInformation-	Visited	PLMNID	tVisitedPLMNID	0 to 1
	0_000.011111011110111	7.0.00			0.0.

Dete time	Ton	Compound of					
Data type	Tag		Tag	Туре	Cardinality		
Extension	Extension	LocalTi	meZone	tLocalTimeZone	0 to 1		
tUserCSGInformation	UserCSGInformation	CSGId		tCSGId	1		
tosercsGiniomation	UserCSGIniormation	Extens	on	tUserCSGInformation-Extension	0 to 1		
tUserCSGInformation-	UserCSGInformation-	Access	Mode	tAccessMode	0 to 1		
Extension	Extension	CMI		tBool	0 to 1		
			ceOverPSSessionSupport	tIMSVoiceOverPSSessionSupport	1		
tTADSinformation	TADSinformation	RATtyp	e	tRATtype	0 to 1		
		Extens	on	tTADSinformationExtension	0 to 1		
		TWAN-	SSID	tTWAN-SSID	0 to 1		
		TWAN-		tTWAN-BSSID	0 to 1		
		TWAN-	PLMNID	tVisitedPLMNID	0 to 1		
tTWANLocationInformation	TWANLocationInformation	CivicAd	ldress	tCivicAddress	0 to n		
		TWAN	OperatorName	tTWANOperatorName	0 to 1		
		LocalT	meZone	tLocalTimeZone	0 to 1		
		Logical	-Access-ID	tLogicalAccessID	0 to 1		
tTADSinformationExtension	TADSinformationExtension	LastUE	ActivityTime	tDateTime	0 to 1		
tISDNAddress	SGSNNumber, VLRNumber, MSCNumber	Addres		tAddressString	1		
	PublicIdentifiers,	IMSPu	olicIdentity	tIMSPublicIdentity	0 to n		
	RegisteredIdentites,	MSISD		tMSISDN	0 to n		
tPublicIdentity	ImplicitIdentities, AllIdentities, AliasIdentities, DeletedIdentities	Extens		tPublicIdentityExtension	(0 to 1)		
		Identity	Type	tldentityType	(0 to 1)		
tPublicIdentitvExtension	Extension		dedPSI	tWildcardedPSI	(0 to 1)		
,		Extens	on	tPublicIdentityExtension2	(0 to 1)		
(D.1) 11 (1) E () 1		Wildca	dedIMPU	tWildcardedIMPU	(0 to 1)		
tPublicIdentityExtension2	Extension	Extens		tPublicIdentityExtension3	0 to 1		
tPublicIdentityExtension3	Extension	Extend	edMSISDN	tExtendedMSISDN	0 to n (note 5)		
		Priority		tPriority	1		
at at term of the	Last IETH On the	Trigger	Point	tTrigger	0 to 1		
tISDNAddress PublicIdentity PublicIdentityExtension PublicIdentityExtension2	InitialFilterCriteria		tionServer	tApplicationServer	1		
	Extension TADSinformation TWANLocationInformation TADSinformationExtension SGSNNumber, VLRNumber, MSCNumber PublicIdentifiers, RegisteredIdentities, ImplicitIdentities, AlliasIdentities, DeletedIdentities YExtension Extension YExtension2 Extension InitialFilterCriteria TriggerPoint SPT		PartIndicator	tProfilePartIndicator	0 to 1		
·= ·	T: D::	Conditi	onTypeCNF	tBool	1		
tTrigger	TriggerPoint	SPT	- ,,	tSePoTri	1 to n		
		Conditi	onNegated	tBool	0 to 1		
		Group		tGroupID	1 to n		
			RequestURI	tString	1		
		ð	Method	tString	1		
tSePoTri	SPT	<u>i</u>	SIPHeader	tHeader	1		
		Choice of	SessionCase	tDirectionOfRequest	1		
		O	SessionDescription	tSessionDescription	1		
		Extens		tSePoTriExtension	(0 to 1)		
tSePoTriExtension	Extension		ationType	tRegistrationType	(0 to 1)		
		Heade		tString	1		
tHeader	SIPHeader	Conten		tString	0 to 1		
		Line		tString	1		
tSessionDescription	SessionDescription	Conten	t	tString	0 to 1		
		Conten	t	i Guing	ן טוטו		

Data time	Ton	Compound of					
Data type	Tag	Tag	Type	Cardinality			
		ServerName	tSIP_URL	1			
t A multipation Common	A multipation Common	DefaultHandling	tDefaultHandling	0 to 1			
tApplicationServer	ApplicationServer	ServiceInfo	tServiceInfo	0 to 1			
		Extension	tApplicationServerExtension	0 to 1			
t Application ComparExtension	Extension	IncludeRegisterRequest	tIncludeRegisterRequest	0 to 1			
tApplicationServerExtension tIncludeRegisterReguest	Extension	IncludeRegisterResponse	tIncludeRegisterResponse	0 to 1			
tIncludeRegisterRequest	IncludeRegisterRequest	(NOTE 4)	(NOTE 4)	0 to 1			
tIncludeRegisterResponse	tIncludeRegisterResponse	(NOTE 4)	(NOTE 4)	0 to 1			
	-	PrimaryEventChargingFunctionName	tDiameterURI	0 to 1			
		SecondaryEventChargingFunctionName	tDiameterURI	(note 2) 0 to 1			
tChargingInformation	ChargingInformation	PrimaryCharging	tDiameterURI	0 to 1			
tChargingInformation	Charginginionnation	CollectionFunctionName	IDIameteroni	(note 2)			
		SecondaryCharging	tDiameterURI	0 to 1			
		CollectionFunctionName	Blameterort	0 10 1			
tDSAI	DSAI	DSAI-Tag	tDSAI-Tag	1			
IDSAI	DSAI	DSAI-Value	tDSAI-Value	1			
tUEReachabilityForIP	UEReachabilityForIP	UEIPReachabilityMME	tUEIPReachabilityMME	(0 to 1)			
		Extension	tUEReachabilityForIPExtension	(0 to 1)			
tUEReachabilityForIPExtension	Extension	UEIPReachabilitySGSN	tUEIPReachabilitySGSN	(0 to 1)			
tSMSRegistrationInfo	SMSRegistrationInfo	IP-SM-GW-Number	tIP-SM-GW-Number	1			
toworkegistrationinio	Siviskegistrationinio	Extension	tSMSRegistrationInfoExtension	(0 to 1)			
tSMSRegistrationInfoExtension	SMSRegistrationInfoExtension	SCAddress	tSCAddress	(0 to 1)			
tExtendedPriority	ExtendedPriority	PriorityNamespace	tPriorityNamespace	1			
LAtendeur nonly	LAGRICEUF HORITY	PriorityLevel	tPriorityLevel	1			
tExtendedMSISDN	ExtendedMSISDN	MSISDN	tMSISDN	1			
LAGRIGEUNGIGDIN	LAGRICEUMSISDIN	MSISDType	tMSISDType	1			

NOTE 1: 'n' shall be interpreted as non-bounded.

NOTE 2: At least one of these two information elements (PrimaryEventChargingFunctionName or PrimaryChargingCollectionFunctionName) shall be present.

NOTE 3: The syntax of AccessType, AccessInfo and AccessValue is as described in 3GPP TS 29.228 [6].

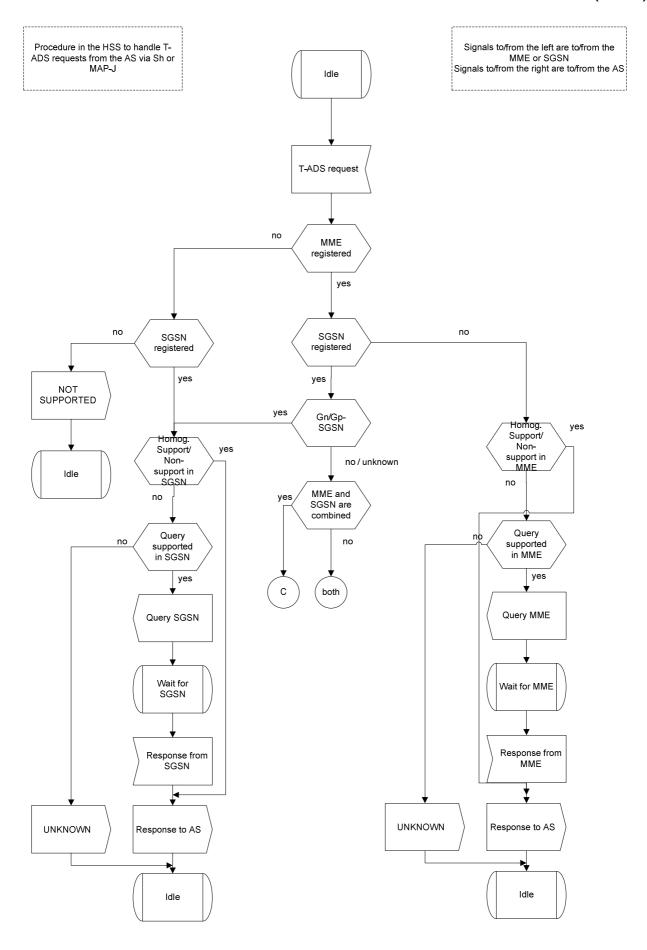
NOTE 4: empty cells shall be interpreted as complex XML elements without defined content.

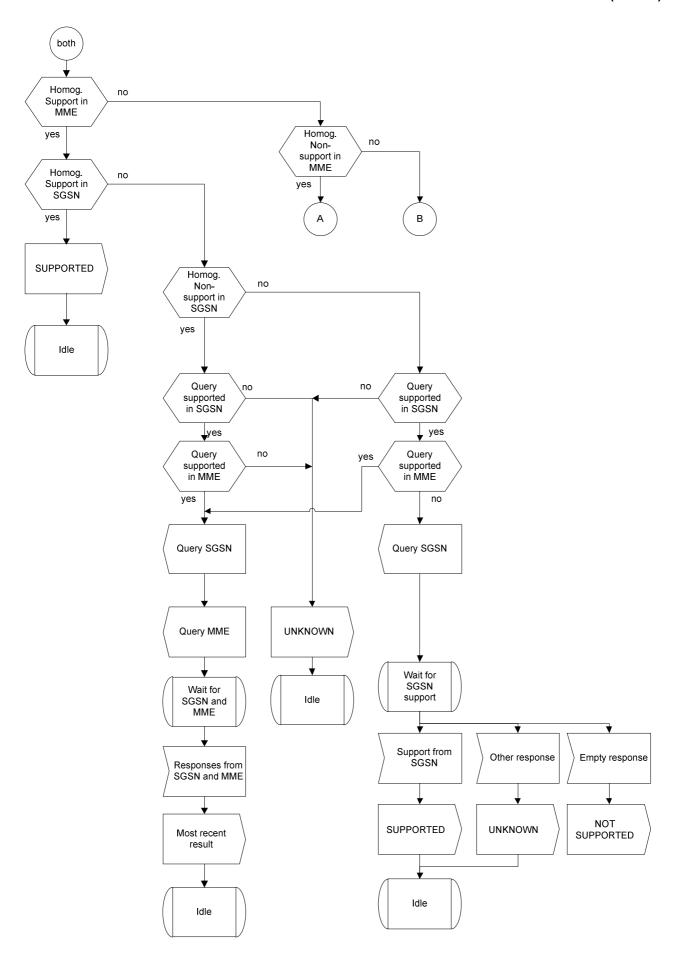
NOTE 5: PublicIdentifiers contains ExtendedMSISDN in addition to MSISDN when Additional-MSISDN feature is enabled.

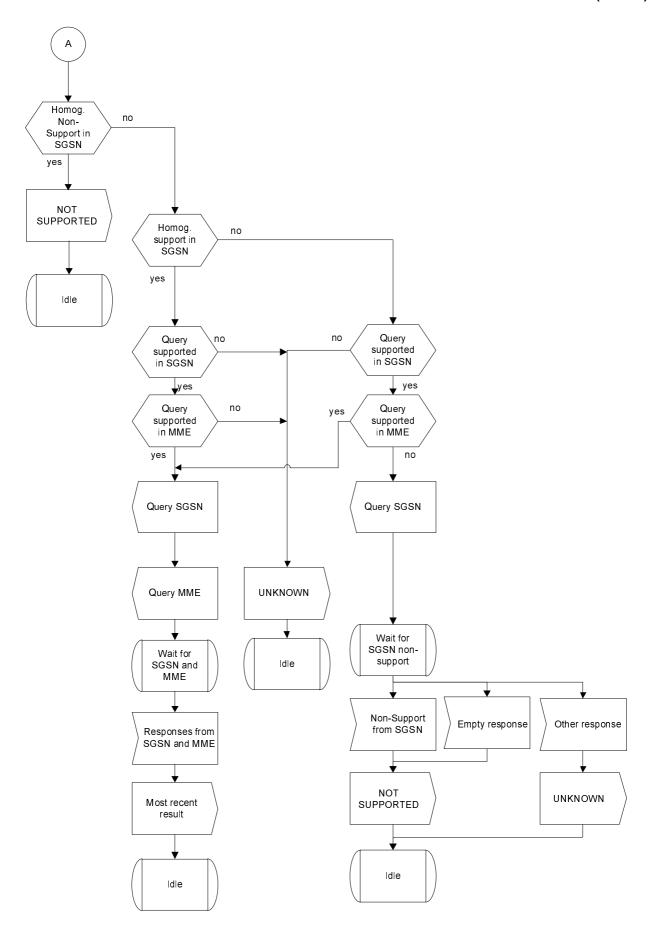
Annex E (informative): T-ADS request handling in the HSS

E.1 T-ADS request handling in the HSS

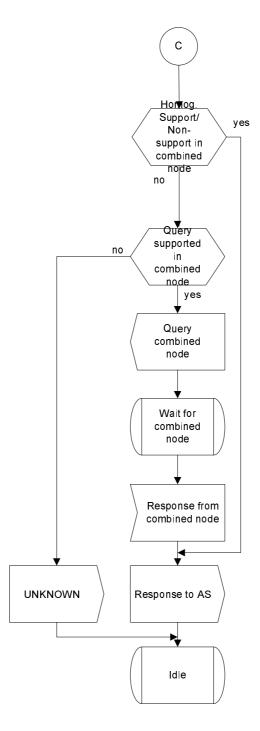
The following figure shows a possible detailed handling of T-ADS Information request in the HSS:











When receiving a T-ADS request from an Application Server, the HSS checks whether serving nodes (i.e. SGSN and/or MME) are registered (and not purged).

If neither MME nor SGSN is registered, a response indicating that IMS voice over PS sessions is not supported is returned to the Application Server. UE Activity Time and the Last RAT Type are not reported.

If both MME and SGSN are registered but the registered SGSN is a Gn/Gp-SGSN, the HSS treats the MME as not registered in the following T-ADS request handling.

Otherwise,

if in the previous ULR(s) the AVP Homogeneous-Support-of-IMS-Voice-Over-PS-Sessions was received from all the registered serving nodes with the same value (either with SUPPORTED or NOT_SUPPORTED), a response with the received value is returned to the Application Server. UE Activity Time and the Last RAT Type are not reported.

- if in previous ULRs the AVP Homogeneous-Support-of-IMS-Voice-Over-PS-Sessions was received from all the registered serving nodes but with different values, the HSS continues processing as follows:
 - if MME or SGSN (or both) did not indicated support of T-ADS Data Retrieval within the previous ULR, a response indicating IMS-VOICE-OVER-PS-SUPPORT-UNKNOWN is returned to the Application Server. UE Activity Time and the Last RAT Type are not reported.
 - otherwise the HSS retrieves T-ADS Data from MME and from SGSN. After retrieval, the HSS returns a response to the Application Server indicating the response from MME or SGSN whichever reported the most recent UE Activity Time. UE Activity Time and the Last RAT Type are also reported.
- if in the previous ULR(s) the AVP Homogeneous-Support-of-IMS-Voice-Over-PS-Sessions was not received from at least one of the registered serving nodes, the HSS continues processing as follows:
 - if at least one of the registered serving nodes that did not send an Homogeneous-Support-of-IMS-Voice-Over-PS-Sessions AVP within the previous ULR did not indicate support of T-ADS Data Retrieval within the previous ULR, a response indicating IMS-VOICE-OVER-PS-SUPPORT-UNKNOWN is returned to the Application Server. UE Activity Time and the Last RAT Type are not reported.
 - otherwise the HSS retrieves T-ADS Data from all the registered serving nodes that did not send an Homogeneous-Support-of-IMS-Voice-Over-PS-Sessions AVP within the previous ULR. When all responses are received the HSS continues processing as follows:
 - if two T-ADS Data responses were receive (one from MME and one from SGSN), the HSS returns a response to the Application Server indicating the response from MME or SGSN whichever reported the most recent UE Activity Time. UE Activity Time and the Last RAT Type are also reported.
 - if one T-ADS Data response was received (from MME or SGSN) and the other serving node (SGSN or MME) was not registered, the HSS returns a response to the Application Server indicating the response from responding serving node. UE Activity Time and the Last RAT Type are also reported.
 - if one T-ADS Data response was received (from MME or SGSN) and the other serving node (SGSN or MME) has sent an Homogeneous-Support-of-IMS-Voice-Over-PS-Sessions AVP within the previous ULR, the HSS continues processing as follows:
 - if information about support / non-support of IMS voice over PS sessions from both serving nodes are identical, the HSS returns this information to the Application Server. UE Activity Time and the Last RAT Type are not reported.
 - if information about support / non-support of IMS voice over PS sessions from both serving nodes are not identical, the HSS continues processing as follows:
 - if the serving node that sent an Homogeneous-Support-of-IMS-Voice-Over-PS-Sessions AVP within the previous ULR did not indicate support of T-ADS Data Retrieval within the previous ULR, a response indicating IMS-VOICE-OVER-PS-SUPPORT-UNKNOWN is returned to the Application Server. UE Activity Time and the Last RAT Type are not reported.
 - otherwise the HSS retrieves T-ADS Data from the serving node that sent an Homogeneous-Support-of-IMS-Voice-Over-PS-Sessions AVP within the previous ULR. When the response is received, the HSS returns a response to the Application Server indicating the response from MME or SGSN whichever reported the most recent UE Activity Time. UE Activity Time and the Last RAT Type are also reported.

Annex F (normative): Diameter overload control mechanism

F.1 General

Diameter overload control mechanism is an optional feature.

IETF RFC 7683 [36] specifies a Diameter overload control mechanism which includes the definition and the transfer of related AVPs between Diameter nodes.

It is recommended to make use of IETF RFC 7683 [36] on the Sh interface where, when applied, the AS shall behave as a reacting node and the HSS as a reporting node.

Depending on regional/national requirements and network operator policy, priority traffic (e.g. MPS as described in 3GPP TS 22.153 [38]) shall be exempted from throttling due to Diameter overload control up to the point where requested traffic reduction cannot be achieved without throttling the priority traffic.

F.2 HSS behaviour

The HSS requests traffic reduction from the AS when the HSS is in an overload situation, including OC-OLR AVP in answer commands as described in IETF RFC 7683 [36].

The HSS identifies that it is in an overload situation by implementation specific means. For example, the HSS may take into account the traffic over the Sh interfaces or other interfaces, the level of usage of internal resources (CPU, memory), the access to external resources, etc.

The HSS determines the specific contents of OC-OLR AVP in overload reports and the HSS decides when to send OC-OLR AVPs by implementation specific means.

F.3 AS behaviour

The AS applies required traffic reduction received in answer commands to subsequent applicable requests, as per IETF RFC 7683 [36].

The AS achieves requested traffic reduction by implementation specific means. For example, the AS may implement message throttling with prioritization or a message retaining mechanism for operations that can be postponed.

Diameter requests related to priority traffic (e.g., MPS) and emergency, detected via the presence of priority information (e.g., Resource-Priority header field for MPS) in SIP messages as described in 3GPP TS 24.229 [39], have the highest priority. Depending on regional/national requirements and network operator policy, these Diameter requests shall be the last to be throttled, when the AS has to apply traffic reduction.

Annex G (Informative): Diameter overload node behaviour

G.1 Message prioritization

This clause describes possible behaviours of the AS regarding message prioritization in an informative purpose.

The AS may take the following into account when making throttling decisions:

- Identification of the procedures that can be deferred (e.g. Subscription to notification of Data Update), so to avoid to drop non deferrable procedures;
- Prioritization of certain types of request (e.g. between PUR and SNR) according to the context of their use, in particular:
 - Higher prioritization of commands for AS that are related to a registered user for a service, so to avoid the interruption of the registered service for the user.
 - Lower prioritization of commands for AS that are related to massive subscription data update due to provisioning.
 - Priority level of a priority user (e.g., MPS user).

Annex H (informative): Change history

	Change history									
Date	TSG #	TSG Doc.	CR	Rev	Subject/Comment	Old	New			
Jun 2002	CN#16	NP-020277			Version 2.0.0 approved at CN#16	2.0.0	5.0.0			
Sep 2002	CN#17	NP-020450		1	The Correction of Section 7 Numbering and internal referencing	5.0.0	5.1.0			
Sep 2002	CN#17	NP-020450		1	Correction of handling of subscriptions to notifications	5.0.0	5.1.0			
Sep 2002	CN#17	NP-020450	3	1	Definition of User Location for Sh interface	5.0.0	5.1.0			
Sep 2002	CN#17	NP-020450	4	1	Definition of User State for Sh interface	5.0.0	5.1.0			
Sep 2002	CN#17	NP-020450	5	-	Missing references to XML schema for Sh interface	5.0.0	5.1.0			
Sep 2002	CN#17	NP-020450	6	-	Extensibility of XML schema for Sh interface	5.0.0	5.1.0			
Dec 2002	CN#18	NP-020592	007	-	Removal of upper bounds in Sh i/f user profile and correction of	5.1.0	5.2.0			
					mistake in XML schema documentation					
Dec 2002	CN#18	NP-020593	800	1	Clarification on update of repository data	5.1.0	5.2.0			
Dec 2002	CN#18	NP-020593	009	1	Removing the DDF dependencies from Sh interface	5.1.0	5.2.0			
Dec 2002	CN#18	NP-020592	013	2	Error handling in HSS when being updated with too much data	5.1.0	5.2.0			
Dec 2002	CN#18	NP-020591	014	-	Correction of the SPI	5.1.0	5.2.0			
Jan 2003					Restoration of Annex E	5.2.0	5.2.1			
Mar 2003	CN#19	NP-030102	012	3	Initial Filter Criteria	5.2.0	5.3.0			
Mar 2003	CN#19	NP-030102		-	Deletion of Annex E	5.2.0	5.3.0			
Mar 2003	CN#19	NP-030102		2	Update after Diameter has become RFC	5.2.0	5.3.0			
Mar 2003	CN#19	NP-030102		1	Correction to application server identity	5.2.0	5.3.0			
Mar 2003	CN#19	NP-030102		2	Clarification on Sh interface for charging purposes	5.2.0	5.3.0			
Mar 2003	CN#19	NP-030101		2	Change of SPI to SPT	5.2.0	5.3.0			
Apr 2003	5141110		0.0		ShDataType.xsd - file attached	5.3.0	5.3.1			
Apr 2003	 	+		 	Updated ShDataType.xsd - file attached	5.3.1	5.3.2			
Jun 2003	CN#20	NP-030216	022	1	Co-ordination of Update of Repository Data	5.3.2	5.4.0			
Jun 2003	CN#20	NP-030216		1	Enhanced description of Sh-Pull Request and Response	5.3.2	5.4.0			
Jun 2003	CN#20	NP-030216		2	Enhanced description of Sh-Notif and Sh-Notif-Subs Request and	5.3.2	5.4.0			
Juli 2003	CIN#20	INF-030216	024	_	Response	5.5.2	5.4.0			
Jun 2003	CN#20	NP-030216	025	2	A range of editorial changes and corrections and additions of	5.3.2	5.4.0			
Juli 2003	CIN#20	INF-030216	023	_	references	5.5.2	5.4.0			
lun 2002	CN#20	ND 020216	027	-	Discrepancy between XML schema of Cx and Sh interface	5.3.2	5.4.0			
Jun 2003		NP-030216		-						
Jun 2003	CN#20	NP-030216		-	Correction to the use of User-Identity	5.3.2	5.4.0			
Jun 2003	CN#20	NP-030216	030	-	Clarification on the handling of the "Charging Information" via the	5.3.2	5.4.0			
0	011/04	ND 000004	000		Sh interface	5.4.0	5.5.0			
Sep 2003	CN#21	NP-030384		2	Correction of message flow Correction of Sh data definition in Annex C and D	5.4.0	5.5.0			
Sep 2003	CN#21	NP-030384		2		5.4.0	5.5.0			
	CN#21	NP-030384		2	Mistakes in the XML schema	5.4.0	5.5.0			
Dec 2003	CN#22	NP-030501		-	XML Schema Correction	5.5.0	5.6.0			
Dec 2003	CN#22	NP-030501		-	The extensibility of the XML schema	5.5.0	5.6.0			
Dec 2003	CN#22	NP-030518	042	-	Clarification of inclusion of elements in Charging Information	5.5.0	5.6.0			
Dec 2003	CN#22				Reference [8] updated	5.5.0	5.6.0			
Dec 2003	CN#22	NP-030510		3	Introduction of Presence Stage 3 (Ph) to the Sh interface	5.6.0	6.0.0			
Mar 2004	CN#23	NP-040055		2	Dh interface	6.0.0	6.1.0			
Mar 2004	CN#23	NP-040055	043	2	Clarification of the AS Permissions List and its relevance to table	6.0.0	6.1.0			
		ļ.,_		L	7.6.1	L				
Mar 2004	CN#23	NP-040135		3	Clarification of which Public Identities are downloaded	6.0.0	6.1.0			
		NP-040220		2	Mapping to Diameter AVP for Requested Identity Set	6.1.0	6.2.0			
Sep 2004	CN#25	NP-040401		1	Triggering initial REGISTER messages	6.2.0	6.3.0			
Sep 2004	CN#25	NP-040401		1	XML versioning	6.2.0	6.3.0			
Dec 2004	CN#26	NP-040531	097	2	Removal of Notification of the Authentication Pending State upon	6.3.0	6.4.0			
					Registration					
Dec 2004	CN#26	NP-040531	102	2	Only One Error Required for the AS Permissions Table Checking	6.3.0	6.4.0			
					Procedure					
Dec 2004	CN#26	NP-040531		-	Default Handling of Error Cases	6.3.0	6.4.0			
Dec 2004	CN#26	NP-040578	104	<u> -</u>	Access Key for Charging Information	6.3.0	6.4.0			
Dec 2004	CN#26	NP-040578	108	2	Handling of Information Element marked as (M), (C) or (O)	6.3.0	6.4.0			
Dec 2004	CN#26	NP-040531	101	1	Sh-Pull Data Download	6.3.0	6.4.0			
Mar 2005	CN#27	NP-050031	099	5	Sh-Update needs to include Data-Reference to be future proof	6.4.0	6.5.0			
Mar 2005	CN#27	NP-050038		1	Clarification on requested identity set	6.4.0	6.5.0			
Mar 2005	CN#27	NP-050031		-	Align UML Model and the XML schema for Public Identity	6.4.0	6.5.0			
Mar 2005	CN#27	NP-050031		1	Conditional Service indication in Sh-Subs-Notif	6.4.0	6.5.0			
Mar 2005	CN#27	NP-050031		İ-	Sh Diameter AVP Mapping Correction	6.4.0	6.5.0			
Mar 2005	CN#27	NP-050031		2	Clarification of Sh Access Keys	6.4.0	6.5.0			
Mar 2005	CN#27	NP-050038		2	Multiple Terminals in Sh	6.4.0	6.5.0			
				t -						
Mar 2005 Jun 2005	CN#27 CT#28	NP-050038 CP-050082		-	Multiple Terminals in Sh Sh user-data correction	6.4.0	6.6.0			

Jun 2005	CT#28	CP-050087	130	1	Sh procedures applicable to Public Service Identity	6.5.0	6.6.0
Jun 2005	CT#28	CP-050087		1	Behavior of HSS when it accepts Sh-Subs-Notif message	6.5.0	6.6.0
Jun 2005	CT#28	CP-050087		1	Editorial corrections	6.5.0	6.6.0
Jun 2005	CT#28	CP-050082		-	XML correction for iFC	6.5.0	6.6.0
Sep 2005	CT#29	CP-050283		-	Correction to Sh-IMS-Data for Intial Filter Criteria	6.6.0	6.7.0
Sep 2005	CT#29	CP-050283		1	ISDN-address correction	6.6.0	6.7.0
Sep 2005	CT#29	CP-050424	154	-	Update of the IETF RFC for tel URI	6.6.0	6.7.0
Sep 2005	CT#29	CP-050294	155	2	PSI Activation	6.6.0	6.7.0
Sep 2005	CT#29	CP-050282	160	-	Charging-Information correction	6.6.0	6.7.0
Dec 2005	CT#30	CP-050604	144	5	XML syntax correction	6.7.0	6.8.0
Dec 2005	CT#30	CP-050611	161	2	Correction of the use of Data Reference 10 for Public Service	6.7.0	6.8.0
					Identities		
Dec 2005	CT#30	CP-050605		-	PSUserState correction	6.7.0	6.8.0
Dec 2005	CT#30	CP-050625		3	Notification Efficiency	6.8.0	7.0.0
Dec 2005	CT#30	CP-050625		3	Management of Sh subscriptions	6.8.0	7.0.0
Mar 2006	CT#31	CP-060084		2	User-Data in the response to Sh-Subs-Notif	7.0.0	7.1.0
Mar 2006	CT#31	CP-060084		1	New error indications for the Sh-Subs-Notif procedure	7.0.0	7.1.0
Mar 2006	CT#31	CP-060065			Handling of unknown errors	7.0.0	7.1.0
Mar 2006	CT#31	CP-060154			PSI Activation	7.0.0	7.1.0
Jun 2006	CT#32	CP-060319			Returning Null Data	7.1.0	7.2.0
Jun 2006	CT#32	CP-060319		2	Modify description of clause 6.1.3 Subscription to notifications	7.1.0	7.2.0
Jun 2006	CT#32	CP-060319			Sh interface efficiency improvement	7.1.0	7.2.0
Jun 2006	CT#32	CP-060319			Sh result-code correction	7.1.0	7.2.0
Jun 2006	CT#32	CP-060308		1	PSI Activation schema correction	7.1.0	7.2.0
Sep 2006	CT#33	CP-060417		3	Definition of Activation State Information for IMS (DSAI)	7.2.0	7.3.0
Sep 2006	CT#33	CP-060417		-	Applying ORIGINATING_UNREGISTERED state to Sh	7.2.0	7.3.0
Sep 2006	CT#33	CP-060417		2	Sh-Subs-Notif without Expiry Time	7.2.0	7.3.0
Sep 2006	CT#33	CP-060417			S-CSCF name in Sh	7.2.0	7.3.0
Sep 2006	CT#33	CP-060417 CP-060399			Public User Identity Grouping Information Correction of the relationship between Repository Data and Public	7.2.0 7.2.0	7.3.0 7.3.0
Sep 2006	CT#33	CP-060399	0198	2	Identities	7.2.0	7.3.0
Sep 2006	CT#33	CP-060417	0100		Error to be sent if the identity can not be used for data reference	7.2.0	7.3.0
Sep 2006	CT#33	CP-060417		1	Errors to be sent in response to Sh-Notif	7.2.0	7.3.0
Dec 2006	CT#33	CP-060555		1	Activation Status of a PSI	7.3.0	7.4.0
Dec 2006	CT#34	CP-060566		1	UDA correction for the case that data does not exist in the HSS	7.3.0	7.4.0
Dec 2006	CT#34	CP-060566		-	Grouping identities update	7.3.0	7.4.0
Dec 2006	CT#34	CP-060735		3	Clarification regarding URI canonicalization – 29.328	7.3.0	7.4.0
Mar 2007	CT#35	CP-070020		-	CurrentLocation is a required Access Key for LocationInformation DataRef	7.4.0	7.5.0
Mar 2007	CT#35	CP-070020	0212	_	Clarification on interaction between DSAI and wildcarded PSI	7.4.0	7.5.0
Mar 2007	CT#35	CP-070020		_	Presence of Information Elements in Sh-Subs-Notif	7.4.0	7.5.0
Mar 2007	CT#35	CP-070020		1	Restriction in the instances of repository data	7.4.0	7.5.0
Jun 2007	CT#36	CP-070309		-	Correction of XML schema	7.5.0	7.6.0
Jun 2007	CT#36	CP-070318		-	Adding the Ability to Notify an AS with Charging Information	7.5.0	7.6.0
Jun 2007	CT#36	CP-070318	~~~=	1	Application Server subscription for Implicit Identities	7.5.0	7.6.0
Sep 2007	CT#37	CP-070527			Handling of Empty Repository Data	7.6.0	7.7.0
Sep 2007	CT#37	CP-070527			Handling of Charging Data by the HSS	7.6.0	7.7.0
Sep 2007	CT#37	CP-070527			Wildcarded PSI as key in the Sh Interface	7.6.0	7.7.0
Sep 2007	CT#37	CP-070522			Repository Data and Subscriptions for Wildcarded PSIs	7.6.0	7.7.0
Sep 2007	CT#37	CP-070527			Aliases definition alignment with 23.228	7.6.0	7.7.0
Nov 2007	CT#38	CP-070743		-	PNR for Subscriptions to Notifications for all Identity Sets	7.7.0	7.8.0
Mar 2008	CT#39	CP-080019		-	Wildcarded Public User Identities	7.8.0	8.0.0
Jun 2008	CT#40	CP-080267		-	DSAI Corrections	8.0.0	8.1.0
Jun 2008	CT#40	CP-080261			Realm and Host to be used for Charging	8.0.0	8.1.0
Sep 2008	CT#41	CP-080460			Adding the Deletion Notification of a Public Identity to the AS	8.1.0	8.2.0
Sep 2008	CT#41	CP-080460			Removal of subscription data related to AS permission which has been prohibited	8.1.0	8.2.0
				-	The state of the s	0.00	8.3.0
Dec 2008	CT#42	CP-080708	0258	12	IUsage of Public Identity Deleted Notification	18.2 0	
Dec 2008	CT#42	CP-080708		2	Usage of Public Identity Deleted Notification Support for IMS Service Level Trace	8.2.0	830
Dec 2008	CT#42	CP-080707	0260		Support for IMS Service Level Trace	8.2.0	8.3.0 8.3.0
Dec 2008	CT#42		0260		Support for IMS Service Level Trace Diameter Proxy Agent - an alternative User Identity to HSS		8.3.0 8.3.0
		CP-080707 CP-080696	0260 0261	3	Support for IMS Service Level Trace Diameter Proxy Agent - an alternative User Identity to HSS resolution mechanism	8.2.0 8.2.0	8.3.0
	CT#42 CT#43	CP-080707 CP-080696 CP-090036	0260 0261 0266	3	Support for IMS Service Level Trace Diameter Proxy Agent - an alternative User Identity to HSS resolution mechanism HSS Addresses	8.2.0	8.3.0 8.4.0
		CP-080707 CP-080696 CP-090036 CP-090028	0260 0261 0266 0267	3 3 4	Support for IMS Service Level Trace Diameter Proxy Agent - an alternative User Identity to HSS resolution mechanism HSS Addresses Support for GPRS IMS Bundled Authentication (GIBA) in Sh	8.2.0 8.2.0 8.3.0 8.3.0	8.3.0 8.4.0 8.4.0
		CP-080707 CP-080696 CP-090036	0260 0261 0266 0267 0268	3 3 4 3	Support for IMS Service Level Trace Diameter Proxy Agent - an alternative User Identity to HSS resolution mechanism HSS Addresses Support for GPRS IMS Bundled Authentication (GIBA) in Sh Alias grouping handling IP address secure binding information shall not be allowed for	8.2.0 8.2.0 8.3.0	8.3.0 8.4.0
Mar 2009	CT#43	CP-080707 CP-080696 CP-090036 CP-090028 CP-090042 CP-090305	0260 0261 0266 0267 0268 0271	3 3 4 3 1	Support for IMS Service Level Trace Diameter Proxy Agent - an alternative User Identity to HSS resolution mechanism HSS Addresses Support for GPRS IMS Bundled Authentication (GIBA) in Sh Alias grouping handling IP address secure binding information shall not be allowed for shared IMPUs	8.2.0 8.2.0 8.3.0 8.3.0 8.3.0	8.3.0 8.4.0 8.4.0 8.4.0
Mar 2009 Jun 2009	CT#43	CP-080707 CP-080696 CP-090036 CP-090028 CP-090305 CP-090302	0260 0261 0266 0267 0268 0271	3 3 4 3 1	Support for IMS Service Level Trace Diameter Proxy Agent - an alternative User Identity to HSS resolution mechanism HSS Addresses Support for GPRS IMS Bundled Authentication (GIBA) in Sh Alias grouping handling IP address secure binding information shall not be allowed for	8.2.0 8.2.0 8.3.0 8.3.0 8.3.0 8.4.0	8.4.0 8.4.0 8.4.0 8.5.0
Mar 2009	CT#43	CP-080707 CP-080696 CP-090036 CP-090028 CP-090305 CP-090302 CP-090525	0260 0261 0266 0267 0268 0271 0272 0280	3 3 4 3 1	Support for IMS Service Level Trace Diameter Proxy Agent - an alternative User Identity to HSS resolution mechanism HSS Addresses Support for GPRS IMS Bundled Authentication (GIBA) in Sh Alias grouping handling IP address secure binding information shall not be allowed for shared IMPUs Correction for choice of CGI, SAI or LAI Correction of the XML schema	8.2.0 8.2.0 8.3.0 8.3.0 8.3.0	8.3.0 8.4.0 8.4.0 8.4.0
Mar 2009 Jun 2009	CT#43	CP-080707 CP-080696 CP-090036 CP-090028 CP-090305 CP-090302 CP-090525 CP-090546	0260 0261 0266 0267 0268 0271 0272 0280 0277	3 3 4 3 1	Support for IMS Service Level Trace Diameter Proxy Agent - an alternative User Identity to HSS resolution mechanism HSS Addresses Support for GPRS IMS Bundled Authentication (GIBA) in Sh Alias grouping handling IP address secure binding information shall not be allowed for shared IMPUs Correction for choice of CGI, SAI or LAI Correction of the XML schema CR implementation correction	8.2.0 8.2.0 8.3.0 8.3.0 8.3.0 8.4.0	8.4.0 8.4.0 8.4.0 8.5.0
Mar 2009 Jun 2009	CT#43	CP-080707 CP-080696 CP-090036 CP-090028 CP-090305 CP-090302 CP-090525	0260 0261 0266 0267 0268 0271 0272 0280 0277	3 3 4 3 1	Support for IMS Service Level Trace Diameter Proxy Agent - an alternative User Identity to HSS resolution mechanism HSS Addresses Support for GPRS IMS Bundled Authentication (GIBA) in Sh Alias grouping handling IP address secure binding information shall not be allowed for shared IMPUs Correction for choice of CGI, SAI or LAI Correction of the XML schema CR implementation correction Indication that GIBA information is not available in Sh-Pull when	8.2.0 8.2.0 8.3.0 8.3.0 8.3.0 8.4.0	8.4.0 8.4.0 8.4.0 8.5.0
Mar 2009 Jun 2009	CT#43	CP-080707 CP-080696 CP-090036 CP-090028 CP-090305 CP-090302 CP-090525 CP-090546	0260 0261 0266 0267 0268 0271 0272 0280 0277 0274	3 3 4 3 1 1 1	Support for IMS Service Level Trace Diameter Proxy Agent - an alternative User Identity to HSS resolution mechanism HSS Addresses Support for GPRS IMS Bundled Authentication (GIBA) in Sh Alias grouping handling IP address secure binding information shall not be allowed for shared IMPUs Correction for choice of CGI, SAI or LAI Correction of the XML schema CR implementation correction	8.2.0 8.2.0 8.3.0 8.3.0 8.3.0 8.4.0	8.4.0 8.4.0 8.4.0 8.5.0

Dec 2009		CP-090790			Correction on Identity Set for PSI	8.7.0	9.0.0
Mar 2010	CT#47	CP-100033 CP-100033			Priority service attribute in Sh IP-SM-GW UE reachability handling over Sh.	9.0.0	9.1.0
		CP-100033	0295	1	IP-SM-GW UE reachability handling over Sh.		
			0300	1	SMS Registration Information	1	
		CP-100048		1	Sh handling of T-ADS		
		CP-100017		_	Correction of MSISDN as Access Key via Sh Interface		
		CP-100029		1	User CSG Information		
May : 0040		CP-100217	0311	5	EPS Subcsriber State and Location Information Request	0.4.0	0.4.4
May 2010 Jun 2010	CT#48	CP-100412	0217	1	Xml-file corrected Update of IETF Reference	9.1.0 9.1.1	9.1.1 9.2.0
Juli 2010	C1#40	CP-100412		1	EPS state and location retrieval	9.1.1	9.2.0
		CP-100279		1	URRP for SGSN		
Sep 2010	CT#49	CP-100447			Correction to the Values of Data-Reference AVP	9.2.0	9.3.0
•		CP-100454			Sh-Subs-Notif procedure clarification		
		CP-100442	0336	1	Correction to Access IMSPublicIdentity Data using MSISDN via Sh		
0 0010	OT#40	00 100500	2007		Interface	0.00	40.00
Sep 2010	C1#49	CP-100522			Usage of IMSI and IMPI for user identification over Sh	9.3.0	10.0.0
		CP-100466 CP-100466		1	Sh-Update with multiple Repository Data Location data including only serving node address		
Dec 2010	CT#50	CP-100466 CP-100699			SRVCC Enhancements	10.0.0	10.1.0
DCC 2010	01#30	CP-100697		1	Update the Reference of Alias	10.0.0	10.1.0
		CP-100671		1	C-MSISDN over Sh	1	
		CP-100671			SMS Registration with MSISDN	1	
		CP-100677		1	IE Requested Nodes is optional for backward compatibility reasons		
Jan 2011					Attached xml-file "tShIMSDataExtension4" part corrected.	10.1.0	
Mar 2011	CT#51	CP-110044			Originating_CDIV included as new Session Case	10.1.1	10.2.0
		CP-110044			Cardinality and extensions corrections in XML schema		
		CP-110060			MPS over Sh		·
		CP-110075 CP-110075			Retrieval of CSRN from HSS Correction on Access Keys for data accessible via Sh and table		
		CF-110075	0303	4	format improvements		
		CP-110082	0371		SRVCC Subscription and STN-SR		
		CP-110066		1	Enhancements of T-ADS data retrieval via Sh	1	
		CP-110075			Requested Identity Set updated	1	
		CP-110075	0378	1	Fix backwards incompatible change for Serving Node Indication		
Jun 2011	CT#52	CP-110356			Sh-Update with MSISDN	10.2.0	10.3.0
		CP-110370		3	SC Address in IP-SM-GW Register Response		
Jun 2011	CT#52	CP-110370 CP-110383		4	Pre-paging Support Indicator for CSRN Reference Location over Sh interface	10.2.0	11.0.0
Sep 2011		CP-110363			Clarification on Receiving Sh-Notif Error Response		11.1.0
Dec 2011	CT#54	CP-110781		1	Class ApplicationServerExtension in Sh XML Schema		11.2.0
		CP-110781		1	Correction on Wildcarded Public Identity		
		CP-110781	0408	2	Service Data with empty content in Sh		
		CP-110809		1	UE Reachability for IP attributes		
Mar 2012	CT#55	CP-120019			MME-Name reference	11.2.0	11.3.0
		CP-120027			Missing tags in MSISDN type description	1	
		CP-120027			CSRN inconsistency between XML and text	-	1
Jun 2012	CT#56	CP-120035 CP-120222		2	Update of Multiple Data Instances in Sh-Update CSG-Id length	11.3.0	11 1 0
Juli 2012	C1#36	CP-120222		4	Local Time for NPLI	11.3.0	11.4.0
Sep 2012	CT#57	CP-120446		2	T-ADS clarification	11.4.0	11.5.0
, , - p = - v · -		CP-120445		-	RAT-type coding	1	
		CP-120445			Base64 coding	1	
		CP-120460	0441	2	Clarification on T-ADS Information]	[
		CP-120481			A-MSISDN handling over Sh	1	ļ
		CP-120481		2	Local Time Zone	1	ļ
Dag 2010	OT#50	CP-120656		1	Reference list correction to align with the corrected TS 29.212 title	11.5.0	11.00
Dec 2012	CT#58	CP-120743		1	Applicability of Send Data Indication	11.5.0	11.6.0
		CP-120743 CP-120743		2	Unavailable Data Handling PS LocationInformation Support	1	!
		CP-120743		1	UserCSGInformation in EPS Location Info	†	!
Feb 2013		225,20		Ť	The version numbers in a history table corrected	11.6.0	11.6.1
Mar 2013	CT#59	CP-130018	0458	1	Private Identity as additional access key		11.7.0
		CP-130020	0461	3	PS Location Info request with RAT-type		
Mar 2013	CT#59	CP-130031		3	Sh IMSI retrieval		12.0.0
Jun 2013	CT#60	CP-130374		-	IMPU As Access Key for User State and Location Information	12.0.0	12.1.0
		CP-130374		2	MTRR on Sh	4	
		CP-130380		1	Storing Last known Location Information of purged UE in HSS	-	
Sep 2013	CT#61	CP-130410 CP-130441		1	HSS handling of T-ADS for detached subscriber XML definitions for CS Location Information Extension	12 1 0	12.2.0
3ep 2013	101#01	GF-130441	04/0	<u> </u>	ANIL GENERALIS FOR CO LOCATION INTORMATION EXTENSION	12.1.0	12.2.0

67

	İ	CP-130448	0471	1	Missing tags		
		CP-130461	0472	-	Correction on Wrong Implementation of CR		
		CP-130461	0477	-	tISDNAddress		
Dec 2013	CT#62	CP-130614	0479	3	T-ADS Information Retrieval for Gn/Gp-SGSN	12.2.0	12.3.0
		CP-130627	0480	-	Annex D alignment with .xsd file		
Mar 2014	CT#63	CP-140027	0483	-	Notification of UE SRVCC Capability Update	12.3.0	12.4.0
		CP-140027	0484	1	Clarification on Current Location Retrieved		
		CP-140027	0485	1	Clarification to Notif-Eff		
		CP-140027	0486	2	Suppression of Announcement Indication		
Jun 2014	CT#64	CP-140238	0491	-	IP-SM-GW address handling clarification	12.4.0	12.5.0
		CP-140238	0493	1	Extended priority is missing in UML model		
		CP-140252	0487	5	Retrieval of TWAN-Id over Sh		
		CP-140262	0489	2	Private User Identity retrieval		
Sep 2014	CT#65	CP-140503	-	-	Repository data retrieval	12.5.0	12.6.0
		CP-140515	0495	1	Unsuccessful multiple repository data update		
		CP-140509	0498	1	Diameter Overload Control Over Sh		
		CP-140519	0499	1	Add Logical Access ID for Sh		<u> </u>
Dec 2014	CT#66	CP-140755	0502	2	Access Key for Service Priority Level		12.7.0
		CP-140766	0501	-	tMSISDN Type		
		CP-140790	0503	1	Priority Consideration for Diameter Overload Control		
		CP-140790	0509	-	DOIC reference update		
		CP-140773		1	T-ADS Clarification		
Mar 2015	CT#67	CP-150023	0510	1	HSS access keys for multiple data references	12.7.0	12.8.0
Jun 2015	CT#68	CP-150243		1	iFC XML alignment with Cx		12.9.0
		CP-150246	0517	1	Location info XML Corrections		
		CP-150251	0513	-	Sh-Notif when the HSS supports both Update-Eff and Notif-Eff		
Dec 2015	CT#70	CP-150743	0534	1	Correction on the Encoding of IP Addresses	12.9.0	12.10.0
		CP-150759	0541	-	Update reference to DOIC new IETF RFC		

History

Document history						
V12.6.0	October 2014	Publication				
V12.7.0	January 2015	Publication				
V12.8.0	April 2015	Publication				
V12.9.0	July 2015	Publication				
V12.10.0	January 2016	Publication				