# ETSI TS 129 328 V5.1.0 (2002-09)

**Technical Specification** 

Digital cellular telecommunications system (Phase 2+); Universal Mobile Telecommunications System (UMTS); IP Multimedia Subsystem (IMS) Sh interface signalling flows and message contents (3GPP TS 29.328 version 5.1.0 Release 5)



Reference RTS/TSGN-0429328v510

> Keywords GSM, UMTS

#### ETSI

#### 650 Route des Lucioles F-06921 Sophia Antipolis Cedex - FRANCE

Tel.: +33 4 92 94 42 00 Fax: +33 4 93 65 47 16

Siret N° 348 623 562 00017 - NAF 742 C Association à but non lucratif enregistrée à la Sous-Préfecture de Grasse (06) N° 7803/88

#### Important notice

Individual copies of the present document can be downloaded from: http://www.etsi.org

The present document may be made available in more than one electronic version or in print. In any case of existing or perceived difference in contents between such versions, the reference version is the Portable Document Format (PDF). In case of dispute, the reference shall be the printing on ETSI printers of the PDF version kept on a specific network drive within ETSI Secretariat.

Users of the present document should be aware that the document may be subject to revision or change of status. Information on the current status of this and other ETSI documents is available at http://portal.etsi.org/tb/status/status.asp

> If you find errors in the present document, send your comment to: editor@etsi.fr

#### **Copyright Notification**

No part may be reproduced except as authorized by written permission. The copyright and the foregoing restriction extend to reproduction in all media.

> © European Telecommunications Standards Institute 2002. All rights reserved.

**DECT**<sup>TM</sup>, **PLUGTESTS**<sup>TM</sup> and **UMTS**<sup>TM</sup> are Trade Marks of ETSI registered for the benefit of its Members. **TIPHON**<sup>TM</sup> and the **TIPHON logo** are Trade Marks currently being registered by ETSI for the benefit of its Members. **3GPP**<sup>TM</sup> is a Trade Mark of ETSI registered for the benefit of its Members and of the 3GPP Organizational Partners.

## Intellectual Property Rights

IPRs essential or potentially essential to the present document may have been declared to ETSI. The information pertaining to these essential IPRs, if any, is publicly available for **ETSI members and non-members**, and can be found in ETSI SR 000 314: "Intellectual Property Rights (IPRs); Essential, or potentially Essential, IPRs notified to ETSI in respect of ETSI standards", which is available from the ETSI Secretariat. Latest updates are available on the ETSI Web server (http://webapp.etsi.org/IPR/home.asp).

Pursuant to the ETSI IPR Policy, no investigation, including IPR searches, has been carried out by ETSI. No guarantee can be given as to the existence of other IPRs not referenced in ETSI SR 000 314 (or the updates on the ETSI Web server) which are, or may be, or may become, essential to the present document.

## Foreword

This Technical Specification (TS) has been produced by ETSI 3rd Generation Partnership Project (3GPP).

The present document may refer to technical specifications or reports using their 3GPP identities, UMTS identities or GSM identities. These should be interpreted as being references to the corresponding ETSI deliverables.

The cross reference between GSM, UMTS, 3GPP and ETSI identities can be found under www.etsi.org/key .

## Contents

Intelle	ctual Property Rights	.2
Forew	ord	.2
Forew	vord	.5
1	Scope	.6
2	References	.6
3	Definitions, symbols and abbreviations	.6
3.1 3.2	Definitions	
4	Main Concept	
5	General Architecture	
-		
5.1	Functional requirements of network entities	
5.1.1	Functional Requirements of the Application Server	
5.1.2	Functional requirements of HSS	
5.2	Functional classification of Sh interface procedures	. /
6	Procedure Descriptions	7
6.1	User data handling procedures	
6.1.1	Data read (Sh-Pull)	
6.1.1.1		
6.1.2	Data Update (Sh-Update)	
6.1.2.1		
6.1.2.1 6.1.3	Subscription to notifications (Sh-Subs-Notif)	
6.1.3.1		
6.1.4	Notifications (Sh-Notif)	
6.1.4.1		
6.2	AS permissions list	10
7	Information element contents	11
7.1	User Identity	
7.2	Requested Domain	
7.3	Data Reference	
7.4	Service Indication	
7.5	Result	
7.6	Data	
7.6.1	Repository Data	
7.6.2	PublicIdentifiers	
7.6.3	Registration State	
7.6.4	S-CSCF Name	
7.6.4	S-CSCF Name	
7.6.6 7.6.6.1	Location Information Location information for CS	
7.6.6.2		
7.6.7	User state	
7.7	Subscription request type	
7.8	Current Location	15
8	Protocol version identification	
9	Operational Aspects	14
Anne	x A (normative): Mapping of Sh operations and terminology to Diameter	15
A.1	Introduction	
A.2	Sh message to Diameter command mapping	
A.2 A.3	Sh message to Diameter command mapping	
л.э	on message parameters to Drameter Avi mapping	15

8

Annex B (informati	ive): Message flow	16
	WS	
	e, Registration, Notification Subscription.	
Annex C (informati	ive): UML model of the data downloaded over Sh i/f	
C.1 General desc	cription	
C.2 PublicIdenti	fiers	19
C.3 Sh-IMS-Dat	ia	19
Annex D (normativ	e): XML schema for the Sh interface user profile	21
Annex E (informati	ive): XML document for the Sh interface user profile	28
Annex F (informati	ve): Change history	29
History		

## Foreword

This Technical Specification has been produced by the 3<sup>rd</sup> Generation Partnership Project (3GPP).

The contents of the present document are subject to continuing work within the TSG and may change following formal TSG approval. Should the TSG modify the contents of the present document, it will be re-released by the TSG with an identifying change of release date and an increase in version number as follows:

Version x.y.z

where:

- x the first digit:
  - 1 presented to TSG for information;
  - 2 presented to TSG for approval;
  - 3 or greater indicates TSG approved document under change control.
- y the second digit is incremented for all changes of substance, i.e. technical enhancements, corrections, updates, etc.
- z the third digit is incremented when editorial only changes have been incorporated in the document.

## 1 Scope

This 3GPP Technical Specification (TS) specifies the interactions between the HSS (Home Subscriber Server) and the SIP AS (Application Server) and between the HSS and the OSA SCS (Service Capability Server). This interface is referred to as the Sh reference point.

The IP Multimedia (IM) Core Network Subsystem stage 2 is specified in 3GPP TS 23.228 [1] and the signalling flows for the IP multimedia call control based on SIP and SDP are specified in 3GPP TS 24.228 [2].

The IP Multimedia (IM) Session Handling with the IP Multimedia (IM) call model is specified in 3GPP TS 23.218 [4].

This document addresses the signalling flows and message contents for the protocol at the Sh interface.

## 2 References

- [1] 3GPP TS 23.228: "IP Multimedia (IM) Subsystem Stage 2".
- [2] 3GPP TS 24.228: "Signalling flows for the IP multimedia call control based on SIP and SDP".
- [3] 3GPP TS 23.002 "Network architecture".
- [4] 3GPP TS 23.218: "IP Multimedia (IM) Session Handling; IP Multimedia (IM) call model"
- [5] 3GPP TS 29.329: "Sh Interface based on Diameter Protocol details"
- [6] 3GPP TS 29.228: "IP multimedia (IM) Subsystem Cx Interface; Signalling flows and Message Elements".

## 3 Definitions, symbols and abbreviations

## 3.1 Definitions

For the purposes of the present document, the following terms and definitions apply.

IP Multimedia session: IP Multimedia session and IP Multimedia call are treated as equivalent in this specification.

**Transparent data**: Data that is understood syntactically but not semantically by the HSS. It is data that an AS may store in the HSS to support its service logic. One example is data that an AS stores in the HSS, using it as a repository.

Non-transparent data: Data that is understood both syntactically and semantically by the HSS.

**AS (Application Server)**: a term used to denote either of a SIP Application Server or an OSA Service Capability Server.

## 3.2 Abbreviations

For the purposes of the present document, the following abbreviations apply:

AS	Application Server
CSCF	Call Session Control Function
С	Conditional
HSS	Home Subscriber Server
IE	Information Element
IP	Internet Protocol
IM	IP Multimedia
IMS	IP Multimedia Subsystem
М	Mandatory
0	Optional
	-

SIPSession Initiation ProtocolS-CSCFServing CSCF

## 4 Main Concept

This document presents the Sh interface related functional requirements of the communicating entities.

It gives a functional classification of the procedures and describes the procedures and message parameters.

Error handling flows, protocol version identification, etc. procedures are also included.

## 5 General Architecture

This clause further specifies the architectural assumptions associated with the Sh reference point, building on 3GPP TS 23.228 [1] and 3GPP TS 23.218 [4].

## 5.1 Functional requirements of network entities

### 5.1.1 Functional Requirements of the Application Server

The Application Server may communicate with the HSS over the Sh interface.

For functionality of the Application Server refer to 3GPP TS 23.002 [3], 3GPP TS 23.228 [1] and 3GPP TS 23.218 [4].

### 5.1.2 Functional requirements of HSS

The HSS may communicate with the Application Server over the Sh interface.

For functionality of the HSS refer to 3GPP TS 23.002 [3], 3GPP TS 23.228 [1] and 3GPP TS 23.218 [4].

## 5.2 Functional classification of Sh interface procedures

Operations on the Sh interface are classified in functional groups:

- 1. Data handling procedures
  - The download of data from the HSS to an AS.
  - The update of data in the HSS.
- 2. Subscription/notification procedures
  - An AS can subscribe to receive notifications from the HSS of changes in data.
  - The HSS can notify an AS of changes in data for which the AS previously had subscribed.

## 6 Procedure Descriptions

## 6.1 User data handling procedures

#### 6.1.1 Data read (Sh-Pull)

This procedure is used by an AS to read transparent and/or non-transparent data from the HSS. Tables 6.1.1.1 and 6.1.1.2 detail the involved information elements.

Information element name	Mapping to Diameter AVP	Cat.	Description	
User Identity (See 7.1)	User-Identity	М	Identity of the user for whom the data is required.	
Requested data (See 7. 6)	Data- Reference	Μ	This information element indicates the list of references to the requested information. The set of valid reference values are defined in 7. 6.	
Requested domain (See 7.2)	Requested- Domain	С	This information element indicates the domains to which the operation is applicable. Check table 7.6.1 to see when it is applicable.	
Current Location (See 7.8)	Current- Location	С	This information element indicates whether an active location retrieval has to be initiated or not. It shall be present if Location Information is requested. If this information element takes the value InitiateActiveLocationRetrieval (1) the HSS shall indicate to the MSC/VLR and/or SGSN the need to initiate an active location retrieval.	
Service Indication (See 7. 4)	Service- Indication	0	IE that identifies, together with the User-Identity and Data-Reference, the set of service related transparent data that is being requested	
Application Server Identity	Origin-Host	М	IE that identifies the AS originator of the request and that is used, together with the user identity and Data-Reference, as key to identify the filter criteria.	

#### Table 6.1.1.1: Sh-Pull

#### Table 6.1.1.2: Sh-Pull Resp

Information element name	Mapping to Diameter AVP	Cat.	Description
Data request result (See 7. 5)	Result-Code	Μ	Result of the request.
Requested data (See 7. 6)	User-Data	0	Requested data.

#### 6.1.1.1 Detailed behaviour

Upon reception of the Sh-Pull request, the HSS may check that the user for whom data is asked exists in HSS. The HSS shall check that the AS sending the request (identified by the Origin-Host AVP) has Sh-Pull permission in the AS Permissions List (See 6.2).

The HSS shall return the requested data identified by User-Identity and Data-Reference. Check table 7.6.1 to see when Requested-Domain must be present in the request as an additional key to the requested data. If repository data are requested Service-Indication shall be present in the request. If filter criteria are requested the Origin-Host AVP identifies the AS that initiates the request.

## 6.1.2 Data Update (Sh-Update)

This procedure is used by an AS to update data in the HSS. Tables 6.1.2.1 and 6.1.2.2 detail the involved information elements.

Information element name	Mapping to Diameter AVP	Cat.	Description	
User Identity (See 7.1)	User-Identity	М	IMS public identity of the user which data is updated.	
Updated data (See 7. 6)	User-Data	М	Updated data.	
Application Server Identity	Origin-Host	М	IE that identifies the AS originator of the request and that is used, together with the user identity and Data-Reference, as key to identify the updated filter criteria.	

Table 6.1.2.1: Sh-Update

#### Table 6.1.2.2: Sh-Update Resp

Information element name	Mapping to Diameter AVP	Cat.	Description
Data update result (See 7. 5)	Result-Code	Μ	Result of the update of data in the HSS.

#### 6.1.2.1 Detailed behaviour

Upon reception of the Sh-Update request, the HSS may check that the user for whom data is asked exists in HSS. The HSS shall check that the AS sending the request (identified by the Origin-Host AVP) has Sh-Update permission in the AS Permissions List (See 6.2).

The keys to determine the updated data are part of the information element User-Data (See Annex X). When data repository is updated Service-Indication is also part of the information element User-Data. When initial filter criteria are updated the Origin-Host AVP identifies the AS that initiates the request.

## 6.1.3 Subscription to notifications (Sh-Subs-Notif)

This procedure is used by an AS to subscribe to notifications from the HSS of changes in data. Tables 6.1.3.1 and 6.1.3.2 detail the involved information elements.

Information element name	Mapping to Diameter AVP	Cat.	Description	
User Identity (See 7.1)	User-Identity	М	IMS public identity of the user for whom notifications of data changes are requested.	
Requested data (See 7. 3)	Data- Reference	М	This information element includes the list of references to the data on which notifications of change are required (valid reference values are defined in 7. 6).	
Subscription request type (See 7.7)	Subs-Req- Type	М	This information element indicates the action requested on subscription to notifications.	
Service Indication (See 7. 4)	Service- Indication	0	IE that identifies, together with the User-Identity and Data-Reference, the set of service related transparent data for which notifications of changes are requested	
Application Server Identity	Origin-Host	М	IE that identifies the AS originator of the request and that is used, together with the user identity and Data-Reference, as key to identify the filter criteria.	

#### Table 6.1.3.1: Sh-Subs-Notif

Information element name	Mapping to Diameter AVP	Cat.	Description	
Data request result (See 7. 5)	Result-Code	М	Result of the request.	
Unauthorized data (See 7.2)	Data- Reference	С	This information element includes the list of references to data for which subscription to notifications of change is rejected by the HSS.	

#### Table 6.1.3.2: Sh-Subs-Notif Resp

#### 6.1.3.1 Detailed behaviour

Upon reception of the Sh-Subs-Notif request, the HSS may check that the user for whom notifications are asked exists in HSS. The HSS shall check that the AS sending the request (identified by the Origin-Host AVP) has Sh-Subs-Notif permission in the AS Permissions List (See 6.2).

The HSS shall take note of the subscription request on the data identified by User-Identity and Data-Reference. If notifications on changes of repository data are requested Service-Indication shall be present in the request. If notifications on changes of filter criteria are requested the Origin-Host AVP shall be used as key to the filter criteria.

If there were values of Data-Reference for which the AS is not allowed to subscribe to notifications of change, the HSS shall include the list of values in the Sh-Subs-Notif Resp.

#### 6.1.4 Notifications (Sh-Notif)

This procedure is used by the HSS to send to an AS notifications of changes in data to which the AS has previously subscribed using Sh-Subs-Notif. Tables 6.1.4.1 and 6.1.4.2 detail the involved information elements.

#### Table 6.1.4.1: Sh-Notif

Information element name	Mapping to Diameter AVP	Cat.	Description	
User Identity	User-Identity	М	IMS public identity of the user which data has changed.	
(See 7.1)	Llaar Data	N/	Changed data	
9	User-Data	IVI	Changed data.	
Changed data (See 7. 6)	User-Data	М	Changed data.	

#### Table 6.1.4.2: Sh-Notif Resp

Information element name	Mapping to Diameter AVP	Cat.	Description
Data request result (See 7. 5)	Result-Code	Μ	Result of the request.

#### 6.1.4.1 Detailed behaviour

The keys to the updated data are part of the information element User-Data (See Annex X). When data repository is updated Service-Indication is also part of the information element User-Data.

## 6.2 AS permissions list

The HSS shall maintain a list of AS permissions (the 'AS Permissions List'). AS permissions are identified by AS identity and Data Reference (See Table 7.6.1). The possible permissons are Sh-Pull, Sh-Update, Sh-Subs-Notif or any combination of these permissions. The permissions apply to all users served by the HSS, they are not user specific.

When an AS requests Sh-Pull, Sh-Update or Sh-Subs-Notif the HSS shall check permissions and return an error result if the AS does not have the required permission.

## 7 Information element contents

## 7.1 User Identity

This information element contains a user public identity (either SIP-URL, TEL-URL or MSISDN).

## 7.2 Requested Domain

This information element details the access domains for which certain data (e.g. user state, location information) are requested. See 3GPP TS 29.329 [5] for the list of possible values.

## 7.3 Data Reference

Reference to the data that an AS is requesting from the HSS. Reference to the data which if changed, an AS wants to be notified of. See chapter 7.6.

## 7.4 Service Indication

Identifier of one set of service related transparent data, ]), which is stored in an HSS in an operator network. It shall be unique within an operator network. Per user and value of Service Indication the HSS may allocate memory space to implement a data repository to store transparent data.

## 7.5 Result

This information element contains the result code of the operation. See 3GPP TS 29.329 for the list of possible values.

## 7.6 Data

This information element contains an XML document conformant to the XML schema defined in Annex D.

Annex C specifies the UML logical model of the data downloaded via the Sh interface.

Table 7. 6.1 defines the reference values, access key and recommended access rights for the data accessible via the Sh interface. It is a matter of operator policy to relax or further restrict the access rights defined in table 7. 6.1.

Data Ref.	XML tag	Defined in	Access key	May be included in the operations:
0	RepositoryData	7.6.1	Public-Identity + Data- Reference + Service- Indication	Sh-Pull, Sh-Update, Sh-Subs- Notif
10	PublicIdentifiers	7.6.2	User-Identity + Data- Reference	Sh-Pull
11	RegistrationState	7.6.3		Sh-Pull, Sh-Subs-Notif
12	S-CSCFName	7.6.4		Sh-Pull, Sh-Subs-Notif
13	InitialFilterCriteria	7.6.5	User-Identity + Data- Reference + Origin-Host	Sh-Pull, Sh-Update, Sh-Subs- Notif
14	LocationInformation	7.6.6	User-Identity + Data-	Sh-Pull
15	UserState	7.6.7	Reference+ Requested- Domain	

#### Table 7.6.1: Data accessible via Sh interface

#### 7.6.1 Repository Data

This information element contains transparent data. A data repository may be shared by more than one AS implementing the same service.

#### 7.6.2 PublicIdentifiers

List of public identities of the user.

#### 7.6.3 Registration State

This information element contains the IMS Registration State of the public identifier referenced. Its possible values are: REGISTERED, NOT\_REGISTERED, AUTHENTICATION\_PENDING and REGISTERED\_UNREG\_SERVICES.

#### 7.6.4 S-CSCF Name

This information element contains the name of the S-CSCF where a multimedia public identity is registered.

#### 7.6.5 Initial Filter Criteria

This information element contains the triggering information for a service.

For a more detailed description, refer to 3GPP TS 23.218 [4] and 3GPP TS 29.228 [6].

#### 7.6.6 Location Information

This IE contains the location of the served subscriber in the MSC/VLR if the requested domain is CS, or the location of the served subscriber in the SGSN if the requested domain is PS. If the HSS has to communicate with the MSC/VLR and/or SGSN to retrieve location information, it shall make use of the service MAP-PROVIDE-SUBSCRIBER-INFO.

#### 7.6.6.1 Location information for CS

It consists of the following subordinate information elements:

- Location number: defined in ITU-T Recommendation Q.763. Considerations described in 3GPP TS 23.018 apply.
- Service area ID: defined in 3GPP TS 23.003.
- Global Cell ID: defined in 3GPP TS 23.003.
- Location area ID: defined in 3GPP TS 23.003

- Geographical Information: defined in 3GPP TS 23.032. Considerations described in 3GPP TS 23.018 and 3GPP TS 29.002 apply.
- Geodetic Information: defined in ITU-T Recommendation Q.763. Considerations described in 3GPP TS 23.018 and 3GPP TS 29.002 apply.
- VLR Number: defined in 3GPP TS 23.003.
- MSC Number: defined in 3GPP TS 23.003.
- Age of location information: defined in 3GPP TS 23.018.
- Current Location Retrieved: shall be present when location information was obtained after a successful paging procedure for Active Location Retrieval.

#### 7.6.6.2 Location information for GPRS

It consists of the following subordinate information elements:

- Service area ID: defined in 3GPP TS 23.003.
- Global Cell ID: defined in 3GPP TS 23.003.
- Location area ID: defined in 3GPP TS 23.003
- Geographical Information: defined in 3GPP TS 23.032. Considerations described in 3GPP TS 23.018 and 3GPP TS 29.002 apply.
- Geodetic Information: defined in ITU-T Recommendation Q.763. Considerations described in 3GPP TS 23.018 and 3GPP TS 29.002 apply.
- SGSN Number: defined in 3GPP TS 23.003.
- Routing Area ID: defined in 3GPP TS 23.003.
- Current Location Retrieved: shall be present when location information was obtained after a successful paging procedure for Active Location Retrieval.

For both information elements, Location Information for CS and Location Information for GPRS, the considerations described in 3GPP TS 23.078 apply.

#### 7.6.7 User state

This information element indicates the state of the user in the domain indicated by the Requested-Domain (see 7.2), with the values specified in 3GPP TS 23.078 for Subscriber State and PS Domain Subscriber State. The HSS shall make use of the operation MAP-PROVIDE-SUBSCRIBER-INFO towards the MSC/VLR and/or the SGSN to obtain this information.

## 7.7 Subscription request type

This information element indicates the action requested for subscription to notifications. See 3GPP TS 29.329 [5] for the list of valid values.

## 7.8 Current Location

This information element indicates whether an active location retrieval has to be initiated or not when an AS requested location information. See 3GPP TS 29.329 [5] for the list of possible values.

# 8 Protocol version identification

See 3GPP TS 29.329 [5].

# 9 Operational Aspects

See 3GPP TS 29.329 [5].

# Annex A (normative): Mapping of Sh operations and terminology to Diameter

## A.1 Introduction

This appendix gives mappings from Sh to Diameter protocol elements. Diameter protocol elements are defined in 3GPP TS 29.329 [5].

## A.2 Sh message to Diameter command mapping

The following table defines the mapping between stage 2 operations and Diameter commands:

Sh message	Source	Destination	Command-Name	Abbreviation
Sh-Pull	AS	HSS	User-Data-Request	UDR
Sh-Pull Resp	HSS	AS	User-Data-Answer	UDA
Sh-Update	AS	HSS	Profile-Update-Request	PUR
Sh-Update Resp	HSS	AS	Profile-Update-Answer	PUA
Sh-Subs-Notif	AS	HSS	Subscribe-Notifications-Request	SNR
Sh-Subs-Notif Resp	HSS	AS	Subscribe-Notifications-Answer	SNA
Sh-Notif	HSS	AS	Push-Notification-Request	PNR
Sh-Notif Resp	AS	HSS	Push-Notification-Answer	PNA

#### Table A.2.1: Sh message to Diameter command mapping

#### A.3 Sh message parameters to Diameter AVP mapping

The following table gives an overview about the mapping:

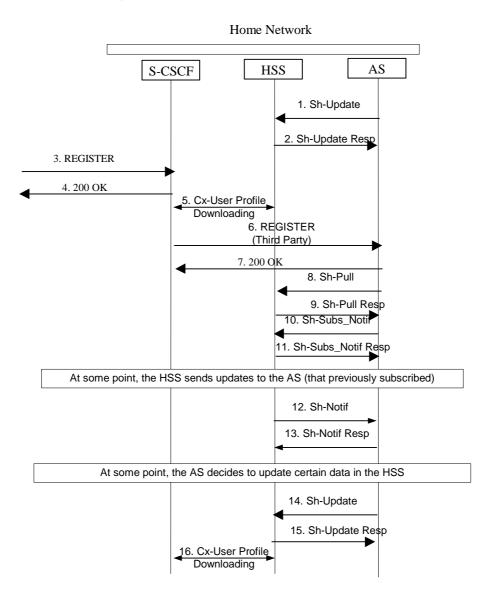
Sh parameter	AVP Name
User identity	User-Identity
Requested data, Changed data	Data-Reference
Service Indication	Service-Indication
Result	Result-Code / Vendor- Specific-Result
Requested Data, Updated data	User-Data
Subscription request type	Subs-Req-Type
Unauthorized data	Data-Reference
Requested Domain	Requested-Domain
Current Location	Current-Location

## Annex B (informative): Message flow

#### **B.1 Message flows**

The following message flows give examples regarding which Diameter messages shall be sent in scenarios described in 3GPP TS 23.218 [4].

## **B.1.1** Data Update, Registration, Notification Subscription.



#### Figure B.1.1: Data Update, Registration, Notification Subscription

- 1. A user subscribes to a new service. The operator provisions the service in an AS. The AS stores some service data for a user in the HSS, Sh-Update (user identity, updated data) e.g. filter criteria, repository data.
- 2. HSS confirms the data is updated

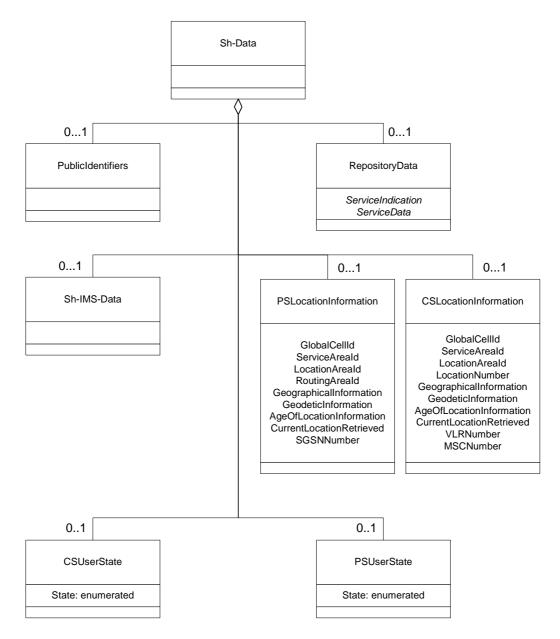
- 3. Some time later, user registers with the network
- 4. 200 OK
- 5. S-CSCF downloads the data from the HSS. Filter criteria specify that the AS wants to be notified that the end user is registered.
- 6. S-CSCF sends third party registration message to the application server to notify that user is registered.
- 7. 200 OK
- 8. The AS downloads data needed for providing service from HSS, by means of Sh-Pull (user identity, requested data, and service information).
- 9. HSS sends data to AS
- 10. The AS subscribes to notifications from the HSS of changes in data, by means of Sh-Subs-Notif (user identity, requested data, and/or service information).
- 11. The HSS confirms the subscription request.
- 12. At some moment, user data is updated in the HSS. As the AS subscribed to notifications (step 10), the HSS sends to the AS the requested updates, by means of Sh-Notif (user identity, updated data).
- 13. The AS acknowledges the notification.
- 14. At some moment, the AS decides to update user's service data e.g. filter criteria in the HSS, by means of Cx-Update (user identity, updated data).
- 15. The HSS confirms the service data is updated.
- 16. If the updated data is needed in the S-CSCF, e.g. filter criteria, the HSS updates the data in the S-CSCF.

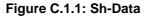
# Annex C (informative): UML model of the data downloaded over Sh i/f

The purpose of this UML model is to define in an abstract level the structure of the data downloaded over the Sh interface and describe the purpose of the different information classes included in it.

### C.1 General description

The following picture gives an outline of the UML model of the user profile, which is exchanged between the HSS and an AS:





Each instance of the Sh-Data class contains 0 or 1 instance of the class PublicIdentifiers, 0 or 1 instance of the class Repository, 0 or 1 instance of the class Sh-IMS-Data, 0 or 1 instance of the class CSUserState, 0 or 1 instance of the

class PSUserState and/or 0 or 1 instance of the class CSLocationInformation or 0 or 1 instance of the class PSLocationInformation.

Class RepositoryData contains repository data (transparent data) for a given service. It has attributes ServiceIndication and ServiceData.

Class CSUserState contains the state of a user in the CS domain. Its only attribute, State, is an enumeration whose possible values are defined in chapter 7.6.7.

Class PSUserState contains the state of a user in the PS domain. Its only attribute, State, is an enumeration whose possible values are defined in chapter 7.6.7.

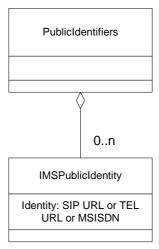
NOTE: the fact that attribute State is an enumeration is a difference from what can be carried in the MAP protocol.

Class CSLocationInformation has the attributes Location Number, Service Area ID, GlobalCellId, LocationAreaId, GeographicalInformation, GeodeticInformation, VLR Number, MSC Number, AgeOfLocationInformation and CurrentLocationRetrieved. They are defined in 7.6.

Class PSLocationInformation has the attributes ServiceAreaId, GlobalCellId, LocationAreaID, RoutingAreaID, GeographicalInformation, GeodeticInformation, SGSN Number, AgeOfLocationInformation and CurrentLocationRetrieved. They are defined in 7.6.

### C.2 PublicIdentifiers

The following picture details the UML model of the class PublicIdentifiers:

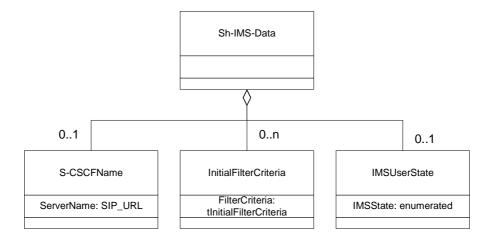


#### Figure C.2.1: The UML model of the class PublicIdentifiers

Class PublicIdentifiers contains 0 to n user public identities. The identifiers are of format SIP URL, TEL URL or MSISDN.

### C.3 Sh-IMS-Data

The following picture details the UML model of the class Sh-IMS-Data.



#### Figure C.3.1: Sh-IMS-Data

Each instance of the class Sh-IMS-Data contains 0 or 1 instance of the class S-CSCFName, 0 to n instances of the class InitialFilterCriteria and/or 0 or 1 instance or the IMSUserState class.

Class S-CSCFName contains the SIP URL of the S-CSCF where the multimedia public identity that the AS included in the request is registered.

Class InitialFilterCriteria is defined in 3GPP TS 29.228 [6] and contains the initial filter criteria of the multimedia public identity that the AS included in the request.

Class IMSUserState contains the registration state of the identity given by the attribute of class Sh-IMS-Data. See chapter 7.6 for possible values.

## Annex D (normative): XML schema for the Sh interface user profile

The file ShDataType.xsd, attached to this specification, contains the XML schema for the Sh interface user profile. Such XML schema details all the data types on which XML documents containing Sh profile information shall be based. The XML schema file is intended to be used by an XML parser.

Tables D.1 and D.2 describe the data types and the dependencies among them that configure the XML schema.

Data type	Tag	Base type	Comments
tPriority	Priority	integer	>= 0
tGroupID	Group	integer	>= 0
tDefaultHandling	DefaultHandling	enumerated	Possible values:
			0 (SESSION_CONTINUED)
			1 (SESSION_TERMINATED)
tDirectionOfRequest	SessionCase	enumerated	Possible values:
			0 (ORIGINATING_SESSION)
			1 TERMINATING_SESSION
			2 (TERMINATING_UNREGISTERED)
tIMSUserState	IMSUserState	Enumerated	Possible values:
			0 (NOT_REGISTERED)
			1 (REGISTERED)
			2 (REGISTERED_UNREG_SERVICES)
			3 (AUTHENTICATION_PENDING)
tCS <u>UserState</u>	CSUserState	Enumerated	Possible values (as defined in 3GPP TS 23.078):
			0 (CAMELBusy)
			1 (NetworkDeterminedNotReachable)
			2 (AssumedIdle)
			3 (NotProvidedfromVLR)
tPS <u>UserState</u>	PSUserState	Enumerated	Possible values (as defined in 3GPP TS 23.078):
			0 (Detached)
			1 (AttachedNotReachableForPaging)
			2 (AttachedReachableForPaging)
			3 (ConnectedNotReachableForPaging)
			4 (ConnectedReachableForPaging)
			5 (NotProvidedFromSGSN)
tLocationNumber	LocationNumber	string	Syntax described in ITU-T Q.763 (base 64

Table D.1: XML schema for Sh interface: simple data types

			0 (FALSE)
tBool	ConditionTypeCNF, ConditionNegated	enumerated	Possible values:
tString	Method, Header, Content, Line	string	
tServiceInfo	ServiceInfo	string	
tIMSPublicIdentity	IMSPublicIdentity	(union)	Union of tSIP_URL and tTEL_URL
tTEL_URL	PublicIdentity	anyURI	Syntax described in RFC 2806
tSIP_URL	PublicIdentity	anyURI	Syntax described in RFC 3261
tMSISDN	MSISDN	string	Syntax described in 3GPP TS 23.003.
			Length >= 4 and <=28 (multiples of 4).
tAddressString	AddressString	string	Syntax described in 3GPP TS 29.002 (base 64 encoded according to RFC 2045).
tAgeOfLocationInfor mation	AgeOfLocationInfor mation	integer	>=0, <=32767
			Length = 16.
tGeodeticInformation	GeodeticInformatio n	string	Syntax described in 3GPP TS 29.002 (base 64 encoded according to RFC 2045).
			Length = 12.
tGeographicalInform ation	GeographicalInform ation	string	Syntax described in 3GPP TS 29.002 (base 64 encoded according to RFC 2045).
			Length = 8.
tRoutingAreald	RoutingAreald	string	Syntax described in 3GPP TS 29.002 (base 64 encoded according to RFC 2045).
			Length = 8.
tLocationAreald	LocationAreald	string	Syntax described in 3GPP TS 29.002 (base 64 encoded according to RFC 2045).
			Length = $12$ .
tServiceAreald	ServiceAreald	string	Syntax described in 3GPP TS 29.002 (base 64 encoded according to RFC 2045).
			Length = 12.
tGlobalCellId	GlobalCellId	string	Syntax described in 3GPP TS 29.002 (base 64 encoded according to RFC 2045).
			Lenght >=4 and <=16 (multiples of 4).
			encoded according to RFC 2045).

	1 (TRUE)

Data type	Тад	Compound of				
		Тад	Туре	Cardinality		
tSh-Data	Sh-Data	PublicIdentifiers	tPublicIdentity	0 to 1		
		RepositoryData	tTransparentData	0 to 1		
		Sh-IMS-Data	tShIMSData	0 to 1		
		LocationInformation	tLocationInformation	0 to 1		
tTransparentData	RepositoryData	ServiceIndication	string	1		
		ServiceData	string	1		
tShIMSData	Sh-IMS-Data	SCSCFName	tSIP_URL	0 to 1		
		InitialFilterCriteria	tInitialFilterCriteria	0 to 10		
		IMSUserState	tIMSUserState	0 to 1		
tCSLocationInformati on	CSLocationInformat ion	LocationNumber	tLocationNumber	0 to 1		
		CellGlobalId	tGlobalCellId	0 to 1		
		ServiceAreald	tServiceAreald	0 to 1		
		LocationAreald	tLocationAreald	0 to 1		
		GeographicalInforma tion	tGeographicalInformation	0 to 1		
		GeodeticInformation	tGeodeticInformation	0 to 1		
		VLRNumber	tISDNAddress	0 to 1		
		MSCNumber	tISDNAddress	0 to 1		
		CurrentLocationRetri eved	tBool	0 to 1		
		AgeOfLocationInform ation	tAgeOfLocationInformatio n	0 to 1		

#### Table D.2: XML schema for Sh interface: complex data types

tPSLocationInformati on	PSLocationInformat ion	(	CellGloballd	tGlobalCellId	0 to 1
		S	erviceAreald	tServiceAreald	0 to 1
		Lo	ocationAreald	tLocationAreald	0 to 1
		R	outingAreald	tRoutingAreald	0 to 1
		Geo	graphicalInforma tion	tGeographicalInformation	0 to 1
		Geo	deticInformation	tGeodeticInformation	0 to 1
		S	GSNNumber	tISDNAddress	0 to 1
		Curre	entLocationRetri eved	tBool	0 to 1
		AgeC	OfLocationInform ation	tAgeOfLocationInformatio n	0 to 1
tPublicIdentity	PublicIdentity	PublicIdentity IMSPub		tIMSPublicIdentity	0 to 20
			MSISDN	tMSISDN	0 to 20
		Init	ialFilterCriteria	tInitialFilterCriteria	1 to 10
tInitialFilterCriteria	InitialFilterCriteria	Priority		tPriority	1
		-	TriggerPoint	tTrigger	0 to 1
		Ар	olicationServer	tApplicationServer	1
tTrigger	Trigger		SPI	tSiPoInt	0 to 25
		Con	ditionTypeCNF	tBool	1
tSiPoInt	SPI	Cor	nditionNegated	tBool	0 to 1
			Group	tGroupID	1 to 25
			Method	tString	1
		Choice of	SIPHeader	tHeader	1
		Ū	SessionCase	tDirectionOfRequest	1

		SessionDescri ption	tSessionDescription	1
tHeader	SIPHeader	Header	tString	1
		Content	tString	0 to 1
tSessionDescription	SessionDescription	Line	tString	1
		Content	tString	0 to 1
tApplicationServer	ApplicationServer	ServerName	tSIP_URL	1
		DefaultHandling	tDefaultHandling	0 to 1
		ServiceInfo	tServiceInfo	0 to 1

# Annex E (informative): XML document for the Sh interface user profile

The file ShDataTypes.xml, attached to this specification, contains the XML document with the data description for Sh interface, compliant with the Data Description Framework.

28

# Annex F (informative): Change history

	Change history								
Date	TSG #	TSG Doc.	CR	Rev	Subject/Comment	Old	New		
Jun 2002	CN#16	NP-020277			Version 2.0.0 approved at CN#16	2.0.0	5.0.0		
Sep 2002	CN#17	NP-030450	1	1	The Correction of Section 7 Numbering and internal referencing	5.0.0	5.1.0		
Sep 2002	CN#17	NP-030450	2	1	Correction of handling of subscriptions to notifications	5.0.0	5.1.0		
Sep 2002	CN#17	NP-030450	3	1	Definition of User Location for Sh interface	5.0.0	5.1.0		
Sep 2002	CN#17	NP-030450	4	1	Definition of User State for Sh interface	5.0.0	5.1.0		
Sep 2002	CN#17	NP-030450	5		Missing references to XML schema for Sh interface	5.0.0	5.1.0		
Sep 2002	CN#17	NP-030450	6		Extensibility of XML schema for Sh interface	5.0.0	5.1.0		

# History

	Document history					
V5.0.0	June 2002	Publication				
V5.1.0	September 2002	Publication				