ETSITS 132 260 V11.13.0 (2014-10)



Digital cellular telecommunications system (Phase 2+); Universal Mobile Telecommunications System (UMTS); LTE;

Telecommunication management;
Charging management;
IP Multimedia Subsystem (IMS) charging
(3GPP TS 32.260 version 11.13.0 Release 11)



Reference RTS/TSGS-0532260vbd0 Keywords GSM,LTE,UMTS

ETSI

650 Route des Lucioles F-06921 Sophia Antipolis Cedex - FRANCE

Tel.: +33 4 92 94 42 00 Fax: +33 4 93 65 47 16

Siret N° 348 623 562 00017 - NAF 742 C Association à but non lucratif enregistrée à la Sous-Préfecture de Grasse (06) N° 7803/88

Important notice

The present document can be downloaded from: <u>http://www.etsi.org</u>

The present document may be made available in electronic versions and/or in print. The content of any electronic and/or print versions of the present document shall not be modified without the prior written authorization of ETSI. In case of any existing or perceived difference in contents between such versions and/or in print, the only prevailing document is the print of the Portable Document Format (PDF) version kept on a specific network drive within ETSI Secretariat.

Users of the present document should be aware that the document may be subject to revision or change of status.

Information on the current status of this and other ETSI documents is available at

http://portal.etsi.org/tb/status/status.asp

Copyright Notification

No part may be reproduced or utilized in any form or by any means, electronic or mechanical, including photocopying and microfilm except as authorized by written permission of ETSI.

The content of the PDF version shall not be modified without the written authorization of ETSI.

The copyright and the foregoing restriction extend to reproduction in all media.

© European Telecommunications Standards Institute 2014.
All rights reserved.

DECTTM, **PLUGTESTS**TM, **UMTS**TM and the ETSI logo are Trade Marks of ETSI registered for the benefit of its Members. **3GPP**TM and **LTE**TM are Trade Marks of ETSI registered for the benefit of its Members and of the 3GPP Organizational Partners.

GSM® and the GSM logo are Trade Marks registered and owned by the GSM Association.

Intellectual Property Rights

IPRs essential or potentially essential to the present document may have been declared to ETSI. The information pertaining to these essential IPRs, if any, is publicly available for **ETSI members and non-members**, and can be found in ETSI SR 000 314: "Intellectual Property Rights (IPRs); Essential, or potentially Essential, IPRs notified to ETSI in respect of ETSI standards", which is available from the ETSI Secretariat. Latest updates are available on the ETSI Web server (http://ipr.etsi.org).

Pursuant to the ETSI IPR Policy, no investigation, including IPR searches, has been carried out by ETSI. No guarantee can be given as to the existence of other IPRs not referenced in ETSI SR 000 314 (or the updates on the ETSI Web server) which are, or may be, or may become, essential to the present document.

Foreword

This Technical Specification (TS) has been produced by ETSI 3rd Generation Partnership Project (3GPP).

The present document may refer to technical specifications or reports using their 3GPP identities, UMTS identities or GSM identities. These should be interpreted as being references to the corresponding ETSI deliverables.

The cross reference between GSM, UMTS, 3GPP and ETSI identities can be found under http://webapp.etsi.org/key/queryform.asp.

Modal verbs terminology

In the present document "shall", "shall not", "should", "should not", "may", "may not", "need", "need not", "will", "will not", "can" and "cannot" are to be interpreted as described in clause 3.2 of the ETSI Drafting Rules (Verbal forms for the expression of provisions).

"must" and "must not" are NOT allowed in ETSI deliverables except when used in direct citation.

Contents

Intellectua	al Property Rights	2
Foreword		2
Modal ver	bs terminology	2
	C.	
	pe	
	•	
	erences	
	initions, symbols and abbreviations	
	Definitions	
	Symbols	
	Abbreviations	
	hitecture Considerations	
	High level IP Multimedia Subsystem (IMS) architecture	
	IMS online charging architecture	
	arging Principles	
	IMS Charging Principles	
5.1.1	IMS Charging applicability	
5.1.2	IMS Charging Correlation	
5.1.2.1	Basic Principles for IMS Domain Correlation	
5.1.2.2	IMS Charging Identifier (ICID)	
5.1.2.2A	Related ICID	
5.1.2.3	Access network charging identifier	
5.1.2.4	Inter Operator Identifier (IOI)	
5.1.2.5 5.1.2.6	VoidIMS visited network identifier	
5.1.2.0	SDP handling	
5.1.4	Trigger conditions	
5.1.5	IMS support of real-time tariff transfer	
5.1.6	Served user identification	
5.1.7	Single Charging session from AS/ATCF acting as B2BUA	
5.1.8	Charging support for Roaming Architecture for Voice over IMS with Local Breakout	
5.1.9	Charging support for Network provided Location information	19
5.1.9a 5.1.10	Charging support for IMS transit scenarios	
	IMS Offline Charging Principles	
5.2.1	Basic Principles	
5.2.2	Diameter Message Flows and Types	22
5.2.2.1	Message Flows - Successful Cases and Scenarios	
5.2.2.1.1	Session Establishment - Mobile Origination	
5.2.2.1.2	Session Establishment - Mobile Termination	
5.2.2.1.3	Mid-Session Procedures	
5.2.2.1.4 5.2.2.1.5	Session Release - Mobile Initiated	
5.2.2.1.6	Session Establishment - PSTN Initiated	
5.2.2.1.7	Session Establishment - IMS Initiated	
5.2.2.1.8	Session Release - PSTN Initiated	
5.2.2.1.9	Session Release - IMS Initiated	
5.2.2.1.10	Multi-Party Call	
5.2.2.1.11	AS Related Procedures - AS Acting as a Redirect Server	
5.2.2.1.12	AS Related Procedures - AS Acting as a Voice Mail Server	
5.2.2.1.13 5.2.2.1.13.	AS Related Procedures - AS Acting as a SCC AS	
5.2.2.1.13. 5.2.2.1.13.		
5.2.2.1.13.		

5.2.2.1.13.4	UE terminating call (PS and CS combined origination)	45
5.2.2.1.13.5	Session transfer from PS to CS	
5.2.2.1.13.6	Session transfer from CS to PS	50
5.2.2.1.13.7	Session transfer from PS to (CS+PS)	53
5.2.2.1.13.8	Session transfer from (CS+PS) to PS	56
5.2.2.1.13.9	IMS Emergency Session transfer from PS to CS	
5.2.2.1.14	Initiating Alternate Charged Party Call	
5.2.2.1.15	Session Establishment via IBCF to S-CSCF - IMS Initiated	
5.2.2.1.16	AS Related Procedures - AS Acting as a MMTel AS.	
5.2.2.1.17	Session Establishment via IBCF to a third party AS providing tariff information in real time	
	(RTTI)	64
5.2.2.1.18	Third party AS providing tariff information in real time (RTTI) during the session	
5.2.2.1.19	Support of Optimal Media Routing (OMR)	
5.2.2.1.19.1	IMS-ALG Related Procedures for OMR – Session establishment and IMS-ALG bypasses	
	its local GW	67
5.2.2.1.19.2	IMS-ALG Related Procedures for OMR – Session establishment and alternate IP realm is	
	selected	70
5.2.2.1.19.3	IMS-ALG Related Procedures for OMR – Mid-session procedure	
5.2.2.1.19.4	IMS-ALG Related Procedures for OMR – transcoding	
5.2.2.1.19.4.1	IMS-ALG Related Procedures for OMR – transcoder provided by IMS-ALG	
5.2.2.1.19.4.2	· · · · · · · · · · · · · · · · · · ·	, 0
3.2.2.1.17.1.2	selected	75
5.2.2.1.20	AS acting as a B2BUA – Single Charging session	
5.2.2.1.21	Session Establishment for Roaming Architecture for Voice over IMS with Local Breakout	79
5.2.2.1.22	Service Continuity using ATCF	
5.2.2.1.22.1	UE originating call (CS only) through ATCF	
5.2.2.1.22.1A	UE originating call (PS only) through ATCF	
5.2.2.1.22.17	UE terminating call (CS only) through ATCF	
5.2.2.1.22.2A	UE terminating call (PS only) through ATCF	
5.2.2.1.22.2	UE session transfer PS to CS using ATCF	
5.2.2.1.22.4	UE session transfer CS to PS using ATCF	87
5.2.2.2	Message Flows - Error Cases and Scenarios	
5.2.2.2.1	Session Related SIP Procedures- Reception of SIP error messages	
5.2.2.2.2	Session Related SIP Procedures - SIP session failure	
5.2.2.2.3	Session Unrelated SIP procedures	
5.2.2.2.4	CDF Connection Failure	
5.2.2.2.5	No Reply from CDF	
5.2.2.2.6	Duplicate Detection	
5.2.2.2.7	CDF Detected Failure	
	CDR generation	
	GTP' record transfer flows	
	Bi CDR file transfer	
	S Online Charging Scenarios	
	Basic Principles	
	Diameter Message Flows and Types	
5.3.2.1 5.3.2.1.1	Immediate Event Charging (IEC)	
5.3.2.1.1	Message Flows - Successful Cases and Scenarios.	
5.3.2.1.1.1	IEC – Debit Units Operation	
	Scenarios	
5.3.2.1.2	Message Flows - Error Cases and Scenarios	
5.3.2.1.2.1	Reception of SIP Error Messages	
5.3.2.1.2.2	Debit Units Operation Failure	
5.3.2.1.2.3	Duplicate Detection	95
5.3.2.2	Event Charging with Unit Reservation (ECUR) and Session Charging with Unit Reservation	0.5
5 2 2 2 1	(SCUR)	
5.3.2.2.1	Message Flows - Successful Cases and Scenarios.	
5.3.2.2.1.1	ECUR and SCUR - Reserve Units and Debit Units Operations	
5.3.2.2.1.2	Expiration of Reservation Validity	
5.3.2.2.1.3	Scenarios	
5.3.2.2.1.3.1	Session Related Procedures (SCUR)	
5.3.2.2.1.3.2	Session Unrelated Procedures (ECUR)	103 104
コメリソフ	Message Flows - Frror Cases and Scenarios	-104

5.3.2.2.	ι	
5.3.2.2.	1	
5.3.2.2.	1	
5.3.2.2.		
5.3.2.3	IMS Service Termination by OCS	
5.3.2.3.		
5.3.2.3.	2 Indication to the UE of the reason for IMS service release	105
6]	Definition of charging information	106
6.1	Data description for IMS offline charging	
6.1.1	Rf Message contents	
6.1.1.1	Charging Data-Request Message	106
6.1.1.2	Charging Data Response Message	
6.1.2	GTP' message contents	107
6.1.3	CDR Description on the Bi Interface	107
6.1.3.1	CDR Field Types	107
6.1.3.2	CDR Triggers	
6.1.3.2.		
6.1.3.2.		
6.1.3.3	S-CSCF CDR Content	109
6.1.3.4	P-CSCF CDR Content	
6.1.3.5	I-CSCF CDR Content	
6.1.3.6	MRFC CDR Content	
6.1.3.7	MGCF CDR Content	
6.1.3.8	BGCF CDR Content	
6.1.3.9	SIP AS CDR Content	
6.1.3.10		
6.1.3.11		
6.1.3.12		
6.1.3.13		
6.1.3.14		
6.2 6.2.1	Data description for IMS online charging	
6.2.1.1	Ro message contents	
6.2.1.2	Debit and Reserve Units Request Message Debit and Reserve Units Response Message	
6.3	IMS Charging Specific Parameters	
6.3.1	Definition of IMS charging information	
6.3.1.1	IMS charging information assignment for Service Information	
6.3.1.2	Definition of the IMS Information	
6.3.2	Detailed Message Format for offline charging	
6.3.3	Detailed Message Format for online charging	
6.3.4	Formal IMS charging parameter description	
6.3.4.1	IMS charging information for CDRs	
6.3.4.2	IMS charging information for charging events	
0.5. 1.2	1710 Charging information for charging events	10
Annex	A (informative): Bibliography	160
	B (informative): Message Flows for Service Termination by OCS	161
B.1	Scenario 1 - Session Related (SCUR): Service Termination on reception of an initial SIP INVITE	
	Request	161
B.2	Scenario 2 - Session Related (SCUR): Service Termination triggered after an early SIP Dialog is	
	established	162
B.3	Scenario 3 - Session Related (SCUR): Service Termination triggered after a confirmed SIP Dialog is	
	established	165
B.4	Scenario 4 - Session Unrelated (ECUR): Service Termination on reception of an initial SIP non-	
D 5	INVITE Request	168
B.5	Scenario 5 - Session Unrelated (IEC): Service Termination on reception of an initial SIP non-INVITE	
	Request	169
Anna	C (informative): Change history	170
Aimex	Change mswry	1/0
History		173

Foreword

This Technical Specification has been produced by the 3rd Generation Partnership Project (3GPP).

The contents of the present document are subject to continuing work within the TSG and may change following formal TSG approval. Should the TSG modify the contents of the present document, it will be re-released by the TSG with an identifying change of release date and an increase in version number as follows:

Version x.y.z

where:

- x the first digit:
 - 1 presented to TSG for information;
 - 2 presented to TSG for approval;
 - 3 or greater indicates TSG approved document under change control.
- y the second digit is incremented for all changes of substance, i.e. technical enhancements, corrections, updates, etc.
- z the third digit is incremented when editorial only changes have been incorporated in the document.

1 Scope

The present document is part of a series of documents that specify charging functionality and charging management in GSM/UMTS networks. The GSM/UMTS core network charging architecture and principles are specified in document TS 32.240 [1], which provides an umbrella for other charging management documents that specify:

- the content of the CDRs per domain and subsystem (offline charging),
- the content of real-time charging events per domain / subsystem (online charging);
- the functionality of online and offline charging for those domains and subsystems;
- the interfaces that are used in the charging framework to transfer the charging information (i.e. CDRs or charging events)

The complete document structure for these TSs is defined in TS 32.240 [1].

The present document specifies the Offline and Online Charging description for the IP Multimedia Subsystem (IMS), based on the functional descriptions of the IMS in 3GPP TS 23.228 [200]. This charging description includes the offline and online charging architecture and scenarios specific to IMS, as well as the mapping of common 3GPP charging architecture specified in TS 32.240 [1] onto IMS. It further specifies the structure and content of the CDRs for offline charging, and the charging events for online charging. The present document is related to other 3GPP charging TSs as follows:

- The common 3GPP charging architecture is specified in TS 32.240 [1];
- The parameters, abstract syntax and encoding rules for these CDR types are specified in TS 32.298 [51].
- A transaction based mechanism for the transfer of CDRs within the network is specified in TS 32.295 [54].
- The file based mechanism used to transfer the CDRs from the network to the operator's billing domain (e.g. the billing system or a mediation device) is specified in TS 32.297 [52].
- The 3GPP Diameter application that is used for IMS offline and online charging is specified in TS 32.299 [50].

All terms, definitions and abbreviations used in the present document, that are common across 3GPP TSs, are defined in the 3GPP Vocabulary, TR 21.905 [100]. Those that are common across charging management in GSM/UMTS domains, services or subsystems are provided in the umbrella document TS 32.240 [1] and are copied into clause 3 of the present document for ease of reading. Finally, those items that are specific to the present document are defined exclusively in the present document.

Furthermore, requirements that govern the charging work are specified in 3GPP TS 22.115 [101].

2 References

The following documents contain provisions, which, through reference in this text, constitute provisions of the present document.

- References are either specific (identified by date of publication, edition number, version number, etc.) or non-specific.
- For a specific reference, subsequent revisions do not apply.
- For a non-specific reference, the latest version applies. In the case of a reference to a 3GPP document (including a GSM document), a non-specific reference implicitly refers to the latest version of that document *in the same Release as the present document*.

[1]	3GPP TS 32.240: "Telecommunication management; Charging management; Charging architecture and principles".
[2]	3GPP TS 32.250: "Telecommunication management; Charging management; Circuit Switched (CS) domain charging".
[3] - [10]	Void.
[11]	3GPP TS 32.251: "Telecommunication management; Charging management; Packet Switched (PS) domain charging".
[12] - [34]	Void.
[35]	3GPP TS 32.275: "Telecommunication management; Charging management; MultiMedia Telephony (MMTel) charging".
[36]	3GPP TS 32.280: "Telecommunication management; Charging management; Advice of Charge (AoC) service".
[37] - [49]	Void.
[50]	3GPP TS 32.299: "Telecommunication management; Charging management; Diameter charging application
[51]	3GPP TS 32.298: "Telecommunication management; Charging management; Charging Data Record (CDR) parameter description
[52]	3GPP TS 32.297: "Telecommunication management; Charging management; Charging Data Records (CDR) file format and transfer
[53]	Void.
[54]	3GPP TS 32.295: "Telecommunication management; Charging management; Charging Data Record (CDR) transfer".
[55]- [99]	Void.
[100]	3GPP TR 21.905: "Vocabulary for 3GPP Specifications".
[101]	3GPP TS 22.115: "Service aspects; Charging and billing".
[102]	Void.
[103]	3GPP TS 23.002: "Network Architecture".
[104]- [199]	Void.
[200]	3GPP TS 22.228: "IMS Stage 1".
[201]	3GPP TS 23.228: "Functional stage 2 description of IMS".

[202]	3GPP TS 24.228: "Signalling flows for the IP multimedia call control based on SIP and SDP, Stage 3"
[203]	3GPP TS 23.218: "IP Multimedia (IM) session handling; IM call model; Stage 2".
[204]	3GPP TS 24.229: "Internet Protocol (IP) multimedia call control protocol based on Session Initiation Protocol (SIP) and Session Description Protocol (SDP); Stage 3".
[205]	3GPP TS 29.229: "Cx and Dx Interfaces based on the Diameter protocol; Protocol Details".
[206]	3GPP TS 29.658: "SIP Transfer of IP Multimedia Service Tariff Information".
[207]	3GPP TS 33.203 "3G security; Access security for IP-based services"
[208]	3GPP TS 33.210 "3G security; Network Domain Security (NDS); IP network layer security"
[209]	3GPP TS 33.310" Network Domain Security (NDS); Authentication Framework (AF) "
[210]	3GPP TS 24.292: "IP Multimedia (IM) Core Network (CN) subsystem Centralized Services (ICS); Stage 3".
[211]	3GPP TS 29.079: "Optimal Media Routeing within the IP Multimedia Subsystem; Stage 3".
[212]	3GPP TS 23.167: "IP Multimedia Subsystem (IMS) emergency sessions".
[213]	3GPP TS 23.203: "Policy and Charging Control architecture".
[214]	3GPP TS 29.214: "Policy and Charging Control over Rx reference point".
[215]	3GPP TS 29.328: "IP Multimedia (IM) Subsystem Sh Interface; Signalling flows and message contents".
[216]- [299]	Void.
[300]- [399]	Void.
[400]	Void.
[401]	IETF RFC 3588 (2003): "Diameter Base Protocol".
[402]	IETF RFC 4006: "Diameter Credit Control Application".
[403]	IETF RFC 2806: "URLs for Telephone Calls".
[404]	IETF RFC 3261: "SIP: Session Initiation Protocol".
[405]	IETF RFC 2486: "The Network Access Identifier".
[406]	RFC 3455 (January 2003): "Private Header (P-Header) Extensions to the Session Initiation Protocol (SIP) for the 3rd-Generation Partnership Project (3GPP)".
[407]	3GPP TS 23.237: " IP Multimedia Subsystem (IMS) Service Continuity; Stage 2".
[408]	3GPP TS 24.237: " IP Multimedia Subsystem (IMS) Service Continuity; Stage 3".

3 Definitions, symbols and abbreviations

3.1 Definitions

For the purposes of the present document, the following terms and definitions given in 3GPP TR 21.905 [50], 3GPP TS 32.240 [1], and the following apply:

billing: function whereby CDRs generated by the charging function are transformed into bills requiring payment.

Billing Domain: Part of the operator network, which is outside the core network that receives and processes charging information from the core network charging functions. It includes functions that can provide billing mediation and billing end applications.

CDR field Categories: the CDR fields are defined in the present document. They are divided into the following categories:

- Mandatory: field that shall be present in the CDR.
- Conditional: field that shall be present in a CDR if certain conditions are met.
- Operator Provisionable: Mandatory: A field that operators have provisioned to be included in the CDR for all conditions.
- Operator Provisionable: Conditional: A field that operators have provisioned to be included in the CDR if certain conditions are met.

charged party: user involved in a chargeable event that has to pay parts or the whole charges of the chargeable event, or a third party paying the charges caused by one or all users involved in the chargeable event, or a network operator.

charging: function whereby information related to a chargeable event is formatted and transferred in order to make it possible to determine usage for which the charged party may be billed.

Charging Data Record (CDR): record generated by a network element for the purpose of billing a subscriber for the provided service. It includes fields identifying the user, the session and the network elements as well as information on the network resources and services used to support a subscriber session. In the traditional circuit domain, CDR has been used to denote "Call Detail Record", which is subsumed by "Charging Data Record" hereafter.

charging function: entity inside the core network domain, subsystem or service that is involved in charging for that domain, subsystem or service.

offline charging: charging mechanism where charging information does not affect, in real-time, the service rendered

online charging: charging mechanism where charging information can affect, in real-time, the service rendered and therefore a direct interaction of the charging mechanism with session/service control is required

partial CDR: CDR that provides information on part of a subscriber session. A long session may be covered by several partial CDRs. Two formats are considered for Partial CDRs. One that contains all of the necessary fields; the second has a reduced format.

3.2 Symbols

For the purposes of the present document, the following symbols apply:

Bi Reference point for the CDR file transfer from the IMS CGF to the BD.

Ga Reference point for CDR transfer between a CDF and CGF.

Rf Offline Charging Reference Point between an IMS Network Entity or an AS and CDF Ro Online Charging Reference Point between an AS or MRFC and IMS-GWF and the OCS

3.3 Abbreviations

For the purposes of the present document, the following abbreviations apply:

ABNF Augmented Backus-Naur Form

ACA Accounting Answer
ACR Accounting Request
AS Application Server

ATCF Access Transfer Control Function

ATGW Access Transfer Gateway AVP Attribute Value Pair B2BUA Back-to-Back User Agent

BGCF Breakout Gateway Control Function

BS Billing System

CCA Credit Control Answer
CCF Charging Collection Function
CCR Credit Control Request
CDF Charging Data Function
CDIV Communication Diversion
CDR Charging Data Record
CGF Charging Gateway Function

CONF Conference

CPCF Content Provider Charging Function

CSCF Call Session Control Function (I-Interrogating; P-Proxy; and S-Serving)

EATF Emergency Access Transfer Function

ECF Event Charging Function

ECUR Event Charging with Unit Reservation IBCF Interconnect Border Control Function

IEC Immediate Event Charging
IMS IP Multimedia Subsystem
IMS-AGW IMS Access Media Gateway
IMS-ALG IMS - Application Level Gateway

IMS-GWF IMS Gateway Function IOI Inter Operator Identifier ISC IMS Service Control

MGCF Media Gateway Control Function

MMTel MultiMedia Telephony

MRFC Media Resource Function Controller NNI Network to Network Interface

MRFP Multimedia Resource Function Processor NetLoc Network provided Location information

OCS Online Charging System
OMR Optimal Media Routing

RTTI Real-time Transfer of Tariff Information
SCCF Subscriber Content Charging Function
SCUR Session Charging with Unit Reservation

SDP Session Description Protocol
SIP Session Initiation Protocol
TIP Terminating Identity Presentation
TIR Terminating Identity Restriction
TRF Transit and Roaming Function

TrGW Transition GateWay
UA User Agent
UE User Equipment
VCC Voice Call Continuity

VDN VCC Domain transfer Number

4 Architecture Considerations

4.1 High level IP Multimedia Subsystem (IMS) architecture

Figure 4.1 depicts the logical IMS architecture, as described in 3GPP TS 23.002 [103]

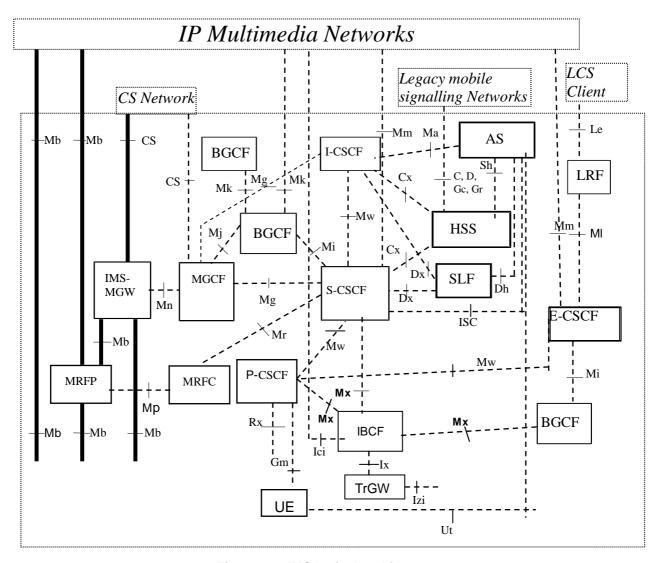


Figure 4.1: IMS logical architecture

4.2 IMS offline charging architecture

The architecture for IMS offline charging is described in the following figure. The Rf interface is described in clause 6.1.1 and Bi in clause 6.1.2.

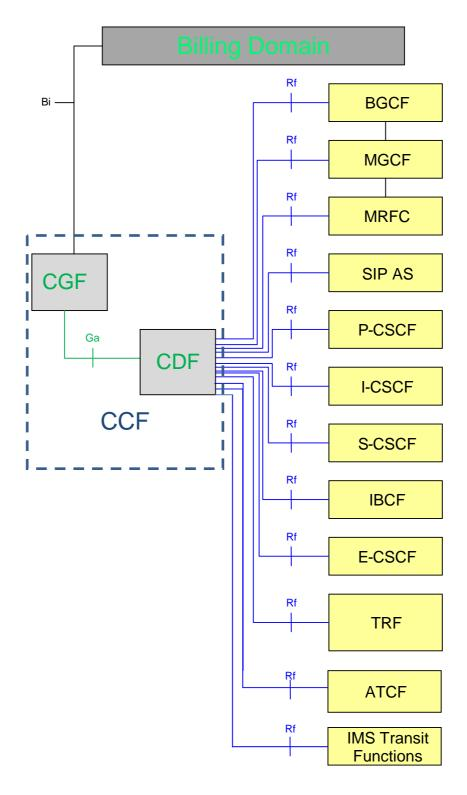


Figure 4.2: IMS offline charging architecture

4.3 IMS online charging architecture

The architecture for IMS online charging is described in the following figure. The Ro interface is described in clause 6.2 and ISC in TS 23.228 [201].

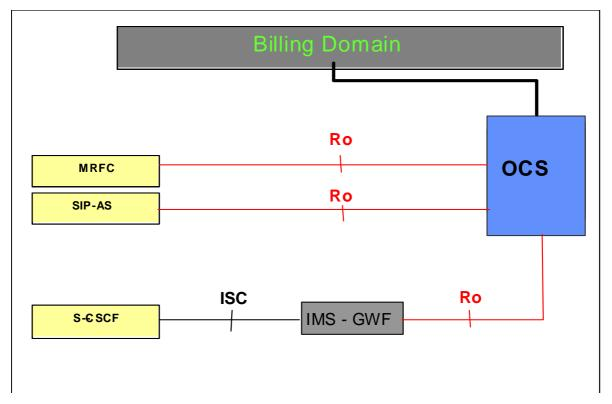


Figure 4.3: IMS online charging Architecture

5 Charging Principles

5.1 IMS Charging Principles

The IMS network elements shall maintain the integrity of all received or created charging-related information when forwarding the information to the offline and online charging systems, whatever the length of the value of any particular parameter is. For example, the IMS Charging Identifier (ICID) may be generated by one IMS network element (e.g. the P-CSCF) and forwarded to another IMS network element (e.g. the S-CSCF). Both may generate charging information and ensure that the data integrity is maintained, in order to make possible correlation based on the ICID.

5.1.1 IMS Charging applicability

The AS and MRFC are able to distinguish whether to apply offline or online charging, i.e. whether to send charging information over the Rf interface to the CDF or over the Ro interface to the OCS, which includes ECF and SCF as described in chapter 4.3 (or to use both). The decision of which interface to use is based on the information (CDF and/or OCS address) the AS/MRFC receives in the SIP signalling and the system configuration as provisioned by the operator. If the AS/MRFC only receive the CDF address and do not receive an OCS address then they use only the Rf interface. If only the OCS address was provided then they use only the Ro interface. In cases where both CDF and OCS addresses are provided it is possible to use both interfaces simultaneously.

However, operators may overrule the addresses received via the SIP signalling and use their own configured rules instead. Operators may configure locally on the AS/MRFC an OCS and/or CDF address. The choice of whether the IMS network elements use locally configured addresses or the addresses received by SIP signalling, and the decision on which interface(s) to use, is left for operator configuration.

All other IMS network elements (S-CSCF, P-CSCF, I-CSCF, BGCF, IBCF, and MGCF) apply offline charging via the Rf interface using the CDF address as received via SIP signalling or the locally configured CDF address in the IMS network element. The S-CSCF supports online charging using:

- the ISC interface, i.e. if the application server addressed over ISC is the IMS Gateway Function, or
- the Ro interface directly instead of the ISC, if the IMS Gateway Function is integrated within the S-CSCF.

The offline and online charging function addresses transferred in SIP signalling are encoded in the P-Charging-Function-Addresses as defined in TS 24.229 [204] and RFC 3455 [406]. The P-Charging-Function-Addresses header contains the following parameters: CCF (i.e. CDF) and ECF (i.e. OCS).

5.1.2 IMS Charging Correlation

5.1.2.1 Basic Principles for IMS Domain Correlation

The IMS charging correlation information is encoded in the SIP P-Charging-Vector header as defined in the following sub clauses. The P-Charging-Vector header contains the following parameters: ICID, access network charging identifier and IOI.

General correlation mechanisms are defined in TS 32.240 [1], and further details about the usage of P-Charging-Vector are defined in TS 24.229 [204], TS 24.292 [210], and RFC 3455 [406].

5.1.2.2 IMS Charging Identifier (ICID)

The IMS domain correlation is based on IMS Charging Identifier (ICID) shared between IMS network elements involved with the same session/transaction. With ICID it is possible to correlate session/transaction related charging

data generated in different IMS elements (i.e. x-CSCFs, ASs'). The ICID is included in all SIP methods, if the P-Charging-Vector header is present, and transferred through originating and terminating side nodes, except to UE.

The value of the ICID parameter is identical with the 'icid-value' parameter defined in TS 24.229 [204]. The 'icid-value' is a mandatory part of the P-Charging-Vector and coded as a text-based UTF-8 charset (as are all SIP messages). For further information regarding the composition and usage of the P-Charging-Vector refer to [204] and RFC 3455 [406].

The ICID value is globally unique across all 3GPP IMS networks for a time period of at least one month, implying that neither the node that generated this ICID nor any other IMS network element reuse this value before the uniqueness period expires. The one month minimum uniqueness period counts from the time of release of the ICID, i.e. the ICID value no longer being used. This can be achieved by using node specific information, e.g. high-granularity time information and / or topology / location information. The exact method how to achieve the uniqueness requirement is an implementation issue.

At each SIP session unrelated method, both initial and subsequent (e.g., REGISTER, NOTIFY, MESSAGE etc.), a new, session unrelated ICID is generated at the first IMS network element that processes the method. This ICID value is contained in the SIP request and response of that SIP transaction and must be valid for the duration of the transaction.

At each SIP session establishment a new, session specific ICID is generated at the first IMS network element that processes the session-initiating SIP INVITE message. Enhanced MSC server will generate an ICID for ICS and SRVCC originated calls as described in TS 24.229 [204]. This ICID is then used in all subsequent SIP messages for that session (e.g., 200 OK, (re-)INVITE, BYE etc.) until the session is terminated.

5.1.2.2A Related ICID

During the process of SRVCC access transfer, the Enhanced MSC server or the P-CSCF generates an ICID for the target access leg. For the purpose of charging correlation between the source access leg and the target access leg when the user is roaming the SCC AS and the ATCF includes the ICID used on the source access leg as the Related ICID for the target access leg as described in TS 24.229 [204]. This Related ICID is sent in the 1xx and 2xx responses to the initial INVITE as described in TS 24.237 [408].

5.1.2.3 Access network charging identifier

The access network charging identifier is the media flow level data shared among the IMS network elements for one side of the session (either the originating or terminating side). This information is used to correlate the access network charging data with the IMS charging data. The access network is identified by bearer specific correlation identifier, e.g. for Packet Switched Access (GGSN address and PDP context Identifier) or Fixed Broadband Access (Multimedia Charging Identifier). The access network charging identifier is populated in the P-Charging-Vector using the accessnetwork-charging-info parameter. For further information regarding the composition and usage of the access-network-charging-info parameter refer to TS 24.229[204] and RFC 3455 [406].

5.1.2.4 Inter Operator Identifier (IOI)

The IOI identifies originating, terminating and transit networks involved in a session/transaction. The IOI may be generated from each side of session/transaction to identify the home networks associated with each side. The original terminating operator identifiers.

For interconnection scenarios in multi operator environments where one or more transit operators are between the originating and terminating operator, a list of Transit IOI values may occur additionally to identify involved transit operators. Due to operator policy, a transit operator may also hide his identity by adding a void value. Addition and deletion of transit IOI values are operator configurable. For further information regarding the composition and usage of the parameters refer to TS 24.229[204], TS 24.292 [210], and IETF RFC 3455 [406].

NOTE: No transit networks are expected between the S-CSCF and a 3rd party application server triggered by the initial filter criteria in the S-CSCF.

5.1.2.5 Void

5.1.2.6 IMS visited network identifier

The IMS visited network identifier identifies the visited network involved in a session/transaction. The IMS visited network identifier is available in the SIP P-Visited-Network-ID header of the REGISTER and should be used for all charging events associated with the user.

5.1.3 SDP handling

SDP information on SIP can have two different meanings; SDP offer or SDP answer. This is captured in the charging information by a SDP-type parameter that indicates if the SDP Media Component is an SDP offer or SDP answer. SDP offers can be sent by either the calling or called party and the Media Initiator Flag identifies who sent the first SDP offer in a SDP negotiation. SDP can be negotiated more than once in an SIP INVITE or RE-INVITE dialog. Each occurrence of the List of SDP Media Components in the corresponding CDRs may include either SDP offer or SDP answer of the first negotiation. The SDP answer defines which media are used in the session, therefore it shall be recorded in case of successful session setup. Additionally the corresponding SDP offer may be recorded. In case of unsuccessful session setup the SDP offer may be recorded, if available.

When session re-negotiations occur, multiple occurrences of List of SDP Media Components may be used to include a series of SDP negotiations in which each occurrence holds an SDP offer or SDP answer as for the first SDP negotiation.

5.1.4 Trigger conditions

This chapter contains the details for trigger conditions listed in table 5.2.1.1 for Offline Charging messages (ACR) and 5.3.1.1 for Online Charging messages (CCR) triggered by SIP Methods or ISUP Messages for all IMS nodes except for MRFC and AS.

The I-CSCF and BGCF, which need not be present in the signalling path for subsequent requests after the first SIP INVITE, do not support session based charging using ACR [Start, Interim, and Stop]. In these (and only in these) IMS network elements, successful session set-up completion triggers ACR [Event]. Use of session based charging when the I-CSCF or the BGCF is call stateful is not described in this release.

The initial registration, user-initiated reregistration, and user-initiated de-registration chargeable events relate to SIP REGISTER to trigger ACR [Event]/CCRs, while network-initiated deregistration event relates to SIP NOTIFY to trigger ACR [Event]/CCRs provided that subscription to registration events has been applied (see TS 24.229 [204]).

If at the time when the SIP 200 OK is received only the SDP offer is available, the CTF may trigger ACR [Start] immediately (subsequent SIP ACK containing the SDP answer triggers ACR [Interim]) or may trigger ACR [Start] once the SIP ACK has been received. The precise behaviour shall depend on operator policy.

5.1.5 IMS support of real-time tariff transfer

The TS 29.658 [206] describes the Real-time Transfer of Tariff Information (RTTI) in SIP. The RTTI may be supported for the requested service (e.g. tariff information of a value added service residing in the called network or in a specific Application Server).

According to the procedures described in the TS 29.658 [206], tariff information may be included in the content body of the following SIP messages: 1xx provisional response or 200 OK at session setup, mid-dialog requests or responses. The following IMS network elements, IBCF, MGCF, S-CSCF and AS may pass tariff information and record the tariff information in the corresponding CDRs for IMS offline charging. For online charging, the AS and the IMS-GWF may send charging information related to the content body of RTTI message over Ro interface to the OCS.

The following security mechanisms shall be used for RTTI:

- IBCF shall accept RTTI information only from trusted IMS networks and filter out RTTI information from non trusted IMS networks.
- If RTTI information has to be sent over unsecure domain networks, the security of the domains interconnection shall rely on Network Domain Security specifications: TS 33.210 [208] and TS 33.310 [209].
- The S-CSCF responsible for the handling of RTTI messages shall follow the common IMS security specification TS 33.203 [207] to protect against malicious UE that try to bypass the P-CSCF.

5.1.6 Served user identification

Subscription Id is a field used in both online and offline charging information to identify the served user for the specific leg of an IMS session. A list of Subscription Id(s) shall contain the Private and/or Public user Id(s) for the served user.

In the case when the served user is obtained from the P-Header P-Served-User (can be available in P-CSCF, S-CSCF and AS) then it shall also be used as Subscription-Id in both online and offline charging.

5.1.7 Single Charging session from AS/ATCF acting as B2BUA

When a session-initiating SIP INVITE message is received by an AS/ATCF, this AS/ATCF, per application logic needs, acting as a B2BUA, may decide IMS Charging Identifier (ICID) for the outgoing dialog to be the same as received or different.

In case the same IMS Charging Identifier (ICID) is preserved between incoming and outgoing dialog by the AS/ATCF acting as a B2BUA, a single charging session for both dialogs can be created by this AS/ATCF. This option, refered-to as "OneChargingSession" in the different descriptions, is applicable per Operator configuration.

5.1.8 Charging support for Roaming Architecture for Voice over IMS with Local Breakout

The Roaming Architecture for Voice over IMS with Local Breakout is described in the TS 23.228 [201]. The corresponding Charging principles are defined in the TS 32.240 [1]. In the present document, charging support for the Transit and Roaming Function (TRF) requisite for Roaming Architecture for Voice over IMS with Local Breakout is rendered by presuming collocation or standalone.

Figure 5.1.7 shows an example for possible signalling and media flows in a Roaming Architecture for Voice over IMS with Local Breakout.

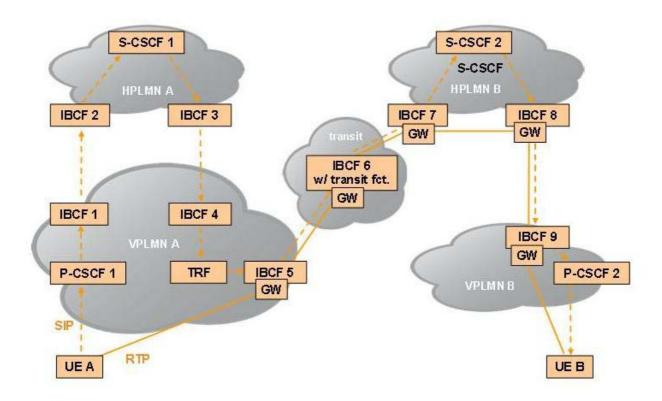


Figure 5.1.7: Signalling and media flows in a Roaming Architecture for Voice over IMS with Local Breakout (Example)

5.1.9 Charging support for Network provided Location information

The Network provided Location information (NetLoc) is described in the TS 23.228 [201] and for emergency service request using PCC-based solutions for the UE location in mobile networks in TS 23.167 [212]. In some scenarios, an AS can also detect emergency service and obtain the UE location using HSS-based solutions in TS 23.167 [212].

Based on operator policies and the availability of the user location information and/or UE Time Zone from the access network, the solution ensures that relevant SIP messages contain the correct or up to date information about the user location information, and/or UE Time Zone provided by the access network and currently used by the UE.

For the 3GPP access networks, the P-CSCF can retrieve user location information and/or UE Time Zone related to the access network currently used by the UE using PCC mechanisms, as specified in TS 23.203 [213] and TS 29.214 [214] In some scenarios, an AS can also obtain location information using HSS-based solutions in TS 29.328 [215].

For fixed networks, the P-CSCF is aware of the network provided location information through signalling with the NASS.

As specified in TS 24.229 [204], clause 7.2A.4.3, the network provided location information is transported in the SIP P-Access-Network-Info header with an "np" parameter and indicates details of where the UE is currently located (i.e., SAI, TAI, RAI, CGI, ECGI or access-specific user location information) as defined in TS 23.228 [214].

In the defined CDRs, the network provided location information for 3GPP accesses is directly available in the User Location Info field. For non-3GPP accesses, the network provided location information should be available in the Access Network Information field..

5.1.9a Charging support for IMS transit scenarios

The IMS transit network scenarios are described in the TS 23.228 [201] and may require additional functionalities provided by the IMS transit functions. When residing in a stand-alone entity, the IMS Transit Functions may apply offline charging. Applicable fields for the IMS transit functions are in table 6.3.2.1.

5.1.10 Charging support for TRF

In order to support traffic for the Roaming Architecture for Voice over IMS with Local Breakout, IMS Transit Functions are enhanced with additional routeing functionality, both combined in a Transit and Roaming Function (TRF) and defined in TS 23.228 [201]. Depending on the transit operator configuration, these functions might reside in a stand-alone entity or be collocated with an existing IMS Network Element.

When residing in a stand-alone entity, the TRF may apply offline charging.

When collocated with an existing IMS Network Element, charging information for the TRF is combined with charging information of the corresponding IMS Network Element. Applicable fields are in table 6.3.2.1.

5.2 IMS Offline Charging Principles

5.2.1 Basic Principles

The offline charging functionality is based on the IMS network nodes reporting accounting information upon reception of various SIP methods or ISUP messages, as most of the accounting relevant information is contained in these messages. This reporting is achieved by sending Diameter *Accounting Requests* (ACR) [Start, Interim, Stop and Event] from the IMS network elements to the CDF.

The Diameter client uses ACR Start, Interim and Stop in procedures related to successful SIP sessions. It uses ACR Events for unsuccessful SIP sessions and for session unrelated procedures. Further details are specified in the tables below and in clause 5.2.2.

It is operator configurable in the nodes for which SIP method or ISUP messages an *Accounting Request* is sent. Table 5.2.1.1 describes all possible ACRs that might be sent from a P-CSCF, I-CSCF, S-CSCF, IBCF, MGCF or BGCF. A list of node specific ACRs, along with the AVPs to be included are detailed in TS 32.299 [50].

The ACRs to be sent from a MRFC are described in table 5.2.1.2.

It is configurable for the operators to enable or disable the generation of an ACR message by the IMS node in response to a particular "Triggering SIP Method /ISUP Message".

Table 5.2.1.1: Accounting Request Messages Triggered by SIP Methods or ISUP Messages for all IMS nodes except for MRFC and AS

Diameter Message	Triggering SIP Method /ISUP Message
ACR [Start]	SIP 200 OK acknowledging an initial SIP INVITE
	SIP ACK acknowledging an initial SIP INVITE
	ISUP:ANM (applicable for the MGCF)
ACR [Interim]	SIP 200 OK acknowledging a SIP
	RE-INVITE or SIP UPDATE [e.g. change in media components]
	SIP ACK acknowledging an initial SIP INVITE or a SIP RE-INVITE
	Expiration of AVP [Acct-Interim-Interval]
	SIP 1xx provisional response, mid-dialog requests, mid-dialog responses and SIP INFO embedding RTTI XML body (applicable for the S-CSCF and IBCF). ISUP charging ASE (applicable for the MGCF).
	SIP Response (4xx, 5xx or 6xx), indicating an unsuccessful SIP RE-INVITE or SIP UPDATE
ACR [Stop]	SIP BYE message (both normal and abnormal session termination cases)
	ISUP:REL (applicable for the MGCF)
ACR [Event]	SIP 200 OK acknowledging non-session related SIP messages, which are:
	SIP NOTIFY
	SIP MESSAGE
	SIP REGISTER
	SIP SUBSCRIBE
	SIP PUBLISH
	SIP 200 OK acknowledging an initial SIP INVITE
	SIP 202 Accepted acknowledging a SIP REFER or any other method
	SIP Final Response 2xx (except SIP 200 OK)
	SIP Final/Redirection Response 3xx
	SIP Final Response (4xx, 5xx or 6xx), indicating an unsuccessful SIP session set-up
	SIP Final Response (4xx, 5xx or 6xx), indicating an unsuccessful session-unrelated procedure
	SIP CANCEL, indicating abortion of a SIP session set-up
	I-CSCF completing a Cx Query that was issued in response to a SIP INVITE

Table 5.2.1.2: Accounting Request Messages Triggered by SIP Methods for the MRFC

Diameter	Triggering SIP Method
Message	
ACR [Start]	SIP 200 OK acknowledging an SIP INVITE for initiating a multimedia ad hoc conferencing session
ACR [Interim]	SIP ACK acknowledging a SIP INVITE to connect an UE to the conferencing session
	SIP REINVITE (see Note 1)
	SIP BYE (see Note 2)
	Expiration of AVP [Acct-Interim-Interval]
ACR [Stop]	SIP BYE message (see Note 3)
	SIP CANCEL (see Note 3)
	SIP Final Response with error codes 4xx, 5xx or 6xx indicating termination of an ongoing session
	(see Note 3)
NOTE 1: This trigger only applies to a user joining an ongoing conferencing session	
	er only applies to a user leaving an ongoing conferencing session
NOTE 3: This trigg	er only applies if this causes the ongoing conferencing session to terminate

5.2.2 Diameter Message Flows and Types

The flows described in the present document specify the charging communications between IMS entities and the charging functions for different charging scenarios. The SIP messages and Diameter transactions associated with these charging scenarios are shown primarily for general information and to illustrate the charging triggers. They are not intended to be exhaustive of all the SIP message flows discussed in TS 24.228 [200] and they depend on the Diameter Accounting Requests triggers configured by the operator.

5.2.2.1 Message Flows - Successful Cases and Scenarios

5.2.2.1.1 Session Establishment - Mobile Origination

The following figure shows the Diameter transactions that are required between CSCF and CDF during session establishment originated by a UE.

Scenario 1: Successful Session Establishment

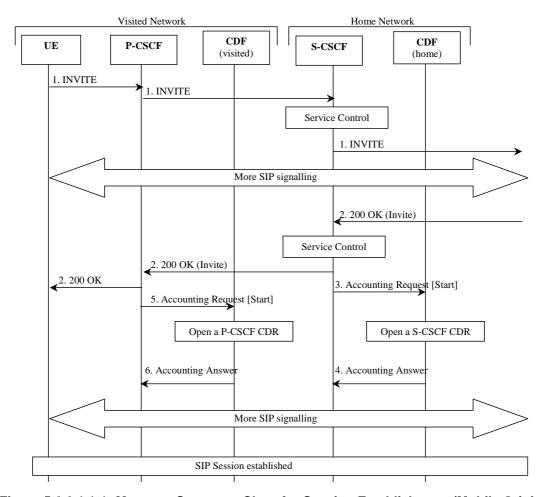


Figure 5.2.2.1.1-1: Message Sequence Chart for Session Establishment (Mobile Origination)

- 1. The session is initiated.
- 2. The destination party answers and a final response are received.
- 3. Upon reception of the final response, the S-CSCF sends an *Accounting-Request* with *Accounting-Record-Type* indicating START_RECORD to record start of a user session and start of a media component in the S-CSCF CDR.
- 4. The CDF acknowledges the reception of the data and opens an S-CSCF CDR.
- 5. Same as 3, but for P-CSCF.
- 6. Same as 4, but creating a P-CSCF CDR.

Scenario 2: Successful Session Establishment with late SDP Answer (SIP 200 OK triggering ACR)

The following figure shows the Diameter transactions that are required between CSCF and CDF during session establishment originated by a UE.

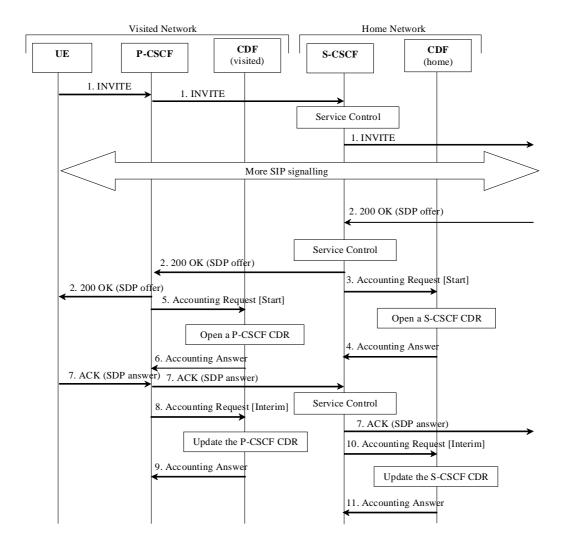


Figure 5.2.2.1.1-2: Message Sequence Chart for Session Establishment (SIP 200 OK triggering ACR) - Mobile Origination

- 1. The session is initiated.
- 2. The destination party answers and a response are received.
- 3. Upon reception of the SIP 200 OK, the S-CSCF sends an *Accounting-Request* with *Accounting-Record-Type* indicating START_RECORD to record start of a user session and start of a media component in the S-CSCF CDR.
- 4. The CDF acknowledges the reception of the data and opens an S-CSCF CDR.
- 5. Same as 3, but for P-CSCF.
- 6. Same as 4, but creating a P-CSCF CDR.
- 7. 11. These steps are identical to steps 3. -7. of scenario 2 described in clause 5.2.2.1.3.

Scenario 3: Successful Session Establishment with late SDP Answer (SIP ACK triggering ACR)

The following figure shows the Diameter transactions that are required between CSCF and CDF during session establishment originated by a UE.

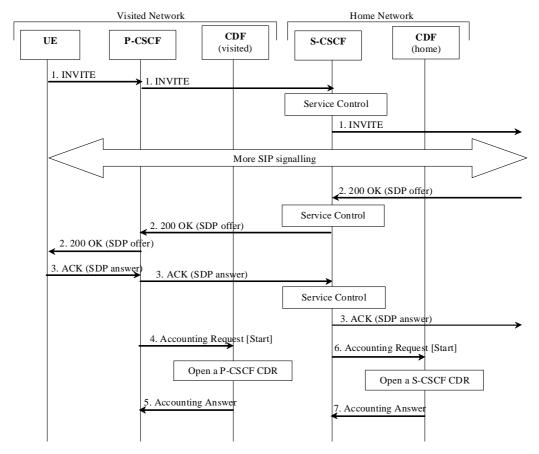


Figure 5.2.2.1.1-3: Message Sequence Chart for Session Establishment (SIP ACK triggering ACR) - Mobile Origination

- 1. The session is initiated.
- 2. The destination party answers and a final response are received. If the final response includes a SDP offer only, then the CSCF shall wait for the SIP ACK.
- 3. The SIP ACK including the SDP answer is received.
- 4. Upon reception of the SIP ACK, the P-CSCF sends an *Accounting-Request* with *Accounting-Record-Type* indicating START_RECORD to record start of a user session and start of a media component in the P-CSCF CDR.
- 5. The CDF acknowledges the reception of the data and opens an P-CSCF CDR.
- 6. Same as 4, but for S-CSCF.
- 7. Same as 5, but creating a S-CSCF CDR.

5.2.2.1.2 Session Establishment - Mobile Termination

The following figure shows the Diameter transactions that are required between CSCF and CDF during a session establishment that is terminated to a mobile. The I-CSCF is only involved in the INVITE transaction.

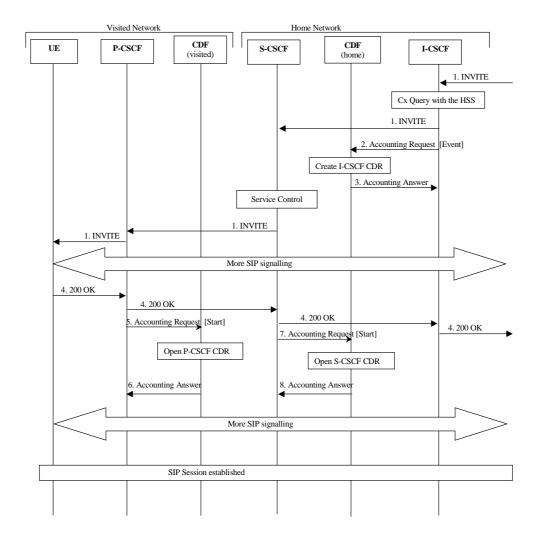


Figure 5.2.2.1.2-1: Message Sequence Chart for Session Establishment (Mobile Termination)

- 1. The session is initiated.
- 2. Upon completing a Cx query the I-CSCF sends an *Accounting Request* with the *Accounting-Record-Type* set to EVENT.
- 3. The CDF acknowledges the data received and creates an I-CSCF CDR.
- 4. The destination party answers and a final response are sent.
- 5. 8. These steps are identical to the corresponding steps described in clause 5.2.2.1.1.

5.2.2.1.3 Mid-Session Procedures

The following figure shows the Diameter transactions that are required between CSCF and CDF when a UE generates a SIP (Re-)INVITE or SIP UPDATE in mid-session, e.g. in order to modify media component(s), or when the hold and resume procedure is executed.

Scenario 1: Mid-Session Procedures

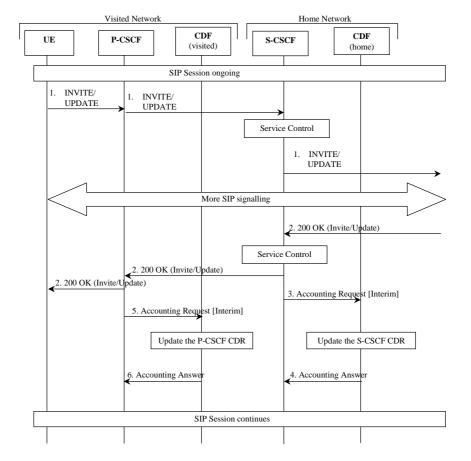


Figure 5.2.2.1.3-1: Message Sequence Chart for Media Modification

- 1. Modified media information is received from the subscriber.
- 2. The destination party acknowledges the media modification.
- 3. At modification of a media, the S-CSCF sends *Accounting-Request* with *Accounting-Record-Type* indicating INTERIM_RECORD to record modification of a media component in the S-CSCF CDR.
- 4. The CDF acknowledges the reception of the data and updates the S-CSCF CDR.
- 5. Same as 3, but for P-CSCF.
- 6. Same as 4, updating the P-CSCF CDR.

Scenario 2: Mid-Session Procedures with Late SDP Answer (SIP ACK triggering ACR)

The following figure shows the Diameter transactions that are required between CSCF and CDF when a UE generates a SIP (Re-)INVITE or SIP UPDATE in mid-session, e.g. in order to modify media component(s), or when the hold and resume procedure is executed.

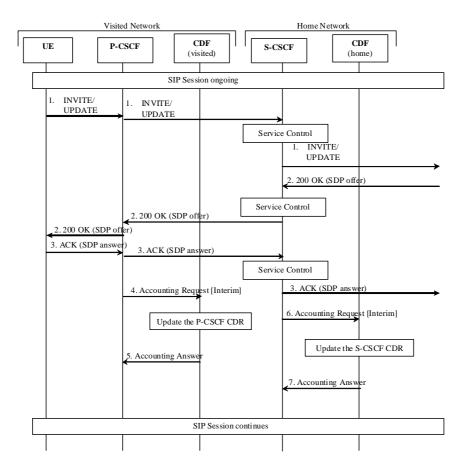


Figure 5.2.2.1.3-2: Message Sequence Chart for Media Modification (SIP ACK triggering ACR)

- 1. The UE generates a SIP Re-INVITE or SIP UPDATE in mid-session.
- 2. The destination party replies with a response including a SDP offer. If the final response includes a SDP offer only, then the CSCF shall wait for the SIP ACK.
- 3. The SIP ACK including the SDP answer is received.
- 4. At modification of a media, the P-CSCF sends *Accounting-Request* with *Accounting-Record-Type* indicating INTERIM_RECORD to record modification of a media component in the P-CSCF CDR.
- 5. The CDF acknowledges the reception of the data and updates the P-CSCF CDR.
- 6. Same as 4, but for S-CSCF.
- 7. Same as 5, updating the S-CSCF CDR.

5.2.2.1.4 Session Release - Mobile Initiated

The following figure shows the Diameter transactions that are required between CSCF and CDF for a session release that is initiated by the UE.

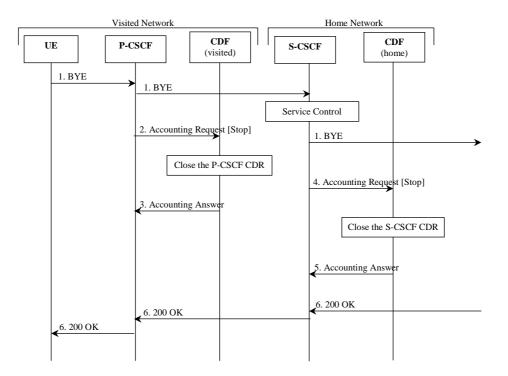


Figure 5.2.2.1.4-1: Message Sequence Chart for Session Release

- 1. The session is released.
- 2. At session termination the P-CSCF sends *Accounting-Request* with *Accounting-Record-Type* indicating STOP_RECORD to record stop of a session and stop of a media component in the P-CSCF CDR.
- 3. The CDF acknowledges the reception of the data and closes the P-CSCF CDR.
- 4. Same as 2, but for S-CSCF.
- 5. Same as 3, closing the S-CSCF CDR.
- 6. The release is acknowledged.

5.2.2.1.5 Session-Unrelated Procedures

The following figure shows the Diameter transactions that are required between CSCF and CDF for session-unrelated IMS procedures, i.e. those that relate to the Diameter ACR [Event], as listed in Table 5.2.1.1.

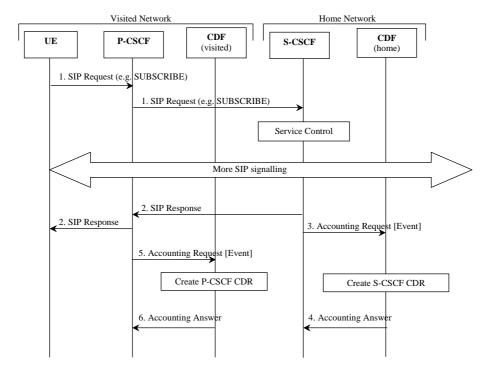


Figure 5.2.2.1.5-1: Message Sequence Chart for Session-Unrelated Procedure

- 1. The P-CSCF receives a "SIP Request" (e.g. SUBSCRIBE) from the subscriber.
- 2. The "SIP Request" is acknowledged by the "SIP Response" as follows:
 - in the successful case, a 200 OK message is returned;
 - in case of failure an appropriate SIP error message is returned.

Depending on the used SIP method, there might be additional signalling between steps 1 and 2.

- 3. After the completion of the procedure, the S-CSCF sends *Accounting-Request* with *Accounting-Record-Type* indicating EVENT_RECORD to record transaction specific information in the S-CSCF CDR.
- 4. The CDF acknowledges the reception of the data and produces an S-CSCF CDR.
- 5. Same as 3, but for P-CSCF.
- 6. Same as 4, creating a P-CSCF CDR.

5.2.2.1.6 Session Establishment - PSTN Initiated

The following figure shows the Diameter transactions that are required between MGCF and CDF during session establishment initiated from the PSTN side.

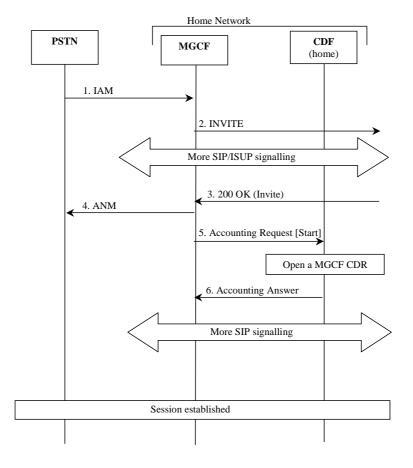


Figure 5.2.2.1.6-1: Message Sequence Chart for Session Establishment (PSTN Initiated)

- 1. The session is originated from the PSTN.
- 2. The session setup is triggered in the IMS.
- 3. The destination party answers and a final response are received.
- 4. MGCF forwards an answer message to the PSTN.
- 5. Upon reception of the final response, the MGCF sends an *Accounting-Request* with *Accounting-Record-Type* indicating START_RECORD to record start of a user session and start of a media component in the MGCF CDR.
- 6. The CDF acknowledges the reception of the data and opens a MGCF CDR.

5.2.2.1.7 Session Establishment - IMS Initiated

The following figure shows the Diameter transactions that are required between BGCF, MGCF and CDF during session establishment initiated from the IMS side.

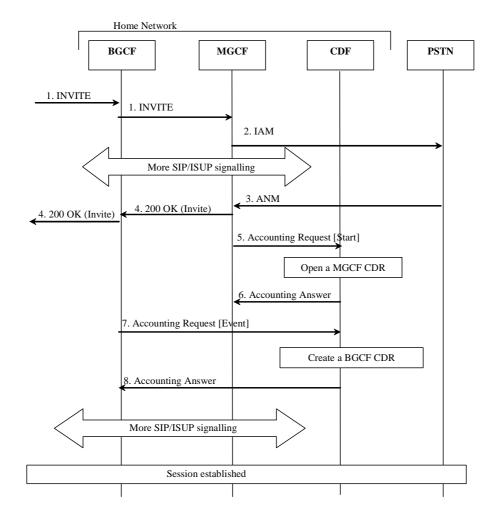


Figure 5.2.2.1.7-1: Message Sequence Chart for Session Establishment (IMS Initiated)

- 1. The session is originated from the IMS.
- 2. A session towards PSTN is established.
- 3. The destination party answers and an answer message are received.
- 4. A final response message is sent to the session originator.
- 5. Upon reception of the answer message, the MGCF sends an *Accounting-Request* with *Accounting-Record-Type* indicating START_RECORD to record start of a user session and start of a media component in the MGCF CDR.
- 6. The CDF acknowledges the reception of the data and opens a MGCF CDR.
- 7. Upon reception of the 200 OK message, the BGCF sends an *Accounting-Request* with *Accounting-Record-Type* indicating EVENT_RECORD to record start of a user session and start of a media component in the BGCF CDR.
- 8. The CDF acknowledges the reception of the data and creates a BGCF CDR.

5.2.2.1.8 Session Release - PSTN Initiated

The following figure shows the Diameter transactions that are required between MGCF and CDF during a PSTN initiated session release.

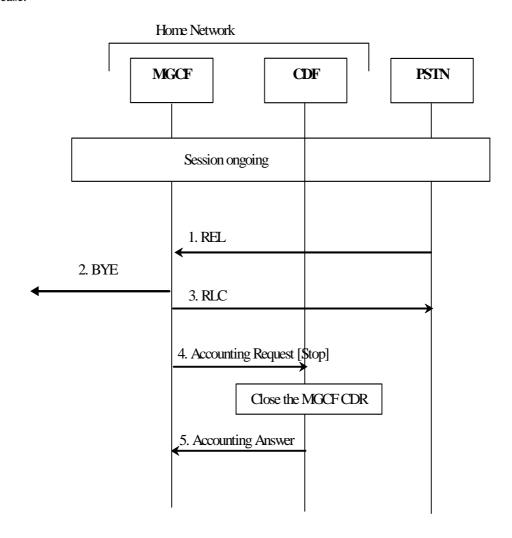


Figure 5.2.2.1.8-1: Message Sequence Chart for Session Release (PSTN initiated)

- 1. The session release is initiated from PSTN.
- 2. Session release continues within IMS.
- 3. The reception of the release message is acknowledged.
- 4. Upon reception of the release message, the MGCF sends an *Accounting-Request* with *Accounting-Record-Type* indicating STOP_RECORD to record stop of a session in the MGCF CDR.
- 5. The CDF acknowledges the reception of the data and closes the MGCF CDR.

5.2.2.1.9 Session Release - IMS Initiated

The following figure shows the Diameter transactions that are required between MGCF and CDF during a IMS initiated session release.

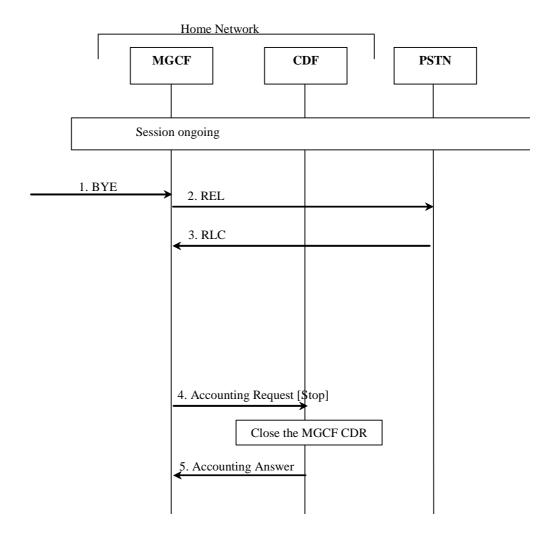


Figure 5.2.2.1.9-1: Message Sequence Chart for Session Release (IMS initiated)

- 1. The session release is initiated from the IMS side.
- 2. A release message is sent towards PSTN.
- 3. The acknowledgement of the release message is received from PSTN.
- 4. Upon reception of the BYE message the MGCF sends an *Accounting Request* with *Accounting Record Type* indicating STOP_RECORD to record stop of a session in the MGCF CDR.
- 5. The CDF acknowledges the reception of the data and closes the MGCF CDR.

5.2.2.1.10 Multi-Party Call

The following figure shows the establishment of an ad hoc conference (multiparty call). An AS (acting as B2BUA) performs third party call control with the MRFC, where the S-CSCF is in the signalling path. The Application Server that is in control of the ad hoc conference is aware of the MRFC capabilities. Note that only accounting information sent from the MRFC is shown in detail in the figure. The SIP messages are for illustrative purpose only.

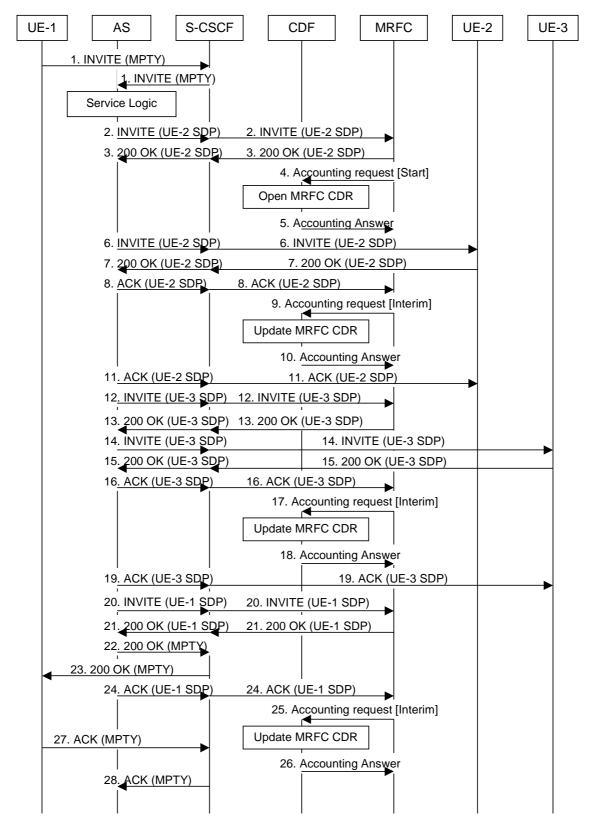


Figure 5.2.2.1.10-1: Message Sequence Chart for Multi-Party Call Establishment in MRFC

- 1. Sessions exist between UE-1 and UE-2, and between UE-1 and UE-3. A request is received from UE-1 for putting all parties together to a multi-party call.
- 2. 3. Request and acknowledgement to initiate multi-party call. MRFC assigns a conference-ID that is used by the AS in subsequent interactions with the MRFC in INVITE messages connecting other endpoints (see TS 23.228 [201]). Path establishment between AS and MRFC for UE-2.
- 4. At start of session establishment the MRFC sends an *Accounting-Request* with *Accounting-Record-Type* indicating START_RECORD to record start of multi-party call in the MRFC CDR
- 5. The CDF acknowledges the reception of the data and creates the MRFC CDR. 'Calling Party Address', 'Service Request Time Stamp', 'Service ID' (holding the conference-ID) etc. are included in the MRFC CDR
- 6 7. Path establishment between UE-2 and AS. Same ICID is used as for the path between AS and MRFC for UE-2 (step 2. 3.).
- 8 Acknowledgement of path between AS and MRFC for UE-2.
- 9. The MRFC may send an *Accounting-Request* with *Accounting-Record-Type* indicating INTERIM_RECORD to report that UE-2 has been connected to the multi-party call.
- 10. The CDF acknowledges the reception of the data and includes UE-2 in the field 'Application Provided Called Parties' of the MRFC CDR.
- 11. Acknowledgement of path between AS and UE-2. Now a path between UE-2 and MRFP via AS is established.
- 12 –13.. Request and acknowledgement to establish path between AS and MRFC for UE-3.
- 14. -15. Path establishment between UE-3 and AS. Same ICID is used as for the path between AS and MRFC for UE-3 (step 12. 13.).
- 16. Acknowledgement of path between AS and MRFC for UE-3.
- 17. The MRFC may send an *Accounting-Request* with *Accounting-Record-Type* indicating INTERIM_RECORD to report that UE-3 has been connected to the multi-party call.
- 18. The CDF acknowledges the reception of the data and includes UE-3 in a new field 'Application Provided Called Parties' of the MRFC CDR.
- 19. Acknowledgement of path between AS and UE-3.
- 20 21. Request and acknowledgement to establish path between AS and MRFC for UE-1. Same ICID is used as for the path between UE-1 and AS (step 1.).
- 22 23. Request for multi-party conference with UE-2 and UE-3 is acknowledged to UE 1. Implicit acknowledgement of path UE-1 to AS.
- 24. Acknowledgement of path between AS and MRFC for UE-1.
- 25. The MRFC may send an *Accounting-Request* with *Accounting-Record-Type* indicating INTERIM RECORD to report that UE-1 has been connected to the multi-party call.
- 26. The CDF acknowledges the reception of the data and includes the field 'Service Delivery Start Time Stamp' into the MRFC CDR.
- 27 –28. UE-1 acknowledges the multi-party call session establishment.

NOTE: It is in the responsibility of the AS to terminate the sessions existing at the beginning of the multi-party call establishment between UE-1 and UE-2 and between UE-1 and UE-3 (see step 1.) in case of successful multi-party call establishment. This is not shown in the diagram above.

5.2.2.1.11 AS Related Procedures - AS Acting as a Redirect Server

Application servers may support a multitude of services which are not specified in 3GPP standards. Therefore it is not possible to standardise charging flows and procedures for those services. However, for all such services, the AS may apply either Event Charging, where ACR [Event] messages are generated, or Session Charging, using ACR [Start, Stop and Interim]. The following clauses depict one example for each of the two scenarios. The first procedure, AS acting as a Redirect Server, depicts the "event" case, while the second procedure, AS acting as a Voice Mail Server, depicts the "session" case.

The following figure shows the case where an Application Server acts as a Redirect Server. In the figure below, UE-1 sets up a session towards UE-2 but due to Call Forwarding functionality located in the AS, a new number (to UE-3) is returned to UE-1. Finally UE-1 sets up the session towards UE-3.

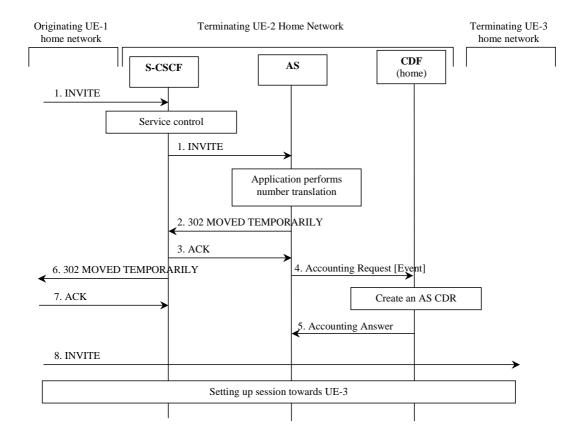


Figure 5.2.2.1.11-1: Message Sequence Chart for AS Acting as a Redirect Server

- 1. Sessions initiated by UE-1 towards UE-2.
- 2. 3. Response indicating that session should be redirected towards another number (UE-3).
- 4. After successful service execution, the AS sends *Accounting-Request* with *Accounting-Record-Type* indicating EVENT_RECORD to record service specific information in the AS CDR.
- 5. The CDF acknowledges the reception of the data and creates the AS CDR.
- 6-7. Response indicating that session should be redirected towards another number (UE-3).
- 8. Session is initiated by UE-1 towards UE-3.

5.2.2.1.12 AS Related Procedures - AS Acting as a Voice Mail Server

The following figure shows the case where an Application Server acts as a Voice Mail Server. S-CSCF invokes the AS acting as Voice Mail Server according to procedure as defined in TS 23.218 [203].

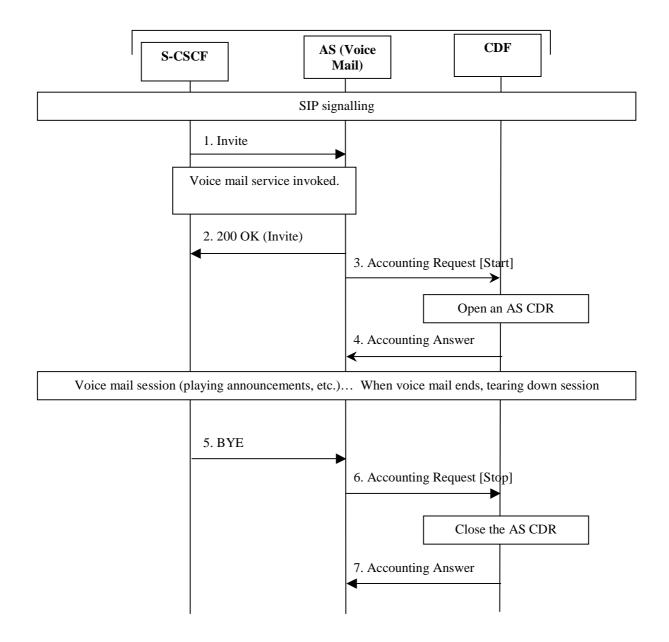


Figure 5.2.2.1.12-1: Message Sequence Chart for AS Acting as a Mail Server

- 1. AS receives the INVITE from the S-CSCF.
- 2. AS acknowledges the initiated Voice Mail session by issuing a 200 OK in response to the INVITE.
- 3. AS sends *Accounting-Request* with *Accounting-Record-Type* indicating START_RECORD to record start of a voice mail session.
- 4. The CDF acknowledges the reception of the *Accounting-Request* with *Accounting-Record-Type* indicating START_RECORD and opens a AS CDR.
- 5. Voice mail session release is initiated.
- 6. Upon reception of release message AS sends an *Accounting-Request* with *Accounting-Record-Type* indicating STOP_RECORD to record stop of a session in the AS CDR.
- 7. The CDF acknowledges the reception of the data and closes the AS CDR.

5.2.2.1.13 AS Related Procedures - AS Acting as a SCC AS

The charging requirements for IMS service continuity are specified in TS 23.237 [407].

Alternative "OneChargingSession" option is also reflected in the different flows description, i.e a single charging session from SCC AS.

5.2.2.1.13.1 UE originating call (PS only or CS only)

In this flow, Call-ID #1 is for access leg and Call-ID #2 is for remote leg.

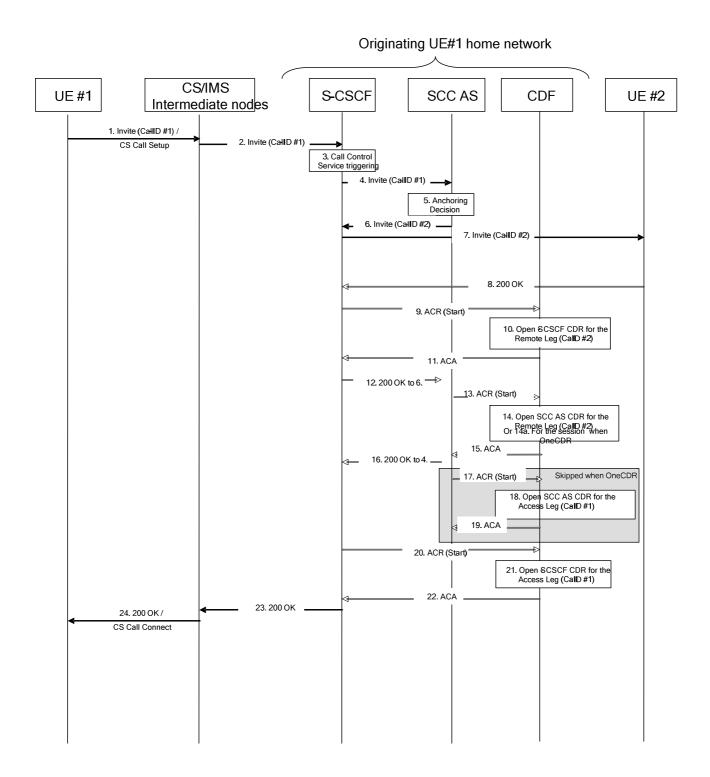


Figure 5.2.2.1.13.1-1: Message Sequence Chart UE originating call

- 1. The SCC session is initiated (an INVITE for IMS, a Call Setup for CS).
- 2. After processing at CS/PS intermediate nodes, the resulting INVITE is sent to the S-CSCF
- 3. The S-CSCF validates the service profile, and invokes any appropriate service logic required for this user.
- 4. The S-CSCF forwards the INVITE request message to the SCC AS, according to the service origination logic defined by initial Filter Criteria (iFC) in the subscriber profile of the HSS.
- 5. The SCC call is anchored at the SCC AS in the home IMS Domain upon reception of the SIP Invite (Call-ID# 1).

- 6-7. The S-CSCF forwards the INVITE request message to the terminating network (Call-ID #2).
- 8. The response 200 OK is transmitted to the S-CSCF in the Originating network.
- 9. Upon reception of the final response, the S-CSCF in the originating network sends an *Accounting-Request* with *Accounting-Record-Type* indicating START_RECORD to record SCC call routing and start of a user session/media component in the S-CSCF CDR.
- 10-11. The CDF from the Originating network opens a S-CSCF CDR related to the Remote leg and acknowledges the reception of the data.
- 12. Same as 8 but for SCC AS (Remote leg)
- 13. Same as 9 but for the SCC AS (Remote leg)
- 14-15. Same as 10-11 but opening a SCC AS CDR related to the Remote leg
- 13-14a-15 Alternatively, when "OneChargingSession", the SCC AS sends an *Accounting-Request* with *Accounting-Record-Type* indicating START_RECORD to record SCC call routing and start of a user session/media components in the SCC AS CDR for the IMS session (ICID) with access leg and remote leg. The CDF opens a SCC AS CDR related to the IMS session, and acknowledges the reception of the data.
- 16. Same as 8 but for S-CSCF AS (Access leg)
- 17. Same as 9 but for the SCC AS (Access leg).
- 18-19. Same as 10-11 but opening a SCC AS CDR (Access leg).
 - .Steps 17 to 19 are not applicable for the "OneChargingSession" option.
- 20. Same as 9 but for the S-CSCF (Access leg)
- 21-22. Same as 10-11 but opening a S-CSCF CDR (Access leg)
- 23. The final response to SIP Invite (Call ID #1) is transmitted.
- 24. The session is set up with CS or PS media.

For IMS Emergency session over PS, the same flow applies in the UE serving Network, between the E-CSCF (instead of S-CSCF) and the EATF (Emergency Access Transfer Function, instead of SCC AS), with E-CSCF and EATF CDRs opened for access and remote legs.

EATF (acting as a B2BUA) performs third party call control and is considered as an AS for the charging description.

5.2.2.1.13.2 UE originating call (PS and CS combined origination)

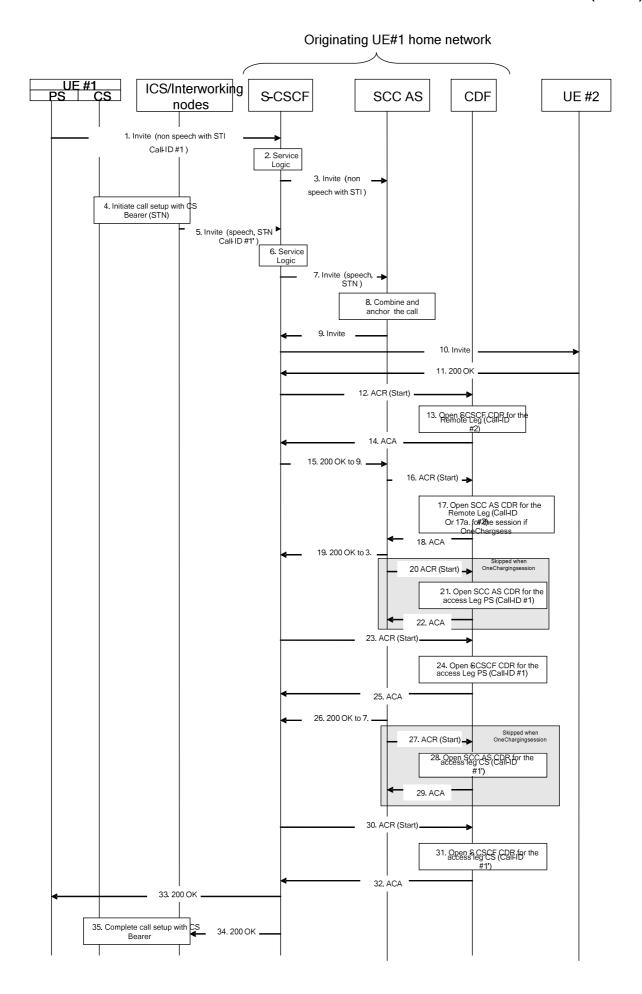


Figure 5.2.2.1.13.2-1: Message Sequence Chart UE originating call

- 1. UE-1 wants to initiate a multimedia session with UE-2 with speech components carried on CS bearers and non-speech components carried on PS bearers. Therefore the multimedia session is split into two parts, each one corresponding to a separate access leg. UE-1 initiates the establishment of the first access leg by sending an INVITE request with non-speech media components. The INVITE contains STI information indicating that a second access leg (with the speech component) will be originated from the CS domain.
- 2. The S-CSCF executes any service logic as appropriate.
- 3. The S-CSCF sends the INVITE to the SCC AS. The SCC AS identifies that this access leg has to be correlated to a subsequent access leg based on the STI information in the INVITE.
- 4. UE-1 request to set up call with CS bearer. The called party number is set to an identifier such as a PSI DN, which is used to indicate to the SCC AS that this access leg is to be combined with a PS leg. The DN is either statically configured on the UE or assigned to the UE by the network upon IMS Registration.
- 5. After processing at ICS/Interworking nodes, the resulting INVITE is sent to the S-CSCF.
- 6. The S-CSCF executes any service logic as appropriate.
- 7. The S-CSCF sends the INVITE to the SCC AS. The SCC AS identifies that this CS leg has to be correlated to a PS leg based on the iFC in the INVITE.
- 8. After the SCC AS receives both the INVITE requests in step 3 and in step 7, the SCC AS identifies that they are part of the same multimedia session and combines the two access legs of the session by checking the caller's identity and anchor the combined session.
- 9-10. The SCC AS sends INVITE to the remote end point for combined session establishment.
- 11. The 200 OK response is transmitted to the S-CSCF in the Originating network.
- 12. Upon reception of the final response, the S-CSCF in the originating network sends an *Accounting-Request* with *Accounting-Record-Type* indicating START_RECORD to record SCC call routing and start of a user session/media component in the S-CSCF CDR.
- 13-14. The CDF from the Originating network opens an S-CSCF CDR related to the Remote leg and acknowledges the reception of the data.
- 15. Same as 11 but for SCC AS (Remote leg)
- 16. Same as 12 but for the SCC AS (Remote leg)
- 17-18. Same as 13-14 but opening a SCC AS CDR related to the Remote leg
- 16-17a-18 Alternatively, when "OneChargingSession", the SCC AS sends an *Accounting-Request* with *Accounting-Record-Type* indicating START_RECORD to record start of the SCC AS CDR for the IMS session (ICID) with the CS access leg, PS access leg and the Remote leg. The CDF opens a SCC AS CDR related to the IMS session, and acknowledges the reception of the data.
- 19. Same as 11 but for S-CSCF (Access leg)
- 20. Same as 12 but for the SCC AS (Access leg)
- 21-22. Same as 13-14 but opening a SCC AS CDR for the PS access leg.
 - Steps 20 to 22 are not applicable for the "OneChargingSession" option.
- 23. Same as 12 but for the S-CSCF (Access leg)
- 24-25. Same as 13-14 but opening a S-CSCF CDR for the PS access leg.
- 26. Same as 11 but for S-CSCF AS (Access leg).
- 27. Same as 12 but for the SCC AS (Access leg).

- 28-29. Same as 13-14 but opening a SCC AS CDR for the CS access leg.

 Steps 27 to 29 are not applicable for the "OneChargingSession" option.
- 29. Same as 12 but for the S-CSCF (Access leg)
- 30-31. Same as 13-14 but opening a S-CSCF CDR for the CS access leg.
- 32. The final 200 OK response is sent to the UE #1
- 33. The 200 OK response is sent to the ICS intermediate nodes.
- 34. The completion of the CS call bearer is done.

5.2.2.1.13.3 UE terminating call (PS only or CS only)

In this flow, Call-ID #1 is for PS access leg and Call-ID #2 for remote leg.

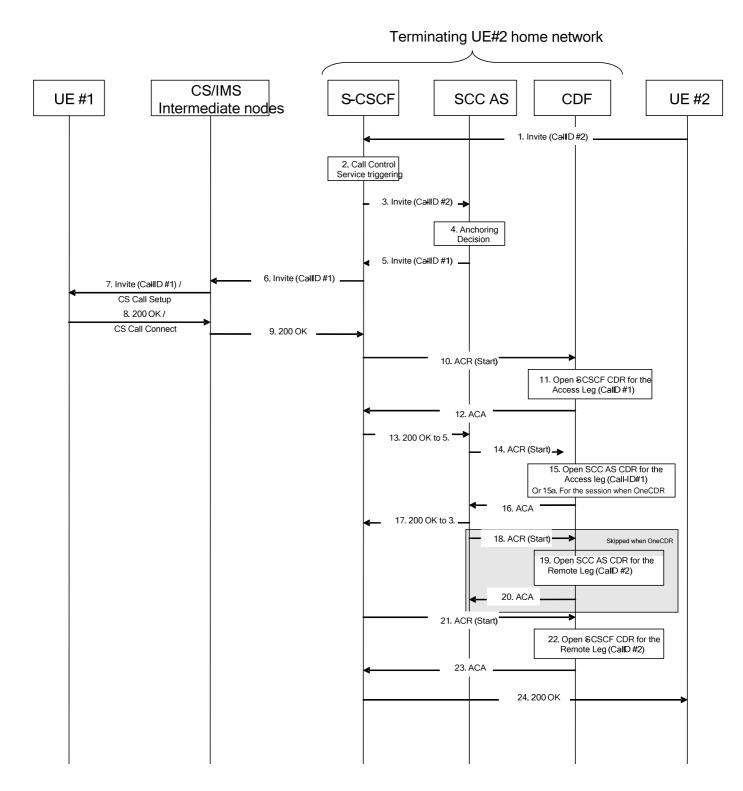


Figure 5.2.2.1.13.3-1: Message Sequence Chart UE terminating call

- 1. The SCC session is initiated by UE #2 sending an INVITE to S-CSCF.
- 2. The S-CSCF validates the service profile, and invokes any appropriate service logic required for this user.
- 3. The S-CSCF forwards the INVITE request message to the SCC AS, according to the service origination logic defined by initial Filter Criteria (iFC) in the subscriber profile of the HSS.
- 4. The SCC call is anchored at the SCC AS in the home IMS Domain upon reception of the SIP Invite (Call ID #2).

- 5-6-7. The S-CSCF forwards the INVITE request message to the terminating network (Call ID #1). After processing at CS/PS intermediate nodes, the resulting message is sent to UE #1.
- 8. The response 200 OK is transmitted to CS/PS intermediate nodes.
- 9. After processing at CS/PS intermediate nodes, the 200 OK message is sent to S-CSCF.
- 10. Upon reception of the final response, the S-CSCF in the originating network sends an *Accounting-Request* with *Accounting-Record-Type* indicating START_RECORD to record SCC call routing and start of a user session/media component in the S-CSCF CDR.
- 11-12. The CDF from the Originating network opens an S-CSCF CDR related to the Access leg and acknowledges the reception of the data.
- 13. Same as 9 but for SCC AS (Access leg)
- 14. Same as 10 but for the SCC AS (Access leg)
- 15-16. Same as 11-12 but opening a SCC AS CDR related to the Access leg
- 14-15a-16 Alternatively, when "OneChargingSession", the SCC AS sends an *Accounting-Request* with *Accounting-Record-Type* indicating START_RECORD to record SCC call routing and start of a user session/media components in the SCC AS CDR for the IMS session (ICID) with access leg and remote leg. The CDF opens a SCC AS CDR related to the IMS session and acknowledges the reception of the data.
- 17. Same as 9 but for SCC AS (Remote leg)
- 18. Same as 10 but for the SCC AS (Remote leg).
- 19-20. Same as 11-12 but opening a SCC AS CDR (Remote leg).

Steps 18 to 20 are not applicable for the "OneChargingSession" option.

- 21. Same as 10 but for the S-CSCF (Remote leg)
- 22-23. Same as 11-12 but opening a S-CSCF CDR (Remote leg)
- 24. The final response to SIP Invite (Call ID #2) is transmitted.

5.2.2.1.13.4 UE terminating call (PS and CS combined origination)

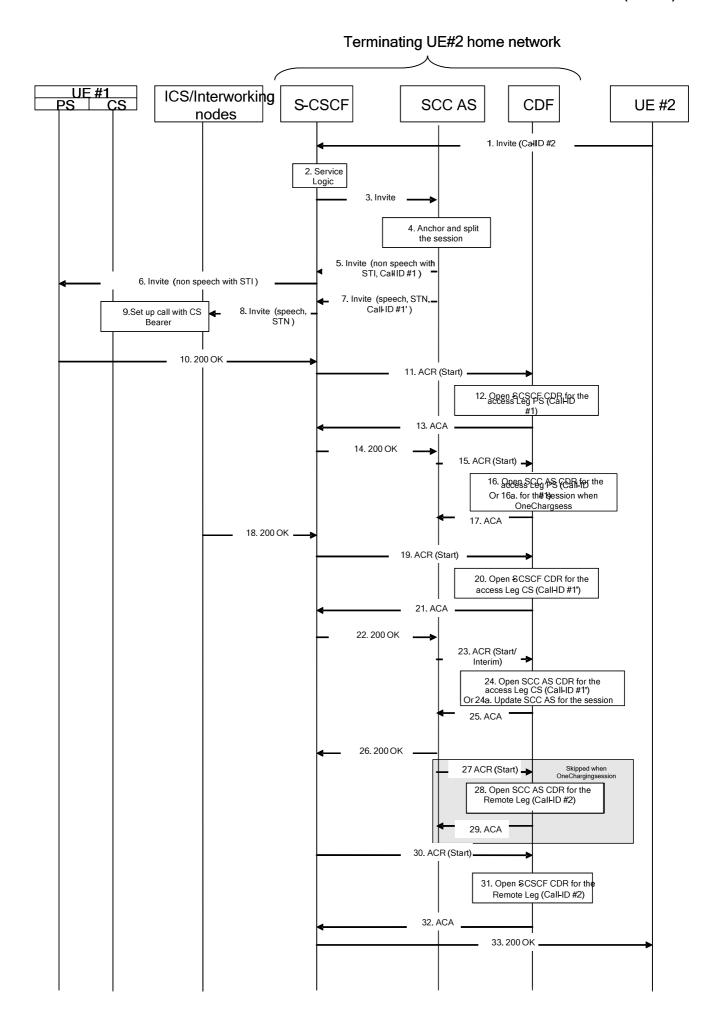


Figure 5.2.2.1.13.4-1: Message Sequence Chart UE terminating call

- 1. UE-2 sends INVITE to UE-1 to establish a session with both speech and non-speech components.
- 2. The S-CSCF executes any service logic as appropriate.
- 3. The S-CSCF sends the INVITE to the SCC AS. The SCC AS identifies that this access leg has to be correlated to a subsequent access leg based on the ST information in the INVITE.
- 4. The session is anchored at the SCC AS. Based on operator policy and on information indicating that UE-1 is accessible over both the PS and CS domains, the SCC AS decides to split the session over PS and CS domains. This behaviour is similar to the behaviour of a CSI AS specified in TS 23.279.
- 5~6. The SCC AS sends INVITE for the non-speech part of the session. The INVITE contains STI information indicating that the speech component will be established from the CS domain.
- 7~8. The SCC AS sends INVITE for the speech part of the session and the S-CSCF forwards the INVITE to the ICS/Interworking nodes.
- 9. The ICS/Interworking nodes set up call to UE-1 with CS bearer.
- 10~18. A 200 OK response is sent to the S-CSCF. The speech and non-speech part of the session is established.
- 11. Upon reception of the response, the S-CSCF in the originating network sends an *Accounting-Request* with *Accounting-Record-Type* indicating START_RECORD to record SCC call routing and start of a user session/media component in the S-CSCF CDR.
- 12-13. The CDF from the Originating network opens an S-CSCF CDR related to the PS Access leg and acknowledges the reception of the data.
- 14. Same as 10 but for SCC AS (Access leg)
- 15. Same as 11 but for the SCC AS (Access leg)
- 16-17. Same as 12-13 but opening a SCC AS CDR related to the PS Access leg.
 - 15-16a-17 Alternatively, when "OneChargingSession", the SCC AS sends an *Accounting-Request* with *Accounting-Record-Type* indicating START_RECORD to record start of the SCC AS CDR for the IMS session (ICID) with the PS access leg and the Remote leg. The CDF opens the SCC AS CDR related to the IMS session and acknowledges the reception of the data.
- 19. Upon reception of the response, the S-CSCF in the originating network sends an *Accounting-Request* with *Accounting-Record-Type* indicating START_RECORD to record SCC call routing and start of a user session/media component in the S-CSCF CDR.
- 20-21. The CDF from the Originating network opens an S-CSCF CDR related to the CS Access leg and acknowledges the reception of the data.
- 22. Same as 10 but for SCC AS (Access leg)
- 23. Same as 11 but for the SCC AS (Access leg)
- 24-25. Same as 12-13 but opening a SCC AS CDR related to the CS Access leg.
- 23-24a-25 Alternatively, when "OneChargingSession", the SCC AS sends an *Accounting-Request* with *Accounting-Record-Type* indicating INTERIM_RECORD to record modification of the SCC AS CDR for the IMS session (ICID) with the CS access leg. The CDF updates the SCC AS CDR related to the IMS session and acknowledges the reception of the data.
- 26. Same as 10 but for S-CSCF (Remote leg)
- 27. Same as 11 but for the SCC AS (Remote leg)
- 28-29. Same as 12-13 but opening a SCC AS CDR for the Remote leg.

Steps 27 to 29 are not applicable for the "OneChargingSession" option.

- 30. Same as 11 but for the S-CSCF (Remote leg)
- 31-32. Same as 12-13 but opening a S-CSCF CDR for the Remote leg.
- 33. The 200 OK response is sent to the UE #2.

5.2.2.1.13.5 Session transfer from PS to CS

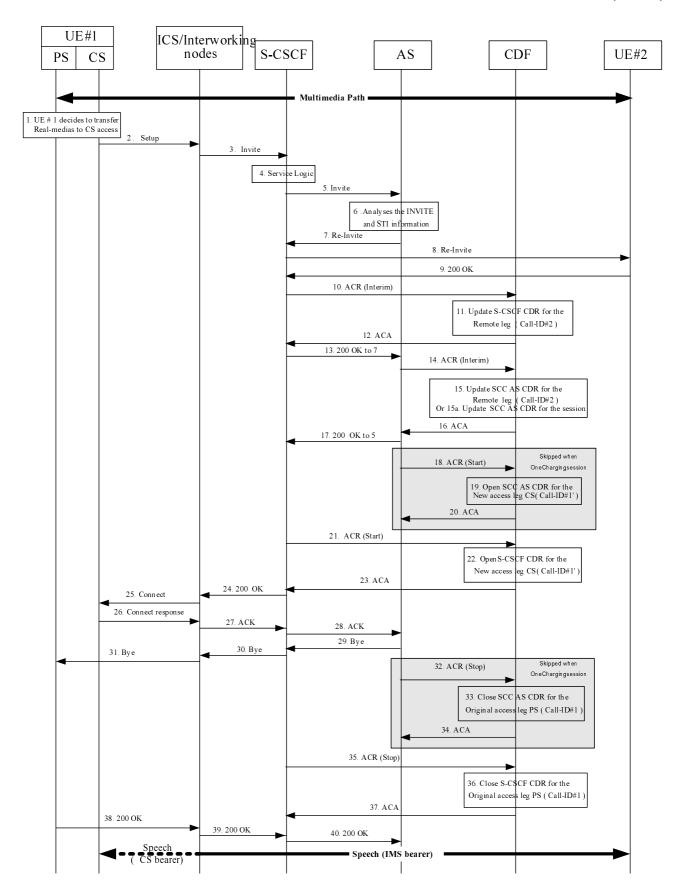


Figure 5.2.2.1.13.5-1: Message Sequence Chart UE Domain Transfer PS access to CS access

The user is engaged in an active multimedia session with UE-2 viaPS access.

1-2. UE-1 originates a multimedia call in the CS domain including the STN information to request the real time media transfer to CS access.

- 3. The ICS intermediate Nodes convert the request into IMS SIP format and then forward the converted request to the S-CSCF.
- 4. The S-CSCF invokes the SCC Application as the first Application Server of any Application Servers that need to remain in the path of the call after session transfer.
- 5. The S-CSCF forwards the INVITE to the SCC Application over the ISC interface.
- 6 The SCC AS analyses the INVITE to derive that the INVITE is a request to transfer a multimedia session with video and voice media components to the PS domain.
- 7-9. The SCC AS sends a re-INVITE to the Remote UE to update the media components of the previous dialog. Remote UE answers by a 200 OK message.
- 10-12. At Remote Leg update the S-CSCF in the originating network sends Accounting-Request with Accounting-Record-Type indicating INTERIM RECORD to record update of a session in the S-CSCF CDR.
- 13. The S-CSCF answers to the INVITE message in 7.
- 14-16. At Remote Leg update the SCC AS sends Accounting-Request with Accounting-Record-Type indicating INTERIM_RECORD to record update of a session in the SCC AS CDR.
- 14-15a-16. Alternatively, when "OneChargingSession", the SCC AS sends an *Accounting-Request* with *Accounting-Record-Type* indicating INTERIM_RECORD to record modification of SCC AS CDR for the IMS session (ICID) with the new legs configuration (Remote leg and new CS access leg). The CDF updates the SCC AS CDR related to the IMS session and acknowledges the reception of the data.
- 17. The SCC AS answers to the INVITE message in 5.18-20. Upon generation of the 200 OK response, the SCC AS in the home IMS of the originating SCC user sends an *Accounting-Request* with Accounting-Record-Type indicating START_RECORD to record start of a user session in the SCC AS-CDR for Call-ID #1'. The CDF from the originating network opens an AS CDR and acknowledges the reception of the data.
 - Steps 18 to 20 are not applicable for the "OneChargingSession" option.
- 21-23. Upon generation of the 200 OK response, the S-CSCF in the home IMS of the originating SCC user sends an *Accounting-Request* with Accounting-Record-Type indicating START_RECORD to record start of a user session in the S-CSCF-CDR for Call-ID #1'.. The CDF from the originating network opens an S-CSCF CDR and acknowledges the reception of the data.
- 24. The 200 OK response is sent by the S-CSCF.
- 25. The 200 OK response is converted by the ICS/Interworking nodes in CS format.
- 26-28. The UE #1 acknowledges by sending an ACK message to the SCC AS.
- 29-31. The SCC Application sends BYE request to release the old access leg.
- 32-34. At session termination the SCC AS sends *Accounting-Request* with *Accounting-Record-Type* indicating STOP_RECORD to record stop of a session and stop of a media component in the SCC AS CDR. This CDR may be generated with special handling. One example of special handling is to zero rate the IMS resource usage for the Access leg establishment.
 - Steps 32 to 34 are not applicable for the "OneChargingSession" option.
- 35-37. The S-CSCF in the originating network sends Accounting-Request with Accounting-Record-Type indicating STOP_RECORD for closing the S-CSCF CDR related to the initial Access leg. This CDR may be generated with special handling. One example of special handling is to zero rate the IMS resource usage for Access leg establishment. This can be performed using the correlation mechanism with the SCC AS CDR for Access leg.
- 38-40. The UE-1 acknowledges the release of old access leg.

5.2.2.1.13.6 Session transfer from CS to PS

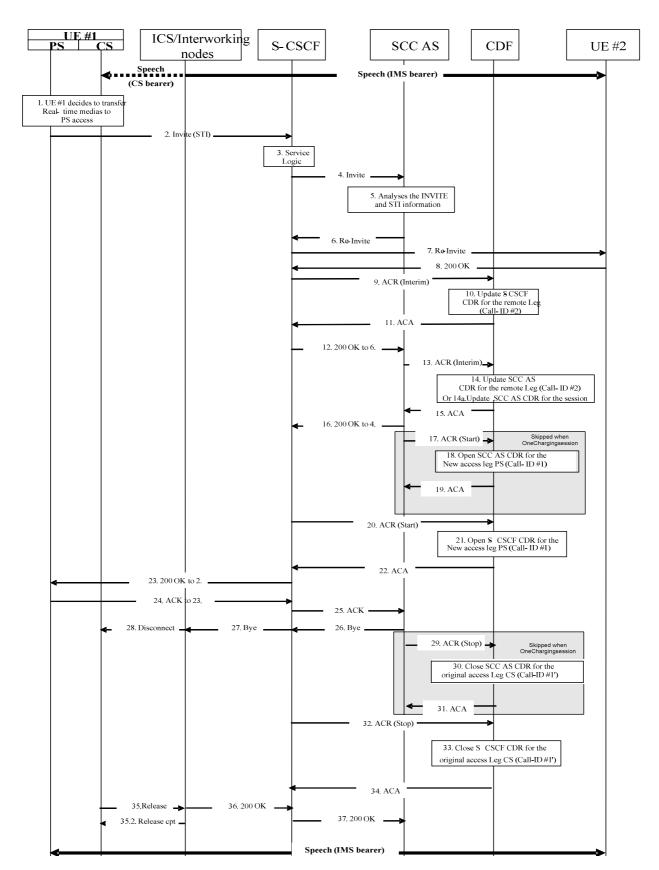


Figure 5.2.2.1.13.6-1: Message Sequence Chart UE Domain Transfer CS access to PS access

The user is engaged in an active multimedia session with UE-2 via CS access.

- 1. UE-1 originates a call in the PS domain including the STI to request the multimedia session transfer to PS access in conjunction with CS access.
- 2. The session establishment request is routed to the S-CSCF by the P-CSCF.
- 3. The S-CSCF invokes the SCC Application as the first Application Server of any Application Servers that need to remain in the path of the call after session transfer.
- 4. The S-CSCF forwards the INVITE to the SCC Application over the ISC interface.
- 5. The SCC Application analyses the INVITE to derive that the INVITE is a request to transfer a multimedia session with video and voice media components to the PS domain.
- 6-8. The SCC AS sends a re-INVITE to the Remote UE to update the media components of the previous dialog. Remote UE answers by a 200 OK message.
- 9-11. At Access Leg update the S-CSCF in the originating network sends Accounting-Request with Accounting-Record-Type indicating INTERIM_RECORD to record update of a session in the S-CSCF CDR.
- 12. The S-CSCF answers to the INVITE message in 6.
- 13-15. At Access Leg update the SCC AS sends Accounting-Request with Accounting-Record-Type indicating INTERIM_RECORD to record update of a session in the SCC AS CDR.
- 13-14a-15. Alternatively, when "OneChargingSession", the SCC AS sends an *Accounting-Request* with *Accounting-Record-Type* indicating INTERIM_RECORD to record modification of SCC AS CDR for the IMS session (ICID) with the new legs configuration (Remote leg and new PS access leg). The CDF updates the SCC AS CDR related to the IMS session and acknowledges the reception of the data.
- 16. The SCC AS answers to the INVITE message in 4.
- 17-19. Upon generation of the final response, the SCC AS in the home IMS of the originating SCC user sends an *Accounting-Request* with Accounting-Record-Type indicating START_RECORD to record start of a user session in the SCC AS-CDR. The CDF from the originating network opens an AS CDR and acknowledges the reception of the data.
 - Steps 17 to 19 are not applicable for the "OneChargingSession" option.
- 20-22. Upon generation of the final response, the S-CSCF in the home IMS of the originating SCC user sends an *Accounting-Request* with Accounting-Record-Type indicating START_RECORD to record start of a user session in the S-CSCF-CDR. The CDF from the originating network opens an S-CSCF CDR and acknowledges the reception of the data.
- 23. The S-CSCF answers to the INVITE message in 2.
- 24-25. The 200 OK is acknowledged.
- 26-28. The SCC Application sends BYE request to release the old access leg. 29-31 The SCC AS sends Accounting-Request with Accounting-Record-Type indicating STOP_RECORD for closing the SCC AS CDR related to the original Access leg. The CDF updates the SCC AS CDR related to the IMS session and acknowledges the reception of the data
 - Steps 29 to 31 are not applicable for the "OneChargingSession" option.
- 32-34. The S-CSCF sends Accounting-Request with Accounting-Record-Type indicating STOP_RECORD for closing the S-CSCF CDR related to the original Access leg. This CDR may be generated with special handling. One example of special handling is to zero rate the IMS resource usage for Access leg establishment. This can be performed using the correlation mechanism with the SCC AS CDR for Access leg.
- 35-37 The UE-1 acknowledges the release of old access leg.

5.2.2.1.13.7 Session transfer from PS to (CS+PS)

In this flow, Call-ID #1 is for PS2 access leg, Call-ID #1' for PS1 access leg, Call-ID #1" for CS access leg and Call-ID #2 for remote leg.

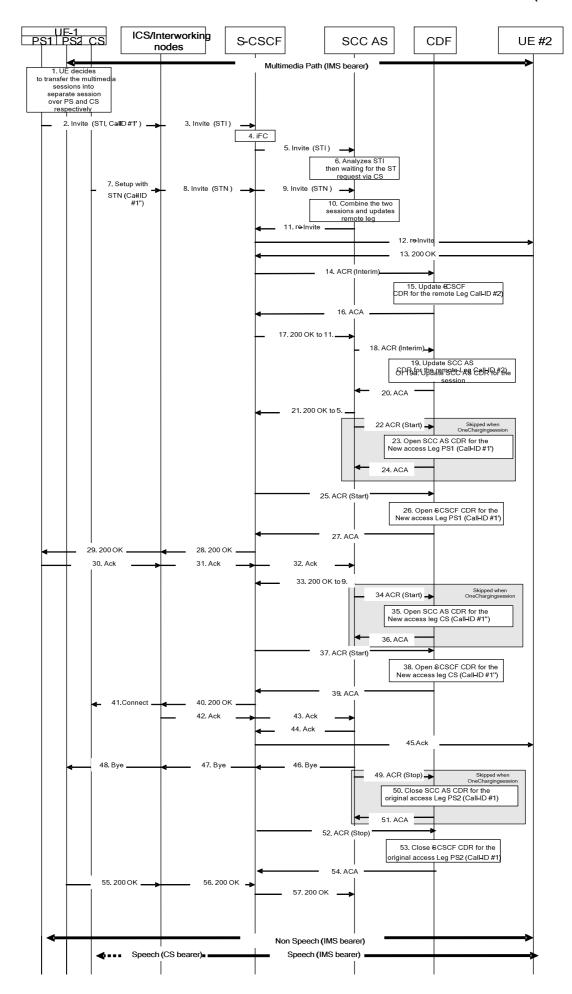


Figure 5.2.2.1.13.7-1: Message Sequence Chart UE Domain Transfer PS2 access to PS1 and CS access.

- 1-2. UE-1 originates a call in the PS1 domain including the STI to request the multimedia session transfer to PS1 access in conjunction with CS access.
- 3. The session establishment request is routed to the S-CSCF by the P-CSCF.
- 4. The S-CSCF invokes the SCC Application as the first Application Server of any Application Servers that need to remain in the path of the call after session transfer.
- 5. The S-CSCF forwards the INVITE to the SCC Application over the ISC interface.
- 6. The SCC Application analyses the STI and decides to wait for the session transfer request in CS access.
- 7. UE-1 origins a CS call including STN to indicate to the network that this is a session transfer request.
- 8. The ICS intermediate Nodes convert the request into IMS SIP format and then forward the converted request to the S-CSCF.
- 9. The S-CSCF forwards the INVITE to the SCC Application over the ISC interface.
- 10. The SCC Application correlates the two requests and decides to update the Remote leg.
- 11-13. The SCC AS sends a re-INVITE to the Remote UE to modify the media components of the existing dialog identified in the REFER request. The re-INVITE proposes new SDP parameters based on the parameters received from UE-2 in step 6 When the Remote UE receives the new media parameters, it returns an answer and starts the reception/transmission of these media components.
- 14-16. At Access Leg update the S-CSCF in the originating network sends Accounting-Request with Accounting-Record-Type indicating INTERIM_RECORD to record update of a session in the S-CSCF CDR.
- 17. The S-CSCF answers to the INVITE message in 11.
- 18-20. At Access Leg update the SCC AS sends Accounting-Request with Accounting-Record-Type indicating INTERIM_RECORD to record update of a session in the SCC AS CDR
- 18-19a-20. Alternatively, when "OneChargingSession", the SCC AS sends an *Accounting-Request* with *Accounting-Record-Type* indicating INTERIM_RECORD to record modification of SCC AS CDR for the IMS session (ICID) with the new PS access leg, new CS access leg and Remote leg. The CDF updates the SCC AS CDR related to the IMS session and acknowledges the reception of the data..
- 21. The S-CSCF answers to the INVITE message in 5.
- 22-24. Upon generation of the final response, the SCC AS in the home IMS of the originating SCC user sends an *Accounting-Request* with Accounting-Record-Type indicating START_RECORD to record start of a user session in the SCC AS-CDR for Call-ID #1'. The CDF from the originating network opens an AS CDR and acknowledges the reception of the data.
 - Steps 22 to 24 are not applicable for the "OneChargingSession" option.
- 25-27. Upon generation of the final response, the S-CSCF in the home IMS of the originating SCC user sends an *Accounting-Request* with Accounting-Record-Type indicating START_RECORD to record start of a user session in the S-CSCF-CDR for Call-ID #1'. The CDF from the originating network opens an S-CSCF CDR and acknowledges the reception of the data.
- 28-29. The S-CSCF accepts session continuity message from the Remote UE by sending a 200 OK response (for the PS1 INVITE message).
- 30-32. UE-1 sends an ACK response to the SCC AS.
- 33. The S-CSCF answers to the INVITE message in 9.

- 34-36. Upon generation of the final response, the SCC AS in the home IMS of the originating SCC user sends an *Accounting-Request* with Accounting-Record-Type indicating START_RECORD to record start of a user session in the SCC AS-CDR for Call-ID #1". The CDF from the originating network opens an AS CDR and acknowledges the reception of the data.
- Steps 34 to 36 are not applicable for the "OneChargingSession" option.
- 37-39. Upon generation of the final response, the S-CSCF in the home IMS of the originating SCC user sends an *Accounting-Request* with Accounting-Record-Type indicating START_RECORD to record start of a user session in the S-CSCF-CDR for Call-ID #1". The CDF from the originating network opens an S-CSCF CDR and acknowledges the reception of the data.
- 40-41. The S-CSCF accepts session continuity message from the Remote UE by sending a 200 OK response (for the CS INVITE message).
- 42-44. UE-1 sends an ACK response to the S-CSCF.
- 45. Once acknowledgment has been received for the both leg, the ACK message is sent to the remote UE.
- 46-48. The SCC Application initiates to release the old access leg
- 49-51. The SCC AS sends Accounting-Request with Accounting-Record-Type indicating STOP_RECORD for closing the SCC AS CDR related to the original Access leg. The CDF updates the SCC AS CDR related to the IMS session and acknowledges the reception of the data
 - Steps 49 to 51 are not applicable for the "OneChargingSession" option.
- 52-54. The S-CSCF sends Accounting-Request with Accounting-Record-Type indicating STOP_RECORD for closing the S-CSCF CDR related to the original Access leg. This CDR may be generated with special handling. One example of special handling is to zero rate the IMS resource usage for Access leg establishment. This can be performed using the correlation mechanism with the SCC AS CDR for Access leg.
- 55-56. The UE answers by a 200 OK message to the S-CSCF.
- 57. The S-CSCF sends a 200 OK message to the SCC AS the releasing of the old access leg.

5.2.2.1.13.8 Session transfer from (CS+PS) to PS

In this flow, Call-ID #1 is for PS2 access leg, Call-ID #1' for CS access leg, Call-ID #1" for PS1 access leg and Call-ID #2 for remote leg.

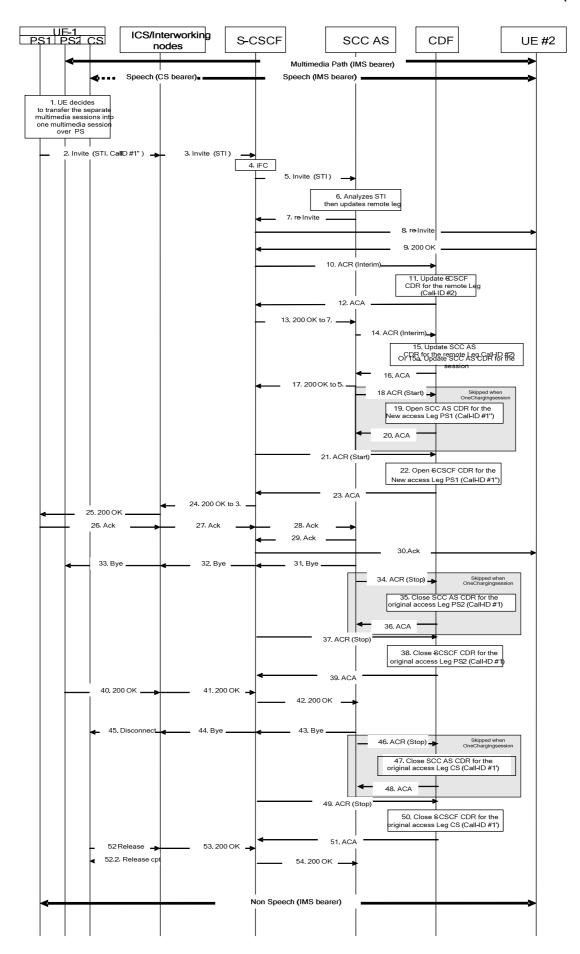


Figure 5.2.2.1.13.8-1: Message Sequence Chart UE Domain Transfer PS2 access and CS access to PS1 access

- 1-2. UE-1 originates a call in the PS1 domain including the STI to request the multimedia session transfer to PS1 access.
- 3. The session establishment request is routed to the S-CSCF by the P-CSCF.
- 4. The S-CSCF invokes the SCC Application as the first Application Server of any Application Servers that need to remain in the path of the call after session transfer.
- 5. The S-CSCF forwards the INVITE to the SCC Application over the ISC interface.
- 6. The SCC Application analyses the STI and decides to update the Remote leg.
- 7-9. The SCC AS sends a re-INVITE to the Remote UE to modify the media components of the existing dialog identified in the REFER request. The re-INVITE proposes new SDP parameters based on the parameters received from UE-2 in step 6 When the Remote UE receives the new media parameters, it returns an answer and starts the reception/transmission of these media components.
- 10-12. At Access Leg update the S-CSCF in the originating network sends Accounting-Request with Accounting-Record-Type indicating INTERIM RECORD to record update of a session in the S-CSCF CDR.
- 13. The S-CSCF answers to the INVITE message in 7.
- 14-16. At Access Leg update the SCC AS sends Accounting-Request with Accounting-Record-Type indicating INTERIM_RECORD to record update of a session in the SCC AS CDR
- 14-15a-16. Alternatively, when "OneChargingSession", the SCC AS sends an *Accounting-Request* with *Accounting-Record-Type* indicating INTERIM_RECORD to record modification of SCC AS CDR for the IMS session (ICID) with remote leg and new PS access leg. The CDF updates the SCC AS CDR related to the IMS session and acknowledges the reception of the data..
- 17. The SCC AS answers to the INVITE message in 5.
- 18-20. Upon generation of the final response, the SCC AS in the home IMS of the originating SCC user sends an *Accounting-Request* with Accounting-Record-Type indicating START_RECORD to record start of a user session in the SCC AS-CDR. The CDF from the originating network opens an AS CDR and acknowledges the reception of the data
- Steps 18 to 19 are not applicable for the "OneChargingSession" option.
- 21-23. Upon generation of the final response, the S-CSCF in the home IMS of the originating SCC user sends an *Accounting-Request* with Accounting-Record-Type indicating START_RECORD to record start of a user session in the S-CSCF-CDR. The CDF from the originating network opens an S-CSCF CDR and acknowledges the reception of the data.
- 24. The S-CSCF answers to the INVITE message in 3.
- 25 The 200 OK message is sent to UE #1.
- 26-30. UE-1 sends an ACK response to the S-CSCF. The ACK message is sent to the remote UE.
- 31-33. The source Access Leg 2(which is one of the Access Legs previously established over PS2) is released by the SCC Application in this example, however the UE-1 may initiate to release the source Access Leg 2.
- 34-36. The SCC AS sends Accounting-Request with Accounting-Record-Type indicating STOP_RECORD for closing the SCC AS CDR related to the original Access leg. The CDF updates the SCC AS CDR related to the IMS session and acknowledges the reception of the data
 - Steps 34 to 36 are not applicable for the "OneChargingSession" option.
- 37-39. The S-CSCF sends Accounting-Request with Accounting-Record-Type indicating STOP_RECORD for closing the S-CSCF CDR related to the original PS Access leg. This CDR may be generated with special

handling. One example of special handling is to zero rate the IMS resource usage for Access leg establishment. This can be performed using the correlation mechanism with the SCC AS CDR for PS Access leg.

- 40-42. The UE-1 answers to the BYE message in 33.
- 43-45. The SCC Application initiates to release the old access leg via CS access in this example, however the UE-1 may initiate to release the source Access Leg.
- 46-48. The SCC AS sends Accounting-Request with Accounting-Record-Type indicating STOP_RECORD for closing the SCC AS CDR related to the original CS Access leg. The CDF updates the SCC AS CDR related to the IMS session and acknowledges the reception of the data
 - Steps 46 to 48 are not applicable for the "OneChargingSession" option.
- 49-51. The S-CSCF sends Accounting-Request with Accounting-Record-Type indicating STOP_RECORD for closing the S-CSCF CDR related to the original CS Access leg. This CDR may be generated with special handling. One example of special handling is to zero rate the IMS resource usage for Access leg establishment. This can be performed using the correlation mechanism with the SCC AS CDR for CS Access leg.
- 52-54. The UE-1 answers to the BYE message in 43.

5.2.2.1.13.9 IMS Emergency Session transfer from PS to CS

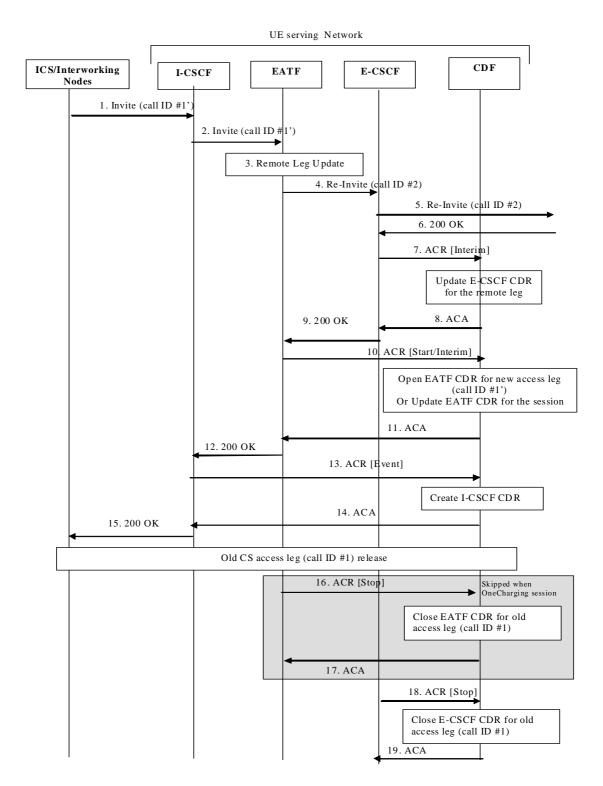


Figure 5.2.2.1.13.9-1: Message Sequence Chart UE Domain Transfer PS access to CS access for IMS emergency session.

- 1-2. UE originates an IMS emergency session transfer towards EATF via I-CSCF.
- 3. From the received INVITE analysis, the EATF derives a request for transfer of the existing IMS emergency session to the CS domain, and proceeds with switch of access leg communicating with the Remote Leg from Old PS Access Leg to new CS Access Leg.
- 4-5. The EATF performs the Remote Leg update by sending the SIP re-INVITE request towards the remote end vie E-CSCF.

- 6-8 Upon receipt of the 200 OK response, the E-CSCF sends an *Accounting-Request* with Accounting-Record-Type indicating INTERIM_RECORD to record update of the E-CSCF CDR for remote leg Call-ID #2.
- 9-11 Upon receipt of the 200 OK response, the EATF sends an *Accounting-Request* with Accounting-Record-Type indicating START_RECORD to record start of an EATF CDR for new access leg Call-ID #1'. Alternatively, when "OneChargingSession", the EATF sends an *Accounting-Request* with *Accounting-Record-Type* indicating INTERIM_RECORD to record modification of EATF CDR for the IMS session (ICID) with new CS access leg. The CDF updates the EATR CDR related to the IMS session and acknowledges the reception of the data.
- 12-14 Upon receipt of the 200 OK response, the I-CSCF sends an *Accounting-Request* with Accounting-Record-Type indicating EVENT_RECORD to create an I-CSCF CDR for new access leg Call-ID #1'.
- 15. The 200 OK response is sent towards the UE via ICS/Interworking nodes.
- 16-17 Upon release of old access leg, the EATF sends an *Accounting-Request* with Accounting-Record-Type indicating STOP_RECORD to record stop of the EATF CDR for old access leg Call-ID #1.
 - Steps 16 to 17 are not applicable for the "OneChargingSession" option.
- 18-19 Upon release of old access leg, the E-CSCF sends an *Accounting-Request* with Accounting-Record-Type indicating STOP_RECORD to record stop of the E-CSCF CDR for old access leg Call-ID #1.

EATF (acting as a B2BUA) performs third party call control and is considered as an AS for the charging description.

5.2.2.1.14 Initiating Alternate Charged Party Call

The following figure shows the case where a call with an alternate charged party is successfully initiated.

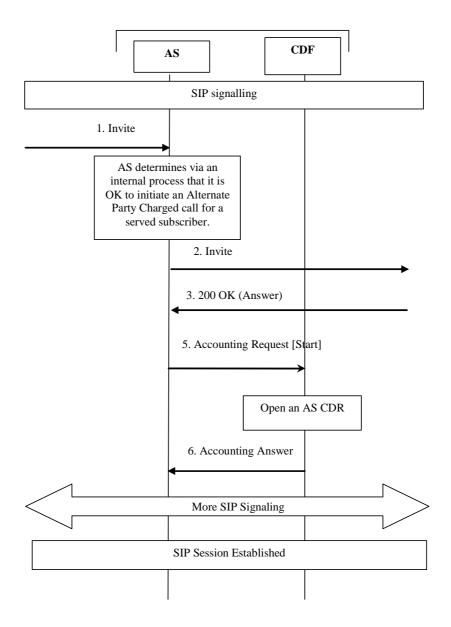


Figure 5.2.2.1.14-1: Successful Initiation of Alternate Party Charging

- 1. The AS receives a SIP Invite.
- After determining that Alternate Charged Party is supported, the AS initiates an Invite with an "Alternate Party Identity" for charging. The method for determination of the alternate charged party includes accessing subscriber data and doing a security assessment.
- 3. The terminating side issues a 200 OK (Answer), to AS.
- 4. The AS sends a 200 OK.
- 5. The AS sends an accounting request to the CDF.
- 6. The CDF opens a CDR with the Subscription-ID for the Alternate Charged Party and sends an accounting answer to the AS.
- 7. The session is established.

5.2.2.1.15 Session Establishment via IBCF to S-CSCF - IMS Initiated

The following figure shows the Diameter transactions that are required between IBCF, S-CSCF and CDF in each IMS network during session establishment.

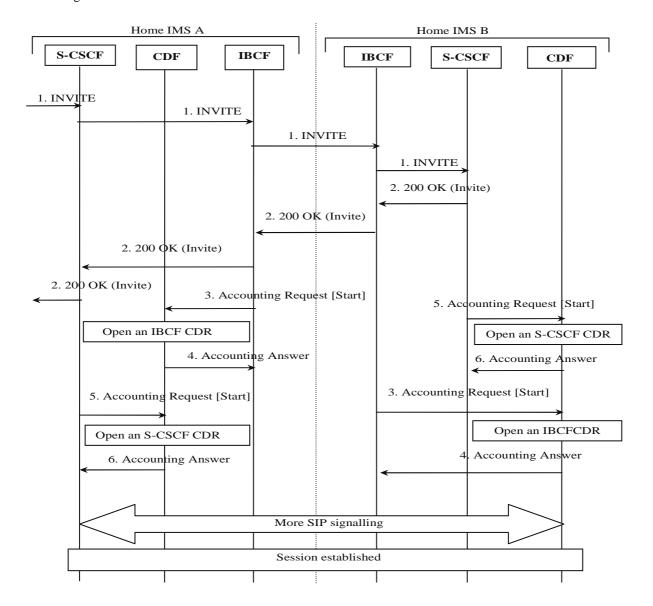


Figure 5.2.2.1.15-1: Message Sequence Chart for IMS Initiated Session Establishment via IBCF

- 1. The session is originated in Home IMS A, and an INVITE is sent through to Home IMS B via IBCFs.
- 2. All of the IMS network entities respond with successful 200 OK to the Invite.
- 3. Upon reception of the answer message, the IBCFs send an *Accounting-Request* with *Accounting-Record-Type* to the CDF in each IMS indicating START_RECORD to record start of a user session and start of a media component in the IBCF and CDRs.
- 4 The CDF in each IMS acknowledges the reception of the data and opens an IBCF CDR
- 5. Upon reception of the answer message, the S-CSCFs send an *Accounting-Request* with *Accounting-Record-Type* to the CDF in each IMS indicating START_RECORD to record start of a user session and start of a media component in the and S-CSCF.
- The CDF in each IMS acknowledges the reception of the data and opens an S-CSCF CDR.
- 7. The session is established.

5.2.2.1.16 AS Related Procedures - AS Acting as a MMTel AS.

For details on charging at AS acting as an MMTel server, providing service such as CDIV, CONF and TIP/TIR, see the TS 32.275 [35].

5.2.2.1.17 Session Establishment via IBCF to a third party AS providing tariff information in real time (RTTI)

The following figure shows the Diameter transactions that are required between S-CSCF, IBCF and CDF, in each IMS network, during session establishment. It represents a charging interconnect scenario where the third party AS (located in another network) provides e.g. value-added service and real time tariff information according to TS 29.658 [206].

Editor's Note: The interconnect scenario between IMS network and PSTN (involving MGCF rather than IBCF) is FFS.

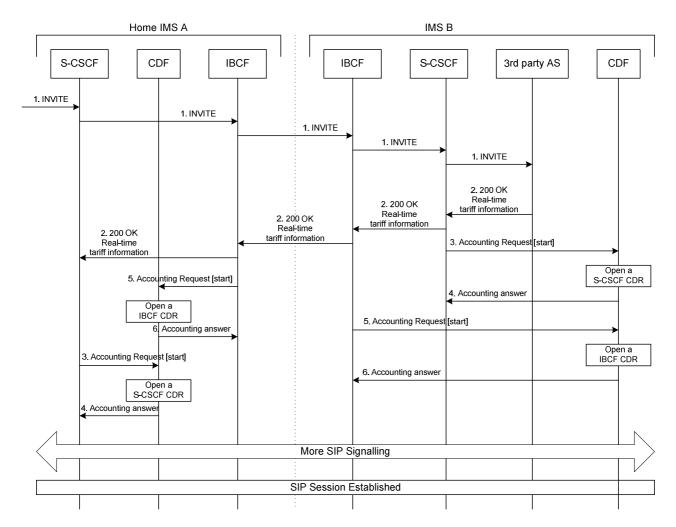


Figure 5.2.2.1.17-1: Message Sequence Chart for IMS Initiated Session Establishment with a 3rd party AS providing real-time tariff information (RTTI)

- 1. The session is initiated.
- 2. The destination (third party AS) answers with successful 2000K to the INVITE. The third party AS includes a real time tariff information within the 2000K response.
- 3. Upon reception of the final response, the S-CSCF sends an *Accounting-Request* with *Accounting-Record-Type* indicating START_RECORD to record start of a user session and start of a media component in the S-CSCF.

- The CDF in each IMS network acknowledges the reception of the data and opens an S-CSCF CDR.
- 5. Upon reception of the 200 OK message, the IBCFs send an *Accounting-Request* with *Accounting-Record-Type* to the CDF in each IMS indicating START_RECORD to record start of a user session and start of a media component in the IBCF.
- 6 The CDF in each IMS acknowledges the reception of the data and opens an IBCF CDR.

5.2.2.1.18 Third party AS providing tariff information in real time (RTTI) during the session

The following figure shows the Diameter transactions that are required between S-CSCF, IBCF and CDF, in each IMS network, when a third party AS (located in another network) involved in the session provides e.g. value-added service and real time tariff information according to TS 29.658 [206] during the session.

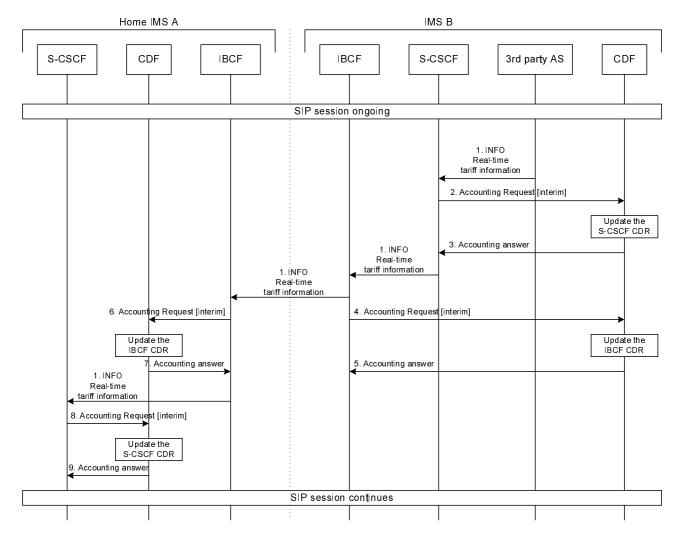


Figure 5.2.2.1.18-1: Message Sequence Chart for third party AS providing tariff information in real time (RTTI) during the session

- 1. The third party AS includes an RTTI within a SIP INFO and sends the message to the originating party.
- 2. Upon reception of the INFO embedding RTTI, the S-CSCF sends an *Accounting-Request* with *Accounting-Record-Type* indicating INTERIM_RECORD to record tariff information in the CDR.
- 3. The CDF acknowledges the reception of the data and updates the S-CSCF CDR.
- 4 Upon reception of the INFO embedding RTTI, the IBCF sends an *Accounting-Request* with *Accounting-Record-Type* indicating INTERIM_RECORD to record tariff information in the CDR.
- 5. The CDF acknowledges the reception of the data and updates the IBCF-CDR.
- 6. Upon reception of the INFO embedding RTTI, the IBCF sends an *Accounting-Request* with *Accounting-Record-Type* indicating INTERIM_RECORD to record tariff information in the CDR.

- 7. The CDF acknowledges the reception of the data and updates the IBCF-CDR.
- 8. Upon reception of the INFO embedding RTTI, the S-CSCF sends an *Accounting-Request* with *Accounting-Record-Type* indicating INTERIM_RECORD to record tariff information in the CDR.
- 9. The CDF acknowledges the reception of the data and updates the S-CSCF CDR.

5.2.2.1.19 Support of Optimal Media Routing (OMR)

Optimal Media Routing (OMR) relies on IMS-ALG function enhancement, used by some IMS Nodes as described in TS 23.228 [201] Annex Q, when performing media functions at transport level such as firewall or NAT, or application level such as transcoding. The purpose of optimal media routing (OMR) is to identify and remove unnecessary media functions from the media path for each media stream associated to a session. The OMR procedures are applicable to the following IMS entities having IMS-ALG function used in a B2BUA mode:

- P-CSCF for support of NAT for signalling and media (with IMS-ALG/IMS-AGW model as described in TS 23.228 [201]) Annex G)
- IBCF for border Control Functions towards other IMS/SIP Networks (with IBCF/TrGW model as described in TS 23.228 [201] Annex I)
- Any AS performing as a B2BUA controlling media resources

Although the different TS 23.228 [201] scenarios mainly address the IBCF/TrGW, they are also applicable to P-CSCF/IMS-AGW, except for transcoding function which relates to IBCF only. Consequently, in the different flows, the "GW" stands for TrGW or IMS-AGW, according to the situation.

The following flows focus on one IMS Node behaviour, embedding such IMS-ALG function supporting OMR, when involved in some of OMR scenarios described in TS 23.228 [201] Annex Q.

Each media line of the same session can be applied with separate OMR decision (i.e different optimised paths), however, for simplification, only one media is assumed in the following call flows.

In the Figure, the "Originating side" may be an Originating UA or another IMS-ALG in the same IMS Network, or another IMS Network, and the "Destination side" may be a Terminating UA or another IMS-ALG in the same IMS Network, or another IMS Network.

5.2.2.1.19.1 IMS-ALG Related Procedures for OMR – Session establishment and IMS-ALG bypasses its local GW

The following figure shows the session establishment with SDP offer/answer exchange from Originating side towards a Destination side, traversing an IMS Network Node including IMS-ALG function supporting OMR, and OMR results in IMS-ALG bypasses its local GW.

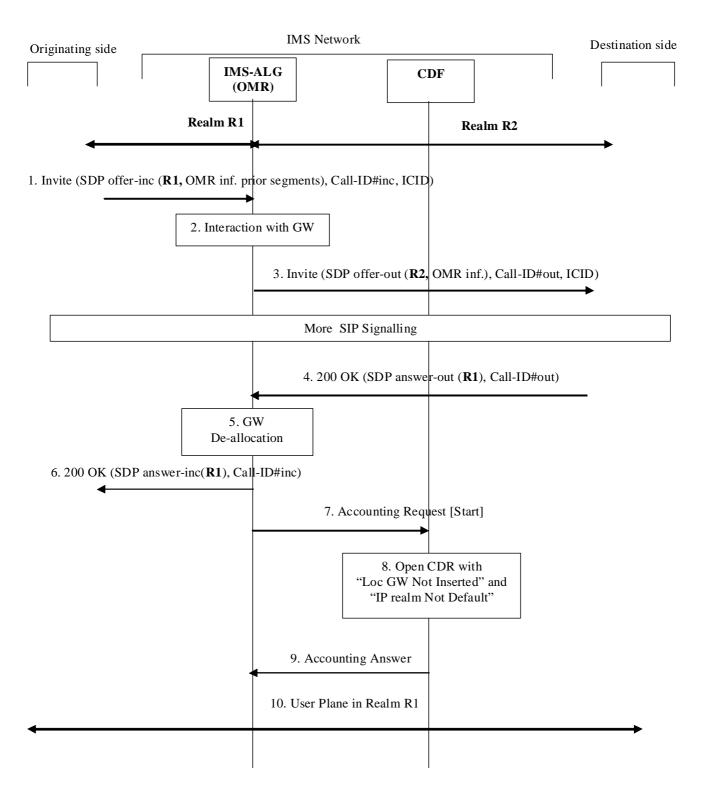


Figure 5.2.2.1.19.1-1: Message Sequence Chart for Session establishment with IMS-ALG supporting OMR and IMS-ALG bypasses its local GW due to OMR process.

- 1. IMS-ALG receives an INVITE with SDP offer-inc (call-ID#-inc) from Originating side, containing the transport address allocated in realm R1 by the Originating side for the media on incoming leg, and potential OMR information from prior user plane segments.
- 2. IMS-ALG determines the outgoing IP realm (R2) is different from the incoming IP realm (R1) and interacts with a GW in order to allocate a local transport address for the media on outgoing leg, in realm R2.

- 3. IMS-ALG generates INVITE towards Destination side (call-ID#-out), with a new SDP offer-out including such local transport address, and also OMR extensions (for the segment locally handled, along with those received from prior user plane segments) for further OMR decisions.
- 4. The destination side answers with 200 OK and SDP answer-out, with the transport address allocated by the destination side for the media on outgoing leg, as result of OMR processing (based on OMR information provided in step 3). This transport address is in realm R1, thus identifying the local GW to be bypassed (i.e same IP realm as in step 1), and also identifying use of a different IP realm from the default one (i.e R2).
- 5. The Local GW is de-allocated (release of resource allocated in step 2 in realm R2).
- 6. IMS-ALG forwards the SDP answer-inc for the media on incoming leg, with this transport address received in step 4.
- 7. IMS-ALG sends *Accounting-Request* with *Accounting-Record-Type* indicating START_RECORD to record start of session with "Local GW Not Inserted" and "IP realm Not Default"" indications for the media.
- 8-9. The CDF opens a session CDR for the IMS Node and acknowledges the reception of the data.
- 10. A user plane connection is now established in realm R1 without GW insertion for the media.

5.2.2.1.19.2 IMS-ALG Related Procedures for OMR – Session establishment and alternate IP realm is selected

The following figure shows the session establishment with SDP offer/answer exchange from Originating side towards Destination side, traversing an IMS Network Node including IMS-ALG function supporting OMR, and OMR results in alternate IP realm selection (i.e not the default IP realm) for the media.

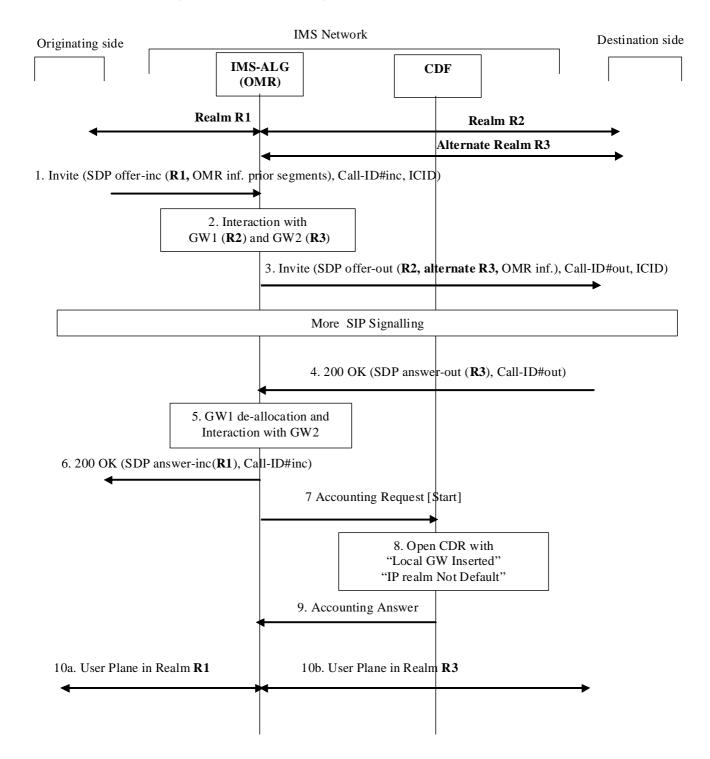


Figure 5.2.2.1.19.2-1: Message Sequence Chart for Session establishment with IMS-ALG supporting OMR, and alternate realm is selected due to OMR process.

1. IMS-ALG receives an INVITE with SDP offer-inc (call-ID#-inc) from Originating side, containing the transport address allocated in realm R1 by the Originating side for the media on incoming leg, and potential OMR information from prior user plane segments.

- 2. IMS-ALG determines the outgoing IP realm (R2) is different from the incoming IP realm (R1) and interacts with a GW1 in order to allocate a local transport address for the media on outgoing leg, in realm R2. IMS-ALG additionally interacts with GW2 in order to allocate an alternate local transport address for the media in realm R3.
- 3. IMS-ALG generates INVITE towards Destination side (call-ID#-out), with a new SDP offer-out including such local transport addresses, and also OMR extensions (for the segment locally handled, along with those received from prior user plane segments) for further OMR decisions.
- 4. The destination side answers with 200 OK and SDP answer-out, with the transport address allocated by the destination side for the media on outgoing leg, as result of OMR processing (based on OMR information provided in step 3). This transport address is in realm R3, thus identifying the local GW2 to be retained, and also identifying use of a different IP realm from the default one (i.e R2).
- 5. The GW1 is de-allocated (release of resource allocated in step 2 for realm R2), and interaction occurs with GW2 to maintain the user plane connection via R3.
- 6. IMS-ALG1 forwards the SDP answer-inc, with the transport address allocated by the GW2 in realm R1, for the media on incoming leg.
- 7. IMS-ALG sends *Accounting-Request* with *Accounting-Record-Type* indicating START_RECORD to record start of session with "Local GW Inserted" and "IP realm Not Default" indications for the media.
- 8-9. The CDF opens a session CDR for the IMS Node and acknowledges the reception of the data.
- 10a-b. A user plane connection is now established in realm R1 up to the GW2, and in realm R3 from the GW2 for the media.

5.2.2.1.19.3 IMS-ALG Related Procedures for OMR – Mid-session procedure

The following figure shows a scenario when a new SDP offer/answer exchange due to UE generating a SIP (Re-)INVITE or SIP UPDATE in mid-session in order to add a media component, and the OMR procedures is processed for this new media, with same situation as in 5.2.2.1.19.1 (IMS-ALG bypasses its local GW).

This scenario also applies for situations where a (Re-)INVITE or a SIP UPDATE is issued for updating a media and the OMR procedures is processed again, changing the established media path.

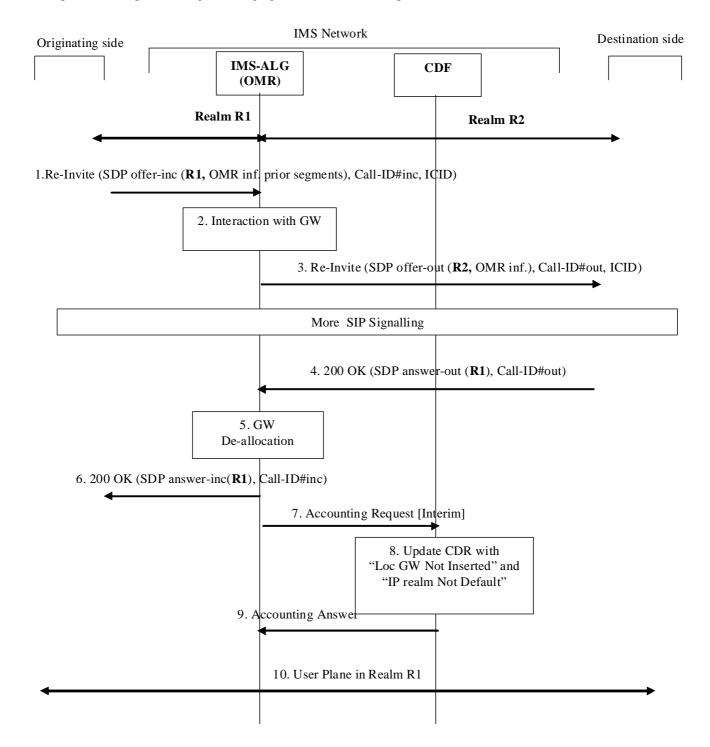


Figure 5.2.2.1.19.3-1: Message Sequence Chart for mid-session procedure with IMS-ALG supporting OMR, IMS-ALG bypasses its GW due to OMR process for the added media.

The same steps described in chapter 5.2.2.1.19.1 apply, with following exceptions:

1 and 3: a Re-INVITE instead of INVITE

- 7. IMS-ALG sends *Accounting-Request* with *Accounting-Record-Type* indicating INTERIM_RECORD to record update of session with "Local GW Not Inserted" and "IP realm Not Default" indications for the media.
- 8-9. The CDF updates the session CDR for the IMS Node and acknowledges the reception of the data.

5.2.2.1.19.4 IMS-ALG Related Procedures for OMR – transcoding

As described in TS 23.228 [201] Annex Q, transcoding is also part of OMR process.

The following flows show session establishment with SDP offer/answer exchange from Originating side towards a Destination side, traversing an IMS Network Node including IMS-ALG function supporting OMR with transcoder inserted by this IMS Node.

Although transcoding aspect is part of the same SDP Offer/Answer different exchanges described in sub-clause 5.2.2.1.19.1 to sub-clause 5.2.2.1.19.3, therefore combined in OMR process, it is reflected here through dedicated flows for simplification.

These procedures apply to IBCF/TrGW only.

5.2.2.1.19.4.1 IMS-ALG Related Procedures for OMR – transcoder provided by IMS-ALG

The following flow describes the situation where IMS-ALG allocates a transcoder for offering an additional transcoding option, and this transcoder is selected.

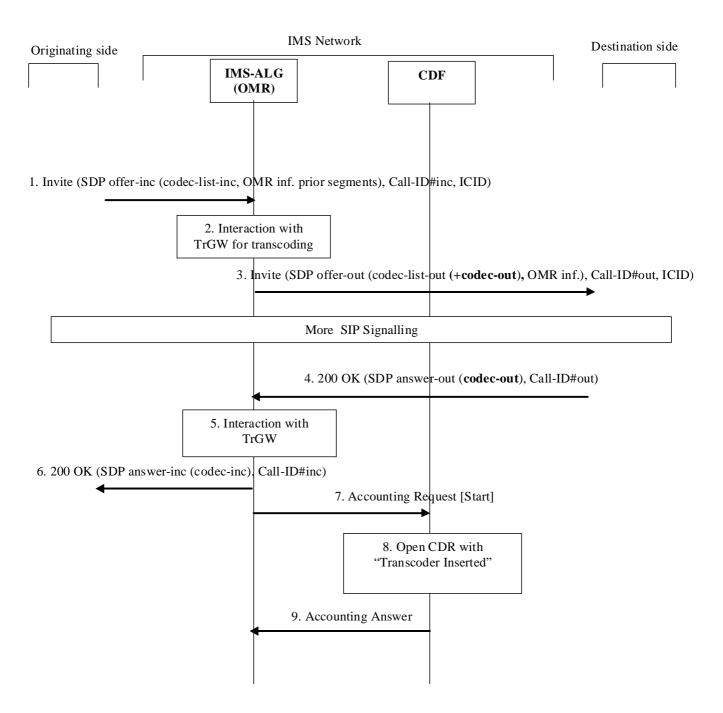


Figure 5.2.2.1.19.4.1-1: Message Sequence Chart for Session establishment with transcoder offered by IMS-ALG is inserted.

- 1. IMS-ALG receives an INVITE with SDP offer-inc (call-ID#-inc) from Originating side, containing a codec-list-inc in the SDP offer, and potential OMR information from prior user plane segments based on an Operator's configuration.
- 2. IMS-ALG interacts with TrGW for transcoder allocation for the purpose of offering an additional codec "codec-
 - 3. IMS-ALG generates INVITE towards Destination side (call-ID#-out), the SDP offer-out containing the new codec-list-out (i.e codec-list-inc enriched with "codec-out"), and also OMR extensions (for transcoding options associated to different segments).

- 4. The destination side answers with 200 OK and SDP answer-out with the selected codec which is the additional one offered by IMS-ALG (i.e codec-out).
- 5. Interaction occurs with TrGW for media configuration with codec-out for the outgoing leg and with codec-inc for the incoming leg (codec-inc is selected by IBCF from the codec-list-inc received in step 1).
- 6. IMS-ALG forwards the SDP answer-inc for the incoming leg, with this codec-inc.
- 7. IMS-ALG sends *Accounting-Request* with *Accounting-Record-Type* indicating START_RECORD to record start of session with "Transcoder Inserted" indication for the media.
- 8-9. The CDF opens a session CDR for the IMS Node and acknowledges the reception of the data.

5.2.2.1.19.4.2 IMS-ALG Related Procedures for OMR – transcoder offered by IMS-ALG but not selected

The following flow describes the situation where IMS-ALG allocates a transcoder for offering an additional transcoding option, and this transcoder is not selected.

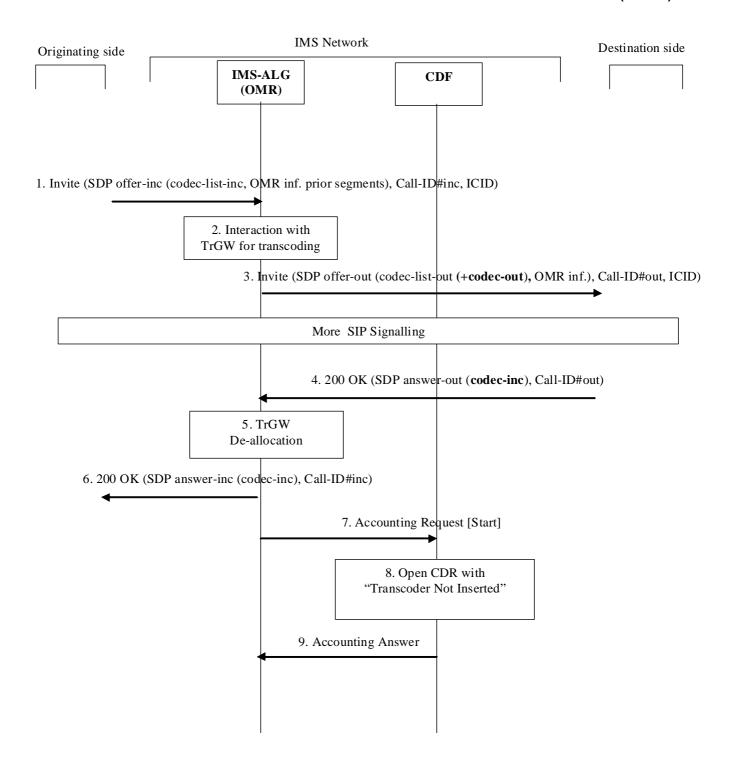


Figure 5.2.2.1.19.4.2-1: Message Sequence Chart for Session establishment with transcoder offered by IMS-ALG is not selected.

- 1. IMS-ALG receives an INVITE with SDP offer-inc (call-ID#-inc) from Originating side, containing a codec-list-inc in the SDP offer, and potential OMR information from prior user plane segments, based on an Operator's configuration.
- 2. IMS-ALG interacts with TrGW for transcoder allocation for the purpose of offering additional codec "codecout".
- 3. IMS-ALG generates INVITE towards Destination side (call-ID#-out), the SDP offer-out containing the new codec-list-out (i.e codec-list-inc enriched with "codec-out"), and also OMR extensions (for transcoding options associated to different segments).

- 4. The destination side answers with 200 OK and SDP answer-out with the selected codec (codec-inc), belonging to the codec-list-inc received in step 1 (original offer).
- 5. Therefore, transcoding is not needed, and TrGW is de-allocated.
- 6. IMS-ALG forwards the SDP answer-inc for the incoming leg, with this codec-inc.
- 7. IMS-ALG sends *Accounting-Request* with *Accounting-Record-Type* indicating START_RECORD to record start of session with "Transcoder Not Inserted" indication for the media.
- 8-9. The CDF opens a session CDR for the IMS Node and acknowledges the reception of the data.

5.2.2.1.20 AS acting as a B2BUA – Single Charging session

The following figure shows the case where an Application Server acts as a B2BUA, and a single offline charging session is created for the established dialogs ("OneChargingSession" option)

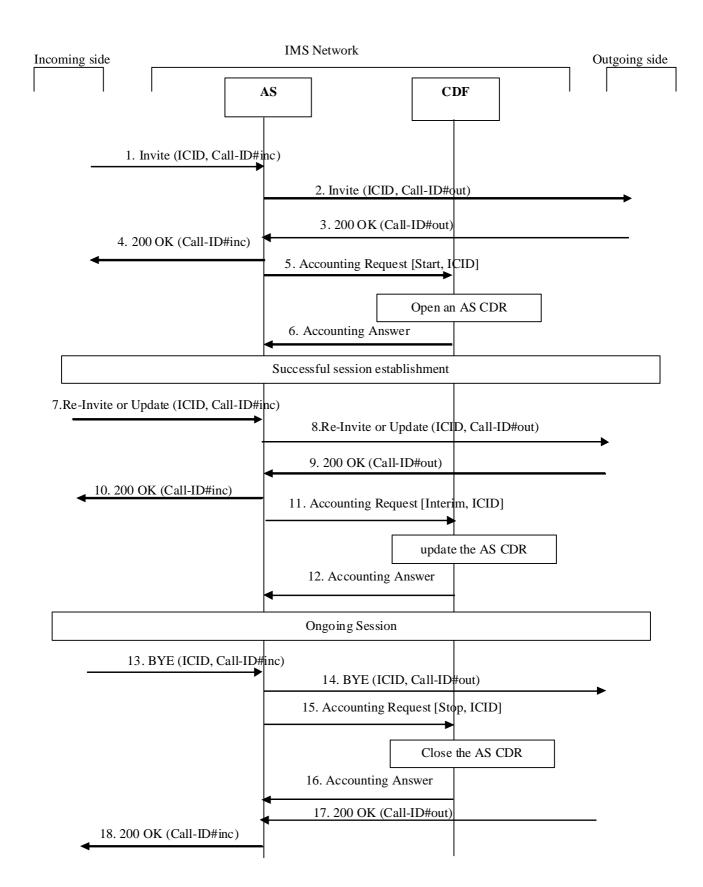


Figure 5.2.2.1.20-1: Message Sequence Chart for AS acting as a B2BUA with single Charging session

1. AS receives the INVITE from Incoming side (Call-ID#inc) containing ICID.

- 2. AS acting as a B2BUA generates INVITE towards Outgoing side (Call-ID#out) with the same ICID as received in step 1.
- 3. 200 OK is received in response to the INVITE (Call-ID#out).
- 4. 200 OK is sent in response to the INVITE (Call-ID#inc).
- 5. AS sends *Accounting-Request* with *Accounting-Record-Type* indicating START_RECORD to record start of a session, provided with ICID and information associated to both Call-ID#inc and Call-ID#out.
- 6. The CDF acknowledges the reception of the *Accounting-Request* with *Accounting-Record-Type* indicating START RECORD and opens a AS CDR.
- 7. AS receives a mid-session (e.g. in order to modify media component(s)) Re-INVITE or UPDATE from Incoming side (Call-ID#inc) for the IMS session (ICID).
- 8. AS generates Re-INVITE or UPDATE towards Outgoing side (Call-ID#out)
- 9-10. AS sends 200 OK (Call-ID#inc) towards Incoming side, when 200 OK (Call-ID#out) response is received from Outgoing side.
- 11. AS sends an *Accounting-Request* with *Accounting-Record-Type* indicating INTERIM_RECORD to record changes associated to Call-ID#inc or/and Call-ID#out (e.g changed media component(s)) in the AS CDR for the IMS session (ICID).
- 12. The CDF acknowledges the reception of the data and updates the AS CDR.
- 13. AS receives BYE from Incoming side (Call-ID#inc)
- 14. AS sends BYE towards Outgoing side (Call-ID#out)
- 15. AS sends an *Accounting-Request* with *Accounting-Record-Type* indicating STOP_RECORD to record stop of a session in the AS CDR for the IMS session (ICID).
- 16. The CDF acknowledges the reception of the data and closes the AS CDR.
- 17-18. AS sends 200 OK(Call-ID#inc) towards Incoming side, when 200 OK (Call-ID#out) response is received from Outgoing side.

5.2.2.1.21 Session Establishment for Roaming Architecture for Voice over IMS with Local Breakout

The following figure shows the Diameter transactions initiated by the P-CSCF, S-CSCF, IBCF, and Transit and Roaming Function towards the CDF that are required for a Roaming Architecture for Voice over IMS with Local Breakout in each IMS network during session establishment. This example pertains to the flow in Annex M.3.1.3 in TS 23.228 [201] in which loopback and OMR procedures are applied between the Visited Network and the Home Network serving UE A.

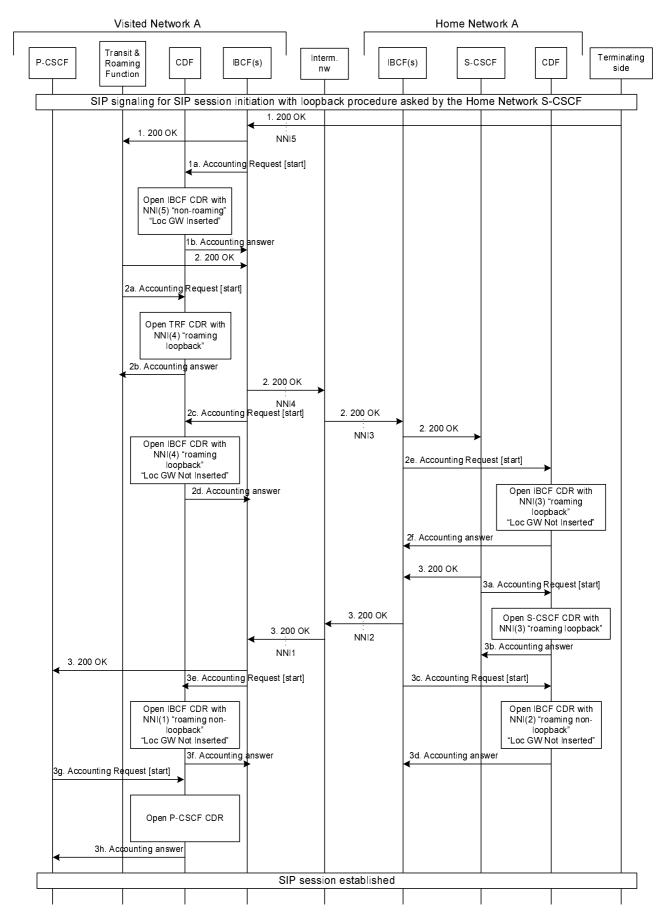


Figure 5.2.2.1.21-1: Message Sequence Chart for Roaming Architecture for Voice over IMS with Local Breakout with "VPLMN routing" and TRF

1.	The session initiation is acknowledged by the 200 OK by the termination side and received by the IBCF in the Visited Network A.
1a.	IBCF sends Accounting-Request with Accounting-Record-Type indicating START_RECORD to record start of session with "Local GW Inserted" indication and with information on the non-roaming NNI 5 used for interconnection towards the terminating network.
1b.	The CDF acknowledges the reception of the data and opens an IBCF CDR.
2.	The Visited Network A TRF performs the loopback procedure and the session acknowledgement is routed towards the Home network through an IBCF.
2a.	Transit and Roaming Function sends <i>Accounting-Request</i> with <i>Accounting-Record-Type</i> indicating START_RECORD to record start of session and indicating loopback routing from the roaming NNI.
2b.	The CDF acknowledges the reception of the data and opens a TRF CDR.
2c.	IBCF sends <i>Accounting-Request</i> with <i>Accounting-Record-Type</i> indicating START_RECORD to record start of session with "Local GW Not Inserted" indication and with information on the roaming NNI 4 interconnecting to the intermediate network for the loopback path.
2d.	The CDF acknowledges the reception of the data and opens an IBCF CDR.
2e.	IBCF sends <i>Accounting-Request</i> with <i>Accounting-Record-Type</i> indicating START_RECORD to record start of session with "Local GW Not Inserted" indication and with information on the roaming NNI 3 interconnecting to the intermediate network for the loopback path.
2f.	The CDF acknowledges the reception of the data and opens an IBCF CDR.
3.	The S-CSCF in the Home Network A routes the session acknowledgement towards the Visited Network A through an IBCF.
3a.	S-CSCF sends <i>Accounting-Request</i> with <i>Accounting-Record-Type</i> indicating START_RECORD to record start of session and indicating loopback routing to the roaming NNI.
3b.	The CDF acknowledges the reception of the data and opens an IBCF CDR.
3c.	IBCF sends <i>Accounting-Request</i> with <i>Accounting-Record-Type</i> indicating START_RECORD to record start of session with "Local GW Not Inserted" indication and with information on the roaming NNI 2 interconnecting to the intermediate network for the non-loopback path.
3d.	The CDF acknowledges the reception of the data and opens an IBCF CDR.
3e.	IBCF sends <i>Accounting-Request</i> with <i>Accounting-Record-Type</i> indicating START_RECORD to record start of session with "Local GW Not Inserted" indication and with information on the roaming NNI 1 interconnecting to the intermediate network for the non-loopback path.
3f.	The CDF acknowledges the reception of the data and opens an IBCF CDR.
3g.	P-CSCF sends <i>Accounting-Request</i> with <i>Accounting-Record-Type</i> indicating START_RECORD to record start of session.
3h.	The CDF acknowledges the reception of the data and opens an IBCF CDR.

5.2.2.1.22 Service Continuity using ATCF

Service Continuity using ATCF is specified in TS 23.237 [407].

Alternative "OneChargingSession" option is also reflected in the different flows description, i.e a single charging session from ATCF.

5.2.2.1.22.1 UE originating call (CS only) through ATCF

In this flow, Call-ID #1 is for serving leg and Call-ID #2 is for home leg of CS access leg.

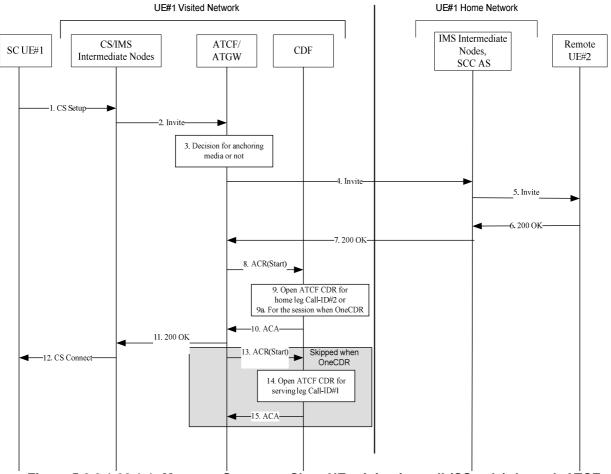


Figure 5.2.2.1.22.1-1: Message Sequence Chart UE originating call (CS only) through ATCF

- 1. The SCC session is initiated by UE#1 sending a Call Setup.
- 2. After processing at CS/PS intermediate nodes, the resulting INVITE goes through the ATCF in the UE#1 serving network.
- 3. The ATCF may decide whether to anchor the media session, and allocate if needed, ATGW resources to it.
- 4. The ATCF create an INVITE request message and send it to the UE#1 Home Network SCC AS
- 5. The call setup proceeds and is routed to the remote UE-2
- 6-7. On response 200 OK from the remote UE#2, response 200 OK is transmitted to UE#1 serving network
- 8. Upon reception of the final response, the ATCF sends an *Accounting-Request* with *Accounting-Record-Type* indicating START_RECORD to record start of a user session/media component in the ATCF CDR for the IMS session.
- 9-10. The CDF from the Serving network opens an ATCF CDR for the home leg (Call-ID#2) and acknowledges the reception of the data.
- 9a-10. Alternatively, when "OneChargingSession", the CDF opens an ATCF CDR related to the IMS session, with serving leg and home leg, and acknowledges the reception of the data.
- 11-12. The final response to SIP Invite (Call ID #1) is transmitted.
- 13-15. Same as 8-9-10 but opening a ATCF CDR for the serving leg (Call-ID#1)
 - Steps 13 to 15 are not applicable for the "OneChargingSession" option.

5.2.2.1.22.1A UE originating call (PS only) through ATCF

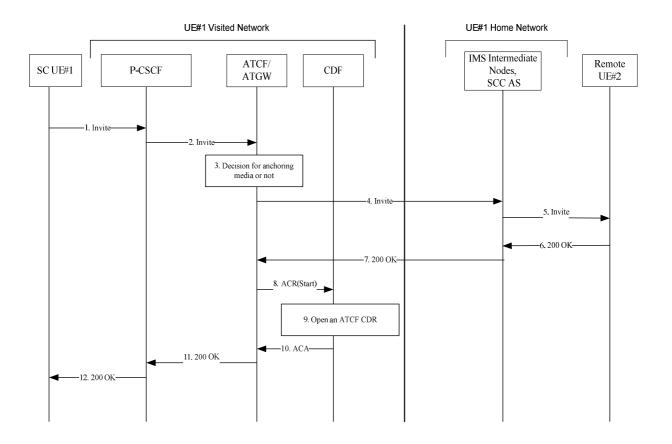


Figure 5.2.2.1.22.1A -1: Message Sequence Chart UE originating call (PS only) through ATCF

- 1. The SCC session is initiated by UE#1 sending an INVITE.
- 2. After processing at P-CSCF, the resulting INVITE goes through the ATCF in the UE#1 Visited Network.
- 3. The ATCF may decide whether to anchor the media session, and allocate if needed, ATGW resources to it.
- 4. The ATCF forwards the INVITE request message to the UE#1 Home Network SCC AS.
- 5. The call setup proceeds and is routed to the remote UE#2.
- 6-7 On response 200 OK from the remote UE#2, response 200 OK is transmitted to UE#1 Visited Network.
- 8. Upon reception of the final response, the ATCF sends an *Accounting-Request* with *Accounting-Record-Type* indicating START_RECORD to record start of a user session/media component in the ATCF CDR for the IMS session.
- 9-10. The CDF from UE#1 Visited Network opens an ATCF CDR and acknowledges the reception of the data.
- 11-12. The final response to SIP Invite is transmitted.

5.2.2.1.22.2 UE terminating call (CS only) through ATCF

In this flow, Call-ID #1 is for serving leg and Call-ID #2 is for home leg.

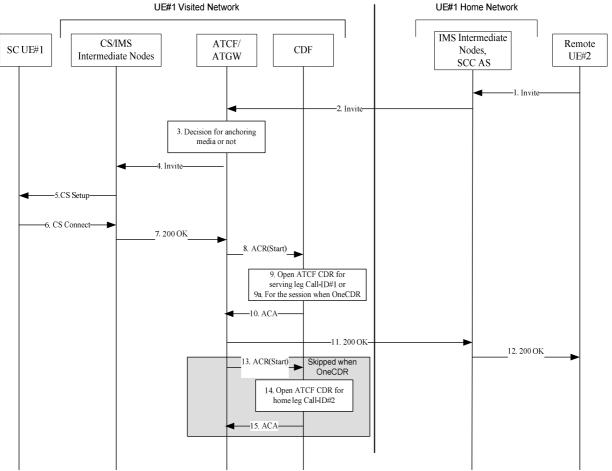


Figure 5.2.2.1.22.2-1: Message Sequence Chart UE terminating call (CS only) through ATCF

- 1. The SCC session is initiated by UE #2 sending an INVITE towards UE-1
- 2. The call setup proceeds and is routed to the UE-1
- 3. The ATCF may decide whether to anchor the media session, and allocate if needed, ATGW resources to it.
- 4. The ATCF create an INVITE request message and send it to the CS/PS intermediate nodes.
- 5. After processing at CS/PS intermediate nodes, the resulting message is sent to UE #1.
- 6. The response is transmitted to CS/PS intermediate nodes.
- 7. After processing at CS/PS intermediate nodes, the 200 OK message is sent to ATCF.
- 8. Upon reception of the final response, the ATCF in the terminating network sends an *Accounting-Request* with *Accounting-Record-Type* indicating START_RECORD to record start of a user session/media component in the ATCF CDR.
- 9-10. The CDF from the Terminating serving network opens an ATCF CDR for the serving leg (Call ID #1) and acknowledges the reception of the data.
- 9a-10 Alternatively, when "OneChargingSession", the CDF opens a ATCF CDR related to the IMS session (ICID) with serving leg and home leg, and acknowledges the reception of the data.
- 11-12. The final response to SIP Invite (Call ID #2) is transmitted.
- 13-15. Same as 8-9-10 but for the home leg (Call ID #2).

Steps 13 to 15 are not applicable for the "OneChargingSession" option.

5.2.2.1.22.2A UE terminating call (PS only) through ATCF

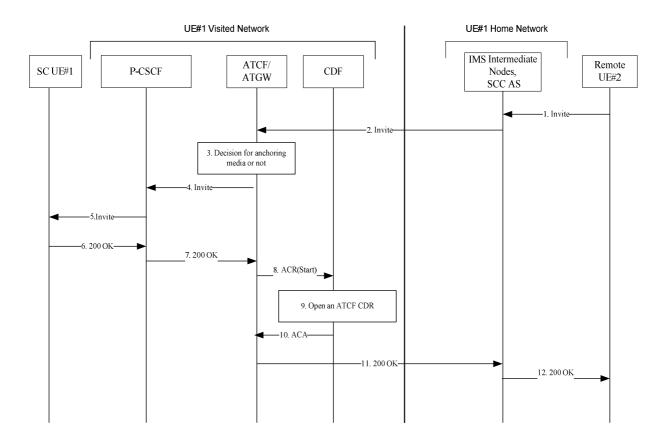


Figure 5.2.2.1.22.2A-1: Message Sequence Chart UE terminating call (PS only) through ATCF

- 1. The SCC session is initiated by UE #2 sending an INVITE towards UE#1.
- 2. The call setup proceeds and is routed to the UE#1.
- 3. The ATCF may decide whether to anchor the media session, and allocate if needed, ATGW resources to it.
- 4. The ATCF forwards the INVITE request message to the P-CSCF.
- 5. After processing at P-CSCF, the resulting message is sent to UE #1.
- 6. The response is transmitted to P-CSCF.
- 7. After processing at P-CSCF, the 200 OK is sent to ATCF.
- 8. Upon reception of the final response, the ATCF sends an *Accounting-Request* with *Accounting-Record-Type* indicating START_RECORD to record start of a user session/media component in the ATCF CDR.
- 9-10. The CDF from UE#1 Visited Network opens an ATCF CDR and acknowledges the reception of the data.
- 11-12. The final response to SIP Invite is transmitted.

5.2.2.1.22.3 UE session transfer PS to CS using ATCF

In this flow, Call-ID #1 is for PS access leg, Call-ID #1' for serving leg of CS access leg and Call-ID #2' for home leg of CS access leg.

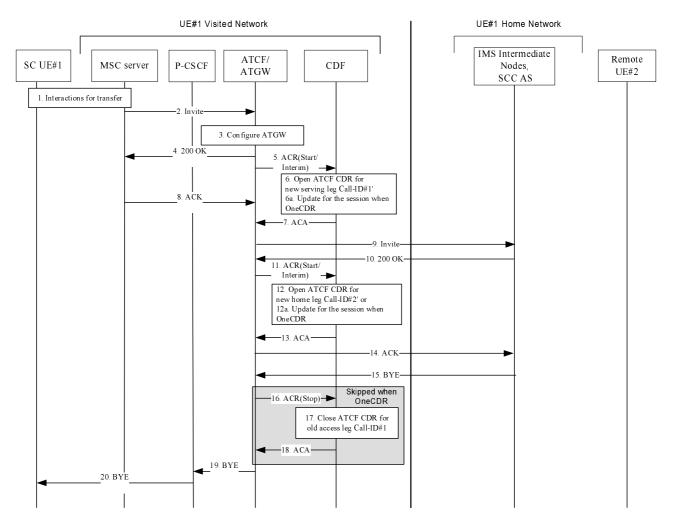


Figure 5.2.2.1.22.3-1: Message Sequence Chart UE session transfer PS to CS using ATCF

- 1. UE has an ongoing session under PS with media anchored in ATGW, and interactions between UE, RAN, MME/SGSN and MSC take place for session transfer to CS.
- 2. MSC server sends the resulting INVITE towards the ATCF in the UE#1 serving network.
- 3. The media session is anchored in ATGW: the ATCF updates the ATGW with new CS access leg resource.
- 4. The ATCF sends 200 OK answer to MSC server for switching the media path.
- 5-7. the ATCF sends an *Accounting-Request* with *Accounting-Record-Type* indicating START_RECORD to record start of a user session/media component in the ATCF CDR for the serving leg of new CS access leg.
- 5-6a-7. Alternatively, when "OneChargingSession", the ATCF sends an *Accounting-Request* with *Accounting-Record-Type* indicating INTERIM_RECORD to record modification of the ATCF CDR with the serving leg of new CS access leg. The CDF updates ATCF CDR related to the IMS session, with new serving leg, and acknowledges the reception of the data.
- 8. ACK from MSC server to ATCF
- 9. The ATCF creates and sends a SIP INVITE request via a new dialog to the SCC AS for indicating the transfer has taken place.

- 10. The SCC AS sends a 200 OK confirmation response to the ATCF containing SDP answer stored during the original session establishment procedure.
- 11-13. The ATCF sends an *Accounting-Request* with *Accounting-Record-Type* indicating START _RECORD to record start of a user session/media component in the ATCF CDR for home leg of new CS access leg.
- 11-12a-13 Alternatively, when "OneChargingSession", the ATCF sends an *Accounting-Request* with *Accounting-Record-Type* indicating INTERIM_RECORD to record modification of the ATCF CDR with the home leg of new CS access leg. The CDF updates ATCF CDR related to the IMS session, with new home leg, and acknowledges the reception of the data.
- 14. The ACTF acknowledges the 200 OK.
- 15, 19-20 The SCC AS terminates the old PS access leg, by sending a SIP BYE request.
- 16-18. The ATCF sends an *Accounting-Request* with *Accounting-Record-Type* indicating STOP_RECORD to close the ATCF CDR for the old PS access leg (conducted for both serving and home leg of the old PS access leg if flow 5.2.2.1.22.4 precedes for the same session).

Steps 16 to 18 are not applicable for the "OneChargingSession" option.

5.2.2.1.22.4 UE session transfer CS to PS using ATCF

In this flow, Call-ID#1 for serving leg of old CS access leg and Call-ID#2 for home leg of old CS access leg, Call-ID#1 is for serving leg of new PS access leg, and Call-ID#2 is for home leg of new PS access leg.

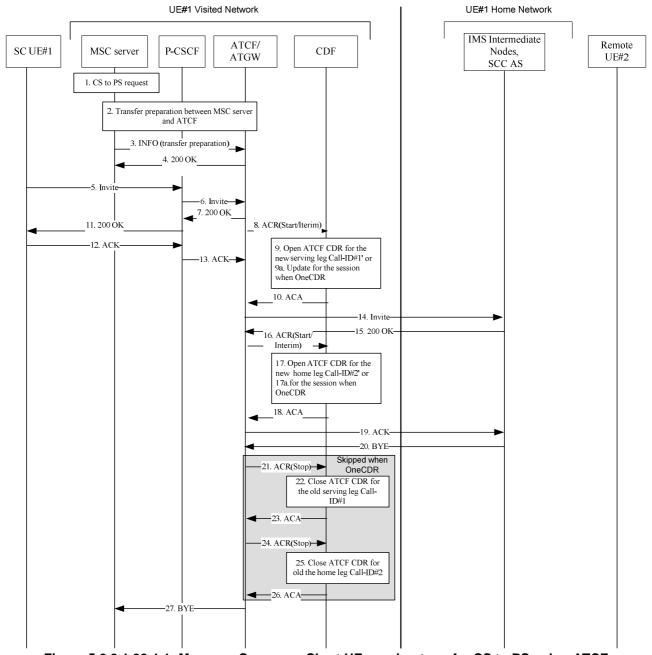


Figure 5.2.2.1.22.4-1: Message Sequence Chart UE session transfer CS to PS using ATCF

- 1. UE has an ongoing session under CS with media anchored in ATGW, and interactions between UE, RAN, MME/SGSN and MSC take place for session transfer to PS.
- 2. Transfer preparation procedure between MSC server and ATCF, the MSC interacts with UE for handover.
- 3. The MSC server sends a SIP INFO request containing a session transfer preparation to the ATCF to instruct the ATCF that media should be switched to the new access leg.
- 4. The ATCF sends 200 OK answer to MSC server for switching the media path..
- 5-6. UE A sends an SIP INVITE request towards the ATCF to move the session control to the PS access.
- 7,11. The ATCF sends a 200 OK response to the UE.
- 8-10. The ATCF sends an *Accounting-Request* with *Accounting-Record-Type* indicating START_RECORD to record start of a user session in the ATCF CDR for the serving leg of the new PS access leg.

- 8-9a -10. Alternatively, when "OneChargingSession", the ATCF sends an *Accounting-Request* with *Accounting-Record-Type* indicating INTERIM_RECORD to record modification of the ATCF CDR with the serving leg of new PS access leg. The CDF updates ATCF CDR related to the IMS session, with new serving leg, and acknowledges the reception of the data.
- 12-13. UE acknowledges the 200 OK.
- 14. The ATCF creates and sends a SIP INVITE request via a new dialog to the SCC AS for indicating the transfer has taken place.
- 15. The SCC AS sends a 200 OK confirmation response to the ATCF containing SDP answer stored during the original session establishment procedure.
- 16-18. The ATCF sends an *Accounting-Request* with *Accounting-Record-Type* indicating START_RECORD to record start of a user session in the ATCF CDR for the home leg of the new PS access leg.
- 16-17a -18. Alternatively, when "OneChargingSession", the ATCF sends an *Accounting-Request* with *Accounting-Record-Type* indicating INTERIM_RECORD to record modification of the ATCF CDR with the home leg of new PS access leg. The CDF updates ATCF CDR related to the IMS session, with new home leg, and acknowledges the reception of the data.
- 20, 27 The SCC AS terminates the old CS access leg, by sending a SIP BYE request.
- 21-23. The ATCF sends an *Accounting-Request* with *Accounting-Record-Type* indicating STOP_RECORD to close the ATCF CDR for the serving leg of old CS access leg.
- 24-26. The ATCF sends an *Accounting-Request* with *Accounting-Record-Type* indicating STOP_RECORD to close the ATCF CDR for the home leg of old CS access leg.
 - Steps 21 to 26 are not applicable for the "OneChargingSession" option.

5.2.2.2 Message Flows - Error Cases and Scenarios

This clause describes various error cases and how these should be handled. The error cases are grouped into the following categories:

- Failure in SIP Related Procedures:
 - Session Related Error Scenarios;
 - Session Unrelated Error Scenarios.
- Errors in Diameter (Accounting) Related Procedures.

5.2.2.2.1 Session Related SIP Procedures- Reception of SIP error messages

A SIP session is closed abnormally by the reception of a BYE message indicating the reason for such termination.

In this case, an ACR [Stop] message that includes an appropriate error indication is sent.

5.2.2.2.2 Session Related SIP Procedures - SIP session failure

All nodes involved in the SIP session are expected to exercise some kind of session supervision. In case a node detects an error in the SIP session, such as a timeout or the occurrence of an invalid SIP message that results in the inability to maintain the session, this IMS node will generate a BYE message towards both ends of the connection.

The node that sent the BYE to trigger session termination identifies the cause of the failure in the ACR [Stop] towards the CDF. All other nodes, i.e. those that receive the BYE, are not aware of an error, and therefore they treat this situation as any normal SIP session termination.

5.2.2.2.3 Session Unrelated SIP procedures

As described in clause 5.1.2.1.2, a session unrelated SIP procedure may either be completed with the reception of a 200OK, or a SIP error message. If the latter occurs, i.e. there is a failure in the procedure, the ACR [Event] sent towards the CDF includes an appropriate error indication.

5.2.2.2.4 CDF Connection Failure

When the connection towards the primary CDF is broken, the process of sending accounting information should continue towards a secondary CDF (if such a CDF is configured). For further CDF connection failure functionality, see clause "*Transport Failure Detection*" in IETF RFC 3588 [401].

If no CDF is reachable the network element may buffer the generated accounting data in non-volatile memory. Once the CDF connection is working again, all accounting messages stored in the buffer is sent to the CDF, in the order they were stored in the buffer.

5.2.2.2.5 No Reply from CDF

In case an IMS node does not receive an ACA in reply to an ACR, it may repeat the ACR message. The waiting time until a repetition is sent, and the maximum number of repetitions are both configurable by the operator. When the maximum number of repetitions is reached and still no ACA reply has been received, the IMS node executes the CDF connection failure procedure as specified above.

If retransmitted ACRs are sent, they are marked with the T-flag as described in IETF RFC 3588 [401], in order to allow duplicate detection in the CDF, as specified in the next clause.

5.2.2.2.6 Duplicate Detection

A Diameter client marks possible duplicate request messages (e.g. retransmission due to the link failover process) with the T-flag as described in IETF RFC 3588 [401].

If the CDF receives a message that is marked as retransmitted and this message was already received, then it discards the duplicate message. However, if the original of the re-transmitted message was not yet received, it is the information in the marked message that is taken into account when generating the CDR. The CDRs are marked if information from duplicated message(s) is used.

5.2.2.2.7 CDF Detected Failure

The CDF closes a CDR when it detects that expected Diameter ACRs for a particular SIP session have not been received for a period of time. The exact behaviour of the CDF is operator configurable.

5.2.3 CDR generation

Editor's Note: FFS

5.2.4 GTP' record transfer flows

GTP' is not used between CDF and CGF for IMS offline charging because CDF and CGF are combined into CCF (see clause 4.2).

NOTE: Vendors may nevertheless implement a separate CDF and CGF for IMS offline charging. In this case, it is recommended that the approach chosen conforms to the principles and protocol applications specified in TS 32.295 [54].

5.2.5 Bi CDR file transfer

The CGF will receive charging events from each AS involved in a SIP dialog. This may result in multiple CDRs, some of these CDRs may be redundant for billing purposes. When preparing these CDRs for the BD, the CGF may elect not to send some CDRs or may perform consolidation before transfer based on the operator's configuration.

5.3 IMS Online Charging Scenarios

5.3.1 Basic Principles

IMS online charging uses the Credit Control application that is specified in TS 32.299 [50].

Three cases for online charging are distinguished:

- Immediate Event Charging (IEC); and
- Event Charging with Unit Reservation (ECUR), and
- Session Charging with Unit Reservation (SCUR)

Both stage 2 and stage 3 mechanisms for the three cases for online charging are detailed in TS 32.299 [50].

In the case of Immediate Event Charging (IEC), granting units to the IMS network element is performed in a single operation that also includes the deduction of the corresponding monetary units from the subscriber's account. The charging process is controlled by the corresponding credit control request which is sent for a given credit control event.

In contrast, Event Charging with Unit Reservation (ECUR) also includes the process of requesting, reserving, releasing and returning unused units for events. The deduction of the corresponding monetary units then occurs upon conclusion of the ECUR transaction. In this case, the credit control request is used to control the credit control session.

Session Charging with Unit Reservation (SCUR) is used for credit control of sessions. SCUR also includes the process of requesting, reserving, releasing and returning unused units for sessions, and the deduction of the corresponding monetary units. During a SIP session there can be repeated execution of unit reservation and debit operations as specified in TS 32.299 [50].

The IMS network element may apply IEC, where CCR Event messages are generated, or ECUR, using CCR Initial, and Termination or SCUR. The decision whether to apply IEC, ECUR or SCUR is based on the service and/or operator's policy.

The CTF uses CCR Initial, Update, Terminate in procedures related to successful SIP sessions. It uses CCR Events (Event or Initial, Terminate depending on whether IEC or ECUR/SCUR applies) for unsuccessful SIP sessions and for session unrelated procedures. Further details are specified in the tables below.

It is operator configurable in the nodes for which SIP method a *Credit Control Request* is sent. The table below describes all possible CCRs that might be sent from an IMS GWF or an MRFC or an application server.

It is configurable for the operators to enable or disable the generation of a CCR message by the IMS node in response to a particular "Triggering SIP Method".

Table 5.3.1.1: Credit Control Request Messages Triggered by SIP Methods for IMS-GWF or AS

Diameter Message	Triggering SIP Method
CCR [Initial]	SIP INVITE (SCUR)
	SIP NOTIFY (ECUR)
	SIP MESSAGE (ECUR)
	SIP REGISTER (ECUR)
	SIP SUBSCRIBE (ECUR)
	SIP REFER (ECUR)
	SIP PUBLISH (ECUR)
CCR [Update]	SIP 200 OK acknowledging a SIP INVITE, RE-INVITE or SIP UPDATE [e.g. change in media
	components] (SCUR)
	RE-INVITE or SIP UPDATE [e.g. change in media components] (SCUR)
	Expiration of quota, Validity time expiry or other authorization triggers (quota threshold reached,). (SCUR)
	Any SIP message (except those triggering a CCR INITIAL or those not covered by the above
	triggers for CCR UPDATE) conveying a SDP offer or its associated SDP answer before SIP
	session establishment (SCUR)
	SIP 1xx provisional response, mid-dialog requests, mid-dialog responses and SIP INFO
	embedding RTTI XML body
	SIP Response (4xx, 5xx or 6xx), indicating an unsuccessful SIP RE-INVITE or SIP UPDATE
	(SCUR)
CCR [Terminate]	SIP BYE message (both normal and abnormal session termination cases) (SCUR)
	SIP 200 OK acknowledging non-session related SIP messages (ECUR)
	Aborting a SIP session set-up procedure, using an internal trigger, or a SIP
	CANCEL.(SCUR/ECUR)
	Deregistration (see NOTE) (SCUR/ECUR)
	SIP Final Response 2xx (including 202 response to REFER, except SIP 200 OK) (ECUR)
	SIP Final/Redirection Response 3xx (SCUR/ECUR)
	SIP Final Response (4xx, 5xx or 6xx), indicating an unsuccessful SIP session set-up procedure
	(SCUR)
	SIP Final Response (4xx, 5xx or 6xx), indicating an unsuccessful session-unrelated procedure
000 := .:	(ECUR)
CCR [Event]	SIP NOTIFY (IEC)
	SIP MESSAGE (IEC)
	SIP REGISTER (IEC)
	SIP SUBSCRIBE (IEC)
	SIP REFER (IEC)
	SIP PUBLISH (IEC)
	SIP Final Response (4xx, 5xx or 6xx), indicating an unsuccessful session-unrelated procedure
	(IEC)

Table 5.3.1.2: Credit Control Request messages triggered by SIP Methods for MRFC

Diameter Message	Triggering SIP Method		
CCR [Initial]	SIP INVITE(SCUR) for initiating a multimedia ad hoc conferencing session		
CCR [Update]	SIP RE-INVITE or SIP UPDATE[e.g. change in media components](SCUR)		
	SIP BYE message		
	Expiration of quota, Validity time expiry or other authorization triggers (quota threshold reached,		
). (SCUR)		
CCR [Terminate]	SIP BYE message(both normal and abnormal session termination cases)(SCUR)		
	SIP Final Response with error codes 4xx, 5xx or 6xx indicating termination of an ongoing		
	session(SCUR)		
	SIP CANCEL(SCUR)		

5.3.2 Diameter Message Flows and Types

This clause describes the message flows for the event charging procedures on the Ro interface. The IMS functions providing online charging *via* the Ro interface are the S-CSCF with IMS GWF, the AS and the MRFC.

NOTE: The following subclauses only show the scenarios of the S-CSCF with IMS-GWF case and the AS case. The scenarios of the MRFC are FFS.

5.3.2.1 Immediate Event Charging (IEC)

This clause provides the details of the "Debit Units" operation specified in TS 32.299 [50].

5.3.2.1.1 Message Flows - Successful Cases and Scenarios

5.3.2.1.1.1 IEC – Debit Units Operation

The transactions that are required on the Ro interface in order to perform IEC with Debit Units operations are carried out as described in TS 32.299 [50] where "CTF" refers to IMS network element. The Debit Units operation may alternatively be carried out prior to, concurrently with or after service/content delivery. The IMS network element must ensure that the requested service execution is successful, when this scenario is used.

Editor's Note: Must be aligned with TS 32.299 [50].

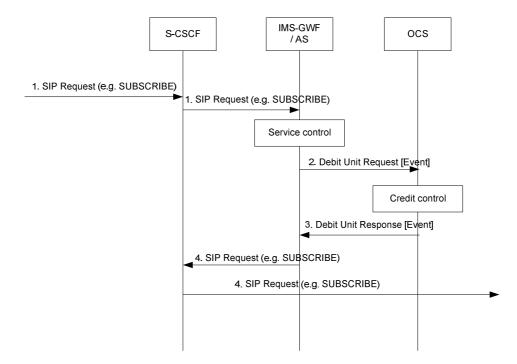
5.3.2.1.1.2 Scenarios

The following figure shows the Diameter credit control transactions that are required between the IMS-GWF/AS and the OCS for session-unrelated IMS procedures, i.e. those that relate to the CCR [Event], as listed in Table 5.3.1.

SIP messages and Diameter transactions associated with these charging scenarios are shown primarily for general information and to illustrate the charging triggers. They are not intended to be exhaustive and depend on the Diameter Credit Control Requests triggers configured by the operator.

Scenario 1: Successful session unrelated case

NOTE: The Debit Units operation is carried out prior to service/content delivery.



- A session unrelated SIP Request (e.g. SUBSCRIBE) is received in the S-CSCF. The S-CSCF forwards this
 request to the IMS-GWF/AS.
- The IMS-GWF/AS sends a Debit Unit Request (CC-Request-Type=EVENT_REQUEST) to the OCS, requesting units in order to provide the service.
- 3) The OCS sends the Debit Unit Response to acknowledge the Debit Unit Request, granting the requested units.
- 4) The IMS-GWF/AS and the S-CSCF forward the SIP Request.

Figure 5.3.2.1.1.2-1: Message Sequence Chart for Session-Unrelated Procedure

5.3.2.1.2 Message Flows - Error Cases and Scenarios

This clause describes various error cases and how these should be handled.

The failure handling behaviour is locally configurable in the IMS network element. If the *Direct-Debiting-Failure-Handling* AVP is not used, the locally configured values are used instead.

5.3.2.1.2.1 Reception of SIP Error Messages

If SIP errors in SIP response (4xx, 5xx or 6xx) occur during service delivery, as defined in TS 24.228 [202] and TS 23.218 [203], it is up to the IMS network element to determine to what extent the service was delivered before the error occurred and act appropriately with respect to charging. This may imply that no units at all (or no more units) are debited.

5.3.2.1.2.2 Debit Units Operation Failure

This case comprises situations where either no, or an erroneous response, is received from the OCS. The "no response" case is detected by the IMS network element when the connection supervision timer Tx expires (IETF RFC 4006 [402]) before a response *Credit-Control-Answer* (CCA) is received. The case of receiving an erroneous response implies that the IMS network element receives a *Credit-Control-Answer* (CCA), which it is unable to process, while Tx is running. The failure handling complies with the failure procedures for "Direct Debiting" scenario described in IETF RFC 4006 [402].

5.3.2.1.2.3 Duplicate Detection

The detection of duplicate request is needed and must be enabled. To speed up and simplify as much as possible the duplicate detection, the all-against-all record checking should be avoided and just those records marked as potential duplicates need to be checked against other received requests (within a reasonable time window) by the receiver entity.

The IMS network element marks the request messages that are retransmitted after a link failover as possible duplicates with the T-flag as described in [201]. For optimized performance, uniqueness checking against other received requests is only necessary for those records marked with the T-flag received within a reasonable time window. This focused check is based on the inspection of the *Session-Id* and *CC-Request-Number* AVP pairs.

5.3.2.2 Event Charging with Unit Reservation (ECUR) and Session Charging with Unit Reservation (SCUR)

This clause provides the details of the "Reserve Units" and "Debit Units" operation specified in TS 32.299 [50].

5.3.2.2.1 Message Flows - Successful Cases and Scenarios

5.3.2.2.1.1 ECUR and SCUR - Reserve Units and Debit Units Operations

The transactions that are required on the Ro interface in order to perform ECUR/SCUR with Reserve Units and Debit Units operations is carried out as described in TS 32.299 [50] where "CTF" refers to an IMS network element. Multiple replications of both of these operations are possible.

5.3.2.2.1.2 Expiration of Reservation Validity

This clause defines how reserved units are returned, if not used, within a reasonable time. It should be possible that both, reservation and SIP sessions are cancelled or only the reservation is cancelled without removing the SIP session.

5.3.2.2.1.3 Scenarios

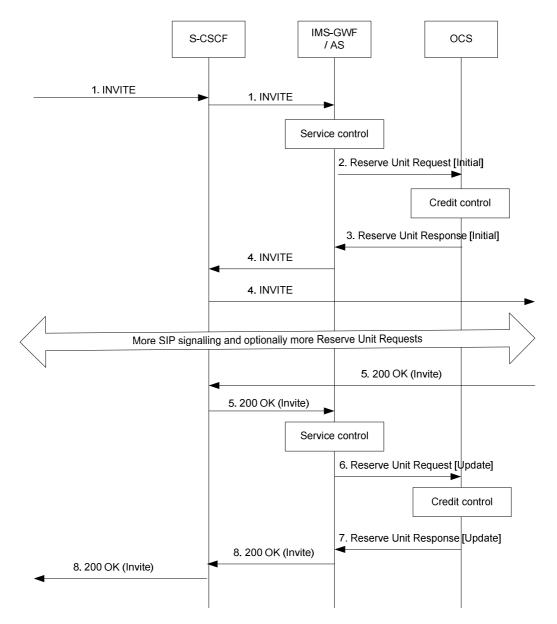
The following figure shows the Diameter credit control transactions that are required between the IMS-GWF/AS and the OCS for session-related and session-unrelated IMS procedures.

The SIP messages and Diameter transactions associated with these charging scenarios are shown primarily for general information and to illustrate the charging triggers. They are not intended to be exhaustive and they depend on the Diameter Credit Control Requests triggers configured by the operator.

5.3.2.2.1.3.1 Session Related Procedures (SCUR)

Scenario 1: Successful Session Establishment

The following figure shows the Diameter credit control transactions that are required in the IMS-GWF/AS during a SIP session establishment.

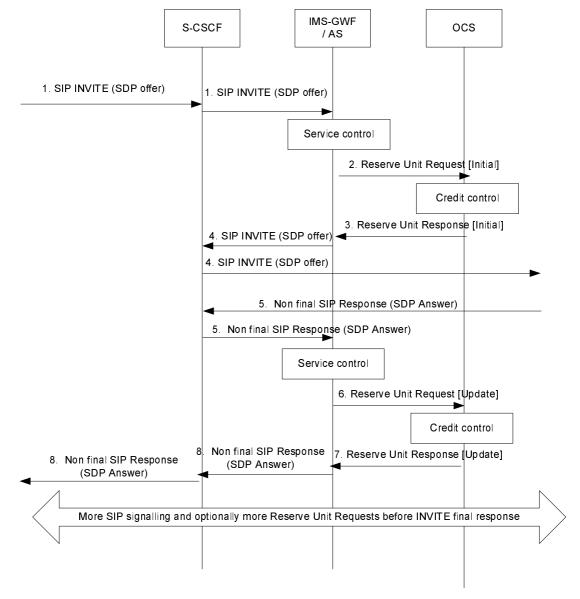


- 1) An initial SIP Invite Request is received in the S-CSCF. This request is forwarded to the IMS-GWF/AS.
- 2) The IMS-GWF/AS sends a Reserve Unit Request (CC-Request-Type =INITIAL_REQUEST) to the OCS requesting service units. The online credit control session is initiated.
- 3) The OCS grants units in the Reserve Unit Response.
- 4) The IMS-GWF/AS and S-CSCF forward the initial INVITE.
- 5) A final response is received in the IMS-GWF/AS.
- 6) If the trigger is active, the 200 OK answer triggers a Reserve Unit Request (CC-Request-Type =UPDATE_REQUEST) in the IMS-GWF/AS in order to update the credit control session. New service units are requested. Also the used service units (if any) are reported.
- 7) The OCS sends the Reserve Unit Response to acknowledge the Reserve Unit Request. New service units are granted.
- 8) The final answer is forwarded.

Figure 5.3.2.2.1.3.1-1: Message Sequence Chart for Successful Session Establishment

Scenario 2: Successful Session Establishment with Early Media Negotiation

The following figure shows the Diameter transactions that are required in the IMS-GWF/AS during a SIP session establishment in which SDP negotiation is completed before a final response to the initial INVITE is exchanged.

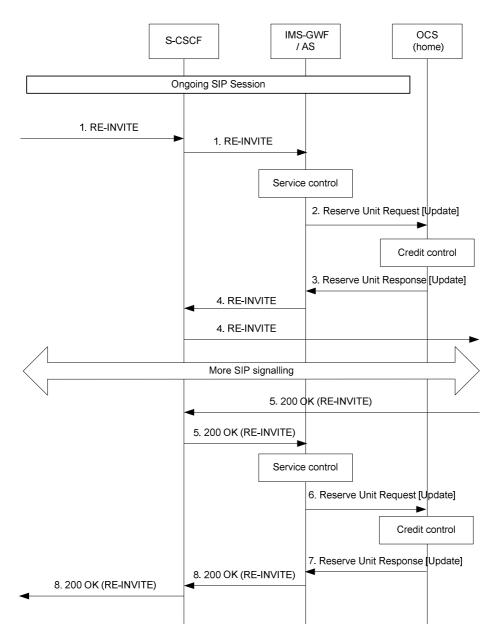


- An initial SDP offer is conveyed in a SIP INVITE message. The SIP INVITE message received in the S-CSCF is forwarded to the IMS-GWF/AS.
- 2) In this example, the SDP offer is conveyed in a SIP request which implies the start of the online session towards the OCS. The IMS-GWF/AS sends a Reserve Unit Request (CC-Request-Type =INITIAL_REQUEST) to the OCS requesting service units. The online credit control session is initiated.
- 3) The OCS grants units in the Reserve Unit Response.
- 4) The IMS-GWF/AS and S-CSCF forward the SIP Request conveying the SDP offer.
- 5) A non-final SIP message (e.g. a provisional reliable response) conveying an SDP answer is received in the IMS-GWF/AS.
- 6) The received SDP answer triggers a Reserve Unit Request (CC-Request-Type =UPDATE_REQUEST) in order to update the credit control session. New service units are requested. Also the used service units (if any) are reported.
- The OCS sends the Reserve Unit Response to acknowledge the Reserve Unit Request. New service units are granted.
- 8) The SDP answer is forwarded.

Figure 5.3.2.2.1.3.1-2 : Message Sequence Chart for Session Establishment with Early Media Negotiation

Scenario 3: Mid-Session Procedures

The figure shows the Diameter transactions that are required in the IMS-GWF/AS when receiving a SIP Re-INVITE in mid-session, e.g. in order to modify media component(s), or when the hold and resume procedure is executed.

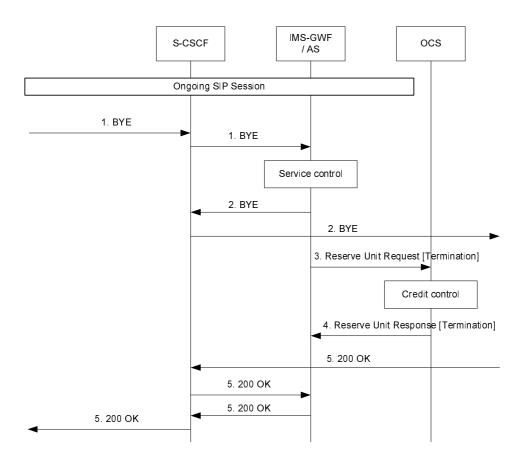


- 1) A SIP RE-INVITE request is received in the S-CSCF. This request is forwarded to the IMS-GWF/AS.
- 2) Upon receiving the SIP RE-INVITE request, the IMS-GWF/AS sends a Reserve Unit Request (CC-Request-Type = UPDATE_REQUEST) to update the previously initiated credit control session. New service units are requested. The used service units (if any) are also reported.
- 3) The OCS grants new service units in the Reserve Unit Response.
- 4) The RE-INVITE request is forwarded.
- 5) The RE-INVITE request is acknowledged with a 200 OK.
- 6) If the trigger is active, the IMS-GWF/AS sends a Reserve Unit Request (CC-Request-Type =UPDATE_REQUEST) to the OCS to update the credit control session. New service units are requested. The used service units (if any) are also reported.
- 7) The OCS grants new service units in the Reserve Unit Response.
- 8) The 200 OK message is forwarded.

Figure 5.3.2.2.1.3.1-3: Message Sequence Chart for Mid-Session Procedures

Scenario 4: Session Release

The following figure shows the Diameter transactions that are required in the IMS-GWF/AS for a session release scenario.

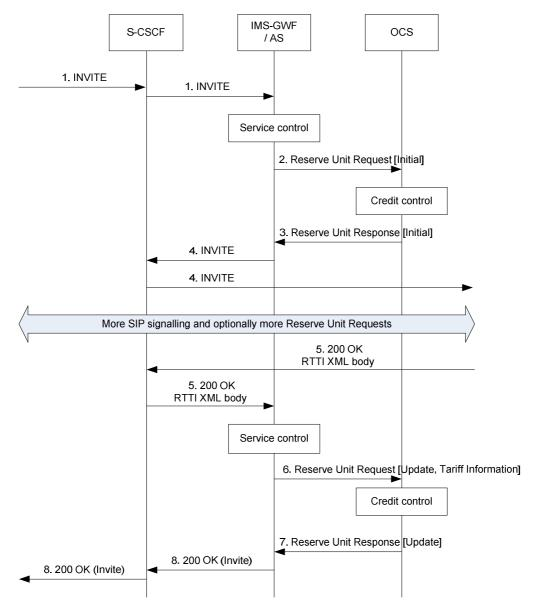


- A SIP session is released by sending a SIP BYE message. The S-CSCF forwards this message to the IMS-GWF/AS.
- 2) Upon receiving the BYE message, the IMS-GWF/AS forwards the SIP BYE request to the UE.
- 3) In case there is an ongoing online control session, the IMS-GWF/AS sends a Reserve Unit Request (CC-Request-Type =TERMINATION_REQUEST) reporting the used granted units.
- 4) The OCS sends a Reserve Unit Response. The online credit control session is terminated.
- 5) The final answer to the Bye message is forwarded.

Figure 5.3.2.2.1.3.1-4: Message Sequence Chart for Session Release.

Scenario 5: Successful Session Establishment with reception of RTTI message

The following figure shows the Diameter credit control transactions that are required in the IMS-GWF/AS during a SIP session establishment when RTTI message is received embedded in the SIP 200 OK.



- 1) An initial SIP Invite Request is received in the S-CSCF. This request is forwarded to the IMS-GWF/AS.
- The IMS-GWF/AS sends a Reserve Unit Request (CC-Request-Type =INITIAL_REQUEST) to the OCS
 requesting service units. The online credit control session is initiated.
- The OCS grants units in the Reserve Unit Response.
- 4) The IMS-GWF/AS and S-CSCF forward the initial INVITE.
- 5) A final response is received in the IMS-GWF/AS, which embeds a RTTI XML body.
- 6) If the trigger is active, the 200 OK answer triggers a Reserve Unit Request (CC-Request-Type =UPDATE_REQUEST) in the IMS-GWF/AS in order to update the credit control session and take into account the RTTI XML body within the SIP 200 OK (see NOTE). New service units are requested. Also the used service units (if any) are reported.
- The OCS sends the Reserve Unit Response to acknowledge the Reserve Unit Request. New service units are granted.
- 8) The final answer is forwarded.

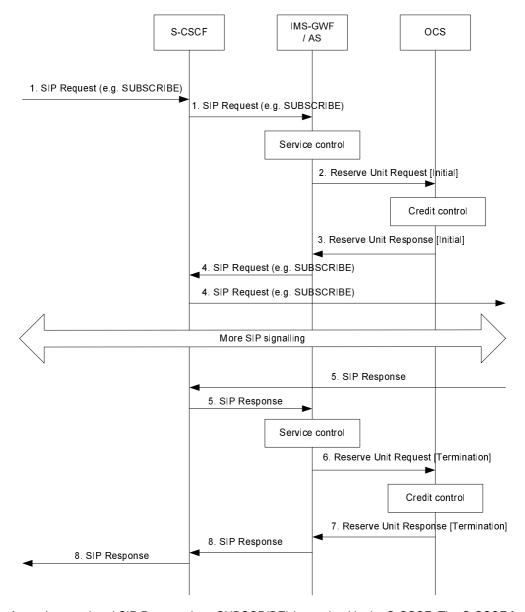
NOTE: The mapping of RTTI XML body on Tariff Information structure is described in TS 32.280 [36].

Figure 5.3.2.2.1.3.1-5: Message Sequence Chart for Successful Session Establishment with reception of RTTI message

5.3.2.2.1.3.2 Session Unrelated Procedures (ECUR)

Scenario 1: Successful session unrelated procedure

The following figure shows the Diameter transactions that are required in the IMS-GWF/AS for a session unrelated procedure.



- 1) A session unrelated SIP Request (e.g. SUBSCRIBE) is received in the S-CSCF. The S-CSCF forwards this request to the IMS-GWF/AS.
- The IMS-GWF/AS sends a Reserve Unit Request (CC-Request-Type = INITIAL_REQUEST) to initiate a credit control session. Service units are requested to the OCS.
- 3) The OCS grants service units in the Reserve Unit Response.
- 4) The IMS-GWF/AS and the S-CSCF forward the SIP Request
- 5) Depending on the used SIP method, there might be additional signalling between steps 4 and 5.
- 6) The SIP Request is acknowledged by a SIP Response.
- 7) The IMS-GWF/AS sends a Reserve Unit Request (CC-Request-Type=TERMINATION_REQUEST) to the OCS. It also reports the used granted units.
- 8) The OCS sends a Reserve Unit Response to acknowledge the Reserve Unit Request. The online credit control session is terminated.
- 9) The IMS-GWF/AS and S-CSCF forward the SIP Response.

Figure 5.3.2.2.1.3.2-1: Message Sequence Chart for Session-Unrelated Procedures

5.3.2.2.2 Message Flows - Error Cases and Scenarios

This clause describes various error cases and how these should be handled.

The failure handling behaviour is locally configurable in the IMS network element. If *Credit-Control-Failure-Handling* AVP is not used, the locally configured values are used instead.

5.3.2.2.2.1 Reception of SIP Error Messages

If SIP errors occur during service delivery, as defined in [202] and [203], it is up to the IMS network element to determine to what extent the service was delivered before the error occurred and act appropriately with respect to charging. This may imply that no units at all (or no more units) are reserved or debited.

5.3.2.2.2.2 Reserve Units and Debit Units Operation Failure

This case comprises of OCS connection failure, and/or receiving error responses from the OCS.

The IMS network element detects an OCS connection failure when the timer Tx expires (IETF RFC 4006 [402]) or a transport failure is detected as defined in IETF RFC 3588 [401]. The OCS also has the capability to detect failures when the timer Ts (IETF RFC 3588 [401]) expires. The OCS should indicate the cause of failure by setting the appropriate result code as defined in IETF RFC 3588 [401] and IETF RFC 4006 [402]. In any case, the failure handling of IMS network element and OCS complies with the failure procedures for session based credit control scenario described in IETF RFC 4006 [402].

5.3.2.2.2.3 Duplicate Detection

For credit control duplicate detection is performed only for possible duplicate event requests related to IEC as mentioned in clause 5.3.2.1.2.3, as retransmission of ECUR/SCUR related credit control requests is not allowed.

5.3.2.2.2.4 Aborted Session Setup

If a trigger occurs during session establishment to release a session during the establishment procedure, the IMS Network Element shall initiate procedures to cancel the session establishment as defined in TS 24.229 [204]. On completion of the cancellation procedure, the IMS Network Element shall close the credit-control session (for SCUR and ECUR) indicating an appropriate cause code.

5.3.2.3 IMS Service Termination by OCS

Annex B describes several scenarios related to IMS service termination.

NOTE: The annex B only shows the scenario of the S-CSCF with IMS-GWF case.

For IMS session related scenarios charged by means of SCUR in the IMS-GWF, Service Termination shall imply the rejection of a request for IMS session establishment or the release of an established session that is possibly associated to an online Diameter Charging Session.

For IMS session unrelated scenarios charged by means of ECUR in the IMS-GWF, Service Termination shall imply the rejection of the SIP method triggering the Reserve Unit Request as defined in TS 32.299 [50].

For IMS session unrelated scenarios charged by means of IEC prior to service/content delivery in the IMS-GWF, Service Termination shall imply the rejection of the SIP method triggering the Debit Unit Request as defined in TS 32.299 [50].

5.3.2.3.1 Triggers on Ro interface which imply the termination of the IMS service

The procedures in Ro interface which may trigger the IMS Service termination are the following:

- Reception of an unsuccessful Operation Result different from DIAMETER_CREDIT_CONTROL_NOT_APPLICABLE (TS32.299 [50]) in the Debit and Reserve Unit Response message.

- Reception of an unsuccessful Result Code different from DIAMETER_CREDIT_CONTROL_NOT_APPLICABLE (TS32.299 [50]) within the Multiple Unit Operation in the Debit and Reserve Unit Response message when only one instance of the Multiple Unit Operation field is used.
- Execution of the Termination Action procedure as defined in TS32.299 [50] when only one instance of the Multiple Unit Operation field is used.
- Execution of the Failure Handling Procedures when the Failure Action is set to 'Terminate' or 'Retry & Terminate'.
- Reception in the IMS-GWF of an Abort-Session-Request Message from OCS.

In case either a Final-Unit-Indication or an erroneous Result-Code at Multiple Unit Operation level trigger the IMS service termination and the charging is based on ECUR or SCUR, the IMS-GWF shall close the Diameter online session by sending a Debit Units and Reserve Units operation of Type 'Termination'.

Refer to TS 32.299 [50] for a detailed description of these procedures.

5.3.2.3.2 Indication to the UE of the reason for IMS service release

As a result of Service Termination triggering in IMS-GWF, the IMS service shall be denied to end-users. The network should provide an indication to UEs of the reason the service has been released or rejected. The procedure shall depend on:

- The charged party.

The network should provide UEs with an indication of the reason the service has been released or rejected. However, this reason shall depend on whether the UE is the charged party or not. The premise is that only the charged party should know that the IMS service is being rejected / released because of OCS interaction.

- IMS specific protocol issues as defined in TS 24.229 [204].
 - A) The IMS-GWF generates a non-2xx final SIP response as a result of the IMS Service Termination procedure:

In this scenario, the Response Code of the SIP response shall indicate the server understood the request but is refusing to fulfil it and that this request should not be repeated. The SIP response may include additional information about the cause to reject/release the IMS service. The presence of this additional error information in the response shall be operator configurable.

The additional information included in the SIP response may contain a SIP URI. The UE may treat the SIP URI as if it were a Contact in a redirect and generate a new INVITE, resulting, for example, in a recorded announcement session being established.

B) The IMS-GWF generates a SIP request (e.g. SIP BYE or SIP CANCEL) as a result of the IMS Service Termination procedure:

In this scenario, the IMS-GWF may include a 'Reason' field in the request which provides additional information about the cause to reject/release the IMS service. The presence of this additional information in the request shall be operator configurable.

In both scenarios, it shall also be operator configurable both per SIP Method and per Originating/Terminating side, the content of the additional error information sent to the UEs. This error information shall also be configurable based on the procedure in Ro interface which has triggered the release/rejection of the IMS service according to clause 5.3.2.3.1. In particular when the Service Termination is triggered by the reception of an unsuccessful Operation Result (different from DIAMETER_CREDIT_CONTROL_NOT_APPLICABLE as defined in TS 32.299 [50]) in the Debit and Reserve Unit Response message or the reception of an unsuccessful Result Code (different from DIAMETER_CREDIT_CONTROL_NOT_APPLICABLE as defined in TS 32.299 [50]) within the Multiple Unit Operation in the Debit and Reserve Unit Response message, the additional error information/reason shall also be configurable based on the Result Code received through Ro interface.

6 Definition of charging information

6.1 Data description for IMS offline charging

6.1.1 Rf Message contents

The IMS nodes generate accounting information that can be transferred from the CTF to the CDF. For this purpose, IMS offline charging utilises the *Charging Data Transfer* that is specified in the 3GPP accounting application described in TS 32.299 [50].

The *Charging Data Transfer* operation employs the *Charging Data Request* and *Charging Data Response* messages. The following table describes the use of these messages for offline charging.

Table 6.1.1: Offline Charging Messages Reference Table

Command-Name	Source	Destination
Charging Data Request	S-CSCF, I-CSCF, P-CSCF, MRFC, MGCF, BGCF, IBCF,	CDF
	AS, E-CSCF, TF, TRF, ATCF	
Charging Data Response	CDF	S-CSCF, I-CSCF, P-CSCF,
		MRFC, MGCF, BGCF, IBCF, AS,
		E-CSCF, TF, TRF, ATCF

6.1.1.1 Charging Data-Request Message

The following table illustrates the basic structure of a Diameter *Charging Data-Request* message as used for IMS offline charging.

Table 6.1.1.1: Charging Data Request Message Contents

Field	Category	Description
Session Identifier	М	Described in 32.299 [50]
Originator Host	М	Described in 32.299 [50]
Originator Domain	М	Described in 32.299 [50]
Destination Domain	М	Described in 32.299 [50]
Operation Type	М	Described in 32.299 [50]
Operation Number	М	Described in 32.299 [50]
Operation Identifier	O _M	The field corresponds to the unique operation identification.
User Name	O _C	Described in 32.299 [50]
Destination Host	O _C	Described in 32.299 [50]
Operation Interval	Oc	TBD
Origination State	O _C	TBD
Origination Timestamp	Oc	This field contains the time when the operation is requested.
Proxy Information	Oc	This field contains the parameter of the proxy.
Route Information	O _C	This field contains the parameter of the route.
Operation Token	Ом	This field identifies the domain, subsystem, or service and release.
Service Information	Ом	This field holds the 3GPP specific IMS parameter, described in 6.3.

6.1.1.2 Charging Data Response Message

The following table illustrates the basic structure of a Diameter *Charging Data Response* message as used for IMS offline charging.

Table 6.1.1.2: Charging Data Response Message Contents

Field	Category	Description
Session Identifier	M	This field identifies the operation session.
Operation Result	M	This field identifies the result of the operation.
Originator Host	М	This field contains the identification of the source point of the
		operation and the realm of the operation originator.
Originator Domain	M	This field contains the realm of the operation originator.
Operation Type	M	This field defines the transfer type: event for event based charging
		and start, interim, stop for session based charging.
Operation Number	M	This field contains the sequence number of the transferred
		messages.
Operation Identifier	O _M	The field corresponds to the unique operation identification.
User Name	O _C	The field contains the Private User Identity [201].
Operation Interval	O _C	TBD
Origination State	Oc	TBD
Origination Timestamp	Oc	This field contains the time when the operation is requested.
Proxy Information	Oc	This field contains the parameter of the proxy.

6.1.2 GTP' message contents

Not applicable. Refer to subclause 5.2.4 for further information.

6.1.3 CDR Description on the Bi Interface

6.1.3.1 CDR Field Types

The following Standard CDR content and format are considered:

S-CSCF-CDR generated based on information from the S-CSCF

I-CSCF-CDR generated based on information from the I-CSCF

P-CSCF-CDR generated based on information from the P-CSCF

BGCF-CDR generated based on information from the BGCF

IBCF-CDR generated based on information from the IBCF

MGCF-CDR generated based on information from the MGCF

MRFC-CDR generated based on information from the MRFC

AS-CDR generated based on information from the AS

E-CSCF-CDR generated based on information from the E-CSCF

TF-CDR generated based on information from the IMS Transit Functions

TRF-CDR generated based on information from the TRF

ATCF-CDR generated based on information from the ATCF

The content of each CDR type is defined in the tables in clauses 6.1.3.3 to 6.1.3.11. For each CDR type the field definition includes the field name, category and description. The detailed field descriptions are provided in TS 32.298 [51].

Editor's Note: Equipment vendors shall be able to provide all of the fields listed in the CDR content table in order to claim compliance with the present document. However, since CDR processing and transport consume network resources, operators may opt to eliminate some of the fields that are not essential for their operation.

Editors note: Rephrase the above paragraph and ref. to 32.240

The CDF provides the CDRs at the Bi interface in the format and encoding described in TS 32.298 [51]. Additional CDR formats and contents may be available at the interface to the billing system to meet the requirements of the billing system, these are outside of the scope of 3GPP standardisation.

6.1.3.2 CDR Triggers

6.1.3.2.1 Session Related CDRs

Reflecting the usage of multimedia sessions IMS CDRs are generated by the CDF on a per session level. In the scope of the present document the term "session" refers always to a SIP session. The coherent media components are reflected inside the session CDRs with a media component container comprising of all the information necessary for the description of a media component.

Accounting information for SIP sessions is transferred from the CTF involved in the session to the CDF using Charging Data Request Start, Interim and Stop messages. A session CDR is opened in the CDF upon reception of a Charging Data Request [Start] message. Partial CDRs may be generated upon reception of a Charging Data Request [Interim] message, which is sent by the network entity towards the CDF due to a session modification procedure (i.e. change in media). Session CDRs are updated, or partial CDRs are generated upon reception of a Charging Data Request [Interim] message, which is sent by the network entity due to expiration of the Charging Data Interim Interval. The CDF closes the final session CDR upon reception of a Charging Data Request [Stop] message, which indicates that the SIP session is terminated. Further details on triggers for the generation of IMS CDRs are specified in [1].

Accounting information for unsuccessful session set-up attempts may be sent by the CTF to the CDF employing the Charging Data Request [Event] message. The behaviour of the CDF upon receiving Charging Data Request [Event] messages is specified in clause 6.1.3.2.2.

6.1.3.2.2 Session Unrelated CDRs

To reflect chargeable events not directly related to a session the CDF may generate CDRs upon the occurrence of session unrelated SIP procedures, such as registration respectively de-registration events. Accounting information for SIP session-unrelated procedures is transferred from the IMS nodes involved in the procedure to the CDF using Charging Data Request [Event] messages. Session unrelated CDRs are created in the CDF in a "one-off" action based on the information contained in the Charging Data Request [Event] message. One session unrelated CDR is created in the CDF for each Charging Data Request [Event] message received, whereas the creation of partial CDRs is not applicable for session unrelated CDRs. The cases for which the IMS nodes send Charging Data Request [Event] messages are listed per SIP procedure in table 5.2.1.1 and table 5.2.1.2.

Further details on triggers for the generation of IMS CDRs are specified in clause 5.2.2.

6.1.3.3 S-CSCF CDR Content

Table 6.1.3.3: Charging Data of S-CSCF CDR

Field	Category	Description
Record Type	М	Identifies the type of record. The parameter is derived from the
		Node functionality parameter.
Retransmission	O _C	This parameter, when present, indicates that information from
SIP Method	Oc	retransmitted Charging Data Requests has been used in this CDR Specifies the SIP-method for which the CDR is generated. Only
SIF Method	O _C	available in session unrelated cases.
Event	Oc	This field identifies the SIP event package to which the SIP request is referred.
Expires Information	Oc	This field indicates the validity time of either the SIP message or its content, depending on the SIP method.
Role of Node	Ом	This field indicates whether the S-CSCF is serving the Originating or the Terminating party.
Node Address	Ом	This item holds the address of the node providing the information for the CDR. This may either be the IP address or the FQDN of the IMS node generating the accounting data.
Session ID	Ом	The Session identification. For a SIP session the Session-ID contains the SIP Call ID as defined in the Session Initiation Protocol RFC 3261 [404].
Session Priority	Oc	The field contains the priority of the session.
List Of Calling Party Address	Ом	The address or addresses (Public User ID or Public Service ID) of the party requesting a service or initiating a session. In the case of no P-Asserted-Identify is known, this list shall include one item with the value "unknown".
List of Associated URI	O _C	The list of non-barred public user identities (SIP URIs and/or TEL URIs) associated to the public user identity under registration.
Called Party Address	Ом	For SIP transactions, except for registration, this field holds the address of the party (Public User ID or Public Service ID) to whom the SIP transaction is posted. For registration transactions, this field holds the Public User ID under registration.
Requested Party Address	Oc	For SIP transactions this field holds the address of the party (Public User ID or Public Service ID) to whom the SIP transaction was originally posted. This field is only present if different from the Called Party Address parameter.
Number Portability routing information	O _C	This field includes information on number portability after DNS/ENUM request from S-CSCF in the calling user's home network.
Carrier Select routing information	Oc	This field includes information on carrier select after DNS/ENUM request from S-CSCF in the calling user's home network.
List of Called Asserted Identity	Oc	The address or addresses of the final asserted identities. Present if the final asserted identities are available in the SIP 2xx response.
Private User ID	Oc	Holds the used private user identity of the served party according to RFC2486 [405] if available.
List of Subscription Id	Ом	Holds the public user identities of the served user
Service Request Time Stamp	Ом	This field contains the time stamp, which indicates the time at which the service was requested.
Service Request Time Stamp Fraction	Ом	This parameter contains the milliseconds fraction in relation to the Service Request Time Stamp.
Service Delivery Start Time Stamp	Ом	This field holds the time stamp reflecting either: successful session set-up, a delivery unrelated service, an unsuccessful session set-up and an unsuccessful session unrelated request.
Service Delivery Start Time Stamp Fraction	Ом	This parameter contains the milliseconds fraction in relation to the Service Delivery Start Time Stamp.
Service Delivery End Time Stamp	Oc	This field records the time at which the service delivery was terminated. It is Present only in SIP session related case.
Service Delivery End Time Stamp Fraction	Oc	This parameter contains the milliseconds fraction in relation to the Service Delivery End Time Stamp.
·		

Field	Category	Description
Record Opening Time	O _C	A time stamp reflecting the time the CDF opened this record. Present only in SIP session related case.
Record Closure Time	Ом	A Time stamp reflecting the time the CDF closed the record.
Application Servers Information	Oc	This a grouped CDR field containing the fields: "Application Server Involved" and "Application Provided Called Parties".
Application Servers Involved	O _C	Holds the ASs (if any) identified by the SIP URIs.
Application Provided Called Parties	Oc	Holds a list of the Called Party Address(es), if the address(es) are determined by an AS (SIP URI, E.164).
Status	Oc	Holds the abnormal status information of specific ASs (if any) when AS(s) respond 4xx/5xx or time out to S-CSCF during an IMS session.
List of Inter Operator Identifiers	O _C	Holds the identification of the home network (originating and terminating) if exchanged via SIP signalling, as recorded in the P-Charging-Vector header. This grouped field may occur several times in one CDR.
Originating IOI	Oc	This parameter corresponds to Orig-IOI header of the P-Charging-Vector defined in TS 24.229 [204].
Terminating IOI	Oc	This parameter corresponds to Term-IOI header of the P-Charging-Vector defined in TS 24.229 [204].
Transit IOI List	Ос	This parameter corresponds to Transit-IOI List of the P-Charging-Vector defined in TS 24.229 [204]. This field may occur several times in one CDR. Each occurrence represents transit IOI values received from the path inbound to or outbound from the S-CSCF.
Local Record Sequence Number	Ом	This field includes a unique record number created by S-CSCF. The number is allocated sequentially for each partial CDR (or whole CDR) including all CDR types. The number is unique within the CDF.
Record Sequence Number	Oc	This field contains a running sequence number employed to link the partial records generated by the CDF for a particular session.
Cause For Record Closing	Ом	This field contains a reason for the close of the CDR.
Incomplete CDR Indication	Oc	This field provides additional diagnostics when the CDF detects missing Charging Data Requests.
IMS Charging Identifier	Ом	This parameter holds the IMS charging identifier (ICID) as generated by the IMS node for the SIP session.
List of Early SDP Media Components	O _C	This is a grouped field which may occur several times in one CDR. This field shall not be present if no media components are set to active before the final SIP session answer to the initial SIP Invite is received. This field can be present in either session or event CDRs.
SDP Session Description	Oc	Holds the Session portion of SDP data exchanged in the above mentioned scenario, if available.
SDP Type	Ом	This parameter indicates if the SDP media component is an SDP offer or SDP answer.
SDP Offer Timestamp	O _M	This parameter contains the time of the SIP Request which conveys the SDP offer.
SDP Answer Timestamp	Ом	This parameter contains the time of the response to the SIP Request which conveys the SDP answer.
SDP Media Components	Ом	This is a grouped field comprising several sub-fields associated with one media component. Since several media components may exist for a session in parallel these sub-fields may occur several times.
SDP Media Name	O _M	This field holds the name of the media as available in the SDP data.
SDP Media Description	Ом	This field holds the attributes of the media as available in the SDP data.
Access Correlation ID	Oc	This parameter holds the charging identifier from the access network, consisting of either GPRS charging ID (GCID) which is generated by the GGSN for a GPRS PDP context, Charging Id which is generated by P-GW for IP-CAN bearer or the Access Network Charging Identifier Value which is generated by another type of access network. It is present only if received from the access network when PCC architecture is implemented.
Media Initiator Flag	O _C	This field indicates if the called party has requested the session
		modification and it is present only if the initiator was the called party.

Field	Category	Description
List of SDP Media Components	Oc	This is a grouped field which may occur several times in one CDR.
		The field is account only in a CID consist related and
SDR Socian Description	O _C	The field is present only in a SIP session related case. Holds the Session portion of the SDP data exchanged between the
SDP Session Description	U _C	User Agents if available in the SIP transaction.
SDP Type	Ом	This parameter indicates if the SDP media component is an SDP
J	O IVI	offer or SDP answer.
SIP Request Timestamp	Oc	This parameter contains the time of the SIP Request (usually a (Re)Invite).
SIP Response Timestamp	Oc	This parameter contains appropriately the time of 200 OK
	-	acknowledging an INVITE or of ACK including an SDP answer.
SIP Request Timestamp Fraction	O _C	This parameter contains the milliseconds fraction in relation to the SIP Request Timestamp.
SIP Response Timestamp Fraction	O _C	This parameter contains the milliseconds fraction in relation to the SIP Response Timestamp.
SDP Media Components	Ом	This is a grouped field comprising several sub-fields associated with
		one media component. Since several media components may exist
000 14 1: 11		for a session in parallel these sub-fields may occur several times.
SDP Media Name	O _M	This field holds the name of the media as available in the SDP data.
SDP Media Description	Ом	This field holds the attributes of the media as available in the SDP data.
Access Correlation ID	O _C	This parameter holds the charging identifier from the access
		network, consisting of either GPRS charging ID (GCID) which is
		generated by the GGSN for a GPRS PDP context, Charging Id
		which is generated by P-GW for IP-CAN bearer or the Access Network Charging Identifier Value which is generated by another
		type of access network.
		It is present only if received from the access network when PCC
		architecture is implemented.
Media Initiator Flag	Oc	This field indicates if the called party has requested the session
		modification and it is present only if the initiator was the called party.
GGSN Address	Oc	This parameter holds the control plane IP address of the GGSN that
Service Reason Return Code	O _M	handles one or more media component(s) of an IMS session. This parameter provides the returned SIP status code for the
	O _M	service request for the successful and failure case,
List of Message Bodies	Oc	This grouped field comprising several sub-fields describing the data
		that may be conveyed end-to-end in the body of a SIP message. Since several message bodies may be exchanged via SIP-
		signalling, this grouped field may occur several times.
Content-Type	Ом	This sub-field of Message Bodies holds the MIME type of the
71		message body, Examples are: application/zip, image/gif,
		audio/mpeg, etc.
Content-Disposition	Oc	This sub-field of Message Bodies holds the content disposition of
		the message body inside the SIP signalling, Content-disposition
		header field equal to "render", indicates that "the body part should be displayed or otherwise rendered to the user". Content disposition
		values are: session, render, inline, icon, alert, attachment, etc.
Content-Length	Ом	This sub-field of Message Bodies holds the size of the data of a
<u> </u>		message body in bytes.
Originator	Oc	This sub-field of the "List of Message Bodies" indicates the
A acces Notwork Information		originating party of the message body.
Access Network Information	Oc	This field contains the content of one SIP P-header "P-Access-Network-Info" if available.
Service Context Id	O _M	Holds the context information to which the CDR belongs. The
St. Not St. No. 10	O IVI	information is obtained from the Operation Token of the Charging
		Data Request message.
IMS Communication Service ID	Oc	This field contains the IMS communication service identifier if
Online Oberni 5	_	received in the P-Asserted-Service header in the SIP request.
Online Charging Flag	Oc	This field indicates the Online Charging Request was sent based on the provided ECF address from the SIP P-header "P-Charging-
		Function-Addresses".
		NOTE: No proof that online charging action has been taken
Real Time Tariff Information	Oc	This field holds the tariff/add-on charge received.
User Location Info	Oc	This field contains the network provided location information for 3GPP accesses, if available.
MS Time Zone	O _C	This field indicates the offset between universal time and local time
		in steps of 15 minutes of where the MS currently resides.

Field	Category	Description
NNI Information	Oc	This grouped field holds information about the NNI used for interconnection and roaming on the loopback routing path. It is present only if "VPLMN routing" is applied in a Roaming Architecture for Voice over IMS with Local breakout.
NNI Type	Ос	This field indicates usage of the roaming NNI for loopback routing, i.e S-CSCF performed the loopback decision.
From Address	O _M	Contains the information from the SIP From header.
IMS Emergency Indication	Oc	This field indicates the registration is an emergency registration or the IMS session is an IMS emergency session, and is present only for emergency cases.
IMS Visited Network Identifier	Oc	Contains the information from the SIP P-Visited-Network-ID header received in a REGISTER request.
SIP Route header received	Oc	Contains the information in the topmost route header in a received initial SIP INVITE or non-session related SIP MESSAGE request prior to triggering of any application servers. This field is present only for requests from the served user.
SIP Route header transmitted	O _C	Contains the information in the route header representing the destination in a transmitted initial SIP INVITE or non-session related SIP MESSAGE request following triggering of all application servers. This field is present for requests toward the served user and for requests from the served user when "VPLMN routing" is applied in a Roaming Architecture for Voice over IMS with Local breakout.
Record Extensions	Oc	A set of operator/manufacturer specific extensions to the record, conditioned upon existence of an extension.

6.1.3.4 P-CSCF CDR Content

Table 6.1.3.4: Charging Data of P-CSCF CDR

Field	Category	Description
Record Type	М	Identifies the type of record. The parameter is derived from the Node functionality parameter.
Retransmission	O _C	This parameter, when present, indicates that information from retransmitted Charging Data Requests has been used in this CDR.
SIP Method	O _C	Specifies the SIP-method for which the CDR is generated. Only available in session unrelated cases.
Event	Oc	This field identifies the SIP event package to which the SIP request is referred.
Expires Information	Oc	This field indicates the validity time of either the SIP message or its content, depending on the SIP method.
Role of Node	Ом	This field indicates whether the P-CSCF is serving the Originating or the Terminating party.
Node Address	Ом	This item holds the address of the node providing the information for the CDR. This may either be the IP address or the FQDN of the IMS node generating the accounting data.
Session ID	Ом	The Session identification. For a SIP session the Session-ID contains the SIP Call ID as defined in the Session Initiation Protocol RFC 3261 [404].
Session Priority	Oc	The field contains the priority of the session.
List Of Calling Party Address	O _M	The address (Public User ID or Public Service ID) of the party requesting a service or initiating a session. In the case of no P-Asserted-Identify is known, this list shall include one item with the value "unknown" Note: For P-CSCF, only one address is present
List of Associated URI	Oc	The list of non-barred public user identities (SIP URIs and/or TEL URIs) associated to the public user identity under registration.
Called Party Address	Ом	In the context of an end-to-end SIP transaction this field holds the address of the party (Public User ID) to whom the SIP transaction is posted. For emergency calls, this parameter could contain an URN.
List of Called Asserted Identity	Oc	The address or addresses of the final asserted identities. Present if the final asserted identities are available in the SIP 2xx response.
Served Party IP Address	Ом	This field contains the IP address of either the calling or called party, depending on whether the P-CSCF is in touch with the calling or called network.
List of Subscription Id	Ом	Holds the public user identities of the served user.
Service Request Time Stamp	O _M	This field contains the time stamp, which indicates the time at which the service was requested.
Service Request Time Stamp Fraction	Ом	This parameter contains the milliseconds fraction in relation to the Service Request Time Stamp.
Service Delivery Start Time Stamp	Ом	This field holds the time stamp reflecting either: successful session set-up, a delivery unrelated service, an unsuccessful session set-up and an unsuccessful session unrelated request.
Service Delivery Start Time Stamp Fraction	O _M	This parameter contains the milliseconds fraction in relation to the Service Delivery Start Time Stamp.
Service Delivery End Time Stamp	Oc	This field records the time at which the service delivery was terminated. It is Present only in SIP session related case. Present with Charging Data Request [Stop].
Service Delivery End Time Stamp Fraction	O _C	This parameter contains the milliseconds fraction in relation to the Service Delivery End Time Stamp.
Record Opening Time	Oc	A time stamp reflecting the time the CDF opened this record. Present only in SIP session related case.
Record Closure Time	O _M	A Time stamp reflecting the time the CDF closed the record.
Inter Operator Identifiers	O _C	Holds the identification of the home network (originating and terminating) if exchanged via SIP signalling, as recorded in the <i>P-Charging-Vector header.</i>
Originating IOI	O _C	This parameter corresponds to Orig-IOI header of the P-Charging-Vector defined in TS 24.229 [204].
Terminating IOI	Oc	This parameter corresponds to Term-IOI header of the P-Charging-Vector defined in TS 24.229 [204].

Field	Category	Description
Transit IOI List	Oc	This parameter corresponds to Transit-IOI List of the P-Charging-Vector defined in TS 24.229 [204].
Local Record Sequence Number	Ом	This field includes a unique record number created by this node. The number is allocated sequentially for each partial CDR (or whole CDR) including all CDR types. The number is unique within the CDF.
Record Sequence Number	Oc	This field contains a running sequence number employed to link the partial records generated by the CDF for a particular session.
Cause For Record Closing	Ом	This field contains a reason for the close of the CDR.
Incomplete CDR Indication	O _C	This field provides additional diagnostics when the CDF detects missing Charging Data Requests.
IMS Charging Identifier	Ом	This parameter holds the IMS charging identifier (ICID) as generated by the IMS node for the SIP session.
Related IMS Charging Identifier	Oc	This parameter holds the Related IMS charging identifier when the session is the target access leg in an SRVCC CS to PS handover. The Related IMS charging identifier contains the IMS charging identifier as generated by the Enhanced MSC server.
Related IMS Charging Identifier Generation Node	O _C	This parameter holds the identifier of the Enhanced MSC server that generated the Related IMS charging identifier.
List of Early SDP Media Components	O _C	This is a grouped field which may occur several times in one CDR. This field shall not be present if no media components are set to active before the final SIP session answer to the initial SIP Invite is received. This field can be present in either session or event CDRs.
SDP Session Description	Oc	Holds the Session portion of SDP data exchanged in the above mentioned scenario, if available.
SDP Type	O _M	This parameter indicates if the SDP media component is an SDP offer or SDP answer.
SDP Offer Timestamp	Ом	This parameter contains the time of the SIP Request which conveys the SDP offer.
SDP Answer Timestamp	Ом	This parameter contains the time of the response to the SIP Request which conveys the SDP answer.
SDP Media Components	Ом	This is a grouped field comprising several sub-fields associated with one media component. Since several media components may exist for a session in parallel these sub-fields may occur several times.
SDP Media Name	Ом	This field holds the name of the media as available in the SDP data.
SDP Media Description	Ом	This field holds the attributes of the media as available in the SDP data.
Access Correlation ID	Oc	This parameter holds the charging identifier from the access network, consisting of either GPRS charging ID (GCID) which is generated by the GGSN for a GPRS PDP context, Charging Id which is generated by P-GW for IP-CAN bearer or the Access Network Charging Identifier Value which is generated by another type of access network. It is present only if received from the access network when PCC architecture is implemented.
Media Initiator Flag	O _C	This field indicates if the called party has requested the session modification and it is present only if the initiator was the called party.
List of SDP Media Components	Oc	This is a grouped field which may occur several times in one CDR.
SDP Session Description	Oc	The field is present only in a SIP session related case. Holds the Session portion of the SDP data exchanged between the User Agents if available in the SIP transaction.
SDP Type	O _M	This parameter indicates if the SDP media component is an SDP offer or SDP answer.
SIP Request Timestamp	O _C	This parameter contains the time of the SIP Request (usually a (Re)Invite). This parameter corresponds to SIP Request Timestamp in Charging Data Request [Interim].
SIP Response Timestamp	Oc	This parameter contains appropriately the time of 200 OK acknowledging an INVITE or of ACK including an SDP answer. This parameter corresponds to SIP Response Timestamp in Charging Data Request.
SIP Request Timestamp Fraction	Oc	This parameter contains the milliseconds fraction in relation to the SIP Request Timestamp.
SIP Response Timestamp Fraction	O _C	This parameter contains the milliseconds fraction in relation to the SIP Response Timestamp.

Field	Category	Description
SDP Media Components	O _M	This is a grouped field comprising several sub-fields associated with
		one media component. Since several media components may exist
		for a session in parallel these sub-fields may occur several times.
SDP Media Name	Ом	This field holds the name of the media as available in the SDP data.
		This parameter corresponds to SDP-Media-Name.
SDP Media Description	Ом	This field holds the attributes of the media as available in the SDP
		data. This parameter corresponds to SDP-Media-Description.
Local GW Inserted Indication	Oc	This field indicates whether the local IMS-AGW is inserted or not, for
		the media component included in SDP answer, if available.
IP realm Default Indication	Oc	This field indicates whether the User Plane IP realm associated to the
		media component included in SDP answer, is the Default IP realm or
		not, if available.
Access Correlation ID	Oc	This parameter holds the charging identifier from the access network,
		consisting of either GPRS charging ID (GCID) which is generated by
		the GGSN for a GPRS PDP context, Charging Id which is generated
		by P-GW for IP-CAN bearer or the Access Network Charging
		Identifier Value which is generated by another type of access network.
		It is present only if received from the access network when PCC
		architecture is implemented.
Media Initiator Flag	Oc	This field indicates if the called party has requested the session
		modification and it is present only if the initiator was the called party.
GGSN Address	O _C	This parameter holds the control plane IP address of the GGSN that
		handles one or more media component(s) of a IMS session.
Service Reason Return Code	O_{M}	This parameter provides the returned SIP status code for the service
		request for the successful and failure case,
List of Message Bodies	Oc	This grouped field comprising several sub-fields describing the data
		that may be conveyed end-to-end in the body of a SIP message.
		Since several message bodies may be exchanged via SIP-signalling,
		this grouped field may occur several times.
Content-Type	O _M	This sub-field of Message Bodies holds the MIME type of the
		message body, Examples are: application/zip, image/gif, audio/mpeg,
		etc.
Content-Disposition	Oc	This sub-field of Message Bodies holds the content disposition of the
		message body inside the SIP signalling, Content-disposition header
		field equal to "render", indicates that "the body part should be
		displayed or otherwise rendered to the user". Content disposition
		values are: session, render, inline, icon, alert, attachment, etc.
Content-Length	Ом	This sub-field of Message Bodies holds the size of the data of a
		message body in bytes.
Originator	O _C	This sub-field of the "List of Message Bodies" indicates the originating
		party of the message body.
Access Network Information	O _C	This field contains the content of one SIP P-header "P-Access-
		Network-Info" if available.
Service Context Id	O _M	Holds the context information to which the CDR belongs. The
		information is obtained from the Operation Token of the Charging
		Data Request message.
IMS Communication Service ID	O _C	This field contains the IMS communication service identifier if
		received in the P-Asserted-Service header in the SIP request.
IMS Application Reference ID	Oc	This field contains the IMS application reference identifier if received
- 4-1		in the SIP request.
User Location Info	OC	This field contains the network provided location information for 3GPP
255. 2554.651 1115		accesses, if available
MS Time Zone	OC	This field indicates the offset between universal time and local time in
Time Zone		steps of 15 minutes of where the MS currently resides.
From Address	O _M	Contains the information from the SIP From header.
IMS Emergency Indication	Oc	This field indicates the registration is an emergency registration or the
		IMS session is an IMS emergency session, and is present only for
		emergency cases.

Field	Category	Description
IMS Visited Network Identifier	O _C	Contains the information from the SIP P-Visited-Network-ID header sent in a REGISTER request.
SIP Route header received		Contains the information in the topmost route header in a received initial SIP INVITE or non-session related SIP MESSAGE request. This field is used for SIP requests toward the served user.
SIP Route header transmitted		Contains the information in the route header representing the destination in a transmitted initial SIP INVITE or non-session related SIP MESSAGE request. This field is used for SIP requests from the served user.
Record Extensions		A set of operator/manufacturer specific extensions to the record, conditioned upon existence of an extension.

Editor's Note: The SIP parameter from which the IMS Application Reference ID (IARI) is to be extracted requires further investigation in CT1. A mechanism to identify the IARI in use is ffs.

6.1.3.5 I-CSCF CDR Content

Table 6.1.3.5: Charging Data of I-CSCF CDR

Field	Category	Description
Record Type	M	Identifies the type of record. The parameter is derived from the Node functionality parameter.
Retransmission	Oc	This parameter, when present, indicates that information from retransmitted Charging Data Requests has been used in this CDR
SIP Method	Oc	Specifies the SIP-method for which the CDR is generated. Only available in session unrelated cases.
Event	Oc	This field identifies the SIP event package to which the SIP request is referred.
Expires Information	Oc	This field indicates the validity time of either the SIP message or its content, depending on the SIP method.
Role of Node	Ом	This field indicates whether the I-CSCF is serving the Originating or the Terminating party.
Node Address	Ом	This item holds the address of the node providing the information for the CDR. This may either be the IP address or the FQDN of the IMS node generating the accounting data.
Session ID	Ом	The Session identification. For a SIP session the Session-ID contains the SIP Call ID as defined in the Session Initiation Protocol RFC 3261 [404].
Session Priority	Oc	The field contains the priority of the session.
List Of Calling Party Address	O _M	The address or addresses (Public User ID or Public Service ID) of the party requesting a service or initiating a session. In the case of no P-Asserted-Identify is known, this list shall include one item with the value "unknown".
List of Associated URI	Oc	The list of non-barred public user identities (SIP URIs and/or TEL URIs) associated to the public user identity under registration.
Called Party Address	Ом	In the context of an end-to-end SIP transaction this field holds the address of the party (Public User ID) to whom the SIP transaction is posted.
Number Portability routing information	Oc	This field includes information on number portability after DNS/ENUM request from S-CSCF in the calling user's home network.
Carrier Select routing information	Oc	This field includes information on carrier select after DNS/ENUM request from S-CSCF in the calling user's home network.
Service Request Time Stamp	Ом	This field contains the time stamp, which indicates the time at which the service was requested. This parameter corresponds to SIP Request Timestamp. Present with Charging Data Request [Event].
Service Request Time Stamp Fraction	Ом	This parameter contains the milliseconds fraction in relation to the Service Request Time Stamp.
Inter Operator Identifiers	Oc	Holds the identification of the home network (originating and terminating) if exchanged via SIP signalling, as recorded in the <i>P-Charging-Vector header.</i>
Originating IOI	Oc	This parameter corresponds to Orig-IOI header of the P-Charging-Vector defined in TS 24.229 [204].
Terminating IOI	Oc	This parameter corresponds to Term-IOI header of the P-Charging-Vector defined in TS 24.229 [204].
Local Record Sequence Number	Ом	This field includes a unique record number created by this node. The number is allocated sequentially for each partial CDR (or whole CDR) including all CDR types. The number is unique within the CDF.
Cause For Record Closing	Ом	This field contains a reason for the close of the CDR.
Incomplete CDR Indication	O _C	This field provides additional diagnostics when the CDF detects missing Charging Data Requests.
S-CSCF Information	O _C	This field contains Information related to the serving CSCF, e.g. the S-CSCF capabilities upon registration event or the S-CSCF address upon the session establishment event.
IMS Charging Identifier	Ом	This parameter holds the IMS charging identifier (ICID) as generated by the IMS node for the SIP session.
Service Reason Return Code	Ом	This parameter provides the returned SIP status code for the service request for the successful and failure case,
Access Network Information	Oc	This field contains the content of one SIP P-header "P-Access-Network-Info" if available.

Field	Category	Description
Service Context Id	Ом	Holds the context information to which the CDR belongs. The
		information is obtained from the Operation Token of the Charging
		Data Request message.
User Location Info	O _C	This field contains the network provided location information for 3GPP accesses, if available
MS Time Zone	O _C	This field indicates the offset between universal time and local time in steps of 15 minutes of where the MS currently resides.
From Address	Ом	Contains the information from the SIP From header.
IMS Emergency Indication	O _C	This field indicates the registration is an emergency registration, and is present only for emergency registrations.
SIP Route header transmitted	Oc	Contains the information in the route header representing the
		destination in a transmitted initial SIP INVITE or non-session related
		SIP MESSAGE request.
Record Extensions	Oc	A set of operator/manufacturer specific extensions to the record,
		conditioned upon existence of an extension.

6.1.3.6 MRFC CDR Content

Table 6.1.3.6: Charging Data of MRFC CDR

Field	Category	Description
Record Type	M	Identifies the type of record. The parameter is derived from the Node
		functionality parameter.
Retransmission	Oc	This parameter, when present, indicates that information from
		retransmitted Charging Data Requests has been used in this CDR.
SIP Method	Oc	Specifies the SIP-method for which the CDR is generated. Only
		available in session unrelated cases.
Event	Oc	This field identifies the SIP event package to which the SIP request
		is referred.
Expires Information	Oc	This field indicates the validity time of either the SIP message or its
		content, depending on the SIP method.
Node Address	O_M	This item holds the address of the node providing the information for
		the CDR. This may either be the IP address or the FQDN of the IMS
Session ID		node generating the accounting data. The Session identification. For a SIP session the Session-ID
Session ID	Ом	contains the SIP Call ID as defined in the Session Initiation Protocol
		RFC 3261 [404].
Service ID	O _M	This field identifies the service the MRFC is hosting. For
OCT VICE ID	Oivi	conferences the conference ID is used here.
Session Priority	Oc	The field contains the priority of the session.
List Of Calling Party Address	O _M	The address or addresses (Public User ID or Public Service ID) of
	101	the party requesting a service or initiating a session. In the case of
		no P-Asserted-Identify is known, this list shall include a one item
		with the value "unknown".
Called Party Address	Oc	For SIP transactions, except for registration, this field holds the
		address of the party (Public User ID or Public Service ID) to whom
		the SIP transaction is posted.
		For registration transactions, this field holds the Public User ID
		under registration.
Requested Party Address	Oc	For SIP transactions this field holds the address of the party (Public
		User ID or Public Service ID) to whom the SIP transaction was originally posted.
		This field is only present if different from the Called Party Address
		parameter.
List of Called Asserted Identity	Oc	The address or addresses of the final asserted identities. Present if
List of Gallou Addentity		the final asserted identities are available in the SIP 2xx response.
List of Subscription Id	Ом	Holds the public user identities of the served user
Service Request Time Stamp	O _M	This field contains the time stamp which indicates the time at which
		the service was requested. This parameter corresponds to SIP
		Request Timestamp. Present with Charging Data Request [Start]
		and Charging Data Request [Event].
Service Request Time Stamp Fraction	Ом	This parameter contains the milliseconds fraction in relation to the
		Service Request Time Stamp.

Field	Category	Description
Service Delivery Start Time Stamp	O _M	This field holds the time stamp reflecting either: successful session
		set-up, a delivery unrelated service, an unsuccessful session set-up
		and an unsuccessful session unrelated request. This parameter
		corresponds to SIP Response Timestamp. Present with Charging
Service Delivery Start Time Stamp	Ом	Data Request [Start] and Charging Data Request [EVENT]. This parameter contains the milliseconds fraction in relation to the
Fraction	OM	Service Delivery Start Time Stamp.
Service Delivery End Time Stamp	Oc	This field records the time at which the service delivery was
,		terminated. It is Present only in SIP session related case. This
		parameter corresponds to SIP Request Timestamp. Present with
		Charging Data Request [Stop].
Service Delivery End Time Stamp	Oc	This parameter contains the milliseconds fraction in relation to the
Fraction		Service Delivery End Time Stamp. A time stamp reflecting the time the CDF opened this record.
Record Opening Time	Oc	Present only in SIP session related case.
Record Closure Time	Ом	A Time stamp reflecting the time the CDF closed the record.
Application Servers Information	O _C	This is a grouped CDR field containing the fields: "Application Server
	- 0	Involved" and "Application Provided Called Parties".
Application Servers Involved	Oc	Holds the ASs (if any) identified by the SIP URIs.
Application Provided Called Parties	Oc	Holds a list of the Called Party Address(es), if the address(es) are
		determined by an AS (SIP URI, E.164).
Inter Operator Identifiers	Oc	Holds the identification of the home network (originating and
		terminating) if exchanged via SIP signalling, as recorded in the <i>P</i> -
Originating IOI	Oc	Charging-Vector header. This parameter corresponds to Orig-IOI header of the P-Charging-
	Oc	Vector defined in TS 24.229 [204].
Terminating IOI	Oc	This parameter corresponds to Term-IOI header of the P-Charging-
		Vector defined in TS 24.229 [204].
Transit IOI List	Oc	This parameter corresponds to Transit-IOI List of the P-Charging-
		Vector defined in TS 24.229 [204].
Local Record Sequence Number	Ом	This field includes a unique record number created by this node.
		The number is allocated sequentially for each partial CDR (or whole
		CDR) including all CDR types. The number is unique within the CDF.
Record Sequence Number	Oc	This field contains a running sequence number employed to link the
Treesia Sequence Iranisei		partial records generated by the CDF for a particular session.
Cause For Record Closing	Ом	This field contains a reason for the close of the CDR.
Incomplete CDR Indication	Oc	This field provides additional diagnostics when the CDF detects
		missing Charging Data Requests.
IMS Charging Identifier	O_M	This parameter holds the IMS charging identifier (ICID) as generated
		by the IMS node for the SIP session.
List of Early SDP Media Components	Oc	This is a grouped field which may occur several times in one CDR.
		This field shall not be present if no media components are set to
		active before the final SIP session answer to the initial SIP Invite is
		received.
		This field can be present in either session or event CDRs.
SDP Session Description	Oc	Holds the Session portion of SDP data exchanged in the above
000		mentioned scenario, if available.
SDP Type	O _M	This parameter indicates if the SDP media component is an SDP
SDP Offer Timestamp		offer or SDP answer. This parameter contains the time of the SIP Request which conveys
SDP Offer Timestamp	Ом	the SDP offer.
SDP Answer Timestamp	O _M	This parameter contains the time of the response to the SIP
CET / mover / micetamp	O IVI	Request which conveys the SDP answer.
SDP Media Components	Ом	This is a grouped field comprising several sub-fields associated with
·		one media component. Since several media components may exist
	<u> </u>	for a session in parallel these sub-fields may occur several times.
SDP Media Name	Ом	This field holds the name of the media as available in the SDP data.
SDP Media Description	O_M	This field holds the attributes of the media as available in the SDP
	<u> </u>	data.

Field	Category	Description
Access Correlation ID	Oc	This parameter holds the charging identifier from the access
		network, consisting of either GPRS charging ID (GCID) which is
		generated by the GGSN for a GPRS PDP context, Charging Id
		which is generated by P-GW for IP-CAN bearer or the Access
		Network Charging Identifier Value which is generated by another
		type of access network.
		It is present only if received from the access network when PCC
Media Initiator Flag	Oc	architecture is implemented. This field indicates if the called party has requested the session
Wedia Illitiator Flag	O _C	modification and it is present only if the initiator was the called party.
List of SDP Media Components	Oc	This is a grouped field which may occur several times in one CDR.
<u> </u>	_	The field is present only in a SIP session related case
SDP Session Description	Oc	Holds the Session portion of the SDP data exchanged between the User Agents if available in the SIP transaction.
SDP Type	Ом	This parameter indicates if the SDP media component is an SDP offer or SDP answer.
SIP Request Timestamp	Oc	This parameter contains the time of the SIP Request (usually a
		(Re)Invite). This parameter corresponds to SIP Request Timestamp in the Charging Data Request [Interim].
SIP Response Timestamp	Oc	This parameter contains the time of the response to the SIP
2.1 Response Filliotamp		Request (usually a 200 OK). This parameter corresponds to SIP
		Response Timestamp In the Charging Data Request [Interim].
SIP Request Timestamp Fraction	Oc	This parameter contains the milliseconds fraction in relation to the SIP Request Timestamp.
SIP Response Timestamp Fraction	O _C	This parameter contains the milliseconds fraction in relation to the SIP Response Timestamp.
SDP Media Components	Ом	This is a grouped field comprising several sub-fields associated with
·		one media component. Since several media components may exist
		for a session in parallel these sub-fields may occur several times.
SDP Media Name	Ом	This field holds the name of the media as available in the SDP data. This parameter corresponds to SDP-Media-Name.
SDP Media Description	Ом	This field holds the attributes of the media as available in the SDP
•		data.
Access Correlation ID	Oc	This parameter holds the charging identifier from the access
		network, consisting of either GPRS charging ID (GCID) which is
		generated by the GGSN for a GPRS PDP context, Charging Id
		which is generated by P-GW for IP-CAN bearer or the Access
		Network Charging Identifier Value which is generated by another
		type of access network.
		It is present only if received from the access network when PCC
Modio Initiotar Flag		architecture is implemented.
Media Initiator Flag	Oc	This field indicates if the called party has requested the session
GGSN Address	_	modification and it is present only if the initiator was the called party. This parameter holds the control plane IP address of the GGSN that
GGGIN Address	Oc	handles one or more media component(s) of a IMS session.
Service Reason Return Code	O _M	This parameter provides the returned SIP status code for the service
		request for the successful and failure case,
Access Network Information	Oc	This field contains the content of one SIP P-header "P-Access-Network-Info" if available.
Service Context Id	Ом	Holds the context information to which the CDR belongs. The
		information is obtained from the Operation Token of the Charging
		Data Request message.
Online Charging Flag	Oc	This field indicates the Online Charging Request was sent based on
		the provided ECF address from the SIP P-header "P-Charging-Function-Addresses".
		NOTE: No proof that online charging action has been taken
User Location Info	Oc	This field contains the network provided location information for
	_	3GPP accesses, if available
MS Time Zone	Oc	This field indicates the offset between universal time and local time
From Address	0	in steps of 15 minutes of where the MS currently resides. Contains the information from the SIP From header.
From Address Record Extensions	O _M	
IVECOID EXIGUSIOUS	Oc	A set of operator/manufacturer specific extensions to the record, conditioned upon existence of an extension.
	<u> </u>	CONTRICTION OPEN CARACTER OF ALL CARACTER OF A

6.1.3.7 MGCF CDR Content

Table 6.1.3.7: Charging Data of MGCF CDR

Field	Category	Description
Record Type	М	Identifies the type of record. The parameter is derived from the
		Node functionality parameter.
Retransmission	Oc	This parameter, when present, indicates that information from
		retransmitted Charging Data Requests has been used in this CDR
SIP Method	Oc	Specifies the SIP-method for which the CDR is generated. Only
Front		available in session unrelated cases.
Event	Oc	This field identifies the SIP event package to which the SIP request is referred.
Expires Information	Oc	This field indicates the validity time of either the SIP message or its content, depending on the SIP method.
Role of Node	Ом	This field indicates whether the MGCF is serving the Originating or the Terminating party.
Node Address	Ом	This item holds the address of the node providing the information for the CDR. This may either be the IP address or the FQDN of the IMS node generating the accounting data.
Session ID	Ом	The Session identification. For a SIP session the Session-ID contains the SIP Call ID as defined in the Session Initiation Protocol RFC 3261 [404].
Session Priority	Oc	The field contains the priority of the session.
List Of Calling Party Address	Ом	The address or addresses (Public User ID or Public Service ID) of the party requesting a service or initiating a session. In the case of no P-Asserted-Identify is known, this list shall include a one item with the value "unknown".
Called Party Address	Ом	In the context of an end-to-end SIP transaction this field holds the address of the party (Public User ID) to whom the SIP transaction is posted.
Number Portability routing information	Oc	This field includes information on number portability after DNS/ENUM request from S-CSCF in the calling user's home network.
Carrier Select routing information	Oc	This field includes information on carrier select after DNS/ENUM request from S-CSCF in the calling user's home network.
Service Request Time Stamp	Ом	This field contains the time stamp which indicates the time at which the service was requested. This parameter corresponds to SIP Request Timestamp. Present with Charging Data Request [Start] and Charging Data Request [Event].
Service Request Time Stamp Fraction	Ом	This parameter contains the milliseconds fraction in relation to the Service Request Time Stamp.
Service Delivery Start Time Stamp	O _M	This field holds the time stamp reflecting either: successful session set-up, a delivery unrelated service, an unsuccessful session set-up and an unsuccessful session unrelated request. This parameter corresponds to SIP Response Timestamp. Present with Charging Data Request [Start] and Charging Data Request [Event].
Service Delivery Start Time Stamp Fraction	Ом	This parameter contains the milliseconds fraction in relation to the Service Delivery Start Time Stamp.
Service Delivery End Time Stamp	Oc	This field records the time at which the service delivery was terminated. It is Present only in SIP session related case. This parameter corresponds to SIP Request Timestamp. Present with Charging Data Request [Stop].
Service Delivery End Time Stamp Fraction	O _C	This parameter contains the milliseconds fraction in relation to the Service Delivery End Time Stamp.
Record Opening Time	O _C	A time stamp reflecting the time the CDF opened this record. Present only in SIP session related case.
Record Closure Time	Ом	A Time stamp reflecting the time the CDF closed the record.
Inter Operator Identifiers	O _C	Holds the identification of the home network (originating and terminating) if exchanged via SIP signalling, as recorded in the <i>P-Charging-Vector header.</i>
Originating IOI	O _C	This parameter corresponds to Orig-IOI header of the P-Charging-Vector defined in TS 24.229 [204].

Field	Category	Description
Terminating IOI	O _C	This parameter corresponds to Term-IOI header of the P-Charging-Vector defined in TS 24.229 [204].
Transit IOI List	Oc	This parameter corresponds to Transit-IOI List of the P-Charging-Vector defined in TS 24.229 [204].
Local Record Sequence Number	Ом	This field includes a unique record number created by this node. The number is allocated sequentially for each partial CDR (or whole CDR) including all CDR types. The number is unique within the CDF.
Record Sequence Number	O _C	This field contains a running sequence number employed to link the partial records generated by the CDF for a particular session.
Cause For Record Closing	Ом	This field contains a reason for the close of the CDR.
Incomplete CDR Indication	O _C	This field provides additional diagnostics when the CDF detects missing Charging Data Requests.
IMS Charging Identifier	Ом	This parameter holds the IMS charging identifier (ICID) as generated by the IMS node for the SIP session.
List of Early SDP Media Components	O _C	This is a grouped field which may occur several times in one CDR. This field shall not be present if no media components are set to active before the final SIP session answer to the initial SIP Invite is received. This field can be present in either session or event CDRs.
SDP Session Description	O _C	Holds the Session portion of SDP data exchanged in the above mentioned scenario, if available.
SDP Type	Ом	This parameter indicates if the SDP media component is an SDP offer or SDP answer.
SDP Offer Timestamp	Ом	This parameter contains the time of the SIP Request which conveys the SDP offer.
SDP Answer Timestamp	Ом	This parameter contains the time of the response to the SIP Request which conveys the SDP answer.
SDP Media Components	Ом	This is a grouped field comprising several sub-fields associated with one media component. Since several media components may exist for a session in parallel these sub-fields may occur several times.
SDP Media Name	Ом	This field holds the name of the media as available in the SDP data.
SDP Media Description	Ом	This field holds the attributes of the media as available in the SDP data.
Media Initiator Flag	Oc	This field indicates if the called party has requested the session modification and it is present only if the initiator was the called party.
List of SDP Media Components	Oc	This is a grouped field which may occur several times in one CDR. The field is present only in a SIP session related case.
SDP Session Description	O _C	Holds the Session portion of the SDP data exchanged between the User Agents if available in the SIP transaction.
SDP Type	O _M	This parameter indicates if the SDP media component is an SDP offer or SDP answer.
SIP Request Timestamp	O _C	This parameter contains the time of the SIP Request (usually a (Re)Invite). This parameter corresponds to SIP Request Timestamp in Charging Data Request [Interim].
SIP Response Timestamp	O _C	This parameter contains appropriately the time of 200 OK acknowledging an INVITE or of ACK including an SDP answer. This parameter corresponds to SIP Response Timestamp in Charging Data Request [Interim].
SIP Request Timestamp Fraction	Oc	This parameter contains the milliseconds fraction in relation to the SIP Request Timestamp.
SIP Response Timestamp Fraction	Oc	This parameter contains the milliseconds fraction in relation to the SIP Response Timestamp.
SDP Media Components	Ом	This is a grouped field comprising several sub-fields associated with one media component. Since several media components may exist for a session in parallel these sub-fields may occur several times.
SDP Media Name	Ом	This field holds the name of the media as available in the SDP data. This parameter corresponds to SDP-Media-Name.
SDP Media Description	Ом	This field holds the attributes of the media as available in the SDP data.
Media Initiator Flag	Oc	This field indicates if the called party has requested the session modification and it is present only if the initiator was the called party.
Service Reason Return Code	Ом	This parameter provides the returned SIP status code for the service request for the successful and failure case.

Field	Category	Description
Trunk Group ID Incoming/Outgoing	O _M	Contains the outgoing trunk group ID for an outgoing session/call or
		the incoming trunk group ID for an incoming session/call.
Bearer Service	Ом	Holds the used bearer service for the PSTN leg.
Access Network Information	Oc	This field contains the content of the SIP P-header "P-Access-
		Network-Info" if available.
Service Context Id	O _M	Holds the context information to which the CDR belongs. The
		information is obtained from the Operation Token of the Charging
		Data Request message.
Real Time Tariff Information	Oc	This field holds the tariff/add-on charge received.
From Address	O _M	Contains the information from the SIP From header.
Record Extensions	Oc	A set of operator/manufacturer specific extensions to the record,
		conditioned upon existence of an extension.

6.1.3.8 BGCF CDR Content

Table 6.1.3.8: Charging Data of BGCF CDR

Field	Category	Description
Record Type	М	Identifies the type of record. The parameter is derived from the Node
		functionality parameter.
Retransmission	Oc	This parameter, when present, indicates that information from
		retransmitted Charging Data Requests has been used in this CDR.
SIP Method	Oc	Specifies the SIP-method for which the CDR is generated. Only
Provide		available in session unrelated cases.
Event	O _C	This field identifies the SIP event package to which the SIP request is referred.
Expires Information	Oc	This field indicates the validity time of either the SIP message or its content, depending on the SIP method.
Role of Node	Ом	This field indicates whether the BGCF is serving the Originating or the Terminating party.
Node Address	Ом	This item holds the address of the node providing the information for the CDR. This may either be the IP address or the FQDN of the IMS node generating the accounting data.
Session ID	Ом	The Session identification. For a SIP session the Session-ID contains the SIP Call ID as defined in the Session Initiation Protocol RFC 3261 [404].
Session Priority	Oc	The field contains the priority of the session.
List Of Calling Party Address	Ом	The address or addresses (Public User ID or Public Service ID) of the party requesting a service or initiating a session. In the case of no P-Asserted-Identify is known, this list shall include a one item with the value "unknown".
Called Party Address	Ом	In the context of an end-to-end SIP transaction this field holds the address of the party (Public User ID) to whom the SIP transaction is posted.
Number Portability routing information	Oc	This field includes information on number portability after DNS/ENUM request from S-CSCF in the calling user's home network.
Carrier Select routing information	Oc	This field includes information on carrier select after DNS/ENUM request from S-CSCF in the calling user's home network.
Service Request Time Stamp	Ом	This field contains the time stamp which indicates the time at which the service was requested. This parameter corresponds to SIP Request Timestamp. Present with Charging Data Request [Start] and Charging Data Request [Event].
Service Request Time Stamp Fraction	Ом	This parameter contains the milliseconds fraction in relation to the Service Request Time Stamp.
Service Delivery Start Time Stamp	O _M	This field holds the time stamp reflecting either: successful session set-up, a delivery unrelated service, an unsuccessful session set-up and an unsuccessful session unrelated request. This parameter corresponds to SIP Response Timestamp. Present with Charging Data Request [Start] and Charging Data Request [Event].
Service Delivery Start Time Stamp Fraction	Ом	This parameter contains the milliseconds fraction in relation to the Service Delivery Start Time Stamp.
Service Delivery End Time Stamp	Oc	This field records the time at which the service delivery was terminated. It is Present only in SIP session related case. This parameter corresponds to SIP Request Timestamp. Present with Charging Data Request [Stop].
Service Delivery End Time Stamp Fraction	O _C	This parameter contains the milliseconds fraction in relation to the Service Delivery End Time Stamp.
Record Opening Time	O _C	A time stamp reflecting the time the CDF opened this record. Present only in SIP session related case.
Record Closure Time	Ом	A Time stamp reflecting the time the CDF closed the record
Inter Operator Identifiers	O _C	Holds the identification of the home network (originating and terminating) if exchanged via SIP signalling, as recorded in the <i>P-Charging-Vector header</i> .
Originating IOI	O _C	This parameter corresponds to Orig-IOI header of the P-Charging-Vector defined in TS 24.229 [204].

Field	Category	Description
Terminating IOI	O _C	This parameter corresponds to Term-IOI header of the P-Charging-Vector defined in TS 24.229 [204].
Transit IOI List	Oc	This parameter corresponds to Transit-IOI List of the P-Charging-Vector defined in TS 24.229 [204].
Local Record Sequence Number	Ом	This field includes a unique record number created by this node. The number is allocated sequentially for each partial CDR (or whole CDR) including all CDR types. The number is unique within the CDF.
Record Sequence Number	O _C	This field contains a running sequence number employed to link the partial records generated by the CDF for a particular session.
Cause For Record Closing	Ом	This field contains a reason for the close of the CDR.
Incomplete CDR Indication	O _C	This field provides additional diagnostics when the CDF detects missing Charging Data Requests.
IMS Charging Identifier	Ом	This parameter holds the IMS charging identifier (ICID) as generated by the IMS node for the SIP session.
List of Early SDP Media Components	Oc	This is a grouped field which may occur several times in one CDR. Each occurrence shall describe a change in the state (inactive/active or vice versa) of the media components negotiated during the SIP session establishment previously to the reception of a SIP final response to the initial SIP Invite. This field shall not be present if no media components are set to active before the final SIP session answer to the initial SIP Invite is received. This field can be present in either session or event CDRs.
SDP Session Description	O _C	Holds the Session portion of SDP data exchanged in the above mentioned scenario, if available.
SDP Type	Ом	This parameter indicates if the SDP media component is an SDP offer or SDP answer.
SDP Offer Timestamp	Ом	This parameter contains the time of the SIP Request which conveys the SDP offer.
SDP Answer Timestamp	Ом	This parameter contains the time of the response to the SIP Request which conveys the SDP answer.
SDP Media Components	Ом	This is a grouped field comprising several sub-fields associated with one media component. Since several media components may exist for a session in parallel these sub-fields may occur several times.
SDP Media Name	Ом	This field holds the name of the media as available in the SDP data.
SDP Media Description	Ом	This field holds the attributes of the media as available in the SDP data.
Media Initiator Flag	O _C	This field indicates if the called party has requested the session modification and it is present only if the initiator was the called party.
List of SDP Media Components	Oc	This is a grouped field which may occur several times in one CDR. The first occurrence describes the initial session negotiation whilst the other would stem from session re-negotiations. The field is present only in a SIP session related case.
SDP Session Description	O _C	Holds the Session portion of the SDP data exchanged between the User Agents if available in the SIP transaction.
SDP Type	Ом	This parameter indicates if the SDP media component is an SDP offer or SDP answer.
SIP Request Timestamp	O _C	This parameter contains the time of the SIP Request (usually a (Re)Invite). This parameter corresponds to SIP Request Timestamp in Charging Data Request [Interim].
SIP Response Timestamp	O _C	This parameter contains appropriately the time of 200 OK acknowledging an INVITE or of ACK including an SDP answer. This parameter corresponds to SIP Response Timestamp in Charging Data Request [Interim].
SIP Request Timestamp Fraction	Oc	This parameter contains the milliseconds fraction in relation to the SIP Request Timestamp.
SIP Response Timestamp Fraction	Oc	This parameter contains the milliseconds fraction in relation to the SIP Response Timestamp.
SDP Media Components	Ом	This is a grouped field comprising several sub-fields associated with one media component. Since several media components may exist for a session in parallel these sub-fields may occur several times.
SDP Media Name	Ом	This field holds the name of the media as available in the SDP data.
SDP Media Description	Ом	This field holds the attributes of the media as available in the SDP data.

Field	Category	Description
Media Initiator Flag	Oc	This field indicates if the called party has requested the session modification and it is present only if the initiator was the called party.
Service Reason Return Code	Ом	This parameter provides the returned SIP status code for the service request for the successful and failure case,
Access Network Information	Oc	This field contains the content of the SIP P-header "P-Access-Network-Info" if available.
Service Context Id	O _M	Holds the context information to which the CDR belongs. The information is obtained from the Operation Token of the Charging Data Request message.
From Address	Ом	Contains the information from the SIP From header.
Record Extensions	Oc	A set of operator/manufacturer specific extensions to the record, conditioned upon existence of an extension.
NNI Information	Oc	This grouped field holds information about the NNI used for interconnection and roaming on the loopback routing path. It is present only if RAVEL "VPLMN routing" is applied.
NNI Type	Oc	This field indicates usage of the roaming NNI for loopback routing, i.e BGCF performed the loopback decision.

6.1.3.9 SIP AS CDR Content

Table 6.1.3.9: Charging Data of AS CDR

Field	Category	Description
Record Type	M	Identifies the type of record. The parameter is derived from the Node functionality parameter.
Retransmission	O _C	This parameter, when present, indicates that information from retransmitted Charging Data Requests has been used in this CDR
SIP Method	O _C	Specifies the SIP-method for which the CDR is generated. Only available in session unrelated cases.
Event	Oc	This field identifies the SIP event package to which the SIP request is referred.
Expires Information	Oc	This field indicates the validity time of either the SIP message or its content, depending on the SIP method.
Role of Node	Ом	This field indicates whether the AS is serving the Originating or the Terminating party.
Node Address	Ом	This item holds the address of the node providing the information for the CDR. This may either be the IP address or the FQDN of the IMS node generating the accounting data.
Session ID	Ом	The Session identification. For a SIP session the Session-ID contains the SIP Call ID as defined in the Session Initiation Protocol RFC 3261 [404]. When the AS acts as B2BUA, the incoming session is identified, except for the "OneChargingSession" option, where it contains either the incoming or outgoing dialog SIP Call Id involved during IMS session setup.
Outgoing Session ID	Oc	When the AS acts as B2BUA, the outgoing session is identified by the Outgoing Session ID which contains the SIP Call ID (as defined in the RFC 3261 [404]). This field is not used for the "OneChargingSession" option
Session Priority	Oc	The field contains the priority of the session.
List Of Calling Party Address	Ом	The address or addresses (Public User ID or Public Service ID) of the party requesting a service or initiating a session. In the case of no P-Asserted-Identify is known, this list shall include a one item with the value "unknown".
Called Party Address	O _M	For SIP transactions, except for registration, this field holds the address of the party (Public User ID or Public Service ID) to whom the SIP transaction is posted. For registration transactions, this field holds the Public User ID under registration.
Number Portability routing information	O _C	This field includes information on number portability after DNS/ENUM request from S-CSCF in the calling user's home network.
Carrier Select routing information	Oc	This field includes information on carrier select after DNS/ENUM request from S-CSCF in the calling user's home network.
Alternate Charged Party Address	O _C	The address of an alternate party that is identified by the AS at session initiation, and is charged in place of the calling party.
List of Requested Party Address	Oc	This field is a list of Requested Party Address. Each occurrence contains: For SIP transactions, the address of the party (Public User ID or Public Service ID) to whom the SIP transaction was originally posted. For PS to CS transfer, the Session Transfer Number for Single Radio Voice Call Continuity (STN-SR) as described in TS 23.237 [407]. For CS to PS transfer, the Session Transfer Identifier for CS to PS Single Radio Voice Call Continuity (STI-rSR) as described in TS 23.237 [407]. This field is only present if different from the Called Party Address parameter.
List of Subscription Id	O _M	Holds the public user identities of the served user
List of Called Asserted Identity	Oc	The address or addresses of the final asserted identities. Present if the final asserted identities are available in the SIP 2xx response.

Field	Category	Description
Service Request Time Stamp	Ом	This field contains the time stamp which indicates the time at which the service was requested. This parameter corresponds to SIP Request Timestamp. Present with Charging Data Request [Start] and Charging Data Request [Event].
Service Request Time Stamp Fraction	Ом	This parameter contains the milliseconds fraction in relation to the Service Request Time Stamp.
Service Delivery Start Time Stamp	Ом	This field holds the time stamp reflecting either: successful session set-up, a delivery unrelated service, an unsuccessful session set-up and an unsuccessful session unrelated request. This parameter corresponds to SIP Response Timestamp. Present with Charging Data Request [Start] and Charging Data Request [Event].
Service Delivery Start Time Stamp Fraction	Ом	This parameter contains the milliseconds fraction in relation to the Service Delivery Start Time Stamp.
Service Delivery End Time Stamp	Oc	This field records the time at which the service delivery was terminated. It is Present only in SIP session related case. This parameter corresponds to SIP Request Timestamp. Present with Charging Data Request [Stop].
Service Delivery End Time Stamp Fraction	Oc	This parameter contains the milliseconds fraction in relation to the Service Delivery End Time Stamp.
Record Opening Time	Oc	A time stamp reflecting the time the CDF opened this record. Present only in SIP session related case.
Record Closure Time	O _M	A Time stamp reflecting the time the CDF closed the record.
Inter Operator Identifiers	Oc	Holds the identification of the home network (originating and terminating) if exchanged via SIP signalling, as recorded in the <i>P-Charging-Vector header</i> .
Originating IOI	Oc	This parameter corresponds to Orig-IOI header of the P-Charging-Vector defined in TS 24.229 [204].
Terminating IOI	Oc	This parameter corresponds to Term-IOI header of the P-Charging-Vector defined in TS 24.229 [204].
Transit IOI List	Oc	This parameter corresponds to Transit-IOI List of the P-Charging-Vector defined in TS 24.229 [204] .This field may occur several times in one CDR. Each occurrence represents transit IOI values received from the path inbound to or outbound from the S-CSCF.
Local Record Sequence Number	Ом	This field includes a unique record number created by this node. The number is allocated sequentially for each partial CDR (or whole CDR) including all CDR types. The number is unique within the CDF.
Record Sequence Number	Oc	This field contains a running sequence number employed to link the partial records generated by the CDF for a particular session.
Cause For Record Closing	Ом	This field contains a reason for the close of the CDR.
Incomplete CDR Indication	Oc	This field provides additional diagnostics when the CDF detects missing Charging Data Requests.
IMS Charging Identifier	Ом	This parameter holds the IMS charging identifier (ICID) as generated by the IMS node for the SIP session.
List of Early SDP Media Components	Oc	This is a grouped field which may occur several times in one CDR. This field shall not be present if no media components are set to active before the final SIP session answer to the initial SIP Invite is received. This field can be present in either session or event CDRs.
SDP Session Description	Oc	Holds the Session portion of SDP data exchanged in the above mentioned scenario, if available.
SDP Type	Ом	This parameter indicates if the SDP media component is an SDP offer or SDP answer.
SDP Offer Timestamp	O _M	This parameter contains the time of the SIP Request which conveys the SDP offer.
SDP Answer Timestamp	O _M	This parameter contains the time of the response to the SIP Request which conveys the SDP answer.
SDP Media Components	Ом	This is a grouped field comprising several sub-fields associated with one media component. Since several media components may exist for a session in parallel these sub-fields may occur several times.
SDP Media Name	Ом	This field holds the name of the media as available in the SDP data.
SDP Media Description	Ом	This field holds the attributes of the media as available in the SDP data.

Field	Category	Description
Access Correlation ID	Oc	This parameter holds the charging identifier from the access network, consisting of either GPRS charging ID (GCID) which is generated by the GGSN for a GPRS PDP context, Charging Id which is generated by P-GW for IP-CAN bearer or the Access Network Charging Identifier Value which is generated by another type of access network. It is present only if received from the access network when PCC architecture is implemented.
Media Initiator Flag	O _C	This field indicates if the called party has requested the session modification and it is present only if the initiator was the called party.
List of SDP Media Components	Oc	This is a grouped field which may occur several times in one CDR. The field is present only in a SIP session related case. When the AS acts as B2BUA and "OneChargingSession" option applies, only SDP media components received by the AS are included, i.e those generated by the AS are not included.
SDP Session Description	O _C	Holds the Session portion of the SDP data exchanged between the User Agents if available in the SIP transaction.
SDP Type	Ом	This parameter indicates if the SDP media component is an SDP offer or SDP answer.
SIP Request Timestamp	Oc	This parameter contains the time of the SIP Request (usually a (Re)Invite). This parameter corresponds to SIP Request Timestamp in Charging Data Request [Interim].
SIP Response Timestamp	Oc	This parameter contains appropriately the time of 200 OK acknowledging an INVITE or of ACK including an SDP answer. This parameter corresponds to SIP Response Timestamp in Charging Data Request [Interim].
SIP Request Timestamp Fraction	Oc	This parameter contains the milliseconds fraction in relation to the SIP Request Timestamp.
SIP Response Timestamp Fraction	Oc	This parameter contains appropriately the time of 200 OK acknowledging an INVITE or of ACK including an SDP answer. This parameter corresponds to SIP Response Timestamp in Charging Data Request [Interim].
SDP Media Components	Ом	This is a grouped field comprising several sub-fields associated with one media component. Since several media components may exist for a session in parallel these sub-fields may occur several times.
SDP Media Name	Ом	This field holds the name of the media as available in the SDP data.
SDP Media Description	Ом	This field holds the attributes of the media as available in the SDP data.
Access Correlation ID	Oc	This parameter holds the charging identifier from the access network, consisting of either GPRS charging ID (GCID) which is generated by the GGSN for a GPRS PDP context, Charging Id which is generated by P-GW for IP-CAN bearer or the Access Network Charging Identifier Value which is generated by another type of access network. It is present only if received from the access network when PCC architecture is implemented.
Media Initiator Flag	Oc	This field indicates if the called party has requested the session modification and it is present only if the initiator was the called party.
GGSN Address	Oc	This parameter holds the control plane IP address of the GGSN that handles one or more media component(s) of a IMS session.
Service Reason Return Code	Ом	This parameter provides the returned SIP status code for the service request for the successful and failure case,
Service Specific Info	O _C	This is a grouped field that contains service specific data if and as provided by an Application Server. It may occur several times in one CDR.
Service Specific Data	Ом	This sub-field of Service Specific Data holds the value of the Service Specific Data.
Service Specific Type	Ом	This sub-field of Service Specific Data holds the type of the Service Specific Data.

Field	Category	Description
List of Message Bodies	O _C	This grouped field comprising several sub-fields describing the data
		that may be conveyed end-to-end in the body of a SIP message.
		Since several message bodies may be exchanged via SIP-
		signalling, this grouped field may occur several times.
Content-Type	Ом	This sub-field of Message Bodies holds the MIME type of the
71		message body, Examples are: application/zip, image/gif,
		audio/mpeg, etc.
Content-Disposition	Oc	This sub-field of Message Bodies holds the content disposition of
'		the message body inside the SIP signalling, Content-disposition
		header field equal to "render", indicates that "the body part should
		be displayed or otherwise rendered to the user". Content
		disposition values are : session, render, inline, icon, alert,
		attachment, etc.
Content-Length	Ом	This sub-field of Message Bodies holds the size of the data of a
		message body in bytes.
Originator	Oc	This sub-field of the "List of Message Bodies" indicates the
l suguina		originating party of the message body.
Access Network Information	Oc	This field contains the content of the first available SIP P-header
		"P-Access-Network-Info" if available.
List of Access Transfer Information	Oc	This field is a list of grouped field describing the subsequent CS to
		PS or PS to CS session transfers.
		Each other occurence comprises sub-fields describing the session
		transfer performed.
Access Transfer Type	Oc	This field contains indication about the access transfer performed:
7.00000 1.00.0.0.1,750		CS to PS, or PS to CS.This field is present only when transfer
		occurred.
Access Network Information	Oc	This field holds the content of one SIP P-header "P-Access-
		Network-Info" from the INVITE requesting the transfer, if available.
Service Context Id	O _M	Holds the context information to which the CDR belongs. The
	- 191	information is obtained from the Operation Token of the Charging
		Data Request message.
IMS Communication Service ID	O _C	This field contains the IMS communication service identifier if
		received in the P-Asserted-Service header in the SIP request.
Online Charging Flag	O _C	This field indicates the Online Charging Request was sent based
		on the provided ECF address from the SIP P-header "P-Charging-
		Function-Addresses".
Deal Time Towitt Information	0-	NOTE: No proof that online charging action has been taken
Real Time Tariff Information	Oc Oc	This field holds the tariff/add-on charge received. This parameter holds the Initial IMS charging identifier (ICID) as
Initial IMS Charging Identifier		generated by the IMS node for the initial SIP session created for
		IMS service continuity.
		This field is not used for the "OneChargingSession" option.
User Location Info	Oc	This field indicates contains the network provided location
		information for 3GPP accesses, if available
MS Time Zone	Oc	This field indicates the offset between universal time and local time
From Address		in steps of 15 minutes of where the MS currently resides.
From Address	O _M	Contains the information from the SIP From header. Contains the information from the SIP P-Visited-Network-ID header
IMS Visited Network Identifier	Oc	
D 15.4		received in a REGISTER request.
Record Extensions	Oc	A set of operator/manufacturer specific extensions to the record,
TAB III I''		conditioned upon existence of an extension.
TAD Identifier	Oc	This field indicates the type of access network (CS or PS) through
		which the session shall be terminated.

6.1.3.10 IBCF CDR Content

Table 6.1.3.10: Charging Data of IBCF CDR

Field	Category	Description
Record Type	M	Identifies the type of record. The parameter is derived from the Node functionality parameter.
Retransmission	Oc	This parameter, when present, indicates that information from retransmitted Charging Data Requests has been used in this CDR.
SIP Method	Oc	Specifies the SIP-method for which the CDR is generated. Only available in session unrelated cases.
Event	Oc	This field identifies the SIP event package to which the SIP request is referred.
Expires Information	Oc	This field indicates the validity time of either the SIP message or its content, depending on the SIP method.
Role of Node	Ом	This field indicates whether the IBCF is serving the Originating or the Terminating party.
Node Address	Ом	This item holds the address of the node providing the information for the CDR. This may either be the IP address or the FQDN of the IMS node generating the accounting data.
Session ID	Ом	The Session identification. For a SIP session the Session-ID contains the SIP Call ID as defined in the Session Initiation Protocol RFC 3261 [404].
Session Priority	O _C	The field contains the priority of the session.
List Of Calling Party Address	Ом	The address or addresses (Public User ID or Public Service ID) of the party requesting a service or initiating a session. In the case of no P-Asserted-Identify is known, this list shall include a one item with the value "unknown".
Called Party Address	Ом	In the context of an end-to-end SIP transaction this field holds the address of the party (Public User ID) to whom the SIP transaction is posted.
Service Request Time Stamp	Ом	This field contains the time stamp which indicates the time at which the service was requested. This parameter corresponds to SIP Request Timestamp. Present with Charging Data Request [Start] and Charging Data Request [Event].
Service Request Time Stamp Fraction	Ом	This parameter contains the milliseconds fraction in relation to the Service Request Time Stamp.
Service Delivery Start Time Stamp	Ом	This field holds the time stamp reflecting either: successful session set-up, a delivery unrelated service, an unsuccessful session set-up and an unsuccessful session unrelated request. This parameter corresponds to SIP Response Timestamp. Present with Charging Data Request [Start] and Charging Data Request [Event].
Service Delivery Start Time Stamp Fraction	Ом	This parameter contains the milliseconds fraction in relation to the Service Delivery Start Time Stamp.
Service Delivery End Time Stamp	Oc	This field records the time at which the service delivery was terminated. It is Present only in SIP session related case. This parameter corresponds to SIP Request Timestamp. Present with Charging Data Request [Stop].
Service Delivery End Time Stamp Fraction	Oc	This parameter contains the milliseconds fraction in relation to the Service Delivery End Time Stamp.
Record Opening Time	Oc	A time stamp reflecting the time the CDF opened this record. Present only in SIP session related case.
Record Closure Time	O _M	A Time stamp reflecting the time the CDF closed the record
Inter Operator Identifiers	Oc	Holds the identification of the home network (originating and terminating) if exchanged via SIP signalling, as recorded in the <i>P-Charging-Vector header</i> .
Originating IOI	Oc	This parameter corresponds to Orig-IOI header of the P-Charging-Vector defined in TS 24.229 [204].
Terminating IOI	O _C	This parameter corresponds to Term-IOI header of the P-Charging-Vector defined in TS 24.229 [204].
Transit IOI List	Oc	This parameter corresponds to Transit-IOI List of the P-Charging-Vector defined in TS 24.229 [204].
Local Record Sequence Number	Ом	This field includes a unique record number created by this node. The number is allocated sequentially for each partial CDR (or whole CDR) including all CDR types. The number is unique within the CDF.
Record Sequence Number	Oc	This field contains a running sequence number employed to link the partial records generated by the CDF for a particular session.
Cause For Record Closing	Ом	This field contains a reason for the close of the CDR.

ncomplete CDR Indication C. This field provides additional diagnostics when the CDF detects missing Charging Identifier Os. This parameter holds the IMS charging identifier (ICID) as generated by the IMS node for the SIP session. Interest of Early SDP Media Components This field shall not be present if no media components are set to active before the final SIP session answer to the initial SIP Invite is received. This field shall not be present in one tone components are set to active before the final SIP session answer to the initial SIP Invite is received. This field shall not be present in one tone components are set to active before the final SIP session on swort CDRs. SDP Session Description Ob. This field can be present in one their session or event CDRs. SDP Type Ob. This field can be present in one tone acchanged in the above mentioned sconario, it available. SDP Offer Timestamp Ob. This field contains the time of the SIP Request which conveys the SDP offer. SDP Answer Timestamp Ob. This say grouped field comprising several sub-fields associated with one media components are grouped field comprising several media components may exist for a session in parallel these sub-fields may occur several times. SDP Media Name Ob. This field holds the name of the media as available in the SDP data. This field holds the intuitives of the media as available in the SDP data. This field indicates if the called parry has requested the session modification and its present only the initiative ward times. SDP Session Description Oc. Holds the Session point of the SDP data acchanged between the User Agents if available in the SIP Request Timestamp Oc. Holds the Session point of the SDP data acchanged between the User Agents if available in the SIP Request Timestamp in Charging Data Request Timestamp Oc. This parameter corresponds to SIP Request Timestamp in Charging Data Request Timestamp Oc. This parameter corresponds to SIP Request Timestamp in Charging Data Request Timestamp Oc. This parameter con	Field	Category	Description
MS Charging Identifier On Miss parameter holds the IMS charging identifier (ICID) as generated by the IMS node for the SIP session. Ist of Early SDP Media Components On This is a grouped field which may occur several times in one CDR. This field shall not be present if no media components are set to active before the final SIP session answer to the initial SIP invite is received. This field can be present in either session or event CDRs. SDP Session Description On This parameter opportun of SDP data exchanged in the above mentioned scenario, if available. SDP Type On This parameter ontains the time of the SIP Request which conveys the SDP answer. SDP Answer Timestamp SDP Answer Timestamp On This parameter contains the time of the SIP Request which conveys the SDP answer. SDP Media Components On This is a grouped field comprising several sub-fields associated with one media component. Since several media components may exist for a session in parallel three sub-fields may occur several time. SDP Media Name SDP Media Name On This field holds the name of the media as available in the SDP data. Media Initiator Flag On This field holds the sturbules of the media as available in the SDP data. The field indicates if the called party has requested the session modification and its present only in a SIP session related case. SDP Session Description On This field holds the name of the media as available in the SDP data. The field is present only in a SIP session related case. SDP Session Description On This field holds the man of the media as available in the SDP data. The field is present only in a SIP session related case. SDP Session Description On This field holds the man of the media as available in the SDP data. The field is present only in a SIP session related case. SDP Session Description On This parameter contains the time of the SIP Request (usually a (Re)Invite). SIP Request Timestamp Tracking Timestamp SIP Request Timestamp SIP Request Timestamp SIP Request Timestamp Contine	Incomplete CDR Indication		
IMS node for the SIP session. IMS node for the SIP session.	•	-	
This field shall not be present if no media components are set to active before the final SIP session answer to the initial SIP Invite is received. This field can be present in either session or event CDRs. SDP Session Description Op. Holds the Session portion of SDP data exchanged in the above mentioned scenario, if available. SDP Type Ow. This parameter indicates if the SDP media component is an SDP offer or SDP answer. SDP Offer Timestamp Oy. This parameter contains the time of the SIP Request which conveys the SDP offer. SDP Answer Timestamp Oy. This parameter contains the time of the response to the SIP Request which conveys the SDP offer. SDP Media Components Oy. This field part has the time of the response to the SIP Request which conveys the SDP answer. SDP Media Description Oy. This field holds the name of the media component may exist for a session in parallel those sub-fields may occur several times. SDP Media Description Oy. This field holds the name of the media as available in the SDP data. This field holds the name of the media as available in the SDP data. Media Initiator Flag Oc. This field holds the attributes of the media as available in the SDP data. This field holds the name of the media as available in the SDP data. This field indicates if the called party has requested the session modification and it is present only if the initiator was the called party. SDP Session Description Op. This is a grouped field which may occur several times in one CDR. This field is present only in a SIP Session related case. SDP determinestamp Op. This parameter contains the time of the SIP Request (usually a (Re)Invite). This parameter or or sDP answer. SIP Request Timestamp Op. This parameter contains appropriately the time of 200 CN acknowledging an INVITE or of ACK including an SDP answer. This parameter corresponds to SIP Request Timestamp in Charging Data Request [Interim]. SIP Response Timestamp SIP Reduest Timestamp Op. This parameter contains the milliseconds fraction in r	IMS Charging Identifier	Ом	
This field shall not be present if no media components are set to active before the final SIP session answer to the initial SIP invite is received. This field can be present in either session or event CDRs. SDP Session Description October 1	List of Early SDP Media	Oc	This is a grouped field which may occur several times in one CDR.
This field can be present in either session or event CDRs. SDP Session Description Octobrish Session portion of SDP data exchanged in the above mentioned scenario, if available. SDP Type Odd This parameter indicates if the SDP media component is an SDP offer or SDP answer. SDP Offer Timestamp Obtobrish SDP answer. SDP Answer Timestamp Obtobrish SDP answer. This parameter contains the time of the response to the SIP Request which conveys the SDP offer. SDP Media Components Obtobrish SDP answer. This is a grouped field comprising several sub-fields associated with one media components may exist for a session in parallel these sub-fields may occur several times. SDP Media Name SDP Media Description Octobrish SDP Media Components Octobrish SDP	Components		This field shall not be present if no media components are set to active
SDP Session Description			before the final SIP session answer to the initial SIP Invite is received.
SDP Type SDP Offer Timestamp O _M This parameter indicates if the SDP media component is an SDP offer or SDP answer. SDP Offer Timestamp O _M This parameter contains the time of the SIP Request which conveys the SDP offer. SDP Answer Timestamp O _M This parameter contains the time of the response to the SIP Request which conveys the SDP answer. SDP Media Components O _M This is a grouped field comprising several sub-fields associated with one media component. Since several media components may exist for a session in parallel these sub-fields may occur several times. SDP Media Name O _M This field holds the name of the media as available in the SDP data. SDP Media Description O _M This field holds the attributes of the media as available in the SDP data. SDP Media Description O _M This field holds the attributes of the media as available in the SDP data. SDP Session Description O _M This field holds the attributes of the media as available in the SDP data. SDP Session Description O _M This field holds the attributes of the media as available in the SDP data. SDP Session Description O _M This field holds the attributes of the media as available in the SDP data. SDP Session Description O _M This field holds the part of the SDP data exchanged between the User Agents if available in the SIP transaction. SDP Request Timestamp O _M This parameter indicates if the SDP media component is an SDP offer or SDP answer. SIP Request Timestamp SIP Response Timestamp O _M This parameter contains the time of the SIP Request (usually a (Re)Invite). This parameter corresponds to SIP Request (usually a (Re)Invite). This parameter contains appropriately the time of 200 OK acknowledging an INVTTE or of ACK including an SDP answer. This parameter corresponds to SIP Response Timestamp. SIP Response Timestamp O _M This parameter contains the milliseconds fraction in relation to the SIP Response Timestamp. SIP Response Timestamp O _M This field holds the name of the media as available in the SDP data. Loca			
SDP answer. SDP Offer Timestamp O _M This parameter contains the time of the SIP Request which conveys the SDP offer. SDP Answer Timestamp O _M This parameter contains the time of the response to the SIP Request which conveys the SDP answer. SDP Media Components O _M This is a grouped field comprising several sub-fields associated with one media component. Since several media components may exist for a session in parallel these sub-fields may occur several times. SDP Media Name O _M This field holds the name of the media as available in the SDP data. SDP Media Description O _M This field indicates if the called party has requested the session modification and it is present only in a SIP session related case. SDP Session Description O _C This parameter contains the time of the SIP Request in one CDR. The field is present only in a SIP session related case. SDP Type O _M This parameter indicates if the called party has requested the session modification and it is present only in a SIP session related case. SDP Type O _M This parameter on the SIP remeation of the SIP Request (usually a (Re)Invite). This parameter indicates if the SIP request (usually a (Re)Invite). This parameter contains the time of the SIP Request (usually a (Re)Invite). This parameter contains the time of the SIP Request (usually a (Re)Invite). This parameter contains appropriately the time of 200 OK acknowledging an INVITE or of ACK including an SIP answer. This parameter corresponds to SIP Request Timestamp or Call This parameter contains the milliseconds fraction in relation to the SIP Response Timestamp. SIP Response Timestamp SIP Response Timestamp O _C This parameter contains the milliseconds fraction in relation to the SIP Response Timestamp. SIP Response Timestamp O _C This parameter contains the milliseconds fraction in relation to the SIP Response Timestamp. This is a grouped field comprising several sub-fields associated with one media component. Since several media components may exist for a session in paralle	SDP Session Description	Oc	
SDP Offer Timestamp OM SDP Answer Timestamp OM SDP Answer Timestamp OM SDP Media Components OM SDP Media Components OM SDP Media Components OM SDP Media Name SDP Media Name OM SDP Media Nome SDP Media Name OM SDP Media Name Nom SDP Media Name Nom SDP Media Name OM SDP Media Name Nom SDP Media	SDP Type	Ом	
SDP Answer Timestamp Out This parameter contains the time of the response to the SIP Request which conveys the SDP answer. SDP Media Components SDP Media Name Oht This field holds the aname of the media as available in the SDP data. This field holds the attributes of the media as available in the SDP data. This field holds the the called party has requested the session modification and it is present only if the initiator was the called party. It of SDP Media Description Obtained a specific proper of the called party has requested the session modification and it is present only if the initiator was the called party. SDP Session Description Obtained SDP Session Description SDP Type Obtained SDP Session Description Obtained SDP Session Description SDP Session Description Obtained SDP Session Description SDP Session Description Obtained SDP Session SDP	SDP Offer Timestamp	Ом	
SDP Media Components O _M This is a grouped field comprising several sub-fields associated with one media component. Since several media components may exist for a session in parallel these sub-fields may occur several times. SDP Media Description O _M This field holds the attributes of the media as available in the SDP data. Media Initiator Flag O _C This field indicates if the called party has requested the session modification and it is present only if the initiator was the called party. SDP Media Description O _C This field holds the attributes of the media as available in the SDP data. This field holds the attributes of the media as available in the SDP data. This field indicates if the called party has requested the session modification and it is present only if the initiator was the called party. This parameter contains the time of the SIP data exchanged between the User Agents if available in the SIP transaction. SDP Type O _M This parameter indicates if the SIP media component is an SDP offer or SDP answer. SIP Request Timestamp O _C This parameter contains the time of the SIP Request (usually a (Re)Invite). This parameter corresponds to SIP Request Timestamp in Charging Data Request Interim]. SIP Response Timestamp SIP Request Timestamp SIP Response Timestamp O _C This parameter contains the milliseconds fraction in relation to the SIP Response Timestamp in Charging Data Request [Interim]. SIP Response Timestamp SIP Response Timestamp This parameter contains the milliseconds fraction in relation to the SIP Response Timestamp in Charging Data Request [Interim]. This parameter contains the milliseconds fraction in relation to the SIP Response Timestamp. This parameter contains the milliseconds fraction in relation to the SIP Response Timestamp. This parameter contains the milliseconds fraction in relation to the SIP Response Timestamp. This field indicates whether the local TricW is inserted or not, for the media component included in SDP answer, if available in the SDP	SDP Answer Timestamp	O _M	This parameter contains the time of the response to the SIP Request which
media components. Since several media components may exist for a session in parallal these sub-fields may occur several times. SDP Media Name O _M This field holds the name of the media as available in the SDP data. This field holds the name of the media as available in the SDP data. Media Initiator Flag O _C This field indicates if the called party has requested the session modification and it is present only if the initiator was the called party. This field indicates if the called party has requested the session modification and it is present only in a SIP session related case. SDP Media SDP Session Description O _C Holds the Session protino of the SDP data exchanged between the User Agents if available in the SIP transaction. SDP Type O _M SIP Request Timestamp O _C This parameter contains the time of the SIP Request (usually a (Re)Invite). This parameter corresponds to SIP Request (usually a (Re)Invite). This parameter corresponds to SIP Request Timestamp in Charging Data Request [Interim]. SIP Response Timestamp SIP Response Timestamp O _C This parameter contains appropriately the time of 200 OK acknowledging an INVITE or of ACK including an SDP answer. This parameter corresponds to SIP Response Timestamp in Charging Data Request [Interim]. SIP Response Timestamp SIP Reduest Timestamp This parameter contains the milliseconds fraction in relation to the SIP Response Timestamp. SIP Response Timestamp SIP Reduit Name O _C This parameter contains the milliseconds fraction in relation to the SIP Response Timestamp. This is a grouped field comprising several sub-fields associated with one media component. Since several media components may exist for a session in parallel these sub-fields may occur several times. This field holds the name of the media as available in the SDP data. This field holds the name of the media as available in the SDP data. This field indicates whether the local TriCW is inserted or not, for the media component included in SDP answer, if available. This fi	SDP Media Components	Ом	
SDP Media Name SDP Media Description Media Initiator Flag Oc This field holds the name of the media as available in the SDP data. This field holds the attributes of the media as available in the SDP data. This field indicates if the called party has requested the session modification and it is present only if the initiator was the called party. List of SDP Media Oc Components SDP Session Description Oc This field indicates if the called party has requested the session modification and it is present only if the initiator was the called party. This is a grouped field which may occur several times in one CDR. The field is present only in a SIP session related case. Agents if available in the SDP atta exchanged between the User Agents if available in the SIP transaction. SDP Type On This parameter indicates if the SDP media component is an SDP offer or SDP answer. SIP Request Timestamp Oc This parameter contains the time of the SIP Request (usually a (Re)Invite). This parameter contains the properties of SIP Request (usually a (Re)Invite). This parameter contains appropriately the time of 200 OK acknowledging an InvITE or of ACK including an SDP answer. This parameter corresponds to SIP Response Timestamp in Charging Data Request [Interim]. SIP Response Timestamp Oc This parameter contains the milliseconds fraction in relation to the SIP Response Timestamp. SIP Response Timestamp Oc This parameter contains the milliseconds fraction in relation to the SIP Response Timestamp. SIP Response Timestamp. This is a grouped field comprising several sub-fields associated with one media components may exist for a session in parallel these sub-fields may occur several times. This field indicates whether the local TrGW is inserted or not, for the media component included in SDP answer, is the Default IP realm or not, if available. This field indicates whether a transcoder is inserted or not, for the media component included in SDP answer, if available. This field indicates whether a transcoder			media component. Since several media components may exist for a session
SDP Media Description Media Initiator Flag Oc This field holds the attributes of the media as available in the SDP data. This field indicates if the called party has requested the session modification and it is present only if the initiator was the called party. List of SDP Media Components SDP Session Description SDP Session Description SDP Session Description Oc Holds the Session portion of the SDP data exchanged between the User Agents if available in the SIP transaction. SDP Type Om This parameter indicates if the SDP media component is an SDP offer or SDP answer. SIP Request Timestamp Oc SIP Response Timestamp Oc This parameter contains the time of the SIP Request (usually a (Re)Invite). This parameter corresponds to SIP Request Timestamp in Charging Data Request [Interim]. SIP Response Timestamp SIP Response Timestamp Oc This parameter contains appropriately the time of 200 OK acknowledging an INVITE or of ACK including an SDP answer. This parameter corresponds to SIP Response Timestamp in Charging Data Request [Interim]. SIP Response Timestamp SIP Response Timestamp Oc This parameter contains the milliseconds fraction in relation to the SIP Response Timestamp. SIP Response Timestamp On This is a grouped field comprising several sub-fields associated with one media component. Since several media components may exist for a session in parallel these sub-fields may occur several times. This field holds the name of the media as available in the SDP data. This field indicates whether the User Plane IP realm and ont, for the media component included in SDP answer, if available. This field indicates whether the User Plane IP realm or not, for the media component included in SDP answer, if available. This field indicates whether the transcoder is inserted or not, for the media component included in SDP answer, if available. This field indicates whether the transcoder is inserted or not, for the media component included in the SDP answer, if available. This field indicates wheth	SDP Media Name	Ом	
Media Initiator Flag			
List of SDP Media Components SDP Session Description SDP Session Description SDP Type O _M This is a grouped field which may occur several times in one CDR. Components SDP Type O _M This parameter indicates if the SDP data exchanged between the User Agents if available in the SIP transaction. SIP Request Timestamp SIP Request Timestamp SIP Response Timestamp SIP Response Timestamp SIP Response Timestamp O _C This parameter contains the time of the SIP Request (usually a (Re)Invite). This parameter contains the time of SIP Request Timestamp in Charging Data Request [Interim]. SIP Response Timestamp SIP Response Timestamp SIP Request Timestamp O _C This parameter contains appropriately the time of 200 OK acknowledging an INVITE or of ACK including an SDP answer. This parameter corresponds to SIP Response Timestamp in Charging Data Request [Interim]. SIP Response Timestamp Fraction SIP Response Timestamp O _C This parameter contains the milliseconds fraction in relation to the SIP Request Timestamp. SIP Media Components SDP Media Components O _M This is a grouped field comprising several sub-fields associated with one media component. Since several media components may exist for a session in parallel these sub-fields may occur several times. SDP Media Description Local GW Inserted O _C This field holds the name of the media as available in the SDP data. This field holds the attributes of the media as available in the SDP data. This field indicates whether the local TrGW is inserted or not, for the media component included in SDP answer, if available. Transcoder Inserted Indication O _C This field indicates whether a transcoder is inserted or not, for the media component included in the SDP answer, if available. This field indicates whether the User Plane IP realm associated to the media component included in the SDP answer, if available. This field indicates whether a transcoder is inserted or not, for the media component included in the SDP answer, if available. This field indicate	Media Initiator Flag	Oc	
The field is present only in a SIP session related case.	List of CDD Madis	0	
SDP Session Description Oc Holds the Session portion of the SDP data exchanged between the User Agents if available in the SIP transaction. SDP Type Om This parameter indicates if the SDP media component is an SDP offer or SDP answer. SIP Request Timestamp Oc This parameter corresponds to SIP Request (usually a (Re)Invite). This parameter corresponds to SIP Request Timestamp in Charging Data Request [Interim]. SIP Response Timestamp SIP Response Timestamp SIP Request Timestamp SIP Response Timestamp Fraction SIP Response Timestamp This is a grouped field comprising several sub-fields associated with one media components. Since several media components may exist for a session in parallel these sub-fields may occur several times. SIP Media Description Om This field holds the name of the media as available in the SIP data. Local GW Inserted Oc This field indicates whether the local TrGW is inserted or not, for the media component included in SIP answer, if available. Transcoder Inserted Oc This field indicates whether the User Plane IP realm associated to the media component included in SIP answer, if available. Transcoder Inserted Oc This field indicates whether the local TrGW is inserted or not, for the media component included in SIP answer, if available. This field indicates whether the User Plane IP realm associated to the media component included in SIP answer, if available. This field indicates whether the Local Prower in the SIP result in the SIP answer, if available. This parameter provides the returned SIP status code for the service request for the successful and failure case, This grouped field comprising several sub-fields d		O _C	
SDP Type O _M This parameter indicates if the SDP media component is an SDP offer or SDP answer. SIP Request Timestamp O _C This parameter contains the time of the SIP Request (usually a (Re)Invite). This parameter corresponds to SIP Request Timestamp in Charging Data Request [Interim]. SIP Response Timestamp SIP Response Timestamp O _C This parameter contains appropriately the time of 200 OK acknowledging an INVITE or of ACK including an SDP answer. This parameter corresponds to SIP Response Timestamp in Charging Data Request [Interim]. SIP Request Timestamp Fraction SIP Response Timestamp Fraction SIP Response Timestamp O _C This parameter contains the milliseconds fraction in relation to the SIP Request Timestamp. O _C This parameter contains the milliseconds fraction in relation to the SIP Response Timestamp. SIP Media Components O _M This is a grouped field comprising several sub-fields associated with one media component. Since several media components may exist for a session in parallel these sub-fields may occur several times. SIP Media Description Local GW Inserted O _C This field holds the name of the media as available in the SIP data. Transcoder Inserted Indication Transcoder Inserted Media Initiator Flag O _C This field indicates whether the User Plane IP realm associated to the media component included in SIP answer, if available. Transcoder Inserted Media Initiator Flag O _C This field indicates whether a transcoder is inserted or not, for the media component included in SIP answer, if available. Trip field indicates whether a transcoder is inserted or not, for the media component included in SIP answer, if available. This field indicates whether a transcoder is inserted or not, for the media component included in SIP answer, if available. This parameter provides the returned SIP status code for the service request field indicates if the called party. This parameter provides the returned SIP status code for the service request for the successful and failure case, Th		Oc	
SIP Request Timestamp SIP Response Timestamp Oc This parameter contains the time of the SIP Request (usually a (Re)Invite). This parameter corresponds to SIP Request Timestamp in Charging Data Request [Interim]. SIP Response Timestamp SIP Response Timestamp Oc This parameter contains appropriately the time of 200 OK acknowledging an INVITE or of ACK including an SDP answer. This parameter corresponds to SIP Response Timestamp in Charging Data Request [Interim]. SIP Response Timestamp Fraction SIP Response Timestamp SIP Response Timestamp Oc This parameter contains the milliseconds fraction in relation to the SIP Response Timestamp. SIP Response Timestamp SIP Media Components Om This is a grouped field comprising several sub-fields associated with one media component. Since several media components may exist for a session in parallel these sub-fields may occur several times. SIP Media Name SIP Media Description Om This field holds the name of the media as available in the SIP data. This field holds the attributes of the media as available in the SIP data. This field indicates whether the local TrGW is inserted or not, for the media component included in SIP answer, if available. This field indicates whether the User Plane IP realm associated to the media component included in SIP answer, if available. This field indicates whether a transcoder is inserted or not, for the media component included in the SIP answer, if available. This field indicates whether a transcoder is inserted or not, for the media component included in the SIP answer, if available. This field indicates whether a transcoder is inserted or not, for the media component included in the SIP answer, if available. This field indicates whether a transcoder is inserted or not, for the media component included in the SIP answer, if available. This field indicates if the called party has requested the session modification and it is present only if the initiator was the called party. This prouped field comprising several sub-fie			
SIP Request Timestamp Oc This parameter contains the time of the SIP Request (usually a (Re)Invite). This parameter corresponds to SIP Request Timestamp in Charging Data Request [Interim]. SIP Response Timestamp SIP Request Timestamp SIP Request Timestamp Oc This parameter contains appropriately the time of 200 OK acknowledging an INVITE or of ACK including an SIDP answer. This parameter corresponds to SIP Response Timestamp in Charging Data Request [Interim]. This parameter contains the milliseconds fraction in relation to the SIP Request Timestamp. SIP Response Timestamp Fraction SIP Response Timestamp SIP Response Timestamp SIP Response Timestamp SIP Response Timestamp This is a grouped field comprising several sub-fields associated with one media component. Since several media components may exist for a session in parallel these sub-fields may occur several times. SIP Media Name Om This field holds the name of the media as available in the SIP data. Local GW Inserted Indication IP Realm Default Indication Transcoder Inserted Indication Transcoder Inserted Indication Media Initiator Flag Oc This field indicates whether the User Plane IP realm associated to the media component included in SIP answer, if available. This field indicates whether a transcoder is inserted or not, for the media component included in the SIP answer, if available. This field indicates whether a transcoder is inserted or not, for the media nad it is present only if the initiator was the called party. Service Reason Return Code This field indicates whether a transcoder is inserted or the service request for the successful and failure case, This grouped field comprising several sub-fields describing the data that may be conveyed end-to-end in the body of a SIP message. Since several message bodies may be exchanged via SIP-signalling, this grouped field may occur several times. Content-Type Om This sub-field of Message Bodies holds the MIME type of the message body, inside the SIP signalling, Content-tispositi	SDP Type	Ом	
This parameter corresponds to SIP Request Timestamp in Charging Data Request [Interim]. SIP Response Timestamp SIP Request Timestamp SIP Response Timestamp SIP Media Components Match This parameter contains the milliseconds fraction in relation to the SIP Response Timestamp. SIP Media Components Match This is a grouped field comprising several sub-fields associated with one media components may exist for a session in parallel these sub-fields may occur several times. SIP Media Name OM This field holds the name of the media as available in the SIP data. Local GW Inserted Oc This field holds the attributes of the media as available in the SIP data. Ochis field indicates whether the local TrGW is inserted or not, for the media component included in SIP answer, if available. This field indicates whether the User Plane IP realm associated to the media component included in SIP answer, is the Default IP realm or not, if available. Media Initiator Flag Oc This field indicates whether a transcoder is inserted or not, for the media component included in SIP answer, if available. This field indicates whether a transcoder is inserted or not, for the media component included in the SIP answer, if available. This field indicates whether a transcoder is inserted or not, for the media component included in SIP answer, if available. This field indicates if the called party has requested the session modification and it is present only if the initiator was the called party. This parameter contains the milliseconds the service request for the successful and failure case. This grouped field comprising several sub-fields describing the data that may be conveyed end-to-end in the	SIP Request Timestamp	Oc	
SIP Response Timestamp Och This parameter contains appropriately the time of 200 OK acknowledging an INVITE or of ACK including an SDP answer. This parameter corresponds to SIP Response Timestamp in Charging Data Request [Interim]. SIP Request Timestamp SIP Response Timestamp SIP Response Timestamp SIP Response Timestamp Coch This parameter contains the milliseconds fraction in relation to the SIP Request Timestamp. SDP Media Components Oma This is a grouped field comprising several sub-fields associated with one media component. Since several media components may exist for a session in parallel these sub-fields may occur several times. SDP Media Description Coch This field holds the name of the media as available in the SDP data. SDP Media Description IP Realm Default Indication IP Realm Default Indication Transcoder Inserted Indication Media Initiator Flag Och This field indicates whether the User Plane IP realm associated to the media component included in SDP answer, if available. Transcoder Inserted Indication Media Initiator Flag Och This field indicates whether a transcoder is inserted or not, for the media component included in the SDP answer, if available. This field indicates whether a transcoder is inserted or not, for the media component included in the SDP answer, if available. This field indicates whether a transcoder is inserted or not, for the media component included in the SDP answer, if available. This field indicates whether a transcoder is inserted or not, for the media component included in the SDP answer, if available. This field indicates whether a transcoder is inserted or not, for the media component included in the SDP answer, if available. This field indicates whether a transcoder is inserted or not, for the media component included in the SDP answer, if available. This field indicates whether the User Plane IP realm or not, if available. This field indicates whether a transcoder is inserted or not, for the media component included in the SDP answer, if	Cir request rimestamp		
SIP Request Timestamp SIP Response Timestamp in Charging Data Request [Interim]. SIP Response Timestamp in Charging Data Request [Interim]. SIP Response Timestamp in Charging Data Request [Interim]. SIP Response Timestamp. SIP Response Timestamp. Oc This parameter contains the milliseconds fraction in relation to the SIP Response Timestamp. SIP Media Components Om This is a grouped field comprising several sub-fields associated with one media components. Since several media components may exist for a session in parallel these sub-fields may occur several times. SIP Media Name Om This field holds the name of the media as available in the SIP data. SIP Media Description IP Realm Default IP Realm Default Indication IP Realm Default Oc This field indicates whether the local TrGW is inserted or not, for the media component included in SIP answer, if available. Transcoder Inserted Indication Media Initiator Flag Oc This field indicates whether a transcoder is inserted or not, for the media component included in the SIP answer, if available. This field indicates whether a transcoder is inserted or not, for the media component included in the SIP answer, if available. This field indicates whether a transcoder is inserted or not, for the media component included in the SIP answer, if available. This field indicates whether a transcoder is inserted or not, for the media component included in the SIP answer, if available. This field indicates whether a transcoder is inserted or not, for the media component included in the SIP answer, if available. This field indicates whether a transcoder is inserted or not, for the media component included in the SIP answer, if available. This field indicates whether a transcoder is inserted or not, for the media component included in the SIP answer, if available. This field indicates whether a transcoder is inserted or not, for the media component included in the SIP answer, if available. This grouped field comprising several sub-fields describing the data tha			
SIP Request Timestamp Oc This parameter contains the milliseconds fraction in relation to the SIP Request Timestamp. SIP Response Timestamp Oc This parameter contains the milliseconds fraction in relation to the SIP Request Timestamp. SIP Response Timestamp Oc This parameter contains the milliseconds fraction in relation to the SIP Response Timestamp. SIP Media Components Om This is a grouped field comprising several sub-fields associated with one media components may exist for a session in parallel these sub-fields may occur several times. SIP Media Name Om This field holds the name of the media as available in the SIP data. SIP Media Description Om This field holds the attributes of the media as available in the SIP data. This field indicates whether the local TrGW is inserted or not, for the media addication IP Realm Default Indication IP Realm Default Indication Transcoder Inserted Oc This field indicates whether the User Plane IP realm associated to the media available. Transcoder Inserted Oc This field indicates whether a transcoder is inserted or not, for the media component included in SIP answer, if available. Transcoder Inserted Oc This field indicates whether a transcoder is inserted or not, for the media component included in the SIP answer, if available. This field indicates whether the User Plane IP realm associated to the media component included in the SIP answer, if available. This field indicates whether a transcoder is inserted or not, for the media component included in the SIP answer, if available. This field indicates whether a transcoder is inserted or not, for the media component included in the SIP answer, if available. This field indicates whether a transcoder is inserted or not, for the media component included in the SIP answer, if available. This field indicates whether a transcoder is inserted or not, for the media component included in the SIP answer, if available. This field indicates whether a transcoder is inserted or not, for the media component included in the	SIP Response Timestamp	Oc	This parameter contains appropriately the time of 200 OK acknowledging an
SIP Request Timestamp Fraction SIP Response Timestamp SIP Response Timestamp Fraction SDP Media Components SDP Media Components SDP Media Name SDP Media Description Local GW Inserted Indication IP Realm Default Indication Media Initiator Flag Media Initiator Flag Service Reason Return Code List of Message Bodies Content-Type Content-Type Content-Type Main SDP Media Components Oc This parameter contains the milliseconds fraction in relation to the SIP Request Timestamp. This parameter contains the milliseconds fraction in relation to the SIP Request Timestamp. This parameter contains the milliseconds fraction in relation to the SIP Request Timestamp. This parameter contains the milliseconds fraction in relation to the SIP Request Timestamp. This parameter contains the milliseconds fraction in relation to the SIP Request Timestamp. This parameter contains the milliseconds fraction in relation to the SIP Request Timestamp. This is a grouped field comprising several sub-fields associated with one media components may exist for a session in parallel these sub-field holds the autributes of the media as available in the SDP data. This field holds the attributes of the media as available in the SDP data. This field indicates whether the local TrGW is inserted or not, for the media component included in SDP answer, if available. This field indicates whether a transcoder is inserted or not, for the media component included in the SDP answer, if available. This field indicates whether a transcoder is inserted or not, for the media component included in the SDP answer, if available. This field indicates whether a transcoder is inserted or not, for the media component included in the SDP answer, if available. This present only if the initiator was the called party. This parameter provides the returned SIP status code for the service request for the successful and failure case, This sub-field of Message Bodies holds the MIME type of the message body, inside the SIP signalling, Content-disposition o			
SIP Response Timestamp Fraction SDP Media Components Omathor This is a grouped field comprising several sub-fields associated with one media component. Since several media components may exist for a session in parallel these sub-fields may occur several times. SDP Media Name SDP Media Description Local GW Inserted Indication IP Realm Default Indication Transcoder Inserted Indication Transcoder Inserted Indication Omathor This field indicates whether the User Plane IP realm associated to the media component included in SDP answer, if available. Transcoder Inserted Indication Transcoder Inserted Indication Transcoder Inserted Indication Transcoder Inserted Indication Omathor This field indicates whether the User Plane IP realm associated to the media component included in SDP answer, is the Default IP realm or not, if available. Transcoder Inserted Indication Transcoder Inserted Indication Indic	SIP Request Timestamp	Oc	
Response Timestamp.	Fraction		
SDP Media Components Om This is a grouped field comprising several sub-fields associated with one media component. Since several media components may exist for a session in parallel these sub-fields may occur several times. SDP Media Name Om This field holds the name of the media as available in the SDP data. SDP Media Description Om This field holds the attributes of the media as available in the SDP data. Local GW Inserted Oc This field indicates whether the local TrGW is inserted or not, for the media component included in SDP answer, if available. IP Realm Default Indication This field indicates whether the User Plane IP realm associated to the media component included in SDP answer, is the Default IP realm or not, if available. Transcoder Inserted Indication This field indicates whether a transcoder is inserted or not, for the media component included in the SDP answer, if available. Transcoder Inserted Indication This field indicates whether a transcoder is inserted or not, for the media component included in the SDP answer, if available. This field indicates if the called party has requested the session modification and it is present only if the initiator was the called party. Service Reason Return Code Om This parameter provides the returned SIP status code for the service request for the successful and failure case, List of Message Bodies Oc This grouped field comprising several sub-fields describing the data that may be conveyed end-to-end in the body of a SIP message. Since several message bodies may be exchanged via SIP-signalling, this grouped field may occur several times. Content-Type Om This sub-field of Message Bodies holds the MIME type of the message body, Examples are: application/zip, image/gif, audio/mpeg, etc. This sub-field of Message Bodies holds the content disposition of the message body inside the SIP signalling, content-disposition header field equal to "render"; indicates that "the body part should be displayed or		Oc	
media component. Since several media components may exist for a session in parallel these sub-fields may occur several times. SDP Media Name SDP Media Description Local GW Inserted Indication IP Realm Default Indication Transcoder Inserted Indication Media Initiator Flag Service Reason Return Code List of Message Bodies Content-Type Om Media Component included in SDP answer, if available. This field indicates whether the User Plane IP realm associated to the media component included in SDP answer, if available. This field indicates whether the User Plane IP realm associated to the media component included in SDP answer, is the Default IP realm or not, if available. This field indicates whether a transcoder is inserted or not, for the media component included in the SDP answer, if available. This field indicates if the called party has requested the session modification and it is present only if the initiator was the called party. Service Reason Return Code Component included in the SDP answer, if available. This parameter provides the returned SIP status code for the service request for the successful and failure case, This parameter provides the returned SIP status code for the service request for the successful and failure case, This parameter provides the returned SIP status code for the service request for the successful and failure case, This grouped field comprising several sub-fields describing the data that may be conveyed end-to-end in the body of a SIP message. Since several message bodies may be exchanged via SIP-signalling, this grouped field may occur several times. Content-Type Om This sub-field of Message Bodies holds the MIME type of the message body, Examples are: application/zip, image/gif, audio/mpeg, etc. This sub-field of Message Bodies holds the content disposition header field equal to "render", indicates that "the body part should be displayed or		Ou	
in parallel these sub-fields may occur several times. SDP Media Name O _M This field holds the name of the media as available in the SDP data. This field holds the attributes of the media as available in the SDP data. This field holds the attributes of the media as available in the SDP data. This field indicates whether the local TrGW is inserted or not, for the media component included in SDP answer, if available. IP Realm Default Indication IP Realm Default Indicates whether the User Plane IP realm associated to the media component included in SDP answer, is the Default IP realm or not, if available. Transcoder Inserted Indication Transcoder Inserted Indication O _C This field indicates whether a transcoder is inserted or not, for the media component included in the SDP answer, if available. This field indicates whether a transcoder is inserted or not, for the media component included in the SDP answer, if available. This field indicates if the called party has requested the session modification and it is present only if the initiator was the called party. Service Reason Return Code O _M This parameter provides the returned SIP status code for the service request for the successful and failure case, This grouped field comprising several sub-fields describing the data that may be conveyed end-to-end in the body of a SIP message. Since several message bodies may be exchanged via SIP-signalling, this grouped field may occur several times. Content-Type O _M This sub-field of Message Bodies holds the MIME type of the message body. Examples are: application/zip, image/gif, audio/mpeg, etc. This sub-field of Message Bodies holds the content disposition header field equal to "render", indicates that "the body part should be displayed or	ODI Media Components	OM	
SDP Media Description Local GW Inserted Co Do			
Local GW Inserted Indication IP Realm Default IP Realm Default IP Realm Default Indicates whether the User Plane IP realm associated to the media component included in SDP answer, if available. Transcoder Inserted Indicates Whether a transcoder is inserted or not, for the media component included in SDP answer, is the Default IP realm or not, if available. Transcoder Inserted Indicates Whether a transcoder is inserted or not, for the media component included in the SDP answer, if available. This field indicates whether a transcoder is inserted or not, for the media component included in the SDP answer, if available. This field indicates if the called party has requested the session modification and it is present only if the initiator was the called party. This parameter provides the returned SIP status code for the service request for the successful and failure case, List of Message Bodies Oc This grouped field comprising several sub-fields describing the data that may be conveyed end-to-end in the body of a SIP message. Since several message bodies may be exchanged via SIP-signalling, this grouped field may occur several times. Content-Type Om This sub-field of Message Bodies holds the MIME type of the message body, Examples are: application/zip, image/gif, audio/mpeg, etc. This sub-field of Message Bodies holds the content disposition of the message body inside the SIP signalling, Content-disposition header field equal to "render", indicates that "the body part should be displayed or			
IP Realm Default IP Realm Default Indication IP Realm Default Indication IP Realm Default Indication IP Realm Default Indicates IP Realm Default Indicates IP Realm Default IP realm associated to the media component included in SDP answer, is the Default IP realm or not, if available. Transcoder Inserted Indication IP Realm Default IP realm or not, if available. Transcoder Inserted Indicates IP Realm Default IP realm or not, if available. This field indicates whether a transcoder is inserted or not, for the media component included in the SDP answer, if available. This field indicates if the called party has requested the session modification and it is present only if the initiator was the called party. Service Reason Return Code IP IN			
IP Realm Default Indication Oc This field indicates whether the User Plane IP realm associated to the media component included in SDP answer, is the Default IP realm or not, if available. Transcoder Inserted Indication Transcoder Inserted Indicates Whether a transcoder is inserted or not, for the media component included in the SDP answer, if available. Media Initiator Flag Oc This field indicates if the called party has requested the session modification and it is present only if the initiator was the called party. Service Reason Return Code Om This parameter provides the returned SIP status code for the service request for the successful and failure case, List of Message Bodies Oc This grouped field comprising several sub-fields describing the data that may be conveyed end-to-end in the body of a SIP message. Since several message bodies may be exchanged via SIP-signalling, this grouped field may occur several times. Content-Type Om This sub-field of Message Bodies holds the MIME type of the message body, Examples are: application/zip, image/gif, audio/mpeg, etc. This sub-field of Message Bodies holds the content disposition of the message body inside the SIP signalling, Content-disposition header field equal to "render", indicates that "the body part should be displayed or	Local GW Inserted Indication	Oc	· ·
Transcoder Inserted Indication This field indicates whether a transcoder is inserted or not, for the media component included in the SDP answer, if available. Media Initiator Flag Oc This field indicates if the called party has requested the session modification and it is present only if the initiator was the called party. Service Reason Return Code This parameter provides the returned SIP status code for the service request for the successful and failure case, List of Message Bodies Oc This grouped field comprising several sub-fields describing the data that may be conveyed end-to-end in the body of a SIP message. Since several message bodies may be exchanged via SIP-signalling, this grouped field may occur several times. Content-Type O _M This sub-field of Message Bodies holds the MIME type of the message body, Examples are: application/zip, image/gif, audio/mpeg, etc. This sub-field of Message Bodies holds the content disposition of the message body inside the SIP signalling, Content-disposition header field equal to "render", indicates that "the body part should be displayed or		Oc	
Transcoder Inserted Indication Media Initiator Flag Oc This field indicates whether a transcoder is inserted or not, for the media component included in the SDP answer, if available. This field indicates if the called party has requested the session modification and it is present only if the initiator was the called party. Service Reason Return Code Om This parameter provides the returned SIP status code for the service request for the successful and failure case, List of Message Bodies Oc This grouped field comprising several sub-fields describing the data that may be conveyed end-to-end in the body of a SIP message. Since several message bodies may be exchanged via SIP-signalling, this grouped field may occur several times. Content-Type Om This sub-field of Message Bodies holds the MIME type of the message body, Examples are: application/zip, image/gif, audio/mpeg, etc. Content-Disposition Oc This sub-field of Message Bodies holds the content disposition of the message body inside the SIP signalling, Content-disposition header field equal to "render", indicates that "the body part should be displayed or	Indication		
Media Initiator Flag	Transaction Incomed	0	
Media Initiator Flag Oc This field indicates if the called party has requested the session modification and it is present only if the initiator was the called party. Service Reason Return Code Om This parameter provides the returned SIP status code for the service request for the successful and failure case, List of Message Bodies Oc This grouped field comprising several sub-fields describing the data that may be conveyed end-to-end in the body of a SIP message. Since several message bodies may be exchanged via SIP-signalling, this grouped field may occur several times. Content-Type Om This sub-field of Message Bodies holds the MIME type of the message body, Examples are: application/zip, image/gif, audio/mpeg, etc. This sub-field of Message Bodies holds the content disposition of the message body inside the SIP signalling, Content-disposition header field equal to "render", indicates that "the body part should be displayed or		O _C	
and it is present only if the initiator was the called party. Service Reason Return Code O _M This parameter provides the returned SIP status code for the service request for the successful and failure case, List of Message Bodies O _C This grouped field comprising several sub-fields describing the data that may be conveyed end-to-end in the body of a SIP message. Since several message bodies may be exchanged via SIP-signalling, this grouped field may occur several times. Content-Type O _M This sub-field of Message Bodies holds the MIME type of the message body, Examples are: application/zip, image/gif, audio/mpeg, etc. Content-Disposition O _C This sub-field of Message Bodies holds the content disposition of the message body inside the SIP signalling, Content-disposition header field equal to "render", indicates that "the body part should be displayed or		Oc	
request for the successful and failure case, List of Message Bodies Oc This grouped field comprising several sub-fields describing the data that may be conveyed end-to-end in the body of a SIP message. Since several message bodies may be exchanged via SIP-signalling, this grouped field may occur several times. Content-Type O _M This sub-field of Message Bodies holds the MIME type of the message body, Examples are: application/zip, image/gif, audio/mpeg, etc. Content-Disposition O _C This sub-field of Message Bodies holds the content disposition of the message body inside the SIP signalling, Content-disposition header field equal to "render", indicates that "the body part should be displayed or			and it is present only if the initiator was the called party.
List of Message Bodies Oc This grouped field comprising several sub-fields describing the data that may be conveyed end-to-end in the body of a SIP message. Since several message bodies may be exchanged via SIP-signalling, this grouped field may occur several times. Content-Type O _M This sub-field of Message Bodies holds the MIME type of the message body, Examples are: application/zip, image/gif, audio/mpeg, etc. Content-Disposition O _C This sub-field of Message Bodies holds the content disposition of the message body inside the SIP signalling, Content-disposition header field equal to "render", indicates that "the body part should be displayed or	Service Reason Return Code	O _M	
may be conveyed end-to-end in the body of a SIP message. Since several message bodies may be exchanged via SIP-signalling, this grouped field may occur several times. Content-Type O _M This sub-field of Message Bodies holds the MIME type of the message body, Examples are: application/zip, image/gif, audio/mpeg, etc. Content-Disposition O _C This sub-field of Message Bodies holds the content disposition of the message body inside the SIP signalling, Content-disposition header field equal to "render", indicates that "the body part should be displayed or	List of Message Bodies	Oc	
may occur several times. Content-Type O _M This sub-field of Message Bodies holds the MIME type of the message body, Examples are: application/zip, image/gif, audio/mpeg, etc. Content-Disposition O _C This sub-field of Message Bodies holds the content disposition of the message body inside the SIP signalling, Content-disposition header field equal to "render", indicates that "the body part should be displayed or		- 5	may be conveyed end-to-end in the body of a SIP message. Since several
Content-Disposition Content-Disposition Oc This sub-field of Message Bodies holds the content disposition of the message body inside the SIP signalling, Content-disposition header field equal to "render", indicates that "the body part should be displayed or			may occur several times.
Content-Disposition Oc This sub-field of Message Bodies holds the content disposition of the message body inside the SIP signalling, Content-disposition header field equal to "render", indicates that "the body part should be displayed or	Content-Type	O _M	
message body inside the SIP signalling, Content-disposition header field equal to "render", indicates that "the body part should be displayed or	Content-Disposition	Oc	This sub-field of Message Bodies holds the content disposition of the
equal to "render", indicates that "the body part should be displayed or otherwise rendered to the user". Content disposition values are a session	·		message body inside the SIP signalling, Content-disposition header field
			equal to "render", indicates that "the body part should be displayed or otherwise rendered to the user". Content disposition values are: session,
render, inline, icon, alert, attachment, etc.			render, inline, icon, alert, attachment, etc.

Field	Category	Description
Content-Length	O _M	This sub-field of Message Bodies holds the size of the data of a message body in bytes.
Originator	O _C	This sub-field of the "List of Message Bodies" indicates the originating party of the message body.
Access Network Information	Oc	This field contains the content of one SIP P-header "P-Access-Network-Info" if available.
IMS Communication Service Id	Oc	Contains the identifier for the type of communication service the IMS is currently providing for the session.
Service Context Id	Ом	Holds the context information to which the CDR belongs. The information is obtained from the Operation Token of the Charging Data Request message.
Real Time Tariff Information	Oc	This field holds the tariff/add-on charge received.
User Location Info	Oc	This field indicates contains the network provided location information for
MS Time Zone	Oc	3GPP accesses, if available This field indicates the offset between universal time and local time in steps of 15 minutes of where the MS currently resides.
NNI Information	Oc	This grouped field comprising several sub-fields holds information about the NNI used for interconnection and roaming. This field may occur more than once in a CDR e.g. when routing capability in support of transit is collocated with the IBCF.
Session Direction	Oc	This field indicates whether the NNI is used for an inbound or outbound service request on the control plane in case of interconnection and roaming.
NNI Type	Oc	This field indicates whether the type of used NNI is non-roaming, roaming with loopback routing, or roaming without loopback routing.
Relationship Mode	Ос	This field indicates whether the other functional entity (contact point of the neighbouring network) is regarded as part of the same trust domain.
Neighbour Node Address	Oc	This field holds the control plane IP address of the neighbouring network contact point that handles the service request in case of interconnection and roaming.
From Address	O _M	Contains the information from the SIP From header.
SIP Route header received	Oc	Contains the information in the topmost route header in a received initial SIP INVITE or non-session related SIP MESSAGE request.
Record Extensions	Oc	A set of operator/manufacturer specific extensions to the record, conditioned upon existence of an extension.
TAD Identifier	Oc	This field indicates the type of access network (CS or PS) through which the session shall be terminated.

6.1.3.11 E-CSCF CDR Content

Table 6.1.3.11: Charging Data of E-CSCF CDR

Field	Category	Description
Record Type	М	Identifies the type of record. The parameter is derived from the
		Node functionality parameter.
Retransmission	Oc	This parameter, when present, indicates that information from retransmitted Charging Data Requests has been used in this CDR
SIP Method	O _C	Specifies the SIP-method for which the CDR is generated. Only
On Welliou	00	available in session unrelated cases.
Event	Oc	This field identifies the SIP event package to which the SIP request is referred.
Expires Information	Oc	This field indicates the validity time of either the SIP message or its content, depending on the SIP method.
Role of Node	Ом	This field indicates whether the E-CSCF is serving the Originating or the Terminating party.
Node Address	Ом	This item holds the address of the node providing the information for the CDR. This may either be the IP address or the FQDN of the IMS node generating the accounting data.
Session ID	Ом	The Session identification. For a SIP session the Session-ID contains the SIP Call ID as defined in the Session Initiation Protocol RFC 3261 [404].
Session Priority	Oc	The field contains the priority of the session.
List Of Calling Party Address	Ом	The address or addresses (Public User ID or Public Service ID) of the party requesting a service or initiating a session. In case no P-Asserted-Identity is known, this list shall include one item with the value "unknown".
List of Associated URI	O _C	The list of non-barred public user identities (SIP URIs and/or TEL URIs) associated to the public user identity under registration.
Called Party Address	Ом	For SIP transactions, this field holds the address of the party (Public User ID or Public Service ID) to whom the SIP transaction is posted. It could be in the format of a SIP URI, a TEL URI or a URN
Requested Party Address	Oc	For SIP transactions this field holds the address of the party (Public User ID or Public Service ID) to whom the SIP transaction was originally posted. This field is only present if different from the Called Party Address parameter.
Number Portability routing information	Oc	This field includes information on number portability after DNS/ENUM request from E-CSCF in the calling user's home network.
Carrier Select routing information	Oc	This field includes information on carrier select after DNS/ENUM request from E-CSCF in the calling user's home network.
List of Called Asserted Identity	Oc	The address or addresses of the final asserted identities. Present if the final asserted identities are available in the SIP 2xx response.
Private User ID	Oc	Holds the used private user identity of the served party according to RFC2486 [405] if available.
List of Subscription Id	Oc	Holds the public user identities of the served user
Service Request Time Stamp	Ом	This field contains the time stamp, which indicates the time at which the service was requested.
Service Request Time Stamp Fraction	Ом	This parameter contains the milliseconds fraction in relation to the Service Request Time Stamp.
Service Delivery Start Time Stamp	Ом	This field holds the time stamp reflecting either: successful session set-up, a delivery unrelated service, an unsuccessful session set-up and an unsuccessful session unrelated request.
Service Delivery Start Time Stamp Fraction	Ом	This parameter contains the milliseconds fraction in relation to the Service Delivery Start Time Stamp.
Service Delivery End Time Stamp	O _C	This field records the time at which the service delivery was terminated. It is Present only in SIP session related case.
Service Delivery End Time Stamp Fraction	O _C	This parameter contains the milliseconds fraction in relation to the Service Delivery End Time Stamp.
Record Opening Time	O _C	A time stamp reflecting the time the CDF opened this record. Present only in SIP session related case.

Field	Category	Description
Record Closure Time	O _M	A Time stamp reflecting the time the CDF closed the record.
Application Servers Information	Oc	This a grouped CDR field containing the fields: "Application Server
		Involved" and "Application Provided Called Parties".
Application Servers Involved	O _C	Holds the ASs (if any) identified by the SIP URIs.
Application Provided Called Parties	Oc	Holds a list of the Called Party Address(es), if the address(es) are determined by an AS (SIP URI, E.164).
List of Inter Operator Identifiers	Oc	Holds the identification of the home network (originating and
		terminating) if exchanged via SIP signalling, as recorded in the P-Charging-Vector header. This grouped field may occur several
		Itimes in one CDR.
Originating IOI	Oc	This parameter corresponds to Orig-IOI header of the P-Charging-
Terminating IOI	Oc	Vector defined in TS 24.229 [204]. This parameter corresponds to Term-IOI header of the P-Charging-
-		Vector defined in TS 24.229 [204].
Local Record Sequence Number	Ом	This field includes a unique record number created by E-CSCF. The number is allocated sequentially for each partial CDR (or whole
		CDR) including all CDR types. The number is unique within the
		CDF.
Record Sequence Number	O _C	This field contains a running sequence number employed to link the partial records generated by the CDF for a particular session.
Cause For Record Closing	Ом	This field contains a reason for the close of the CDR.
Incomplete CDR Indication	O _C	This field provides additional diagnostics when the CDF detects
		missing Charging Data Requests.
IMS Charging Identifier	O_M	This parameter holds the IMS charging identifier (ICID) as
Litt (E. L. ODDA II. O		generated by the IMS node for the SIP session.
List of Early SDP Media Components	Oc	This is a grouped field which may occur several times in one CDR.
		This field shall not be present if no media components are set to
		active before the final SIP session answer to the initial SIP Invite is
		received.
	_	This field can be present in either session or event CDRs.
SDP Session Description	O _C	Holds the Session portion of SDP data exchanged in the above
SDP Type	Ом	mentioned scenario, if available. This parameter indicates if the SDP media component is an SDP
John Type	OM	offer or SDP answer.
SDP Offer Timestamp	Ом	This parameter contains the time of the SIP Request which conveys the SDP offer.
SDP Answer Timestamp	Ом	This parameter contains the time of the response to the SIP
	O IVI	Request which conveys the SDP answer.
SDP Media Components	O _M	This is a grouped field comprising several sub-fields associated with
		one media component. Since several media components may exist
ODD Madia Nama		for a session in parallel these sub-fields may occur several times.
SDP Media Name SDP Media Description	O _M	This field holds the name of the media as available in the SDP data. This field holds the attributes of the media as available in the SDP
3DF Media Description	OM	data.
Access Correlation ID	Oc	This parameter holds the charging identifier from the access
		network, consisting of either GPRS charging ID (GCID) which is
		generated by the GGSN for a GPRS PDP context, Charging Id
		which is generated by P-GW for IP-CAN bearer or the Access
		Network Charging Identifier Value which is generated by another type of access network.
		It is present only if received from the access network when PCC
		architecture is implemented.
Media Initiator Flag	Oc	This field indicates if the called party has requested the session
11.4.400014.11.0		modification and it is present only if the initiator was the called party.
List of SDP Media Components	Oc	This is a grouped field which may occur several times in one CDR.
		The field is present only in a SIP session related case.
SDP Session Description	Oc	Holds the Session portion of the SDP data exchanged between the
CDD Tyro		User Agents if available in the SIP transaction.
SDP Type	Ом	This parameter indicates if the SDP media component is an SDP offer or SDP answer.
SIP Request Timestamp	Oc	This parameter contains the time of the SIP Request (usually a
		(Re)Invite).

Field	Category	Description
SIP Response Timestamp	Oc	This parameter contains appropriately the time of 200 OK
		acknowledging an INVITE or of ACK including an SDP answer.
SIP Request Timestamp Fraction	Oc	This parameter contains the milliseconds fraction in relation to the
		SIP Request Timestamp.
SIP Response Timestamp Fraction	Oc	This parameter contains the milliseconds fraction in relation to the
CDD Madia Commonanto		SIP Response Timestamp.
SDP Media Components	Ом	This is a grouped field comprising several sub-fields associated with one media component. Since several media components may exist
		for a session in parallel these sub-fields may occur several times.
SDP Media Name	Ом	This field holds the name of the media as available in the SDP data.
SDP Media Description	Ом	This field holds the attributes of the media as available in the SDP
OB1 Modia Becompacit	O IVI	data.
Access Correlation ID	Oc	This parameter holds the charging identifier from the access
		network, consisting of either GPRS charging ID (GCID) which is
		generated by the GGSN for a GPRS PDP context, Charging Id
		which is generated by P-GW for IP-CAN bearer or the Access
		Network Charging Identifier Value which is generated by another
		type of access network.
		It is present only if received from the access network when PCC
Media Initiator Flag	Oc	architecture is implemented. This field indicates if the called party has requested the session
Wedia illiliator Flag	Oc.	modification and it is present only if the initiator was the called party.
GGSN Address	Oc	This parameter holds the control plane IP address of the GGSN that
CCCIV/Iddic33		handles one or more media component(s) of an IMS session.
Service Reason Return Code	Ом	This parameter provides the returned SIP status code for the
		service request for the successful and failure case,
List of Message Bodies	O _C	This grouped field comprising several sub-fields describing the data
_		that may be conveyed end-to-end in the body of a SIP message.
		Since several message bodies may be exchanged via SIP-
		signalling, this grouped field may occur several times.
Content-Type	Ом	This sub-field of Message Bodies holds the MIME type of the
		message body, Examples are: application/zip, image/gif,
Content Diagonities	<u> </u>	audio/mpeg, etc.
Content-Disposition	Oc	This sub-field of Message Bodies holds the content disposition of the message body inside the SIP signalling, Content-disposition
		header field equal to "render", indicates that "the body part should
		be displayed or otherwise rendered to the user". Content disposition
		values are: session, render, inline, icon, alert, attachment, etc.
Content-Length	Ом	This sub-field of Message Bodies holds the size of the data of a
		message body in bytes.
Originator	Oc	This sub-field of the "List of Message Bodies" indicates the
		originating party of the message body.
Access Network Information	Oc	This field contains the content of one SIP P-header "P-Access-
		Network-Info" if available.
Service Context Id	O _M	Holds the context information to which the CDR belongs. The
		information is obtained from the Operation Token of the Charging
IMC Communication Contino ID		Data Request message. This field contains the IMS communication service identifier if
IMS Communication Service ID	Oc	received in the P-Asserted-Service header in the SIP request.
User Location Info	Oc	This field contains the network provided location information for
233. Essausi. IIIIo		3GPP accesses, if available
MS Time Zone	O _C	This field indicates the offset between universal time and local time
From Address		in steps of 15 minutes of where the MS currently resides.
From Address	O _M	Contains the information from the SIP From header.
Record Extensions	Oc	A set of operator/manufacturer specific extensions to the record,
	1	conditioned upon existence of an extension.

Editor's note: The completeness of all parameters for the E-CSCF CDR is ffs.

6.1.3.12 TRF CDR Content

Table 6.1.3.12: Charging Data of TRF CDR

Field	Category	Description
Record Type	M	Identifies the type of record. The parameter is derived from the
		Node functionality parameter.
Retransmission	Oc	This parameter, when present, indicates that information from
		retransmitted Charging Data Requests has been used in this CDR.
SIP Method	Oc	Specifies the SIP-method for which the CDR is generated. Only
Event	Oc	available in session unrelated cases. This field identifies the SIP event package to which the SIP
Lvent	Oc	request is referred.
Expires Information	Oc	This field indicates the validity time of either the SIP message or
		its content, depending on the SIP method.
Role of Node	Ом	This field indicates whether the TRF is serving the Originating or
		the Terminating party.
Node Address	O_{M}	This item holds the address of the node providing the information
		for the CDR. This may either be the IP address or the FQDN of the
Session ID	O _M	IMS node generating the accounting data. The Session identification. For a SIP session the Session-ID
Gession ib	Ом	contains the SIP Call ID as defined in the Session Initiation
		Protocol RFC 3261 [404].
Session Priority	Oc	The field contains the priority of the session.
List Of Calling Party Address	Ом	The address or addresses (Public User ID or Public Service ID) of
-	_	the party requesting a service or initiating a session.
Called Party Address	Ом	In the context of an end-to-end SIP transaction this field holds the
		address of the party (Public User ID) to whom the SIP transaction is posted.
List of Called Asserted Identity	O _C	The address or addresses of the final asserted identities. Present
List of Janea Accorda Identity	00	if the final asserted identities are available in the SIP 2xx
		response.
Requested Party Address	O _C	For SIP transactions this field holds the address of the party
		(Public User ID or Public Service ID) to whom the SIP transaction
		was originally posted.
		This field is only present if different from the Called Party Address parameter.
List of Subscription Id	O _C	Holds the public user identities of the served user.
Number Portability routing information	O _C	This field includes information on number portability after
	_	DNS/ENUM request from the TRF.
Carrier Select routing information	O _C	This field includes information on number portability after
O : D : T: O:		DNS/ENUM request from the TRF.
Service Request Time Stamp	O_{M}	This field contains the time stamp which indicates the time at which the service was requested. This parameter corresponds to
		SIP Request Timestamp. Present with Charging Data Request
		[Start] and Charging Data Request [Event].
Service Request Time Stamp Fraction	Ом	This parameter contains the milliseconds fraction in relation to the
		Service Request Time Stamp.
Service Delivery Start Time Stamp	O_{M}	This field holds the time stamp reflecting either: successful session
		set-up, a delivery unrelated service, an unsuccessful session set- up and an unsuccessful session unrelated request. This parameter
		corresponds to SIP Response Timestamp. Present with Charging
		Data Request [Start] and Charging Data Request [Event].
Service Delivery Start Time Stamp	O _M	This parameter contains the milliseconds fraction in relation to the
Fraction		Service Delivery Start Time Stamp.
Service Delivery End Time Stamp	Oc	This field records the time at which the service delivery was terminated. It is Present only in SIP session related case. This
		parameter corresponds to SIP Request Timestamp. Present with
		Charging Data Request [Stop].
Service Delivery End Time Stamp	Oc	This parameter contains the milliseconds fraction in relation to the
Fraction		Service Delivery End Time Stamp.
Record Opening Time	Oc	A time stamp reflecting the time the CDF opened this record.
December Classing Times		Present only in SIP session related case.
Record Closure Time	O _M	A Time stamp reflecting the time the CDF closed the record

Field	Category	Description
Application Servers Information	O _C	This a grouped CDR field containing the fields: "Application Server Involved" and "Application Provided Called Parties".
Application Servers Involved	Oc	Holds the ASs (if any) identified by the SIP URIs.
Application Provided Called Parties	O _C	Holds a list of the Called Party Address(es), if the address(es) are determined by an AS (SIP URI, E.164).
Inter Operator Identifiers	Oc	Holds the identification of the home network (originating and terminating) if exchanged via SIP signalling, as recorded in the <i>P-Charging-Vector header</i> . This grouped field may occur several times in one CDR.
Originating IOI	Oc	This parameter corresponds to Orig-IOI header of the P-Charging-Vector defined in TS 24.229 [204].
Terminating IOI	O _C	This parameter corresponds to Term-IOI header of the P-Charging-Vector defined in TS 24.229 [204].
Transit IOI List	Oc	This parameter corresponds to Transit-IOI List of the P-Charging-Vector defined in TS 24.229 [204]. This field may occur several times in one CDR. Each occurrence represents transit IOI values received from the path inbound to or outbound from the TRF.
Local Record Sequence Number	Ом	This field includes a unique record number created by this node. The number is allocated sequentially for each partial CDR (or whole CDR) including all CDR types. The number is unique within the CDF.
Record Sequence Number	O _C	This field contains a running sequence number employed to link the partial records generated by the CDF for a particular session.
Cause For Record Closing	O _M	This field contains a reason for the close of the CDR.
Incomplete CDR Indication	O _C	This field provides additional diagnostics when the CDF detects missing Charging Data Requests.
IMS Charging Identifier List of Early SDP Media Components	O _M	This parameter holds the IMS charging identifier (ICID) as generated by the IMS node for the SIP session. This is a grouped field which may occur several times in one CDR.
		This field shall not be present if no media components are set to active before the final SIP session answer to the initial SIP Invite is received. This field can be present in either session or event CDRs.
SDP Session Description	O _C	Holds the Session portion of SDP data exchanged in the above mentioned scenario, if available.
SDP Type	O _M	This parameter indicates if the SDP media component is an SDP offer or SDP answer.
SDP Offer Timestamp	O _M	This parameter contains the time of the SIP Request which conveys the SDP offer.
SDP Answer Timestamp	Ом	This parameter contains the time of the response to the SIP Request which conveys the SDP answer.
SDP Media Components	Ом	This is a grouped field comprising several sub-fields associated with one media component. Since several media components may exist for a session in parallel these sub-fields may occur several times.
SDP Media Name	O _M	This field holds the name of the media as available in the SDP data.
SDP Media Description	O _M	This field holds the attributes of the media as available in the SDP data.
Media Initiator Flag	Oc	This field indicates if the called party has requested the session modification and it is present only if the initiator was the called party.
List of SDP Media Components	O _C	This is a grouped field which may occur several times in one CDR. The field is present only in a SIP session related case.
SDP Session Description	Oc	Holds the Session portion of the SDP data exchanged between the User Agents if available in the SIP transaction.
SDP Type	O _M	This parameter indicates if the SDP media component is an SDP offer or SDP answer.
SIP Request Timestamp	O _C	This parameter contains the time of the SIP Request (usually a (Re)Invite). This parameter corresponds to SIP Request Timestamp in Charging Data Request [Interim].
SIP Response Timestamp	Oc	This parameter contains appropriately the time of 200 OK acknowledging an INVITE or of ACK including an SDP answer. This parameter corresponds to SIP Response Timestamp in Charging Data Request [Interim].

Field	Category	Description
SIP Request Timestamp Fraction	Oc	This parameter contains the milliseconds fraction in relation to the SIP Request Timestamp.
SIP Response Timestamp Fraction	Oc	This parameter contains the milliseconds fraction in relation to the SIP Response Timestamp.
SDP Media Components	Ом	This is a grouped field comprising several sub-fields associated with one media component. Since several media components may exist for a session in parallel these sub-fields may occur several times.
SDP Media Name	Ом	This field holds the name of the media as available in the SDP data.
SDP Media Description	Ом	This field holds the attributes of the media as available in the SDP data.
Media Initiator Flag	O _C	This field indicates if the called party has requested the session modification and it is present only if the initiator was the called party.
Service Reason Return Code	Ом	This parameter provides the returned SIP status code for the service request for the successful and failure case,
List of Message Bodies	Oc	This grouped field comprising several sub-fields describing the data that may be conveyed end-to-end in the body of a SIP message. Since several message bodies may be exchanged via SIP-signalling, this grouped field may occur several times.
Content-Type	Ом	This sub-field of Message Bodies holds the MIME type of the message body, Examples are: application/zip, image/gif, audio/mpeg, etc.
Content-Disposition	O _C	This sub-field of Message Bodies holds the content disposition of the message body inside the SIP signalling, Content-disposition header field equal to "render", indicates that "the body part should be displayed or otherwise rendered to the user". Content disposition values are: session, render, inline, icon, alert, attachment, etc.
Content-Length	Ом	This sub-field of Message Bodies holds the size of the data of a message body in bytes.
Originator	Oc	This sub-field of the "List of Message Bodies" indicates the originating party of the message body.
IMS Communication Service Id	Oc	Contains the identifier for the type of communication service the IMS is currently providing for the session.
Service Context Id	Ом	Holds the context information to which the CDR belongs. The information is obtained from the Operation Token of the Charging Data Request message.
User Location Info	Oc	This field contains the network provided location information for 3GPP accesses, if available
MS Time Zone	Oc	This field indicates the offset between universal time and local time in steps of 15 minutes of where the MS currently resides.
NNI Information	Oc	This grouped field comprising several sub-fields holds information about the NNI used for interconnection and roaming. This field may occur more than once in a CDR e.g. when routing capability in support of transit is collocated with the TRF.
NNI Type	Ос	This field indicates whether the type of used NNI is non-roaming, roaming with loopback routing, or roaming without loopback routing.
SIP Route header received	O _C	Contains the information in the topmost route header in a received initial SIP INVITE or non-session related SIP MESSAGE request.
Record Extensions	O _C	A set of operator/manufacturer specific extensions to the record, conditioned upon existence of an extension.

6.1.3.13 ATCF CDR Content

Table 6.1.3.13: Charging Data of ATCF CDR

Field	Category	Description
Record Type	М	Identifies the type of record. The parameter is derived from the Node functionality parameter.
Retransmission	O _C	This parameter, when present, indicates that information from retransmitted Charging Data Requests has been used in this CDR
SIP Method	O _C	Specifies the SIP-method for which the CDR is generated. Only available in session unrelated cases.
Event	Oc	This field identifies the SIP event package to which the SIP request is referred.
Expires Information	Oc	This field indicates the validity time of either the SIP message or its content, depending on the SIP method.
Role of Node	Ом	This field indicates whether the ATCF is serving the Originating or the Terminating party.
Node Address	Ом	This item holds the address of the node providing the information for the CDR. This may either be the IP address or the FQDN of the IMS node generating the accounting data.
Session ID	Ом	The Session identification. For a SIP session the Session-ID contains the SIP Call ID as defined in the Session Initiation Protocol RFC 3261 [404]. When the ATCF acts as B2BUA, the incoming session is identified, except for the "OneChargingSession" option, where it contains either the incoming or outgoing dialog SIP Call Id involved during IMS session setup.
Outgoing Session ID	Oc	When the ATCF acts as B2BUA, the outgoing session is identified by the Outgoing Session ID which contains the SIP Call ID (as defined in the RFC 3261 [404]). This field is not used for the "OneChargingSession" option
Session Priority	O _C	The field contains the priority of the session.
List Of Calling Party Address	Ом	The address or addresses (Public User ID or Public Service ID, Correlation MSISDN) of the party requesting a service or initiating a session. In the case of no P-Asserted-Identify is known, this list shall include one item with the value "unknown".
Called Party Address	O _M	For SIP transactions, except for registration, this field holds the address of the party (Public User ID or Public Service ID) to whom the SIP transaction is posted. For registration transactions, this field holds the Public User ID under registration.
List of Requested Party Address	Oc	This field is a list of Requested Party Address. Each occurrence contains: For SIP transactions, the address of the party (Public User ID or Public Service ID) to whom the SIP transaction was originally posted. For PS to CS transfer, the Session Transfer Number for Single Radio Voice Call Continuity (STN-SR) as described in TS 23.237 [407]. For CS to PS transfer, the Session Transfer Identifier for CS to PS Single Radio Voice Call Continuity (STI-rSR) as described in TS 23.237 [407].
List of Subscription Id	Ом	Holds the public user identities of the served user
List of Called Asserted Identity	Oc	The address or addresses of the final asserted identities. Present if the final asserted identities are available in the SIP 2xx response.
Service Request Time Stamp	Ом	This field contains the time stamp which indicates the time at which the service was requested. This parameter corresponds to SIP Request Timestamp. Present with Charging Data Request [Start] and Charging Data Request [Event].
Service Request Time Stamp Fraction	Ом	This parameter contains the milliseconds fraction in relation to the Service Request Time Stamp.
Service Delivery Start Time Stamp	Ом	This field holds the time stamp reflecting either: successful session set-up, a delivery unrelated service, an unsuccessful session set-up and an unsuccessful session unrelated request. This parameter corresponds to SIP Response Timestamp. Present with Charging Data Request [Start] and Charging Data Request [Event].

Field	Category	Description
Service Delivery Start Time Stamp Fraction	Ом	This parameter contains the milliseconds fraction in relation to the Service Delivery Start Time Stamp.
Service Delivery End Time Stamp	Oc	This field records the time at which the service delivery was terminated. It is Present only in SIP session related case. This parameter corresponds to SIP Request Timestamp. Present with Charging Data Request [Stop].
Service Delivery End Time Stamp Fraction	O _C	This parameter contains the milliseconds fraction in relation to the Service Delivery End Time Stamp.
Record Opening Time	O _C	A time stamp reflecting the time the CDF opened this record. Present only in SIP session related case.
Record Closure Time	Ом	A Time stamp reflecting the time the CDF closed the record.
Inter Operator Identifiers	O _C	Holds the identification of the home network (originating and terminating) if exchanged via SIP signalling, as recorded in the <i>P-Charging-Vector header.</i>
Originating IOI	Oc	This parameter corresponds to Orig-IOI header of the P-Charging-Vector defined in TS 24.229 [204].
Terminating IOI	O _C	This parameter corresponds to Term-IOI header of the P-Charging-Vector defined in TS 24.229 [204].
Local Record Sequence Number	Ом	This field includes a unique record number created by this node. The number is allocated sequentially for each partial CDR (or whole CDR) including all CDR types. The number is unique within the CDF.
Record Sequence Number	Oc	This field contains a running sequence number employed to link the partial records generated by the CDF for a particular session.
Cause For Record Closing	Ом	This field contains a reason for the close of the CDR.
Incomplete CDR Indication	Oc	This field provides additional diagnostics when the CDF detects missing Charging Data Requests.
IMS Charging Identifier	Ом	This parameter holds the IMS charging identifier (ICID) as generated by the IMS node for the SIP session. This is a grouped field which may occur several times in one CDR.
		This field shall not be present if no media components are set to active before the final SIP session answer to the initial SIP Invite is received. This field can be present in either session or event CDRs.
SDP Session Description	Oc	Holds the Session portion of SDP data exchanged in the above mentioned scenario, if available.
SDP Type	Ом	This parameter indicates if the SDP media component is an SDP offer or SDP answer.
SDP Offer Timestamp	Ом	This parameter contains the time of the SIP Request which conveys the SDP offer.
SDP Answer Timestamp	Ом	This parameter contains the time of the response to the SIP Request which conveys the SDP answer.
SDP Media Components	Ом	This is a grouped field comprising several sub-fields associated with one media component. Since several media components may exist for a session in parallel these sub-fields may occur several times.
SDP Media Name	Ом	This field holds the name of the media as available in the SDP data.
SDP Media Description	Ом	This field holds the attributes of the media as available in the SDP data.
Access Correlation ID	Oc	This parameter holds the charging identifier from the access network, consisting of either GPRS charging ID (GCID) which is generated by the GGSN for a GPRS PDP context, Charging Id which is generated by P-GW for IP-CAN bearer or the Access Network Charging Identifier Value which is generated by another type of access network. It is present only if received from the access network when PCC architecture is implemented.
Media Initiator Flag	Oc	This field indicates if the called party has requested the session modification and it is present only if the initiator was the called party.

Field	Category	Description
List of SDP Media Components	O _C	This is a grouped field which may occur several times in one CDR. The field is present only in a SIP session related case.
		When the ATCF acts as B2BUA and "OneChargingSession" option applies, only SDP media components received by the ATCF are included, i.e those generated by the ATCF are not included.
SDP Session Description	Oc	Holds the Session portion of the SDP data exchanged between the User Agents if available in the SIP transaction.
SDP Type	Ом	This parameter indicates if the SDP media component is an SDP offer or SDP answer.
SIP Request Timestamp	Oc	This parameter contains the time of the SIP Request (usually a (Re)Invite). This parameter corresponds to SIP Request Timestamp in Charging Data Request [Interim].
SIP Response Timestamp	Oc	This parameter contains appropriately the time of 200 OK acknowledging an INVITE or of ACK including an SDP answer. This parameter corresponds to SIP Response Timestamp in Charging Data Request [Interim].
SIP Request Timestamp Fraction	Oc	This parameter contains the milliseconds fraction in relation to the SIP Request Timestamp.
SIP Response Timestamp Fraction	Oc	This parameter contains appropriately the time of 200 OK acknowledging an INVITE or of ACK including an SDP answer. This parameter corresponds to SIP Response Timestamp in Charging Data Request [Interim].
SDP Media Components	Ом	This is a grouped field comprising several sub-fields associated with one media component. Since several media components may exist for a session in parallel these sub-fields may occur several times.
SDP Media Name	Ом	This field holds the name of the media as available in the SDP data.
SDP Media Description	Ом	This field holds the attributes of the media as available in the SDP data.
Access Correlation ID	Oc	This parameter holds the charging identifier from the access network, consisting of either GPRS charging ID (GCID) which is generated by the GGSN for a GPRS PDP context, Charging Id which is generated by P-GW for IP-CAN bearer or the Access Network Charging Identifier Value which is generated by another type of access network. It is present only if received from the access network when PCC architecture is implemented.
Media Initiator Flag	O _C	This field indicates if the called party has requested the session modification and it is present only if the initiator was the called party.
GGSN Address	O _C	This parameter holds the control plane IP address of the GGSN that handles one or more media component(s) of a IMS session.
Service Reason Return Code	Ом	This parameter provides the returned SIP status code for the service request for the successful and failure case,
List of Message Bodies	Oc	This grouped field comprising several sub-fields describing the data that may be conveyed end-to-end in the body of a SIP message. Since several message bodies may be exchanged via SIP-signalling, this grouped field may occur several times.
Content-Type	Ом	This sub-field of Message Bodies holds the MIME type of the message body, Examples are: application/zip, image/gif, audio/mpeg, etc.
Content-Disposition	Ос	This sub-field of Message Bodies holds the content disposition of the message body inside the SIP signalling, Content-disposition header field equal to "render", indicates that "the body part should be displayed or otherwise rendered to the user". Content disposition values are: session, render, inline, icon, alert, attachment, etc.
Content-Length	Ом	This sub-field of Message Bodies holds the size of the data of a message body in bytes.
Originator	Oc	This sub-field of the "List of Message Bodies" indicates the originating party of the message body.
Access Network Information	Oc	This field contains the content of the first available SIP P-header "P-Access-Network-Info" if available.

Field	Category	Description
List of Access Transfer Information	O _C	This field is a list of grouped field describing the subsequent CS to PS or PS to CS session transfers. Each other occurrence comprises sub-fields describing the session
		transfer performed.
Access Transfer Type	Oc	This field contains indication about the access transfer performed: CS to PS, or PS to CS. This field is present only when transfer occurred.
Access Network Information	Oc	This field holds the content of one SIP P-header "P-Access-Network-Info" from the INVITE requesting the transfer, if available.
Service Context Id	Ом	Holds the context information to which the CDR belongs. The information is obtained from the Operation Token of the Charging Data Request message.
IMS Communication Service ID	Oc	This field contains the IMS communication service identifier if received in the P-Asserted-Service header in the SIP request.
Initial IMS Charging Identifier	O _C	This parameter holds the Initial IMS charging identifier (ICID) as generated by the IMS node for the initial SIP session created for IMS service continuity. This field is not used for the "OneChargingSession" option.
User Location Info	O _C	This field contains the network provided location information for 3GPP accesses, if available
MS Time Zone	O _C	This field indicates the offset between universal time and local time in steps of 15 minutes of where the MS currently resides.
From Address	O _M	Contains the information from the SIP From header.
SIP Route header received	O _C	Contains the information in the topmost route header in a received initial SIP INVITE or non-session related SIP MESSAGE request.
SIP Route header transmitted	O _C	Contains the information in the route header representing the destination in a transmitted SIP INVITE or non-session related SIP MESSAGE request.
Record Extensions	Oc	A set of operator/manufacturer specific extensions to the record, conditioned upon existence of an extension.

NOTE: ATCF collocated with P-CSCF or IBCF applies combined offline charging with applicable fields described in table 6.3.2.1

6.1.3.14 TF CDR Content

The detailed description of the field is provided in TS 32.298 [51].

Table 6.1.3.14: Charging Data of TF CDR

Field	Category	Description
Record Type	M	Identifies the type of record. The parameter is derived from the
		Node functionality parameter.
Retransmission	O _C	This parameter, when present, indicates that information from retransmitted Charging Data Requests has been used in this CDR
SIP Method	O _C	Specifies the SIP-method for which the CDR is generated. Only
on Metrod		available in session unrelated cases.
Event	Oc	This field identifies the SIP event package to which the SIP request is referred.
Expires Information	Oc	This field indicates the validity time of either the SIP message or its content, depending on the SIP method.
Role of Node	Oc	This field indicates whether the Transit Functions are serving the Originating or the Terminating party.
Node Address	Ом	This item holds the address of the node providing the information for the CDR. This may either be the IP address or the FQDN of the IMS node generating the accounting data.
Session ID	Ом	The Session identification. For a SIP session the Session-ID contains the SIP Call ID as defined in the Session Initiation Protocol RFC 3261 [404].
Session Priority	Oc	The field contains the priority of the session.
List Of Calling Party Address	Ом	The address or addresses (Public User ID or Public Service ID) of the party requesting a service or initiating a session. In the case of no P-Asserted-Identify is known, this list shall include one item with the value "unknown".
Called Party Address	O _M	For SIP transactions, except for registration, this field holds the address of the party (Public User ID or Public Service ID) to whom the SIP transaction is posted. For registration transactions, this field holds the Public User ID under registration.
Requested Party Address	Ос	For SIP transactions this field holds the address of the party (Public User ID or Public Service ID) to whom the SIP transaction was originally posted. This field is only present if different from the Called Party Address parameter.
List of Called Asserted Identity	Oc	The address or addresses of the final asserted identities. Present if the final asserted identities are available in the SIP 2xx response.
Private User ID	O _C	Holds the used private user identity of the served party according to RFC2486 [405] if available.
List of Subscription Id	O _C	Holds the public user identities of the served user
Service Request Time Stamp	O _M	This field contains the time stamp, which indicates the time at which the service was requested.
Service Request Time Stamp Fraction	O _M	This parameter contains the milliseconds fraction in relation to the Service Request Time Stamp.
Service Delivery Start Time Stamp	Ом	This field holds the time stamp reflecting either: successful session set-up, a delivery unrelated service, an unsuccessful session set-up and an unsuccessful session unrelated request.
Service Delivery Start Time Stamp Fraction	O _M	This parameter contains the milliseconds fraction in relation to the Service Delivery Start Time Stamp.
Service Delivery End Time Stamp	Oc	This field records the time at which the service delivery was terminated. It is Present only in SIP session related case.
Service Delivery End Time Stamp Fraction	Oc	This parameter contains the milliseconds fraction in relation to the Service Delivery End Time Stamp.
Record Opening Time	Oc	A time stamp reflecting the time the CDF opened this record. Present only in SIP session related case.
Record Closure Time	O _M	A Time stamp reflecting the time the CDF closed the record.
Application Servers Information	Oc	This a grouped CDR field containing the fields: "Application Server Involved" and "Application Provided Called Parties", to cover the case of transit network providing IMS application services.
Application Servers Involved	Oc	Holds the ASs (if any) identified by the SIP URIs.
rippiloation ourvers involved	-	indicate the 700 (in arry) identified by the Oil Oillia.

Field	Category	Description
Application Provided Called Parties	O _C	Holds a list of the Called Party Address(es), if the address(es) are determined by an AS (SIP URI, E.164).
List of Inter Operator Identifiers	Oc	Holds the identification of the home network (originating and terminating) if exchanged via SIP signalling, as recorded in the P-Charging-Vector header. This grouped field may occur several times in one CDR.
Originating IOI	O _C	This parameter corresponds to Orig-IOI header of the P-Charging-Vector defined in TS 24.229 [204].
Terminating IOI	O _C	This parameter corresponds to Term-IOI header of the P-Charging-Vector defined in TS 24.229 [204].
Transit IOI List	Ос	This parameter corresponds to Transit-IOI List of the P-Charging-Vector defined in TS 24.229 [204]. This field may occur several times in one CDR. Each occurrence represents transit IOI values received from the path inbound to or outbound from the TF, including the own Transit IOI.
Local Record Sequence Number	Ом	This field includes a unique record number created by the Transit Functions. The number is allocated sequentially for each partial CDR (or whole CDR) including all CDR types. The number is unique within the CDF.
Record Sequence Number	Oc	This field contains a running sequence number employed to link the partial records generated by the CDF for a particular session.
Cause For Record Closing	O _M	This field contains a reason for the close of the CDR.
Incomplete CDR Indication	Oc	This field provides additional diagnostics when the CDF detects missing Charging Data Requests.
IMS Charging Identifier	Ом	This parameter holds the IMS charging identifier (ICID) as generated by the IMS node for the SIP session.
List of Early SDP Media Components	Oc	This is a grouped field which may occur several times in one CDR. This field shall not be present if no media components are set to active before the final SIP session answer to the initial SIP Invite is received. This field can be present in either session or event CDRs.
SDP Session Description	O _C	Holds the Session portion of SDP data exchanged in the above mentioned scenario, if available.
SDP Type	Ом	This parameter indicates if the SDP media component is an SDP offer or SDP answer.
SDP Offer Timestamp	O _M	This parameter contains the time of the SIP Request which conveys the SDP offer.
SDP Answer Timestamp	Ом	This parameter contains the time of the response to the SIP Request which conveys the SDP answer.
SDP Media Components	Ом	This is a grouped field comprising several sub-fields associated with one media component. Since several media components may exist for a session in parallel these sub-fields may occur several times.
SDP Media Name	Ом	This field holds the name of the media as available in the SDP data.
SDP Media Description	Ом	This field holds the attributes of the media as available in the SDP data.
Media Initiator Flag	Oc	This field indicates if the called party has requested the session modification and it is present only if the initiator was the called party.
List of SDP Media Components	O _C	This is a grouped field which may occur several times in one CDR. The field is present only in a SIP session related case.
SDP Session Description	O _C	Holds the Session portion of the SDP data exchanged between the User Agents if available in the SIP transaction.
SDP Type	O _M	This parameter indicates if the SDP media component is an SDP offer or SDP answer.
SIP Request Timestamp	O _C	This parameter contains the time of the SIP Request (usually a (Re)Invite).
SIP Response Timestamp	Oc	This parameter contains appropriately the time of 200 OK acknowledging an INVITE or of ACK including an SDP answer.
SIP Request Timestamp Fraction	Oc	This parameter contains the milliseconds fraction in relation to the SIP Request Timestamp.
SIP Response Timestamp Fraction	Oc	This parameter contains the milliseconds fraction in relation to the SIP Response Timestamp.

Field	Category	Description
SDP Media Components	Ом	This is a grouped field comprising several sub-fields associated with
		one media component. Since several media components may exist
		for a session in parallel these sub-fields may occur several times.
SDP Media Name	O_{M}	This field holds the name of the media as available in the SDP data.
SDP Media Description	O _M	This field holds the attributes of the media as available in the SDP
		data.
Media Initiator Flag	Oc	This field indicates if the called party has requested the session
		modification and it is present only if the initiator was the called
		party.
Service Reason Return Code	Ом	This parameter provides the returned SIP status code for the
		service request for the successful and failure case,
List of Message Bodies	Oc	This grouped field comprising several sub-fields describing the data
		that may be conveyed end-to-end in the body of a SIP message.
		Since several message bodies may be exchanged via SIP-
		signalling, this grouped field may occur several times.
Content-Type	Ом	This sub-field of Message Bodies holds the MIME type of the
		message body, Examples are: application/zip, image/gif,
		audio/mpeg, etc.
Content-Disposition	Oc	This sub-field of Message Bodies holds the content disposition of
		the message body inside the SIP signalling, Content-disposition
		header field equal to "render", indicates that "the body part should
		be displayed or otherwise rendered to the user". Content disposition
		values are: session, render, inline, icon, alert, attachment, etc.
Content-Length	Ом	This sub-field of Message Bodies holds the size of the data of a
		message body in bytes.
Originator	Oc	This sub-field of the "List of Message Bodies" indicates the
		originating party of the message body.
Service Context Id	Ом	Holds the context information to which the CDR belongs. The
		information is obtained from the Operation Token of the Charging
IMO O ID		Data Request message.
IMS Communication Service ID	Oc	This field contains the IMS communication service identifier if received in the P-Asserted-Service header in the SIP request.
NNI Information	Oc	This grouped field holds information about the NNI used for
		interconnection and roaming on the loopback routing path. It is
		present only if "VPLMN routing" is applied in a Roaming
		Architecture for Voice over IMS with Local breakout.
NNI Type	Oc	This field indicates usage of the roaming NNI for loopback routing,
		i.e S-CSCF performed the loopback decision.
From Address	Ом	Contains the information from the SIP From header.
Tomradicos	O IVI	Contains the information from the Cit Trem fleader.
SIP Route header received	O _C	Contains the information in the topmost route header in a received
		initial SIP INVITE or non-session related SIP MESSAGE request
		prior to triggering of any application servers.
SIP Route header transmitted	Oc	Contains the information in the route header representing the
		destination in a transmitted initial SIP INVITE or non-session related
		SIP MESSAGE request following triggering of all application
		servers.
Record Extensions	O _C	A set of operator/manufacturer specific extensions to the record,
		conditioned upon existence of an extension.
		·

Editor's note: More investigation on parameters occurrence should be worked out.

6.2 Data description for IMS online charging

6.2.1 Ro message contents

The IMS nodes generate debit and reserve units information that can be transferred from the CTF to the OCF. For this purpose, IMS online charging utilises the *Debit Units and Reserve Units* procedure that is specified in the 3GPP debit unit operation in TS 32.299 [50].

The *Debit and reserve units* procedure employs the *Debit and Reserve Units Request* and *Debit and Reserve Units Response* messages. Table 6.2.1 describes the use of these messages in IMS online charging.

Table 6.2.1: Online Charging Messages Reference Table

Command-Name	Source	Destination		
Debit and Reserve Units Request	MRFC, AS, IMS-GWF	ocs		
Debit and Reserve Units Response	ocs	MRFC, AS, IMS-GWF		

6.2.1.1 Debit and Reserve Units Request Message

Table 6.2.1.1 illustrates the basic structure of a *Debit and Reserve Units Request* message from the CTF in MRFC and AS and the IMS-GWF as used for IMS online charging.

Table 6.2.1.1: Debit and reserve units Request Message Contents

Field	Category	Description
Session Identifier	M	Described in 32.299 [50]
Originator Host	М	Described in 32.299 [50]
Originator Domain	M	Described in 32.299 [50]
Destination Domain	M	Described in 32.299 [50]
Operation Identifier	M	Described in 32.299 [50]
Operation Token	M	Described in 32.299 [50]
Operation Type	M	Described in 32.299 [50]
Operation Number	M	Described in 32.299 [50]
Destination Host	O _C	Described in 32.299 [50]
User Name	O _C	The field contains the Private User Identity [201]
Origination State	O _C	Described in 32.299 [50]
Origination Timestamp	O _C	Described in 32.299 [50]
Subscriber Identifier	O _M	This field contains the identification of the mobile subscriber
		(i.e. MSISDN or SIP-URI) that uses the requested service.
Termination Cause	Oc	Described in 32.299 [50]
Requested Action	O _C	Described in 32.299 [50]
Multiple Operation	O _M	Described in 32.299 [50]
Multiple Unit Operation	Oc	Described in 32.299 [50]
Subscriber Equipment Number	O _C	Described in 32.299 [50]
Proxy Information	Oc	Described in 32.299 [50]
Route Information	O _C	Described in 32.299 [50]
Service Information	O _M	This field holts additional 3GPP service specific parameter:
		- IMS Information,
		- PS Information
Extended Information	O _C	This field holds the network/manufacturer specific extensions.

6.2.1.2 Debit and Reserve Units Response Message

Table 6.2.1.2 illustrates the basic structure of a Debit and Reserve Units Response message as used for IMS charging. This message is always used by the OCS as specified below, independent of the receiving IMS node and the operation type that is being replied to.

Table 6.2.1.2: Debit and Reserve Units Response Message Contents for MRFC, AS and IMS-GWF

Field	Category	Description
Session Identifier	М	Described in 32.299 [50]
Operation Result	M	Described in 32.299 [50]
Originator Host	M	Described in 32.299 [50]
Originator Domain	M	Described in 32.299 [50]
Operation Identifier	M	Described in 32.299 [50]
Operation Type	M	Described in 32.299 [50]
Operation Number	M	Described in 32.299 [50]
Operation Failover	O _C	Described in 32.299 [50]
Multiple Unit Operation	Oc	Described in 32.299 [50]
Operation Failure Action	Oc	Described in 32.299 [50]. This field defines the operation if a
		failure has occurred at the OCS for SCUR and ECUR.
Operation Event Failure Action	Oc	Described in 32.299 [50]. This field defines the operation if a
		failure has occurred at the OCS for IEC.
Redirection Host	Oc	Described in 32.299 [50]
Redirection Host Usage	Oc	Described in 32.299 [50]
Redirection Cache Time	O _C	Described in 32.299 [50]
Proxy Information	Oc	Described in 32.299 [50]
Route Information	Oc	Described in 32.299 [50]
Failed parameter	Oc	Described in 32.299 [50]
Service Information	Oc	This field holts additional 3GPP service specific parameter:
		- IMS Information,
		- PS Information
Extended Information	Oc	This field holds the network/manufacturer specific extensions.

6.3 IMS Charging Specific Parameters

6.3.1 Definition of IMS charging information

The IMS Information parameter used for IMS charging is provided in the Service Information parameter.

6.3.1.1 IMS charging information assignment for Service Information

The components in the Service Information that are use for IMS charging can be found in Table 6.3.1.1.

Table 6.3.1.1: Service Information used for IMS Charging

Field	Category	Description	Provided by IMS NE
Service Information	O _M	This is a structured field and holds the 3GPP specific parameter as defined in TS 32.299 [50]. For IMS Charging the IMS Information is used.	All
Subscriber Identifier	O _M	Described in TS 32.299 [50] and contains the Private User Identity and / or Public User Identity/Identities	Not in I-CSCF, MGCF, BGCF
IMS Information	Ом	This is a structured field and holds the IMS specific parameters. The details are defined in clause 6.3.1.2.	All
PS Information	Oc	This is a structured field and holds PS specific parameters. The complete structure is defined in TS 32.251 [11].	Not in MGCF, BGCF
GGSN Address	Oc	This field holds the IP-address of the GGSN that generated the GPRS Charging ID, as described in [1].	Not in I-CSCF, MGCF, BGCF, IBCF
User Location Info	O _C	This field contains the network provided location information for 3GPP accesses, if available.	Not in MGCF, BGCF, TF
MS Time Zone	O _C	This field indicates the offset between universal time and local time in steps of 15 minutes of where the MS currently resides.	Not in MGCF, BGCF,TF

6.3.1.2 Definition of the IMS Information

IMS specific charging information is provided within the IMS Information. The fields of the IMS Information which are differently covered in several IMS network nodes are indicated by the node specific type.

The detailed structure of the IMS Information can be found in table 6.3.1.2.

Table 6.3.1.2: Structure of the IMS Information

Field	Categor	Description	Provided by IMS NE
Event Type	Oc	This field holds the SIP Method, the content of the SIP "Event" header and the content of the SIP "expires" header when present in the SIP request.	All
Node Functionality	M	This field contains the function of the node.	All
Role of Node	Ом	This field specifies whether the IMS node is serving the Originating or the Terminating party.	Not in MRFC
User Session ID	Ом	This field holds the session identifier. For a SIP session the Session-ID contains the SIP Call ID. When the AS acts as B2BUA, the incoming session is identified.	All
Outgoing Session ID	Oc	When the AS acts as B2BUA, the outgoing side session is identified by the Outgoing Session ID which contains the SIP Call ID.	AS only
Session Priority	Oc	This field contains the priority of the session.	All

Field	Categor	Description	Provided by IMS NE
Calling Party Address	О _М	This field holds the address (SIP URI or TEL URI)URI of the party (Public User Identity or Public Service Identity) initiating a session or requesting a service.	All
Called Party Address	Ом	For SIP transactions, except for registration, this field holds the address of the party (Public User ID or Public Service ID) to whom the SIP transaction is posted. For registration transactions, this field holds the Public User ID under registration.	All
Number Portability routing information	Oc	This field includes information on number portability after DNS/ENUM request from IMS node in the calling user's home network.	S-CSCF, I- CSCF, AS, MGCF, BGCF, E-CSCF
Carrier Select routing information	O _C	This field includes information on carrier select after DNS/ENUM request from IMS node in the calling user's home network.	S-CSCF, I- CSCF, AS, MGCF, BGCF, E-CSCF
Alternate Charged Party Address	Oc	The address of an alternate party that is identified by the AS at session initiation, and is charged in place of the calling party.	AS only
Requested Party Address	Oc	For SIP transactions this field initially holds the address of the party (Public User ID or Public Service ID) to whom the SIP transaction was originally posted. Subsequently, this field holds addresses related to session transfer if available: For PS to CS transfer, the Session Transfer Number for Single Radio Voice Call Continuity (STN-SR) as described in TS 23.237 [407]. For CS to PS transfer, the Session Transfer Identifier for CS to PS Single Radio Voice Call Continuity (STI-rSR) as described in TS 23.237 [407]. This field is only present if different from the Called Party Address parameter.	S-CSCF, P- CSCF, E- CSCF, and AS/MRFC, TF, TRF, ATCF
Called Asserted Identity	Oc	The address of the final asserted identity. Present if the final asserted identity is available in the SIP 2xx response.	S-CSCF, E- CSCF and AS/MRFC, TF, TRF, ATCF
Associated URI	Oc	This field holds a non-barred public user identity (SIP URI or TEL URI) associated to the public user identity under registration and is present for registration transactions.	S-CSCF, P- CSCF, I-CSCF, IBCF, E-CSCF
Time Stamps	Oc	This field holds the time of the SIP REQUEST and the time of the response to the SIP REQUEST.	All
Application Server Information	O _C	This field holds the SIP URI(s) of the AS(s) addressed during the session and the called party number (SIP URI, E.164), if an application server determines it.	S-CSCF, E- CSCF, and MRFC, TF, TRF
Inter Operator Identifier	O _C	This field holds the identification of the network neighbours (originating and terminating) as exchanged via SIP signalling if available. This field may occur several times.	All
IMS Charging Identifier	Ом	This field holds the IMS Charging Identifier (ICID) as generated by a IMS node for a SIP session.	All
Related IMS Charging Identifier	O _C	This field holds the Related IMS charging identifier when the session is the target access leg in an SRVCC CS to PS handover. The Related IMS charging identifier contains the IMS charging identifier as generated by the Enhanced MSC server.	P-CSCF
Related IMS Charging Identifier Generation Node	Oc	This field holds the identifier of the Enhanced MSC server that generated the Related IMS charging identifier.	P-CSCF
Transit IOI List	Oc	This field holds the identification of the involved transit networks as exchanged via SIP signalling if available. This field may occur several times. When received from the AS, each occurrence of this field represents transit networks inbound to or outbound from the S-CSCF.	S-CSCF, P- CSCF, MRFC, MGCF, BGCF, SIP AS, IBCF, TF and TRF

Field	Categor y	Description	Provided by IMS NE
Early Media Description	O _C	This field holds session and media parameters related to media components set to active during the SIP session establishment and before a final successful or unsuccessful SIP answer to the initial SIP INVITE request is received. Once a media component is set to active, subsequent status changes shall be registered. Since several SDP negotiations may occur during the SIP session establishment, this field may occur several times.	Not in I-CSCF
SDP Session Description	O _C	This field holds the content of an "attribute-line" (i=, c=, b=, k=, a=, etc.) related to a session.	Not in I-CSCF
SDP Media Component	Oc	This is a grouped field comprising several sub-fields associated with one media component. Since several media components may exist for a session in parallel these sub-fields may occur several times.	Not in I-CSCF
Served Party IP Address	Oc	This field holds the IP address of either the calling or called party, depending on whether the P-CSCF is in touch with the calling or the called party.	P-CSCF
Server Capabilities	Oc	This field contains the server capabilities as described in 3GPP TS 29.229 [205].	I-CSCF
Trunk Group ID	O _C	This field identifies the incoming and outgoing PSTN legs.	MGCF
Bearer Service	Oc	This field holds the used bearer service for the PSTN leg.	MGCF
Service Id	O _C	This field identifies the service the MRFC is hosting. For conferences the conference ID is used as the value of this parameter.	MRFC
Service Specific Info	O _C	This field contains service specific data if and as provided by an Application Server.	AS
Message Bodies	Oc	This field holds information about the Message body, Content- Type, Content-Length, Content-Disposition and Originator if available.	P-CSCF, S- CSCF, E- CSCF, MGCF, IBCF, ATCF and AS
Access Network Information	Oc	This field contains the content of one P-header P-Access- Network-Info, if available.	Not in TF nor TRF
Access Transfer Information	O _C	This field contains information related to the CS to PS or PS to CS session transfer.	AS and ATCF
IMS Communication Service ID	Oc	This field contains the IMS communication service identifier if received in the P-Asserted-Service header in the SIP request.	S-CSCF, P- CSCF, E- CSCF, IBCF, ATCF, TRF and AS
IMS Application Reference ID	Oc	This field contains the IMS application reference identifier if received in the SIP request.	P-CSCF
Cause Code	Oc	This field contains the cause value.	All
Real Time Tariff Information	O _C	This field holds the tariff/add-on charge received.	S-CSCF, IBCF, MGCF, AS
Online Charging Flag	O _C	This field indicates the Online Charging Request was sent based on the provided ECF address from the SIP P-header "P-Charging-Function-Addresses". NOTE: No proof that online charging action has been taken	S-CSCF and AS/MRFC
Account Expiration	Oc	This field indicates the subscriber account expiration date and time of day.	ocs
Initial IMS Charging Identifier	Oc	This field holds the Initial IMS charging identifier (ICID) as generated by the IMS node for the initial SIP session created for IMS service continuity.	AS and ATCF
NNI Information	Oc	This field holds information about the NNI used for interconnection and roaming.	S-CSCF, BGCF, IBCF, TF, TRF

Field	Categor y	Description	Provided by IMS NE
From Address	O _M	Contains the information from the SIP From header.	All
IMS Emergency Indication	O _C	This field indicates the registration is an emergency registration or the IMS session is an IMS emergency session	P-CSCF, S- CSCF, I- CSCF
IMS Visited Network Information	O _C	Contains the information from the SIP P-Visited-Network-ID header.	P-CSCF, S- CSCF, and AS
SIP Route header received	Oc	Contains the information in the topmost route header in a received initial SIP INVITE or non-session related SIP MESSAGE request.	P-CSCF, S- CSCF, IBCF, TRF, ATCF, TF
SIP Route header transmitted	Oc	Contains the information in the route header representing the destination in a transmitted initial SIP INVITE or non-session related SIP MESSAGE request.	P-CSCF, S- CSCF, I- CSCF, ATCF, TF

Editor's note: The completeness of indications for the E-CSCF and the TRF is ffs.

6.3.2 Detailed Message Format for offline charging

The following chapter specifies per Operation Type the charging data that are sent by each of the IMS network elements for:

- IMS session and IMS event (S/I/S/E)
 - S-CSCF, E-CSCF, P-CSCF, MGFC, AS, IBCF, TRF, ATCF, TF
- IMS session only (S/I/S)
 - MRFC
- IMS event only (E)
 - I-CSCF, BGCF

The Operation Types are listed in the following order: S (start)/I (interim)/S (stop)/E (event). Therefore, when all Operation Types are possible it is marked as SISE. If only some Operation Types are allowed for a node, only the appropriate letters are used (i.e. SIS or E) as indicated in the table heading. The omission of an Operation Type for a particular field is marked with "-" (i.e. SI-E). Also, when an entire field is not allowed in a node the entire cell is marked as "-".

Table 6.3.2.1 illustrates the basic structure of the supported fields in the Charging Data Request message for IMS offline charging.

Table 6.3.2.1: Supported fields in Charging Data Request Message

Field Node Type	S-CSCF	E-CSCF	P- CSCF	I-CSCF	MRFC	MGCF	BGCF	AS	IBCF	TF	TRF	ATCF
Supported Operation Types	S/I/S/E	S/I/S/E	S/I/S/E	E	S/I/S	S/I/S/E	E	S/I/S/E	S/I/S/E	S/I/S/E	S/I/S/E	S/I/S/E
Session Identifier	SISE	SISE	SISE	E	SIS	SISE	E	SISE	SISE	SISE	SISE	SISE
Originator Node	SISE	SISE	SISE	Е	SIS	SISE	Е	SISE	SISE	SISE	SISE	SISE
Originator	SISE	SISE	SISE	Е	SIS	SISE	Е	SISE	SISE	SISE	SISE	SISE
Domain												
Destination Domain	SISE	SISE	SISE	Е	SIS	SISE	E	SISE	SISE	SISE	SISE	SISE
Operation Type	SISE	SISE	SISE	Е	SIS	SISE	Е	SISE	SISE	SISE	SISE	SISE
Operation Number	SISE	SISE	SISE	Е	SIS	SISE	E	SISE	SISE	SISE	SISE	SISE
Operation Identifier	SISE	SISE	SISE	Е	SIS	SISE	E	SISE	SISE	SISE	SISE	SISE
User Name	SISE	SISE	SISE	Е	SIS	SISE	Е	SISE	SISE	SISE	SISE	SISE
Destination Host	SISE	SISE	SISE	Е	SIS	SISE	Е	SISE	SISE	SISE	SISE	SISE
Operation Interval	SISE	SISE	SISE	E	SIS	SISE	E	SISE	SISE	SISE	SISE	SISE
Origination State	SISE	SISE	SISE	Е	SIS	SISE	Е	SISE	SISE	SISE	SISE	SISE
Origination Timestamp	SISE	SISE	SISE	E	SIS	SISE	Е	SISE	SISE	SISE	SISE	SISE
Proxy Information	SISE	SISE	SISE	Е	SIS	SISE	Е	SISE	SISE	SISE	SISE	SISE
Route Information	SISE	SISE	SISE	E	SIS	SISE	Е	SISE	SISE	SISE	SISE	SISE
Operation Token	SISE	SISE	SISE	Е	SIS	SISE	Е	SISE	SISE	SISE	SISE	SISE
Subscriber Identifier	SISE	SISE	SISE	-	SIS	-	-	SISE	SISE	SISE	SISE	SISE
		Service	Informati	ion with	PS and	IMS Info	rmation		•			
Event Type	SISE	SISE	SISE	Е	SIS	SISE	Е	SISE	SISE	SISE	SISE	SISE
Role of Node	SISE	SISE	SISE	Е		SISE	Е	SISE	SISE	SISE	SISE	SISE
Node Functionality	SISE	SISE	SISE	Е	SIS	SISE	E	SISE	SISE	SISE	SISE	SISE
User Session Id	SISE	SISE	SISE	Е	SIS	SISE	Е	SISE	SISE	SISE	SISE	SISE
Outgoing Session ID	-	-	-	-	-	-	-	SISE	-	-	-	-
Session Priority	SE	SE	SE	Е	S	SE	Е	SE	SE	SE	SE	SE
Calling Party Address	SISE	SISE	SISE	Е	SIS	SISE	E	SISE	SISE	SISE	SISE	SISE
Called Party Address	SISE	SISE	SISE	Е	SIS	SISE	Е	SISE	SISE	SISE	SISE	SISE
Number Portability routing information	SE	SE	-	Е	-	SE	Е	SE	-	SE	SE	-
Carrier Select routing information	SE	SE	-	E	-	SE	E	SE	-	SE	SE	-
Alternate Charged Party Address	-	-	-	-	-	-	-	S	-	-	-	-
Requested Party Address	SE	SE	-	-	S	-	-	SISE	-	SE	SE	SISE
Called Asserted Identity		SE	SE	-	S	-	-	SE	-	SE	SE	SE
Associated URI (see note 5)	E	E	E	Е	-	-	-	-	E	-	-	-

Time stamps	SISE	SISE	SISE	Е	SIS	SISE	Е	SISE	SISE	SISE	SISE	SISE
(see note 3) Application	SISE	SISE	-		SIS	-	_	-	-	SISE	SISE	-
server Information	GIGE	GIGE	_	-	JIJ		_	_		SISE	GIGE	
(see note 1) Inter Operator Identifiers	SISE	SISE	SISE	E	SIS	SISE	E	SISE	SISE	SISE	SISE	SISE
(see note 1) Transit IOI List	SISE	-	SISE	-	SIS	SISE	E	SISE	SISE	SISE	SISE	-
(see note 1) IMS Charging	SISE	SISE	SISE	E	SIS	SISE	E	SISE	SISE	SISE	SISE	SISE
Identifier Related IMS	-	-	SISE	-	-	-	-	-	-	-	-	-
Charging Identifier Related IMS		_	SISE			_	_	_				
Charging Identifier Generation Node				-					-	-	-	-
Early Media Description (see note 4)	SE	SE	SE	-	S	SE	E	SE	SE	SE	SE	SE
SDP Session Description	SI- E	SI- E	SI- E	-	SI- E	SI- E	-	SI- E				
SDP Media Component (see note 4)	SI- E	SI- E	SI- E	-	SI- E	SI- E	-	SI- E				
GGSN Address	SI	SI	SI	_	SI	SI	-	SI	-	-	-	SI
User Location Info	SISE	SISE	SISE	Е	SIS	-	-	SISE	SISE	-	SISE	SISE
MS Time Zone	SISE	SISE	SISE	Е	SIS	-	-	SISE	SISE	-	SISE	SISE
Served Party (see note 1)	-	-	SISE	-	-	-	-	-	-	-	-	-
Server Capabilities (see note 1)	-	-	-	Е	-	-	-	-	-	-	-	-
Trunk Group ID (see note 1)	-	-	-	-	-	SISE	-	-	-	-	-	-
Bearer Service (see note 1)	-	-	-	-	-	SISE	-	-	-	-	-	-
Service Id (see note 1)	-	-	-	-	SIS	-	-	-	-	-	-	-
Service Specific Info (see note 1)	-	-	-	-	-	-	-	SISE	-	-	-	-
Message Bodies (see	SISE	SISE	SISE	-	-	SISE	-	SISE	SISE	SISE	SISE	SISE
note 2) Cause Code	SE	SE	SE	E	S	SE	Е	SE	SE	SE	SE	SE
Access Network Information	SISE	SISE	SISE	E	SIS	SISE	E	SISE	SISE	3E		SISE
IMS Communication Service ID	SE	SE	SE	-	-	-	-	SE	SE	SE	SE	SE
IMS Application Reference ID	-	-	SE	-	-	-	-	-	-	-	-	-
Real Time Tariff	SI-E	-	-	-	-	SI-E	-	SI-E	SI-E	-	-	-
Initial IMS Charging Identifier	-	-	-	-	-	-	-	SISE	-	-	-	SISE
NNI Information	SE	-	SE	-	-	-	-	E	SE	SE	SE	-
From Address	SISE	SISE	SISE	Е	SIS	SISE	Е	SISE	SISE	SISE		SISE
Access Transfer Information	-	-	-	-	-	-	-	-ISE	-	-	-	-ISE
IMS Emergency Indication	SISE	-	SISE	Е	-	-	-	-	-	-	-	-

IMS Visited	SISE	-	SISE	-	-	-	-	SISE	-	-	-	-
Network												
Identifier												
Route Header	SE	-	SE	Е	-	-	-	-	SE	SE	SE	SE
Received												
Route Header	SE	-	SE	Е	-	-	-	-	-	SE	-	SE
Transmitted												
TAD Identifier	-	-	-	-	-	-	-	S	-	-	-	-

NOTE 1: Only present if available in the CTF of the IMS node.

NOTE 2: Present only if Messages Bodies is included in the SIP message that triggered the Charging Data Request.

NOTE 3: Only present if ACR is triggered on a SIP message (e.g. SIP INVITE, SIP UPDATE).

NOTE 4: To be determined for presence in IBCF.

NOTE 5: Only present if ACR is triggered on SIP REGISTER 200 OK.

Table 6.3.2.2 illustrates the basic structure of the supported fields in the Charging Data Response message for IMS offline charging.

Table 6.3.2.2: Supported fields in Charging Data Response Message

Field	Node Type	S- CSCF	E- CSCF	P- CSCF	I- CSCF	MRFC	MGCF	BGCF	AS	IBCF	TRF	ATCF
rieiu	Supported Operation Types	S/I/S/E	S/I/S/E	S/I/S/E	E	S/I/S	S/I/S/E	E	S/I/S/E	S/I/S/E	S/I/S/E	S/I/S/E
Sessio	n Identifier	SISE	SISE	SISE	E	SIS	SISE	Е	SISE	SISE	SISE	SISE
Origina	ator Node	SISE	SISE	SISE	E	SIS	SISE	E	SISE	SISE	SISE	SISE
Origina	ator Domain	SISE	SISE	SISE	Е	SIS	SISE	Е	SISE	SISE	SISE	SISE
Destination Domain		SISE	SISE	SISE	Е	SIS	SISE	Е	SISE	SISE	SISE	SISE
Operation Type		SISE	SISE	SISE	Е	SIS	SISE	Е	SISE	SISE	SISE	SISE
Operat	tion Number	SISE	SISE	SISE	Е	SIS	SISE	Е	SISE	SISE	SISE	SISE
Operat	tion Identifier	SISE	SISE	SISE	Е	SIS	SISE	Е	SISE	SISE	SISE	SISE
User N	lame	SISE	SISE	SISE	Е	SIS	SISE	Е	SISE	SISE	SISE	SISE
Operation Interval		SISE	SISE	SISE	E	SIS	SISE	Е	SISE	SISE	SISE	SISE
Origination State		SISE	SISE	SISE	E	SIS	SISE	Е	SISE	SISE	SISE	SISE
Origination Timestamp		SISE	SISE	SISE	Е	SIS	SISE	Е	SISE	SISE	SISE	SISE
Proxy Information		SISE	SISE	SISE	Е	SIS	SISE	Е	SISE	SISE	SISE	SISE
Route	Information	SISE	SISE	SISE	Е	SIS	SISE	Е	SISE	SISE	SISE	SISE

6.3.3 Detailed Message Format for online charging

The following table specifies per Operation type the charging data that are sent by each of the IMS network elements for:

- IMS session and IMS event (I/U/T/E)
 - IMS-GWF, AS
- IMS session only (I/U/T)
 - MRFC

The Operation types are listed in the following order: I (initial)/U (update)/T (terminate)/E (event). Therefore, when all Operation types are possible it is marked as IUTE. If only some Operation types are allowed for a node, only the appropriate letters are used (i.e. IUT or E) as indicated in the table heading. The omission of an Operation type for a particular field is marked with "-" (i.e. IU-E). Also, when an entire filed is not allowed in a node the entire cell is marked as "-".

Note that not for all structured fields the individual field members are listed in the table. Detailed descriptions of the fields are provided in TS 32.299 [50].

Table 6.3.3.1 illustrates the basic structure of the supported fields in the Debit and Reserve Units Request for IMS online charging.

Table 6.3.3.1: Supported fields in *Debit and Reserve Units Request* Message

Field	Node Type	IMS-GWF	MRFC	AS
	Supported Operation Types	I/U/T/E	I/U/T	I/U/T/E
Session Identifier		IUTE	IUT	IUTE
Originator Host		IUTE	IUT	IUTE
Originator Domain		IUTE	IUT	IUTE
Destination Domain		IUTE	IUT	IUTE
Operation Identifier		IUTE	IUT	IUTE
Operation Token		IUTE	IUT	IUTE
Operation Type		IUTE	IUT	IUTE
Operation Number		IUTE	IUT	IUTE
Destination Host		IUTE	IUT	IUTE
User Name		IUTE	IUT	IUTE
Origination State		IUTE	IUT	IUTE
Origination Timestamp		IUTE	IUT	IUTE
Subscriber Identifier		IUTE	IUT	IUTE
Termination Cause		— <u>T</u> -	—Т	—T-
Requested Action		E		E
Multiple Operation		IUTE	IUT	IUTE
Multiple Unit Operation		IUTE	IUT	IUTE
Service Units Requested		IU-E	IU-	IU-E
Service Units Used		-UT-	-UT	-UT-
Subscriber Equipment Number	r	IUTE	IUT	IUTE
Proxy Information		IUTE	IUT	IUTE
Route Information		IUTE	IUT	IUTE
Extended Information		IUTE	IUT	IUTE
Service Information with PS	and IMS Information			
Event Type		IUTE	IUT	IUTE
Role Of Node		IUTE		IUTE
Node Functionality		IUTE	IUT	IUTE
User Session Id		IUTE	IUT	IUTE
Outgoing Session ID			-	IUTE
Session Priority		IE		IE
Calling Party Address		IUTE	IUT	IUTE
Called Party Address		IUTE IE	IUT	IUTE
Number Portability routing info		IE	-	IE
Carrier Select routing informat Requested Party Address	lon	IE	-	IE
Called Asserted Identity		-U-E	-U-	-U-E
Associated URI Application Server Information		E IUTE	- IUT	
		IUTE	IUT	- IUTE
Inter Operator Identifier Transit IOI List		IUTE	IUT	IUTE
IMS Charging Identifier		IUTE	IUT	IUTE
SDP Session Description		IU	IU-	IU
SDP Media Component		IU	IU-	IU
GGSN Address		IU	IU-	IU
User Location Info		IUTE	IUT	IUTE
MS Time Zone		IUTE	IUT	IUTE
Served Party		-	-	
Server Capabilities		-	_	_
Trunk Group ID		_	-	-
Bearer Service		-	_	+ -
Service Id		_	IUT	-
Service Specific Info		_	-	-
Messages Bodies		IUTE	-	IUTE
Cause Code		TE	T	TE
Access Network Information		IUTE	IUT	IUTE
IMS Communication Service I	D	IE	-	I—E
Tariff Information	-	-U	_	-U
		- +	ļ	

Initial IMS Charging Identifier	-	-	IUTE
From Address	IUTE	IUT	IUTE
IMS Emergency Indication	-	-	-
IMS Visited Network Identification	IUTE	-	IUTE
Route Header Received	-	-	-
Route Header Transmitted	-	-	-

Table 6.3.3.2 illustrates the basic structure of the supported fields in the Debit and Reserve Units Response for IMS online charging.

Table 6.3.3.2: Supported fields in Debit and Reserve Units Response Message

Field	Node Type	IMS-GWF	MRFC	AS	
	Supported Operation Types	I/U/T/E	I/U/T	I/U/T/E	
Session Identifier		IUTE	IUT	IUTE	
Operation Result		IUTE	IUT	IUTE	
Originator Host		IUTE	IUT	IUTE	
Originator Domain		IUTE	IUT	IUTE	
Operation Identifier		IUTE	IUT	IUTE	
Operation Type		IUTE	IUT	IUTE	
Operation Number		IUTE	IUT	IUTE	
Operation Failover		IUTE	IUTE IUT		
Multiple Unit Operation		IUTE	IUT	IUTE	
Operation Failure Action		-	-	-	
Redirection Host		-	-	-	
Redirection Host Usage		=	-	-	
Redirection Cache Time		-	-	-	
Proxy Information		-	-	-	
Route Information		-	-	-	
Failed parameter		-	-	-	
Extended Information		IUTE	IUT	IUTE	
Service Information with IMS	S Information				
Account Expiration		-	-	IUTE	

6.3.4 Formal IMS charging parameter description

6.3.4.1 IMS charging information for CDRs

The detailed definitions, abstract syntax and encoding of the IMS CDR parameters are specified in TS 32.298 [51].

6.3.4.2 IMS charging information for charging events

The detailed charging event parameter definitions are specified in 3GPP TS 32.299 [50].

Annex A (informative): Bibliography

a) The 3GPP charging specifications

- 3GPP TS 32.252: "Telecommunication management; Charging management; Wireless Local Area Network (WLAN) charging".
- 3GPP TS 32.270: "Telecommunication management; Charging management; Multimedia Messaging Service (MMS) charging".
- 3GPP TS 32.271: "Telecommunication management; Charging management; Location Services (LCS) charging".
- 3GPP TS 32.296: "Telecommunication management; Charging management; Online Charging System (OCS) applications and interfaces".

b) Common 3GPP specifications

- 3GPP TS 22.101: "Service aspects; Service Principles".
- 3GPP TS 22.115 "Service aspects; Charging and Billing".
- 3GPP TS 23.003: "Numbering, addressing and identification".
- 3GPP TS 27.001: "General on Terminal Adaptation Functions (TAF) for Mobile Stations (MS)".

c) other Domain and Service specific 3GPP / ETSI specifications

_

d) Relevant ITU Recommendations

- ITU-T Recommendation D.93: "Charging and accounting in the international land mobile telephone service (provided via cellular radio systems)".
- ITU-T Recommendation E.164: "The international public telecommunication numbering plan".
- ITU-T Recommendation Q.767: "Application of the ISDN user part of CCITT signalling System No.7 for international ISDN interconnections".
- ITU-T Recommendation X.25: "Interface between Data Terminal Equipment (DTE) and Data Circuit-terminating Equipment (DCE) for terminals operating in the packet mode and connected to public data networks by dedicated circuit".
- ITU-T Recommendation X.121: "International numbering plan for public data networks".

e) Relevant IETF RFCs

- IETF RFC 959 (1985): "File Transfer Protocol".

Annex B (informative): Message Flows for Service Termination by OCS

This annex describes several scenarios related to IMS service termination in IMS-GWF.

SIP messages and Diameter transactions associated with these charging scenarios are shown primarily to illustrate the service termination procedures. They are not intended to be exhaustive and depend on the Diameter Credit Control Requests triggers configured by the operator. The triggers for sending Debit and Reserve Unit Requests from the IMS-GWF to the OCS are defined according to table 5.3.1.

B.1 Scenario 1 - Session Related (SCUR): Service Termination on reception of an initial SIP INVITE Request

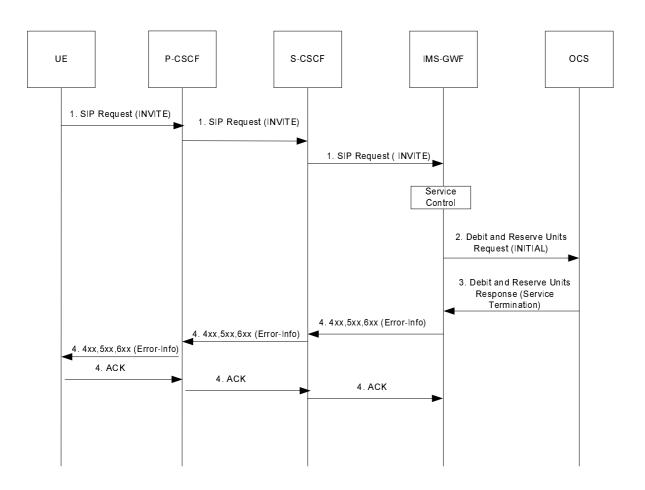


Figure B.1.1 : Service Termination triggered by an initial SIP Request

B.2 Scenario 2 - Session Related (SCUR): Service Termination triggered after an early SIP Dialog is established

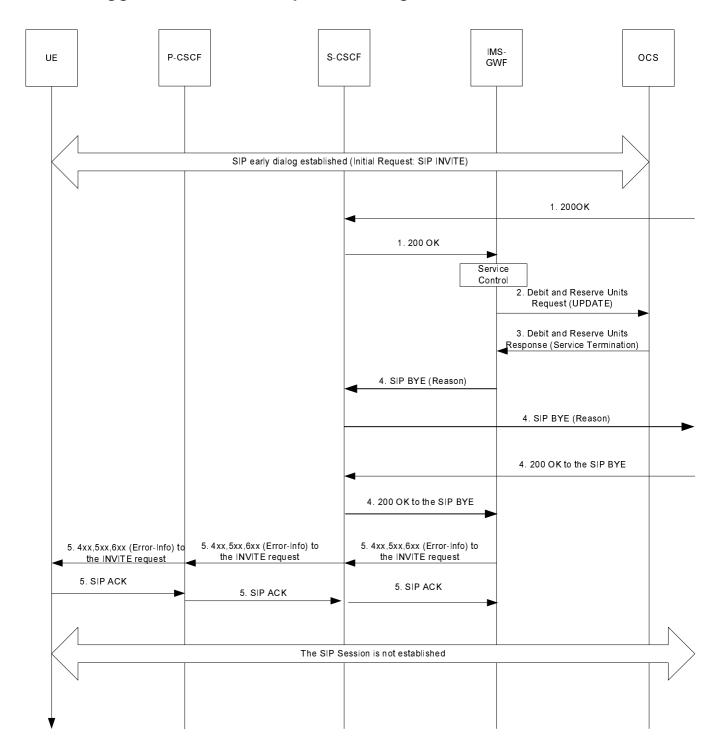


Figure B.2.1: Service Termination triggered by the 2000K response to the initial INVITE

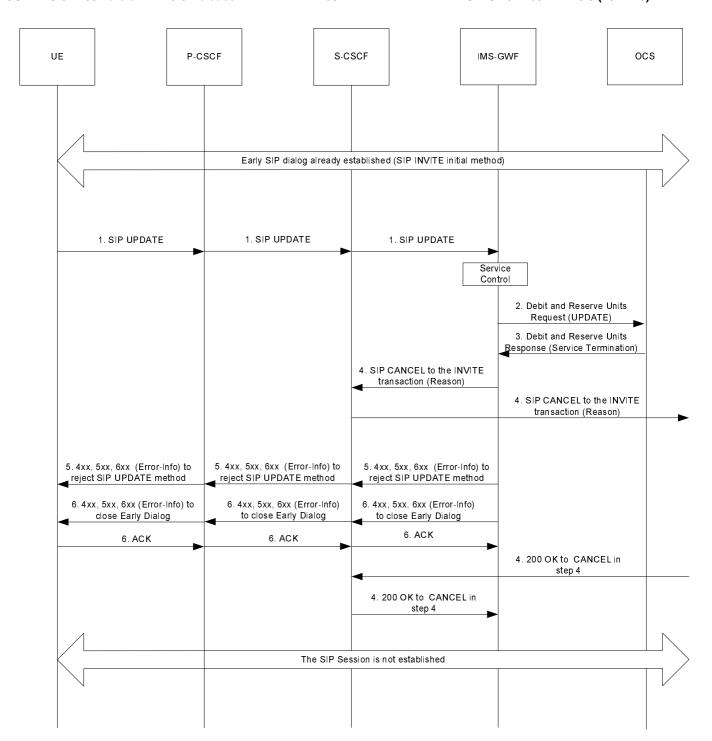


Figure B.2.2 : Service Termination triggered by an UPDATE request within an early SIP dialog

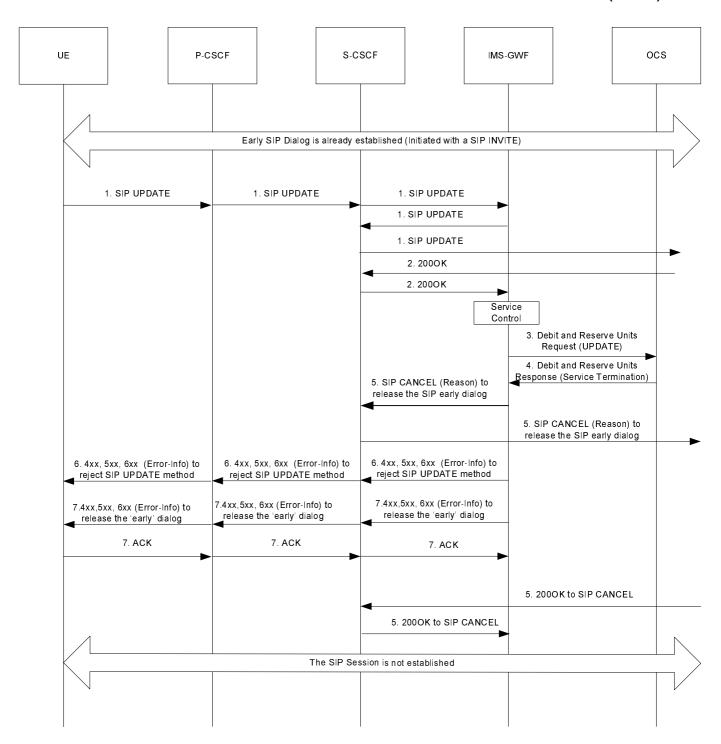


Figure B.2.3 : Service Termination triggered by the 200OK to an UPDATE request within an early SIP dialog

B.3 Scenario 3 - Session Related (SCUR): Service Termination triggered after a confirmed SIP Dialog is established

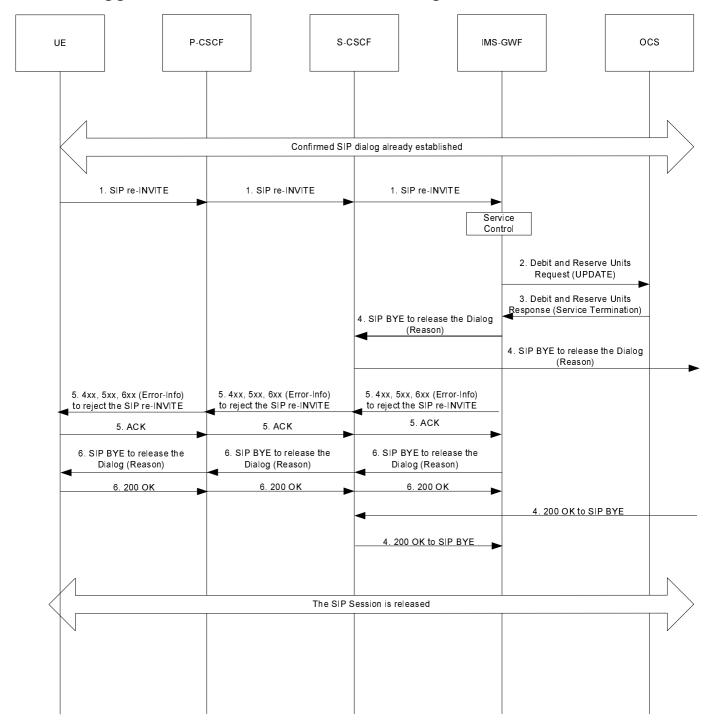


Figure B.3.1 : Service Termination triggered by a re-INVITE request within a confirmed SIP dialog

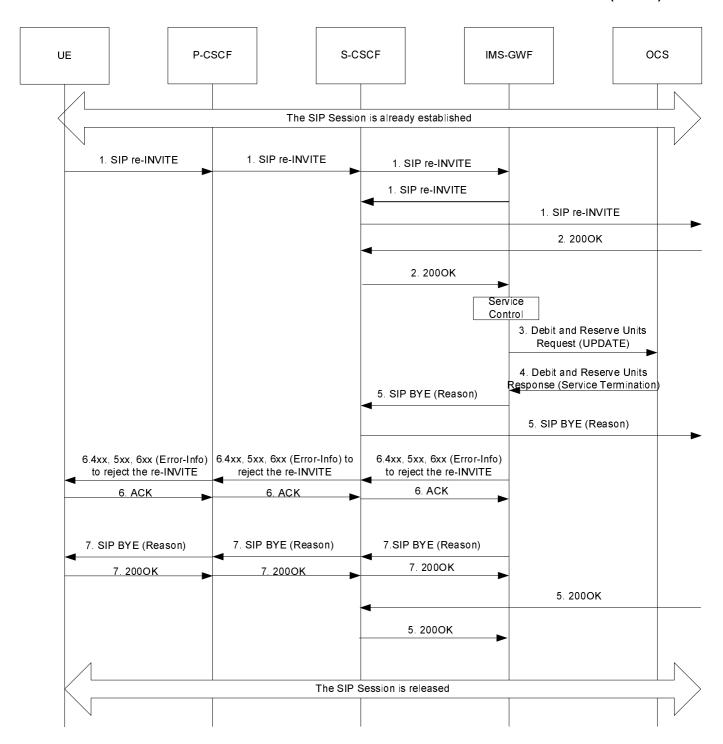


Figure B.3.2: Service Termination triggered by the 200OK response to a re-INVITE request within a confirmed SIP dialog

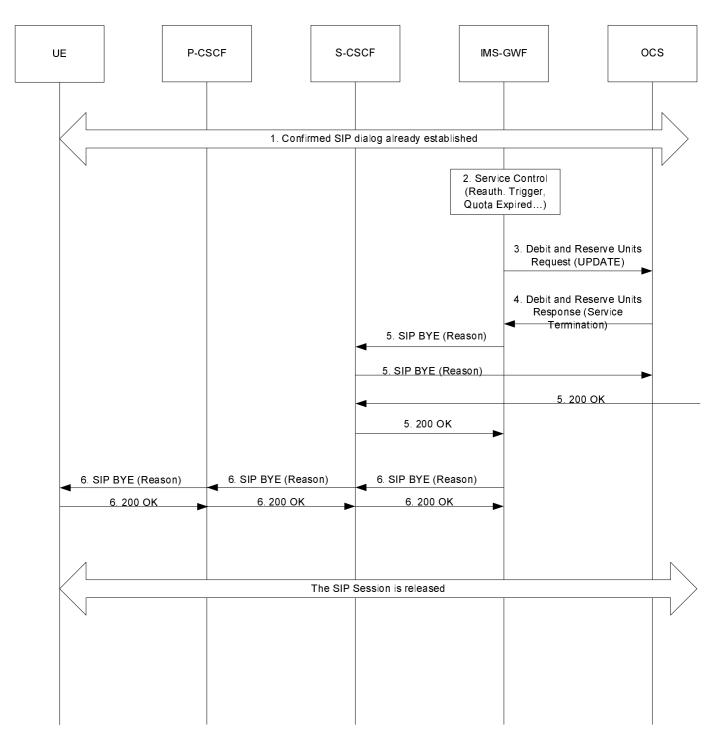


Figure B.3.3 : Service Termination triggered by the Charging Application procedures as defined in TS 32.299 [50] within a confirmed SIP dialog

B.4 Scenario 4 - Session Unrelated (ECUR): Service Termination on reception of an initial SIP non-INVITE Request

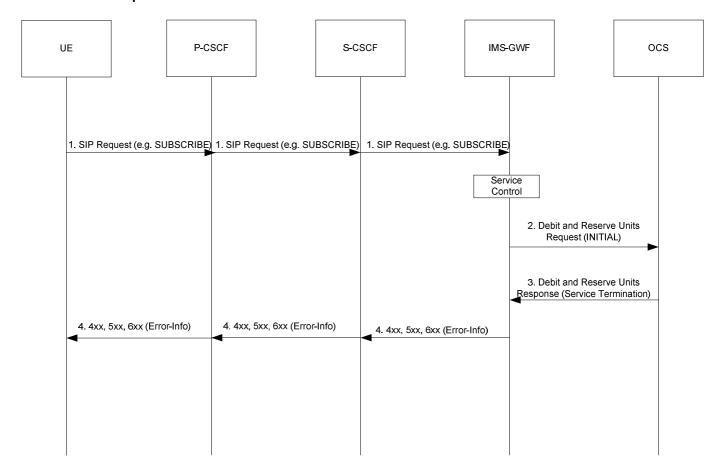


Figure B.4.1 : Service Termination triggered by the reception of a non-INVITE SIP request

B.5 Scenario 5 - Session Unrelated (IEC): Service Termination on reception of an initial SIP non-INVITE Request

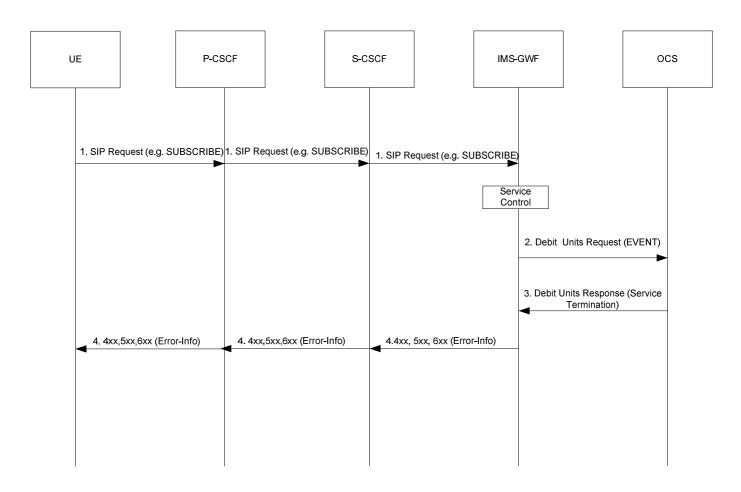


Figure B.5.1: Service Termination triggered by the reception of a non-INVITE SIP request

Annex C (informative): Change history

					Change history		
Date		TSG Doc.	CR	Rev	Subject/Comment	Old	New
Jun 2007		SP-070292	0051		Clarification of unsuccessful re-INVITE and UPDATE	7.3.0	8.0.0
•		SP-070674	0053		Add IMS Communication Service Identification (ICSI) in Charging information	8.0.0	8.1.0
Dec 2007	SP-38	SP-070745	0054		Correct Private User ID - Align with 32.299 Diameter charging applications	8.1.0	8.2.0
Mar 2008	SP-39	SP-080059	0055	1	Add IBCF into stage 2 flows and data descriptions for IMS Charging - Align with 23.002, 23.228	8.2.0	8.3.0
Mar 2008	SP-39	SP-080074	0056		Add on Number Portability and Carrier Select routing information	8.2.0	8.3.0
			0058		Correction on supported fields in the Charging Operations	8.3.0	8.4.0
			0059		Correction on Number Portability and Carrier Select Routing Information	8.4.0	8.5.0
		SP-081287	0060		Charging management for IMS service continuity	8.4.0	8.5.0
			0063	-	Charging management for IMS service continuity	8.5.0	8.6.0
			0062	-	Correction on Multiple Unit Operation category	8.5.0	8.6.0
			0064	-	Clarification of the online charging in TS 32.260	8.5.0	8.6.0
			0065	-	Reference to MMTel services	8.5.0	8.6.0
			0066	-	Addition of the AS in the message flows for online charging scenarios	8.5.0	8.6.0
			0067	-	Addition of SDP offer and answer and clarification on media initiator	8.5.0	8.6.0 8.7.0
			0068	-	Correction of SIP request/response timestamps category	8.6.0 9.0.0	9.1.0
			0073	-	Correction of number portability and carrier select information Add field in CDR contents for RTTI support in IMS offline charging	9.0.0	9.1.0
			0074	-		9.0.0	9.1.0
			0075	-	Add ACR triggers for the support of RTTI Support of RTTI in IMS online charging	9.0.0	9.2.0
			0078	-	Correction on priority session treatment – alignment with TS 22.153	9.1.0	9.2.0
			0078		Modification on SDP handling in IMS charging	9.1.0	9.2.0
		SP-090721	0080	-	Account expiration information from OCS to IMS Application Servers	9.1.0	9.2.0
			0081	_	Addition of ACR triggering SIP method and correction	9.1.0	9.2.0
			0083	_	Correction on MRFC Charging Data Record - Alignment with TS 32.298	9.2.0	9.3.0
			0086	_	Correction of Role of Node charging parameter description	9.2.0	9.3.0
			0088	_	Correction of THIG functionality entity alignment with TS 24.229	9.2.0	9.3.0
			0090	-	Data integrity of charging information forwarded to charging domain	9.2.0	9.3.0
			0091	-	Correction on Session Id for AS acting as B2BUA	9.2.0	9.3.0
		SP-100041	0092	-	Correction on SDP handling in IMS Charging	9.2.0	9.3.0
Mar 2010	SP-47	SP-100044	0093	-	Add message flow for support of RTTI in SIP INFO	9.2.0	9.3.0
Jun 2010	SP-48	SP-100265	0095	-	Correction of trigger conditions	9.3.0	9.4.0
Jun 2010	SP-48	SP-100265	0097	_	Alignement for "Inter Operator Identification" description setting for IMS Centralised service with TS 24.292	9.3.0	9.4.0
Jun 2010	SP-48	SP-100266	0099	-	Charging information for Emergency IMS Sessions	9.3.0	10.0.0
Oct 2010	SP-49	SP-100497	0101	-	Correction on Accounting Request message triggering enablement	10.0.0	10.1.0
Oct 2010	SP-49	SP-100497	0103	-	Clarification on Associated-URI during Registration	10.0.0	10.1.0
Oct 2010	SP-49	SP-100497	0105	-	Alignments on Charging Principles	10.0.0	10.1.0
			0106	-	Change of title format	10.0.0	10.1.0
		SP-100498	0107	-	Correction on Triggering of unsuccessful SIP session	10.0.0	10.1.0
Dec 2010	SP-50	SP-100757	0114		Correction of Operation Interval in the Charging Data Request and Response messages - Align with IETF RFC 3588	10.1.0	10.2.0
Dec 2010	SP-50	SP-100758	0110	2	Add missing timestamp granularity	10.1.0	10.2.0
		SP-100759	0108	1	Replace the Authorized-QoS AVP name with Authorised-QoS AVP	10.1.0	10.2.0
Dec 2010					Replace the non-existing "MRCF" by "MRFC" (Media Resource Function		10.2.0
				2	Controller) in Figure 4.3: IMS online charging Architecture	10.1.0	
			0119		Correction on availability of Called Asserted Identity	10.2.0	10.3.0
		SP-110109	0115	2	Correction on ICSI availability - Align with SA2 TS 23.228	10.2.0	10.3.0
Mar 2011	SP-51	SP-110109	0116	1	Addition of IARI in IMS Offline charging information, alignment with TS 22.115 and TS 23.228	10.2.0	10.3.0
May 2011	SP-52	SP-110281	0122	1	Correction on Access-Correlation-ID field	10.3.0	10.4.0
May 2011	SP-52	SP-110404	0123	1	Correction on supported fileds in IBCF - Alignment with TS 32.298	10.3.0	10.4.0
May 2011	SP-52	SP-110294	0124	1	Introduction of OMR procedures in IMS Charging	10.3.0	10.4.0
May 2011	SP-52	SP-110294		1	Introduction of transcoding related OMR procedures in IMS Charging	10.3.0	10.4.0
May	SP-52				3		T
		SP-110294	0126	1	CDRs enhancement for OMR Charging introduction	10.3.0	10.4.0
2011		0				10.5.0	

SP-502 SP-10281 0131 Charging 10.3 o 10.4 o 10.5 o 10.4 o 10.5 o 10.4 o 10.5 o 10.4 o 10.5 o 10.5 o 10.4 o 10.5 o 10.4 o 10.5 o 10.4 o 10.5 o 10.5 o 10.4 o 10.5 o	2011							
2011 SP-110281 0131 Charging 10.3.0 10.4.0 10.3.0 10.4.0 10.3.0 10.4.0 10.3.0 10.4.0 10.3.0 10.4.0 10.3.0 10.4.0 10.3.0 10.4.0 10.3.0 10.4.0 10.3.0 10.4.0 10.3.0 10.4.0 10.3.0 10.4.0 10.3.0 10.4.0 10.3.0 10.4.0 10.3.0 10.4.0 10.3.0 10.4.0 10.3.0 10.4.0 10.3.0 10.4.0 10.3.0 10.4.0 10.3.0 10.4.0 10.3.0 10.4.0 10.3.0 10.4.0 10.3.0 10.4.0 10.3.0 10.4.0 10.3.0 10.4.0 10.3.0 10.4.0 10.3.0 10.4.0 10.3.0 10.4.0 10.3.0 10.4.0 10.3.0 10.4.0 10.3.0 10.4.0 10.3.0 10.4.0 10.3.0 10.4.0 10.3.0 10.4.0 10		SP-52				Correction on IMS Application Reference Identifier (IARI) in IMS		
SP-1018 SP-30 SP-10283 0120 1 Add Transit Inter Operator Identifier for IMS Interconnection Charging 10.4.0 11.0.0 11.0.0 10.0	,	01 02	SP-110281	0131	1		10.3.0	10.4.0
Sep_2011 SP-93 SP-110529 0134 Correction for emergency IMS session service continuity 11.00 11.10 11.20 Dec_2011 SP-94 SP-110712 0136 2 Add Transit IO1 to IMS Offline Charging 11.10 11.20 Dec_2011 SP-94 SP-110712 0136 2 Add Transit IO1 to IMS Offline Charging 11.10 11.20 Dec_2011 SP-94 SP-110712 0136 2 Add Transit IO1 to IMS Offline Charging 11.10 11.20 Dec_2011 SP-94 SP-110712 0136 2 Add Transit IO1 to IMS Offline Charging 11.10 11.20 Dec_2011 SP-94 SP-110712 0136 2 Add Transit IO1 to IMS Offline Charging 11.10 11.20 11.21 Dec_2011 SP-94 SP-110712 0141 2 Correction of Diameter AVP usage on Roc charging interfaces 11.20 11.21 11.30 01.22 Dec_2012 SP-95 SP-120049 0143 Correct description for Server Information in IMS Charging 11.2.1 11.30 01.2	May	SP-52						
Dec 2011 SP-54 SP-110711 0137 2 Addition of Served User in IMS charging information 11.10 11.20 Dec 2011 SP-54 SP-110712 0140 2 Correction of Transit IO I description 11.10 11.20 Dec 2011 SP-54 SP-110712 0140 2 Correction of Transit IO I description 11.10 11.20 11.21 11.20					1			11.0.0
Dec 2011 SP-54 SP-110712 0136 2					-			
Dec 2011 SP-54 SP-110712 0140 2 Correction of Transit IOI description 11.1.0 11.2.0 11.2.1								
Dec 2011 Editorial correction of ligures 5, 22.1.13,5-1, 52.21.13,6-1 11.2.0 11.2.1 11.3.0 2012 11.3.0 11.2.1								
March		SP-54	SP-110/12	0140	2			
March SP-55 SP-120049 0142 — Add Status in Application Server Information in IMS Charging 11.2.1 11.3.0 2012 2012 SP-55 SP-120049 0143 1 Correct description of Charging trigger condition in IMS Charging 11.2.1 11.3.0 2012 2012 SP-56 SP-120366 0146 1 Flow description for single charging session from AS acting as B2BUA 11.3.0 11.4.0 2012 SP-56 SP-120366 0147 1 Flow description for single charging session from AS acting as B2BUA 11.3.0 11.4.0 2012 SP-56 SP-120374 0148 2 R11 CR 32260 Enhancing IMS charging for RAVEL 11.3.0 11.4.0 2012 SP-56 SP-120379 0149 3 R11 CR 32260 Enhancing IMS charging for RAVEL 11.3.0 11.4.0 2012 SP-56 SP-120397 0149 3 R11 CR 32260 Add charging parameters for NetLoc 11.3.0 11.4.0 2012 SP-56 SP-120366 0155 Flow description for SCC AS session restablishment – CS+PS - single 11.3.0 11.4.0 2012 SP-56 SP-120366 0155 Flow description for SCC AS session establishment – CS+PS - single 11.3.0 11.4.0 2012 SP-56 SP-120366 0155 Flow description for SCC AS session establishment – CS+PS - single 11.3.0 11.4.0 2012 SP-57 SP-120576 0155 Flow description for SCC AS session establishment – CS+PS - single 11.3.0 11.4.0 2012 SP-57 SP-120576 0155 Flow description for SCC AS session establishment – CS+PS - single 11.3.0 11.4.0 2012 SP-57 SP-120576 0155 Flow description for SCC AS session establishment – CS+PS - single 11.3.0 11.4.0 11.5.0 2012 SP-57 SP-120576 0155 Flow description for SCC AS session establishment – CS+PS - single 11.3.0 11.4.0 11.5.0 2012 SP-57 SP-120576 0155 Flow description for SCC AS session establishment – CS+PS - single 11.3.0 11.4.0 11.5.0 2012 SP-57 SP-120576 0155 Flow description for SCC AS session establishment – CS+PS - single 11.3.0 11.4.0 11.5.0 2012 SP-57 SP-120576 0155 Flow description for SCC AS SP-120576 SP-120576 0155		SP-55	SP-120048	0144	2			
March		0. 00	01 1200-10	0144	_	Correction of Blameter 7111 deage on 110 shariging internaces	11.2.1	11.0.0
March	March	SP-55	SP-120049	0142		Add Status in Application Server Information in IMS Charging	11.2.1	11.3.0
June	March	SP-55	SP-120049	0143	1	Correct description of Charging trigger condition in IMS Charging	11.2.1	11.3.0
June	June-	SP-56	SP-120366	0146	1	Flow description for single charging session from AS acting as B2BUA	11.3.0	11.4.0
June	June-	SP-56	SP-120366	0147	1		11.3.0	11.4.0
2012 SP-56 SP-120397 0149 3 R11 CR 32260 Add charging parameters for NetLoc 11.3.0 11.4.0 2012 2012 SP-56 SP-120359 0153 1 Rel-11 CR 32.260 Correction of List of Message Bodies 11.3.0 11.4.0 2012 June- SP-56 SP-120366 0155 Flow description for SCC AS session transfert PS to CS and CS to PS- 11.3.0 11.4.0 2012 June- SP-56 SP-120366 0155 Flow description for SCC AS session transfert PS to CS and CS to PS- 11.3.0 11.4.0 2012 June- SP-56 SP-120366 0155 Flow description for SCC AS session cestablishment - CS+PS - single 11.3.0 11.4.0 2012 June- SP-56 SP-120366 0157 Flow description for SCC AS session CS+PS transfer - single charging 11.3.0 11.4.0 2012 June- SP-56 SP-120366 0157 Flow description for SCC AS session CS+PS transfer - single charging 11.3.0 11.4.0 2012 June- SP-56 SP-120566 0158 Correction on session establishment flow for RAVEL 11.4.0 11.5.0 2012 SP-57 SP-120567 0158 Correction on Session establishment flow for RAVEL 11.4.0 11.5.0 2012 SP-57 SP-120566 0164 1 Clarify fields under Service information used for IMS Charging 11.4.0 11.5.0 2012 SP-57 SP-120566 0164 1 Clarify fields under Service information used for IMS Charging 11.4.0 11.5.0 2012 SP-57 SP-120569 0165 1 Add TRF CDR to Offline Charging Session" option description 11.4.0 11.5.0 2012 SP-57 SP-120569 0165 1 Add TRF CDR to Offline Charging Session option description 11.4.0 11.5.0 2012 SP-57 SP-120569 0165 1 Add TRF CDR to Offline Charging Session option description 11.4.0 11.5.0 2012 SP-57 SP-120569 0165 1 Add TRF CDR to Offline Charging Session option description 11.4.0 11.5.0 2012 SP-57 SP-120569 0165 1 Add TRF CDR to Offline Charging Session option description 11.4.0 11.5.0 2012 SP-57 SP-120569 0165 1 Add TRF CDR to Offline Charging Session option description 11.4.0 11.5.0 20		SD 56	SD 120274	01/1Ω	2		11 2 0	11 / 0
2012 SP-56 SP-120359 0153 1 Rel-11 CR 32.260 Correction of List of Message Bodies 11.3.0 11.4.0	2012							
2012 SP-56 SP-120366 0155 Flow description for SCC AS session transfert PS to CS and CS to PS—	2012				3			
Single charging session	2012			0153	1	Rel-11 CR 32.260 Correction of List of Message Bodies		11.4.0
June		SP-56	SP-120366	0155	-		11.3.0	11.4.0
June- SP-56 SP-120366 0157 1 Flow description for SCC AS session CS+PS transfer — single charging 11.3.0 11.4.0 2012 Sep-2012 SP-57 SP-120576 0158 Correction on session establishment flow for RAVEL 11.4.0 11.5.0 Sep-2012 SP-57 SP-120576 0159 Introduction of Loopback indicator in BGCF CDR for RAVEL 11.4.0 11.5.0 Sep-2012 SP-57 SP-120561 0163 Remove Authorised-Oos from P-CSCF CDR 11.4.0 11.5.0 Sep-2012 SP-57 SP-120560 0164 Clarify fields under Service information used for IMS Charging 11.4.0 11.5.0 Sep-2012 SP-57 SP-120560 0165 Add TRF CDR to Offline Charging 11.4.0 11.5.0 Sep-2012 SP-57 SP-120560 0165 Add TRF CDR to Offline Charging 11.4.0 11.5.0 Sep-2012 SP-57 SP-120569 0165 Introduction EATF flow for "OneChargingSession" option description 11.4.0 11.5.0 Sep-2012 SP-57 SP-120569 0168 Introduction EATF flow for "OneChargingSession" option description 11.4.0 11.5.0 Sep-2012 SP-57 SP-120560 0170 Correct flow for SCC AS session transfer PS to CS 11.4.0 11.5.0 Sep-2012 SP-57 SP-120560 0170 Correction of Called-Party-Address AVP 11.4.0 11.5.0 Sep-2012 SP-58 SP-120560 0174 Correction of Called-Party-Address AVP 11.4.0 11.5.0 Dic-2012 SP-58 SP-120789 0180 The Sep-2012 SP-58 SP-120789 0180 The Sep-2012 SP-58 SP-120789 0180 The Sep-2012 SP-58 SP-120789 0181 The Sep-2012 SP-58 SP-120789 0180 The Sep-2012 The Sep-201		SP-56	SP-120366	0156	-	Flow description for SCC AS session establishment – CS+PS - single	11.3.0	11.4.0
Sep-2012 SP-57 SP-120576 0158 Correction on session establishment flow for RAVEL 11.4.0 11.5.0	June-	SP-56	SP-120366	0157	1	Flow description for SCC AS session CS+PS transfer — single charging	11.3.0	11.4.0
Sep-2012 SP-57 SP-120561 0163 -		SP-57	SP-120576	0158	1-		11.4.0	11.5.0
Sep-2012 SP-57 SP-120566 0164 1 Clarify fields under Service information used for IMS Charging 11.4.0 11.5.0				0159	-			11.5.0
Sep-2012 SP-57 SP-120569 0165 1 Add TRF CDR to Offline Charging 11.4.0 11.5.0 11.5.0 Sep-2012 SP-57 SP-120569 0167 1 Enhancement on flows for "OneChargingSession" option description 11.4.0 11.5.0 Sep-2012 SP-57 SP-120569 0168 1 Introduction EATF flow for "OneChargingSession" option description 11.4.0 11.5.0 Sep-2012 SP-57 SP-120569 0169 1 Update SIP AS CDR description for "OneChargingSession" option 11.4.0 11.5.0 Sep-2012 SP-57 SP-120569 0170 2 Correct flow for SCC AS session transfer PS to CS 11.4.0 11.5.0 Sep-2012 SP-57 SP-120569 0172 1 Flows for SRVCC Originating and Terminating sessions through ATCF 11.4.0 11.5.0 Sep-2012 SP-57 SP-120560 0174 2 Correction of calling party handling 11.4.0 11.5.0 Sep-2012 SP-57 SP-120560 0174 2 Correction of called-Party-Address AVP 11.4.0 11.5.0 Sep-2012 SP-57 SP-120560 0174 2 Correction of Called-Party-Address AVP 11.4.0 11.5.0 Sep-2012 SP-58 SP-120789 0179 1 Rel-11 CR 32.260 Flows for SRVCC session transfers through ATCF 11.5.0 11.6.0 Dic-2012 SP-58 SP-120793 0180 1 R11 CR 32260 Flows for SRVCC session transfers through ATCF 11.5.0 11.6.0 Dic-2012 SP-58 SP-120783 0186 2 R11 CR 32260 Correction on the charging description for ATCF 11.5.0 11.6.0 Dic-2012 SP-58 SP-120783 0180 2 R11 CR 32260 Correction on the charging at MRFC 11.5.0 11.6.0 Dic-2012 SP-58 SP-120783 0193 1 Rel-11 CR 32.260 Correction on the charging at MRFC 11.5.0 11.6.0 Dic-2012 SP-58 SP-120783 0193 1 Related ICID Corrections for SRVCC Charging at MRFC 11.5.0 11.6.0 SP-130054 0203 1 Related ICID Corrections for SRVCC Charging Correlation SP-130054 0204 1 Related ICID Corrections for SRVCC Charging Correlation SP-130054 0205 1 Correction for SRVCC Missing chapters in the content added, wrong style used in CDR Category field, colored text in CDR field				0163	-		11.4.0	11.5.0
Sep-2012 SP-57 SP-120569 0167 1					1			
Sep-2012 SP-57 SP-120569 0168 1 Introduction EATF flow for "OneChargingSession" option description 11.4.0 11.5.0					+			
Sep-2012 SP-57 SP-120569 0169 1								
Sep-2012 SP-57 SP-120566 0170 2 Correct flow for SCC AS session transfer PS to CS 11.4.0 11.5.0								
Sep-2012 SP-57 SP-120569 0172 1 Flows for SRVCC Originating and Terminating sessions through ATCF 11.4.0 11.5.0 Sep-2012 SP-57 SP-120566 0174 2 Correction of calling party handling 11.4.0 11.5.0 11.5.0 I1.5.0								
Sep-2012 SP-57 SP-120566 0174 2 Correction of calling party handling								
Sep-2012 SP-57 SP-120562 0177 Correction of Called-Party-Address AVP 11.4.0 11.5.0								
Dic-2012 SP-58 SP-120789 0179 1 Rel-11 CR 32.260 ICID Generation Alignment 11.5.0 11.6.0					-			
Dic-2012 SP-58 SP-120793 0180 1 R11 CR 32260 Flows for SRVCC session transfers through ATCF 11.5.0 11.6.0					1	Rel-11 CR 32.260 ICID Generation Alignment		
Dic-2012 SP-58 SP-120785 0186 2 R11 CR 32260 Emergency Indicator introduction in P-CSCF CDR 11.5.0 11.6.0	Dic-2012	SP-58	SP-120793	0180	1	· ·		
Dic-2012 SP-58 SP-120784 0192 1 Rel-11 CR 32.260 Correction on the charging at MRFC 11.5.0 11.6.0	Dic-2012	SP-58	SP-120793	0181	3	R11 CR 32260 Offline Charging description for ATCF	11.5.0	11.6.0
Dic-2012 SP-58 SP-120789 0193 2 Correction on charging for IMS transit functions 11.5.0 11.6.0					2		11.5.0	11.6.0
Mar 2013								11.6.0
SP-130054 0199 1 Related ICID Corrections for SRVCC Charging Correlation SP-130051 0202 1 Emergency Indicator introduction in S-CSCF and I-CSCF CDR SP-130054 0203 1 IMS User Charging when Roaming SP-130063 0204 1 Correction for Access Network Information in TRF CDR SP-130054 0205 1 Correction of GTP' usage with respect to CCF functionality Jun-2013 SP-60 SP-130279 0206 1 Remove RTTI from TRF and TF CDRs SP-130277 0207 2 Corrections for Network Provided Location Information Jun-2013 Editorial corrections (MCC): Missing chapters in the content added, wrong style used in CDR Category field, colored text in CDR field description removed, empty lines removed, blank lines between the chapters added and tables format adjusted Sep-2013 SP-61 SP-130443 0213 - Requested Party Address clarification SP-130438 0220 - Remove RTTI from ACR [Stop] and CCR [Terminate] Dec-2013 SP-62 SP-130678 0233 1 Correction for SRVCC Originating and Terminating Flows through ATCF 11.9.0 11.10.								
SP-130051 0202 1 Emergency Indicator introduction in S-CSCF and I-CSCF CDR SP-130054 0203 1 IMS User Charging when Roaming SP-130063 0204 1 Correction for Access Network Information in TRF CDR SP-130054 0205 1 Correction of GTP' usage with respect to CCF functionality Jun-2013 SP-60 SP-130279 0206 1 Remove RTTI from TRF and TF CDRs SP-130277 0207 2 Corrections for Network Provided Location Information Jun-2013 Editorial corrections (MCC): Missing chapters in the content added, wrong style used in CDR Category field, colored text in CDR field description removed, empty lines removed, blank lines between the chapters added and tables format adjusted Sep-2013 SP-61 SP-130443 0213 - Requested Party Address clarification SP-130438 0220 - Remove RTTI from ACR [Stop] and CCR [Terminate] Dec-2013 SP-62 SP-130678 0233 1 Correction for SRVCC Originating and Terminating Flows through ATCF 11.9.0 11.10.	Mar 2013	SP-59			_		11.6.0	11.7.0
SP-130054 0203 1 IMS User Charging when Roaming SP-130063 0204 1 Correction for Access Network Information in TRF CDR SP-130054 0205 1 Correction of GTP' usage with respect to CCF functionality					1			
SP-130063 0204 1 Correction for Access Network Information in TRF CDR SP-130054 0205 1 Correction of GTP' usage with respect to CCF functionality Jun-2013 SP-60 SP-130279 0206 1 Remove RTTI from TRF and TF CDRs SP-130277 0207 2 Corrections for Network Provided Location Information Jun-2013 Editorial corrections (MCC): Missing chapters in the content added, wrong style used in CDR Category field, colored text in CDR field description removed, empty lines removed, blank lines between the chapters added and tables format adjusted Sep-2013 SP-61 SP-130443 0213 - Requested Party Address clarification SP-130438 0220 - Remove RTTI from ACR [Stop] and CCR [Terminate] Dec-2013 SP-62 SP-130678 0233 1 Correction for SRVCC Originating and Terminating Flows through ATCF 11.9.0 11.10.					1			
SP-130054 0205 1 Correction of GTP' usage with respect to CCF functionality		•			-			
Jun-2013 SP-60 SP-130279 0206 1 Remove RTTI from TRF and TF CDRs SP-130277 0207 2 Corrections for Network Provided Location Information Jun-2013 Editorial corrections (MCC): Missing chapters in the content added, wrong style used in CDR Category field, colored text in CDR field description removed, empty lines removed, blank lines between the chapters added and tables format adjusted Sep-2013 SP-61 SP-130443 0213 - Requested Party Address clarification SP-130438 0220 - Remove RTTI from ACR [Stop] and CCR [Terminate] Dec-2013 SP-62 SP-130678 0233 1 Correction for SRVCC Originating and Terminating Flows through ATCF SP-130676 0238 - Correction for use of Destination-Host AVP in ACR								
Jun-2013 SP-00 SP-130277 0207 2 Corrections for Network Provided Location Information Jun-2013 Editorial corrections (MCC): Missing chapters in the content added, wrong style used in CDR Category field, colored text in CDR field description removed, empty lines removed, blank lines between the chapters added and tables format adjusted Sep-2013 SP-61 SP-130443 0213 - Requested Party Address clarification SP-130438 0220 - Remove RTTI from ACR [Stop] and CCR [Terminate] Dec-2013 SP-62 SP-130678 0233 1 Correction for SRVCC Originating and Terminating Flows through ATCF SP-130676 0238 - Correction for use of Destination-Host AVP in ACR		00.55			+		44	44.5.5
Jun-2013	Jun-2013	SP-60					11.7.0	11.8.0
wrong style used in CDR Category field, colored text in CDR field description removed, empty lines removed, blank lines between the chapters added and tables format adjusted Sep-2013 SP-61 SP-130443 0213 - Requested Party Address clarification 11.8.0 11.9.0 SP-130438 0220 - Remove RTTI from ACR [Stop] and CCR [Terminate] Dec-2013 SP-62 SP-130678 0233 1 Correction for SRVCC Originating and Terminating Flows through ATCF 11.9.0 11.10. SP-130676 0238 - Correction for use of Destination-Host AVP in ACR	Jun-2013					Editorial corrections (MCC): Missing chapters in the content added,	11.7.0	11.8.0
Chapters added and tables format adjusted								
Sep-2013 SP-61 SP-130443 0213 - Requested Party Address clarification 11.8.0 11.8.0 11.9.0 Dec-2013 SP-62 SP-130678 0233 1 Correction for SRVCC Originating and Terminating Flows through ATCF 11.9.0 11.10. SP-130676 0238 - Correction for use of Destination-Host AVP in ACR AVP in ACR								
SP-130438 0220 - Remove RTTI from ACR [Stop] and CCR [Terminate] Dec-2013 SP-62 SP-130678 0233 1 Correction for SRVCC Originating and Terminating Flows through ATCF 11.9.0 11.10. SP-130676 0238 - Correction for use of Destination-Host AVP in ACR	Son 2012	SD 61	SD 120442	0212	1		11 9 0	11 0 0
Dec-2013 SP-62 SP-130678 0233 1 Correction for SRVCC Originating and Terminating Flows through ATCF 11.9.0 11.10. SP-130676 0238 - Correction for use of Destination-Host AVP in ACR	Jep-2013	JF-01			-		11.0.0	11.5.0
SP-130676 0238 - Correction for use of Destination-Host AVP in ACR	Dec-2013	SP-62			1		11.9.0	11.10.0
					-			
		•			1	Correction for Route Header for IMS Interconnection Charging		
Mar-2014 SP-63 SP-140041 0242 - Correction for SIP Route header transmitted in TF CDR 11.10.0 11.11.	Mar-2014	SP-63			Ŀ	Correction for SIP Route header transmitted in TF CDR		
Jun-2014 SP-64 SP-140346 0245 3 Correction for SRVCC PS to CS transfer Flows through ATCF 11.11.0 11.12.				0245	3			
0247 3 Correction for SRVCC CS to PS transfer Flows through ATCF					3			
0251 1 correction of ATCF CDR					-			
0253 1 Correction for TADS indication in SIP AS CDR	<u> </u>			0253	1	Correction for TADS indication in SIP AS CDR		

		SP-140343	0255	1	Clarification on Transit IOI from AS in online and offline charging		
		SP-140346	0264	1	Clarification of OneChargingSession applicable for ATCF		
Sep 2014	SP-65	SP-140561	0275	-	Removal of duplicate Requested Action in IMS online charging	11.12.0	11.13.0
		SP-140568	0277	1	Correction on inconsistent defined parameter for NetLoc		
		SP-140561	0283	1	SDP general handling clarification		

History

	Document history							
V11.5.0	September 2012	Publication						
V11.6.0	January 2013	Publication						
V11.7.0	April 2013	Publication						
V11.8.0	July 2013	Publication						
V11.9.0	October 2013	Publication						
V11.10.0	January 2014	Publication						
V11.11.0	March 2014	Publication						
V11.12.0	July 2014	Publication						
V11.13.0	October 2014	Publication						