# ETSI TS 132 270 V10.0.1 (2011-10)



Digital cellular telecommunications system (Phase 2+); Universal Mobile Telecommunications System (UMTS); LTE; Telecommunication management; Charging management; Multimedia Messaging Service (MMS) charging (3GPP TS 32.270 version 10.0.1 Release 10)



Reference

RTS/TSGS-0532270vA01

Keywords GSM,LTE,UMTS

#### **ETSI**

#### 650 Route des Lucioles F-06921 Sophia Antipolis Cedex - FRANCE

Tel.: +33 4 92 94 42 00 Fax: +33 4 93 65 47 16

Siret N° 348 623 562 00017 - NAF 742 C Association à but non lucratif enregistrée à la Sous-Préfecture de Grasse (06) N° 7803/88

#### Important notice

Individual copies of the present document can be downloaded from: http://www.etsi.org

The present document may be made available in more than one electronic version or in print. In any case of existing or perceived difference in contents between such versions, the reference version is the Portable Document Format (PDF). In case of dispute, the reference shall be the printing on ETSI printers of the PDF version kept on a specific network drive within ETSI Secretariat.

Users of the present document should be aware that the document may be subject to revision or change of status. Information on the current status of this and other ETSI documents is available at http://portal.etsi.org/tb/status/status.asp

If you find errors in the present document, please send your comment to one of the following services: http://portal.etsi.org/chaircor/ETSI\_support.asp

#### Copyright Notification

No part may be reproduced except as authorized by written permission. The copyright and the foregoing restriction extend to reproduction in all media.

> © European Telecommunications Standards Institute 2011. All rights reserved.

DECT<sup>TM</sup>, PLUGTESTS<sup>TM</sup>, UMTS<sup>TM</sup> and the ETSI logo are Trade Marks of ETSI registered for the benefit of its Members. **3GPP**<sup>™</sup> and **LTE**<sup>™</sup> are Trade Marks of ETSI registered for the benefit of its Members and of the 3GPP Organizational Partners.

GSM® and the GSM logo are Trade Marks registered and owned by the GSM Association.

# Intellectual Property Rights

IPRs essential or potentially essential to the present document may have been declared to ETSI. The information pertaining to these essential IPRs, if any, is publicly available for **ETSI members and non-members**, and can be found in ETSI SR 000 314: "Intellectual Property Rights (IPRs); Essential, or potentially Essential, IPRs notified to ETSI in respect of ETSI standards", which is available from the ETSI Secretariat. Latest updates are available on the ETSI Web server (http://ipr.etsi.org).

Pursuant to the ETSI IPR Policy, no investigation, including IPR searches, has been carried out by ETSI. No guarantee can be given as to the existence of other IPRs not referenced in ETSI SR 000 314 (or the updates on the ETSI Web server) which are, or may be, or may become, essential to the present document.

# Foreword

This Technical Specification (TS) has been produced by ETSI 3rd Generation Partnership Project (3GPP).

The present document may refer to technical specifications or reports using their 3GPP identities, UMTS identities or GSM identities. These should be interpreted as being references to the corresponding ETSI deliverables.

The cross reference between GSM, UMTS, 3GPP and ETSI identities can be found under <u>http://webapp.etsi.org/key/queryform.asp</u>.

# Contents

| Intelle      | ntellectual Property Rights  |    |  |
|--------------|--|----|--|
| Forew        | Foreword   |    |  |
| Forew        | Foreword   |    |  |
| 1            | Scope  | 6  |  |
| 2            | References   | 6  |  |
| 3            | Definitions, symbols and abbreviations   | 7  |  |
| 3.1          | Definitions  | 7  |  |
| 3.2          | Symbols  | 10 |  |
| 3.3          | Abbreviations  | 10 |  |
| 4            | Architecture considerations  | 12 |  |
| 4.1          | High level MMS architecture  | 12 |  |
| 4.2          | MMS offline charging architecture  | 13 |  |
| 4.3          | MMS online charging architecture   | 13 |  |
| 5            | MMS charging principles and scenarios  | 14 |  |
| 5.1          | MMS charging principles  |    |  |
| 5.1.1        | Combined originator and recipient MMS relay server                                       |    |  |
| 5.1.2        | Distributed originator and recipient MMS relay server                                    |    |  |
| 5.1.3        | MMBox management   | 19 |  |
| 5.1.4        | VASP transactions  | 20 |  |
| 5.2          | MMS offline charging scenarios   |    |  |
| 5.2.1        | Basic principles   |    |  |
| 5.2.2        | Rf message flows   |    |  |
| 5.2.3        | CDR generation   |    |  |
| 5.2.3.1      | 8 1 7  |    |  |
| 5.2.3.2      | $\partial$   |    |  |
| 5.2.3.3      |  |    |  |
| 5.2.3.4      |  |    |  |
| 5.2.4        | Ga record transfer flows   |    |  |
| 5.2.5<br>5.3 | Bm CDR file transfer   |    |  |
| 5.5<br>5.3.1 | MMS Online charging scenarios<br>Basic principles  |    |  |
| 5.3.2        | Ro message flows   |    |  |
| 5.3.2.1      |  |    |  |
| 5.3.2.2      |  |    |  |
| 5.3.2.3      |  |    |  |
| 5.3.2.3      |  |    |  |
| 5.3.2.3      |  |    |  |
|              |  |    |  |
|              | Definition of charging information   |    |  |
| 6.1<br>6.1.1 | Data description for MMS offline charging<br>MMS records for originator MMS relay/server |    |  |
| 6.1.1.1      |  |    |  |
| 6.1.1.2      |  |    |  |
| 6.1.1.2      |  |    |  |
| 6.1.1.4      |  |    |  |
| 6.1.1.5      |  |    |  |
| 6.1.1.6      |  |    |  |
| 6.1.1.7      |  |    |  |
| 6.1.1.8      |  |    |  |
| 6.1.2        | MMS records for recipient MMS Relay/server   |    |  |
| 6.1.2.1      |  |    |  |
| 6.1.2.2      | <b>▲</b>   |    |  |
| 6.1.2.3      | Recipient MM1 Notification Response CDR (R1NRs-CDR)                                      | 40 |  |

| History  |   | 66 |  |
|----------|---|----|--|
| Annex B  | B (informative): Change history                             | 65 |  |
| Annex A  | A (informative): Bibliography                               |    |  |
| 6.3.4.2  | MMS charging information for charging events                | 63 |  |
| 6.3.4.1  | MMS charging information for CDRs                           |    |  |
| 6.3.4    | Formal MMS charging parameter description                   |    |  |
| 6.3.3    | Detailed Message Format for Online charging                 |    |  |
| 6.3.2    | Definition of the MMS charging Information62                |    |  |
| 6.3.1    | MMS charging information assignment for Service Information |    |  |
| 6.3      | MMS Charging specific parameters                            |    |  |
| 6.2.1.2  | Debit / Reserve Units Response Message                      |    |  |
| 6.2.1.1  | Debit / Reserve Units Request Message                       |    |  |
| 6.2.1    | Ro message contents   |    |  |
| 6.2      | Data description for MMS online charging                    |    |  |
| 6.1.5.11 | MM7 Extended Replace CDR (MM7ER-CDR)                        |    |  |
| 6.1.5.10 | MM7 Extended Cancel CDR (MM7EC-CDR)                         |    |  |
| 6.1.5.9  | MM7 Read reply report Response CDR (MM7RRs-CDR)             |    |  |
| 6.1.5.8  | MM7 Read reply report Request CDR (MM7RRq-CDR)              |    |  |
| 6.1.5.7  | MM7 Delivery Report Response CDR (MM7DRRs-CDR)              |    |  |
| 6.1.5.6  | MM7 Delivery Report Request CDR (MM7DRRq-CDR)               |    |  |
| 6.1.5.5  | MM7 Replace CDR (MM7R-CDR)                                  |    |  |
| 6.1.5.4  | MM7 Cancel CDR (MM7C-CDR)                                   |    |  |
| 6.1.5.3  | MM7 Deliver Response CDR (MM7DRs-CDR)                       |    |  |
| 6.1.5.2  | MM7 Deliver Request CDR (MM7DRq-CDR)                        |    |  |
| 6.1.5.1  | MM7 Submission CDR (MM7S-CDR)                               |    |  |
| 6.1.5    | MMS records for MMS VAS applications                        |    |  |
| 6.1.4.4  | MMBox MM1 Delete CDR (Bx1D-CDR)                             |    |  |
| 6.1.4.3  | MMBox MM1 Upload CDR (Bx1U-CDR)                             |    |  |
| 6.1.4.2  | MMBox MM1 View CDR (Bx1V-CDR)                               |    |  |
| 6.1.4.1  | MMBox MM1 Store CDR (Bx1S-CDR)                              |    |  |
| 6.1.4    | Service records for MMS Relay/Server supporting MMBoxes     |    |  |
| 6.1.3.1  | Forwarding CDR (F-CDR)                                      |    |  |
| 6.1.3    | MMS records for forwarding MMS Relay/Server                 |    |  |
| 6.1.2.12 | Recipient MM Deletion CDR (RMD-CDR)                         |    |  |
| 6.1.2.11 | Recipient MM1 Cancellation CDR (R1C-CDR)                    |    |  |
| 6.1.2.10 | Recipient MM4 Read reply report Response CDR (R4RRs-CDR)    |    |  |
| 6.1.2.9  | Recipient MM4 Read reply report Request CDR (R4RRq-CDR)     |    |  |
| 6.1.2.8  | Recipient MM1 Read reply Recipient CDR (R1RR-CDR)           |    |  |
| 6.1.2.7  | Recipient MM4 Delivery report Response CDR (R4DRs-CDR)      |    |  |
| 6.1.2.6  | Recipient MM4 Delivery report Request CDR (R4DRq-CDR)       |    |  |
| 6.1.2.5  | Recipient MM1 Acknowledgement CDR (R1A-CDR)                 |    |  |
| 6.1.2.4  | Recipient MM1 Retrieve CDR (R1Rt-CDR)                       | 41 |  |

# Foreword

This Technical Specification has been produced by the 3<sup>rd</sup> Generation Partnership Project (3GPP).

The contents of the present document are subject to continuing work within the TSG and may change following formal TSG approval. Should the TSG modify the contents of the present document, it will be re-released by the TSG with an identifying change of release date and an increase in version number as follows:

Version x.y.z

where:

- x the first digit:
  - 1 presented to TSG for information;
  - 2 presented to TSG for approval;
  - 3 or greater indicates TSG approved document under change control.
- y the second digit is incremented for all changes of substance, i.e. technical enhancements, corrections, updates, etc.
- z the third digit is incremented when editorial only changes have been incorporated in the document.

# 1 Scope

The present document is part of a series of documents that specify charging functionality and charging management in GSM/UMTS networks. The GSM/UMTS core network charging architecture and principles are specified in document TS 32.240 [1], which provides an umbrella for other charging management documents that specify:

- the content of the CDRs per domain and subsystem (offline charging);
- the content of real-time charging messages per domain / subsystem (online charging);
- the functionality of online and offline charging for those domains and subsystems;
- the interfaces that are used in the charging framework to transfer the charging information (i.e. CDRs or charging events).

The complete document structure for these TSs is defined in TS 32.240 [1].

The present document specifies the offline and online charging description for MMS charging, based on the functional stage 2 descriptions of the MMS in TS 23.140 [201]. This charging description includes the offline and online charging architecture and scenarios specific to the MMS, as well as the mapping of the common 3GPP charging architecture specified in TS 32.240 [1] onto MMS. It further specifies the structure and content of the CDRs for offline charging, and the charging events for online charging. The present document is related to other 3GPP charging TSs as follows:

- The common 3GPP charging architecture is specified in TS 32.240 [1];
- The parameters, abstract syntax and encoding rules for these CDR types are specified in TS 32.298 [51].
- A transaction based mechanism for the transfer of CDRs within the network is specified in TS 32.295 [54].
- The file based mechanism used to transfer the CDRs from the network to the operator's billing domain (e.g. the billing system or a mediation device) is specified in TS 32.297 [52].
- The 3GPP Diameter application that is used for MMS online charging is specified in TS 32.299 [50].

All terms, definitions and abbreviations used in the present document, that are common across 3GPP TSs, are defined in the 3GPP Vocabulary, TR 21.905 [100]. Those that are common across charging management in GSM/UMTS domains, services or subsystems are provided in the umbrella document TS 32.240 [1] and are copied into clause 3 of the present document for ease of reading. Finally, those items that are specific to the present document are defined exclusively in the present document.

Furthermore, requirements that govern the charging work are specified in 3GPP TS 22.115 [102].

# 2 References

The following documents contain provisions, which through reference in this text, constitute provisions of the present document.

- References are either specific (identified by date of publication, edition number, version number, etc.) or non-specific.
- For a specific reference, subsequent revisions do not apply.
- For a non-specific reference, the latest version applies. In the case of a reference to a 3GPP document (including a GSM document), a non-specific reference implicitly refers to the latest version of that document *in the same Release as the present document*.
- [1] 3GPP TS 32.240: "Telecommunication management; Charging management; Charging Architecture and Principles".
- [2]-[9] Void.

| [10]        | 3GPP TS 32.250: "Telecommunication management; Charging management; Circuit Switched (CS) domain charging".                    |
|-------------|--|
| [11]-[33]   | Void.  |
| [34]        | 3GPP TS 32.274: "Telecommunication management; Charging management; Short Message Service (SMS) charging".                     |
| [35]-[49]   | Void.  |
| [50]        | 3GPP TS 32.299: "Telecommunication management; Charging management; Diameter charging application".                            |
| [51]        | 3GPP TS 32.298: "Telecommunication management; Charging management; Charging Data Record (CDR) parameter description".         |
| [52]        | 3GPP TS 32.297: "Telecommunication management; Charging management; Charging Data Records (CDR) file format and transfer".     |
| [53]        | 3GPP TS 32.296: "Telecommunication management; Charging management; Online Charging System (OCS) applications and interfaces". |
| [54]        | 3GPP TS 32.295: "Telecommunication management; Charging management; Charging Data Record (CDR) transfer".                      |
| [55]-[99]   | Void.  |
| [100]       | 3GPP TR 21.905: "Vocabulary for 3GPP Specifications".  |
| [101]-[199] | Void.  |
| [200]       | 3GPP TS 22.140: "Service aspects; Stage 1; Multimedia Messaging Service".  |
| [201]       | 3GPP TS 23.140: "Multimedia Messaging Service (MMS); Functional description; Stage 2".   |
| [202]-[299] | Void.  |
| [300]-[399] | Void.  |
| [400]       | Void.  |
| [401]       | IETF RFC 3588 (2003): "Diameter Base Protocol"   |
| [402]       | IETF RFC 4006: "Diameter Credit Control Application".  |

# 3 Definitions, symbols and abbreviations

# 3.1 Definitions

For the purposes of the present document, the following terms and definitions given in 3GPP TR 21.905 [50], 3GPP TS 32.240 [1] and 3GPP TS 22.140 [200] and the following apply:

accounting: process of apportioning charges between the Home Environment, Serving Network and Subscriber.

**application data:** Information / data specific to an application other than the MMS User Agent / VASP which is intended to be transported without alteration by using MMS. Application Data may be of any content type and format.

billing: function whereby CDRs generated by the charging function(s) are transformed into bills requiring payment.

**Billing Domain:** part of the operator network, which is outside the telecommunications network, that receives and processes CDR files from the network charging functions. It includes functions that can provide billing mediation and billing or other (e.g. statistical) end applications. It is only applicable to offline charging (see "Online Charging System" for equivalent functionality in online charging).

**CDR field categories:** the CDR fields are defined in the present document. They are divided into the following categories:

- Mandatory (M): field that shall always be present in the CDR.
- Conditional (C): field that shall be present in a CDR if certain conditions are met.
- Operator Provisionable: Mandatory  $(O_M)$ : A field that operators have provisioned to always be included in the CDR.
- Operator Provisionable: Conditional (**O**<sub>C</sub>): A field that operators have provisioned to be included in the CDR if certain conditions are met.

chargeable event: activity utilizing telecommunications network resources and related services for:

- user to user communication (e.g. a single call, a data communication session or a short message); or
- user to network communication (e.g. service profile administration); or
- inter-network communication (e.g. transferring calls, signalling, or short messages); or
- mobility (e.g. roaming or inter-system handover); and
- that the network operator may want to charge for.

As a minimum, a chargeable event characterises the resource / service usage and indicates the identity of the involved end user(s).

**charged party:** user involved in a chargeable event who has to pay parts or the whole charges of the chargeable event, or a third party paying the charges caused by one or all users involved in the chargeable event, or a network operator.

**charging:** a function within the telecommunications network and the associated OCS/BD components whereby information related to a chargeable event is collected, formatted, transferred and evaluated in order to make it possible to determine usage for which the charged party may be billed.

**Charging Data Record (CDR):** a formatted collection of information about a chargeable event (e.g. time of call set-up, duration of the call, amount of data transferred, etc) for use in billing and accounting. For each party to be charged for parts of or all charges of a chargeable event a separate CDR shall be generated, i.e. more than one CDR may be generated for a single chargeable event, e.g. because of its long duration, or because more than one charged party is to be charged.

**charging event:** a set of charging information forwarded by the CTF towards the CDF (offline charging) or towards the OCS (online charging). Each charging event matches exactly one chargeable event.

charging function: entity inside the network domain, subsystem or service that is involved in charging for that domain, subsystem or service.

circuit switched domain: domain within GSM / UMTS in which information is transferred in circuit switched mode.

#### credit control:

#### Editor's note: FFS.

**delivery report:** feedback information provided to an originator MMS User Agent by an MMS Relay/Server about the status of the delivery of an MM.

domain: part of a communication network that provides network resources using a certain bearer technology.

**forwarded MM:** MM originally sent from a sender to an intended recipient which is then forwarded to other recipient(s) and to which a delivery report and/or read-reply report may refer and which may be subject to further forwarding.

**forwarding MMS user agent**: MMS user agent that is the intended recipient of an MM and that requests forwarding of the MM for delivery to other recipient(s) without having to first download the MM.

**Fully Qualified Partial CDR (FQPC):** partial CDR that contains a complete set of the fields specified in the present document. This includes all the mandatory and conditional fields as well as those fields that the PLMN operator has provisioned to be included in the CDR. The first Partial CDR shall be a Fully qualified Partial CDR.

message ID: unique identifier for an MM.

**middle tier (charging) TS:** used for the 3GPP charging TSs that specify the domain / subsystem / service specific, online and offline, charging functionality. These are all the TSs in the numbering range from 3GPP TS 32.250 to 3GPP TS 32.279, e.g. 3GPP TS 32.250 [10] for the CS domain, or 3GPP TS 32.270 [30] for the MMS service. Currently, there is only one "tier 1" TS in 3GPP, which is TS 32.240 [1] that specifies the charging architecture and principles. Finally, there are a number of top tier TSs in the 32.29x numbering range ([50] ff) that specify common charging aspects such as parameter definitions, encoding rules, the common billing domain interface or common charging applications.

MMSE: collection of MMS-specific elements under the control of a single administration.

**MMS Relay/Server:** MMS-specific network entity/application that is under the control of an MMS service provider. An MMS relay/server transfers messages, provides operations of the MMS that are specific to or required by the mobile environment and provides (temporary and/or persistent) storage services to the MMS.

**MMS user agent:** application residing on a user equipment, a mobile station or an external device that performs MMS-specific operations on a user's behalf and/or on another application's behalf. An MMS user agent is not considered part of an MMSE.

**near real-time:** near real-time charging and billing information is to be generated, processed, and transported to a desired conclusion in less than 1 minute.

offline charging: charging mechanism where charging information does not affect, in real-time, the service rendered.

**online charging:** charging mechanism where charging information can affect, in real-time, the service rendered and therefore a direct interaction of the charging mechanism with bearer/session/service control is required.

#### **Online Charging System:**

#### Editor's note: FFS.

**original MM:** (initial) MM sent from a sender to a recipient and to which a delivery report and/or a read-reply report and/or a reply-MM may refer and/or which may be subject to being forwarded.

originator MMS user agent: an MMS user agent associated with the sender of an MM.

**packet switched domain:** domain within GSM / UMTS in which data is transferred in packet switched mode. Corresponds to the term "GPRS".

**partial CDR:** CDR that provides information on part of a subscriber session. A long session may be covered by several partial CDRs. Two formats are considered for Partial CDRs. One that contains all of the specified fields (FQPC); the second has a reduced format (RPC).

**read-reply report:** feedback information to an originator MMS user agent by a recipient MMS User Agent about the status of handling/rendering of an original MM in a recipient MMS user agent.

**real-time:** real-time charging and billing information is to be generated, processed, and transported to a desired conclusion in less than 1 second.

recipient MMS user agent: MMS user agent associated with the recipient of an MM.

**reply-MM:** in case of reply-charging the first reply accepted by the recipient MMS Relay/Server (after checking the reply charging limitations, such as the latest time of submission) is called a reply-MM.

settlement: payment of amounts resulting from the accounting process.

**subscriber:** a subscriber is an entity (associated with one or more users) that is engaged in a Subscription with a service provider. The subscriber is allowed to subscribe and unsubscribe services, to register a user or a list of users authorised to enjoy these services, and also to set the limits relative to the use that associated users make of these services.

**user:** an entity, not part of the 3GPP System, that uses network resources by means of a subscription. The user may or may not be identical to the subscriber holding that subscription.

**User Equipment (UE):** a device allowing a user access to network services. For the purpose of 3GPP specifications the interface between the UE and the network is the radio interface. A User Equipment can be subdivided into a number of domains, the domains being separated by reference points. Currently defined domains are the USIM and ME Domains.

The ME Domain can further be subdivided into several components showing the connectivity between multiple functional groups. These groups can be implemented in one or more hardware devices. An example of such a connectivity is the TE - MT interface. Further, an occurrence of a User Equipment is an MS for GSM as defined in GSM TS 04.02.

# 3.2 Symbols

For the purposes of the present document, the following symbols apply:

| Ci   | Charging Trigger in combined MMS Relay/Server.   |
|------|--|
| Bm   | Reference point for the CDR file transfer from the MMS CGF to the BD.                                      |
| Mi   | Charging Trigger in MMS Relay/Server for MMBox Management.   |
| MM1  | The reference point between the MMS User Agent and the MMS Relay/Server.                                   |
| MM2  | The reference point between the MMS Relay and the MMS Server.  |
| MM3  | The reference point between the MMS Relay/Server and external (legacy) messaging systems.                  |
| MM4  | The reference point between the MMS Relay/Server and another MMS Relay/Server that is within another MMSE. |
| MM5  | The reference point between the MMS Relay/Server and the Home Location Register (HLR).                     |
| MM6  | The reference point between the MMS Relay/Server and the MMS User Databases.                               |
| MM7  | The reference point between the MMS Relay/Server and MMS VAS Applications.                                 |
| MM8  | The reference point between the MMS Relay/Server and the post-processing system.                           |
| MM9  | The reference point between the MMS Relay/Server and the online charging system.                           |
| MM10 | The reference point between the MMS Relay/Server and a Messaging Service Control Function (MSCF).          |
| Oi   | Charging Trigger in Originator MMS Relay/Server.   |
| Ri   | Charging Trigger in Recipient MMS Relay/Server.  |

# 3.3 Abbreviations

For the purposes of the present document, the abbreviations defined in 3GPP TR 21.905 [50], 3GPP TS 23.140 [201], 3GPP TS 32.240 [1] and the following apply:

| 3 <sup>rd</sup> Generation  |
|---|
| 3 <sup>rd</sup> Generation Partnership Project                                    |
| Attribute Value Pair  |
| Billing Domain  |
| Credit Control Answer   |
| Credit Control Request  |
| Charging Data Function  |
| Charging Data Record  |
| Charging Gateway Function   |
| Circuit Switched  |
| Charging Trigger Function   |
| Diameter Credit Control Application   |
| Event Based Charging Function   |
| Event Charging with Unit Reservation  |
| File Transfer, Access and Management  |
| General Packet Radio Service  |
| Global System for Mobile communication  |
| Home Location Register  |
| Immediate Event Charging  |
| Internet Engineering Task Force   |
| IP Multimedia Subsystem   |
| International Mobile Subscriber Identity  |
| Internet Protocol   |
| International Telecommunication Union - Telecommunications standardization sector |
| LoCation Service  |
| Mobile Country Code (part of IMSI)  |
| Mobile Equipment  |
| Multipurpose Internet Mail Extensions   |
| Multimedia Message  |
|   |

#### 3GPP TS 32.270 version 10.0.1 Release 10

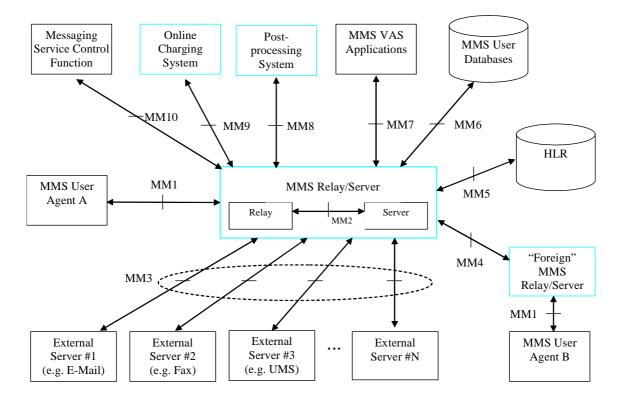
11

| MMS    | Multimedia Messaging Service                      |
|--------|---|
| MMSE   | Multimedia Messaging Service Element              |
| MMSNA  | Multimedia Messaging Service Network Architecture |
| MMSO   | Multimedia Messaging Service Originator           |
| MMSR   | Multimedia Messaging Service Recipient            |
| MMSR/S | Multimedia Messaging Relay/Server                 |
| MNC    | Mobile Network Code (part of IMSI)                |
| MO     | Mobile Originated                                 |
| MS     | Mobile Station                                    |
| MSCF   | Messaging Service Control Function                |
| MT     | Mobile Terminated                                 |
| NE     | Network Element                                   |
| OCS    | Online Charging System                            |
| PLMN   | Public Land Mobile Network                        |
| PS     | Packet-Switched                                   |
| RPC    | Reduced Partial CDR                               |
| SCCP   | Signalling Connection Control Part                |
| TR     | Technical Report                                  |
| TS     | Technical Specification                           |
| UA     | User Agent  |
| UE     | User Equipment                                    |
| UMTS   | Universal Mobile Telecommunications System        |
| USIM   | User Service Identity Module                      |
| VAS    | Value Added Service                               |
| VASP   | Value Added Service Provider                      |
|        |   |

# 4 Architecture considerations

# 4.1 High level MMS architecture

Figure 4.1 depicts the MMS reference architecture, as described in 3GPP TS 23.140 [201].



#### Figure 4.1: MMS reference architecture

As can be seen in figure 4.1, the following MMS elements are relevant for charging:

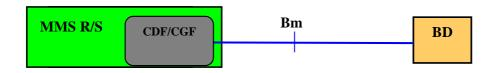
- MMS Relay/Server,
- "Foreign" MMS Relay/Server

# 4.2 MMS offline charging architecture

As described in TS 32.240 [1], the CTF (an integrated component in each charging relevant NE) generates charging events and forwards them to the CDF. The CDF, in turn, generates CDRs which are then transferred to the CGF. Finally, the CGF creates CDR files and forwards them to the Billing Domain.

In MMS, all charging functions (CTF, CDF and CGF) reside within the MMS R/S. I.e. the MMS R/S is connected directly to the Billing Domain via the Bm interface. Bm is the MMS specific variant of the common Bx interface and is functionally equivalent to MM8. This architecture implies that there exists no separate CDF and CGF for MMS, i.e. no corresponding open interfaces between any such functions, within the 3GPP standards.

Figure 4.2 depicts the mapping of the 3GPP common charging architecture, as laid down in 3GPP TS 32.240 [1], onto the MMS.



#### Figure 4.2 MMS offline charging architecture

In addition to the standard approach depicted in figure 4.2, vendors may choose to implement separate CDF and CGF for MMS. In that case, the interfaces between these functions should comply with the definition of the Rf and Ga interfaces (3GPP TS 32.299 [50] and 3GPP TS 32.295 [54], respectively) as much as possible.

# 4.3 MMS online charging architecture

MMS online charging is based on MMS R/S functionality that is further specified in the present document. For online charging, the MMS R/S utilises the Ro interface and application towards the OCS as specified in TS 32.299 [50]. The Ro reference point covers all online charging functionality required for MMS, i.e. it is functionally equivalent to the MM9 reference point.

The MMS online charging architecture is depicted in figure 4.3.





Details on the interfaces and functions can be found in TS 32.240 [1] for the general architecture components, TS 32.296 [53] for the OCS, and 32.299 [50] for the Ro application.

# 5 MMS charging principles and scenarios

# 5.1 MMS charging principles

The MMS Relay/Server collects charging information for each MM transaction that crosses the relevant reference points defined in 3GPP TS 22.140 [200]. The chargeable events that trigger the collection of charging information on the applicable reference points are identical for MMS offline and online charging and are specified below. The use of the events to generate CDRs (offline charging) or credit control requests (online charging) are described in clause 5.2 for offline charging and in clause 5.3 for online charging, respectively.

In line with the requirements laid down in TS 22.140 [200] and TS 23.140 [201] the MMS R/S collects charging information such as:

- the destination and source addresses applied for an MM ;
- identification of the MMS R/S(s) involved in the MM transaction;
- the amount and type of user data transmitted in MO and MT directions for the transfer of MM, i.e. the size of the MM and its components;
- storage duration, i.e. the time interval when a MM is saved on a non-volatile memory media;
- identification of the bearer resources used for the transport of the MM, i.e. the identity of the network and the network nodes;
- in scenarios involving a VASP, the charging information describes the identification of the VASP and the amount of user data sent and received between the MMS R/S and the VASP.
- in scenarios involving the MSCF, additional information supplied by the MSCF.

The information listed above is captured for use cases in relation to:

- MM submission;
- MM retrieval:
- MM forwarding;
- transactions involving the MMbox;
- transactions involving a VASP.

Refer to TS 23.140 [201] for further details on the above MM transactions.

The following scenarios can be distinguished in MMS charging:

- Combined originator and recipient MMS relay server. This scenario covers the case where the Originator MMS R/S and the Recipient MMS R/S are identical, which implies that that particular MMS R/S handles both MM submission and MM retrieval.
- Distributed originator and recipient MMS relay server. This scenario covers the case of the Originator MMS R/S and the Recipient MMS R/S being two different entities, where the Originator MMS R/S handles MM submission and the Recipient MMS R/S handles MM retrieval.
- MMBox management. MMBox is a logical entity of the MMS R/S that allow to support the persistent network-based storage of the MMs. This feature is an extension of the MM1 interface that enables a MMS User Agent to store, retrieve and delete incoming and submitted MMs.
- VASP transactions. MMS VAS Application offers value added services to the MMS Users. The MMS VASP are able to interact with the MMS R/S via the MM7 interface using transactions similar to those of the MM1 interface i.e. submission, reception, delivery-report, read-reply report, etc.

These scenarios all pertain to atomic actions related to MMs, e.g. submission, retrieval, storage, deletion, etc., implying that MMS only uses event based charging, as specified in TS 32.240 [1] (i.e. session based charging is not applicable for MMS). The following subclauses further describe the above scenarios and illustrate the conditions for the various types of chargeable events based on MMs crossing the reference points identified in TS 23.140 [201] (MM1, MM4 and MM7). The labels in the message flows identify the chargeable events in relation to the particular reference point.

# 5.1.1 Combined originator and recipient MMS relay server

This scenario covers the case where the Originator MMS R/S and the Recipient MMS R/S are identical, which implies that that particular MMS R/S handles both MM submission and MM retrieval.

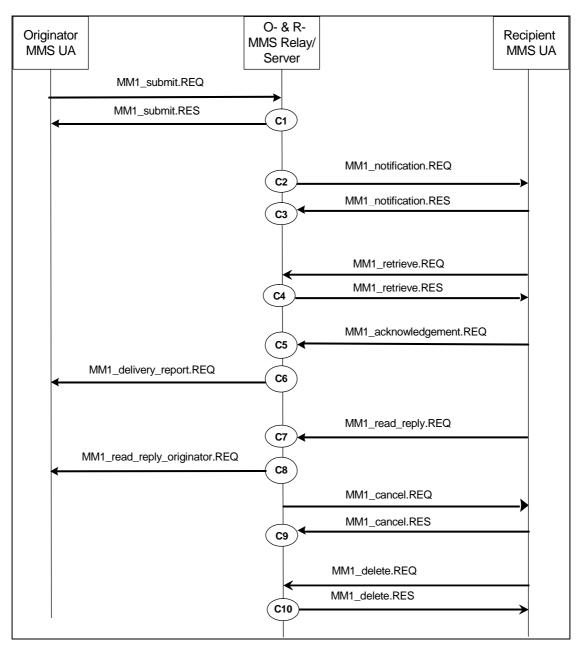


Figure 5.1.1: Chargeable event overview for combined case

| Trigger point  | Trigger name                            |
|--|---|
| C1   | Originator MM1 Submission               |
| C2   | Recipient MM1 Notification Request      |
| C3   | Recipient MM1 Notification Response     |
| C4   | Recipient MM1 Retrieval                 |
| C5   | Recipient MM1 Acknowledgement           |
| C6   | Originator MM1 Delivery report          |
| C7   | Recipient MM1 Read reply Recipient      |
| C8   | Originator MM4 Read reply originator    |
| C9   | Recipient MM1 Cancellation (see note 2) |
| C10  | Recipient MM1 Deletion                  |
| Any time between   | Originator MM Deletion                  |
| C1 to C8   |   |
| NOTE 1: Chargeable events for MM submission, retrieval and cancellation are triggered by the MMS R/S responding to |   |
| MM1_submit.REQ and MM1_retrieve.REQ, rather than upon receiving those requests and receiving a                     |   |
| response to MM1_Cancel.RES rather than upon submitting this request  |   |
| NOTE 2: MM1 Cancellation is triggered by receiving an MM7_extended_cancel.REQ.                                     |   |

Table 5.1.1: Trigger point overview for combined MMS Relay/Server

# 5.1.2 Distributed originator and recipient MMS relay server

This scenario covers the case of the Originator MMS R/S and the Recipient MMS R/S being two different entities, where the Originator MMS R/S handles MM submission and the Recipient MMS R/S handles MM retrieval.

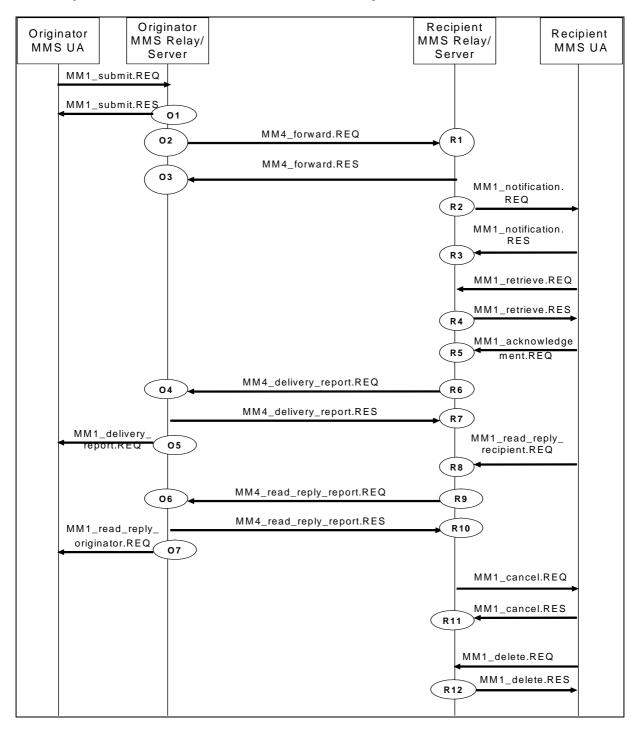


Figure 5.1.2: Chargeable event overview for distributed case

| Trigger point  | Trigger name  |
|--|---|
| 01   | Originator MM1 Submission   |
| 02   | Originator MM4 Forward Request  |
| O3   | Originator MM4 Forward Response   |
| O4   | Originator MM4 Delivery report  |
| O5   | Originator MM1 Delivery report  |
| O6   | Originator MM4 Read reply report  |
| 07   | Originator MM1 Read reply originator  |
| Any time between O1 O7                                   | Originator MM Deletion  |
| NOTE: Chargeable events for MM than upon receiving those | submission are triggered by the MMS R/S responding to MM1_submit.REQ, rather requests |

Table 5.1.2.1 : Trigger type overview for the Originator MMS Relay/Server

## Table 5.1.2.2: Trigger type overview for the Recipient MMS Relay/Server

| Trigger point  | Trigger name   |
|--|--|
| R1   | Recipient MM4 Forward                                      |
| R2   | Recipient MM1 Notification Request                         |
| R3   | Recipient MM1 Notification Response                        |
| R4   | Recipient MM1 Retrieval                                    |
| R5   | Recipient MM1 Acknowledgement                              |
| R6   | Recipient MM4 Delivery report Request                      |
| R7   | Recipient MM4 Delivery report Response                     |
| R8   | Recipient MM1 Read reply Recipient                         |
| R9   | Recipient MM4 Read reply report Request                    |
| R10  | Recipient MM4 Read reply report Response                   |
| R11  | Recipient MM1 Cancellation (see note 2)                    |
| R12  | Recipient MM1 Deletion                                     |
| Anytime after R2   | Recipient MM Deletion                                      |
| NOTE 1: Chargeable events for MM retrieval a   | nd cancellation are triggered by the MMS R/S responding to |
| MM1_retrieve.REQ, rather than upon receiving those requests and receiving a response to MM1_Cancel.RES |  |
| rather than upon submitting this request   |  |
| NOTE 2: MM1 Cancellation is triggered by receiving an MM7_extended_cancel.REQ.                         |  |

# 5.1.3 MMBox management

MMBox is a logical entity of the MMS R/S that allows to support the persistent network-based storage of the MMs. This feature is an extension of the MM1 interface that enables the MMS User Agent to store, retrieve and delete incoming and submitted MMs. For further detailed description of "Persistent Network-Based Storage" see TS 23.140 [201].

This scenario, as depicted in figure 5.1.3, covers the MM transactions related to MMBox usage and the associated chargeable events in the affected MMS R/S.

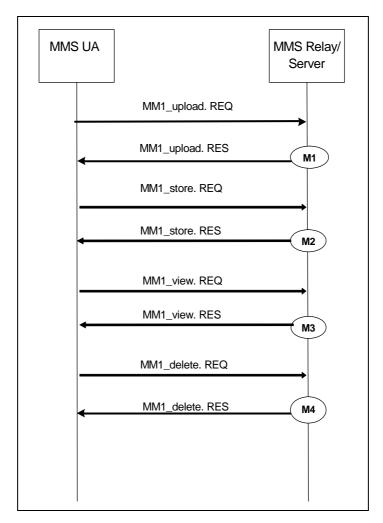


Figure 5.1.3 : Chargeable event overview for MMBox management

| Trigger point  | Trigger name  |
|--|---|
| M1   | MMBox MM1 Upload  |
| M2   | MMBox MM1 Store   |
| M3   | MMBox MM1 View  |
| M4   | MMBox MM1 Delete  |
| NOTE: Chargeable events for MM Upload requests, rather than upon receivi | d, Store, View and Delete are triggered by the MMS R/S responding to these ng them. |

# 5.1.4 VASP transactions

MMS VAS Application offers value added services to the MMS Users. The MMS VASP are able to interact with the MMS R/S via the MM7 reference point using transactions similar to those of the MM1 interface i.e. submission, reception, delivery-report, read-reply report, etc.

The VASP may provide service codes that contain billing information which may be transferred to the MMS Relay/Server and passed directly to the billing system without intervention. In addition, the VASP may provide an indication to the MMS Relay/Server which party is expected to be charged for an MM submitted by the VASP, e.g. the sending, receiving, both parties or neither.

This scenario, as depicted in figure 5.1.4, covers the VASP related MM transactions and the associated chargeable events in the affected MMS R/S.

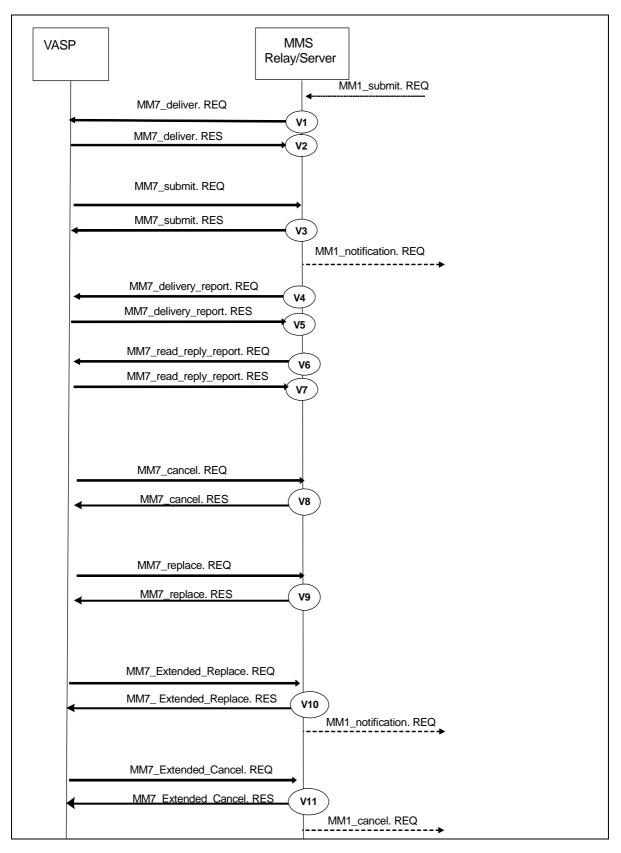


Figure 5.1.4 : Chargeable event overview for VASP transactions

| Trigger point   | Trigger name                   |
|---|--------------------------------|
| V1  | MM7 Deliver Request            |
| V2  | MM7 Deliver Response           |
| V3  | MM7 Submission                 |
| V4  | MM7 Delivery report Request    |
| V5  | MM7 Delivery report Response   |
| V6  | MM7 Read reply report Request  |
| V7  | MM7 Read reply report Response |
| V8  | MM7 Replacement                |
| V9  | MM7 Cancellation               |
| V10   | MM7 Extended Replacement       |
| V11   | MM7 Extended Cancellation      |
| NOTE: Chargeable events for MM7 submission, replacement and cancellation are triggered by the MMS R/S |                                |
| responding to these requests, rather than upon receiving them.  |                                |

Table 5.1.4 : Trigger type overview for VASP transactions

# 5.2 MMS offline charging scenarios

## 5.2.1 Basic principles

MMS offline charging implies the generation of CDRs of various types by the involved MMS R/S(s). As explained in clause 5.1, only event based charging applies to MMS, i.e. there is no use of session based charging in the MMS R/S. In line with the principles for event based charging laid down in TS 32.240 [1], the relationship between chargeable events and charging events is 1:1, and the relationship between charging events and CDRs is also 1:1.

The chargeable event triggers are defined in clause 5.1.1 - 5.1.4 above and are identified by the labels within the figures 5.1. - 5.4 (message flows) in relation to the particular MMS reference point. As can be seen from these figures, the chargeable events relate to transactions at the MM1, MM4 and MM7 reference points.

An open Rf or Ga interface is not specified for MMS in the 3GPP standards, hence no charging events (Rf message flows) are specified in clause 5.2.2. In clause 5.2.3 below, CDR generation is described in relation to the chargeable event triggers specified in clause 5.1, given that there is a 1:1 relation all the way from chargeable event to CDR type as explained in the first paragraph above. However, due to the absence of a standard Ga interface for MMS, from the 3GPP standards perspective these CDRs are only visible in CDR files crossing the Bm interface.

# 5.2.2 Rf message flows

Not applicable, as the separation of the CTF and CDF is not in the scope of the MMS charging standards. Refer to clause 4.2 for further information.

Note: Vendors may nevertheless implement a separate CTF and CDF for MMS charging. In this case, it is recommended that the approach chosen conforms to the principles and protocol applications specified in TS 32.299 [50].

# 5.2.3 CDR generation

For MMS, the Ga interface is not applicable, as the separation of the CDF and CGF is not in the scope of the MMS charging standards. I.e. the following CDR types are visible only in the CDR files transferred from the MMS R/S embedded CGF to the BD via the Bm interface.

Note: If vendors choose to implement the Ga interface for MMS, then it is recommended that the approach chosen conforms with the CDRs specified in this section and the Ga protocol conventions laid down in TS 32.295 [54].

#### 5.2.3.1 Combined originator and recipient MMS relay server case

The chargeable events for the case of a combined originator and recipient MMS R/S are depicted in figure 5.1.1 and further listed in table 5.1.1. Due to the fact that only event based charging applies to MMS (cf. clause 5.2.1), these chargeable events translate 1:1 into the CDR types listed in table 5.2.3.1 below.

The first row in table 5.2.3.1 refers to the trigger labels in figure/table 5.1.1. The second row identifies the associated CDR type. The content of these CDR types is specified in clause 6.

| Record<br>trigger | C1  | C2    | C3    | C4   | C5  | C6  | C7   | C8  | C9  | C10 | Any time between<br>C1 C8 |
|-------------------|-----|-------|-------|------|-----|-----|------|-----|-----|-----|---------------------------|
| Record<br>type    | 01S | R1NRq | R1NRs | R1Rt | R1A | 01D | R1RR | O1R | R1C | RMD | OMD                       |

#### 5.2.3.2 Distributed originator and recipient MMS relay server case

The chargeable events for the case of distributed originator and recipient MMS R/Ss are depicted in figures 5.1.2.1/2 and further listed in table 5.1.2. Due to the fact that only event based charging applies to MMS (cf. clause 5.2.1), these chargeable events translate 1:1 into the CDR types listed in tables 5.2.3.2.1/2 below.

The first row in the tables refers to the trigger labels in figure/table 5.1.2. The second row identifies the associated CDR type. The content of these CDR types is specified in clause 6.

#### Table 5.2.3.2.1 : Record type overview for the Originator MMS Relay/Server

| Record<br>Trigger | 01  | 02    | 03    | 04  | O5  | <b>O</b> 6 | 07  | Any time between<br>O1 O7 |
|-------------------|-----|-------|-------|-----|-----|------------|-----|---------------------------|
| Record Type       | 01S | O4FRq | O4FRs | O4D | O1D | O4R        | O1R | OMD                       |

#### Table 5.2.3.2.2 : Record type overview for the Recipient MMS Relay/Server

| Record trigger | R1  | R2    | R3    | R4   | R5  |
|----------------|-----|-------|-------|------|-----|
| Record type    | R4F | R1NRq | R1NRs | R1Rt | R1A |

#### Table 5.2.3.2.2 (cont'd) : Record type overview for the Recipient MMS Relay/Server

| Record trigger | R6    | R7    | R8   | R9    | R10   | R11 | R12 | Anytime after R2 |
|----------------|-------|-------|------|-------|-------|-----|-----|------------------|
| Record type    | R4DRq | R4DRs | R1RR | R4RRq | R4RRs | R1C | RMD | RMD              |

#### 5.2.3.3 MMBox related CDRs

The chargeable events for the MMBox management are depicted in figure 5.1.3 and further listed in table 5.1.3. Due to the fact that only event based charging applies to MMS (cf. clause 5.2.1), these chargeable events translate 1:1 into the CDR types listed in table 5.2.3.3 below.

The first row in table 5.2.3.3 refers to the trigger labels in figure/table 5.1.3. The second row identifies the associated CDR type. The content of these CDR types is specified in clause 6.

| Record trigger | M1   | M2   | M3   | M4   |
|----------------|------|------|------|------|
| Record type    | Bx1U | Bx1S | Bx1V | Bx1D |

#### 5.2.3.4 CDRs related to VASP transactions

The chargeable events for the VASP transactions are depicted in figure 5.1.4 and further listed in table 5.1.4. Due to the fact that only event based charging applies to MMS (cf. clause 5.2.1), these chargeable events translate 1:1 into the CDR types listed in table 5.8 below.

The first row in table 5.2.3.4 refers to the trigger labels in figure/table 5.1.4. The second row identifies the associated CDR type. The content of these CDR types is specified in clause 6.

#### Table 5.2.3.4: Record type overview for VASP transactions

| Record trigger | V1   | V2     | V3     | V4   | V5   |
|----------------|------|--------|--------|------|------|
| Record type    | MM7S | MM7DRq | MM7DRs | MM7C | MM7R |

#### Table 5.2.3.4 (cont'd) : Record type overview for VASP transactions

| Record trigger | V6      | V7      | V8     | V9     | V10   | V11   |
|----------------|---------|---------|--------|--------|-------|-------|
| Record type    | MM7DRRq | MM7DRRs | MM7RRq | MM7RRs | MM7ER | MM7EC |

## 5.2.4 Ga record transfer flows

Not applicable, as the separation of the CDF and CGF is not in the scope of the MMS charging standards. Refer to clause 4.2 for further information.

Note: Vendors may nevertheless implement a separate CDF and CGF for MMS charging. In this case, it is recommended that the approach chosen conforms to the principles and protocol applications specified in TS 32.295 [54].

# 5.2.5 Bm CDR file transfer

The integrated CGF of the MMS R/S transfers the CDR files to the BD as described in TS 32.297 [52]. In MMS, both fully qualified partial CDRs (FQPC) and reduced partial CDRs (RPC), as specified in TS 32.240 [1] may be supported on the Bm interface. In line with TS 32.240 [13], the support of FQPCs is mandatory, the support of RPCs is optional. For further details on the Bm protocol application refer to TS 32.297 [52].

# 5.3 MMS Online charging scenarios

MMS online charging uses the Credit Control application as specified in TS 32.299 [50].

## 5.3.1 Basic principles

MMS charging may use the Immediate Event Charging (IEC) principle or the Event Charging with Unit Reservation (ECUR) principle as specified in 3GPP TS 32.299 [50]. The chargeable events for subscriber charging are associated with MM submission and MM retrieval.

An implementation shall use only one principle for all chargeable events throughout a given instance of providing MMS service to the user, i.e. either IEC or ECUR.

The units used for quota shall be service specific and based on an MM.

# 5.3.2 Ro message flows

The message flows described in the present document specify the charging communications between MMS R/S and the Online Charging System (OCS) for different charging scenarios. The MMS messages associated with these charging scenarios are shown primarily for general information and to illustrate the charging triggers that are also used for MMS offline charging.

#### 5.3.2.1 MM submission

Figure 5.3.2.1 shows the credit control transactions that are required between MMS R/S and OCS during the MM submission. In this scenario the originator MMS User Agent is the party to charge for the MM submission.

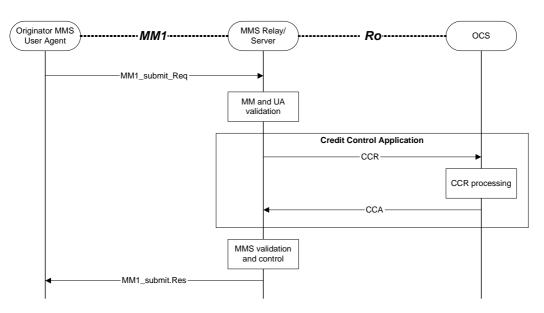


Figure 5.3.2.1: MMS Online charging scenario for MM submission

## 5.3.2.2 MM retrieval

Figure 5.3.2.2 shows the credit control transactions that are required between MMS R/S and OCS during the MM retrieval. In this scenario the recipient MMS User Agent is the party to charge for the reception.

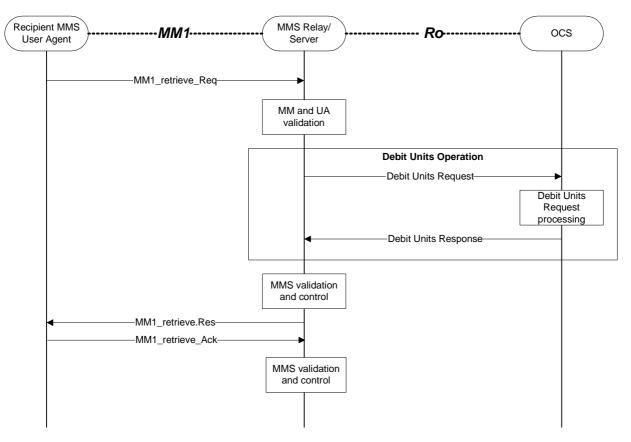


Figure 5.3.2.2a : MMS Online charging for MM retrieval using IEC

NOTE: For IEC, if the retrieval process is not successful for any reason (e.g. MM1\_retrieve\_Ack is not received) and another MM1\_retrieve\_req is received for the same message (identified by the Message ID), it is OCS logic to determine whether the subsequent requests are charged.

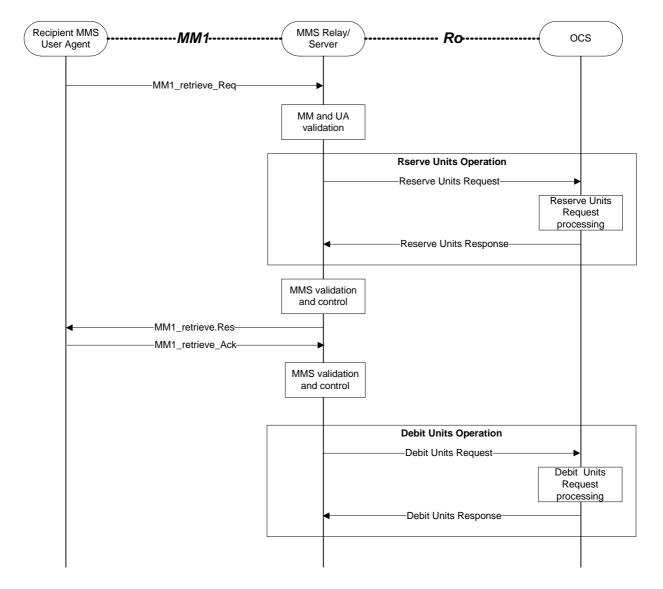


Figure 5.3.2.2b : MMS Online charging scenario for MM retrieval using ECUR

- 5.3.2.3 MMS reports
- 5.3.2.3.1 Delivery Report

Editor's note: FFS.

#### 5.3.2.3.2 Read Report

Editor's note: FFS.

# 6 Definition of charging information

This clause provides Stage 3 specifications of the CDR type and content for MMS, in line with the CDR type definitions provided in clause 5.2.3.

# 6.1 Data description for MMS offline charging

Dedicated types of CDRs can be generated for MMS by the MMS Relay/Servers. The content of each CDR type is defined in one of the tables that are part of this clause. For each CDR type the parameter definition includes the parameter name, description and category.

Equipment vendors shall be able to provide all of the parameters listed in the CDR content table in order to claim compliance with the present document. However, since CDR processing and transport consume network resources, operators may opt to eliminate some of the parameters that are not essential for their operation. This operator provisionable reduction is specified by the parameter category.

A parameter category can have one of two primary values:

- **M** This parameter is **M**andatory and shall always be present in the CDR;
- **C** This parameter shall be present in the CDR only when certain Conditions are met. These Conditions are specified as part of the parameter definition.

Some of these parameters are designated as Operator (**O**) provisionable. Using TMN management functions or specific tools provided by an equipment vendor, operators may choose to include or omit the parameter from the CDR. Once omitted, this parameter is not generated in a CDR of the particular type. To avoid any potential ambiguity, a CDR generating element MUST be able to provide all these parameters. Only an operator can choose whether or not these parameters should be generated in its system.

Those parameters that the operator may configure to be present or absent are further qualified with the 'Operator provisionable' indicator as follows:

- $O_M$  This is a parameter that, if provisioned by the operator to be present, shall always be included in the CDRs. In other words, a  $O_M$  parameter that is provisioned to be present is a mandatory parameter;
- $O_C$  This is a parameter that, if provisioned by the operator to be present, shall be included in the CDRs when the required conditions are met. In other words, a  $O_C$  parameter that is configured to be present is a conditional parameter.

The MMS Relay/Server' CGF shall be able to provide the CDRs at the Billing System interface in the format and encoding described in the present document. In MMS, both fully qualified partial CDRs (FQPC) and reduced partial CDRs (RPC), as specified in TS 32.240 [1] may be supported on the Bm interface. In line with TS 32.240 [13], the support of FQPCs is mandatory, the support of RPCs is optional.

The following tables provide a brief description of each CDR parameter. Full definitions of the parameters, sorted by the parameter name in alphabetical order, are provided in TS 32.298 [51].

### 6.1.1 MMS records for originator MMS relay/server

The following subclauses specify CDRs created in the originator MMS Relay/Server based on messages flowing over the MM1 and MM4 reference points. The CDRs referring to MM4 messages (Originator MM4 \*\*\* CDR) are created only if the originator and recipient MMS Relay/Servers communicate over the MM4 interface (i.e. the originator MMS Relay/Server is not also the recipient MMS Relay/Server). The CDRs referring to MM1 messages (Originator MM1 \*\*\* CDR) are created regardless of whether the originator MMS Relay/Server is also the recipient MMS Relay/Server or not. Unless otherwise specified, the CDR parameters are copied from the corresponding MM1 or MM4 message parameters as applicable.

#### 6.1.1.1 Originator MM1 Submission CDR (O1S-CDR)

If enabled, an Originator MM1 Submission Charging Data Record (O1S-CDR) shall be produced in the originator MMS Relay/Server for each MM submitted in an MM1\_submit.REQ by an originator MMS User Agent to the originator MMS Relay/Server if and when the originator MMS Relay/Server responds with an MM1\_submit.RES. The

operator can configure whether this CDR, if enabled, shall only be created for MM1\_submit.RES indicating acceptance of the submitted MM, or also for the unsuccessful submissions.

- NOTE 1: This includes the case where the MM is a reply-MM to an original MM. In this case the MMS User Agent sending the reply-MM is called the originator MMS User Agent of this reply-MM and the MMS Relay/Server receiving the reply-MM in an MM1\_submit.REQ is called the originator MMS Relay/Server for this reply-MM.
- NOTE 2: The case of an MMS Relay/Server receiving an MM1\_forward.REQ is treated in subclause 6.1.3.

| Field                                 | Category             | Description   |
|---------------------------------------|----------------------|---|
| Record Type                           | M                    | Originator MM1 Submission record  |
| Originator MMS                        | М                    | .IP address or domain name of originator MMS Relay/Server   |
| Relay/Server                          |                      |   |
| Address                               |                      |   |
| Message ID                            | M                    | The MM identification provided by the originator MMS Relay/Server   |
| Reply-Charging ID                     | С                    | This field is present in the CDR only if the MM is a reply-MM to an original MM. The Reply-Charging ID is the Message ID of the original MM                                     |
| Originator address                    | М                    | The address of the originator MMS User Agent (i.e., of the MMS User Agent that has sent the MM1_submit.REQ)   |
| Recipients address<br>list            | М                    | The address(es) of the recipient MMS User Agent(s) of the MM. Multiple addresses are possible if the MM is not a reply MM   |
| Access Correlation                    | Ом                   | A unique identifier delivered by the used access network domain of the originator MMS<br>User Agent   |
| Content type                          | М                    | The content type of the MM content  |
| Content Class                         | Oc                   | This field classifies the content of the MM to the smallest content class to which the MM   |
| Contoint Class                        | 00                   | belongs, if specified in the MM1_submit_REQ   |
| DRM Content                           | Oc                   | This field indicates if the MM contains DRM-protected content, if specified in the MM1_submit_REQ   |
| Adaptations                           | Oc                   | This field indicates if the originator allows adaptation of the content (default True), if specified in the MM1_submit_REQ  |
| MM component list                     | Ом                   | The list of media components with volume size   |
| Message size                          | M                    | The total size of the MM content  |
| Message class                         | Oc                   | The class selection such as personal, advertisement, information service if specified in  |
| Charge Information                    | O <sub>M</sub>       | the MM1_submit_REQ  |
| Charge Information<br>Submission Time | O <sub>M</sub><br>Oc | The charged party indication and charge type<br>The time at which the MM was submitted from the originator MMS User Agent if  |
|                                       | Uc                   | specified in the MM1_submit_REQ   |
| Time of Expiry                        | Oc                   | The desired date of expiry or duration of time prior to expiry for the MM if specified by the originator MMS User Agent   |
| Earliest Time Of                      | С                    | This field contains either the earliest time to deliver the MM or the number of seconds to  |
| Delivery                              | Ŭ                    | wait before delivering the MM as specified by the originator MMS User Agent   |
| Duration Of                           | Ом                   | The time used for transmission of the MM between the User Agent and the MMS   |
| Transmission                          |                      | Relay/Server  |
| Request Status<br>Code                | O <sub>M</sub>       | The status code of the MM as received in the MM1_submit_REQ   |
| Delivery Report<br>Requested          | O <sub>M</sub>       | This field indicates whether a delivery report has been requested by the originator MMS User Agent or not   |
| Reply Charging                        | Oc                   | A request for reply-charging if specified by the originator MMS User Agent  |
| Reply Deadline                        | Oc                   | In case of reply-charging the latest time of submission of replies granted to the   |
|                                       |                      | recipient(s) as specified by the originator MMS User Agent  |
| Reply Charging<br>Size                | Oc                   | In case of reply-charging the maximum size for reply-MM(s) granted to the recipient(s) as specified by the originator MMS User Agent  |
| Priority                              | Oc                   | The priority (importance) of the message if specified by the originator MMS User Agent  |
| Sender visibility                     | Ом                   | A request to show or hide the sender's identity when the message is delivered to the recipient as specified by the originator MMS User Agent                                    |
| Read reply<br>requested               | O <sub>M</sub>       | A request for read reply report as specified in the MM1_submit.REQ  |
| Status Text                           | Oc                   | This field includes a more detailed technical status of the message at the point in time when the CDR is generated. This field is only present if the MM submission is rejected |
| Applic-ID                             | Oc                   | If present, this field holds the identification of the destination application that the   |
| Reply-Applic-ID                       | Oc                   | underlying MMS abstract message was addressed to.<br>If present, this parameter indicates a "reply path", i.e. the identifier of the application to                             |
|                                       | ļ                    | which delivery reports, read-reply reports and reply-MMs are addressed.   |

Table 6.1.1.1 : Originator MM1 Submission CDR (O1S-CDR)

| Field                           | Category | Description   |
|---------------------------------|----------|---|
| Aux-Applic-Info                 | Oc       | If present, this parameter indicates additional application/implementation specific control information.  |
| Record Time Stamp               | Ом       | Time of generation of the CDR   |
| Local Record<br>Sequence Number | Ом       | Consecutive record number created by this node. The number is allocated sequentially including all CDR types  |
| MMBox Storage<br>Information    | Oc       | A set of parameters related to the MMBox management. This parameter is only present if the MMBox feature is supported by the MMS Relay/Server and storage of the MM was requested by originator MMS User Agent (i.e., of the MMS User Agent that has sent the MM1_submit.REQ) |
| MSCF Information                | Oc       | A set of parameters provided by the MSCF when interacting with the MMS R/S via the MM10 interface prior to the MM1_submit.RES   |
| Serving network<br>identity     | -        | If present this parameter holds the SGSN PLMN Identifier (MCC and MNC) used during this record  |
| RAT Туре                        | Oc       | The radio access technology used during this record. Only applicable for online charging.   |
| Record extensions               | Oc       | A set of network/manufacturer specific extensions to the record. Conditioned upon the existence of an extension   |

#### 6.1.1.2 Originator MM4 Forward Request CDR (O4FRq-CDR)

If enabled, an Originator MM4 Forward Request Charging Data Record (O4FRq-CDR) shall be produced in the originator MMS Relay/Server if and when the originator MMS Relay Server has sent an MM4\_forward.REQ to the recipient MMS Relay/Server, regardless of whether or not an MM4\_forward.RES is received from the recipient. That is, the CDR is created upon completion of transmission of the MM4\_forward.REQ.

The MM4\_forward.REQ may be generated as a reaction to an incoming MM1\_forward.REQ. In this case, the *Originator address* field specifies the address of the originator MMS User Agent of the original MM, whereas the address of the forwarding MMS User Agent is contained in the *Forwarding address* field.

| Field                     | Category | Description   |
|---------------------------|----------|---|
| Record Type               | M        | Originator MM4 Forward Request record   |
| Originator MMS            | M        | IP address or domain name of the originator MMS Relay/Server                            |
| Relay/Server Address      |          |   |
| Recipient MMS             | М        | IP address or domain name of the recipient MMS Relay/Server                             |
| Relay/Server Address      |          |   |
| Message ID                | М        | The MM identification provided by the originator MMS Relay/Server                       |
| 3GPP MMS Version          | OM       | The MMS version of the originator MMS Relay/Server                                      |
| Originator address        | M        | The address of the originator MMS User Agent of the MM. (If the                         |
|                           |          | MM4_forward.REQ is generated as a reaction to an incoming                               |
|                           |          | MM1_forward.REQ, this is the address of the originator MMS User agent of the            |
|                           |          | original MM   |
| Recipients address list   | М        | The address(es) of the recipient MMS User Agent(s) of the MM as specified in            |
|                           |          | the MM4_forward.REQ that triggered the CDR  |
| Recipient address for     | М        | The address(es) of the recipient MMS User Agent(s) of the MM for that routing is        |
| routing                   |          | requested as specified in the MM4_forward.REQ that triggered the CDR                    |
| Content type              | М        | The content type of the MM content  |
| Content Class             | Oc       | This field classifies the content of the MM to the smallest content class to which      |
|                           | - •      | the MM belongs, if specified in the MM4_forward_REQ                                     |
| DRM Content               | Oc       | This field indicates if the MM contains DRM-protected content, if specified in the      |
|                           | - 0      | MM4_forward_REQ   |
| Adaptations               | Oc       | This field indicates if the originator allows adaptation of the content (default        |
|                           | - 0      | True), if specified in the MM4_forward_REQ  |
| MM component list         | OM       | The list of media components with volume size   |
| Message size              | M        | The total size of the MM content  |
| Message class             | C        | The class of the MM (e.g., personal, advertisement, information service) if             |
| inicology class           | Ŭ        | specified by the originator MMS User Agent  |
| Submission Time           | М        | The time at which the MM was submitted or forwarded as specified in the                 |
|                           | IVI      | corresponding MM1_submit.REQ or MM1_forwarding.REQ                                      |
| Time of Expiry            | С        | The desired date of expiry or duration of time prior to expiry for the MM if            |
|                           | Ũ        | specified by the originator MMS User Agent  |
| Delivery Report Requested | М        | This field indicates whether a delivery report has been requested by the                |
|                           |          | originator MMS User Agent or not  |
| Priority                  | С        | The priority (importance) of the message if specified by the originator MMS User        |
|                           | _        | Agent   |
| Sender visibility         | М        | A request to show or hide the sender's identity when the message is delivered to        |
| ,                         |          | the MM recipient if the originator MMS User Agent has requested her address to          |
|                           |          | be hidden from the recipient  |
| Read reply requested      | М        | A request for read reply report if the originator MMS User Agent has requested a        |
|                           |          | read-reply report for the MM  |
| Acknowledgement Request   | М        | Request for MM4_forward.RES   |
| Forward counter           | С        | A counter indicating the number of times the particular MM was forwarded                |
| Forwarding address        | С        | The address(es) of the forwarding MMS User Agent(s). Multiple addresses are             |
| 5                         |          | possible. In the multiple address case this is a sequential list of the address(es)     |
|                           |          | of the forwarding MMS User Agents who forwarded the same MM                             |
| Applic-ID                 | Oc       | If present, this field holds the identification of the destination application that the |
|                           |          | underlying MMS abstract message was addressed to.                                       |
| Reply-Applic-ID           | Oc       | If present, this parameter indicates a "reply path", i.e. the identifier of the         |
|                           |          | application to which delivery reports, read-reply reports and reply-MMs are             |
|                           |          | addressed.  |
| Aux-Applic-Info           | Oc       | If present, this parameter indicates additional application/implementation specific     |
|                           |          | control information.  |
| Record Time Stamp         | М        | Time of generation of the CDR   |
| Local Record Sequence     | Ом       | Consecutive record number created by this node. The number is allocated                 |
| Number                    |          | sequentially including all CDR types  |
| Serving network identity  | Ом       | SGSN PLMN Identifier (MCC and MNC) used during this record                              |
| Record extensions         | Oc       | A set of network/manufacturer specific extensions to the record. Conditioned            |
| -                         |          | upon the existence of an extension  |

 Table 6.1.1.2 : Originator MM4 Forward Request record (O4FRq-CDR)

## 6.1.1.3 Originator MM4 Forward Response CDR (O4FRs-CDR)

If enabled, an Originator MM4 Forward Response Charging Data Record (O4FRs-CDR) shall be produced in the originator MMS Relay/Server if and when, after an MM has been forwarded with an MM4\_forward.REQ to the recipient MMS Relay/Server, the originator MMS Relay/Server receives a corresponding MM4\_forward.RES from the recipient MMS Relay/Server.

| Table 6.1.1.3 : Originator N | <b>MM4 Forward Respons</b> | se record (O4FRs-CDR) |
|------------------------------|----------------------------|-----------------------|
|                              |                            |                       |

| Field                 | Category | Description  |
|-----------------------|----------|--|
| Record Type           | М        | Originator MM4 Forward Response record                                       |
| Originator MMS        | OM       | IP address or domain name of the originator MMS Relay/Server                 |
| Relay/Server Address  |          |  |
| Recipient MMS         | М        | IP address or domain name of the recipient MMS Relay/Server                  |
| Relay/Server Address  |          |  |
| Message ID            | М        | The MM identification provided by the originator MMS Relay/Server            |
| 3GPP MMS Version      | OM       | The MMS version of the recipient MMS Relay/Server                            |
| Request Status Code   | Ом       | The status code of the request to route forward the MM as received in the    |
|                       |          | MM4_forward.RES  |
| Status Text           | Oc       | This field includes the status text as received in the MM4_forward.RES       |
|                       |          | corresponding to the Request Status Code. Present only if provided in the    |
|                       |          | MM4_forward.RES  |
| Record Time Stamp     | OM       | Time of generation of the CDR  |
| Local Record Sequence |          | Consecutive record number created by this node. The number is allocated      |
| Number                |          | sequentially including all CDR types   |
| Record extensions     | Oc       | A set of network/manufacturer specific extensions to the record. Conditioned |
|                       |          | upon the existence of an extension   |

## 6.1.1.4 Originator MM4 Delivery report CDR (O4D-CDR)

If enabled, an Originator MM4 Delivery report Charging Data Record (O4D-CDR) shall be produced in the originator MMS Relay/Server if and when the originator MMS Relay/Server receives an MM4\_delivery\_report.REQ from the recipient MMS Relay/Server.

| Field                   | Category | Description   |
|-------------------------|----------|---|
| Record Type             | M        | Originator MM4 Delivery report record   |
| Recipient MMS           | Ом       | IP address or domain name of the recipient MMS Relay/Server                             |
| Relay/Server Address    |          |   |
| Originator MMS          | Ом       | IP address or domain name of the originator MMS Relay/Server                            |
| Relay/Server Address    |          |   |
| Message ID              | М        | The MM identification provided by the originator MMS Relay/Server                       |
| 3GPP MMS Version        | Ом       | The MMS version of the recipient MMS Relay/Server                                       |
| Originator address      | OM       | The address of the originator MMS User Agent of the MM                                  |
| Recipient address       | М        | The address of the MM recipient of the MM   |
| MM Date and time        | М        | Date and time the MM was handled (retrieved, expired, rejected, etc.) as                |
|                         |          | specified in the MM4_delivery_report  |
| Acknowledgement Request | М        | Request for MM4_delivery_report.RES   |
| MM Status Code          | М        | The status code of the delivered MM as received in the                                  |
|                         |          | MM4_delivery_report.REQ   |
| Status Text             | Oc       | This field includes the status text as received in the MM4_delivery_report.REQ          |
|                         |          | corresponding to the MM Status Code. Present only if provided in the                    |
|                         | -        | MM4_delivery_report.REQ   |
| Applic-ID               | Oc       | If present, this field holds the identification of the destination application that the |
|                         |          | underlying MMS abstract message was addressed to.                                       |
| Reply-Applic-ID         | Oc       | If present, this parameter indicates a "reply path", i.e. the identifier of the         |
|                         |          | application to which delivery reports, read-reply reports and reply-MMs are             |
|                         |          | addressed.  |
| Aux-Applic-Info         | Oc       | If present, this parameter indicates additional application/implementation specific     |
| Descard Times Observe   | 0        | control information.  |
| Record Time Stamp       | OM       | Time of generation of the CDR   |
| Local Record Sequence   | OM       | Consecutive record number created by this node. The number is allocated                 |
| Number                  | 0        | sequentially including all CDR types  |
| Record extensions       | Oc       | A set of network/manufacturer specific extensions to the record. Conditioned            |
|                         |          | upon the existence of an extension  |

#### Table 6.1.1.4 : Originator MM4 Delivery report record (O4D-CDR)

## 6.1.1.5 Originator MM1 Delivery report CDR (O1D-CDR)

If enabled, an Originator MM1 Delivery report Charging Data Record (O1D-CDR) shall be produced in the originator MMS Relay/Server if and when the originator MMS Relay/Server sends an MM1\_delivery\_report.REQ to the originator MMS User Agent.

| Field                    | Category | Description   |
|--------------------------|----------|---|
| Record Type              | M        | Originator MM1 Delivery report record   |
| Recipient MMS            | Ом       | IP address or domain name of the recipient MMS Relay/Server                                 |
| Relay/Server Address     |          |   |
| Originator MMS           | Ом       | IP address or domain name of the originator MMS Relay/Server                                |
| Relay/Server Address     |          |   |
| Access Correlation       | Ом       | A unique identifier delivered by the used access network domain of the originator           |
|                          |          | MMS User Agent  |
| Message ID               | M        | The MM identification provided by the originator MMS Relay/Server                           |
| 3GPP MMS Version         | OM       | The MMS version of the originator MMS Relay/Server  |
| Originator address       | OM       | The address of the originator MMS User Agent of the MM                                      |
| Recipient address        | М        | The address of the MM recipient of the MM   |
| MM Status Code           | Ом       | The status code of the MM as sent in the MM Status information element in the               |
|                          |          | MM1_delivery_report.REQ   |
| Applic-ID                | Oc       | If present, this field holds the identification of the destination application that the     |
|                          |          | underlying MMS abstract message was addressed to.   |
| Reply-Applic-ID          | Oc       | If present, this parameter indicates a "reply path", i.e. the identifier of the application |
|                          |          | to which delivery reports, read-reply reports and reply-MMs are addressed.                  |
| Aux-Applic-Info          | Oc       | If present, this parameter indicates additional application/implementation specific         |
|                          |          | control information.  |
| Record Time Stamp        | OM       | Time of generation of the CDR   |
| Local Record Sequence    | Ом       | Consecutive record number created by this node. The number is allocated                     |
| Number                   |          | sequentially including all CDR types  |
| Serving network identity | Oc       | If present this parameter holds the SGSN PLMN Identifier (MCC and MNC) used                 |
|                          | -        | during this record  |
| RAT Type                 | Oc       | The radio access technology used during this record. Only applicable for online             |
|                          |          | charging.   |
| Record extensions        | Oc       | A set of network/manufacturer specific extensions to the record. Conditioned upon           |
|                          |          | the existence of an extension   |

#### Table 6.1.1.5 : Originator MM1 Delivery report record (O1D-CDR)

## 6.1.1.6 Originator MM4 Read reply report CDR (O4R-CDR)

If enabled, an Originator MM4 Read reply report Charging Data Record (O4R-CDR) shall be produced in the originator MMS Relay/Server if and when the originator MMS Relay/Server receives an MM4\_read\_reply\_report.REQ from the recipient MMS Relay/Server.

| Field                   | Category | Description   |
|-------------------------|----------|---|
| Record Type             | М        | Originator MM4 Read reply report record   |
| Recipient MMS           | Ом       | IP address or domain name of the recipient MMS Relay/Server                             |
| Relay/Server Address    |          |   |
| Originator MMS          | Ом       | IP address or domain name of the originator MMS Relay/Server                            |
| Relay/Server Address    |          |   |
| Message ID              | М        | The MM identification provided by the originator MMS Relay/Server                       |
| 3GPP MMS Version        | Ом       | The MMS version of the recipient MMS Relay/Server                                       |
| Originator address      | OM       | The address of the originator MMS User Agent of the MM                                  |
| Recipient address       | Ом       | The address of the MM recipient of the MM   |
| MM Date and time        | OM       | Date and time the MM was handled (retrieved, expired, rejected, etc.)                   |
| Acknowledgement Request | М        | Request for MM4_read_reply_report.RES   |
| Read Status             | Ом       | The status of the MM as received in the MM4_read_reply_report.REQ                       |
| Status Text             | Oc       | This field includes the status text if received in the MM4_read_reply_report.REQ        |
|                         |          | corresponding to the Read Status. Present only if provided in the                       |
|                         |          | MM4_read_reply_report.REQ   |
| Applic-ID               | Oc       | If present, this field holds the identification of the destination application that the |
|                         |          | underlying MMS abstract message was addressed to.                                       |
| Reply-Applic-ID         | Oc       | If present, this parameter indicates a "reply path", i.e. the identifier of the         |
|                         |          | application to which delivery reports, read-reply reports and reply-MMs are             |
|                         | -        | addressed.  |
| Aux-Applic-Info         | Oc       | If present, this parameter indicates additional application/implementation specific     |
|                         |          | control information.  |
| Record Time Stamp       | OM       | Time of generation of the CDR   |
| Local Record Sequence   | OM       | Consecutive record number created by this node. The number is allocated                 |
| Number                  |          | sequentially including all CDR types  |
| Record extensions       | Oc       | A set of network/manufacturer specific extensions to the record. Conditioned            |
|                         |          | upon the existence of an extension  |

#### Table 6.1.1.6 : Originator MM4 Read reply report record (O4R-CDR)

## 6.1.1.7 Originator MM1 Read reply originator CDR (O1R-CDR)

If enabled, an Originator MM1 Read reply originator Charging Data Record (O1R-CDR) shall be produced in the originator MMS Relay/Server if and when the originator MMS Relay/Server sends an MM1\_read\_reply\_originator.REQ to the originator MMS User Agent.

| Field                          | Category | Description  |  |  |  |
|--------------------------------|----------|--|--|--|--|
| Record Type                    | М        | Driginator MM1 Read reply originator record  |  |  |  |
| Recipient MMS                  | Ом       | IP address or domain name of the recipient MMS Relay/Server  |  |  |  |
| Relay/Server Address           |          |  |  |  |  |
| Originator MMS                 | Ом       | IP address or domain name of the originator MMS Relay/Server   |  |  |  |
| Relay/Server Address           |          |  |  |  |  |
| Access Correlation             | Ом       | A unique identifier delivered by the used access network domain of the originator                        |  |  |  |
|                                |          | MMS User Agent.  |  |  |  |
| Message ID                     | M        | The MM identification provided by the originator MMS Relay/Server  |  |  |  |
| 3GPP MMS Version               | OM       | The MMS version of the originator MMS Relay/Server   |  |  |  |
| Originator address             | OM       | The address of the originator MMS User Agent of the MM   |  |  |  |
| Recipient address              | OM       | The address of the MM recipient of the MM  |  |  |  |
| Read Status                    | Ом       | he status of the MM as sent in the MM1_read_reply originator.REQ   |  |  |  |
| Applic-ID                      | Oc       | If present, this field holds the identification of the destination application that the                  |  |  |  |
|                                |          | underlying MMS abstract message was addressed to.  |  |  |  |
| Reply-Applic-ID                | Oc       | If present, this parameter indicates a "reply path", i.e. the identifier of the application              |  |  |  |
|                                |          | to which delivery reports, read-reply reports and reply-MMs are addressed.                               |  |  |  |
| Aux-Applic-Info                | Oc       | If present, this parameter indicates additional application/implementation specific control information. |  |  |  |
| Record Time Stamp              | OM       | Time of generation of the CDR  |  |  |  |
| Local Record Sequence          | OM       | Consecutive record number created by this node. The number is allocated                                  |  |  |  |
| Number                         |          | sequentially including all CDR types   |  |  |  |
| Serving network identity Oc If |          | If present this parameter holds the SGSN PLMN Identifier (MCC and MNC) used                              |  |  |  |
|                                |          | during this record   |  |  |  |
| RAT Type O <sub>C</sub> 1      |          | The radio access technology used during this record. Only applicable for online                          |  |  |  |
|                                |          | charging.  |  |  |  |
| Record extensions              | Oc       | A set of network/manufacturer specific extensions to the record. Conditioned upon                        |  |  |  |
|                                |          | the existence of an extension  |  |  |  |

#### 6.1.1.8 Originator MM Deletion CDR (OMD-CDR)

If enabled, an Originator MM Deletion Charging Data Record (OMD-CDR) shall be produced in the originator MMS Relay/Server, after sending an MM1\_submit.RES to the originator MMS User Agent, if and when:

- a) the originator MMS Relay/Server decides to abandon processing of the MM at any point after receiving the corresponding MM1\_submit.REQ; or
- b) the originator MMS Relay/Server decides to delete the MM because of expiry of storage time, which may either be indicated in the submit request or governed by operator procedure (e.g. after successful MM delivery).

Abandoning the processing of the MM, or deleting the MM, implies that there remains no knowledge of the MM in the originator MMS Relay/Server.

The status code indicates the precise reason for abandoning or deleting the MM with respect to the MMS transactions specified in 3GPP TS 23.140 [201].

This CDR is created regardless of whether the originator MMS Relay/Server is also the recipient MMS Relay/Server or not.

| Field                           | Category | Description   |  |  |  |
|---------------------------------|----------|---|--|--|--|
| Record Type                     | М        | Priginator MM Deletion record   |  |  |  |
| Originator MMS                  | Ом       | IP address or domain name of the originator MMS Relay/Server  |  |  |  |
| Relay/Server Address            |          |   |  |  |  |
| Recipient MMS                   | С        | IP address or domain name of the recipient MMS Relay/Server. This field is  |  |  |  |
| Relay/Server Address            |          | present, if such an address is known  |  |  |  |
| Message ID                      | М        | The MM identification provided by the originator MMS Relay/Server   |  |  |  |
| Message size                    | Ом       | he total size of the MM content   |  |  |  |
| MM Status Code                  | OM       | The status code of the MM at the time when the CDR is generated   |  |  |  |
| Status Text                     | Ом       | This field includes a more detailed technical status of the message at the point in<br>time when the CDR is generated |  |  |  |
| Record Time Stamp               | OM       | Time of generation of the CDR   |  |  |  |
| Local Record Sequence<br>Number | Ом       | Consecutive record number created by this node. The number is allocated sequentially including all CDR types          |  |  |  |
| Record extensions               | Ом       | A set of network/manufacturer specific extensions to the record. Conditioned upon the existence of an extension       |  |  |  |

#### Table 6.1.1.8 : Originator MM Deletion record (OMD-CDR)

## 6.1.2 MMS records for recipient MMS Relay/server

The following subclauses specify CDRs created in the recipient MMS Relay/Server based on messages flowing over the MM1 and MM4 interfaces. The CDRs referring to MM4 messages (Recipient MM4 \*\*\* CDR) are created only if the originator and recipient MMS Relay Servers communicate over the MM4 interface (i.e. the recipient MMS Relay/Server is not also the originator MMS Relay/Server). The CDRs referring to MM1 messages (Recipient MM1 \*\*\* CDR) are created regardless of whether the recipient MMS Relay/Server is also the originator MMS Relay/Server or not. Unless otherwise specified the CDR parameters are copied from the corresponding MM1 or MM4 message parameters as applicable.

#### 6.1.2.1 Recipient MM4 Forward CDR (R4F-CDR)

If enabled, a Recipient MM4 Forward CDR Charging Data Record (R4F-CDR) shall be produced in the recipient MMS Relay/Server if and when the recipient MMS Relay/Server receives an MM4\_forward.REQ from the originator MMS Relay/Server.

| Field                     | Category | Description   |  |  |  |
|---------------------------|----------|---|--|--|--|
| Record Type               | М        | Recipient MM4 Forward record  |  |  |  |
| Recipient MMS             | М        | IP address or domain name of the recipient MMS Relay/Server   |  |  |  |
| Relay/Server Address      |          |   |  |  |  |
| Originator MMS            | М        | IP address or domain name of the originator MMS Relay/Server  |  |  |  |
| Relay/Server Address      |          |   |  |  |  |
| Message ID                | M        | The MM identification provided by the originator MMS Relay/Server   |  |  |  |
| 3GPP MMS Version          | OM       | The MMS version of the originator MMS Relay/Server  |  |  |  |
| Originator address        | М        | The address of the originator MMS User Agent of the MM  |  |  |  |
| Recipients address list   | М        | The address(es) of the recipient MMS User Agent(s) of the -MM   |  |  |  |
| Content type              | М        | The content type of the MM content  |  |  |  |
| MM component list         | Ом       | The list of media components with volume size   |  |  |  |
| Message size              | М        | The total size of the MM content  |  |  |  |
| Message class             | С        | The class selection such as personal, advertisement, information service  |  |  |  |
| Submission Time           | М        | The time at which the MM was submitted or forwarded as specified in the MM4_forward.REQ   |  |  |  |
| Time of Expiry            | С        | The desired date of expiry or duration of time prior to expiry for the MM if<br>specified by the originator MMS User Agent  |  |  |  |
| Delivery Report Requested | М        | This field indicates whether a delivery report has been requested by the<br>originator MMS User Agent or not  |  |  |  |
| Priority                  | С        | The priority (importance) of the message if specified by the originator MMS User Agent  |  |  |  |
| Sender visibility         | М        | A request to show or hide the sender's identity when the message is delivered to<br>the MM recipient if the originator MMS User Agent has requested her address to<br>be hidden from the recipient  |  |  |  |
| Read reply Requested      | М        | A request for read reply report if the originator MMS User Agent has requested a read-reply report for the MM   |  |  |  |
| Request status code       | M        | The status of the request to route forward the MM. If the MM4_forward.REQ is responded by an MM4_forward.RES, this shall be the same information as specified in the Request Status Code information element in the MM4_forward.RES   |  |  |  |
| Status Text               | С        | This field includes a more detailed technical status of the message at the point in time when the CDR is generated. If the MM4_forward.REQ is responded by an MM4_forward.RES, this shall be the same information as specified in the Status Text information element in the MM4_forward.RES corresponding to the Request Status Code |  |  |  |
| Acknowledgement Request   | М        | Request for MM4_forward.RES   |  |  |  |
| Forward_counter           | С        | A counter indicating the number of times the particular MM was forwarded  |  |  |  |
| Forwarding address        | С        | The address(es) of the forwarding MMS User Agent(s). Multiple addresses are possible. In the multiple address case this is a Sequential list of the address(es) of the forwarding MMS User Agents who forwarded the same MM   |  |  |  |
| Record Time stamp         | М        | Time of generation of the CDR   |  |  |  |
| Local Record Sequence     | OM       | Consecutive record number created by this node. The number is allocated   |  |  |  |
| Number                    | - 141    | sequentially including all CDR types  |  |  |  |
| Record extensions         | Oc       | A set of network/manufacturer specific extensions to the record. Conditioned upon the existence of an extension   |  |  |  |

#### Table 6.1.2.1 : Recipient MM4 Forward record (R4F-CDR)

## 6.1.2.2 Recipient MM1 Notification Request CDR (R1NRq-CDR)

If enabled, a Recipient MM1 Notification Request Charging Data Record (R1NRq-CDR) shall be produced in the recipient MMS Relay/Server if and when the recipient MMS Relay/Server sends an MM1\_notification.REQ to the recipient MMS User Agent.

| Field                        | Category       | y Description  |  |  |  |
|------------------------------|----------------|--|--|--|--|
| Record Type                  | М              | Recipient MM1 Notification Request record  |  |  |  |
| Recipient MMS                | М              | IP address or domain name of the recipient MMS Relay/Server  |  |  |  |
| Relay/Server Address         |                |  |  |  |  |
| Message ID                   | М              | The MM identification provided by the originator MMS Relay/Server  |  |  |  |
| Reply Charging ID            | С              | This field is present in the CDR only if the MM is a reply-MM to an original MM. The   |  |  |  |
|                              |                | Reply-Charging ID is the Message ID of the original MM   |  |  |  |
| Sender address               | М              | The address of the MMS User Agent as used in the MM1_notification_REQ. This  |  |  |  |
|                              |                | parameter is present in the CDR regardless of address hiding   |  |  |  |
| Recipient address            | М              | The address of the MM recipient of the MM  |  |  |  |
| Access Correlation           | O <sub>M</sub> | A unique identifier delivered by the used access network domain of the recipient   |  |  |  |
|                              |                | MMS User Agent   |  |  |  |
| Message class                | М              | The class selection such as personal, advertisement, information service; default =  |  |  |  |
|                              | -              | personal   |  |  |  |
| MM component list            | O <sub>M</sub> | The list of media components with volume size  |  |  |  |
| Message size                 | O <sub>M</sub> | The total size of the MM content   |  |  |  |
| Time of Expiry               | OM             | The date of expiry or duration of time prior to expiry for the MM  |  |  |  |
| Message Reference            | M              | A reference, e.g., URI, for the MM   |  |  |  |
| Delivery Report<br>Requested | O <sub>M</sub> | This field indicates whether a delivery report is requested or not as specified in the MM1_notification.REQ                  |  |  |  |
| Reply Charging               | Oc             | Information that a reply to this particular original MM is free of charge as specified in                                    |  |  |  |
|                              | UC             | the MM1_notification.REQ   |  |  |  |
| Reply Deadline               | Oc             | In case of reply-charging the latest time of submission of a reply granted to the  |  |  |  |
|                              |                | recipient as specified in the MM1_notification.REQ   |  |  |  |
| Reply Charging-Size          | Oc             | In case of reply-charging the maximum size of a reply-MM granted to the recipient a<br>specified in the MM1_notification.REQ |  |  |  |
| MM Status Code               | O <sub>M</sub> | The status code of the MM at the time when the CDR is generated  |  |  |  |
| Status Text                  | OM             | This field includes a more detailed technical status of the message at the point in time                                     |  |  |  |
|                              |                | when the CDR is generated.   |  |  |  |
| MSCF Information             | Oc             | A set of parameters provided by the MSCF when interacting with the MMS R/S via   |  |  |  |
|                              |                | the MM10 interface prior to the MM1_notification.REQ   |  |  |  |
| Applic-ID                    | Oc             | If present, this field holds the identification of the destination application that the                                      |  |  |  |
|                              |                | underlying MMS abstract message was addressed to.  |  |  |  |
| Reply-Applic-ID              | Oc             | If present, this parameter indicates a "reply path", i.e. the identifier of the application                                  |  |  |  |
|                              |                | to which delivery reports, read-reply reports and reply-MMs are addressed.   |  |  |  |
| Aux-Applic-Info              | O <sub>C</sub> | If present, this parameter indicates additional application/implementation specific control information.                     |  |  |  |
| Replace-ID                   | Oc             | If present, this parameter holds the Identifier of the previous MM that is replaced by                                       |  |  |  |
| Replace-ID                   | UC             | the current MM, if requested by a VASP   |  |  |  |
| Record Time Stamp            | OM             | Time of generation of the CDR  |  |  |  |
| Local Record Sequence        |                | Consecutive record number created by this node. The number is allocated  |  |  |  |
| Number                       |                | sequentially including all CDR types   |  |  |  |
| Serving network identity     |                | If present this parameter holds the SGSN PLMN Identifier (MCC and MNC) used  |  |  |  |
|                              |                | during this record   |  |  |  |
| RAT Туре                     | Oc             | The radio access technology used during this record. Only applicable for online charging.                                    |  |  |  |
| VAS-Id                       | Oc             | This field indicates the VAS that originated the MM. Only present in MM1 Retrieval   |  |  |  |
|                              |                | and if the MM was received over an MM7 interface.  |  |  |  |
| VASP-Id                      | Oc             | This field indicates the VASP that originated the MM. Only present in MM1 Retrieval  |  |  |  |
| Descuri sute                 |                | and if the MM was received over an MM7 interface.  |  |  |  |
| Record extensions            | Oc             | A set of network/manufacturer specific extensions to the record. Conditioned upon  |  |  |  |
| l                            |                | the existence of an extension  |  |  |  |

## 6.1.2.3 Recipient MM1 Notification Response CDR (R1NRs-CDR)

If enabled, a Recipient MM1 Notification Response Charging Data Record (R1NRs-CDR) shall be produced in the recipient MMS Relay/Server if and when the recipient MMS Relay/Server receives an MM1\_notification.RES from the recipient MMS User Agent.

| Field                           | Category       | Description  |  |  |  |
|---------------------------------|----------------|--|--|--|--|
| Record Type                     | М              | Recipient MM1 Notification Response record   |  |  |  |
| Recipient MMS                   | М              | IP address or domain name of the recipient MMS Relay/Server  |  |  |  |
| Relay/Server Address            |                |  |  |  |  |
| Message ID                      | М              | The MM identification provided by the originator MMS Relay/Server  |  |  |  |
| Recipient address               | М              | The address of the MM recipient of the MM  |  |  |  |
| Access Correlation              | Ом             | A unique identifier delivered by the used access network domain of the recipient MMS User Agent                          |  |  |  |
| Report allowed                  | С              | Request to allow or disallow the sending of a delivery report to the MM origina if specified in the MM1_notification_RES |  |  |  |
| MM Status Code                  | OM             | The status code of the MM at the time when the CDR is generated  |  |  |  |
| Status Text                     | Ом             | This field includes a more detailed technical status of the message at the poin time when the CDR is generated           |  |  |  |
| Record Time Stamp               | OM             | Time of generation of the CDR  |  |  |  |
| Local Record Sequence<br>Number | Ом             | Consecutive record number created by this node. The number is allocated sequentially including all CDR types             |  |  |  |
| Serving network identity        |                | If present this parameter holds the SGSN PLMN Identifier (MCC and MNC) us<br>during this record                          |  |  |  |
| RAT Type                        | Oc             | The radio access technology used during this record. Only applicable for online charging.                                |  |  |  |
| Record extensions               | O <sub>C</sub> | A set of network/manufacturer specific extensions to the record. Conditioned upon the existence of an extension          |  |  |  |

## 6.1.2.4 Recipient MM1 Retrieve CDR (R1Rt-CDR)

If enabled, a Recipient MM1 Retrieve Charging Data Record (R1Rt-CDR) shall be produced in the recipient MMS Relay/Server if and when the recipient MMS Relay/Server has sent an MM1\_retrieve.RES to the recipient MMS User Agent. That is, the CDR is created upon completion of transmission of the MM1\_retrieve.RES.

#### Table 6.1.2.4 : Recipient MM1 Retrieve record (R1Rt-CDR)

| Field   | Category       | y Description   |  |  |  |  |
|---|----------------|---|--|--|--|--|
| Record Type                                       | M              | Recipient MM1 Retrieve record   |  |  |  |  |
| Recipient MMS                                     | М              | IP address or domain name of the recipient MMS Relay/Server.  |  |  |  |  |
| Relay/Server Address                              |                |   |  |  |  |  |
| Message ID  | М              | The MM identification provided by the originator MMS Relay/Server.  |  |  |  |  |
| Reply Charging ID                                 | С              | This field is present in the CDR only if the MM is a reply-MM to an original MM. The Reply-Charging ID is the Message ID of the original MM.  |  |  |  |  |
| Sender address                                    | С              | The address of the MMS User Agent as used in the MM1_retrieve.RES, or the address of VASP as used in the MM7_submit.REQ. This parameter is present in the CDR regardless of address hiding. |  |  |  |  |
| Recipient address                                 | М              | The address of the recipient MM User Agent of the MM.   |  |  |  |  |
| Access Correlation                                | Ом             | A unique identifier delivered by the used access network domain of the originator MMS User Agent.   |  |  |  |  |
| Message Reference                                 | М              | Location of the content of the MM to be retrieved as specified in the MM1_retrieve.REQ.   |  |  |  |  |
| Original MM Content                               | М              | This parameter contains a set of information elements related to the original MM.   |  |  |  |  |
| Content type<br>Message size<br>MM component list |                |   |  |  |  |  |
|   | М              | The content type of the MM content.   |  |  |  |  |
|   | OM             | The total size of the original MM content.  |  |  |  |  |
|   | O <sub>M</sub> | The list of media components with volume size.  |  |  |  |  |
| Adapted MM Content                                | C              | If the MM content is adapted prior to its retrieval, this parameter is present and contains   |  |  |  |  |
|   | Ũ              | the resulting set of information elements related to the adapted MM.  |  |  |  |  |
| Content type<br>Message size<br>MM component list |                |   |  |  |  |  |
|   | С              | The content type of the adapted MM content.   |  |  |  |  |
|   | O <sub>C</sub> | The total size of the adapted MM content.   |  |  |  |  |
|   | O <sub>C</sub> | The list of media components with volume size of the adapted MM.  |  |  |  |  |
| Message class                                     | Oc             | The class of the message (e.g., personal, advertisement, information service) if specified in the MM1_retrieve.RES  |  |  |  |  |
| Submission Time                                   | М              | The time at which the MM was submitted or forwarded as specified in the MM1_retrieve.RES  |  |  |  |  |
| Delivery report<br>Requested                      | O <sub>M</sub> | A request for delivery report as specified in the Delivery Report information element in the MM1_retrieve.RES   |  |  |  |  |
| Priority  | Oc             | The priority (importance) of the message if specified in the MM1_retrieve.RES   |  |  |  |  |
| Read reply<br>Requested                           | Oc             | A request for read-reply report if specified in the Read Reply information element in the MM1_retrieve.RES  |  |  |  |  |
| MM Status Code                                    | OM             | The status code of the MM at the time when the CDR is generated   |  |  |  |  |
| Status Text                                       | O <sub>M</sub> | This field includes a more detailed technical status of the message at the point in time when the CDR is generated  |  |  |  |  |
| Applic-ID   | O <sub>C</sub> | If present, this field holds the identification of the destination application that the<br>underlying MMS abstract message was addressed to.  |  |  |  |  |
| Reply-Applic-ID                                   | O <sub>C</sub> | If present, this parameter indicates a "reply path", i.e. the identifier of the application to which delivery reports, read-reply reports and reply-MMs are addressed.                      |  |  |  |  |
| Aux-Applic-Info                                   | Oc             | If present, this parameter indicates additional application/implementation specific control information.  |  |  |  |  |
| Replace-ID  | Oc             | If present, this parameter holds the Identifier of the previous MM that is replaced by t current MM, if requested by a VASP   |  |  |  |  |
| Reply Deadline                                    | Oc             | In case of reply-charging the latest time of submission of a reply granted to the recipier as specified in the MM1_retrieve.RES   |  |  |  |  |
| Reply Charging-Size                               | O <sub>C</sub> | In case of reply-charging the maximum size of a reply-MM granted to the recipient as specified in the MM1_retrieve.RES  |  |  |  |  |
| Duration Of<br>Transmission                       | O <sub>M</sub> | The time used for transmission of the MM between the User Agent and the MMS Relay/Server  |  |  |  |  |
|   | !              |   |  |  |  |  |

| Field                           | Category | Description   |  |  |  |
|---------------------------------|----------|---|--|--|--|
| Record Time Stamp               | OM       | Time of generation of the CDR   |  |  |  |
| Local Record<br>Sequence Number |          | Consecutive record number created by this node. The number is allocated sequentially including all CDR types                          |  |  |  |
| Serving network<br>identity     |          | f present this parameter holds the SGSN PLMN Identifier (MCC and MNC) used during his record  |  |  |  |
| RAT Туре                        | -        | The radio access technology used during this record. Only applicable for online charging.   |  |  |  |
| VAS-Id                          |          | This field indicates the VAS that originated the MM. Only present in MM1 Retrieval a if the MM was received over an MM7 interface.    |  |  |  |
| VASP-Id                         | Oc       | This field indicates the VASP that originated the MM. Only present in MM1 Retrieval and if the MM was received over an MM7 interface. |  |  |  |
| Record extensions               |          | A set of network/manufacturer specific extensions to the record. Conditioned upon the existence of an extension                       |  |  |  |

## 6.1.2.5 Recipient MM1 Acknowledgement CDR (R1A-CDR)

If enabled, a Recipient MM1 Acknowledgement Charging Data Record (R1A-CDR) shall be produced in the recipient MMS Relay/Server if and when the recipient MMS Relay/Server receives an MM1\_acknowledgement.REQ from the recipient MMS User Agent.

| Field                           | Category       | / Description  |  |  |  |
|---------------------------------|----------------|--|--|--|--|
| Record Type                     | М              | Recipient MM1 Acknowledgement record   |  |  |  |
| Recipient MMS                   | М              | IP address or domain name of the recipient MMS Relay/Server  |  |  |  |
| Relay/Server Address            |                |  |  |  |  |
| Message ID                      | М              | The MM identification provided by the originator MMS Relay/Server  |  |  |  |
| Recipient address               | М              | The address of the recipient MM User Agent of the MM   |  |  |  |
| Access Correlation              | Ом             | A unique identifier delivered by the used access network domain of the originato MMS User Agent.                               |  |  |  |
| Report allowed                  | С              | Request to allow or disallow the sending of a delivery report to the MM originator<br>specified in the MM1_acknowledgement.RES |  |  |  |
| MM Status Code                  | OM             | The status code of the MM at the time when the CDR is generated  |  |  |  |
| Status Text                     | Ом             | This field includes a more detailed technical status of the message at the point in time when the CDR is generated             |  |  |  |
| Record Time Stamp               | OM             | Time of generation of the CDR  |  |  |  |
| Local Record Sequence<br>Number | O <sub>M</sub> | Consecutive record number created by this node. The number is allocated sequentially including all CDR types                   |  |  |  |
| Serving network identity        | Oc             | If present this parameter holds the SGSN PLMN Identifier (MCC and MNC) used during this record                                 |  |  |  |
| RAT Туре                        | O <sub>C</sub> | The radio access technology used during this record. Only applicable for online charging.                                      |  |  |  |
| Record extensions               | -              | A set of network/manufacturer specific extensions to the record. Conditioned upon the existence of an extension                |  |  |  |

| Table 6.1.2.5 : Recip | ent MM1 Ac | knowledgement | record ( | R1A-CDR) |
|-----------------------|------------|---------------|----------|----------|
|                       |            |               |          |          |

### 6.1.2.6 Recipient MM4 Delivery report Request CDR (R4DRq-CDR)

If enabled, a Recipient MM4 Delivery report Request Charging Data Record (R4DRq-CDR) shall be produced in the recipient MMS Relay/Server if and when the recipient MMS Relay/Server sends an MM4\_delivery\_report.REQ to the originator MMS Relay/Server.

| Field                   | Category       | Description  |
|-------------------------|----------------|--|
| Record Type             | М              | Recipient MM4 Delivery report Request record                                 |
| Recipient MMS           | М              | IP address or domain name of the recipient MMS Relay/Server                  |
| Relay/Server Address    |                |  |
| Originator MMS          | М              | IP address or domain name of the originator MMS Relay/Server                 |
| Relay/Server Address    |                |  |
| Message ID              | М              | The MM identification provided by the originator MMS Relay/Server            |
| 3GPP MMS Version        | OM             | The MMS version of the recipient MMS Relay/Server                            |
| Originator address      | М              | The address of the originator MMS User Agent of the MM                       |
| Recipient address       | М              | The address of the MM recipient of the MM                                    |
| MM Date and time        | OM             | Date and time the MM was handled (retrieved, expired, rejected, etc.)        |
| Acknowledgement Request | М              | Request for MM4_delivery_report.RES  |
| MM Status Code          | OM             | The status code of the MM as sent in the MM4_delivery_report.REQ             |
| Status Text             | O <sub>C</sub> | This field includes the status text as sent in the MM4_delivery_report.REQ   |
|                         |                | corresponding to the MM Status Code  |
| Record Time Stamp       | OM             | Time of generation of the CDR  |
| Local Record Sequence   | OM             | Consecutive record number created by this node. The number is allocated      |
| Number                  |                | sequentially including all CDR types   |
| Record extensions       | OM             | A set of network/manufacturer specific extensions to the record. Conditioned |
|                         |                | upon the existence of an extension   |

## 6.1.2.7 Recipient MM4 Delivery report Response CDR (R4DRs-CDR)

If enabled, a Recipient MM4 Delivery report Response Charging Data Record (R4DRs-CDR) shall be produced in the recipient MMS Relay/Server if and when the recipient MMS Relay/Server receives an MM4\_delivery\_report.RES from the originator MMS Relay/Server.

| Field                                  | Category | Description   |
|--|----------|---|
| Record Type                            | М        | Recipient MM4 Delivery report Response record   |
| Recipient MMS<br>Relay/Server Address  | М        | IP address or domain name of the recipient MMS Relay/Server   |
| Originator MMS<br>Relay/Server Address | М        | IP address or domain name of the originator MMS Relay/Server  |
| Message ID                             | М        | The MM identification provided by the originator MMS Relay/Server   |
| 3GPP MMS Version                       | OM       | The MMS version of the originator MMS Relay/Server  |
| Request Status Code                    | OM       | The status code of the MM as received in the MM4_delivery_report.RES  |
| Status Text                            | Oc       | This field includes the status text as received in the MM4_delivery_report.RES corresponding to the Request Status Code |
| Record Time Stamp                      | OM       | Time of generation of the CDR   |
| Local Record Sequence<br>Number        | Ом       | Consecutive record number created by this node. The number is allocated sequentially including all CDR types            |
| Record extensions                      | Oc       | A set of network/manufacturer specific extensions to the record. Conditioned upon the existence of an extension         |

## 6.1.2.8 Recipient MM1 Read reply Recipient CDR (R1RR-CDR)

If enabled, a Recipient MM1 Read reply Recipient Charging Data Record (R1RR-CDR) shall be produced in the recipient MMS Relay/Server if and when the recipient MMS Relay/Server receives an MM1\_read\_reply\_recipient.REQ from the recipient MMS User Agent.

| Table 6.1.2.8 : Recipie | ent MM1 Read reply | Recipient record | (R1RR-CDR) |
|-------------------------|--------------------|------------------|------------|
|                         |                    |                  |            |

| Field                           | Category       | Description  |
|---------------------------------|----------------|--|
| Record Type                     | М              | Recipient MM1 Read reply Recipient record  |
| Recipient MMS                   | М              | IP address or domain name of the recipient MMS Relay/Server  |
| Relay/Server Address            |                |  |
| Message ID                      | М              | The MM identification provided by the originator MMS Relay/Server  |
| Recipient address               | М              | The address of the recipient MM User Agent of the MM   |
| Originator address              | М              | The address of the MM originator of the original MM, i.e., the recipient of the read-<br>reply report  |
| Access Correlation              | Ом             | A unique identifier delivered by the used access network domain of the originator MMS User Agent   |
| MM Status Code                  | OM             | The status code of the MM at the time when the CDR is generated  |
| Status Text                     | Ом             | This field includes a more detailed technical status of the message at the point in time when the CDR is generated   |
| Applic-ID                       | Oc             | If present, this field holds the identification of the destination application that the<br>underlying MMS abstract message was addressed to.                           |
| Reply-Applic-ID                 | O <sub>C</sub> | If present, this parameter indicates a "reply path", i.e. the identifier of the application to which delivery reports, read-reply reports and reply-MMs are addressed. |
| Aux-Applic-Info                 | O <sub>C</sub> | If present, this parameter indicates additional application/implementation specific control information.   |
| Record Time Stamp               | OM             | Time of generation of the CDR  |
| Local Record<br>Sequence Number | O <sub>M</sub> | Consecutive record number created by this node. The number is allocated sequentially including all CDR types   |
| Serving network identity        |                | If present this parameter holds the SGSN PLMN Identifier (MCC and MNC) used during this record   |
| RAT Type                        | Oc             | The radio access technology used during this record. Only applicable for online charging.  |
| Record extensions               | Oc             | A set of network/manufacturer specific extensions to the record. Conditioned upon the existence of an extension  |

#### 6.1.2.9 Recipient MM4 Read reply report Request CDR (R4RRq-CDR)

If enabled, a Recipient MM4 Read reply report Request Charging Data Record (R4RRq-CDR) shall be produced in the recipient MMS Relay/Server if and when the recipient MMS Relay/Server sends an MM4\_read\_reply\_report.REQ to the originator MMS Relay/Server.

| Field                   | Category       | Description  |
|-------------------------|----------------|--|
| Record Type             | М              | Recipient MM4 read reply report Request record   |
| Recipient MMS           | М              | IP address or domain name of the recipient MMS Relay/Server  |
| Relay/Server Address    |                |  |
| Originator MMS          | М              | IP address or domain name of the originator MMS Relay/Server   |
| Relay/Server Address    |                |  |
| Message ID              | М              | The MM identification provided by the originator MMS Relay/Server  |
| 3GPP MMS Version        | OM             | The MMS version of the recipient MMS Relay/Server  |
| Originator address      | М              | The address of the originator MMS User Agent of the MM   |
| Recipient address       | М              | The address of the MM recipient of the MM  |
| MM Date and time        | OM             | Date and time the MM was handled (retrieved, expired, rejected, etc.)  |
| Acknowledgement Request | М              | Request for MM4_read_reply_report.RES  |
| MM Status Code          | OM             | The status code of the MM at the time when the CDR is generated  |
| Status Text             | O <sub>M</sub> | This field includes a more detailed technical status of the message at the point in time when the CDR is generated |
| Record Time Stamp       | OM             | Time of generation of the CDR  |
| Local Record Sequence   |                | Consecutive record number created by this node. The number is allocated  |
| Number                  |                | sequentially including all CDR types   |
| Record extensions       | Oc             | A set of network/manufacturer specific extensions to the record. Conditioned                                       |
|                         |                | upon the existence of an extension   |

#### Table 6.1.2.9 : Recipient MM4 Read reply report Request record (R4RRq-CDR)

#### 6.1.2.10 Recipient MM4 Read reply report Response CDR (R4RRs-CDR)

If enabled, a Recipient MM4 Read reply report Response Charging Data Record (R4RRs-CDR) shall be produced in the recipient MMS Relay/Server if and when the recipient MMS Relay/Server receives an MM4\_read\_reply\_report.RES from the originator MMS Relay/Server.

| Field                 | Category | Description  |
|-----------------------|----------|--|
| Record Type           | М        | Recipient MM4 Read reply report Response record                              |
| Recipient MMS         | М        | IP address or domain name of the recipient MMS Relay/Server                  |
| Relay/Server Address  |          |  |
| Originator MMS        | М        | IP address or domain name of the originator MMS Relay/Server                 |
| Relay/Server Address  |          |  |
| Message ID            | М        | The MM identification provided by the originator MMS Relay/Server            |
| 3GPP MMS Version      | OM       | The MMS version of the originator MMS Relay/Server                           |
| Request Status Code   | OM       | The status code of the MM as received in the MM4_read_reply_report.RES       |
| Status Text           | Oc       | This field includes a more detailed technical status if received in the      |
|                       |          | MM4_read_reply_report.RES corresponding to the Request Status Code           |
| Record Time Stamp     | OM       | Time of generation of the CDR  |
| Local Record Sequence | OM       | Consecutive record number created by this node. The number is allocated      |
| Number                |          | sequentially including all CDR types   |
| Record extensions     | Oc       | A set of network/manufacturer specific extensions to the record. Conditioned |
|                       |          | upon the existence of an extension   |

| Table 6.1.2.10 : Recipient MM4 DeliveryRead reply report Response record (R4DRRs-CDR) | ) |
|---|---|
|   |   |

## 6.1.2.11 Recipient MM1 Cancellation CDR (R1C-CDR)

If enabled, a Recipient MM1 Cancellation Charging Data Record (R1C-CDR) shall be produced in the recipient MMS Relay/Server if and when the recipient MMS Relay/Server receives an MM1\_Cancel.RES from the recipient MMS user agent.

| Field                                  | Category       | Description   |
|--|----------------|---|
| Record Type                            | М              | Recipient MM1 Cancellation record   |
| Recipient MMS<br>Relay/Server Address  | М              | IP address or domain name of the recipient MMS Relay/Server   |
| Originator MMS<br>Relay/Server Address | М              | IP address or domain name of the originator MMS Relay/Server  |
| Cancel ID                              | М              | The identification of the cancelled MM  |
| 3GPP MMS Version                       | OM             | The MMS version of the originator MMS Relay/Server  |
| Request Status Code                    | OM             | The status code of the cancellation as received in the MM1_Cancel.RES   |
| Record Time Stamp                      | OM             | Time of generation of the CDR   |
| Local Record Sequence<br>Number        | O <sub>M</sub> | Consecutive record number created by this node. The number is allocated sequentially including all CDR types    |
| Record extensions                      | O <sub>C</sub> | A set of network/manufacturer specific extensions to the record. Conditioned upon the existence of an extension |

#### Table 6.1.2.11 : Recipient MM1 Cancellation record (R1C-CDR)

#### 6.1.2.12 Recipient MM Deletion CDR (RMD-CDR)

If enabled, a Recipient MM Deletion Charging Data Record (RMD-CDR) shall be produced in the recipient MMS Relay/Server if and when:

- a) the recipient MMS Relay/Server decides to abandon processing of the MM at any point after receiving the corresponding MM4\_forward.REQ; or
- b) the recipient MMS Relay/Server decides to delete the MM because of expiry of storage time, which may either be indicated in the submit request or governed by operator procedure(e.g. after successful MM delivery); or
- c) The recipient MMS Relay/Server decides to delete the MM prior to the expiry of storage time because it received a request to delete a deferred MM (i.e. MM for that retrieval has been deferred) from the Recipient MMS User Agent in the corresponding MM1\_delete.REQ and before an MM1\_cancel.REQ, if any, is sent to the Recipient MMS User Agent.

Abandoning the processing of the MM implies that there remains no knowledge of the MM in the recipient MMS Relay/Server.

The status code indicates the precise reason for abandoning or deleting the MM with respect to the MMS transactions specified in 3GPP TS 23.140 [201].

A special case is where the recipient MMS Relay/Server is also the forwarding MMS Relay/Server. In this case only the Originator MM Deletion CDR specified in subclause 6.1.1.8 is required.

| Field                                  | Category       | Description  |
|--|----------------|--|
| Record Type                            | М              | Recipient MM Deletion record   |
| Originator MMS Relay/Server<br>Address | М              | IP address or domain name of the originator MMS Relay/Server   |
| Recipient MMS Relay/Server<br>Address  | O <sub>M</sub> | IP address or domain name of the recipient MMS Relay/Server  |
| Message ID                             | М              | The MM identification provided by the originator MMS Relay/Server  |
| Message size                           | OM             | The total size of the MM content   |
| MM Status Code                         | OM             | The status code of the MM at the time when the CDR is generated  |
| Status Text                            | O <sub>M</sub> | This field includes a more detailed technical status of delivering the message                                     |
| Record Time Stamp                      | OM             | Time of generation of the CDR  |
| Local Record Sequence Number           | O <sub>M</sub> | Consecutive record number created by this node. The number is allocated sequentially including all CDR types       |
| Record extensions                      | O <sub>C</sub> | A set of network/manufacturer specific extensions to the record.<br>Conditioned upon the existence of an extension |

#### Table 6.1.2.12 : Recipient MM Deletion record (RMD-CDR)

# 6.1.3 MMS records for forwarding MMS Relay/Server

## 6.1.3.1 Forwarding CDR (F-CDR)

If enabled, a Forwarding Charging Data Record (F-CDR) shall be produced in the forwarding MMS Relay/Server on receipt of an MM1\_forward.REQ if and when the forwarding MMS Relay/Server responds with an MM1\_forward.RES indicating acceptance.

| Field                                  | Category       | Description  |
|--|----------------|--|
| Record Type                            | M              | MM Forwarding record   |
| Forwarding MMS<br>Relay/Server Address | М              | IP address or domain name of the forwarding MMS Relay/Server   |
| Message ID                             | М              | The MM identification provided by the originator MMS Relay/Server  |
| Forwarding address                     | М              | One or more addresses of the forwarding MMS User Agent (i.e., of the MMS User Agent that has sent the MM1_forward.REQ)   |
| Recipients address list                | М              | The address(es) of the recipient MMS User Agent(s) of the forwarded MM.<br>Multiple addresses are possible   |
| Charge Information                     | OM             | The charged party indication and charge type   |
| Time of Expiry                         | Oc             | The desired date of expiry or duration of time prior to expiry for the MM if<br>specified by the forwarding MMS User Agent   |
| Earliest Time Of Delivery              | Oc             | This field contains either the earliest time to deliver the MM or the number of seconds to wait before delivering the MM   |
| Delivery Report Requested              | Ом             | This field indicates whether a delivery report has been requested by the forwarding MMS User Agent or not  |
| Read reply requested                   | OM             | A request for read reply report as specified in the MM1_forward.REQ  |
| Message reference                      | М              | A reference, e.g., URI, for the MM as specified in the MM1_forward.REQ   |
| MM Status Code                         | OM             | The status code of the MM at the time when the CDR is generated  |
| Status Text                            | Ом             | This field includes a more detailed technical status of the message at the point in time when the CDR is generated   |
| Record Time Stamp                      | OM             | Time of generation of the CDR  |
| Local Record Sequence<br>Number        | O <sub>M</sub> | Consecutive record number created by this node. The number is allocated sequentially including all CDR types   |
| MMBox Storage Information              | Oc             | A set of parameters related to the MMBox management. This parameter is only present if the MMBox feature is supported by the MMS Relay/Server and storage of the MM was requested by the forwarding MMS User Agent (i.e., of the MMS User Agent that has sent the MM1_forward.REQ) |
| Reply Charging                         | Oc             | A request for reply-charging if specified by the forwarding MMS User Agent   |
| Reply Deadline                         | Oc             | In case of reply-charging the latest time of submission of replies granted to the recipient(s) as specified by the forwarding MMS User Agent   |
| Reply Charging Size                    | Oc             | In case of reply-charging the maximum size for reply-MM(s) granted to the recipient(s) as specified by the forwarding MMS User Agent   |
| Serving network identity               | OM             | SGSN PLMN Identifier (MCC and MNC) used during this record   |
| Record extensions                      | O <sub>C</sub> | A set of network/manufacturer specific extensions to the record. Conditioned upon the existence of an extension  |

| Table 6.1.3.1 : MM Forwarding record (F-CDR | Table 6.1.3.1 | : MM I | Forwarding | record | (F-CDR) |
|---|---------------|--------|------------|--------|---------|
|---|---------------|--------|------------|--------|---------|

# 6.1.4 Service records for MMS Relay/Server supporting MMBoxes

## 6.1.4.1 MMBox MM1 Store CDR (Bx1S-CDR)

If enabled, an MMBox MM1 Store Charging Data Record (Bx1S-CDR) shall be produced in the MMS Relay/Server if and when the MMS Relay/Server responds with an MM1\_mmbox\_store.RES to the MMS User Agent.

| Field                       | Category | Description  |
|-----------------------------|----------|--|
| Record Type                 | М        | MMBox MM1 Store record   |
| MMS                         | М        | An address of the MMS Relay/Server   |
| Relay/Server                |          |  |
| Address                     |          |  |
| Managing address            | М        | The address of the managing MMS User Agent (i.e., of the MMS User Agent that has sent the MM1_mmbox_store.REQ) |
| Access                      | OM       | A unique identifier delivered by the used access network domain of the originator MMS                          |
| Correlation                 |          | User Agent   |
| Content type                | OM       | The content type of the MM content   |
| Message size                | OM       | The size of the MM   |
| Message                     | OM       | A reference to the newly stored or updated MM, suitable for subsequent usage (e.g.: with                       |
| Reference                   |          | MM1_retrieve.REQ and MM1_mmbox_delete.REQ)   |
| MM State                    | OM       | The state of the MM. If not present when the Message Reference is from a notification                          |
|                             |          | request, defaults to New. No value is assumed when the Message Reference refers to an already stored MM        |
| MM Flags                    | Oc       | If available, the keyword flags of the MM. There are no defaults   |
| Store status                | Oc       | The status code of the request to store the MM as received in the MM1_store.RES                                |
| Store Status Text           | Oc       | This field includes a more detailed technical description of the store status at the point in                  |
|                             |          | time when the CDR is generated. This field is only present if the store status is present                      |
| Sequence                    | OM       | Record number  |
| Number                      |          |  |
| Time Stamp                  | OM       | Time of generation of the CDR  |
| Serving network<br>identity | Oc       | If present this parameter holds the SGSN PLMN Identifier (MCC and MNC) used during this record                 |
| RAT Type                    | Oc       | The radio access technology used during this record. Only applicable for online charging.                      |
| Record                      | Oc       | A set of network/manufacturer specific extensions to the record  |
| extensions                  |          |  |

#### Table 6.1.4.1 : MMBox MM1 Store record (Bx1S-CDR)

## 6.1.4.2 MMBox MM1 View CDR (Bx1V-CDR)

If enabled, an MMBox MM1 View Charging Data Record (Bx1V-CDR) shall be produced in the MMS Relay/Server if and when the MMS Relay/Server has sent an MM1\_mmbox\_view.RES to the MMS User Agent.

#### Table 6.1.4.2 : MMBox MM1 View record (Bx1V-CDR)

| Field                    | Category       | Description  |
|--------------------------|----------------|--|
| Record Type              | М              | MMBox MM1 View record  |
| MMS                      | М              | An address of the MMS Relay/Server.  |
| Relay/Server             |                |  |
| Address                  |                |  |
| Managing                 | М              | The address of the managing MMS User Agent (i.e., of the MMS User Agent that has sent  |
| address                  |                | the MM1_mmbox_view.REQ).   |
| Access                   | OM             | A unique identifier delivered by the used access network domain of the originator MMS User   |
| Correlation              |                | Agent.   |
| Attributes list          | O <sub>M</sub> | A list of information elements that are to be returned as a group for each MM to be listed in the MM1_mmbox_view.RES. If absent, the default list (i.e. Message ID, Date and time, Sender address, Subject, Message size, MM State, and MM Flags) shall apply.                     |
| Message<br>Selection     | Ом             | A list of MM State or MM Flags keywords (e.g. new or draft) or a list of Message Reference by which MMs within the MMBox can be selected. If both are absent, a listing of all MMs currently stored within the MMBox shall be selected.  |
| Start                    | Ом             | A number, indicating the index of the first MM of those selected to have information elements returned in the response. If this is absent, the first item selected is returned.  |
| Limit                    | Ом             | A number indicating the maximum number of selected MMs to their information elements returned in the response. If this is absent, information elements from all remaining MMs are returned.  |
| Totals requested         | O <sub>M</sub> | This field indicates whether the current total number of messages and/or size contained by the MMBox has been requested by the managing MMS User Agent.  |
| Quotas<br>requested      | Ом             | This field indicates whether the current message and/or size quotas (i.e. the maximum number of messages allowed and/or the maximum size allowed) has been requested by the managing MMS User Agent.   |
| MM listing               | Ом             | The requested listing of the selected MMs, which shall be one or more groups of information elements, one for each MM listed. Each MM group shall include: a Message Reference, and may include additional information elements as well. If absent, no MMs were found or selected. |
| Request Status<br>Code   | O <sub>M</sub> | The status code of the request to view the MM as received in the MM1_view.RES.   |
| Status Text              | O <sub>C</sub> | This field includes the status text as received in the MM1_view.RES corresponding to the Request Status Code. Present only if provided in the MM1_view.RES.  |
| Totals                   | Oc             | The total number of messages and/or octets for the MMBox, identified with Messages or<br>Octets, respectively, depending upon the presence of Totals in the request.   |
| Quotas                   | O <sub>C</sub> | The quotas of the MMBox in messages and/or octets identified with Messages or Octets, respectively, depending upon the presence of Quotas in the request.  |
| Sequence<br>Number       | O <sub>M</sub> | Record number.   |
| Time Stamp               | OM             | Time of generation of the CDR.   |
| Serving network identity | Oc             | If present this parameter holds the SGSN PLMN Identifier (MCC and MNC) used during this record.  |
| RAT Type                 | Oc             | The radio access technology used during this record. Only applicable for online charging.  |
| Record<br>extensions     | Oc             | A set of network/manufacturer specific extensions to the record.   |

## 6.1.4.3 MMBox MM1 Upload CDR (Bx1U-CDR)

If enabled, an MMBox MM1 Upload Charging Data Record (Bx1U-CDR) shall be produced in the MMS Relay/Server if and when the MMS Relay/Server has sent an MM1\_mmbox\_upload.RES to the MMS User Agent.

| Table 6.1.4.3 : MMBox | MM1 | Upload record ( | (Bx1U-CDR) |
|-----------------------|-----|-----------------|------------|
|-----------------------|-----|-----------------|------------|

| Field                        | Category       | Description  |
|------------------------------|----------------|--|
| Record Type                  | М              | MMBox MM1 Upload record  |
| MMS Relay/Server<br>Address  | М              | An address of the MMS Relay/Server.  |
| Managing address             | М              | The address of the managing MMS User Agent (i.e., of the MMS User Agent that sends the MM1_mmbox_upload.REQ).  |
| Access Correlation           | Ом             | A unique identifier delivered by the used access network domain of the originator MMS User Agent.  |
| Message class                | Oc             | The class of the MM (e.g., personal, advertisement, information service) if provided by the MMS User Agent.  |
| Upload Time                  | OM             | The time and date at which the MM was uploaded (time stamp).   |
| Time of Expiry               | O <sub>C</sub> | The desired date of expiry or duration of time prior to expiry for the MM if specified by the originator MMS User Agent  |
| Earliest Time Of<br>Delivery | Oc             | This field contains either the earliest time to deliver the MM or the number of seconds to wait before delivering the MM if specified by the originator MMS User Agent |
| Priority                     | O <sub>C</sub> | This field indicates the priority (importance) of the message if specified by the MMS User Agent,  |
| MM State                     | OM             | The state of the MM. Will default to the Draft state if absent   |
| MM Flags                     | O <sub>C</sub> | If available, the keyword flags of the MM. There are no defaults.  |
| Content type                 | OM             | The content type of the MM content.  |
| Message size                 | OM             | The size of the MM.  |
| Message<br>Reference         | O <sub>M</sub> | A reference to the newly stored MM, suitable for subsequent usage (e.g.: with MM1_retrieve.REQ, MM1_mmbox_delete.REQ, etc.).   |
| Request Status<br>Code       | O <sub>M</sub> | The status code of the request to view the MM as received in the MM1_upload.RES.   |
| Status Text                  | O <sub>C</sub> | This field includes the status text as received in the MM1_upload.RES corresponding to the Request Status Code. Present only if provided in the MM1_upload.RES.        |
| Sequence Number              | OM             | Record number.   |
| Time Stamp                   | OM             | Time of generation of the CDR.   |
| Serving network identity     | O <sub>C</sub> | If present this parameter holds the SGSN PLMN Identifier (MCC and MNC) used during this record.  |
| RAT Type                     | O <sub>C</sub> | The radio access technology used during this record. Only applicable for online charging.  |
| Record extensions            | Oc             | A set of network/manufacturer specific extensions to the record.   |

## 6.1.4.4 MMBox MM1 Delete CDR (Bx1D-CDR)

If enabled, an MMBox MM1 Delete Charging Data Record (Bx1D-CDR) shall be produced in the MMS Relay/Server if and when the MMS Relay/Server has sent an MM1\_mmbox\_delete.RES to the MMS User Agent.

| Field                       | Category       | Description   |  |
|-----------------------------|----------------|---|--|
| Record Type                 | М              | MMBox MM1 Delete record   |  |
| MMS Relay/Server<br>Address | М              | An address of the MMS Relay/Server.   |  |
| Managing address            | М              | The address of the managing MMS User Agent (i.e., of the MMS User Agent that sends the MM1_mmbox_upload.REQ).   |  |
| Access Correlation          | O <sub>M</sub> | A unique identifier delivered by the used access network domain of the originator MMS User Agent.   |  |
| Message<br>Reference        | Oc             | A reference to the message in error, if any, to which the following information elements apply  |  |
| Request Status<br>Code      | O <sub>M</sub> | The status code of the request to view the MM as received in the MM1_delete.RES.  |  |
| Status Text                 | Oc             | This field includes the status text as received in the MM1_delete.RES corresponding to the Request Status Code. Present only if provided in the MM1_delete.RES. |  |
| Sequence Number             | OM             | Record number.  |  |
| Time Stamp                  | OM             | Time of generation of the CDR.  |  |
| Serving network<br>identity | Oc             | If present this parameter holds the SGSN PLMN Identifier (MCC and MNC) used during this record.   |  |
| RAT Type                    | O <sub>C</sub> | The radio access technology used during this record. Only used for online charging.   |  |
| Record extensions           | O <sub>C</sub> | A set of network/manufacturer specific extensions to the record.  |  |

## 6.1.5 MMS records for MMS VAS applications

The following subclauses specify CDRs created in the originator MMS Relay/Server based on messages flowing over the MM7 reference point. Unless otherwise specified, the CDR parameters are copied from the corresponding MM7 message parameters as applicable.

#### 6.1.5.1 MM7 Submission CDR (MM7S-CDR)

If enabled, an MM7 Submission Charging Data Record (MM7S-CDR) shall be produced in the MMS Relay/Server for each MM submitted in an MM7\_submit.REQ by a VASP to the MMS Relay/Server if and when the MMS Relay/Server responds with an MM7\_submit.RES. The operator can configure whether this CDR, if enabled, shall only be created for MM7\_submit.RES indicating acceptance of the submitted MM, or also for the unsuccessful submissions.

| Field                              | Category                         | Description   |  |
|------------------------------------|----------------------------------|---|--|
| Record Type                        | M                                | MM7 Submission record.  |  |
| Originator MMS                     | М                                | .IP address or domain name of originator MMS Relay/Server.  |  |
| Relay/Server Address               |                                  |   |  |
| Linked ID                          | С                                | This field is present in the CDR only if the MM defines a correspondence to a previous message that was delivered by the MMS Relay/Server. The MM identification provided by the originator MMS Relay/Server. |  |
| VASP ID                            | М                                | Identifier of the VASP for this MMS Relay/Server  |  |
| VAS ID                             | М                                | Identifier of the originating application.  |  |
| Message ID                         | М                                | The MM identification provided by the originator MMS Relay/Server.  |  |
| Originator Address                 | М                                | The address of the MM originator.   |  |
| Recipients address list            | М                                | The address(es) of the recipient MMS User Agent(s) of the MM. Multiple addresses are possible if the MM is not a reply MM.  |  |
| Service code                       | Oc                               | Charging related information that is used directly for billing purposes   |  |
| Content type                       | М                                | The content type of the MM content.   |  |
| Content Class                      | Oc                               | This field classifies the content of the MM to the smallest content class to which the MM belongs, if specified in the MM7_submit_REQ   |  |
| DRM Content                        | Oc                               | This field indicates if the MM contains DRM-protected content, if specified in the MM7_submit_REQ   |  |
| Adaptations                        | Oc                               | This field indicates if the originator allows adaptation of the content (default True), if specified in the MM7_submit_REQ  |  |
| MM component list                  | OM                               | The list of media components with volume size.  |  |
| Message size                       | M                                | The total size of the MM content.   |  |
| Message class                      | O <sub>C</sub>                   | The class selection such as personal, advertisement, information service if specified in the MM7_submit_REQ.  |  |
| Charge Information                 | O <sub>M</sub>                   | The charged party indication and charge type e.g. the sending, receiving, both parties, third party or neither.   |  |
| Submission Time                    | Oc                               | The time at which the MM was submitted from the VASP if specified in the MM7_submit_REQ.  |  |
| Time of Expiry                     | Oc                               | The desired date of expiry or duration of time prior to expiry for the MM if specified by the VASP  |  |
| Earliest Time Of<br>Delivery       | С                                | This field contains either the earliest time to deliver the MM or the number of seconds to wait before delivering the MM if specified by the VASP   |  |
| Delivery Report<br>Requested       | O <sub>M</sub>                   | This field indicates whether a delivery report has been requested by the VASP or not.   |  |
| Reply Charging                     | Oc                               | A request for reply-charging if specified by the VASP   |  |
| Read reply requested               | O <sub>M</sub>                   | A request for read reply report as specified in the MM7_submit.REQ.   |  |
| Reply Deadline                     | O <sub>C</sub>                   | In case of reply-charging the latest time of submission of replies granted to the recipient(s) as specified by the VASP   |  |
| Reply Charging Size                | Oc                               | In case of reply-charging the maximum size for reply-MM(s) granted to the recipient(s) as specified by the VASP   |  |
| Priority                           | Oc                               | The priority (importance) of the message if specified by the VASP   |  |
| Charged Party ID                   | Oc                               | The address of the third party which is expected to pay for the MM.   |  |
| Message Distribution<br>Indicator  | O <sub>C</sub>                   | This field is present if specified in the MM7_submit.REQ<br>If set to "false" the VASP has indicated that content of the MM is not intended for<br>redistribution.  |  |
| De mus et Otetus Os de             | 0                                | If set to "true" the VASP has indicated that content of the MM can be redistributed.  |  |
| Request Status Code<br>Status Text | O <sub>M</sub><br>O <sub>C</sub> | The status code of the associated MM7_submit_REQ<br>This field includes a more detailed technical status of the message at the point in time  |  |
| MSCF Information                   | Oc                               | when the CDR is generated. This field is only present if the MM submission is rejected.<br>A set of parameters provided by the MSCF when interacting with the MMS R/S via the                                 |  |
| Applic-ID                          | Oc                               | MM10 interface prior to the MM7_submit.RES<br>If present, this field holds the identification of the destination application that the<br>underlying MMS abstract message was addressed to.                    |  |
| Reply-Applic-ID                    | O <sub>C</sub>                   | If present, this parameter indicates a "reply path", i.e. the identifier of the application to which delivery reports, read-reply reports and reply-MMs are addressed.  |  |
| Aux-Applic-Info                    | O <sub>C</sub>                   | If present, this parameter indicates additional application/implementation specific control information.  |  |
| Record Time Stamp                  | O <sub>M</sub>                   | Time of generation of the CDR.  |  |
| Local Record                       | O <sub>M</sub>                   | Consecutive record number created by this node. The number is allocated sequentially  |  |
| Sequence Number                    |                                  | including all CDR types.  |  |
| Record extensions                  | Oc                               | A set of network/manufacturer specific extensions to the record. Conditioned upon the existence of an extension.  |  |

Table 6.1.5.1 : MM7 Submission CDR (MM7S-CDR)

#### 6.1.5.2 MM7 Deliver Request CDR (MM7DRq-CDR)

If enabled, a MM7 Deliver Request Charging Data Record (MM7DRq-CDR) shall be produced in the MMS Relay/Server if and when the MMS Relay/Server sends an MM7\_deliver.REQ to the recipient MMS VASP.

| Field                           | Category       | Description   |  |
|---------------------------------|----------------|---|--|
| Record Type                     | М              | MM7 Deliver Request record.   |  |
| Recipient MMS                   | М              | IP address or domain name of the recipient MMS Relay/Server.  |  |
| Relay/Server Address            |                |   |  |
| Linked ID                       | С              | This field is present in the CDR only if the MM defines a correspondence to a previous message that was delivered by the MMS Relay/Server. The MM identification provided by the originator MMS Relay/Server. |  |
| Reply Charging ID               | С              | This field is present in the CDR only if the MM is a reply-MM to an original MM.<br>The Reply-Charging ID is the Message ID of the original MM.   |  |
| Originator address              | М              | The address of the MMS User Agent as used in the MM7_deliver_REQ.   |  |
| Recipient address               | М              | The address of the MM recipient of the MM.  |  |
| MM component list               | OM             | The list of media components with volume size.  |  |
| Message size                    | O <sub>M</sub> | The total size of the MM content.   |  |
| Content type                    | М              | The content type of the MM content.   |  |
| MMS User Agent<br>Capabilities  | Oc             | Information about the capabilities of the MMS User Agent that originated the MM. Present only if provided in the MM7_deliver.REQ.   |  |
| Priority                        | Oc             | The priority (importance) of the message if specified by the VASP   |  |
| Applic-ID                       | Oc             | If present, this field holds the identification of the destination application that the underlying MMS abstract message was addressed to.   |  |
| Reply-Applic-ID                 | Oc             | If present, this parameter indicates a "reply path", i.e. the identifier of the application to which delivery reports, read-reply reports and reply-MMs are addressed.  |  |
| Aux-Applic-Info                 | Oc             | If present, this parameter indicates additional application/implementation specific control information.  |  |
| Record Time Stamp               | OM             | Time of generation of the CDR   |  |
| Local Record Sequence<br>Number | O <sub>M</sub> | Consecutive record number created by this node. The number is allocated sequentially including all CDR types.   |  |
| Record extensions               | O <sub>C</sub> | A set of network/manufacturer specific extensions to the record. Conditioned upon the existence of an extension.  |  |

Table 6.1.5.2 : MM7 Deliver Request record (MM7DRq -CDR)

## 6.1.5.3 MM7 Deliver Response CDR (MM7DRs-CDR)

If enabled, a MM7 Deliver Response Charging Data Record (MM7DRs-CDR) shall be produced in the MMS Relay/Server if and when the MMS Relay/Server receives an MM7\_deliver.RES from the recipient MMS VASP.

| Field                 | Category | Description   |  |
|-----------------------|----------|---|--|
| Record Type           | М        | MM7 Deliver Response record.  |  |
| Recipient MMS         | М        | IP address or domain name of the recipient MMS Relay/Server.                        |  |
| Relay/Server Address  |          |   |  |
| Message ID            | М        | The MM identification provided by the originator MMS Relay/Server.                  |  |
| Recipient address     | М        | The address of the MM recipient of the MM.  |  |
| Service code          | Oc       | Charging related information that is used directly for billing purposes             |  |
| Request Status Code   | OM       | The status code of the associated MM7_deliver_REQ                                   |  |
| Status Text           | OM       | This field includes a more detailed technical status of the message at the point in |  |
|                       |          | time when the CDR is generated.   |  |
| Record Time Stamp     | OM       | Time of generation of the CDR   |  |
| Local Record Sequence | OM       | Consecutive record number created by this node. The number is allocated             |  |
| Number                |          | sequentially including all CDR types.   |  |
| Record extensions     | Oc       | A set of network/manufacturer specific extensions to the record. Conditioned        |  |
|                       |          | upon the existence of an extension.   |  |

## 6.1.5.4 MM7 Cancel CDR (MM7C-CDR)

If enabled, an MM7 Cancel Charging Data Record (MM7C-CDR) shall be produced in the MMS Relay/Server if and when the MMS Relay/Server has sent an MM7\_cancel.RES to the MMS VASP.

| Table 6.1.5.4 : MM7 | Cancel record | (MM7C-CDR) |
|---------------------|---------------|------------|
|---------------------|---------------|------------|

| Field                | Category       | Description  |
|----------------------|----------------|--|
| Record Type          | М              | MM7 Cancel record  |
| Recipient MMS        | М              | IP address or domain name of recipient MMS Relay/Server.   |
| Relay/Server Address |                |  |
| VASP ID              | М              | Identifier of the VASP for this MMS Relay/Server   |
| VAS ID               | М              | Identifier of the originating application.   |
| Message ID           | М              | The MM identification provided by the originator MMS Relay/Server.   |
| Originator Address   | М              | The address of the MM originator.  |
| Content Class        | Oc             | This field classifies the content of the MM to the smallest content class to which the MM belongs, if specified in the MM7_cancel_REQ                                  |
| DRM Content          | Oc             | This field indicates if the MM contains DRM-protected content, if specified in the MM7_ cancel_REQ   |
| Adaptations          | Oc             | This field indicates if the originator allows adaptation of the content (default True), if specified in the MM7_ cancel_REQ  |
| Request Status Code  | OM             | The status code of the associated MM7_cancel.REQ.  |
| Status Text          | Oc             | This field includes the status text as received in the MM7_cancel.RES corresponding to the Request Status Code. Present only if provided in the MM7_cancel.RES.        |
| Applic-ID            | Oc             | If present, this field holds the identification of the destination application that the<br>underlying MMS abstract message was addressed to.                           |
| Reply-Applic-ID      | Oc             | If present, this parameter indicates a "reply path", i.e. the identifier of the application to which delivery reports, read-reply reports and reply-MMs are addressed. |
| Aux-Applic-Info      | O <sub>C</sub> | If present, this parameter indicates additional application/implementation specific control information.   |
| Sequence Number      | OM             | Record number.   |
| Time Stamp           | OM             | Time of generation of the CDR.   |
| Record extensions    | O <sub>C</sub> | A set of network/manufacturer specific extensions to the record.   |

## 6.1.5.5 MM7 Replace CDR (MM7R-CDR)

If enabled, an MM7 Replace Charging Data Record (MM7R-CDR) shall be produced in the MMS Relay/Server if and when the MMS Relay/Server has sent an MM7\_replace.RES to the MMS VASP.

| Field                | Category       | Description   |
|----------------------|----------------|---|
| Record Type          | M              | MM7 Replace record  |
| Recipient MMS        | М              | IP address or domain name of recipient MMS Relay/Server.  |
| Relay/Server Address |                |   |
| VASP ID              | М              | Identifier of the VASP for this MMS Relay/Server  |
| VAS ID               | М              | Identifier of the originating application.  |
| Message ID           | М              | The MM identification provided by the originator MMS Relay/Server.  |
| Originator Address   | М              | The address of the MM originator.   |
| Service code         | Oc             | Charging related information that is used directly for billing purposes   |
| Content type         | М              | The content type of the MM content.   |
| Submission time      | Oc             | The time at which the MM was submitted from the VASP if specified in the  |
|                      |                | MM7_replace_REQ.  |
| Time of Expiry       | Oc             | The desired date of expiry or duration of time prior to expiry for the MM if specified by   |
|                      |                | the VASP  |
| Earliest Time Of     | Oc             | This field contains either the earliest time to deliver the MM or the number of seconds   |
| Delivery             |                | to wait before delivering the MM if specified by the VASP   |
| Request Status Code  | OM             | The status code of associated MM7_replace.REQ.  |
| Status Text          | Oc             | This field includes the status text as received in the MM7_replace.RES corresponding to the Request Status Code. Present only if provided in the MM7_replace.RES. |
| Applic-ID            | Oc             | If present, this field holds the identification of the destination application that the   |
|                      |                | underlying MMS abstract message was addressed to.   |
| Reply-Applic-ID      | Oc             | If present, this parameter indicates a "reply path", i.e. the identifier of the application to  |
|                      |                | which delivery reports, read-reply reports and reply-MMs are addressed.   |
| Aux-Applic-Info      | Oc             | If present, this parameter indicates additional application/implementation specific<br>control information.   |
| Sequence Number      | O <sub>M</sub> | Record number   |
| Time Stamp           | O <sub>M</sub> | Time of generation of the CDR.  |
| Record extensions    |                |   |
| Record extensions    | Oc             | A set of network/manufacturer specific extensions to the record.  |

#### 6.1.5.6 MM7 Delivery Report Request CDR (MM7DRRq-CDR)

If enabled, a MM7 Delivery Report Request Charging Data Record (MM7DRRq-CDR) shall be produced in the MMS Relay/Server if and when the MMS Relay/Server sends an MM7\_delivery\_report.REQ to the MMS VASP.

| Field                           | Category       | Description  |
|---------------------------------|----------------|--|
| Record Type                     | М              | MM7 Delivery Report Requestrecord.   |
| Recipient MMS                   | OM             | IP address or domain name of the recipient MMS Relay/Server.   |
| Relay/Server Address            |                |  |
| Message ID                      | М              | The MM identification provided by the originator MMS Relay/Server.   |
| Originator address              | OM             | The address of the VAS that submitted the original MM.   |
| Recipient address               | М              | The address of the MM recipient of the MM.   |
| MM Date and time                | М              | Date and time the MM was handled (retrieved, expired, rejected, etc.) as specified in the MM7_delivery_report.REQ.   |
| MM Status Code                  | М              | The status code of the delivered MM as received in the MM7_delivery_report.RES.  |
| MM Status Text                  | Oc             | This field includes the status text as received in the MM7_delivery_report.RES corresponding to the MM Status Code. Present only if provided in the MM7_delivery_report.RES. |
| MMS User Agent<br>Capabilities  | Oc             | Information about the capabilities of the MMS User Agent that originated the MM. Present only if provided in the MM7_delivery_report.REQ.                                    |
| Applic-ID                       | O <sub>C</sub> | If present, this field holds the identification of the destination application that the<br>underlying MMS abstract message was addressed to.                                 |
| Reply-Applic-ID                 | Oc             | If present, this parameter indicates a "reply path", i.e. the identifier of the application to which delivery reports, read-reply reports and reply-MMs are addressed.       |
| Aux-Applic-Info                 | Oc             | If present, this parameter indicates additional application/implementation specific control information.   |
| Record Time Stamp               | OM             | Time of generation of the CDR  |
| Local Record Sequence<br>Number | Ом             | Consecutive record number created by this node. The number is allocated sequentially including all CDR types.  |
| Record extensions               | O <sub>C</sub> | A set of network/manufacturer specific extensions to the record. Conditioned upon the existence of an extension.   |

#### 6.1.5.7 MM7 Delivery Report Response CDR (MM7DRRs-CDR)

If enabled, an MM7 Delivery Report Response Charging Data Record (MM7DRRs-CDR) shall be produced in the MMS Relay/Server if and when the MMS Relay/Server receives an MM7\_delivery\_report.RES from the MMS VASP.

| Field                           | Category       | Description   |
|---------------------------------|----------------|---|
| Record Type                     | М              | MM7 Delivery Report Response record.  |
| Recipient MMS                   | OM             | IP address or domain name of the recipient MMS Relay/Server.  |
| Relay/Server Address            |                |   |
| Message ID                      | М              | The MM identification provided by the originator MMS Relay/Server.  |
| Originator address              | OM             | The address of the VAS that submitted the original MM.  |
| Recipient address               | М              | The address of the MM recipient of the MM.  |
| Request Status Code             | OM             | The status code of the associated MM7_delivery_report.REQ.  |
| Status Text                     | Oc             | This field includes the status text as received in the MM7_delivery_report.RES corresponding to the Request Status Code. Present only if provided in the MM7_delivery_report.RES. |
| Record Time Stamp               | OM             | Time of generation of the CDR   |
| Local Record Sequence<br>Number | O <sub>M</sub> | Consecutive record number created by this node. The number is allocated sequentially including all CDR types.   |
| Record extensions               | Oc             | A set of network/manufacturer specific extensions to the record. Conditioned upon the existence of an extension.  |

Table 6.1.5.7 : MM7 Delivery Report Response record (MM7DRRs-CDR)

#### 6.1.5.8 MM7 Read reply report Request CDR (MM7RRq-CDR)

If enabled, a MM7 Read reply report Request Charging Data Record (MM7RRq-CDR) shall be produced in the MMS Relay/Server if and when the recipient MMS Relay/Server sends an MM7\_read reply\_report.REQ to the MMS VASP.

| Table 6.1.5.8 : MM7 Read reply report Request re- | cord (MM7RRq-CDR) |
|---|-------------------|
|---|-------------------|

| Field                                 | Category       | Description   |
|---------------------------------------|----------------|---|
| Record Type                           | М              | MM7 Read reply report Requestrecord.  |
| Recipient MMS<br>Relay/Server Address | O <sub>M</sub> | IP address or domain name of the recipient MMS Relay/Server.  |
| Message ID                            | М              | The MM identification provided by the originator MMS Relay/Server.  |
| Originator address                    | OM             | The address of the VAS that submitted the original MM.  |
| Recipient address                     | М              | The address of the MM recipient of the MM.  |
| MM Date and time                      | М              | Date and time the MM was handled (retrieved, expired, rejected, etc.) as specified in the MM7_Read reply_report.REQ.  |
| Read Status                           | М              | The status of the MM (e.g. Read, deleted without being read, etc.) as sent in the MM7_read_reply_report.REQ.  |
| MM Status Text                        | Oc             | This field includes the status text as received in the MM7_read reply_report.RES corresponding to the Read Status. Present only if provided in the MM7_read reply_report.REQ. |
| Applic-ID                             | Oc             | If present, this field holds the identification of the destination application that the underlying MMS abstract message was addressed to.                                     |
| Reply-Applic-ID                       | Oc             | If present, this parameter indicates a "reply path", i.e. the identifier of the application to which delivery reports, read-reply reports and reply-MMs are addressed.        |
| Aux-Applic-Info                       | Oc             | If present, this parameter indicates additional application/implementation specific control information.  |
| Record Time Stamp                     | OM             | Time of generation of the CDR   |
| Local Record Sequence<br>Number       | Ом             | Consecutive record number created by this node. The number is allocated sequentially including all CDR types.   |
| Record extensions                     | Oc             | A set of network/manufacturer specific extensions to the record. Conditioned upon the existence of an extension.  |

## 6.1.5.9 MM7 Read reply report Response CDR (MM7RRs-CDR)

If enabled, an MM7 Read reply report Response Charging Data Record (MM7RRs-CDR) shall be produced in the MMS Relay/Server if and when the MMS Relay/Server receives an MM7\_Read reply\_report.RES from the originator MMS VASP.

| Table 6.1.5.9 : MM7 Read reply report Response record (MM7RRs-CDR | ) |
|---|---|
|---|---|

| Field                 | Category | Description   |
|-----------------------|----------|---|
| Record Type           | М        | MM7 Read reply report Response record.  |
| Recipient MMS         | OM       | IP address or domain name of the recipient MMS Relay/Server.  |
| Relay/Server Address  |          |   |
| Message ID            | М        | The MM identification provided by the originator MMS Relay/Server.  |
| Originator address    | OM       | The address of the VAS that submitted the original MM.  |
| Recipient address     | М        | The address of the MM recipient of the MM.  |
| Request Status Code   | OM       | The status code of the associated MM7_read reply_report.REQ.  |
| Status Text           | Oc       | This field includes the status text as received in the MM7_read reply_report.RES corresponding to the Request Status Code. Present only if provided in the MM7_read reply_report.RES. |
| Record Time Stamp     | OM       | Time of generation of the CDR   |
| Local Record Sequence | OM       | Consecutive record number created by this node. The number is allocated   |
| Number                |          | sequentially including all CDR types.   |
| Record extensions     | Oc       | A set of network/manufacturer specific extensions to the record. Conditioned upon the existence of an extension.  |

#### 6.1.5.10 MM7 Extended Cancel CDR (MM7EC-CDR)

If enabled, an MM7 Extended Cancel Charging Data Record (MM7EC-CDR) shall be produced in the MMS Relay/Server if and when the MMS Relay/Server has sent an MM7\_extended\_cancel.RES to the MMS VASP.

| Field                                 | Category       | Description  |
|---------------------------------------|----------------|--|
| Record Type                           | М              | MM7 Extended Cancel record                                       |
| Recipient MMS<br>Relay/Server Address | М              | IP address or domain name of recipient MMS Relay/Server.         |
| VASP ID                               | М              | Identifier of the VASP for this MMS Relay/Server                 |
| VAS ID                                | М              | Identifier of the originating application.                       |
| Cancel ID                             | М              | The identification of the cancelled MM                           |
| Request Status Code                   | OM             | The status code of the associated MM7_cancel.REQ.                |
| Sequence Number                       | OM             | Record number.   |
| Time Stamp                            | OM             | Time of generation of the CDR.                                   |
| Record extensions                     | O <sub>C</sub> | A set of network/manufacturer specific extensions to the record. |

#### 6.1.5.11 MM7 Extended Replace CDR (MM7ER-CDR)

If enabled, an MM7 Extended Replace Charging Data Record (MM7ER-CDR) shall be produced in the MMS Relay/Server if and when the MMS Relay/Server has sent an MM7\_extended\_replace.RES to the MMS VASP.

| Field                | Category       | Description   |
|----------------------|----------------|---|
| Record Type          | М              | MM7 Extended Replace record   |
| Recipient MMS        | М              | IP address or domain name of recipient MMS Relay/Server.                                |
| Relay/Server Address |                |   |
| VASP ID              | М              | Identifier of the VASP for this MMS Relay/Server  |
| VAS ID               | М              | Identifier of the originating application.  |
| Message ID           | М              | The MM identification provided by the originator MMS Relay/Server.                      |
| Service code         | Oc             | Charging related information that is used directly for billing purposes                 |
| Content type         | М              | The content type of the MM content.   |
| Submission time      | Oc             | The time at which the MM was submitted from the VASP if specified in the                |
|                      |                | MM7_replace_REQ.  |
| Earliest Time Of     | O <sub>C</sub> | This field contains either the earliest time to deliver the MM or the number of seconds |
| Delivery             |                | to wait before delivering the MM if specified by the VASP                               |
| Request Status Code  | OM             | The status code of associated MM7_extended_replace.REQ.                                 |
| Sequence Number      | OM             | Record number   |
| Time Stamp           | OM             | Time of generation of the CDR.  |
| Record extensions    | O <sub>C</sub> | A set of network/manufacturer specific extensions to the record.                        |

#### Table 6.1.5.11 : MM7 Extended Replace Record (MM7ER-CDR) Image: Complexity of the second second

# 6.2 Data description for MMS online charging

## 6.2.1 Ro message contents

The MMS Relay/Server generate Debit / Reserve Units information that can be transferred from the CTF to the OCF. For this purpose, MMS online charging utilises the *Debit Units and Reserve Units* procedure that is specified in the 3GPP Debit / Reserve Units operation in TS 32.299 [50].

The *Debit / Reserve Units* procedure employs the *Debit / Reserve Units Request* and *Debit / Reserve Units Response* messages.

Table 6.2.1 describes the use of these messages for MMS online charging.

Table 6.2.1 : MMS Online Charging Messages contens

| Command-Name                   | Source           | Destination      |
|--------------------------------|------------------|------------------|
| Debit / Reserve Units Request  | MMS Relay/Server | OCS              |
| Debit / Reserve Units Response | OCS              | MMS Relay/Server |

This sub-clause describes the different fields used in the credit control messages.

Note that not for all structured fields the individual parameters are listed in the table. Detailed descriptions of the fields are provided in TS 32.299 [50].

#### 6.2.1.1 Debit / Reserve Units Request Message

Table 6.2.1.1 illustrates the basic structure of a *Debit / Reserve Units Request* message message from MMS Relay/Server as used for MMS online charging.

| Table 6.2.1.1 : Debit / Reser | ve Units Request Mes | sage Contents for MMS |
|-------------------------------|----------------------|-----------------------|
|-------------------------------|----------------------|-----------------------|

| Field                   | Category | Description  |
|-------------------------|----------|--|
| Session Identifier      | М        | This field identifies the operation session.                                       |
| Originator Host         | М        | This field contains the identification of the source point of the operation.       |
| Originator Domain       | М        | This field contains the realm of the operation originator.                         |
| Destination Domain      | М        | This field contains the realm of the operation destination.                        |
| Operation Identifier    | М        | This field is a unique operation identifier.                                       |
| Operation Token         | М        | This field contains the service identifier.  |
| Operation Type          | М        | This field defines the transfer type: event for event based charging and start,    |
|                         |          | interim, stop for session based charging.  |
| Operation Number        | М        | This field contains the sequence number of the transferred messages.               |
| Destination Host        | Oc       | This field contains the identification of the destination point of the operation.  |
| User Name               | Oc       | This field contains the identification of the user.                                |
| Origination State       | -        | Not used for MMS in 3GPP.  |
| OrignationTimestamp     | Oc       | This field contains the time when the operation is requested.                      |
| Subscriber Identifier   | Ом       | This field contains the identification of the mobile subscriber (i.e. MSISDN) that |
|                         |          | uses the requested service.  |
| Termination Cause       |          | Not used for MMS in 3GPP.  |
| Requested-Action        | Oc       | This field contains the requested action.  |
| Multiple Operation      | OM       | This field indicate the occurrence of multiple operations.                         |
| Multiple Unit Operation | Oc       | This field contains the parameter for the quota management.                        |
| Subscriber Equipment    | -        | Not used for MMS in 3GPP.  |
| Number                  |          |  |
| Proxy Information       | Oc       | This field contains the parameter of the proxy.                                    |
| Route Information       | Oc       | This field contains the parameter of the route.                                    |
| Service Information     | Ом       | This field holds the MMS specific parameter and is described in clause 6.3.        |

#### 6.2.1.2 Debit / Reserve Units Response Message

Table 6.2.1.2 illustrates the basic structure of a Debit / Reserve Units Response message as used for MMS charging. This message is always used by the OCS as specified below, independent of the receiving MMS Relay/Server and the operation type that is being replied to.

| Field                             | Category | Description   |
|-----------------------------------|----------|---|
| Session Identifier                | М        | This field identifies the operation session.                                      |
| Operation Result                  | М        | This field identifies the result of the operation.                                |
| Originator Host                   | М        | This field contains the identification of the source point of the operation.      |
| Originator Domain                 | М        | This field contains the realm of the operation originator.                        |
| Operation Identifier              | М        | This field is a unique operation identifier.                                      |
| Operation Type                    | М        | This field defines the transfer type: event for event based charging and start,   |
|                                   |          | interim, stop for session based charging.   |
| Operation Number                  | М        | This field contains the sequence number of the transferred messages.              |
| Operation Failover                | -        | Not used for MMS in 3GPP.   |
| Multiple Unit Operation           | Oc       | This field contains the parameter for the quota management.                       |
| <b>Operation Failure Action</b>   | Oc       | This field defines the operation if a failure has occurred at the OCS for ECUR.   |
| Operation Event Failure<br>Action | Oc       | This field defines the operation if a failure has occurred at the OCS for IEC.    |
| Redirection Host                  | -        | Not used for MMS in 3GPP.   |
| Redirection Host Usage            | -        | Not used for MMS in 3GPP.   |
| Redirection Cache Time            | -        | Not used for MMS in 3GPP.   |
| Proxy Information                 | Oc       | This field contains the parameter of the proxy.                                   |
| Route Information                 | Oc       | This field contains the parameter of the route.                                   |
| Failed parameter                  | Oc       | This field contains missing and/or unsupported parameter that caused the failure. |
| Service Information               | -        | Not used for MMS in 3GPP.   |

# 6.3 MMS Charging specific parameters

The MMS Information parameter used for MMS charging is provided in the Service Information parameter.

## 6.3.1 MMS charging information assignment for Service Information

The components in the Service Information that are use for MMS charging can be found in table 6.3.1.

| Field                      | Category       | Description  |
|----------------------------|----------------|--|
| Service Information        | O <sub>M</sub> | This is a structured field and holds the 3GPP specific parameter as defined in TS 32.299 [50]. For MMS Charging the MMS-Information and PS-Information are used. |
| MMS Information            | O <sub>M</sub> | This is a structured field and holds the MMS specific parameters. The details are defined in table 6.3.2.  |
| SMS Information            | Oc             | This is a structured field and holds PS specific parameters relevant to MMS. The complete structure is defined in TS 32.274 [34].                                |
| Originator SCCP<br>Address | O <sub>C</sub> | This field holds the SCCP calling address used to receive the MMS.   |
| Recipient Info             | Oc             | This field holds recipient information for the MMS. It occurs at most one time in the MMS delivery case.   |
| PS Information             | Oc             | This is a structured field and holds PS specific parameters relevant to MMS. The complete structure is defined in TS 32.251 [11].                                |
| 3GPP User Location Info    | Oc             | This field holds the information about the location of the subscriber during the MMS transaction. Only applicable to online charging.                            |
| 3GPP RAT Type              | Oc             | This field holds information about the radio access technology used for the MMS transaction. Only applicable to online charging.                                 |
| PDP Address                | Oc             | This field holds the IP address used by the subscriber for the MMS transaction.  |

 Table 6.3.1 : Service Information used for MMS Charging

# 6.3.2 Definition of the MMS charging Information

MMS specific charging information is provided within the MMS Information. The detailed structure of the MMS Information parameter can be found in table 6.3.2.

| Field                       | Category       | Description   |
|-----------------------------|----------------|---|
| Originator Address          | O <sub>C</sub> | This field holds the address (Public User ID: SIP URL, E.164, etc.) of the party generating the MMS.  |
| Recipient Address           | Oc             | This field holds the address (Public User ID: SIP URL, E.164, etc.) of the party to whom the MMS is sent.   |
| Correlation Information     | OM             | Bearer correlation information  |
| Submission Time             | Oc             | The time at which the MM was submitted or forwarded as specified in the corresponding MM1 message.  |
| MM Content Type             | Oc             | The content type of the MM content.   |
| Priority                    | O <sub>C</sub> | The priority (importance) of the message if specified by the originator MMS User Agent.   |
| Message ID                  | Oc             | This field holds the MM identification provided by the originator MMS Relay/Server.   |
| Message Type                | Oc             | This field holds the type of the message according to the MMS transactions e.g. submission, delivery.   |
| Message Size                | Oc             | This field holds the total size of the MMS.   |
| Message Class               | Oc             | The class of the MM (e.g., personal, advertisement, information service) if specified by the originator MMS User Agent.   |
| Delivery Report Requested   | Oc             | This field indicates whether a delivery report has been requested by the originator MMS User Agent or not.  |
| Read Reply Report Requested | Oc             | A request for read reply report as specified in the MM1 message.  |
| MMBox Storage Requested     | Oc             | This parameter is only present if the MMBox feature is supported by the MMS Relay/Server and storage of the MM was requested by originator MMS User Agent (i.e., of the MMS User Agent that has sent the MM1_submit.REQ). |
| Applic ID                   | O <sub>C</sub> | This field holds the identification of the destination application that the<br>underlying MMS abstract message was addressed to.  |
| Reply Applic ID             | O <sub>C</sub> | This field holds the identifier of a "reply path", i.e. the identifier of the application to which delivery reports, read-reply reports and reply-MMs are addressed.  |
| Aux Applic Info             | Oc             | This field holds additional application/implementation specific control information.  |
| Content Class               | O <sub>C</sub> | This field classifies the content of the MM to the smallest content class to which the MM belongs   |
| DRM Content                 | Oc             | This field indicates if the MM contains DRM-protected content.  |
| Adaptations                 | Oc             | This field indicates if the originator allows adaptation of the content (default True).   |
| VAS Identifier              | O <sub>C</sub> | This field indicates the VAS that originated the MM. Only present in MM1 Retrieval and if the MM was received over an MM7 interface.  |
| VASP Identifier             | O <sub>C</sub> | This field indicates the VASP that originated the MM. Only present in MM1 Retrieval and if the MM was received over an MM7 interface.   |

#### Table 6.3.2 : Structure of the MMS Information

# 6.3.3 Detailed Message Format for Online charging

Editor's note: TBD.

## 6.3.4 Formal MMS charging parameter description

#### 6.3.4.1 MMS charging information for CDRs

The detailed definitions, abstract syntax and encoding of the MMS CDR parameters are specified in TS 32.298 [51].

## 6.3.4.2 MMS charging information for charging events

The detailed charging event parameter definitions are specified in 3GPP TS 32.299 [50].

# Annex A (informative): Bibliography

| a)           | The 3GPP charging specifications   |  |  |  |  |  |  |
|--------------|--|--|--|--|--|--|--|
| -            | 3GPP TS 32.251: "Telecommunication management; Charging management; Packet Switched (PS) domain charging".   |  |  |  |  |  |  |
| -            | 3GPP TS 32.252: "Telecommunication management; Charging management; Wireless Local Area Network (WLAN) charging".  |  |  |  |  |  |  |
| -            | 3GPP TS 32.260: "Telecommunication management; Charging management; IP Multimedia Subsystem (IMS) charging".   |  |  |  |  |  |  |
| -            | 3GPP TS 32.271: "Telecommunication management; Charging management; Location Services (LCS) charging".   |  |  |  |  |  |  |
| -            | 3GPP TS 23.125: "Overall High Level Functionality and Architecture Impacts of Flow Based Charging; Stage 2"  |  |  |  |  |  |  |
| b)           | Common 3GPP specifications   |  |  |  |  |  |  |
| -            | 3GPP TS 22.101: "Service aspects; Service Principles".   |  |  |  |  |  |  |
| -            | 3GPP TS 22.115: "Service aspects; Charging and billing".   |  |  |  |  |  |  |
| -            | 3GPP TS 23.002: "Network Architecture".  |  |  |  |  |  |  |
| -            | 3GPP TS 23.003: "Numbering, addressing and identification".  |  |  |  |  |  |  |
| -            | 3GPP TS 27.001: "General on Terminal Adaptation Functions (TAF) for Mobile Stations (MS)".   |  |  |  |  |  |  |
| <b>c</b> )   | other Domain and Service specific 3GPP / ETSI specifications   |  |  |  |  |  |  |
| -            |  |  |  |  |  |  |  |
| <b>d</b> )   | Relevant ITU Recommendations   |  |  |  |  |  |  |
| -            | ITU-T Recommendation D.93: "Charging and accounting in the international land mobile telephone service (provided via cellular radio systems)".   |  |  |  |  |  |  |
| -            | ITU-T Recommendation E.164: "The international public telecommunication numbering plan".   |  |  |  |  |  |  |
| -            | ITU-T Recommendation Q.767: "Application of the ISDN user part of CCITT signalling System No.7 for international ISDN interconnections".   |  |  |  |  |  |  |
| -            | ITU-T Recommendation X.25: "Interface between Data Terminal Equipment (DTE) and Data Circuit-terminating Equipment (DCE) for terminals operating in the packet mode and connected to public data networks by dedicated circuit". |  |  |  |  |  |  |
| -            | ITU-T Recommendation X.121: "International numbering plan for public data networks".   |  |  |  |  |  |  |
| <b>e</b> )   | Relevant IETF RFCs   |  |  |  |  |  |  |
| IETF RFC 959 | IETF RFC 959 (1985): "File Transfer Protocol".   |  |  |  |  |  |  |

IETF RFC 1350: "The TFT Protocol (Revision 2)"

# Annex B (informative): Change history

| Change history      |       |                         |      |     |  |     |        |        |
|---------------------|-------|-------------------------|------|-----|--|-----|--------|--------|
| Date                |       | TSG Doc.                | CR   | Rev |  | Cat | Old    | New    |
| Sep<br>2003         | SA_21 | SP-<br>030412           |      |     | Submitted to TSG SA#21 for Information   |     | 1.0.0  |        |
| Sep<br>2004         | SA_25 | SP-<br>040555           |      |     | Submitted to TSG SA#25 for Approval  |     | 2.0.0  | 6.0.0  |
| Dec<br>2004         | SA_26 | SP-<br>040780           | 0001 |     | Introduce Application Data in MMS Charging – Align with T2's TS 23.140 (MMS6)  | F   | 6.0.0  | 6.1.0  |
| Dec<br>2004         | SA_26 |                         | 0002 |     | Introduce Content Adaptation in MMS Charging – Align with T2's 23.140 (MMS6)   | F   | 6.0.0  | 6.1.0  |
| Dec<br>2004         | SA_26 |                         | 0003 |     | Correction on VASP MMS CDR triggers  | F   | 6.0.0  | 6.1.0  |
| Mar<br>2005         | SA_27 | SP-<br>050031           | 0004 |     | Align MM10 charging functionality with T2's TS 23.140  | F   | 6.1.0  | 6.2.0  |
| 2003<br>Mar<br>2005 | SA_27 |                         | 0005 |     | Charge MMS VASP for getting Terminal Capabilities information - Align with T2's TS 23.140  | F   | 6.1.0  | 6.2.0  |
| Mar<br>2005         | SA_27 | SP-<br>050031           | 0006 |     | Correct condition for generating a MM Deletion CDR - Align with T2's TS 23.140   | F   | 6.1.0  | 6.2.0  |
| Mar<br>2005         | SA_27 | SP-<br>050031           | 0007 |     | Extension of the charging functionality for MM cancellation and replacement Align with T2's TS 23.140  | F   | 6.1.0  | 6.2.0  |
| Jun 2005            | SA_28 | SP-<br>050277           | 8000 |     | Correction to scope  | F   | 6.2.0  | 6.3.0  |
| Jun 2005            | SA_28 | SP-                     | 0009 |     | Correction to references   | F   | 6.2.0  | 6.3.0  |
| Jun 2005            | SA_28 | 050277<br>SP-<br>050277 | 0010 |     | Corrections and alignments   | F   | 6.2.0  | 6.3.0  |
| Sep                 | SA_29 |                         | 0011 |     | Correct use of Content Type information  | F   | 6.3.0  | 6.4.0  |
| 2005<br>Sep<br>2005 | SA_29 |                         | 0012 |     | Correct MMS triggers for offline charging  | F   | 6.3.0  | 6.4.0  |
| 2003<br>Sep<br>2005 | SA_29 | SP-<br>050440           | 0013 |     | Correct VASP MMS Recipient Charging – Align with TS 22.140   | F   | 6.3.0  | 6.4.0  |
| Dec<br>2005         | SA_30 | SP-<br>050701           | 0014 |     | Align with 32.299: remove CC-Subsession-Id, CC-Correlation-Id, User-<br>Name and Acct-Multi-Session-Id from the relevant parts of the CCR and CCA messages | F   | 6.4.0  | 6.5.0  |
| Dec<br>2005         | SA_30 | SP-<br>050701           | 0016 |     | Use of User location information and RAT type in MMS charging - Align with 22.140 requirements   | F   | 6.4.0  | 6.5.0  |
| Mar<br>2006         | SA_31 |                         | 0017 |     | Correct the use of Immediate Event Charging (IEC) as an online charging principle for MMS - Align with 32.299  | F   | 6.5.0  | 6.6.0  |
| Jun 2007            | SA_36 |                         | 0018 |     | Correction to failure handling procedures for online charging  | F   | 6.6.0  | 7.0.0  |
| Sep<br>2007         | SA_37 |                         | 0020 |     | Correction on MMBox charging - Align with 32.299   | A   | 7.0.0  | 7.1.0  |
| Dec<br>2008         | SA_42 |                         | 0021 | _   | Correction on Multiple Unit Operation category   | F   | 7.1.0  | 7.2.0  |
| Dec<br>2008         | SA_42 |                         |      |     | Upgrade to Release 8   |     |        | 8.0.0  |
| Dec<br>2009         | -     | -                       | -    | -   | Update to Rel-9 version (MCC)  | -   | 8.0.0  | 9.0.0  |
| Oct 2010            | SA_49 | SP-<br>100497           | 0022 |     | Correction on MMS Online Charging principles   | D   | 9.0.0  | 9.1.0  |
| Mar<br>2011         | SA_51 | SP-<br>110109           | 0023 | 1   | Add E.164 harmonized address format to the current E.212 in MMS Charging   | F   | 9.1.0  | 10.0.0 |
| Sep<br>2011         |       |                         |      |     | Correction of CR history (9.2.0 instead of 10.0.0)   |     | 10.0.0 | 10.0.1 |

# History

| Document history |                          |  |  |  |  |
|------------------|--------------------------|--|--|--|--|
| V10.0.1          | October 2011 Publication |  |  |  |  |
|                  |                          |  |  |  |  |
|                  |                          |  |  |  |  |
|                  |                          |  |  |  |  |
|                  |                          |  |  |  |  |