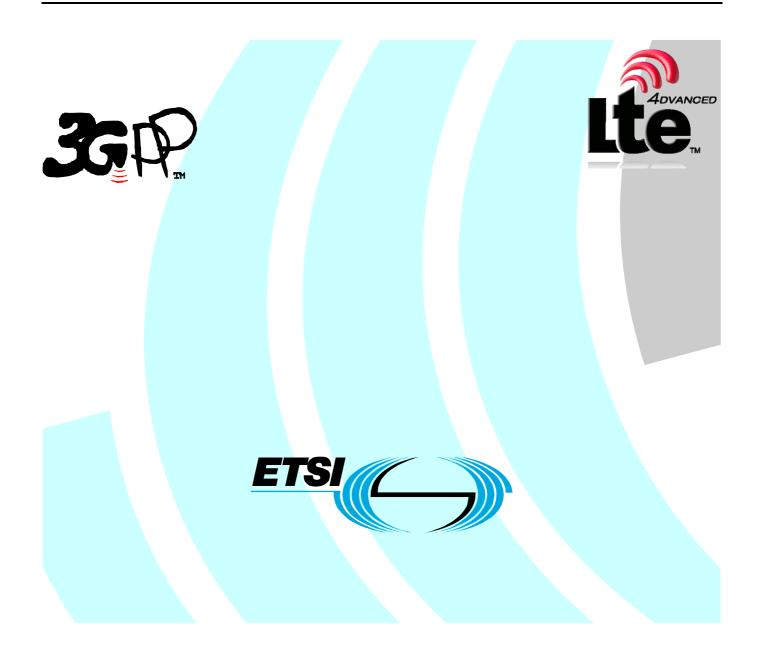
ETSI TS 132 572 V10.0.0 (2011-04)

Technical Specification

Universal Mobile Telecommunications System (UMTS); LTE; Telecommunication management; Home Node B (HNB) and Home eNode B (HeNB) management; Type 2 interface models and mapping functions (3GPP TS 32.572 version 10.0.0 Release 10)



Reference RTS/TSGS-0532572va00

> Keywords LTE, UMTS

ETSI

650 Route des Lucioles F-06921 Sophia Antipolis Cedex - FRANCE

Tel.: +33 4 92 94 42 00 Fax: +33 4 93 65 47 16

Siret N° 348 623 562 00017 - NAF 742 C Association à but non lucratif enregistrée à la Sous-Préfecture de Grasse (06) N° 7803/88

Important notice

Individual copies of the present document can be downloaded from: http://www.etsi.org

The present document may be made available in more than one electronic version or in print. In any case of existing or perceived difference in contents between such versions, the reference version is the Portable Document Format (PDF). In case of dispute, the reference shall be the printing on ETSI printers of the PDF version kept on a specific network drive within ETSI Secretariat.

Users of the present document should be aware that the document may be subject to revision or change of status. Information on the current status of this and other ETSI documents is available at <u>http://portal.etsi.org/tb/status/status.asp</u>

If you find errors in the present document, please send your comment to one of the following services: <u>http://portal.etsi.org/chaircor/ETSI_support.asp</u>

Copyright Notification

No part may be reproduced except as authorized by written permission. The copyright and the foregoing restriction extend to reproduction in all media.

> © European Telecommunications Standards Institute 2011. All rights reserved.

DECTTM, **PLUGTESTSTM**, **UMTSTM**, **TIPHON**TM, the TIPHON logo and the ETSI logo are Trade Marks of ETSI registered for the benefit of its Members.

3GPP[™] is a Trade Mark of ETSI registered for the benefit of its Members and of the 3GPP Organizational Partners.

LTE[™] is a Trade Mark of ETSI currently being registered

for the benefit of its Members and of the 3GPP Organizational Partners.

GSM® and the GSM logo are Trade Marks registered and owned by the GSM Association.

Intellectual Property Rights

IPRs essential or potentially essential to the present document may have been declared to ETSI. The information pertaining to these essential IPRs, if any, is publicly available for **ETSI members and non-members**, and can be found in ETSI SR 000 314: "Intellectual Property Rights (IPRs); Essential, or potentially Essential, IPRs notified to ETSI in respect of ETSI standards", which is available from the ETSI Secretariat. Latest updates are available on the ETSI Web server (http://webapp.etsi.org/IPR/home.asp).

Pursuant to the ETSI IPR Policy, no investigation, including IPR searches, has been carried out by ETSI. No guarantee can be given as to the existence of other IPRs not referenced in ETSI SR 000 314 (or the updates on the ETSI Web server) which are, or may be, or may become, essential to the present document.

Foreword

This Technical Specification (TS) has been produced by ETSI 3rd Generation Partnership Project (3GPP).

The present document may refer to technical specifications or reports using their 3GPP identities, UMTS identities or GSM identities. These should be interpreted as being references to the corresponding ETSI deliverables.

The cross reference between GSM, UMTS, 3GPP and ETSI identities can be found under <u>http://webapp.etsi.org/key/queryform.asp</u>.

Contents

| Intelle | ectual Property Rights | 2 | | | | |
|---|--|-----------------------|--|--|--|--|
| Forew | /ord | 2 | | | | |
| Forew | /ord | 4 | | | | |
| Introd | uction | 4 | | | | |
| 1 | Scope | 5 | | | | |
| 2 | References | | | | | |
| 3 3.1 3.2 | Definitions and abbreviations Definitions Abbreviations | 6 | | | | |
| 4 4.1 4.2 | Basic Aspects General System context | 6 | | | | |
| 5 | Information Object Classes | 6 | | | | |
| 6 | Interface Definition | 7 | | | | |
| 7 7.1 7.2 7.2.1 7.2.2 7.3 7.3.1 | Mapping Function General Configuration management HNB provisioning support (O) HeNB provisioning support (O) Fault management Handling of "Expedited handling" and "Queued handling" alarms. | 7 7 8 8 8 | | | | |
| Annex A (informative): Change history10 | | | | | | |
| Histor | History1 | | | | | |

Foreword

This Technical Specification has been produced by the 3rd Generation Partnership Project (3GPP).

The contents of the present document are subject to continuing work within the TSG and may change following formal TSG approval. Should the TSG modify the contents of the present document, it will be re-released by the TSG with an identifying change of release date and an increase in version number as follows:

Version x.y.z

where:

- x the first digit:
 - 1 presented to TSG for information;
 - 2 presented to TSG for approval;
 - 3 or greater indicates TSG approved document under change control.
- y the second digit is incremented for all changes of substance, i.e. technical enhancements, corrections, updates, etc.
- z the third digit is incremented when editorial only changes have been incorporated in the document.

Introduction

The present document is part of a TS-family covering the 3rd Generation Partnership Project Technical Specification Group Services and System Aspects, Telecommunication management; as identified below:

- 32.571 "Telecommunication management; Home Node B (HNB) and Home eNode B (HeNB) management; Type 2 interface concepts and requirements"
- 32.572: "Telecommunication management; Home Node B (HNB) and Home eNode B (HeNB) management; Type 2 interface models and mapping functions"

1 Scope

The present document describes requirements and concepts including architecture supporting Home NB and Home eNB OAM&P for interface Type 2.

2 References

The following documents contain provisions which, through reference in this text, constitute provisions of the present document.

- References are either specific (identified by date of publication, edition number, version number, etc.) or non-specific.
- For a specific reference, subsequent revisions do not apply.
- For a non-specific reference, the latest version applies. In the case of a reference to a 3GPP document (including a GSM document), a non-specific reference implicitly refers to the latest version of that document *in the same Release as the present document*.
- [1] 3GPP TR 21.905: "Vocabulary for 3GPP Specifications".
- [2] 3GPP TS 32.101: "Telecommunication management; Principles and high level requirements".
- [3] 3GPP TS 32.102: "Telecommunication management; Architecture".
- [4] 3GPP TS 32.622: "Generic network resources Integration Reference Point (IRP); Network Resource Model (NRM)".
- [5] 3GPP TS 32.583 Procedure flows for Type 1 interface HNB to HMS
- [6] 3GPP TS 32.602 Basic CM Integration Reference Point (IRP); Information Service (IS)
- [7] 3GPP TS 32.602 Bulk CM Integration Reference Point (IRP); Information Service (IS)
- [8] 3GPP TS 32.593 Procedure flows for Type 1 interface HeNB to HeNB Management System
- [9] 3GPP TS 32.584 XML definitions for Type 1 interface HNB to HNB Management System
- [10] 3GPP TS 32.594 XML definitions for Type 1 interface HeNB to HeNB Management System
- [11] 3GPP TS 32.111-2: "Telecommunication management; Fault Management; Part 2: Alarm Integration Reference Point (IRP): Information Service (IS)"
- [12] 3GPP TS 32.582: "Telecommunications management; Home Node B (HNB) Operations, Administration, Maintenance and Provisioning (OAM&P); Information model for Type 1 interface HNB to HNB Management System (HMS)".
- [13] 3GPP TS 32.342 File Transfer (FT) Integration Reference Point (IRP): Information Service (IS)
- [14] 3GPP TS 32.772 Home Node B Subsystem (HNS); Network Resource Model (NRM); Integration Reference Point (IRP); Information Service (IS)

3 Definitions and abbreviations

For the purposes of this document, the terms and definitions given in TS 21.905 [1], TS 32.101 [2] and TS 32.102 [3] and in the following sub-clause 3.1 apply. Same term may be defined in different documents. The precedence rule, applicable to this document, is in the order of: this document, TS 32.101 [2], TS 32.102 [3], TS 21.905 [1].

3.1 Definitions

There is no additional definition defined in this subclause.

3.2 Abbreviations

For the purposes of the present document, the following abbreviations apply:

| File Transfer |
|-----------------------------|
| Home Node B |
| Home eNode B |
| HNB Management System |
| HeNB Management System |
| Home Node B Subsystem |
| Information Object Classes |
| Integration Reference Point |
| Network Resource Model |
| |

4 Basic Aspects

4.1 General

4.2 System context

The general definition of the System Context for the present IRP is found in 3GPP TS 32.150 [1] subclause 4.7. Only System Context A applies to this document. In addition, the IRP(s) relevant to the present document are shown.

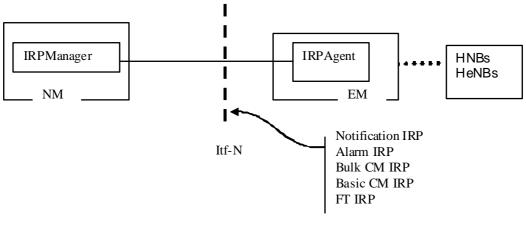


Figure 1: System Context

5 Information Object Classes

This specification does not define its own classes. It uses those defined in Home Node B Subsystem (HNS) [14].

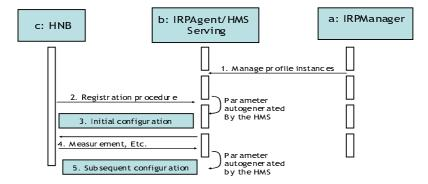
6 Interface Definition

This document does not define its own Interface definition. It re-uses Alarm IRP [11], FT IRP [13], Basic CM IRP [6] and Bulk CM IRP [7].

7 Mapping Function

- 7.1 General
- 7.2 Configuration management
- 7.2.1 HNB provisioning support (O)

This subclause applies to HNB case.



IRPManager needs to create an HNBProfile instance. Before doing so, IRPManager

- a) Creates a dataset holding information that will be referred to by the to-be-created HNBProfile.configuration. IRPManager names this dataset using the File Naming Convention of Annex A of [13]. The file name shall contain the specificIRP_extension field which is set to "HNB". The file schema is defined in subclause 4.2.2 of [9].
- b) Prepares the value of the attribute criterion and attribute userLabel of the to-be-created HNBProfile.
- c) Creates the HNBProfile instance using Basic CM IRP IS createMO of [6] or using Bulk CM IRP IS BulkCmCreateMo (Create MO Sub-operation) of [7]..

In case Basic CM IRP is used for the instance creation, IRPManager reception of:

- ➤ A createMO positive response or a notifyObjectCreation means:
 - The instance has been created successfully;
- ➤ A createMO negative response means:
 - The instance has not been created and the response can include the failure reason.

In case Bulk CM IRP is used for the instance creation, IRPManager reception of:

- ➤ A notifyObjectCreation means:
 - The instance has been created successfully;

It is noted that in case Bulk CM IRP is used for the instance creation, the BulkCMIRP can record the outcome of the instance creation attempt in the session log. The IRPManager can obtain the session log (see clause 7.3.6 of [7]) if it wants to determine if the instance is created successfully or not.

The above description is part of interaction 1.

IRPManager should not remove the dataset referred to by HNBProfile.configuration as long as the HNBProfile instance exists. This is because an IRPAgent may not make a local copy of the dataset during HNBProfile instance creation and therefore needs to read the dataset during the HNB registration.

IRPManager should not modify the dataset referred to by HNBProfile.configuration as long as the HNBProfile instance exists. This is to guarantee an IRPAgent behaviour that is independent of the IRPAgent implemention choices, such as:

- 1. IRPAgent creates its local copy of the dataset when the HNBProfile is in existence and uses the local copy during HNB registration;
- 2. IRPAgent does not make a local copy of the dataset but reads the dataset during HNB registration.

Interaction 2 is the interactions 5.1, 5.2, 5.3, 5.4, 5.3-bis and 5.4-bis of Clause 5.2.1 of [5].

Via interaction 5.1 (see Clause 5.2.1 of [5]), HNB informs IRPAgent- Serving HMS of the HNB location, the HNB ID, etc, called (in the context of this document) the registration information.

IRPAgent- Serving HMS identifies a stored HNBProfile.criterion that corresponds to the registration information. It then identifies the corresponding HNBProfile.configuration.

In case IRPAgent- Serving HMS identifies more than one stored HNBProfile.criterion that corresponds to the registration information. It then identifies the corresponding HNBProfile.configuration, IRPAgent-Serving HMS would decide which HNBProfile.configuration would be used.

Via interaction 5.3 or 5.4-bis (see Clause 5.2.1 of [5]), IRPAgent – Serving HMS configures the HNB using the identified HNBProfile.configuration.

7.2.2 HeNB provisioning support (O)

This subclause applies to HeNB case.

This subclause is identical to 7.2.1 except:

- 'HNB' is replaced by 'HeNB'
- 'HMS' is replaced by 'HeMS'
- References [5] and [9] are replaced by [8] and [10].

7.3 Fault management

7.3.1 Handling of "Expedited handling" and "Queued handling" alarms

HNB raises alarms of various categories, two of which are called "Expedited handling" and "Queue handling". HNB uses TR-069 RPC Methods to send the "Expedited handling" and "Queue handling" categories of alarms (see Clause 6.2.4 of [12]). HNB does not use TR-069 RPC Methods to send other categories of alarms.

On reception of the HNB alarms sent by TR-069 RPC Methods, the mapping function (F) shall process the alarm and decide if

- a) There exists no AlarmInformation [11] in AlarmList [11] corresponding to the newly received alarm or
- b) There exists an AlarmInformation in AlarmList corresponding to the newly received alarm. There is a difference in value of perceivedSeverity of the newly received alarm and that of the corresponding AlarmInformation and the former value is not Cleared.
- c) There exists an AlarmInformation in AlarmList corresponding to the newly received alarm. There is a difference in value of perceivedSeverity of the newly received alarm and that of the corresponding AlarmInformation and the former value is Cleared.

In case of a), a new AlarmInformation is added in the AlarmList. The IRPManager, who has a subscription with NotificationIRP, is notified via notifyNewAlarm if the added AlarmInformation satisfies the subscription filter constraint.

In case of b), the corresponding AlarmInformation perceivedSeverity is changed. The IRPManager, who has a subscription with NotificationIRP, is notified via notifyChangedAlarm if the subject AlarmInformation satisfies the subscription filter constraint.

In case of c), the corresponding AlarmInformation is removed from the AlarmList if it has been acknowledged; else its perceivedSeverity is changed to Cleared. The IRPManager, who has a subscription with NotificationIRP, is notified via notifyClearedAlarm if the subject AlarmInformation satisfies the subscription filter constraint.

Annex A (informative): Change history

| Change history | | | | | | | | | | |
|----------------|-------|-----------|----|-----|---|-------|--------|--|--|--|
| Date | TSG # | TSG Doc. | CR | Rev | Subject/Comment | Old | New | | | |
| 2010-03 | SA#47 | SP-100056 | | | Presentation to SA for information and approval | | 1.0.0 | | | |
| 2010-03 | | | | | Publication of SA approved version | 1.0.0 | 9.0.0 | | | |
| 2011-03 | - | - | - | - | Update to Rel-10 version (MCC) | 9.0.0 | 10.0.0 | | | |

History

| Document history | | | | | | | | |
|------------------|------------|-------------|--|--|--|--|--|--|
| V10.0.0 | April 2011 | Publication | | | | | | |
| | | | | | | | | |
| | | | | | | | | |
| | | | | | | | | |
| | | | | | | | | |