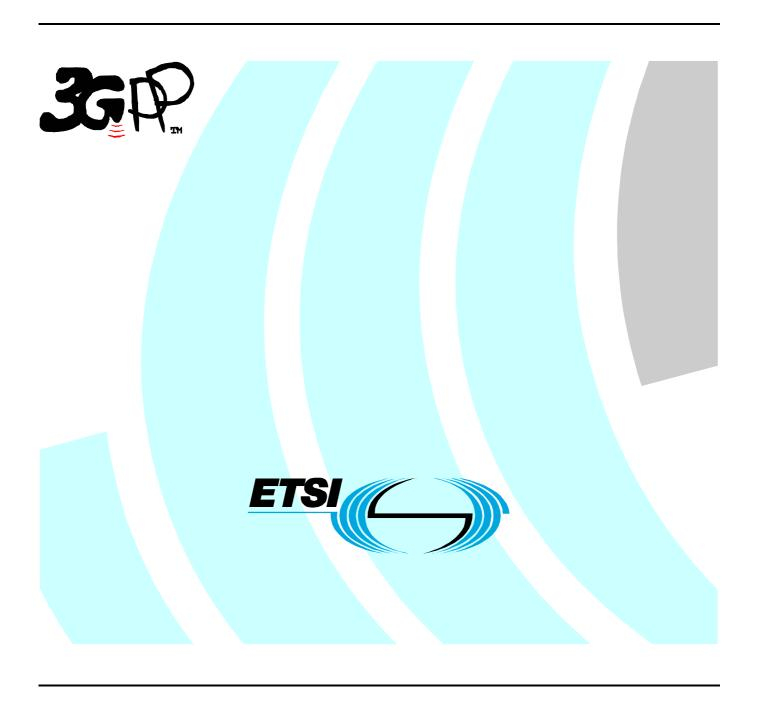
## ETSI TS 132 662 V5.1.0 (2003-12)

Technical Specification

Universal Mobile Telecommunications System (UMTS);
Telecommunication management;
Configuration Management (CM);
Kernel CM information service
(3GPP TS 32.662 version 5.1.0 Release 5)



# Reference RTS/TSGS-0532662v510 Keywords UMTS

#### **ETSI**

650 Route des Lucioles F-06921 Sophia Antipolis Cedex - FRANCE

Tel.: +33 4 92 94 42 00 Fax: +33 4 93 65 47 16

Siret N° 348 623 562 00017 - NAF 742 C Association à but non lucratif enregistrée à la Sous-Préfecture de Grasse (06) N° 7803/88

#### Important notice

Individual copies of the present document can be downloaded from: <u>http://www.etsi.org</u>

The present document may be made available in more than one electronic version or in print. In any case of existing or perceived difference in contents between such versions, the reference version is the Portable Document Format (PDF). In case of dispute, the reference shall be the printing on ETSI printers of the PDF version kept on a specific network drive within ETSI Secretariat.

Users of the present document should be aware that the document may be subject to revision or change of status.

Information on the current status of this and other ETSI documents is available at

<a href="http://portal.etsi.org/tb/status/status.asp">http://portal.etsi.org/tb/status/status.asp</a></a>

If you find errors in the present document, send your comment to: <a href="mailto:editor@etsi.org">editor@etsi.org</a>

#### **Copyright Notification**

No part may be reproduced except as authorized by written permission. The copyright and the foregoing restriction extend to reproduction in all media.

© European Telecommunications Standards Institute 2003. All rights reserved.

**DECT**<sup>TM</sup>, **PLUGTESTS**<sup>TM</sup> and **UMTS**<sup>TM</sup> are Trade Marks of ETSI registered for the benefit of its Members. **TIPHON**<sup>TM</sup> and the **TIPHON logo** are Trade Marks currently being registered by ETSI for the benefit of its Members. **3GPP**<sup>TM</sup> is a Trade Mark of ETSI registered for the benefit of its Members and of the 3GPP Organizational Partners.

## Intellectual Property Rights

IPRs essential or potentially essential to the present document may have been declared to ETSI. The information pertaining to these essential IPRs, if any, is publicly available for **ETSI members and non-members**, and can be found in ETSI SR 000 314: "Intellectual Property Rights (IPRs); Essential, or potentially Essential, IPRs notified to ETSI in respect of ETSI standards", which is available from the ETSI Secretariat. Latest updates are available on the ETSI Web server (http://webapp.etsi.org/IPR/home.asp).

Pursuant to the ETSI IPR Policy, no investigation, including IPR searches, has been carried out by ETSI. No guarantee can be given as to the existence of other IPRs not referenced in ETSI SR 000 314 (or the updates on the ETSI Web server) which are, or may be, or may become, essential to the present document.

#### **Foreword**

This Technical Specification (TS) has been produced by ETSI 3rd Generation Partnership Project (3GPP).

The present document may refer to technical specifications or reports using their 3GPP identities, UMTS identities or GSM identities. These should be interpreted as being references to the corresponding ETSI deliverables.

The cross reference between GSM, UMTS, 3GPP and ETSI identities can be found under <a href="http://webapp.etsi.org/key/queryform.asp">http://webapp.etsi.org/key/queryform.asp</a>.

## Contents

Intelle	ectual Property Rights	2
Forew	word	2
Forew	word	5
Introd	duction	5
1	Scope	<i>6</i>
2	References	<i>6</i>
3	Definitions and abbreviations	
3.1	Definitions	
3.2	Abbreviations	8
4	System overview	9
4.1	System context	
4.2	Compliance rules	g
5	Modelling approach	10
5.1	IRP Information Service modelling approach	
6	Information Object Classes (IOCs)	10
6.1	Imported Information entities and local labels	
6.2	Class diagram	
6.2.1	Attributes and relationships	
6.2.2	Inheritance	
6.3	Information Object Class Definitions	
6.3.1	KernelCmIRP	
6.3.1.1		
6.3.2	ManagedEntity	12
6.3.2.1		
6.4	Information relationship definitions	12
6.4.1	containment (M)	
6.4.1.1		
6.4.1.2		
6.4.1.3		
7	Interface Definition	
7.1	Class diagram	
7.2	Generic rules	
7.3	Interface KernelCmIRPOperations	
7.3.1	Operation getNRMIRPVersion (M)	
7.3.1.1		
7.3.1.2 7.3.1.3	1 1	
7.3.1.3 7.3.1.4	1 1	
7.3.1.5		
7.3.1.6		
7.3.1.c 7.4	Interface KernelCmIRPNotifications#1	
7.4.1	notifyObjectCreation (O)	
7.4.1.1		
7.4.1.2		
7.4.1.3		
7.4.1.3		
7.4.1.3		
7.5	Interface KernelCmIRPNotifications#2	16
7.5.1	notifyObjectDeletion (O)	
7.5.1.1		
7.5.1.2	2 Input Parameters	16

History			22
Annex B	(informative):	Change history	21
Annex A	(normative):	Notification/Event Types	20
7.6.6.6.2	To-state.		18
7.6.6.3.1	From-star	te	18
7.6.6.3	Triggering E	vent	18
7.6.6.2	Input Parame	eters	18
7.6.6.1	Definition		18
7.6.1	notifyAttributeV	ValueChange (O)	18
7.6	Interface KernelCm	IRPNotifications#3	18
7.5.1.3.2	To-state.		
7.5.1.3.1	From-star	ventte	17
7.5.1.3	Triggering E	vent	

### **Foreword**

This Technical Specification has been produced by the 3<sup>rd</sup> Generation Partnership Project (3GPP).

The contents of the present document are subject to continuing work within the TSG and may change following formal TSG approval. Should the TSG modify the contents of the present document, it will be re-released by the TSG with an identifying change of release date and an increase in version number as follows:

Version x.y.z

where:

- x the first digit:
  - 1 presented to TSG for information;
  - 2 presented to TSG for approval;
  - 3 or greater indicates TSG approved document under change control.
- y the second digit is incremented for all changes of substance, i.e. technical enhancements, corrections, updates, etc.
- z the third digit is incremented when editorial only changes have been incorporated in the document.

## Introduction

Configuration Management (CM), in general, provides the operator with the ability to assure correct and effective operation of the 3G network as it evolves. CM actions have the objective to control and monitor the actual configuration on the Network Elements (NEs) and Network Resources (NRs), and they may be initiated by the operator or by functions in the Operations Systems (OSs) or NEs.

CM actions may be requested as part of an implementation programme (e.g. additions and deletions), as part of an optimisation programme (e.g. modifications), and to maintain the overall Quality of Service (QOS). The CM actions are initiated either as single actions on single NEs of the 3G network, or as part of a complex procedure involving actions on many resources/objects in one or several NEs.

## 1 Scope

The present document defines Integration Reference Point (IRP) through which an 'IRPAgent' (typically an Element Manager or Network Element) can communicate Configuration Management related information to one or several 'IRPManagers' (typically Network Managers).

The function of this Kernel CM IRP Information Service is to define an interface that provides the essential CM services. While it is not expected that the Kernel CM IRP alone will provide adequate CM capability, The Kernel CM IRP is expected to provide the common supporting capability required for other IRPs such as the Basic CM IRP or the Bulk CM IRP, each of which require the Kernel CM IRP.

## 2 References

The following documents contain provisions, which, through reference in this text, constitute provisions of the present document.

- References are either specific (identified by date of publication, edition number, version number, etc.) or non-specific.
- For a specific reference, subsequent revisions do not apply.
- For a non-specific reference, the latest version applies. In the case of a reference to a 3GPP document (including a GSM document), a non-specific reference implicitly refers to the latest version of that document *in the same Release as the present document*.

[1]	3GPP TS 32.101: "Telecommunication management; Principles and high level requirements".
[2]	3GPP TS 32.102: "Telecommunication management; Architecture".
[3]	3GPP TS 32.302: "Telecommunication management; Configuration Management (CM); Notification Integration Reference Point (IRP): Information Service (IS)".
[4]	3GPP TS 32.312: "Telecommunication management; Generic Integration Reference Point (IRP) management; Information Service (IS)".
[5] - [6]	Void.
[7]	ITU-T Recommendation X.710 (1997): "Information technology - Open Systems Interconnection - Common Management Information Service".
[8]	ITU-T Recommendation X.721 (1992): "Information technology - Open Systems Interconnection - Structure of Management Information: Definition of management information".
[9]	ITU-T Recommendation X.730 (1992): "Information technology - Open Systems Interconnection - Systems Management: Object Management Function".
[10]	ITU-T Recommendation X.733 (1992): "Information technology - Open Systems Interconnection - Systems Management: Alarm reporting function".
[11] - [12]	Void.
[13]	3GPP TS 32.300: "Telecommunication management; Configuration Management (CM); Name convention for Managed Objects".
[14]	3GPP TS 32.600: "Telecommunication management; Configuration Management (CM); Concept and high-level requirements".
[15]	ITU-T Recommendation X.720: "Information technology - Open Systems Interconnection -

Structure of management information: Management information model".

[16]	3GPP TS 32.623: "Telecommunication management; Configuration Management (CM); Generic
	network resources Integration Reference Point (IRP): Common Object Request Broker
	Architecture (CORBA) Solution Set (SS)".

- [17] 3GPP TS 32.643: "Telecommunication management; Configuration Management (CM); UTRAN network resources Integration Reference Point (IRP): Common Object Request Broker Architecture (CORBA) Solution Set (SS)".
- [18] 3GPP TS 32.642: "Telecommunication management; Configuration Management (CM); UTRAN network resources Integration Reference Point (IRP): Network Resource Model (NRM)".

## 3 Definitions and abbreviations

#### 3.1 Definitions

For the purposes of the present document, the following terms and definitions apply. For terms and definitions not found here, please refer to TS 32.101 [1], TS 32.102 [2] and TS 32.600 [14].

**association:** In general it is used to model relationships between Managed Objects. Associations can be implemented in several ways, such as:

- (1) name bindings,
- (2) reference attributes, and
- (3) association objects.

This IRP stipulates that containment associations shall be expressed through name bindings, but it does not stipulate the implementation for other types of associations as a general rule. These are specified as separate entities in the object models (UML diagrams). Currently however, all (non-containment) associations are modelled by means of reference attributes of the participating MOs.

Managed Element (ME): instance of the Managed Object Class G3ManagedElement

Managed Object (MO): In the context of the present document, a Managed Object (MO) is a software object that encapsulates the manageable characteristics and behaviour of a particular Network Resource. The MO is instance of a MO class defined in a MIM/NRM. An MO class has attributes that provide information used to characterize the objects that belong to the class. Furthermore, an MO class can have **operations** that represent the behaviour relevant for that class. An MO class may support **notifications** that provide information about an event occurrence within a network resource.

Management Information Base (MIB): A MIB is an instance of an NRM and has some values on the defined attributes and associations specific for that instance. In the context of the present document, an MIB consists of:

- (1) a Name space (describing the MO containment hierarchy in the MIB through Distinguished Names),
- (2) a number of Managed Objects with their attributes, and
- (3) a number of Associations between these MOs. Also note that TMN (ITU-T Recommendation X.710 [7]) defines a concept of a Management Information Tree (also known as a Naming Tree) that corresponds to the name space (containment hierarchy) portion of this MIB definition. Figure 3.1 depicts the relationships between a Name space and a number of participating MOs (the shown association is of a non-containment type).

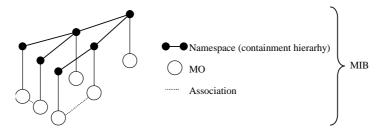


Figure 3.1: Relationships between a Name space and a number of participating MOs

Management Information Model (MIM): Also referred to as NRM – see the definition below.

Name space: A name space is a collection of names. The IRP name convention (see TS 32.300 [13]) restricts the name space to a hierarchical containment structure, including its simplest form - the one-level, flat name space. All Managed Objects in a MIB shall be included in the corresponding name space and the MIB/name space shall only support a strict hierarchical containment structure (with one root object). A Managed Object that contains another is said to be the superior (parent); the contained Managed Object is referred to as the subordinate (child). The parent of all MOs in a single name space is called a Local Root. The ultimate parent of all MOs of all managed systems is called the Global Root.

**Network Resource Model (NRM):** A model representing the actual managed telecommunications network resources that a System is providing through the subject IRP. An NRM describes Managed Object Classes, their associations, attributes and operations. The NRM is also referred to as "MIM" (see above), which originates from the ITU-T TMN.

**Node B:** A logical node responsible for radio transmission/reception in one or more cells to/from the User Equipment. It terminates the Iub interface towards the RNC.

#### 3.2 Abbreviations

For the purposes of the present document, the following abbreviations apply:

CMIP Common Management Information Protocol
CMIS Common Management Information Service

CN Core Network

CORBA Common Object Request Broker Architecture
DN Distinguished Name (see TS 32.300 [13])

EM Element Manager
FM Fault Management

IDL Interface Definition Language IRP Integration Reference Point

ITU-T International Telecommunication Union, Telecommunication Sector

ME Managed Element

MIB Management Information Base
MIM Management Information Model

MO Managed Object
MOC Managed Object Class
MOI Managed Object Instance

NE Network Element
NM Network Manager
NR Network Resource
NRM Network Resource Model
PM Performance Management

RDN Relative Distinguished Name (see TS 32.300 [13])

SNMP Simple Network Management Protocol

SS Solution Set

TMN Telecommunications Management Network

UML Unified Modelling Language

UMTS Universal Mobile Telecommunications System

VSE Vendor Specific Extensions

## 4 System overview

## 4.1 System context

Figures 4.1 and 4.2 identify system contexts of the IRP defined by the present specification in terms of its implementation called IRPAgent and the user of the IRPAgent, called IRPManager. For a definition of IRPManager and IRPAgent, see TS 32.102 [2].

The IRPAgent implements and supports this IRP. The IRPAgent can reside in an Element Manager (EM) or a Network Element (NE) (see also [2] clause 8). In the former case, the interfaces (represented by a thick dotted line) between the EM and the NEs are not the subject of this IRP.

An NE can be managed via System Context A or B. The criterion for choosing System Context A or B, to manage a particular NE, is implementation dependent. An IRPAgent shall support one of the two System Contexts. By observing the interaction across the Itf-N, an IRPManager cannot deduce if the IRPAgent supports System Context A or B.

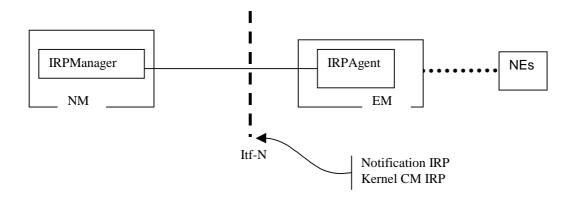


Figure 4.1: System Context A

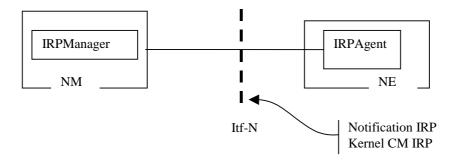


Figure 4.2: System Context B

## 4.2 Compliance rules

For general definitions of compliance rules related to qualifiers (Mandatory/Optional/Conditional) for *operations*, *notifications and parameters* (of operations and notifications) please refer to TS 32.102 [2].

An IRPAgent that incorporates vendor-specific extensions shall support normal communication with a 3GPP SA5-compliant IRPManager with respect to all Mandatory and Optional managed object classes, attributes,

associations, operations, parameters and notifications without requiring the IRPManager to have any knowledge of the extensions.

#### Given that

- rules for vendor-specific extensions remain to be fully specified, and
- many scenarios under which IRPManager and IRPAgent interwork may exist,

it is recognised that in Release 4/5 the IRPManager, even though it is not required to have knowledge of vendor-specific extensions, may be required to be implemented with an awareness that extensions can exist and behave accordingly.

## 5 Modelling approach

This clause identifies the modelling approach adopted and used in this IRP.

As described in TS 32.101 [1], an IRP comprises the following components:

- (1) an **IRP Information Model** that specifies the interface in a protocol neutral manner, defined as an Information Service and/or one or more Network Resource Models,
- (2) a number of **IRP Solution Sets** that provide the actual realization of the operations and notifications defined in the IRP Information Model for each protocol environment.

The present document defines one such Information Service – the Kernel CM IRP: IS.

The IRP Information Service is a specification of the *operations* and *notifications* that are visible over the IRP. These operations/notifications are generic in the sense that they do not specify the Managed Objects that are retrieved/manipulated/informed about over the interface, and thus this IS is independent of the NRM being managed.

## 5.1 IRP Information Service modelling approach

The IRP Information Service of the subject IRP specifies a number of protocol-independent operations and notifications that are needed by an IRPManager to retrieve CM information from an IRPAgent.

The operations and notifications of the IRP Information Service are mainly based on the principles of the Common Management Information Service (CMIS) defined in ITU-T Recommendation X.710 [7] and ITU-T Recommendation X.721 [8] (M-GET etc.). Note however, that the Information Service of the subject IRP is focused on the essential operations and notifications needed for CM purposes and thus only covers a subset of the operations/notifications defined in ITU-T Recommendation X.710 [7]/ITU-T Recommendation X.721 [8].

It is expected that most Solution Sets will implement the operations and notifications by mapping them to standard operations (and possibly standard notifications) that are applicable in the corresponding protocol environment. A CMIP Solution Set should for instance map the operations to the more generic operations defined in CMIS, an SNMP Solution Set should map the operations to applicable SNMP operations, and a CORBA Solution Set should map the operations to applicable OMG/CORBA services.

## 6 Information Object Classes (IOCs)

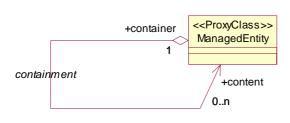
## 6.1 Imported Information entities and local labels

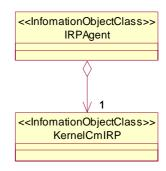
Label reference	Local label
32.622, information object class, Top	Тор
32.622, information object class, IRPAgent	IRPAgent
32.622, information object class, GenericIRP	GenericIRP
32.312, information object class, ManagedGenericIRP	ManagedGenericIRP

## 6.2 Class diagram

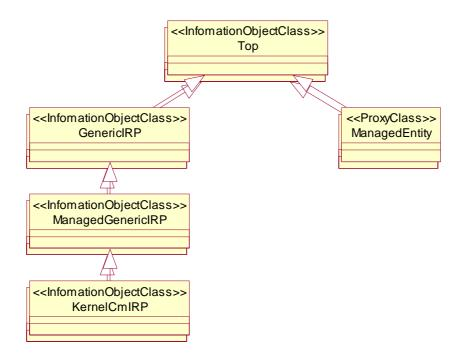
This sub-clause introduces the set of information object classes (IOCs) that encapsulate information within the IRPAgent. The intent is to identify the information required for the KernelCmIRP Agent implementation of its operations and notification emission. This sub-clause provides the overview of all support object classes in UML. Subsequent sub-clauses provide more detailed specification of various aspects of these support object classes.

## 6.2.1 Attributes and relationships





#### 6.2.2 Inheritance



## 6.3 Information Object Class Definitions

#### 6.3.1 KernelCmIRP

#### 6.3.1.1 Definition

KernelCmIRP is the representation of the Kernel configuration management capabilities specified by the present document. This IOC inherits from ManagedGenericIRP IOC specified in TS 32.312 [4].

## 6.3.2 ManagedEntity

#### 6.3.2.1 Definition

The IOC ManagedEntity represents the role that can be played by an instance of an IOC defined in Network Resource Models, e.g. Generic Network Resource Model, Core Network Resource Model, UTRAN Network Resource Model or GERAN Network Resource Model.

## 6.4 Information relationship definitions

## 6.4.1 containment (M)

#### 6.4.1.1 Definition

This represents the relationship containment as defined in ITU-T Recommendation X.720 [15].

#### 6.4.1.2 Role

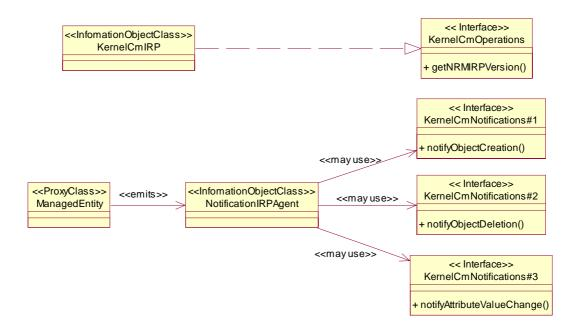
Name	Definition	
container	It represents the capability, for an instance of a ManagedEntity, to contain other objects.	
content	It represents the capability, for an instance of a ManagedEntity, to be contained in another object.	

#### 6.4.1.3 Constraint

Name Definition	
inv_noSelfContainment	No instance of the IOC ManagedEntity can play both roles container and content in the same instance
	of the relationship containment

## 7 Interface Definition

## 7.1 Class diagram



### 7.2 Generic rules

**Rule 1:** Each operation with at least one input parameter supports a pre-condition valid\_input\_parameter which indicates that all input parameters shall be valid with regards to their information type. Additionally, each such operation supports an exception operation\_failed\_invalid\_input\_parameter which is raised when pre-condition valid\_input\_parameter is false. The exception has the same entry and exit state.

Rule 2: Each operation with at least one optional input parameter supports a set of pre-conditions supported\_optional\_input\_parameter\_xxx where "xxx" is the name of the optional input parameter and the pre-condition indicates that the operation supports the named optional input parameter. Additionally, each such operation supports an exception operation\_failed\_unsupported\_optional\_input\_parameter\_xxx which is raised when (a) the pre-condition supported\_optional\_input\_parameter\_xxx is false and (b) the named optional input parameter is carrying information. The exception has the same entry and exit state.

**Rule 3:** Each operation shall support a generic exception operation\_failed\_internal\_problem that is raised when an internal problem occurs and that the operation cannot be completed. The exception has the same entry and exit state.

## 7.3 Interface KernelCmIRPOperations

## 7.3.1 Operation getNRMIRPVersion (M)

#### 7.3.1.1 Definition

When the IRPManager invokes getNRMIRPVersion to find out the Network Resource IRP SS document versions (IRPVersions) supported by the IRPAgent, the IRPAgent shall respond, via the versionNumberList output parameter, with a list of supported Network Resource IRPversions. An example of this return value can contain two IRPVersions, where one indicates the 3GPP Generic Network Resource IRPVersion (e.g. "TS 32.623 V4.2" in case of CORBA implementation) while the other indicates the 3GPP UTRAN Network Resource IRPVersion (e.g. "TS 32.643 V4.1" in case of CORBA implementation).

It is expected that vendors may provide vendor-specific extended capabilities and features (VSE) that are based on a 3GPP published specification. It is further expected that the vendor will publish these VSE in a document with an unambiguous identification.

If an IRPAgent does not support VSE, the vSEVersionNumberList parameter shall contain no information.

If an IRPAgent supports VSE, the vSEVersionNumberList parameter shall contain identification of one or more documents published by the vendor. The versionNumberList shall contain the IRPVersions indicating the 3GPP Network Resource IRP specifications on which the VSE is based. The versionNumberList may only identify IRPVersions that are consistent with the requirements of clause 4.2 of the present document and similar requirements statements in all CM and Network Resource IRPs. The convention to identify the vendor-specific document is not a subject of the present document. It is recommended that the identification should include (a) the 3GPP IRPVersion on which the VSE is based (b) the name of the vendor and (c) the identification of the VSE document and/or its version. The inclusion of the part-(b) is to avoid possible name conflict in a multi-vendor environment. An example would be "TS 32.642 V4.0 Ericsson v.1". This sample indicates the identification of a document published by Ericsson that specifies a list of VSE that is based on the TS 32.642 V4.0.x". Note in this example, the IRPVersion "TS 32.642 V4.0" shall also be present in the versionNumberList.

The lists returned by versionNumberList and vSEVersionNumberList shall not contain duplicates.

#### 7.3.1.2 Input parameters

None.

#### 7.3.1.3 Output parameters

Parameter Name	Qualifier	Matching Information	Comment
versionNumberList	М	ManagedGenericIRP.iRPVersion	It carries one or more SS version numbers supported by this IRP agent.
vSEVersionNumberList	М	ManagedGenericIRP.iRPVersion	It carries one or more identifications of vendor published documents containing VSE NRMs specifications.
status		ENUM (Operation succeeded, Operation failed)	If operation_failed_internal_problem status = OperationFailed.

7.3.1.4 Pre-condition

None specific.

7.3.1.5 Post-condition

None specific.

7.3.1.6 Exceptions

None specific.

## 7.4 Interface KernelCmIRPNotifications#1

## 7.4.1 notifyObjectCreation (O)

#### 7.4.1.1 Definition

IRPAgent notifies the subscribed IRPManager that a new Managed Object has been created and that the new object satisfies the filter constraint expressed in IRPManager's subscribe operation (see TS 32.302 [3]). This notification is based on the objectCreation notification type specified in ITU-T Recommendation X.721 [8] and ITU-T Recommendation X.730 [9] (difference compared to these specifications are indicated in the description below).

#### 7.4.1.2 Input Parameters

Parameter Name	Qualifier	Matching Information	Comment
objectClass	M,F	ManagedEntity.objectClass	Notification header - see [3].
objectInstance	M,F	ManagedEntity.objectInstance.	Notification header - see [3].
notificationId	М	This carries the semantics of	Notification header - see [3].
		notification identifier.	
eventTime	M,F	ManagedEntity.creationTime	Notification header - see [3].
systemDN	C,F	IRPAgent.systemDN where the	Notification header - see [3].
		IRPAgent is related to the KernelCmIRP.	
notificationType	M,F	Mapped to notificationType in [3] – see annex A	Notification header - see [3].
correlatedNotifications	0	See comment.	A set of notifications that are correlated to the
			subject notification. Defined in
			ITU-T Recommendation X.733 [10].
additionalText	0	Text.	It can contain further information on the creation
			of the MO.
sourceIndicator	0	ENUM(	This parameter, when present, indicates the
		Resource_operation,	source of the operation that led to the
		Management_operation, Unknown)	generation of this notification. It can have one of the following values:
		,	resource operation: The notification was
			generated in response to an internal operation
			of the resource;
			management operation: The notification was
			generated in response to a management
			operation applied across the managed object
			boundary external to the managed object;
			unknown: It is not possible to determine the
attellantal ist		LICT OF CEOLIFACE Attribute Norman	source of the operation.
attributeList	0	LIST OF SEQUENCE < AttributeName, AttributeValue>	The attributes (name/value pairs) of the created MO.
1		Allibule value>	IIVIO.

NOTE: F in the Qualifier column denotes a Filterable Parameter.

#### 7.4.1.3 Triggering Event

#### 7.4.1.3.1 From-state

stateBeforeObjectCreation.

Assertion Name Definition		Definition
	stateBeforeObjectCreation	The number of instances of the IOC ManagedEntity is equal to N.

#### 7.4.1.3.2 To-state

stateAfterObjectCreation.

Assertion Name	Definition
stateAfterObjectCreation	The number of instances of the IOC ManagedEntity is equal to N + 1.

## 7.5 Interface KernelCmIRPNotifications#2

## 7.5.1 notifyObjectDeletion (O)

#### 7.5.1.1 Definition

IRPAgent notifies the subscribed IRPManager of a deleted Managed Object. The IRPAgent invokes this notification because the subject notification satisfies the filter constraint expressed in the IRPManager subscribe operation (see TS 32.302 [3]). This notification is based on the objectDeletion notification type specified in ITU-T Recommendation X.721 [8] and ITU-T Recommendation X.730 [9] (difference compared to these specifications are indicated in the description below).

Note that when a Managed Object is deleted, all subordinate Managed Objects (i.e. the complete sub-tree of the MIB) are also deleted. Furthermore, all associations where the Managed Object participates are deleted.

#### 7.5.1.2 Input Parameters

Parameter Name	Qualifier	Matching Information	Comment
objectClass	M,F	ManagedEntity.objectClass	Notification header - see [3].
objectInstance	M,F	ManagedEntity.distinguishedName.	Notification header - see [3].
notificationId	М	This carries the semantics of notification identifier.	Notification header - see [3].
eventTime	M,F	ManagedEntity.deletionTime	Notification header - see [3].
systemDN	C,F	IRPAgent.systemDN where the IRPAgent is related to the KernelCmIRP.	Notification header - see [3].
notificationType	M,F	Mapped to notificationType in [3] – see annex A	Notification header - see [3].
correlatedNotifications	0	See comment	A set of notifications that are correlated to the subject notification. Defined in ITU-T Recommendation X.733 [10]
additionalText	Ο	Text	It can contain further information on the deleted MO.
sourceIndicator	O	ENUM( Resource_operation, Management_operation, Unknown)	This parameter, when present, indicates the source of the operation that led to the generation of this notification type. It can have one of the following values:  • resource operation: The notification was generated in response to an internal operation of the resource;  • management operation: The notification was generated in response to a management operation applied across the managed object boundary external to the managed object;  • unknown: It is not possible to determine the source of the operation.
attributeList	0	LIST OF SEQUENCE < AttributeName, AttributeValue>	The attributes (name/value pairs) of the deleted MO.
NOTE: F in the Qua	alifier colur	nn denotes a Filterable Parameter.	

## 7.5.1.3 Triggering Event

#### 7.5.1.3.1 From-state

state Before Object Deletion.

Assertion Name	Definition
StateBeforeObjectDeletion	The number of instances of the IOC ManagedEntity is equal to N.

## 7.5.1.3.2 To-state

state After Object Deletion.

Assertion Name	Definition
stateAfterObjectDeletion	The number of instances of the IOC ManagedEntity is equal to N - 1.

## 7.6 Interface KernelCmIRPNotifications#3

## 7.6.1 notifyAttributeValueChange (O)

#### 7.6.6.1 Definition

IRPAgent notifies the subscribed IRPManager of a change of one or several attributes of a Managed Object in the NRM. The IRPAgent invokes this notification because the subject notification satisfies the filter constraint expressed in the IRPManager subscribe operation (see TS 32.302 [3]). This notification is based on the attributeValueChange notification type specified in ITU-T Recommendation X.721 [8] and ITU-T Recommendation X.730 [9] (difference compared to these specifications are indicated in the following table).

#### 7.6.6.2 Input Parameters

Parameter Name	Qualifier	Matching Information	Comment	
objectClass	M,F	ManagedEntity.objectClass	Notification header - see [3].	
objectInstance	M,F	ManagedEntity.distinguishedName.	Notification header - see [3].	
notificationId	M	This carries the semantics of notification	Notification header - see [3].	
		identifier.		
eventTime	M,F	ManagedEntity.	Notification header - see [3].	
		AttributeValueChangedTime		
systemDN	C,F	IRPAgent.systemDN where the IRPAgent	Notification header - see [3].	
		is related to the KernelCmIRP.		
notificationType	M,F	Mapped to notificationType in [3] - see	Notification header - see [3].	
		annex A		
correlatedNotifications	0	See comment	A set of notifications that are correlated to	
			the subject notification. Defined in ITU-T	
			Recommendation X.733 [10].	
additionalText	0	Text.	It can contain further information on the	
			attribute change of the MO.	
sourceIndicator	0	ENUM(	This parameter, when present, indicates the	
		Resource_operation,	source of the operation that led to the	
		Management_operation,	generation of this notification type. It can	
		Unknown)	have one of the following values:	
			resource operation: The notification was	
			generated in response to an internal	
			operation of the resource;	
			management operation: The notification was	
			generated in response to a management	
			operation applied across the managed object	
			boundary external to the managed object;	
			unknown: It is not possible to determine the	
- ##-:   # - \	N 4	LIOT OF OFOLIENOE Assily at N	source of the operation.	
attributeValueChange	М	LIST OF SEQUENCE <attributename,< td=""><td>The changed attributes (name/value pairs) of</td></attributename,<>	The changed attributes (name/value pairs) of	
		NewAttributeValue,	the MO (with both new and, optionally, old	
NOTE EL 1		CHOICE [NULL, OldAttributeValue]>	values).	
NOTE: F in the Qualifier column denotes a Filterable Parameter.				

#### 7.6.6.3 Triggering Event

#### 7.6.6.3.1 From-state

state Before Attribute Value Change.

Assertion Name	Definition	
stateBeforeAttributeValueChange		

#### 7.6.6.6.2 To-state

stateAfterAttributeValueChange.

Assertion Name	Definition	
stateAfterAttributeValueChange		

## Annex A (normative): Notification/Event Types

Notification IRP: Information Service [3] defines an attribute called notificationType that shall be present in all notifications. The present document defines an attribute called eventType that shall be present in all CM notifications defined herein. The mapping of this eventType to the notificationType is that they are semantically equal for the CM notifications. Thus, the event types described below (also the same as in Release 99) shall be mapped to the notificationType of the notification header.

This annex lists and explains Event Types used by Kernel CM IRP and then lists the Event Types valid for each notification in this IRP.

Encoding of eventType is Solution Set dependent. For example, the value of eventType may be encoded as an Object Identifier in the CMIP SS and as a numeric string in the CORBA SS.

The tables below may be extended in the future.

**Table A.1: Event Types** 

Event Types	Explanation
Object creation	A notification of this type indicates that a new managed object instance has been created
	(as defined in ITU-T Recommendation X.721 [8] and ITU-T X.730 [9]).
Object deletion	A notification of this type indicates that a managed object instance has been deleted (as
	defined in ITU-T Recommendation X.721 [8] and ITU-T Recommendation X.730 [9]).
Attribute value change	A notification of this type indicates that the value(s) of one or more attributes have
	changed (as defined in ITU-T Recommendation X.721 [8] and ITU-T Recommendation
	X.730 [9]).

Table A.2: Event types applicable to each Notification

Notification	Event Type
notifyObjectCreation	Object creation
notifyObjectDeletion	Object deletion
notifyAttributeValueChange	Attribute value change

# Annex B (informative): Change history

Change history							
Date	TSG #	TSG Doc.	CR	Rev	Subject/Comment	Old	New
Mar 2002	S_15	SP-020034			Submitted to TSG SA #15 for Information	1.0.0	
Sep 2002		SP-020465			Submitted to TSG SA #17 for Approval	2.0.0	5.0.0
Dec 2003	S_22	SP-030630	002		Correction of System Context	5.0.0	5.1.0

## History

Document history			
V5.0.0	September 2002	Publication	
V5.1.0	December 2003	Publication	