ETSI TS 132 672 V6.0.0 (2004-03)

Technical Specification

Digital cellular telecommunications system (Phase 2+);
Universal Mobile Telecommunications System (UMTS);
Telecommunication management;
Configuration Management (CM);
State Management Integration Reference Point (IRP):
Information Service (IS)
(3GPP TS 32.672 version 6.0.0 Release 6)



Reference
RTS/TSGS-0532672v600

Keywords
GSM, UMTS

ETSI

650 Route des Lucioles F-06921 Sophia Antipolis Cedex - FRANCE

Tel.: +33 4 92 94 42 00 Fax: +33 4 93 65 47 16

Siret N° 348 623 562 00017 - NAF 742 C Association à but non lucratif enregistrée à la Sous-Préfecture de Grasse (06) N° 7803/88

Important notice

Individual copies of the present document can be downloaded from: <u>http://www.etsi.org</u>

The present document may be made available in more than one electronic version or in print. In any case of existing or perceived difference in contents between such versions, the reference version is the Portable Document Format (PDF). In case of dispute, the reference shall be the printing on ETSI printers of the PDF version kept on a specific network drive within ETSI Secretariat.

Users of the present document should be aware that the document may be subject to revision or change of status.

Information on the current status of this and other ETSI documents is available at

http://portal.etsi.org/tb/status/status.asp

Copyright Notification

No part may be reproduced except as authorized by written permission. The copyright and the foregoing restriction extend to reproduction in all media.

© European Telecommunications Standards Institute 2004.
All rights reserved.

DECTTM, **PLUGTESTS**TM and **UMTS**TM are Trade Marks of ETSI registered for the benefit of its Members. **TIPHON**TM and the **TIPHON logo** are Trade Marks currently being registered by ETSI for the benefit of its Members. **3GPP**TM is a Trade Mark of ETSI registered for the benefit of its Members and of the 3GPP Organizational Partners.

Intellectual Property Rights

IPRs essential or potentially essential to the present document may have been declared to ETSI. The information pertaining to these essential IPRs, if any, is publicly available for **ETSI members and non-members**, and can be found in ETSI SR 000 314: "Intellectual Property Rights (IPRs); Essential, or potentially Essential, IPRs notified to ETSI in respect of ETSI standards", which is available from the ETSI Secretariat. Latest updates are available on the ETSI Web server (http://webapp.etsi.org/IPR/home.asp).

Pursuant to the ETSI IPR Policy, no investigation, including IPR searches, has been carried out by ETSI. No guarantee can be given as to the existence of other IPRs not referenced in ETSI SR 000 314 (or the updates on the ETSI Web server) which are, or may be, or may become, essential to the present document.

Foreword

This Technical Specification (TS) has been produced by ETSI 3rd Generation Partnership Project (3GPP).

The present document may refer to technical specifications or reports using their 3GPP identities, UMTS identities or GSM identities. These should be interpreted as being references to the corresponding ETSI deliverables.

The cross reference between GSM, UMTS, 3GPP and ETSI identities can be found under http://webapp.etsi.org/key/queryform.asp.

Contents

Intelle	ectual Property Rights	2
Forew	vord	2
	vord	
muoa	luction	4
1	Scope	5
2	References	5
3	Definitions and abbreviations	5
3.1	Definitions	
3.2	Abbreviations	
4	System overview	7
4 .1	System context for Notification	
	•	
5	Information Object Classes (IOCs)	
5.1	Information entities imported and local labels	
5.2	Class diagram	
5.2.1	Attributes and relationships	
5.2.2	Inheritance	
5.3	Information object classes definition	
5.3.1	StateManagementEntity	8
5.3.1.1		8
5.3.1.2	2 Attributes	9
5.4	Information attributes definition	9
5.4.1	Definition and legal values	9
Anne	ex A (informative): Change history	11
Histor	· · · · · · · · · · · · · · · · · · ·	12

Foreword

This Technical Specification (TS) has been produced by the 3rd Generation Partnership Project (3GPP).

The contents of the present document are subject to continuing work within the TSG and may change following formal TSG approval. Should the TSG modify the contents of the present document, it will be re-released by the TSG with an identifying change of release date and an increase in version number as follows:

Version x.y.z

where:

- x the first digit:
 - 1 presented to TSG for information;
 - 2 presented to TSG for approval;
 - 3 or greater indicates TSG approved document under change control.
- y the second digit is incremented for all changes of substance, i.e. technical enhancements, corrections, updates, etc.
- z the third digit is incremented when editorial only changes have been incorporated in the document.

Introduction

The present document is part of the 32.67x-series covering the 3rd Generation Partnership Project; Technical Specification Group Services and System Aspects; Telecommunication management; Configuration Management (CM), as identified below:

- 32.671: "State Management Integration Reference Point (IRP): Requirements";
- 32.672: "State Management Integration Reference Point (IRP): Information Service (IS)";
- 32.673: "State Management Integration Reference Point (IRP): Common Object Request Broker Architecture (CORBA) Solution Set (SS)";
- 32.674: "State Management Integration Reference Point (IRP): Common Management Information Protocol (CMIP) Solution Set (SS)".

Configuration Management (CM), in general, provides the operator with the ability to assure correct and effective operation of the 3G network as it evolves. CM actions have the objective to control and monitor the actual configuration on the Network Elements (NEs) and Network Resources (NRs), and they may be initiated by the operator or by functions in the Operations Systems (OSs) or NEs.

CM actions may be requested as part of a deployment program (e.g. additions and deletions), as part of an optimisation program (e.g. modifications), and to maintain the overall Quality of Service (QoS). The CM actions are initiated either as single actions on single NEs of the 3G network, or as part of a complex procedure involving actions on many resources/objects in one or several NEs.

1 Scope

The present document defines the Information Service (IS) part of the State Management IRP. It specifies the semantics of the network resource state and status information visible across the Itf-N. It also specifies the interaction required for the management of the state and status information.

The state and status attributes specified in this document shall be used, where applicable, as attributes in Information Object Class (IOC) definitions of other 3GPP IRPs. When used by the IOC definition, the semantics of the state and status attributes can be qualified and enhanced if deemed necessary.

2 References

The following documents contain provisions which, through reference in this text, constitute provisions of the present document.

- References are either specific (identified by date of publication, edition number, version number, etc.) or non-specific.
- For a specific reference, subsequent revisions do not apply.
- For a non-specific reference, the latest version applies. In the case of a reference to a 3GPP document (including a GSM document), a non-specific reference implicitly refers to the latest version of that document *in the same Release as the present document*.
- [1] 3GPP TS 32.101: "Telecommunication management; Principles and high level requirements".
 [2] 3GPP TS 32.102: "Telecommunication management; Architecture".
- [3] 3GPP TS 32.300: "Telecommunication management; Configuration Management (CM); Name convention for Managed Objects".
- [4] 3GPP TS 32.302: "Telecommunication management; Configuration Management (CM); Notification Integration Reference Point (IRP): Information Service (IS)".
- [5] 3GPP TS 32.312: "Telecommunication management; Generic Integration Reference Point (IRP) management; Information Service (IS)".
- [6] 3GPP TS 32.600: "Telecommunication management; Configuration Management (CM); Concept and high-level requirements".
- [7] ITU-T Recommendation X.731: "Information technology Open Systems Interconnection Systems Management: State management function".
- [8] ITU-T Recommendation X.733: "Information technology Open Systems Interconnection Systems Management: Alarm reporting function".

3 Definitions and abbreviations

3.1 Definitions

For the purposes of the present document, the terms and definitions given in 3GPP TS 32.101 [1], 3GPP TS 32.102 [2] and 3GPP TS 32.600 [6] apply.

3.2 Abbreviations

For the purposes of the present document, the following abbreviations apply:

CM Configuration Management

EM Element Manager
IOC Information Object Class
IRP Integration Reference Point

IS Information Service (see 3GPP TS 32.101 [1])

M Mandatory
NE Network Element
NM Network Manager
NR Network Resource

O Optional

OMG Object Management Group

OS Operations System
QoS Quality of Service

UML Unified Modelling Language (OMG)

4 System overview

4.1 System context for Notification

Figure 1 and figure 2 identify System contexts of State Management IRP in terms of implementations called IRPAgent and IRPManager. For a definition of IRPManager and IRPAgent, see 3GPP TS 32.102 [2].

The IRPAgent implements and supports the State Management IRP attributes. The IRPAgent can be an Element Manager (EM) or a mediator that interfaces one or more NEs (see figure 1), or it can be a Network Element (NE) (see figure 2). In the former case, the interfaces (represented by a thick dotted line) between the EM and the NEs are not subject of this IS.

An IRPManager using this IRP shall choose one of the two System Contexts defined here, for each NE. For instance, if an EM is responsible for managing a number of NEs, the NM shall access this IRP through the EM and not directly to those NEs. For another IRP though, the System Context may be different.

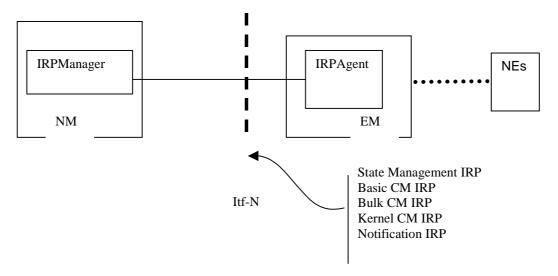


Figure 1: System Context A

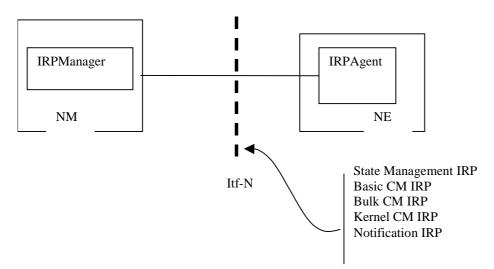


Figure 2: System Context B

5 Information Object Classes (IOCs)

5.1 Information entities imported and local labels

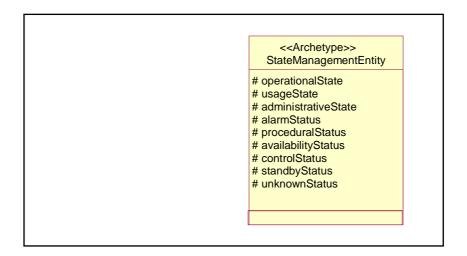
Label reference	Local label

There are no information entities imported.

5.2 Class diagram

5.2.1 Attributes and relationships

This subclause depicts the set of information object classes (IOCs) that encapsulate information within the Generic State Management IRP. The intent is to identify the information required for the State Management IRP implementation of its operations and notification emission. This subclause provides the overview of all information object classes in UML. Subsequent subclauses provide more detailed specification of various aspects of these information object classes.



5.2.2 Inheritance

There are no inheritance relationships.

5.3 Information object classes definition

5.3.1 StateManagementEntity

5.3.1.1 Definition

StateManagementEntity is a Archetype, that may represent any IOC defined in the Network Resource Models, e.g. Generic Network Resource Model, Core Network Resource Model, UTRAN Network Resource Model or GERAN Network Resource Model.

The attributes defined for this Archetype can be imported and used in any IOC of the Network Resource Models, where such attributes are needed. These attributes shall be used in the same way as defined in the ITU-T Recommendation X.731 [7] and ITU-T Recommendation X.733 [8], unless otherwise stated. That document gives also examples of state diagrams, defining possible state transitions when one or more of the state attributes defined here are used in a class.

5.3.1.2 Attributes

The following attributes are defined for this information object class.

Attribute name	Support Qualifier
operationalState	N/A
usageState	N/A
administrativeState	N/A
alarmStatus	N/A
proceduralStatus	N/A
availabilityStatus	N/A
controlStatus	N/A
standbyStatus	N/A
unknownStatus	N/A

5.4 Information attributes definition

5.4.1 Definition and legal values

The following table gives the definition and legal values for each attribute.

Attribute Name	Definition	Legal Values
operationalState	It indicates the operational state of the	"Enabled", "Disabled"
	object instance. "It describes whether or	The meaning of these values is as defined in ITU-T
	not the resource is physically installed	Recommendation X.731 [7].
	and working." [7] This attribute is READ-	
uaaga Ctata	ONLY.	"Idle" "Active" "Ducy"
usageState	It indicates the usage state of the object instance. "It describes whether or not the	"Idle", "Active", "Busy" The meaning of these values is as defined in ITU-T
	resource is actively in use at a specific	Recommendation X.731 [7].
	instant, and if so, whether or not it has	Trecommendation X.701 [7].
	spare capacity for additional users at that	
	instant." [7] This attribute is READ-ONLY.	
administrativeState	It indicates the administrative state of the	"Locked", "Shutting down", "Unlocked"
	object instance. "It describes the	The meaning of these values is as defined in ITU-T
	permission to use or prohibition against	Recommendation X.731 [7].
	using the resource, imposed through the	
	management services." [7]	
alarmStatus	It indicates the alarm status of the object	"Cleared", "Indeterminate", "Warning", "Minor", "Major",
	instance. This is mapped to the perceived severity of the most severe active alarm	"Critical", The meaning of these values is as defined for the attribute perceived severity in ITU-T Recommendation
	associated to the object instance.	X.733 [8].
proceduralStatus	It indicates the procedural status of the	A set consisting of zero or more of the following values:
proceduraiotatas	object instance.	"Initialisation required", "Not initialised", "Initialising",
		"Reporting", "Terminating". The meaning of these values
		is as defined in ITU-T Recommendation X.731 [7].
availabilityStatus	It indicates the availability status of the	A set consisting of zero or more of the following values:
	object instance.	"In test", "Failed", "Power off", "Off line", "Off duty",
		"Dependency", "Degraded", "Not installed", "Log full"
		The meaning of these values is as defined in ITU-T
. 10		Recommendation X.731 [7].
controlStatus		A set consisting of zero or more of the following values:
	instance.	"Subject to test", "Part of services locked", "Reserved for test", "Suspended".
		The meaning of these values is as defined in ITU-T
		Recommendation X.731 [7].
standbyStatus	It indicates the standby status of the	"Hot standby", "Cold standby", "Providing service", .
1	object instance.	The meaning of these values is as defined in ITU-T

Attribute Name	Definition	Legal Values
		Recommendation X.731 [7].
	It indicates whether the state of the resource represented by the managed object is unknown.	"True" (state is unknown, the values of the state attributes may not reflect the actual state of the resource); "False" (state is known, the values of the state attributes reflect the actual state of the resource).

Annex A (informative): Change history

Change history							
Date	TSG #	TSG Doc.	CR	Rev	Subject/Comment	Old	New
Jun 2002	S_16	SP-020329			Submitted to TSG SA #16 for Information	1.0.0	
Sep 2002	S_17	SP-020469			Submitted to TSG SA #17 for Approval	2.0.0	5.0.0
Mar 2004	S_23	SP-040105			Automatic upgrade to Rel-6 (no CR)	5.0.0	6.0.0

History

Document history				
V6.0.0 March 2004 Pu		Publication		